National Institute for Health and Care Excellence

Final

Attention deficit hyperactivity disorder (update)

[C] Evidence reviews for pharmacological efficacy and sequencing pharmacological treatment

NICE guideline NG87
Intervention evidence review
March 2018

Final

This evidence review was developed by the National Guideline Centre



1

Disclaimer

The recommendations in this guideline represent the view of NICE, arrived at after careful consideration of the evidence available. When exercising their judgement, professionals are expected to take this guideline fully into account, alongside the individual needs, preferences and values of their patients or service users. The recommendations in this guideline are not mandatory and the guideline does not override the responsibility of healthcare professionals to make decisions appropriate to the circumstances of the individual patient, in consultation with the patient and, where appropriate, their carer or guardian.

Local commissioners and providers have a responsibility to enable the guideline to be applied when individual health professionals and their patients or service users wish to use it. They should do so in the context of local and national priorities for funding and developing services, and in light of their duties to have due regard to the need to eliminate unlawful discrimination, to advance equality of opportunity and to reduce health inequalities. Nothing in this guideline should be interpreted in a way that would be inconsistent with compliance with those duties.

NICE guidelines cover health and care in England. Decisions on how they apply in other UK countries are made by ministers in the <u>Welsh Government</u>, <u>Scottish Government</u>, and <u>Northern Ireland Executive</u>. All NICE guidance is subject to regular review and may be updated or withdrawn.

Copyright

© NICE 2018. All rights reserved. Subject to Notice of rights.

Contents

1	Pha	rmacolo	ogical treatment	6
		Introdu	uction	6
	1.1	Reviev pharm	w question: What is the most clinically and cost-effective acological treatment for people with ADHD?	7
		1.1.1	PICO table	
		1.1.2	Methods and process	8
		1.1.3	Clinical evidence	9
		1.1.4	Economic evidence	102
		1.1.5	Resource impact	113
		1.1.6	Evidence statements	113
	1.2	pharm	w question: What is the most clinically and cost-effective sequence of acological treatment for children and young people and adults with?	122
		1.2.1	PICO table	
		1.2.2	Methods and process	124
		1.2.3	Clinical evidence	
		1.2.4	Economic evidence	143
		1.2.6	Resource impact	153
		1.2.7	Evidence statements	154
Αp	pendi	ces		227
	Appe	endix A:	Review protocols	227
		A.1 Pł	narmacological efficacy	227
		A.2 Pł	narmacological sequencing	232
	Appe	endix B:	Literature search strategies	238
		B.1 CI	inical search literature search strategy	238
		B.2 H	ealth Economics literature search strategy	242
	Appe	endix C:	Clinical evidence selection	247
	Appe	endix D:	Clinical evidence tables	248
		D.1 Ph	narmacological efficacy	248
		D.2 Ph	narmacological sequencing	513
			D.2.1 Pre-School children (under 6 years of age)	
			D.2.2 Children and young people (6-18 years old)	
			D.2.3 Adults	
	Appe		Forest plots	
		E.1 Ph	narmacological efficacy	529
			E.1.1 Children under the age of 5	
			E.1.2 Children and adolescents (aged 5 to 18)	532
			E.1.3 Adults	
		E.2 Ph	narmacological sequencing	587

E.2.1 Methylphenidate versus placebo in children with ADHD not responding to atomoxetine	. 587
E.2.2 Lisdexamfetamine dimesylate versus placebo in children with ADHD who had not responded to previous methylphenidate treatment	. 587
E.2.3 Lisdexamfetamine dimesylate versus atomoxetine in children with ADHD who had an inadequate response to previous methylphenidate treatment	. 587
E.2.4 Guanfacine AM versus placebo in children with ADHD are taking CNS stimulants but have a partial or suboptimal response	. 589
E.2.5 Guanfacine PM versus placebo in children with ADHD are taking CNS stimulants but have a partial or suboptimal response	. 590
E.2.6 Clonidine versus placebo in children with ADHD and insufficient response to stimulant treatment	. 591
E.2.7 Risperidone versus placebo in children with ADHD who do not show sufficient clinical response to methylphenidate	. 591
Adults594	
E.2.8 Guanfacine versus placebo in adults with a sub-optimal response to CNS stimulants	
Appendix F: GRADE tables	595
F.1 Pharmacological efficacy	. 595
F.1.1 Pre-school children (under the age of 5)	595
F.1.2 Children and young people (aged 5 to 18)	597
F.1.3 Adults	630
F.2 Pharmacological sequencing	646
F.2.1 Pre-school children (under the age of 5)	646
F.2.2 Children and young people (aged 5 to 18)	646
F.2.3 Adults	654
Appendix G: Health economic evidence selection	655
Appendix H: Health economic evidence tables	658
H.1 Pharmacological efficacy	658
H.2 Pharmacological sequencing	669
Appendix I: excluded studies	687
I.1 Excluded clinical studies	. 687
I.2 Excluded health economic studies	699
I.2.1 Pharmacological efficacy	699
I.2.2 Pharmacological sequencing	700
Appendix J: Research recommendations	701

1Pharmacological treatment

Introduction

Immediate release (IR) stimulant medications, methylphenidate (MPH) and dexamfetamine (DEX) have been used in the treatment of ADHD since the 1960s. From the mid-1990s the level of drug prescribing for ADHD increased markedly in the UK, coinciding initially with changes in the regulatory framework, and in the early-2000s with the introduction of modified release (once or twice daily) methylphenidate preparations (Concerta XL ®, Delmosart®, Equasym XL ®, Matoride XL®, Medikinet XL®, Xenidate XL®) and the non-stimulant, atomoxetine (Strattera ®). Recently, a once-daily preparation of lisdexamfetamine (Elvanse ®, a pro-drug of dexamfetamine) and guanfacine ER (Intuniv ®) have been introduced. At the time of writing this guideline, drugs licensed in the UK for the treatment of ADHD in children aged 6 years and over include: immediate and modified release methylphenidate and dexamfetamine preparations, atomoxetine and modified-release guanfacine.

This picture is further complicated in that few drugs are licensed in the UK for the initiation of treatment in adults that have received a new diagnosis of ADHD. One lisdexamfetamine preparation (Elvanse adult ®) is licensed for use in newly diagnosed adults and one methylphenidate preparation (Medikinet XL®) is in the final stages of having a license to treat adults with diagnosed and newly diagnosed ADHD, atomoxetine is licensed for use in adults if the presence of symptoms of ADHD in childhood are confirmed and some methylphenidate preparations (Concerta XL®, Delmosart ®, Matoride XL ®, Medikinet XL®, Xiggitin XL®, Xenidate XL®) are licensed for continuation of treatment from childhood or adolescence.

Despite a large treatment literature supporting the short-term benefits of stimulant medication in children with ADHD, uncertainty still surrounds the quality of evidence and the balance of risks and benefits of long-term drug treatment for ADHD in children and young people.

In adults the evidence base is far smaller and there are more unanswered questions. Although stimulants are the most studied treatment for ADHD, their use in adults is still limited. It remains an anomaly that many drugs that are considered to be safe and effective in children and young people are not licensed for use in adults.

Key unanswered questions for clinicians treating all age groups concern the best sequence of medications to use, the optimum duration of treatment, when it is appropriate to consider drug discontinuation, which drug treatments to use in the presence of co-existing conditions and how and when to combine pharmacological and non-pharmacological interventions. Important questions also relate to safety issues with ADHD medications, monitoring and review as well as the balance of risks and benefits of ADHD drug treatment in less well studied groups such as pre-school children, those with co-occurring mental and physical health conditions, neurodevelopmental disorders, or learning disabilities.

The aim of this review, is to evaluate the evidence for the clinical and cost effectiveness of the pharmacological management of children, young people and adults with ADHD. There are two reviews; the first, evaluating the most clinically and cost effective pharmacological treatment for people with ADHD and the second explores the most clinically and cost-effective sequence of pharmacological treatment for children and young people and adults with ADHD. This review should be read alongside the evidence report E on adverse events and evidence report F: combination treatment, for the detail on when to decide on which treatment approach to take (pharmacological or non-pharmacological).

1.1 Review question: What is the most clinically and costeffective pharmacological treatment for people with ADHD?

1.1.1 PICO table

For full details see the review protocol in appendix A.

Table 1: PICO characteristics of review question

	Childracteristics of review question
Population	Children, young people and adults with ADHD
	Stratification: children under 5, aged 5 to 18 and adults over 18
Interventions	The following treatments (all doses), received for a minimum of 2 weeks:
	Ž , , , , , , , , , , , , , , , , , , ,
	Methylphenidate
	Methylphenidate modified release
	Dexamfetamine
	Lisdexamfetamine dimesylate
	Atomoxetine
	Guanfacine
	Clonidine
	Tricyclic antidepressants
	• SSRIs
	SNRIs
	MAOIs
	Risperidone
	Olanzapine
	Clozapine
	Haloperidol
	Quetiapine
	Aripiprazole
	Carbamazepine
	Valproate
	Lamotrigine
	• Lithium
	Asenapine
	Buspirone Diversities
	Bupropion Nigotine
	Nicotine Modafinil
	Melatonin
	Sativex
	Acetylycholinesterase inhibitors
	Antiparkinson medication
	Combinations of the above
	Combinations of the above
	Not all of these medicines have a license for the treatment of ADHD, see individual summary of product characteristics for more information.
Comparisons	Placebo
	Compared against each other
	Class vs. class comparisons will also be included

Outcomes

All outcomes will be separated into short term (up to 3 months) and long-term (>3 months) timepoints. Where multiple timepoints are reported within each definition, the longest timepoint only will be extracted.

Critical

- Quality of life [continuous]
- ADHD symptoms [continuous]
- Clinical Global Impressions scale (improved or much improved) [dichotomous]

Important

- Serious adverse events (all) [dichotomous]
- Behavioural (children)/Functional (adults) measures [continuous]
- Emotional dysregulation [continuous]
- Academic outcomes (children) [continuous]
- Substance use (alcohol and drug use) [dichotomous]
- Self-harm [dichotomous]

Study design

Blinded RCTs and systematic reviews of RCTs

1.1.2 Methods and process

This evidence review was developed using the methods and process described in Developing NICE guidelines: the manual.⁴⁷⁴ Methods specific to this review question are described in the review protocol in appendix A.

Declarations of interest were recorded according to NICE's 2014 conflicts of interest policy.

This review sought to evaluate the clinical and cost effectiveness of pharmacological interventions to treat ADHD. The population of this review was stratified by age (children aged under 5 years, children and young people (5-18 years), and adults (over 18) as the guideline committee believed that the effectiveness of pharmacological treatment would vary between these populations and some outcomes were relevant for only one of the age strata.

Studies were excluded if they selected for a population exclusively on the basis of response to the drug under investigation, for example if the inclusion criteria were 'previously used and responded to methylphenidate' and the study compared methylphenidate with placebo.

A number of Cochrane reviews were identified which evaluated the effectiveness of pharmacological treatments for people with ADHD^{144, 512, 513, 520, 627, 628}. As all of the reviews included some studies that did not match the review protocol (for example, treatments not on the protocol, studies that included only known responders), no review was fully included. Rather, the references of each review were checked, and the data from relevant studies were independently extracted and assessed for quality.

A network meta-analysis was considered for this question but deemed inappropriate due to concerns over differences in trial populations, exact trial interventions and insufficient data available for the relevant outcomes (see the methodology chapter for further details).

1.1.3 Clinical evidence

1.1.3.1 Included studies (children under the age of 5)

Four RCTs were included in the review^{41, 275, 291, 540} that evaluated the effectiveness of pharmacological treatments in pre-school age children (under 5 years of age); these are summarised in Table 2 below.

Two studies compared the effectiveness of methylphenidate versus placebo^{275, 291}, one study compared risperidone versus placebo⁴¹, while the other compared risperidone versus standard treatment ⁵⁴⁰. One of these studies⁴¹ did not state whether any children included in the sample had previously received medication. The other studies included both stimulant naïve children and children that had previously received psychotropic medication^{146, 275, 291}. The last study compared risperidone to standard treatment had both groups receiving methylphenidate ⁵⁴⁰. Evidence from these studies is summarised in the clinical evidence summary tables below (Table 5, Table 6 and Table 7)

See also the study selection flow chart in appendix C, study evidence tables in appendix D, forest plots in appendix E and GRADE tables in appendix F.

1.1.3.2 Excluded studies

See the excluded studies list in appendix I.

1.1.3.3 Summary of clinical studies included in the evidence review (children under the age of 5)

Table 2: Summary of studies included in the evidence review for pre-school children

Study	Intervention and comparison	Population	Outcomes	Comments
Arabgol 2015 ⁴¹	Intervention: Risperidone 2mg/d in two divided doses (n=20) Comparison: Methylphenidate 20mg/d in two divided doses (n=18)	Pre-school children aged 3-6 years who met DSM-IV-TR criteria for ADHD. (n=38)	ADHD symptoms (ADHD-RS) at 6 weeks Discontinuation due to adverse events at 6 weeks	All/mixed subtypes (57.57% combined, 33.33% hyperactive/impulsiv e, 9.09% inattentive). Total scores parent ADHD-RS approximately 28. Baseline scores of ADHD-RS show the majority of the population had moderate ADHD.
Ghuman 2009 ²⁷⁵	Intervention 1: CNS stimulants – Methylphenidate initiated at 1.25mg t.i.d. and titrated based on response and tolerance Intervention 2: placebo Crossover trial (n=17)	Children aged 3 to 5 years who met the DSM-IV criteria for autistic disorder, Asperger disorder, or pervasive development disorder. Subjects were included only if they exhibited impairing symptoms of	ADHD symptoms (Conners parent rating scale) at 4 weeks Behaviour outcomes at 4 weeks	Mixed line. 8 children were drug naïve and 6 had received previous psychotropic medication. Mean baseline scores of 34.86 on CPRS

	Intervention and			
Study	comparison	Population	Outcomes	Comments
		hyperactivity and impulsivity in multiple settings, and met severity criteria based on the Hyperactive-Impulsive subscale T-score of 65, 1.5(SD) on the CPRS or CTRS.		
Greenhill 2006 ²⁹¹ (PA TS study)	Methylphenidate multiple doses (n=165) Comparison: placebo (n=165)	Children aged 3 to 5.5 years that met the DSM-IV criteria for ADHD	Treatment response at 4 weeks (SNAP-IV)	Children were stimulant naïve but had all undergone non-pharmacological treatment (parent-training programme) and been through a crossover methylphenidate trial immediately prior to the parallel phase whose efficacy results are included here
Safavi 2016 540	Risperidone initiated at 1.25 mg/day and increased by 0.25-0.5mg each week to a maximum of 2mg/day + methylphenidate (n=21) Comparison: Methyphenidate alone (n=21)	Children aged 3 – 6 years that met the DSM-IV criteria for ADHD	ADHD symptoms – total, inattention, hyperactivity CGI-I Behaviour outcomes Discontinuation due to adverse events Serious adverse events All reported at PT 6 weeks.	Both groups were given methylphenidate. Methylphenidate was started at a dose of 2.5 mg twice daily and was increased 2.5-5mg each week based on the treatment response and the patients tolerance, to a maximum of 20/day.

See appendix D for full evidence tables.

1.1.3.4 Included studies (children and young people aged 5 to 18)

Seventy RCTs were included in the review^{3, 25, 35, 45, 62, 67, 87, 89, 95, 100, 118, 129, 142, 167, 172, 177, 178, 181, 198, 200, 202, 208, 235, 260, 267, 272, 293, 309, 316, 341, 346, 347, 351, 362, 367, 379, 390, 391, 430, 450, 452, 456, 457, 460, 469, 471, 476, 479, 491, 503, 539, 546, 553, 554, 576, 577, 590, 592, 598, 615, 631, 633, 639, 647, 657, 658, 672, 695, 702, 712 that evaluated the effectiveness of pharmacological treatments in children and young people (5-18 years of age); these are summarised in Table 3 below. The following comparisons were included in the review:}

- eight RCTs compared immediate release methylphenidate versus placebo^{172, 178, 293, 491, 503, 576, 633, 702}
- four RCTs compared osmotic-release oral system methylphenidate versus placebo 3, 167, 235, 476

- one RCT compared immediate release methylphenidate versus extended release methylphenidate ⁷⁰²
- one RCT compared lisdexamfetamine versus placebo ¹⁶⁷
- one RCT compared methylphenidate versus lisdexamfetamine ¹⁶⁷
- 26 RCTs compared atomoxetine with placebo ^{25, 45, 62, 100, 118, 200, 202, 208, 267, 272, 309, 316, 341, 367, 391, 430, 450, 452, 460, 476, 592, 598, 615, 657, 658, 672}
- two RCTs compared atomoxetine versus methylphenidate ^{476, 647}
- one compared atomoxetine versus quanfacine extended release 341
- one RCT compared guanfacine versus placebo 553
- eight RCTs compared guanfacine extended release versus placebo ^{89, 181, 341, 379, 479, 546, 554, 695}
- four RCTs compared clonidine versus placebo^{351, 491, 577, 633}
- one RCT compared clonidine versus methylphenidate ⁴⁹¹
- one RCT compared clonidine versus desigramine 577
- one RCT compared clonidine versus carbamazepine ⁴⁷¹
- two RCTs compared desipramine versus placebo ^{577, 590}
- one RCT compared venlafaxine versus methylphenidate 712
- three RCTs compared risperidone versus placebo ^{129, 347, 469}
- one RCT compared aripiprazole versus placebo ⁶³¹
- one RCT compared buspirone versus placebo ¹⁹⁸
- two RCTs compared buspirone versus methylphenidate ^{198, 459}
- two RCTs compared bupropion with placebo ^{142, 177}
- two RCTs compared buproprion versus methylphenidate ^{67, 346}
- three RCTs compared modafinil versus placebo ^{95, 362, 539}
- one RCT compared modafinil versus methylphenidate ³⁵
- one RCT compared melatonin versus placebo 639
- one RCT compared amantadine versus methylphenidate ⁴⁵⁷
- two RCTs compared clonidine and methylphenidate combined versus methylphenidate monotherapy, clonidine monotherapy and placebo monotherapy⁴⁹¹.
- one RCT compared atomoxetine versus fluoxetine versus atomoxetine.³⁹⁰

Evidence from these studies is summarised in the clinical evidence summary tables below.

See also the study selection flow chart in appendix C, study evidence tables in appendix D, forest plots in appendix E and GRADE tables in appendix F.

Table 3: Summary of studies included in the review for children and young people

Study	Intervention and comparison	Population	Outcomes	Comments
Abikoff 2009 ³	Intervention: osmotic release oral system (OROS) methylphenidate (mean dose 48.3mg) Comparison: Placebo Crossover trial (n=19)	Children aged 8 to 13 years who met the DSM-IV criteria for ADHD	ADHD symptoms (SNAP-IV parent and teacher rated) at 4 weeks	All children stimulant naïve ADHD-RS scores 1.5SDs above gender and age norms 58% inattentive subtype; the rest unspecified
Allen 2005 ²⁵	Intervention: Atomoxetine 0.5mg/kg per day to	Children aged 7 to 17 years that met DSM-IV criteria for	ADHD symptoms (ADHD Rating Scale) at 18 weeks	68.2% had previous stimulant

	Intervention and			
Study	comparison	Population	Outcomes	Comments
	1.5mg/kg per day (n=76) Comparison: Placebo (n=72)	ADHD and had concurrent Tourette's syndrome or chronic motor tic disorder. (n=148)	Discontinuation due to adverse events at 18 weeks	ADHD-RS scores 1.5SDs above gender and age norms. 60.8% combined subtype, 35.5% inattentive and 3.4% hyperactive/impu lsive. Baseline scores of CGI-S show the majority of the population had moderate ADHD.
Amiri 2008 ³⁵	Intervention: Modafinil 200- 300mg/day (n=30) Comparison: Methylphenidate 20mg/d if <30kg, 30mg/d if >30kg (n=30)	Children aged 6-15 years who were newly diagnosed with ADHD according to DSM- IV-TR criteria. (n=60)	ADHD symptoms (ADHD Rating Scale) at 6 weeks	Unclear line All subjects had combined subtype ADHD. ADHD-RS-IV school version scores >1.5SD above norms for age and gender. ADHD-RS-IV scores at baseline approximately 40 (parent) and 35 (teacher).
Anon 2002 633	Intervention: Methylphenidate; mean dose 25.7mg/day (n=37) Intervention 2: Clonidine; mean dose 0.25mg per day (n=34) Intervention 3: Clonidine and methylphenidate combination; mean doses 0.25mg/day and 26.1mg/day (n=33) Comparison: Placebo (n=32)	Children aged 7 to 14 years who met the DSM-IV criteria for ADHD and Tourette's disorder, chronic vocal tic disorder or chronic motor tic disorder (n=136)	ADHD symptoms (Conners ASQ) at 16 weeks Discontinuation due to adverse events at 16 weeks	28% combined type; 70% inattentive; 2% hyperactivity subtype ADHD symptoms scores indicate the majority of participants had moderate ADHD. 58% of participants had previously used stimulants and 36% had prior use of clonidine
Arnold	Intervention:	Children aged 5-15	ADHD symptoms	Subjects also
200645	Atomoxetine 0.3-	years who met	(DSM-IV) at 6	had autism

	Intervention and			
Study	comparison	Population	Outcomes	Comments
	O.4mg/kg/day Comparison: Placebo Crossover trial (n=16)	DSM-IV criteria for ADHD.	weeks Behavioural outcomes at 6 weeks	spectrum disorder. Subtype and previous medication status not stated. CGI-S 4.69 (SD 0.60). Baseline scores of CGI-S show the majority of the population had moderate ADHD.
Bangs 2007 ⁶²	Intervention: Atomoxetine. target dose was 1.2mg/kg per day which could be increased to 1.8mg/kg (n=72) Comparison: Placebo (N=70)	Children and adolescents aged 12-18 who met DSM-IV criteria for ADHD (n=142)	ADHD symptoms (ADHD Rating Scale) at 9 weeks Dropped out due to adverse events at 9 weeks	79% had prior exposure to stimulants All subtypes (43% combined, 47% inattentive, 10% is hyperactive-impulsive) with severity over 1.5 SDs above ADHD-RS norms. ADHD-RS-IV score at least 1.5 SD above age and sex norms and a Children's Depression Rating Scale-Revised total score of 40 or more. Baseline scores of ADHD-RS show the majority of the population had severe ADHD.
Barrickman 1995 ⁶⁷	Intervention: Bupropion 50- 200mg/day Comparison: Methylphenidate 20- 60mg/day Crossover trial (N = 18)	Children aged 7-16 with a diagnosis of ADHD according to DSM-III-R	ADHD symptoms (lowa-Conners Abbreviated Parent and Teacher Questionnaire) at 6 weeks Adverse events at 6 weeks	10 of 15 had previously taken Methylphenidate up to two weeks before enrolling. Results at seven weeks. Subtype status not stated. Subjects' CGI was "severe" in 12 and "moderate" in three.
Block	Intervention:	Children aged 6 to	ADHD symptoms	75% combined

Atomoxetine (mean dose 1.25mg/kg per day) (n=195) Comparison: placebo (n=93) Biederman 2006 ³⁶ Biederman 2006 ³⁷ Biederman 2007 ⁸⁷ C(Childress 2007 ⁸⁷ C(Childress 2001) Biederman 2007 ⁸⁷ C(Childress 2001) Comparison: placebo (n=93) Comparison: placebo (n=94) Children 6 to 17 Severity: A RS score 1.5SDs ab age and go norms. Children 6 to 17 Severity: A RS score 1.5SDs ab age and go norms. Children 6 to 17 Severity: A RS score 1.5SDs ab age and go norms. Children 6 to 17 Serious adverse events at 9 weeks Discontinuation due to not not not not not not not not not		Intervention and			
dose 1.25mg/kg per day (n=195) Comparison: placebo (n=93) Modafinil. Titrated from 85mg to 425mg per day (n=197) Placebo (n=51) Biederman Placebo (n=51) Children 6 to 17 years with ADHD according to DSM-ly-Tretrieria (n=248) Placebo (n=51) Children 6 to 17 years with ADHD according to DSM-ly-Tretrieria (n=248) Placebo (n=51) Children 6 to 17 years with ADHD according to DSM-ly-Tretrieria (n=248) Seventy of RS score ever exclus 30% had previously received stimulant treatment. Clinical Gli impressions – improvement at 9 weeks Serious adverse events at 9 weeks Discontinuation due to adverse events at 9 weeks to a deverse events at 9 weeks to a deverse events at 1 east 1.1 above non values for and gende Town of the provious previously received atomoxetif those with intolerable adverse event at 9 weeks Serious adverse events at 9 weeks Discontinuation due to adverse events at 9 weeks to a teleast 1.1 above non values for and gende Town of the provious previous previously received atomoxetif those with intolerable adverse event at 9 weeks. Serious adverse events at 9 weeks Discontinuation due to adverse events at 9 weeks to a teleast 1.1 above non values for and gende Town of the provious previous prev		comparison			Comments
per day (n=197) Placebo (n=51) Placebo (n=54) Placebo (n=54)	2009 ¹⁰⁰	dose 1.25mg/kg per day) (n=195) Comparison: placebo	the DSM-IV criteria		Severity: ADHD-RS score 1.5SDs above age and gender norms. Previous non-responders to atomoxetine or those with intolerable adverse effects were excluded. 30% had previously received stimulant
2007 ⁸⁷ Lisdexamfetamine 12 years who met 4 weeks subtype (Childress dimesylate 30- the DSM-IV criteria Discontinuation due		from 85mg to 425mg per day (n=197)	years with ADHD according to DSM-IV-TR criteria	impressions – improvement at 9 weeks Serious adverse events at 9 weeks Discontinuation due to adverse events	("moderately ill" or worse). ADHD-RS-IV total and/or subscale score at least 1.5 SDs above normal values for age and gender 76% combined subtype, 20.6% inattentive subtype, 3.4% hyperactive-impulsive subtype Participants were stimulant naïve or had manifested an unsatisfactory response to stimulant
Long-	2007 ⁸⁷ (Childress 2014 ¹⁵⁵ ,	Lisdexamfetamine	12 years who met	4 weeks Discontinuation due to adverse events	96% combined subtype ADHD-RS-IV scores of 28 or

	Intervention and			
Study	comparison	Population	Outcomes	Comments
2008 ⁴¹⁸)	Comparison: Placebo (n=72)			Unclear line of treatment: previous non-responders were excluded
Biederman 2008 ⁸⁹	Interventions: Extended release guanfacine 2mg/d (n=87) Extended release guanfacine 3mg/d (n=86) Extended release guanfacine 4mg/d (n=86) Comparison: Placebo (n=86)	Children aged 6-17 who met DSM-IV criteria for a primary diagnosis of ADHD combined subtype, predominantly inattentive subtype, or predominantly hyperactive-impulsive subtype (n=345)	ADHD symptoms (ADHD Rating Scale) at 5 weeks Clinical Global Impressions - Improvement scale at 5 weeks Behavioural outcomes at 5 weeks Discontinuation due to adverse events at 5 weeks	All/mixed subtypes (Inattentive 26.1%, Hyperactive-impulsive 2%, Combined 71.9%) All patients who received GXR began dosing at 1mg/day. GXR dosages were escalated weekly in 1mg increments beginning at 1mg/day at week 1 of the double blind treatment period with the highest dosages given during weeks 4 and 5. Baseline scores of ADHD-RS show the majority of the population had severe ADHD.
Buitelaar 2001 ¹²⁹	Intervention: Risperidone 0.5mg BD initially, the dose could be increased to 1mg/day, max dose 5mg BD (n=19) Comparison: Placebo (n=19)	Adolescents aged 12-18 hospitalised due to a chronic pattern of repetitive aggressive behaviour with a DSM-IV diagnosis of conduct disorder, oppositional defiant disorder or ADHD, and below-average intelligence (n=38)	Behavioural outcomes at 6 weeks Serious adverse events at 6 weeks	70% naïve to psychotropics. 68% of the population had a comorbid diagnosis of ADHD. Subtype not stated. Baseline scores of CGI-S show the majority of the population had moderate ADHD.
Brown 2006 ¹¹⁸ ; Weiss 2005 ⁶⁶³	Intervention: Atomoxetine 0.8- 1.8mg/kg/day (n=101)	Children aged 8-12 with diagnosis of ADHD confirmed by DSM-IV (n=153)	ADHD symptoms (ADHD Rating Scale) at 7 weeks Quality of life at 7 weeks	Allowed previous use of stimulant (60%) up to one week before enrolling.

Study	Intervention and	Population	Outcomes	Comments
Study	comparison Comparison: Placebo (n=52)	Population	Outcomes	Results at six weeks. ADHD was classified as hyperactive/impu Isive in one subject (1%), inattentive in 41 (27%), and combined in 111 (73%). ADHDRS-TV mean and SD was 65.6 (5.2) in active group and 64.4 (6.3) in control. Baseline scores of CGI-S show the majority of the population had moderate ADHD.
Casat 1987 ¹⁴² (Casat 1989 ¹⁴¹)	Intervention: Bupropion, max dose 150mg/day if 20- 30kg, 200mg/day if 30-40kg and 250mg/day if >40kg (n=20) Comparison: Placebo (n=10)	Children aged 6-12 years who met DSM-III criteria for ADHD. (n=30)	ADHD symptoms (Conners Parent Teacher Questionnaire) at 6 weeks Clinical Global Impressions - Improvement Scale at 6 weeks Discontinuation due to adverse events at 6 weeks	87% of the population were stimulant naïve. All subjects were hyperactive subtype and scored >1.5 on the Hyperactive factor for the teacher, and >1.5 on the Impulsive-Hyperactive or Restless-Immature factors for the parent. Baseline scores of CGI-S show the majority of the population had moderate ADHD.
Coghill 2007 ¹⁷²	Intervention: Methylphenidate (0.6-1.2mg/kg per day) Comparison: Placebo Crossover trial (n=25)	Children aged 7 to 15 years who met the DSM-IV or ICD- 10 criteria for ADHD	ADHD symptoms (Parent/Teacher Conners' Global Index) at 4 weeks Clinical global impressions (improvement) at 4 weeks	All participants drug naïve All participants combined subtype
NCT00763 971 trial: Coghill	Intervention: Lisdexamfetamine dimesylate 30-	Children 6 to 16 years with ADHD according to DSM-	ADHD symptoms (ADHD-RS) at 7 weeks	ADHD-RS-IV score of 28 or higher

	Intervention and			
Study	comparison	Population	Outcomes	Comments
2013 ¹⁶⁷ (Coghill 2014 ¹⁷¹ , Banaschew ski 2013 ⁶¹ , Coghill 2014 ¹⁷⁰)	70mg/day (n=111) Comparison: Methylphenidate 18- 54mg per day (n=111) Comparison: placebo (n-110)	IV-TR criteria (n=336)	Discontinuation due to adverse events at 7 weeks Clinical global impressions (improvement) at 7 weeks Academic outcomes at 7 weeks	63% had previously been treated with ADHD medication; previous non-responders to OROS MPH excluded and those whose current ADHD medication provided effective control of their symptoms.
Conners 1980 ¹⁷⁸	Intervention: Methylphenidate, max dose 60mg/day (n=20) Comparison: Placebo (n=21)	Children aged 6-11 years with physician diagnosed hyperkinesis (n=60, 19 subjects in third group not relevant to protocol)	ADHD symptoms (Conners Parent Questionnaire) at 8 weeks	Unclear line of treatment
Conners 1996 ¹⁷⁷	Intervention: Bupropion, max dose of 150 mg/day if 20-30kg, 200mg/day if 31-40kg and 250mg/day if >40kg (n = 72) Comparison: Placebo (n = 37)	Children aged 6-12 years who met DSM-III criteria for ADHD (n=109)	ADHD symptoms (Conners Abbreviated Parent Questionnaire) at 6 weeks Discontinuation due to adverse events at 6 weeks	Unclear line of treatment. All subjects were required to have scores of at least 1.5 on the Conners Parent Questionnaire Hyperactive-Immature or Conduct Disorder factors, and the Hyperactive or Conduct Disorder factors from the Conners Teacher Questionnaire.
Connor 2010 ¹⁸¹	Intervention: Extended release guanfacine, max dose 4mg/day (n=138) Comparison: Placebo (n=79)	Children aged 6-12 years who met DSM-IV criteria for ADHD and oppositional symptoms. (n=217)	Discontinuation due to adverse events at 8 weeks	Unclear line of treatment. All subtypes (Inattentive (12.6%), Hyperactive (3.3%), and Combined

Study	Intervention and comparison	Population	Outcomes	Comments
				(84.1%)). Subjects had a baseline score of 24 or more on the ADHD-RS-IV and a baseline score of 14 or more for males and 12 or more for females on the oppositional subscale of CPRS-R:L. Baseline scores of ADHD-RS show the majority of the population had severe ADHD.
Davari- ashtiani 2010 ¹⁹⁸	Intervention: Buspirone maximum dose 45mg/d (n=18) Comparison: Methylphenidate maximum dose 60mg/d(n=16)	Children aged 6-12 years who met DSM-IV-TR diagnostic criteria for ADHD. (n=34)	ADHD symptoms (ADHD Rating Scale) at 6 weeks Serious adverse events at 6 weeks Discontinuation due to adverse events at 6 weeks	Drug naïve. All children diagnosed with combined ADHD subtype. Mean baseline severity scores on ADHD-RS was around 32 for parent and teacher. Baseline scores of ADHD-RS show the majority of the population had severe ADHD.
De Jong 2009 ²⁰⁰	Intervention: Atomoxetine 1.2mg/kg per day. Mean dose 1.11(0.12)mg/kg per day Comparison: Placebo Crossover trial: ADHD alone (n=16) ADHD and reading disorder (n=20)	Children aged 8 to 12 years who met DSM-IV criteria for ADHD and reading disorder. (n=36)	ADHD symptoms (ADHD Rating Scale) at 4 weeks Clinical global impressions – Improvement scale at 4 weeks	Unclear line All children diagnosed with combined subtype. Mean (and SD) ADHD-RS score in the ADHD alone group, was 37.8 (9.0), in the combined ADHD-RD group was 39.0 (9.1). Baseline scores of ADHD-RS show the majority of the population had severe ADHD.
Dell'agnello 2009 ²⁰²	Intervention: Atomoxetine	Children aged 6-15 years who met	ADHD symptoms (CARS ADHD	20% of the atomoxetine

	Intervention and			
Study	comparison	Population	Outcomes	Comments
	1.2mg/kg/d(n=105) Comparison: Placebo (n=32)	DSM-IV diagnostic criteria for ADHD and oppositional defiant disorder. (n=137)	index) at 8 weeks Discontinuation due to adverse events at 8 weeks	group and 12.5% of the placebo group had previous therapy. 89% of the population diagnosed with combined subtype.
Dittmann 2011 ²⁰⁸ ; Wehmeier 2011 ⁶⁵⁶	Intervention: Atomoxetine max dose 1.2mg/kg (n=121) Comparison: Placebo (n=60)	Children aged 6-17 years who met DMS-IV criteria for ADHD (n=181)	ADHD symptoms (Swanson, Nolan, and Pelham Rating Scale-Revised) at 9 weeks Quality of life at 9 weeks	44% previously treated with a stimulant. 75% of the population diagnosed with combined subtype.
Findling 2008 ²³⁵	Intervention: OROS methylphenidate, max dose 54mg/day (n=91) Comparison: Placebo (n=85)	Children aged 6-12 years who met DMS-IV criteria for ADHD (n=274; n=98 in third arm not relevant to review)	Discontinuation due to adverse events at 5 weeks	85% drug naïve. 80.5% of the study population were of the combined subtype of ADHD, 17% of the inattentive subtype, 1.4% of the hyperactive/impu lsive subtype and 1.06% of the unclassified subtype.
Gadow 2008 ²⁶⁰ (²⁶² Gadow 2007 ²⁶¹)	Intervention: IR Methylphenidate 0.1- 0.5mg/kg per day Comparison: Placebo Crossover trial (n=31)	Children aged 6 to 12 years who met the DSM-III or DSM-IV criteria for ADHD	ADHD symptoms (Abbreviated teachers/parents rating scale, Conners rating scale) at 2 weeks	Subtype not stated 37% had previous history of medication for ADHD Mean score of 20.7 on Child Symptom Inventory (parent rated)
Gau 2007 ²⁶⁷	Intervention: Atomoxetine 1.2- 1.8mg/kg/day, mean daily dose 43.12mg (n=72) Comparison: placebo (n=34)	Children aged 6-16 years diagnosed with ADHD according to the DSM-IV. (n=106)	ADHD symptoms (ADHD - Rating Scale) at 6 weeks Discontinuation due to adverse events at 6 weeks	Baseline scores of CGI-S show the majority of the population had moderate ADHD. 73% combined

	Intervention and			
Study	comparison	Population	Outcomes	Comments
				subtype, 27% combined subtype, and no participants had the predominantly hyperactive subtype.
Geller 2007 ²⁷²	Intervention: Atomoxetine, max dose 120 mg/day (n=87) Comparison: Placebo (n=89)	Children aged 8-17 years diagnosed with ADHD according to the DSM-IV. (n=176)	ADHD symptoms (ADHD - Rating Scale) at 12 weeks Discontinuation due to adverse events at 12 weeks	37.5% were stimulant naïve All subjects met DSM-IV criteria for ADHD and for at least one of the following anxiety disorders: separation anxiety disorder, generalised anxiety disorder, or social phobia. 75% were of the combined subtype, 23% inattentive and 1% hyperactive/impulsive.
Greenhill 2002 ²⁹³	(n=155) Intervention 1: CNS stimulants – Methylphenidate (maximum 60mg/day) (n=159) Intervention 2: No treatment - Placebo.	(n=321) Children aged 6 to 16 years diagnosed with ADHD according to DSM-IV criteria	Discontinuation due to adverse events at 3 weeks	Combined and predominantly hyperactive/impu Isive subtypes only 64% had been previously treated for ADHD
Handen 2015 ³⁰⁹	Intervention 1: Atomoxetine (n=32), mean dose 49.8 (23.3) mg/ day. Intervention 2: Atomoxetine and parent training (n=32) Comparison: placebo (n=64)	Children aged 5 to 14 years who met the DSM-IV criteria for ADHD (n=128)	ADHD symptoms total at 10 weeks CGI-I at 10 weeks behaviour outcomes at 10 weeks	Severity: mixed
Harfterkam p 2012 ³¹⁶ ; Harfterkam p 2014 ³¹⁵	Intervention: Atomoxetine, fixed dose of 1.2mg/kg/day (n=48)	Children aged 6 to 17 diagnosed with ADHD and ASD according to the DSM-IV. (n=97)	ADHD symptoms (ADHD - Rating Scale) at 8 weeks Clinical global impressions -	37% received no previous drug treatment All subjects scored over 1.5

	Intervention and			
Study	comparison	Population	Outcomes	Comments
	Comparison: Placebo (n=49)		Improvement) at 8 weeks Discontinuation due to adverse events at 8 weeks	SD above age- standard norms for ADHD-RS. Sub-type not stated. Baseline scores of CGI-S show the majority of the population had moderate ADHD.
Huss 2014 341	Intervention 1: Guanfacine 4- 7mg/day (n=115) Intervention 2: Atomoxetine 1.2mg/kg per day; mean dose 42.1(20.1)mg per day mean (n=112) Comparison: placebo (n=111)	Children aged 6 to 17 years who met the DSM-IV criteria for ADHD (n=338)	Clinical global impressions – improvement at 10 to 13 weeks ADHD symptoms (ADHD Rating Scale) at 10 to 13 weeks Discontinuation due to adverse events at 13 weeks	85% combined, 12% inattentive and 3% hyperactive impulsive Moderate severity (ADHD- RS score of 32 or higher at baseline) Unclear line of treatment
Jahangard 2017 ³⁴⁷	Intervention: Risperidone 0.5 mg/d (=42) Comparison: placebo (n=42)	Children aged 7 to 10 years who met the DSM-IV criteria for ADHD (n=84)	ADHD symptoms – inattention, hyperactivity Behaviour outcomes Emotional dysregulation All reported PT at 8 weeks	All participants were on methylphenidate (1 mg/kg/d), Ritalin, sustained.
Jain 2011 ³⁵¹	Intervention: Clonidine (0.2mg/kg per day and 0.4mg/kg per day) (n=158) Comparison: Placebo (n=78)	Children 6 to 17 years with ADHD according to DSM- IV-TR criteria (n=236)	ADHD symptoms (ADHD rating scale) at 8 weeks Serious adverse events at 8 weeks Discontinuation due to adverse events at 8 weeks	Minimum score of 26 on ADHD- RS
Jafarinia 2012 ³⁴⁶	Intervention: Bupropion 100mg/d if <30kg, 150mg/d if >30kg(n=20) Comparison: Methylphenidate 20mg if <30kg, 30mg is >30kg (n=20)	Children and adolescents aged 6-17 who met the DSM-IV-TR diagnostic criteria for ADHD (n=44)	ADHD symptoms (ADHD - Rating Scale) at 6 weeks Serious adverse events at 6 weeks Discontinuation due to adverse events at 6 weeks	All patients were drug naïve. All subjects scored over 1.5 SD above agestandard norms for ADHD-RS. Subtype diagnosis not stated. Baseline scores of ADHD-RS show the

	Intervention and			
Study	comparison	Population	Outcomes	majority of the population had severe ADHD.
Kahbazi 2009 ³⁶²	Intervention: Modafinil 200mg is <30kg, 300mg if >30kg (n=23) Comparison: Placebo (n=23)	Children and adolescents aged 6-15 who met the DSM-IV diagnostic criteria for ADHD (n=46)	ADHD symptoms (ADHD - Rating Scale) at 5 weeks	New patients, implied drug naïve. All patients with combined subtype. ADHD-RS-IV total or subscale scores > 1.5SD compared to norms for age and gender. Mean baseline scores approximately 36. All subjects had combined-type ADHD. Baseline scores of ADHD-RS show the majority of the population had severe ADHD.
Kelsey 2004 ³⁶⁷	Intervention: Atomoxetine. Maximum of 1.8mg/kg per day (n=133) Comparison: Placebo. (n=64)	Children aged 6-12 who met ADHD diagnostic criteria as defined by DSM- IV (n=197)	ADHD symptoms (ADHD - Rating Scale) at 8 weeks Discontinuation due to adverse events at 8 weeks	52.5% had previous stimulant exposure. Participants were required to have an ADHD-RS score of 1.5SDs above gender and age norms. 96% combined type, 28% inattentive, 3% hyperactive impulsive. Baseline scores of CGI-S show the majority of the population had moderate ADHD.
Kratochvil 2005 ³⁹⁰	Intervention: Atomoxetine 1.2mg/kg per day and fluoxetine 20mg/day (n=127)	Children aged 7-17 years old who met ADHD diagnostic criteria as defined by DSM-IV and comorbid	ADHD symptoms (ADHD-RS) at 8 weeks Discontinuation due to adverse events at 8 weeks	All/mixed subtypes (77.3% combined, 20.7% inattentive and 2% hyperactive).

Study	Intervention and comparison	Population	Outcomes	Comments
Oluuy	Comparison: Atomoxetine 1.2mg/kg per day and placebo; (n=46)	depressive or anxiety symptoms (n=173) 45.7% of participants had major depression and 31.85% generalised anxiety disorders	Cutcomics	Line of treatment unclear. ADHD-RS scores at least 1.5SDs above age and gender norms.
Kratochvil 2011 ³⁹¹	Intervention: Atomoxetine 0-8- 1.8mg/kg/d (n=51) Comparison: Placebo (n=50)	Children aged 5-6 years old who met ADHD diagnostic criteria as defined by DSM-IV (n=101)	ADHD symptoms (ADHD-RS) at 8 weeks Discontinuation due to adverse events at 8 weeks	All/mixed subtypes (82% combined). 18% of participants not drug naïve. Participants had mean total ADHD-RS scores were 38 (parent) and 36 (teacher) at baseline. Baseline scores of ADHD-RS show the majority of the population had severe ADHD.
Kollins 2011 ³⁷⁹	Intervention 1: Extended release guanfacine 1-3 mg/ day (n=121) Control: Placebo. (n=57)	Children and adolescents 6-17 meeting DSM-IV- TR ADHD criteria (n=178)	ADHD symptoms (ADHD - Rating Scale) at 6 weeks Discontinued due to adverse effects at 6 weeks	Previous treatment allowed, proportion not stated. ADHD subtype not stated. All subjects had a baseline score of >24 on the ADHD-RS-IV and a baseline score> 4 on the CGI-S scale.
Martenyi 2010 ⁴³⁰	Intervention: Atomoxetine, titrated to a max dose of 1.8mg/kg/day (n=72) Comparison: Placebo (n=33)	Children and adolescents aged 6-16 who met the DSM-IV diagnostic criteria for ADHD (n=105)	ADHD symptoms(ADHD - Rating Scale) at 6 weeks Serious adverse events at 6 weeks Discontinuation due to adverse events at 6 weeks	All participants were stimulant naive, however 40% were on nootropics (n=30) or psychotropics (n=14) before the trial, and 10% continued another medication during the trial. All ADHD

	Intervention and			
Study	comparison	Population	Outcomes	Comments
				subtypes were included, 72.4% combined, 24% inattentive, 5% hyperactive. Baseline scores of ADHD-RS show the majority of the population had severe ADHD.
Michelson 2001 ⁴⁵² (Ne wcorn 2005) ⁴⁷⁸	Intervention: Atomoxetine 0.5mg/kg/d - 1.8mg/kg/d (n=213) Comparison: Placebo (n=84)	Children and adolescents aged 8-18 who met the DSM-IV diagnostic criteria for ADHD (n=297)	Quality of life at 13 weeks ADHD symptoms (ADHD - Rating Scale) at 13 weeks Clinical Global Impressions - Improvement scale at 13 weeks Behavioural outcomes at 13 weeks Discontinuation due to adverse events at 13 weeks	Unclear line of therapy. All/mixed subtypes. Participants scored 1.5 SDs above age and gender norms on ADHD RS. Baseline scores of ADHD-RS show the majority of the population had severe ADHD.
Michelson 2002 ⁴⁵⁰	Intervention Atomoxetine. Maximum 1.5mg/kg per day. (n=85) Comparison: Placebo. (n=85)	Children aged 6-16 who met DSM-IV criteria for ADHD (n=170)	ADHD symptoms (ADHD - Rating Scale) at 6 weeks Discontinuation due to adverse events at 6 weeks	55.3% had previous stimulant treatment. ADHD-RS-IV scores 1.5 above gender and age norms
Mohamma di 2010 ⁴⁵⁷	Intervention: Amantadine 100mg/d if <30kg, 150mg/d if >30kg (n=20) Comparison: Methylphenidate 20- 30mg/d (n=20)	Children and adolescents aged 6-14 who met the DSM-IV diagnostic criteria for ADHD (n=40)	ADHD symptoms (ADHD - Rating Scale) at 6 weeks	New patients, implied drug naïve. All patients with combined subtype. ADHD-RS-IV >1.5SD above general population. Mean ADHD-RS-IV subscales at baseline = ~15 (inattentive; parent) and 17 (hyperactivity/im pulsivity; parent). Baseline scores of ADHD-RS show the majority of the

	Intervention and			
Study	comparison	Population	Outcomes	Comments
				population had moderate ADHD.
Mohamma di 2012 ⁴⁵⁶	Intervention: Buspirone 20mg if <30kg, 30mg if >30kg (n=23) Comparison: Methylphenidate 20mg if <30kg, 30mg if >30kg(n=23)	Children and adolescents aged 6-14 years who met the DSM-IV diagnostic criteria for ADHD (n=46)	ADHD symptoms (ADHD - Rating Scale) at 6 weeks	All patients drug naïve. All patients had combined subtype of ADHD. Baseline scores of ADHD- RS show the majority of the population had severe ADHD.
Montoya 2009 ⁴⁶⁰	Intervention: Atomoxetine 1.2mg/kg/d(n=100) Comparison: Placebo (n=51)	Children and adolescents aged 6-15 years who were newly diagnosed (≤ 3 months) with ADHD according to DSM-IV-TR (n=151)	ADHD symptoms (ADHD - Rating Scale) at 12 weeks	All patients drug naïve. All/mixed subtypes (63.1% combined, 32.9% inattentive, 4% hyperactive). Mean total ADHD-RD-IV score (parent) = 39 at baseline. Baseline scores of ADHD-RS show the majority of the population had severe ADHD.
Nagaraj 2006 ⁴⁶⁹	Intervention: Risperidone. No dosage details provided. (n=20) Comparison: Placebo (n=20)	Children up to 12 years of aged diagnosed with autism according to the Diagnostic and Statistical Manual of Mental Disorders-IV criteria (n=40)	Behavioural outcomes at 24 weeks	Unclear line. All/mixed subtypes were included.
Nair 2009 ⁴⁷¹	Intervention: Clonidine 8 µg/kg (n=25) Comparison: Carbamazepine. No dosage details provided. (n=25)	Children aged 4-12 years diagnosed with ADHD as per the DSM-IV criteria (n=50)	ADHD symptoms (Vanderbilt rating scale) at 4 weeks	Unclear line. The predominant subtype of ADHD was the combined type (55%). 15% of the study group also had conduct disorder, 12.5% had seizures, and 10% had ODD. Total scores on Vanderbilt rating scale were

	Intervention and			
Study	comparison	Population	Outcomes	Comments
				approximately 45 at baseline.
Newcorn 2008 ⁴⁷⁶	Interventions: Atomoxetine, 0.8-1.8 mg/kg per day (n=82) OROS methylphenidate, 18- 54 mg/day (n=82) Comparison: Placebo (n=27)	Children aged 6-16 diagnosed with ADHD as per the DSM-IV criteria (n=191)	Quality of life at 6 weeks ADHD symptoms (CPRS) at 6 weeks	Subpopulation of stimulant naïve subjects
Newcorn 2013 ⁴⁷⁹ (Stein 2015 ⁵⁹⁹)	Intervention: Extended release guanfacine maximum dose 4mg/d (n=227) Comparison: Placebo (n=113)	Children aged 6-12 years diagnosed with ADHD as per the DSM-IV criteria (n=340)	ADHD symptoms (ADHD - Rating Scale) at 8 weeks Academic outcomes at 8 weeks	Unclear line. All/mixed subtypes (Predominantly inattentive subtype was an exclusion criteria). All participants had ADHD-RS-IV baseline score of 28 or more, and a CGI-S score of 4 or more.
Palumbo 2008 ⁴⁹¹ (Cannon 2009 ¹³⁶ , Daviss 2008 ¹⁹⁹)	Interventions: Clonidine, maximum dose 0.6mg/day (n=31) Methylphenidate, maximum dose 60mg/day (n=29) Methylphenidate and clonidine combination (maximum doses 60mg/day and 0.6mg/day respectively) (n=32) Comparison: Placebo (n=30)	Children aged 7-12 who met the DSM- IV diagnostic criteria for ADHD (n=122)	ADHD symptoms (Conners ASQ-T) at 16 weeks Behavioural outcomes at 16 weeks Discontinuation due to adverse events at 16 weeks	An estimated 47% of participants had been previously treated with stimulants, and 7% had been previously treated with clonidine. Participants were required to have a CGAS score of less than 70 75% combined subtype, 18.8% inattentive, 6.2% hyperactive/impu lsive. Approximately half of the population had comorbid ODD suggesting moderate ADHD.

	Intervention and			
Study	comparison	Population	Outcomes	Comments
Pliszka 2000 ⁵⁰³	Intervention: Methylphenidate, 5- 10mg BD-TDS (n = 20) Comparison: Placebo (n=18)	Children (mean age 8.1± 1.4 years) diagnosed with ADHD established using the Diagnostic Interview Schedule for Children (n=58; n=20 randomised to intervention not relevant to this review)	Clinical global impressions - Improvement scale at 3 weeks	21% had had prior stimulant treatment. All subjects had to be at least 1.5 SD above the mean for his/her age and sex on the IOWA CTRS I/O factor.
Rugino 2003898	Intervention: Modafinil, 200- 300mg/day (n=11) Comparison: Placebo (n=11)	Children aged 5-15 who met DSM-IV for ADHD (n=22)	ADHD symptoms (ADHD - Rating Scale) at 6 weeks Discontinuation due to adverse events at 6 weeks	Unclear line All subjects had an average percentile score for the ADHD Rating Scale IV of 70 or higher
Sallee 2009 ⁵⁴⁶	Intervention: Guanfacine (n=258) All doses – 1, 2, 3 and 4mg/day. Comparison: Placebo (n=66)	Children and adolescents 6-17 meeting DSM-IV- TR ADHD criteria (n=324)	ADHD symptoms (ADHD Rating Scale) at 6 weeks Clinical global impressions – improvement at 6 weeks Discontinuation due to adverse events at 6 weeks	73% combined, 26% inattentive, 2% hyperactive/impu lse Severity: Mixed (Mean ADHD- RS-IV score of 40.1 (SD 8.65)) Unclear line of treatment
Scahill 2001 ⁵⁵³	Intervention: Guanfacine 0.5mg TDS (n=17) Comparison: Placebo (n=17)	Children aged 7-15 who met DSM-IV criteria for ADHD and DSM-IV criteria for tic disorder (n=34)	ADHD symptoms (ADHD - Rating Scale) at 8 weeks Clinical global impressions – Improvement scale at 8 weeks	30% of the population had had previous treatment. All subjects had to have a baseline score of 1.5 or more SD for age and gender on the 10 item conners hyperactivity index
Scahill 2015 ⁵⁵⁴	Intervention: Extended release guanfacine. Maximum 3mg (<25kg) and 4mg (>25kg). (n=30) Comparison: placebo (n=32)	Children aged 5-14 who met the DSM- IV diagnostic criteria for ADHD (n=62)	ADHD symptoms (ADHD - Rating Scale)at 8 weeks Behavioural outcomes at 8 weeks Serious adverse events at 8 weeks Discontinuation due to adverse events at 8 weeks	Mixed line of treatment. A minimum score of 24 on the parent-rated Aberrant behaviour Checklist-hyperactivity subscale, a CGI-S score of moderate or greater and an

	Intervention and			
Study	comparison	Population	Outcomes	Comments
				IQ of 35 (or mental age of 18 months) or greater. Baseline scores of ADHD- RS show the majority of the population had severe ADHD.
Simonoff 2013385	Intervention: Methylphenidate 0.5mg, 1mg and 1.5mg/kg TDS (n=61) Comparison: Placebo (n=61)	Children aged 7-15 with a diagnosis of ICD-10 Hyperkinetic disorder and a full scale IQ of 3-69 (n=122)	ADHD symptoms (Conners ADHD index) at 16 weeks Discontinuation due to adverse events at 16 weeks	Unclear line
Singer 1995 ⁵⁷⁷	Interventions: Desipramine 25mg QDS Clonidine 0.05mg QDS Comparison: Placebo Crossover trial (n=34)	Children aged 7.2- 13.6 diagnosed with ADHD as per the DSM-III criteria (n=34)	Behavioural outcomes at 6 weeks	All patients drug naïve. Comorbidities tic disorder and Tourette's. Baseline scores of the child behaviour checklist show the majority of the population had severe ADHD.
Spencer 2002 ⁵⁹²	Intervention: Atomoxetine. Maximum 2mg/kg per day (n=127) Comparison: Placebo (n=126)	Children diagnosed with ADHD as per the DSM-IV criteria (n=291; n=38 randomised to intervention with no reported data)	ADHD symptoms (ADHD - Rating Scale) at 9 weeks	All patients drug naive Patients were required to have a score on the ADHD-RS at least 1.5 SDs above the age and gender norms for their diagnostic subtype. Baseline scores of ADHD-RS show the majority of the population had severe ADHD.
Spencer 2002 ⁵⁹⁰	Intervention: desipramine. 3.5mg/kg per day (n=21) Comparison: Placebo (n=20)	Children diagnosed with ADHD as per the DSM-IV criteria. All subjects had a history of Tourette disorder or non-Tourette disorder chronic tic	ADHD symptoms (ADHD - Rating Scale) at 6 weeks	53.6% had received previous stimulants. Baseline scores of ADHD-RS show the majority of the

	Intervention and			
Study	comparison	Population	Outcomes	Comments
		disorders. (n=41)		population had severe ADHD.
Spencer 2008 ⁵⁹⁸	Intervention: Atomoxetine 0.5- 1.5mg/kg per day (n=61) Comparison: Placebo (n=56)	Children aged 7 to 17 years who met the DSM-IV criteria for ADHD and Tourette's syndrome (n=117)	ADHD symptoms (ADHD-RS) at 8 weeks Discontinuation due to adverse events at 8 weeks	65.9% combined type; 31% inattentive; 4.1% hyperactivity subtype ADHD-RS scores 1.5SDs above age and gender norms 68.4% of participants had previously used stimulants.
Takahashi 2009 ⁶¹⁵	Intervention 1: Atomoxetine 0.5mg/kg per day (n=62) Intervention 2 Atomoxetine 1.2mg/kg per day (n=60) Intervention 3 Atomoxetine 1.8mg/kg per day (n=61) Comparison: placebo (n=62)	Children aged 6-17 diagnosed with ADHD as per the DSM-IV criteria (n=245)	ADHD symptoms (ADHD - Rating Scale) at 8 weeks Discontinuation due to adverse events at 8 weeks	46% stimulant naïve, 61.2% inattentive subtype, 34.2% combined, 4.5% hyperactive/impu Isive. Baseline scores of ADHD-RS show the majority of the population had severe ADHD.
Tramontina 2009 ⁶³¹	Intervention: Aripiprazole 5 – 20mg/day (n=18) Comparison: Placebo (n=25)	Children aged 8-17 diagnosed with ADHD as per the DSM-IV criteria and DSM-IV bipolar 1 or 2 disorder (n=43)	ADHD (Swanson, Nolan, and Pelham Rating Scale- Revised) symptoms at 6 weeks	None of the patients had previously been treated with aripiprazole. All/mixed subtypes (79% of patients were of combined subtype of ADHD and 21% of either inattentive or hyperactive/impu Isive subtype. Mean SNAP-IV score = 2.21 (intervention) and 2.02 (control); scale = 0-3. Baseline scores of CGI-S

	Intervention and			
Study	comparison	Population	Outcomes	Comments
				show the majority of the population had moderate ADHD.
Van der heijden 2007 ⁶³⁹	Intervention: Melatonin 3mg if <40kg, 6mg if > 40kg (n=54) Comparison: Placebo (n=53)	Children aged between 6-12, diagnosis of ADHD according to DSM- IV criteria and chronic sleep-onset insomnia (SOI) (n=107)	Quality of life at 4 weeks Behavioural outcomes at 4 weeks Discontinuation due to adverse events at 4 weeks	Unclear line of treatment. All/mixed subtypes (73% of patients were of combined subtype of ADHD, 21% of patients were of the inattentive subtype and 3.8% were of the hyperactive/impu Isive subtype). Approximately half of the population had at least one psychiatric comorbidity suggesting moderate ADHD.
Wang 2007131	Intervention: Atomoxetine 0.8-1.8 mg/kg/day (n = 164) Comparison: Methylphenidate 0.2- 0.6 mg/kg/day (n = 166)	Children and adolescents aged 6-16 years, weighing between 20 and 60 kg who met DSM-IV criteria for ADHD (n=330)	ADHD symptoms (ADHD Rating Scale) at 8 weeks Behavioural outcomes at 8 weeks Discontinuation due to adverse events at 8 weeks	24% had had previous exposure to stimulant treatment. All/mixed subtypes (59% of patients were of combined subtype of ADHD, 38% of patients were of the inattentive subtype and 3% were of hyperactive/impu lsive subtype). Baseline scores of CGI-S show the majority of the population had moderate ADHD.
Wehmeier 2012 ⁶⁵⁷ (Wehmeier 2015 ⁶⁵⁵ ,	Intervention: Atomoxetine. Target dose 1.2mg/kg/day (n=63)	Children aged between 6-12, diagnosis of ADHD according to DSM-	ADHD symptoms (ADHD Rating Scale) at 8 weeks	75.2% of the study population were stimulant naive, previous

Study	Intervention and comparison	Population	Outcomes	Comments
Wehmeier 2014 ⁶⁵³)	Comparison: Placebo (n=62)	IV criteria (n=125)	Cutcomes	treatment with atomoxetine was an exclusion criteria. 70.4% of the study population included patients with combined subtype of ADHD, 22.4% with predominantly inattentive subtype and 0.8% with predominantly hyperactive/impu lsive subtype. Baseline scores of CGI-S show the majority of the population had moderate ADHD.
Wehmeier 2011 ⁶⁵⁸	(n=64) Intervention 1: CNS stimulants – Atomoxetine (1.2mg/kg per day) (n=64) Intervention 2: No treatment. Matching placebo.	(n=128) children aged 6 to 12 years who met the DSM- IV criteria for ADHD	Discontinuation due to adverse events at 8 weeks	Exclusion criteria: previous treatment with atomoxetine or other psychotropic medication other than the study drug
Wietecha 2013 ⁶⁷⁰ (Saylor 2010 ⁵⁵² Wietecha 2009 ⁶⁷²)	Intervention: Atomoxetine 1.2mg/kg per day (n=120) Comparison: Placebo (n=89)	Children aged between 6-12, diagnosis of ADHD according to DSM- IV criteria (n=209)	ADHD symptoms (ADHD Rating Scale) at 16 weeks	55% previous stimulant use. 48% combined subtype, 49.8% inattentive subtype. Baseline scores of ADHD-RS show the majority of the population had severe ADHD.
Wilens 2015 ⁶⁹⁵	Intervention: Extended release guanfacine, max dose 4-7mg depending on weight (n=157) Comparison: Placebo (n=155)	Children aged 13- 17 who met DSM- IV criteria for ADHD (n=312)	ADHD symptoms (ADHD Rating Scale) at 13 weeks Academic achievement at 13 weeks Discontinuation due to adverse events at 13 weeks	Around 75% of the population had previously used stimulant medication Baseline scores of CGI-S show the majority of the population had moderate ADHD. 68%

	Intervention and			
Study	comparison	Population	Outcomes	Comments
				combined subtype, 29% inattentive subtype, 3% hyperactive subtype.
Wolraich 2001 ⁷⁰²	Intervention: IR-Methylphenidate 18-54mg/day(n=94) Intervention 2: OROS-MPH 18-54mg/day (n=95) Comparison: placebo (n=89)	Children and adolescents 6-12 meeting DSM-IV-TR ADHD criteria (n=278)	ADHD symptoms (IOWA Conners and SNAP-IV) at 4 weeks Clinical global impressions – improvement at 4 weeks Discontinuation due to adverse events at 4 weeks	73.4% combined, 19.5% inattentive and 7.1% hyperactive/impu lsive 20.2%received no stimulant therapy, 67.7% methylphenidate , 5.7% other medication, 6.4% hadn't received any medication in the previous 4 weeks Severity not stated
Zarinara 2010 ⁷¹²	Intervention: Venlafaxine 50mg if <30kg, 75mg if >30kg (n=19) Comparison: Methylphenidate 20mg if <30kg, 30mg if >30kg (n=19)	Children aged 6-13 diagnosed with ADHD as per the DSM-IV-TR criteria. (n=38)	ADHD symptoms (ADHD Rating Scale) at 6 weeks	Unclear line of treatment All participants combined subtype. Baseline ADHD- RS-IV scores were ~ 30 (teacher)

See appendix D for full evidence tables.

1.1.3.5 Included studies (adults)

Thirty nine RCTs were included in the review^{8, 11, 12, 16, 21, 34, 50, 84, 90, 91, 110, 117, 140, 162, 216, 282, 287, 288, 306, 386, 393, 401, 446, 449, 494, 522, 524, 527, 533, 591, 593, 608, 620, 621, 625, 666, 667, 689, 711 that evaluated the effectiveness of pharmacological treatments in adults these are summarised in Table 4 below. The following comparisons were included in this review:}

- eight RCTs compared immediate release methylphenidate versus placebo^{21, 110, 386, 393, 591, 593, 625, 666}
- twelve RCTs compared controlled release methylphenidate versus placebo^{21, 90, 91, 117, 140, 162, 282, 287, 446, 524, 533, 593}

- three RCTs compared dexamfetamine versus placebo 494, 620, 621
- three RCTs compared lisdexamfetamine versus placebo^{8, 11, 84}
- ten RCTs compared atomoxetine versus placebo^{12, 16, 216, 288, 401, 449, 608, 667, 689, 711}
- one RCT compared guanfacine versus placebo 621
- one RCT compared guanfacine versus dexamfetamine 621
- one RCT compared reboxetine versus placebo 527
- one RCT compared venlafaxine versus placebo ³⁴
- two RCTs compared bupropion versus placebo 306, 393
- one RCT compared bupropion versus methylphenidate ³⁹³
- two RCTs compared modafinil versus placebo 50,620
- one RCT compared modafinil versus dexamfetamine 620
- one RCT compared atomoxetine and buspirone versus placebo 608

Evidence from these studies is summarised in the clinical evidence summary below.

See also the study selection flow chart in appendix C, study evidence tables in appendix D, forest plots in appendix E and GRADE tables in appendix F.

Table 4: Summary of studies included in the review for adults

	Intervention and			
Study	comparison	Population	Outcomes	Comments
Adler 2008 ¹¹ (Mattingly 2013 ⁴³⁶ , Adler 2009 ¹⁰ , Kollins 2011 ³⁸¹)	Interventions: Lisdexamfetamine dimesylate 30mg/d (n=119), lisdexamfetamine dimesylate 50mg/d (n=117), lisdexamfetamine 70mg/d (n=122) Comparison: Placebo (n=62)	Adults aged 18-55 years diagnosed with ADHD according to DSM-IV criteria. (n=420)	Clinical Global Impressions - Improvement scale at 4 weeks Discontinuation due to adverse events at 4 weeks	Unclear line of treatment. All subjects had moderate to severe ADHD as rated by a clinician on ADHD-RS (scores 28 or above).
Adler 2009 ¹²	Intervention: Atomoxetine 80mg/d (n=224) Comparison: Placebo (n=218)	Adults aged 18-65 who met DSM-IV criteria for ADHD and social anxiety disorder. (n=442)	Quality of life at 16 weeks ADHD symptoms (Conners Adult ADHD Rating scale) at 16 weeks CGI-I at 16 weeks Discontinuation due to adverse events at 16 weeks	Unclear line of treatment. 86.9% generalized social anxiety disorder, 23.3% also had generalised anxiety disorder. Baseline scores of CGI-S show the majority of the population had moderate ADHD.
Adler 2009 ¹⁶ (Brown 2011 ¹²¹)	Intervention: Atomoxetine (mean dose 84.5mg/day) (n=94) Comparison: Placebo (n=112)	Adults aged 18 to 54 years who met the DSM-IV criteria for ADHD (n=206)	Quality of life at 6 months ADHD symptoms (Adult ADHD Self Report; Adult ADHD Investigator Symptom Rating	72% combined subtype Unclear line of treatment; exclusion criteria: failure to respond to an adequate trial of

	Intervention and			
Study	comparison	Population	Outcomes	Comments
			Scale; Conners Adult ADHD Rating Scale) at 6 months Discontinuation due to adverse events (6 months)	ADHD stimulant medication, buproprion or other non-stimulant medications.
Adler 2009 ²¹	Intervention: Methylphenidate 36-108mg/day (mean dose 67.7mg/day) (n=113) Comparison: Placebo (n=116)	Adults aged 18 to 65 years who met the DSM-IV criteria for ADHD (n=229)	ADHD symptoms (Adult ADHD Investigator Symptom Report Scale) at 7 weeks Discontinuation due to adverse events at 7 weeks	Severity: AISRS score of 24 or higher Unclear line of treatment; known non-responders were excluded from the study 80% combined subtype
Adler 2013 ⁸ (Adler 2013 ⁹	Intervention: Lisdexamfetamine dimesylate (30- 70mg/day) (n=80) Comparison: Placebo (n=81)	Adults aged 18 to 55 years who met the DSM-IV criteria for ADHD (n=161)	ADHD symptoms (ADHD Rating Scale) at 10 weeks Quality of life at 10 weeks Discontinuation due to adverse events at 10 weeks	81.11% combined, 18.24% inattentive, 0.63% hyperactive- impulsive Severity: baseline score of 39.9 on ADHD-RS Line of treatment unclear
Amiri 2012 ³⁴	Intervention: Venlafaxine 75mg TDS (n=22) Comparison: Placebo (n=22)	Adults aged 18-45 years diagnosed with ADHD according to DSM-IV criteria. (n=44)	ADHD symptoms (Conners Adult ADHD Rating scale) at 6 weeks Serious adverse events at 6 weeks Discontinuation due to adverse events at 6 weeks	All participants were drug naïve. The participants were parents or siblings of children diagnosed to have ADHD.
Arnold 2014 ⁵⁰	Intervention 1: Modafinil 255mg/day (n = 73) Intervention 2: Modafinil 340mg/day (n = 73) Intervention 3: Modafinil 425mg/day (n=74) Intervention 4: Modafinil 510mg/day (n=44) Comparison:	Adults aged 18 and over diagnosed with ADHD according to DSM-IV criteria. (n = 338)	Quality of life at 9 weeks ADHD symptoms (Adult ADHD Self Report Scores) at 9 weeks Behavioural outcomes at 9 weeks Discontinuation due to adverse events at 9 weeks	37% of the population had received ADHD medication within the last 5 years. Baseline CGI-S scores show the majority of the population had moderate ADHD.

	Intervention and			
Study	comparison	Population	Outcomes	Comments
Biederman 2006 ⁹⁰	Placebo (n = 74) Intervention: Methylphenidate CR, maximum dose of 1.3mg/kg (n=72) Comparison: Placebo (n=77)	Adults aged 19-60 years with ADHD according to DSM-IV (n=149)	Discontinuation due to adverse events at 6 weeks	Unclear line of treatment. Baseline CGI-S scores show the majority of the population had moderate ADHD.
Biederman 2010 ⁹¹	Intervention: OROS methylphenidate, max dose 1.3 mg/kg (n = 112) Comparison: Placebo (n=115)	Adults aged 19-60 years with ADHD according to DSM-IV (n=227)	ADHD symptoms (Adult ADHD Investigator Symptom Report Scale) at 6 weeks Discontinuation due to adverse events at 6 weeks	Unclear line of treatment
Biederman 2012 ⁸⁵	Intervention: Lisdexamfetamine , max dose 70mg/day (n=35) Comparison: Placebo (n=34)	Adults aged 18-26 years with ADHD according to DSM-IV (n=69)	ADHD symptoms (ADHD Rating scale) at 6 weeks Behavioural outcomes at 6 weeks Discontinuation due to adverse events at 6 weeks	Unclear line of treatment.
Bouffard 2003 ¹¹⁰	Intervention: IR methylphenidate, max dose 15 mg TDS Comparison: Placebo Crossover trial: (n=38)	Adults aged 17-51 years with ADHD according to DSM-IV	ADHD symptoms (Conners Adult ADHD Rating scale) at 4 weeks Behavioural outcomes at 4 weeks	Unclear line of treatment. All subjects scored 1.5 or more on at least 1 ADHD self-report questionnaire (either Conners' Adult ADHD Rating Scale or the Adult ADHD Problem Behaviours scale
Bron 2014 ¹¹⁷	Intervention: OROS methylphenidate 72mg per day Comparison: Placebo Crossover trial: (n=27)	Adults aged 18-55 years with ADHD diagnosed by DSM-IV	Discontinuation due to adverse events at 6 weeks	All participants were drug naïve, and were initiated in an open label methylphenidate phase, followed by the double blind phase. All participants had combined subtype of ADHD. Baseline scores of ADHD-RS show the majority of the population had moderate ADHD.
Casas	Intervention:	Adults aged 18-65	ADHD symptoms	70% combined

	Intervention and			
Study	comparison	Population	Outcomes	Comments
2013 ¹⁴⁰ (Kooij 2013 ³⁸⁷)	OROS Methylphenidate 54-72mg/day (n=182) Comparison: Placebo (n=97)	years who met the DSM-IV criteria for ADHD (n=279)	(Conners self-reported and investigator reported scales) at 13 weeks Discontinuation due to adverse events at 13 weeks	subtype; 26% inattentive; 4% hyperactive-impulsive CAARS-O:SV score of 36 Unclear line of treatment; known non-responders to methylphenidate were excluded.
Chronis- tuscano 2008 ¹⁶²	Intervention: Methylphenidate, max dose 90 mg (n=9) Comparison: Placebo (n=11)	Adults aged 18 and over with ADHD diagnosed by DSM-IV (n=20)	ADHD symptoms (Conners Adult ADHD Rating Scale) at 2 weeks	Unclear line of treatment. Participants included mothers, 56.5% of the study population comprising mothers were of the combined subtype of ADHD, 34.8% of the inattentive subtype and 8.7% of the hyperactive/impulsive subtype. Baseline scores of CGI-S show the majority of the population had mild ADHD.
Durrell 2013 ²¹⁶ (Adler 2014 ⁷)	Intervention: Atomoxetine, 80- 100mg/day. Mean dose 87.1mg/day (n=220) Comparison: Placebo (n=225)	Adults aged 18-30 years that met DSM-IV criteria for ADHD (n=445)	Quality of life at 12 weeks ADHD symptoms (Conners Adult ADHD Rating Scale) at 12 weeks Behavioural outcomes at 12 weeks Discontinuation due to adverse events at 12 weeks	64% of subjects were drug naïve. Baseline scores of CGI-S show the majority of the population had moderate ADHD. 78% had combined subtype, 21.6% had the inattentive subtype and 0.45% had the hyperactive/impulsive subtype.
Ginsberg 2012 ²⁸²	Intervention: Methylphenidate OROS 72mg/d (n=15) Comparison: Placebo (n=15)	Adult male prison inmates aged 21-61 years with ADHD according to DSM-IV criteria. (n=30)	ADHD symptoms (Conners Adult ADHD Rating Scale) at 5 weeks Behavioural outcomes at 5 weeks	14% had previously received pharmacological treatment. 93% were of the combined subtype of ADHD, 7% were predominantly inattentive subtype. 23.3% of the study

	Intervention and			
Study	comparison	Population	Outcomes	Comments
				population reported lifetime psychiatry co-morbidity of autism-spectrum disorder, 73% reported mood and anxiety disorder, 100% reported duct disorder, 97% had antisocial personality disorder and 10% demonstrated psychotherapy as a co-morbidity. All participants had a lifetime substance use disorder. Baseline scores on CAARS-O:SV, ASRS, CGI-S and GAF show participants had severe ADHD
Goodman 2016 ²⁸⁷	Intervention: Methylphenidate OROS 72mg/d (n=178) Comparison: Placebo (n=179)	Adult male prison inmates aged 18-65 years with ADHD according to DSM-IV criteria. (n=357)	ADHD symptoms (Adult ADHD symptom rating scale) at 6 weeks Discontinuation due to adverse events at 6 weeks	Unclear line of treatment 81% were of the combined subtype of ADHD, 2% were predominantly inattentive subtype. 17% of the study population reported lifetime psychiatry co-morbidity of autism-spectrum disorder, 73% reported mood and anxiety disorder, 100% reported duct disorder, 97% had antisocial personality disorder and 10% demonstrated psychotherapy as a co-morbidity. All participants had a lifetime substance use disorder. Baseline scores on CAARS-O:SV, ASRS, CGI-S and GAF show participants had severe ADHD
Goto 2013 288	Intervention: Atomoxetine (n=195)	Adults aged 18 and over who met DSM-IV criteria for ADHD (n=391)	ADHD symptoms (Conners Adult ADHD Rating Scale) at 10	22% had prior stimulant exposure All participants were required to have a

	Intervention and			
Study	comparison	Population	Outcomes	Comments
	Placebo (n=196)		weeks Quality of life at 10 weeks Discontinuation due to adverse events at 10 weeks	CGI-S score of 4 or more.
Hamedi 2014 306	Intervention: Buproprion 150mg/day (n=21) Comparison: placebo (n=21)	Adults aged 20 to 60 years who met DSM-IV criteria for ADHD (n=42)	ADHD symptoms at 6 weeks	Unclear subtype and line of treatment.
Kooij 2004 ³⁸⁶	Intervention 1: Methylphenidate IR, titrated up to 1mg/kg/day Comparison: Placebo Crossover trial: (n=45)	Adults aged 20-56 who met DSM-IV criteria for ADHD	ADHD symptoms (DSM-IV) at 3 weeks Discontinuation due to adverse events at 3 weeks	Stimulant naïve population. All subtypes were included. Baseline scores of CGI-S show the majority of the population had moderate ADHD.
Kuperman 2001 ³⁹³	Intervention 1: Bupropion SR, maximum dose 300mg/day (n=11) Intervention 2: Methylphenidate IR, max dose 0.9mg/kg/day (n=8) Comparison: Placebo (n=11)	Adults aged 18-60 years who met DSM-IV criteria for ADHD (n=30)	ADHD symptoms (ADHD Rating Scale) at 7 weeks Discontinuation due to adverse events at 7 weeks	Unclear line of treatment. Baseline scores of CGI-S show the majority of the population had mild ADHD.
Lee 2014 ⁴⁰¹	Intervention: Atomoxetine, maximum dose 120mg daily (n=37) Comparison: Placebo (n=37)	Adults aged 18 and over who met DSM-IV criteria for ADHD (n=74)	Quality of life at 10 weeks ADHD symptoms (Conners Adult ADHD Rating Scale) at 10 weeks Discontinuation due to adverse events at 10 weeks	19.2% had previous treatment with stimulants. All subtypes were included: Inattentive (39.7%). Hyperactive/impulsive (4.1%), Combined (56.2%). All patients had a score of 2 or more on 6 or more items of either the inattentive or hyperactive/impulsive subscale scores, CGI-ADHD-S score of 4 or more at baseline. Baseline

	Intervention and			
Study	comparison	Population	Outcomes	Comments
				scores of CGI-S show the majority of the population had moderate ADHD.
Medori 2008 ⁴⁴⁶	Intervention: Methylphenidate 18-72mg/day (n=305) Comparison: Placebo (n=96)	Adults aged 18 to 65 years who met DSM-IV criteria for ADHD (N=401)	ADHD symptoms (CAARS self- report) at 5 weeks Discontinuation due to adverse events at 5 weeks	70.8% combined subtype; 24.2% inattentive subtype; 4% hyperactive-impulsive subtype (1% unspecified) Severity: Conners Adult ADHD score of >24. Unclear line of treatment: non-responders to methylphenidate were excluded
Michelson 2003 449	Intervention: Atomoxetine 80- 120mg/d (n=270) Comparison: Placebo (n=266)	Adults aged 18 and over who met DSM-IV criteria for ADHD (n=536)	ADHD symptoms (Conners Adult ADHD rating scale) at 8 weeks Discontinuation due to adverse events at 8 weeks	66.4% combined, 31% inattentive, 2.6% hyperactive/impulsive Unclear line of treatment; patients responding to initial placebo trial were excluded Baseline scores of CGI-S score show the majority of the population had moderate ADHD
Paterson 1999 ⁴⁹⁴	Intervention: Dexamfetamine, up to six tablets per day (n=24) Comparison: Placebo (n=21)	Adults aged 19-57 who met DSM-IV criteria for ADHD (n=45)	Clinical Global Impressions - Improvement at 6 weeks	Unclear line of treatment. All subtypes were included. Baseline scores of CGI-S show the majority of the population had moderate ADHD.
Retz 2012 ⁵²⁴	Intervention: Methyphenidate CR, maximum daily dose 1mg/kg (n=84) Comparison: Placebo (n=78)	Adults aged 18 and over who met DSM-IV criteria for ADHD (n=162)	ADHD symptoms (Wender- Reimherr Adult Attention Deficit Disorder Scale) at 8 weeks Clinical Global Impressions - Improvement at 8	Unclear line of treatment. Baseline scores of CGI-S show the majority of the population had moderate ADHD.

	Intervention and			
	comparison	Population	Outcomes	Comments
			weeks Discontinuation due to adverse events at 8 weeks	
Reimherr 2007 ⁵²² (Robison 2010 ⁵³⁰)	Intervention: Methylphenidate 18-90mg/day Comparison: placebo Crossover trial (n=47)	Adults aged 18 to 65 years who met the DSM-IV criteria for ADHD	ADHD symptoms (ADHD-RS) at 4 weeks Clinical global impressions (improvement) at 4 weeks Emotional dysregulation at 4 weeks	Line of treatment not specified Subtype not specified Baseline ADHD-RS scores of 36.2
Riahi 2010 ⁵²⁷	Intervention: Reboxetine, 4 mg BD (n=23) Comparison: Placebo (n=17)	Adults aged 18 and over who met DSM-IV criteria for ADHD (n=40)	ADHD symptoms (Conners Adult ADHD Rating Scale) at 6 weeks Behavioural outcomes at 6 weeks Discontinuation due to adverse events at 6 weeks	Unclear line of treatment.
Rosler 2009 ⁵³³ (Rosler 2010 ⁵³⁵)	Intervention: Methylphenidate CR, maximum dose 60mg/day (n=241) Comparison: Placebo (n=118)	Adults age 18 and over who met DSM-IV criteria for ADHD (n=359)	Emotional dysregulation at 24 weeks	38% of the population had previous treatment for ADHD.
Spencer 1995 ⁵⁹³	Intervention: Methylphenidate average dose 0.92mg/kg per day Comparison: placebo Crossover trial (n=25)	Adults aged 18 to 60 years who met the DSM-III criteria for ADHD	Clinical global impressions – improvement at 3 weeks	Unclear line of treatment Unclear subtype Unclear severity
Spencer 2005 ⁵⁹¹ (Bied erman 2006 ⁹⁰	Intervention: Methylphenidate IR, maximum dose of 1.3mg/kg (n=104) Comparison: Placebo (n=42)	Adults aged 19-60 years with ADHD according to DSM-IV (n=146)	ADHD symptoms (Adult ADHD Investigator Symptom Report Scale) at 6 weeks	Unclear line of treatment. Subjects met full DSM-IV-R criteria (at least six of nine symptoms) for inattentive or hyperactive/impulsive subtypes (or both) by age 7 and within the past month.
Sutherland	Intervention:	Adults aged 18-60	ADHD symptoms	Unclear line of

	Intervention and			
	comparison	Population	Outcomes	Comments
2012 ⁶⁰⁸	Atomoxetine 80-100mg/d (n=97) Intervention 2: Combination atomoxetine (80mg/d) and buspirone (40mg/d) (n=97) Placebo (n=47)	years with ADHD according to DSM-IV-TR criteria and AISRS (n=241)	(Adult ADHD Investigator Symptom Report Scale) at 8 weeks	treatment. All subjects had to have a score of 24 or more on the AISRS scale, Mean scores AISRS = 36
Takahashi 2014 ⁶¹⁶	Intervention: OROS Methylphenidate (n=143) Placebo (n=141)	Adults aged 18-60 years with ADHD according to DSM-IV-TR criteria and AISRS (n=284)	ADHD symptoms (Conners Adult ADHD Investigator and Self Symptom Report Scale) at 8 weeks Quality of life at 8 weeks Discontinuation due to adverse events at 8 weeks	Unclear line of treatment. All subjects had to have a score of 24 or more on the CAARS-O:IR scale, mean score 31.75
Taylor 2000 ⁶²⁰	Interventions: Dexamfetamine, max dose 40 mg/day Modafinil, max dose 400 mg/day Comparison: Placebo Crossover trial: (n=22)	Adults aged 18-59 years with ADHD according to DSM-IV	ADHD symptoms (DSM-IV Rating scale) at 2 weeks	Unclear line of treatment. Subjects had to meet full DSM-IV criteria for the disorder by the age of 7 years as well as currently. 11 subjects were of the inattentive subtype, 9 were of the combined subtype and 2 were of the hyperactive subtype
Taylor 2001 ⁶²¹	Interventions: Dexamfetamine, max dose 20 mg/day Guanfacine, max dose 2 mg/day Comparison: Placebo Crossover trial: (n=17)	Adults who met DSM-IV criteria for ADHD	ADHD symptoms (DSM-IV Rating scale) at 2 weeks	Unclear line of treatment. Subjects had to meet full DSM-IV criteria for the disorder by the age of 7 years as well as currently.
Tenenbaum 2002 ⁶²⁵	Intervention: Methylphenidate IR, gradually titrated up to 15mg TDS Comparison:	Adults aged 24-53 years with ADHD according to DSM-IV-TR criteria	ADHD symptoms (Barkleys ADHD Rating Scale) at 3 weeks	Unclear line of treatment. All subjects were diagnosed with the combined subtype of ADHD.

	Intervention and			
Study	comparison	Population	Outcomes	Comments
	Placebo Crossover trial: (n=24)			
Wender 1985 ⁶⁶⁶	Intervention: Methylphenidate IR Comparison: Placebo Crossover trial: (n=37)	Adults who met DSM III criteria for ADHD	Behavioural outcomes at 2 weeks	Unclear line of treatment. All subjects had ADHD, residual type
Wernicke 2004 ⁶⁶⁷	Intervention: Atomoxetine 2mg/kg/d (n=102) Comparison: Placebo (n=92)	Adults who met DSM-IV criteria for ADHD (n=284; 90 not relevant to this review)	ADHD symptoms (Conners Adult ADHD Rating Scale) at 9 weeks	Line of treatment not stated
Wilens 2008 ⁶⁸⁹	Intervention: Atomoxetine 25- 100mg/d (n=72) Comparison: Placebo (n=75)	Adults over the age of 18 who met DSM-IV criteria for ADHD and had an ADHD symptoms score >20 on the AISRS. (n=147)	Clinical Global Impressions scale at 13 weeks ADHD symptoms (Adult ADHD Investigator Symptom Report Scale) at 13 weeks Behavioural outcomes at 13 weeks Discontinued due to adverse events at 13 weeks	Unclear line of treatment. Subjects also met DSM-IV-TR criteria for alcohol use disorders (abuse or dependence). AISRS baseline = ~40.3, ASRS baseline = 50, CGI-S baseline = 4.8. Baseline scores of CGI-S show the majority of the population had moderate ADHD.
Young 2011 ⁷¹¹ (Wietecha 2012 ⁶⁷¹)	Intervention: Atomoxetine 60- 100mg/d (n=268) Comparison: Placebo (n=234)	Adults over the age of 18, who met DSM-IV-TR criteria for adult ADHD, had a historical diagnosis during childhood and a CGI-ADHD-S score of 4+. (n=502)	ADHD symptoms (Conners Adult ADHD Rating Scale) at 24 weeks Discontinuation due to adverse events at 24 weeks	84% of the subjects were stimulant naïve. 68.7% of the study population were of the combined subtype of ADHD, 31.1% of inattentive subtype, 0.2% of the hyperactive/ impulsive subtype. No co-morbid conditions reported. Participants randomised to the intervention arm were initiated to treatment during an assessment stage prior to the trial. Participants who were unable to tolerate the drug

Study	Intervention and comparison	Population	Outcomes	Comments
				were excluded from the trial. Baseline scores of CGI-S show the majority of the population had moderate ADHD.

See appendix D for full evidence tables.

1.1.3.6 Quality assessment of clinical studies included in the evidence review (children under the age of 5)

Table 5: Clinical evidence summary: Methylphenidate versus placebo

	No of		Relative	Anticipated absolute effects	
Outcomes	Participants (studies) Follow up	Quality of the evidence (GRADE)	effect (95% CI)	Risk with Control	Risk difference with Methylphenidate versus placebo (95% CI)
ADHD total symptoms (SNAP-IV total scores, parent-teacher rated, =1)</td <td>114 (1 study) 4 weeks</td> <td>VERY LOW^{a,b} due to risk of bias, imprecision</td> <td>RR 2.14 (0.92 to 4.96)</td> <td>115 per 1000</td> <td>131 more per 1000 (from 9 fewer to 454 more)</td>	114 (1 study) 4 weeks	VERY LOW ^{a,b} due to risk of bias, imprecision	RR 2.14 (0.92 to 4.96)	115 per 1000	131 more per 1000 (from 9 fewer to 454 more)
ADHD total symptoms parent rated (CPRS DSM- IV ADHD subscale); 0-54, lower values are beneficial	14 (1 study) 4 weeks	LOW ^{a,b} due to risk of bias, imprecision		The mean ADHD symptoms score in the control groups was 30.75	The mean ADHD symptoms score in the intervention groups was 8.92 lower (17.97 lower to 0.13 higher)
Behavioural symptoms (CGAS); 0-100; lower values are beneficial	14 (1 study) 4 weeks	LOW ^{a,b} due to risk of bias, imprecision		The mean CGAS score in the control groups was 54.33	The mean CGAS score in the intervention groups was 4.83 lower (11.13 lower to 1.47 higher)

⁽a) Downgraded by 1 increment if the majority of the evidence was at high risk of bias, and downgraded by 2 increments if the majority of the evidence was at very high risk of bias.

Table 6: Clinical evidence summary: Risperidone versus methylphenidate

	No of			Anticipated absolute effects		
Outcomes	Participants (studies) Follow up	Quality of the evidence (GRADE)	Relative effect (95% CI)	Risk with Control	Risk difference with Risperidone versus methylphenidate (95% CI)	
ADHD symptoms (ADHD-RS total scores) Parent rated; 0-54; lower values	33 (1 study) 6 weeks	VERY LOW ^{a,b} due to risk of bias,		The mean ADHD-RS total score in the control groups was 15.3	The mean ADHD-RS total score in the intervention groups was 1.34 higher	

⁽b) Downgraded by 1 increment if the confidence interval crossed 1 MID or by 2 increments if the confidence interval crossed both MIDs.

	No of			Anticipated absolute effects	
Outcomes	Participants (studies) Follow up	Quality of the evidence (GRADE)	Relative effect (95% CI)	Risk with Control	Risk difference with Risperidone versus methylphenidate (95% CI)
are beneficial		imprecision			(4.21 lower to 6.89 higher)
ADHD symptoms (ADHD-RS inattentive subscale scores) parent rated; 0-27; lower values are beneficial	33 (1 study) 6 weeks	VERY LOW ^{a,b} due to risk of bias, imprecision		The mean ADHD-RS inattentive subscale in the control groups was 6.84	The mean ADHD-RS inattentive subscale in the intervention groups was 0.74 higher (2.04 lower to 3.51 higher)
ADHD symptoms (ADHD-RS hyperactivity subscale) parent rated; 0-27; lower values are beneficial	33 (1 study) 6 weeks	VERY LOW ^{a,b} due to risk of bias, imprecision		The mean ADHD-RS hyperactive subscale in the control groups was 8.69	The mean ADHD-RS hyperactive subscale in the intervention groups was 0.31 higher (3.16 lower to 3.8 higher)
Discontinuation due to adverse events	38 (1 study) 6 weeks	VERY LOW ^{a,2b} due to risk of bias, imprecision	RR 0.6 (0.11 to 3.19)	167 per 1000	67 fewer per 1000 (from 148 fewer to 365 more)

⁽a) Downgraded by 1 increment if the majority of the evidence was at high risk of bias, and downgraded by 2 increments if the majority of the evidence was at very high risk of bias

Table 7: Clinical evidence summary: Risperidone and methylphenidate versus methylphenidate

				Anticipated absolute effects	
Outcomes	No of Participants (studies) Follow up	Quality of the evidence (GRADE)	Relative effect (95% CI)	Risk with Standard Treatment (pre- schoolers)	Risk difference with Risperidone (95% CI)
ADHD total symptoms (parent rated CPRS total scores, 0-81, low scores are beneficial)	42 (1 study) 6 weeks	VERY LOW ^{a,b} due to risk of bias, imprecision		The mean ADHD symptoms parent rated score in the control groups	The mean parent rated ADHD symptoms score in the intervention groups was 3.33 lower (12.72 lower to 6.06 higher)

⁽b) Downgraded by 1 increment if the confidence interval crossed 1 MID or by 2 increments if the confidence interval crossed both MIDs.

				Anticipated absolute effects	
Outcomes	No of Participants (studies) Follow up	Quality of the evidence (GRADE)	Relative effect (95% CI)	Risk with Standard Treatment (pre- schoolers)	Risk difference with Risperidone (95% CI)
				was 33.85	
ADHD Inattention symptoms (parent rated; CPRS inattention subscale; 0-18, low scores are beneficial)	42 (1 study) 6 weeks	VERY LOW ^{a,b} due to risk of bias, imprecision		The mean ADHD symptoms parent rated score in the control groups was 6.67	The mean parent rated ADHD inattention symptoms score in the intervention groups was 0 higher (2.35 lower to 2.35 higher)
ADHD hyperactivity symptoms (parent rated; CPRS hyperactivity subscale; 0-18, low scores are beneficial)	42 (1 study) 6 weeks	VERY LOW ^{a,b} due to risk of bias, imprecision		The mean ADHD symptoms parent rated score in the control groups was 7.14	The mean parent rated ADHD hyperactivity score in the intervention groups was 0.38 higher (1.95 lower to 2.71 higher)
CGI-I score of 1 or 2 (high scores are benefical)	42 (1 study) 6 weeks	VERY LOW ^{a,b} due to risk of bias, imprecision	RR 1.23 (0.82 to 1.86)	619 per 1000	142 more per 1000 (from 111 fewer to 532 more)
Behaviour outcomes (parent rated CPRS oppositional defiant disorder subscale; 0-18, low scores are beneficial)	42 (1 study) 6 weeks	VERY LOW ^{a,2b} due to risk of bias, imprecision		The mean ADHD symptoms parent rated score in the control groups was 8.76	The mean behaviour outcome score in the intervention groups was 1.52 lower (3.82 lower to 0.78 higher)
Discontinued due to adverse events	42 (1 study) 6 weeks	LOW ^a due to risk of bias	OR 9.17 (1.45 to 58.07)		240 more per 1000 (from 50 to 530 more)

⁽a) Downgraded by 1 increment if the majority of the evidence was at high risk of bias, and downgraded by 2 increments if the majority of the evidence was at very high risk of bias.

⁽b) Downgraded by 1 increment if the confidence interval crossed 1 MID or by 2 increments if the confidence interval crossed both MIDs.

1.1.3.7 Quality assessment of clinical studies included in the evidence review (children aged 5 to 18 years)

Table 8: Clinical evidence summary: Immediate release methylphenidate versus placebo

	No of			Anticipated absolute effects		
Outcomes	Participants (studies) Follow up	Quality of the evidence (GRADE)	Relative effect (95% CI)	Risk with Control	Risk difference with Immediate release methylphenidate versus placebo (95% CI)	
ADHD total symptoms parent rated (Abbreviated parent rating scale and Conners ADHD index; lower values are beneficial)	62 (2 studies) 4-7 weeks	MODERATE ^a due to risk of bias		The mean ADHD symptoms parent rated score in the control groups was 77.2	The mean parent rated ADHD symptoms score in the intervention groups was 0.53 standard deviations lower (0.91 to 0.16 lower)	
ADHD total symptoms parent rated (ASQ-P; 0-20; low values are beneficial; change scores reported)	128 (2 studies) 16 weeks	LOW ^{a,b} due to risk of bias, imprecision		See comment ^a	The mean parent rated ADHD symptoms score in the intervention groups was 3.71 lower (6.71 lower to 0.7 lower)	
ADHD total symptoms parent rated, (Conners ADHD index; PT; 0-30; low values are beneficial; final values reported)	122 (1 study) 16 weeks	MODERATE ^a due to risk of bias		The mean ADHD symptoms parent rated score in the control groups was 22.4	The mean parent rated ADHD symptom score in the intervention groups was 3.3 lower (3.75 to 2.85 lower)	
ADHD total symptoms teacher rated (Conners ADHD index and abbreviated parent rating scale; lower values are beneficial; final values reported; crossover trials)	62 (2 studies) 4-7 weeks	MODERATE ^a due to risk of bias		The mean ADHD symptoms parent rated score in the control groups was 58.5	The mean parent rated ADHD symptoms score in the intervention groups was 0.94 standard deviations lower (1.33 to 0.55 lower)	
ADHD total symptoms teacher rated (ASQ-T; 0-	128 (2 studies)	LOW ^{a,b} due to risk of		The mean ADHD symptoms teacher rated score in the control groups	The mean parent rated ADHD symptoms score in the intervention	

(4.68 to 0.52 lower)

imprecision

0

NICE

2018.

All rights reserved. Subject to Notice of rights

Index (Hyperactivity; 0-15,

	No of			Anticipated absolute effects		
Outcomes	Participants (studies) Follow up	Quality of the evidence (GRADE)	Relative effect (95% CI)	Risk with Control	Risk difference with Immediate release methylphenidate versus placebo (95% CI)	
lower values are beneficial)						
ADHD inattention symptoms parent rated; (SNAP-IV inattention subscale; 0-3; lower values are beneficial)	183 (1 study) 4 weeks	MODERATE ^a due to risk of bias		The mean SNAP-IV inattention subscale score in the control groups was 2	The mean SNAP-IV inattention subscale score in the intervention groups was 0.61 lower (from 0.83 lower to 0.39 lower)	
ADHD inattention symptoms teacher rated; (SNAP-IV inattention subscale; 0-3; lower values are beneficial)	183 (1 study) 4 weeks	MODERATE ^a due to risk of bias		The mean SNAP-IV inattention subscale score in the control groups was 1.97	The mean SNAP-IV inattention subscale score in the intervention groups was 0.71 lower (0.94 to 0.48 lower)	
CGI-I score of 1 or 2 (much improved or very much improved)	532 (3 studies) 3 to 9 weeks	MODERATE ^a due to risk of bias	RR 1.85 (1.56 to 2.19	373 per 1000	317 more per 1000 (from 209 more to 443 more)	
Behavioural outcomes (Children's Global Assessment Scale) 0-100, higher values are beneficial	126 (2 studies) 16 weeks	LOW ^{a,b} due to risk of bias, imprecision		See comment ^a	The mean children's global assessment scale in the intervention groups 9.15 higher (4.21 to 14.08 higher)	
Discontinued due to adverse events	352 (2 studies) 3 weeks	LOW ^a due to imprecision	OR 7.3 (0.76 to 70.45)	0 events in control arm	1 more per 1000 (from 1 fewer to 3 more)	
Discontinued due to adverse events	181 (2 studies) 16 weeks	LOW ^c due to imprecision	OR 7.87 (1.55 to 39.86)	0 events in control arm	2 more per 1000 (from 20 fewer to 20 more)	
Serious adverse events	144 (1 study) 3 weeks	MODERATE ^a due to risk of bias	RD 0 (- 0.01 to 0.01)	0 events in control arm	0 events in both arms	

NICE

- (a) Downgraded by 1 increment if the majority of the evidence was at high risk of bias, and downgraded by 2 increments if the majority of the evidence was at very high risk of bias.
- (b) Downgraded by 1 increment if the confidence interval crossed 1 MID or by 2 increments if the confidence interval crossed both MIDs.
- (c) Control group risk not reported.

Table 9: Clinical evidence summary: OROS Methylphenidate versus placebo

	No of	No of		Anticipated absolute effects	
Outcomes	Participants (studies) Follow up	Quality of the evidence (GRADE)	Relative effect (95% CI)	Risk with Control	Risk difference with OROS Methylphenidate versus placebo (95% CI)
Quality of life (Child Health Questionnaire); 0-100, higher values are beneficial)	102 (1 study) 6 weeks	LOW ^{a,b} due to risk of bias, imprecision		The mean child health questionnaire score in the control groups was 1.4	The mean child health questionnaire score in the intervention groups was 8.4 higher (3.14 to 13.66 higher)
ADHD total symptoms parent rated (Conners Parent Rating Scale; 0-54, lower values are beneficial, change scores)	109 (1 study) 8 weeks	MODERATE ^a due to risk of bias		The mean parent rated ADHD symptoms score in the control groups was -3.9	The mean parent rated ADHD symptoms score in the intervention groups was 9.6 lower (13.67 to 5.53 lower)
ADHD total symptoms parent rated (SNAP-IV, 0-3, lower values are beneficial; final values)	102 (1 study) 6 weeks	MODERATE ^a due to risk of bias		The mean parent rated ADHD symptoms score in the control groups was 1.4	The mean parent rated ADHD symptoms score in the intervention groups was 0.41 lower (0.79 to 0.03 lower)
ADHD total symptoms teacher rated (SNAP-IV; 0-3, lower values are beneficial)	38 (1 study) 8 weeks	MODERATE ^a due to risk of bias		The mean teacher rated ADHD symptoms score in the control groups was 1.5	The mean teacher rated SNAP-IV score in the intervention group was 0.37 lower (0.69 to 0.05 lower)
ADHD total symptoms investigator rated (ADHD-	116 (1 study)	MODERATE ^a due to risk of		The mean investigator rated ADHD symptom score was -5.7	The mean investigator rated ADHD symptom score in the intervention

	No of			Anticipated absolute effects	
Outcomes	Participants (studies) Follow up	Quality of the evidence (GRADE)	Relative effect (95% CI)	Risk with Control	Risk difference with OROS Methylphenidate versus placebo (95% CI)
RS total scores); 0-54; lower values are beneficial	7 weeks	bias			groups was 13 lower (16.05 to 9.95 lower)
ADHD inattention symptoms investigator rated (ADHD-RS Inattentive subscale); 0-27, lower values are beneficial	109 (1 study) 6 weeks	VERY LOW ^{a,b} due to risk of bias, imprecision		The mean ADHD-RS inattentive subscale score in the control groups was -5.2	The mean ADHD-RS inattentive subscale score in the intervention groups was 5.8 lower (9 to 2.6 lower)
ADHD inattention symptoms teacher rated (SNAP-IV Inattentive subscale); 0-3 Lower values are beneficial	221 (2 studies) 4 weeks	LOW ^{a,b} due to risk of bias, imprecision		The mean teacher SNAP-IV inattentive subscale score in the control groups was 1.84	The mean teacher rated SNAP-IV inattentive subscale score in the intervention groups was 0.54 lower (0.74 to 0.38 lower)
ADHD inattention symptoms parent rated (SNAP-IV Inattentive subscale); 0-3, lower values are beneficial, change scores reported	221 (2 studies) 4 weeks	MODERATE ^a due to risk of bias		The mean parent rated SNAP-IV inattentive subscale score in the control groups was 1.7	The mean parent rated SNAP-IV inattentive subscale score in the intervention groups was 0.57 lower (0.74 to 0.34 lower)
ADHD hyperactivity symptoms investigator rated (ADHD-RS Hyperactive subscale); 0- 27, Lower values are beneficial, change scores reported	109 (1 study) 6 weeks	VERY LOW ^{a,b} due to risk of bias, imprecision		The mean ADHD-RS hyperactive subscale score in the control groups was -3.8	The mean ADHD-RS hyperactive subscale score in the intervention groups was 4.9 lower (7.47 to 2.33 lower)
ADHD hyperactivity symptoms teacher rated (SNAP-IV hyperactivity	221 (2 studies) 4 weeks	MODERATE ^a due to risk of bias		The mean teacher SNAP-IV hyperactivity subscale score in the control groups was 1.5	The mean teacher rated SNAP-IV hyperactivity subscale score in the intervention groups was 0.67 lower

© NICE 2018. All rights reserved. Subject to Notice of rights.

	No of			Anticipated absolute effects	
Outcomes	Participants (studies) Follow up	Quality of the evidence (GRADE)	Relative effect (95% CI)	Risk with Control	Risk difference with OROS Methylphenidate versus placebo (95% CI)
subscale); 0-3 Lower values are beneficial, change scores reported					(0.87 to 0.47 lower)
ADHD hyperactivity symptoms parent rated (SNAP-IV hyperactivity subscale); 0-3 Lower values are beneficial, change scores reported	221 (2 studies) 4 weeks	MODERATE ^a due to risk of bias		The mean parent rated SNAP-IV hyperactivity subscale score in the control groups was 1.4	The mean parent rated SNAP-IV hyperactivity subscale score in the intervention groups was 0.63 lower (0.83 to 0.43 lower)
Clinical global impressions – improvement (score of 1 or 2)	396 (2 studies) 4-7 weeks	MODERATE ^a due to risk of bias	RR 3.5 (2.42 to 5.06)	144 per 1000	359 more per 1000 (from 207 more to 593 more)
Behavioural outcomes (WFIRS-P total; 0-3, lower values are beneficial)	222 (1 study) 7 weeks	LOW ^{a,b} due to risk of bias, imprecision		See comment ^a	The mean children's global assessment scale in the intervention groups was 0.77 standard deviations lower (1.23 lower to 0.31 lower)
Academic achievement (CHIP-CE academic achievement subscale; 0- 100; high scores are beneficial	221 (1 study) 7 weeks	LOW ^a due to risk of bias		The mean CHIP-CE academic achievement subscale score in the control group was 29.3	The mean CHIP-CE academic achievement subscale score in the intervention groups was 8.4 higher (5.59 higher to 11.21 higher)
Discontinuation due to adverse events	582 (3 studies) 4-7 weeks	LOW ^{2b} due to imprecision	RR 0.81 (0.25 to 2.62)	21 per 1000	4 fewer per 1000 (from 16 fewer to 34 more)

⁽a) Downgraded by 1 increment if the majority of the evidence was at high risk of bias, and downgraded by 2 increments if the majority of the evidence was at very high risk of bias.

⁽b) Downgraded by 1 increment if the confidence interval crossed 1 MID or by 2 increments if the confidence interval crossed both MIDs.

© NICE 2018. All rights reserved. Subject to Notice of rights

Table 10: Clinical evidence summary: IR methylphenidate versus OROS methylphenidate

	No of		Relative	Anticipated absolute effects	
Outcomes	Participants (studies) Follow up	Quality of the evidence (GRADE)	effect (95% CI)	Risk with Control	Risk difference with IR Methylphenidate versus OROS Methylphenidate (95% CI)
ADHD inattention symptoms teacher rated (SNAP-IV inattention subscale; 0-3; lower values are beneficial)	194 (1 study) 4 weeks	MODERATEa due to risk of bias		The mean SNAP-IV inattention subscale score in the control groups was 1.34	The mean SNAP-IV inattention subscale score in the intervention groups was 0.08 lower (0.31 lower to 0.15 higher)
ADHD inattention symptoms parent rated (SNAP-IV inattention subscale; 0-3; lower values are beneficial)	192 (1 study) 4 weeks	MODERATE ^a due to risk of bias		The mean SNAP-IV inattention subscale score in the control groups was 1.38	The mean SNAP-IV inattention subscale score the intervention groups was 0.01 higher (0.19 lower to 0.21 higher)
ADHD hyperactivity symptoms teacher rated (SNAP-IV hyperactivity subscale; 0-3; lower values are beneficial)	188 (1 study) 4 weeks	MODERATEa due to risk of bias		The mean SNAP-IV hyperactivity subscale score in the control groups was 0.96	The mean SNAP-IV hyperactivity subscale score in the intervention groups was 0.03 lower (0.26 lower to 0.2 higher)
ADHD hyperactivity symptoms parent rated (SNAP-IV hyperactivity subscale; 0-3; lower values are beneficial)	188 (1 study) 4 weeks	MODERATE ^a due to risk of bias		The mean SNAP-IV hyperactivity subscale score in the control groups was 1.11	The mean SNAP-IV hyperactivity subscale score in the intervention groups was 0.01 lower (0.2 lower to 0.18 higher)
CGI-I score of 1 or 2	189 (1 study) 4 weeks	LOWb due to imprecision	RR 1.01 (0.75 to 1.37)	468 per 1000	10 more per 1000 (from 140 fewer to 150 more)
Discontinuation due to adverse events	183 (1 study) 4 weeks	LOWb due to imprecision	RR 0.95 (0.06 to 14.91)	11 per 1000	1 fewer per 1000 (from 11 fewer to 156 more)

⁽a) Downgraded by 1 increment if the majority of the evidence was at high risk of bias, and downgraded by 2 increments if the majority of the evidence was at very high risk of bias.

⁽b) Downgraded by 1 increment if the confidence interval crossed 1 MID or by 2 increments if the confidence interval crossed both MIDs.

Table 11: Clinical evidence summary: Lisdexamfetamine versus placebo

Table 11: Clinical evidence summary: Lisdexamtetamine versus placebo							
	No of			Anticipated absolute effects			
Outcomes	Participants (studies) Follow up	Quality of the evidence (GRADE)	Relative effect (95% CI)	Risk with Control	Risk difference with Lisdexamfetamine versus placebo (95% CI)		
ADHD total symptoms investigator rated (ADHD-RS total scores); 0-54; lower values are beneficial; change scores reported	224 (1 study) 7 weeks	MODERATE ^a due to risk of bias		The mean ADHD symptoms score in the control groups was -5.7	The mean ADHD symptom score in the intervention groups was 18.6 lower (20.98 to 16.22 lower)		
Treatment Response (CGI-I); score of 1 or 2	210 (1 study) 7 weeks	MODERATE ^a due to risk of bias	RR 5.88 (3.49 to 9.92)	123 per 1000	598 more per 1000 (from 305 more to 1000 more)		
CHIP-CE academic achievement subscale; 0- 100; high scores are beneficial; final values reported	221 (1 study) 7 weeks	MODERATE ^a due to risk of bias		The mean chip-ce academic achievement score in the control groups was 29.3	The mean chip-ce academic achievement score in the intervention groups was 11 higher (8.28 to 13.72 higher)		
Behaviour outcomes (WFIRS-P); 0-3; lower values are beneficial; final values given	221 (1 study) 7 weeks	MODERATE ^b due to imprecision		The mean behaviour outcomes (wfirs-p) in the control groups was 1.04	The mean behaviour outcomes (wfirsp) in the intervention groups was 0.33 lower (0.45 to 0.21 lower)		
Discontinuation due to adverse events	514 (2 studies) 7 weeks	VERY LOW ^{b,c} due to imprecision, inconsistency	RR 2.44 (0.43 to 13.73)	27 per 1000	39 more per 1000 (from 5 fewer to 212 more)		

⁽a) Downgraded by 1 increment if the majority of the evidence was at high risk of bias, and downgraded by 2 increments if the majority of the evidence was at very high risk of bias

⁽b) Downgraded by 1 increment if the confidence interval crossed 1 MID or by 2 increments if the confidence interval crossed both MIDs.

⁽c) Downgraded by 1 increment due to heterogeneity, unexplained by subgroup analysis.

Table 12: Clinical evidence summary: Methylphenidate versus lisdexamfetamine

	No of			Anticipated absolute effects		
Outcomes	Participants (studies) Follow up	Quality of the evidence (GRADE)	Relative effect (95% CI)	Risk with Control	Risk difference with methylphenidate versus lisdexamfetamine (95% CI)	
ADHD total symptoms investigator rated (ADHD-RS total scores); 0-54; lower values are beneficial; change scores reported	224 (1 study) 7 weeks	MODERATE ^a due to risk of bias		The mean ADHD symptom score in the control groups was -24.3	The mean ADHD symptom score in the intervention groups was 5.6 higher (from 2.95 higher to 8.25 higher)	
Treatment Response (CGI-I scores of 1 or 2)	211 (1 study) 7 weeks	LOW ^{a,b} due to risk of bias, imprecision	RR 0.74 (0.6 to 0.91)	721 per 1000	188 fewer per 1000 (from 65 fewer to 288 fewer)	
Behaviour outcomes (WFIRS-P); 0-3; lower values are beneficial; final values given)	222 (1 study) 7 weeks	LOW ^{a,b} due to risk of bias, imprecision		The mean behaviour outcomes (wfirs-p) in the control groups was 0.71	The mean behaviour outcomes (wfirs-p) in the intervention groups was 0.08 higher (0.04 lower to 0.20 higher)	
CHIP-CE academic achievement subscale; 0-100; high scores are beneficial; final values reported	222 (1 study) 7 weeks	LOW ^a due to risk of bias, imprecision		The mean chip-ce academic achievement subscale in the control groups was 40.3	The mean chip-ce academic achievement subscale in the intervention groups was 2.6 lower (5.46 lower to 0.26 higher)	
Discontinuation due to adverse events	225 (1 study) 7 weeks	LOW ^b due to imprecision	RR 0.44 (0.09 to 2.22)	44 per 1000	27 fewer per 1000 (from 41 fewer to 46 more)	

⁽a) Downgraded by 1 increment if the majority of the evidence was at high risk of bias, and downgraded by 2 increments if the majority of the evidence was at very high risk of bias.

Table 13: Clinical evidence summary: Atomoxetine versus placebo

Outcomes No	lo of	Quality of the	Relative	Anticipated absolute effects
-------------	-------	----------------	----------	------------------------------

⁽b) Downgraded by 1 increment if the confidence interval crossed 1 MID or by 2 increments if the confidence interval crossed both MIDs.

	Dantiainanta		- ff 4		
	Participants (studies) Follow up	evidence (GRADE)	effect (95% CI)	Risk with Control	Risk difference with Atomoxetine versus placebo (95% CI)
Quality of life (Child Health Questionnaire and Child Health and Illness Profile – Child edition); 0-100, higher values are beneficial; change scores reported	391 (2 studies) 6-10 weeks	MODERATE ^a due to risk of bias		The mean quality of life score in the control groups was 1.4	The mean quality of life scores in the intervention groups was 0.72 standard deviations higher (0.49 to 0.94 higher)
Quality of life (KINDL-R); higher values are beneficial; 0-100; final values reported	180 (1 study) 9 weeks	LOW ^a due to risk of bias		The mean quality of life score in the control groups was 60.9	The mean quality of life score in the intervention groups was 7.9 higher (3.81 to 11.99 higher)
Treatment response (defined as 25% reduction in ABC-H and CGI-I score of 1 or 2 and ≥25% decrease on ADHD-RS)	165 (2 studies) 6-12 weeks	LOW ^{a,c} due to risk of bias, inconsistency	RR 3.91 (1.54 to 9.89)	165 per 1000	479 more per 1000 (from 89 more to 1000 more)
ADHD total symptoms (ADHD-RS, SNAP-IV and DSM-IV scale investigator rated total scores); lower values are beneficial, change scores reported	97 (3 studies) 6-9 weeks	LOW ^{a,c} due to risk of bias, inconsistency		The mean ADHD symptoms - investigator rated score in the control groups was 32.5	The mean ADHD symptoms - investigator rated score in the intervention groups was 0.71 standard deviations lower (1.35 to 0.07 lower)
ADHD total symptoms (ADHD-RS Investigator rated; SNAP-IV total scores); lower values are beneficial, final values reported	1114 (6 studies) 6-13 weeks	MODERATE ¹ due to risk of bias		The mean ADHD symptoms - investigator rated score in the control groups was -6.82	The mean ADHD symptoms - investigator rated score in the intervention groups was 0.47 standard deviations lower (0.75 to 0.18 lower)
ADHD total symptoms teacher rated (multiple scales including ADHD-RS, SNAP- IV total scores; lower values are beneficial, change scores reported)	746 (5 studies) 6-9 weeks	MODERATE ^b due to imprecision		The mean ADHD symptoms - teacher rated score in control groups was -7.02	The mean ADHD symptoms - teacher rated score in the intervention groups was 0.58 standard deviations lower (0.74 to 0.42 lower)

	No of			Anticipated absolute effects	
Outcomes	Participants (studies) Follow up	Quality of the evidence (GRADE)	Relative effect (95% CI)	Risk with Control	Risk difference with Atomoxetine
ADHD total symptoms teacher rated (ADHD-RS total scores; 0-54, lower values are beneficial)	43 (1 study) 16 weeks	LOW ^b due to imprecision	(95% CI)	The mean ADHD symptoms - teacher rated score in control groups was -3.6	versus placebo (95% CI) The mean ADHD symptoms - teacher rated score in the intervention groups was 4.66 lower (10.87 to 1.55 lower)
ADHD total symptoms (ADHD-RS total scores parent rated; CPRS total scores); lower values are beneficial; change scores	1563 (9 studies) 4-12 weeks	HIGH		The mean ADHD symptoms – parent rated score in control groups was -5.525	The mean ADHD-RS parent rated score in the intervention groups was 0.56 standard deviations lower (0.68 to 0.45 lower)
ADHD total symptoms (ADHD-RS Parent rated total scores); 0-54, lower values are beneficial; final values	72 (2 studies) 8 weeks	LOW ^{a,b} due to risk of bias, imprecision		The mean ADHD symptoms score in the control groups was 35.2	The mean ADHD symptoms score in the intervention groups was 8.01 lower (12.1 to 3.92 lower)
ADHD total symptoms (ADHD-RS Parent rated total scores); 0-54, lower values are beneficial	416 (3 studies) 12-18 weeks	MODERATE ^a due to risk of bias		The mean ADHD-RS parent rated score in the control groups was 34.8	The mean ADHD symptom score in the intervention groups was 6.98 lower (9.58 to 4.37 lower)
ADHD inattentive symptoms (ADHD-RS Inattentive subscale Investigator rated); 0-27, lower values are beneficial	538 (5 studies) 6-9 weeks	LOW ^{a,b} due to risk of bias, imprecision		The mean ADHD-RS inattentive subscale score in the control groups was 19.9	The mean ADHD-RS inattentive subscale score in the intervention groups was 3.49 lower (44.54 to 2.45 lower)
ADHD inattentive symptoms (ADHD-RS inattentive subscale teacher rated); 0-27, Lower values are beneficial	583 (4 studies) 7-12 weeks	LOW ^{a,b} due to risk of bias, imprecision		The mean ADHD-RS inattentive subscale score in the control groups was -3.9	The mean ADHD-RS inattentive subscale score in the intervention groups was 2.77 lower (4.07 to 1.47 lower)
ADHD inattentive symptoms	43	LOWb		The mean ADHD-RS inattentive	The mean ADHD-RS inattentive

	No of			Anticipated absolute effects		
Outcomes	Participants (studies) Follow up	Quality of the evidence (GRADE)	Relative effect (95% CI)	Risk with Control	Risk difference with Atomoxetine versus placebo (95% CI)	
(ADHD-RS inattentive subscale teacher rated); 0- 27, Lower values are beneficial	(1 study) 16 weeks	due to imprecision		subscale score in the control groups was -1.08	subscale score in the intervention groups was 4.16 lower (7.64 to 0.68 lower)	
ADHD inattentive symptoms (ADHD-RS and CPRS Inattentive subscales parent rated; lower values are beneficial, change scores reported)	1563 (9 studies) 4-12 weeks	LOW ^{a,b} due to risk of bias, inconsistency		The mean ADHD-RS inattentive subscale – parent rated score in the control groups was -3	The mean ADHD-RS inattentive subscale parent rated in the intervention groups was 0.61 standard deviations lower (0.79 to 0.43 lower)	
ADHD inattentive symptoms parent rated (ADHD-RS inattention subscale; 0-27, low values are beneficial, final values reported)	72 (2 studies) 4 weeks	LOW ^a due to risk of bias		The mean ADHD-RS inattentive subscale – parent rated score in the control groups was 18	The mean ADHD-RS inattention subscale score in the interventions group was 4.06 lower (6.17 to 1.95 lower)	
ADHD inattention symptoms (ADHD-RS Parent rated inattention subscale); 0-27, lower values are beneficial	415 (3 studies) 12-18 weeks	MODERATE ^a due to risk of bias		The mean ADHD-RS inattention subscale parent rated score in the control groups was 19.6	The mean ADHD inattention symptom score in the intervention groups was 3.6 lower (4.71 to 2.49 lower)	
ADHD hyperactivity symptoms (ADHD-RS hyperactive subscale investigator rated); 0-27, lower values are beneficial	538 (5 studies) 6-9 weeks	MODERATEa due to risk of bias		The mean ADHD-RS hyperactivity subscale score in the control groups was -3.1	The mean ADHD-RS hyperactivity subscale score in the intervention groups was 4.87 lower (5.71 to 3.74 lower)	
ADHD hyperactivity symptoms (ADHD-RS hyperactive subscale teacher rated); 0-27, lower values are beneficial	592 (4 studies) 4-12 weeks	MODERATE ^c due to inconsistency		The mean ADHD-RS hyperactivity subscale score in the control groups was 3.14	The mean ADHD-RS hyperactivity subscale score in the intervention groups was 2.53 lower (4.01 to 1.05 lower)	
ADHD hyperactivity	43	LOW ^b due to		The mean ADHD-RS hyperactivity	The mean ADHD-RS hyperactivity	

© NICE

2018.

All rights reserved. Subject to Notice of rights

	No of			Anticipated absolute effects		
Outcomes	Participants (studies) Follow up	Quality of the evidence (GRADE)	Relative effect (95% CI)	Risk with Control	Risk difference with Atomoxetine versus placebo (95% CI)	
CPRS oppositional subscale), lower values are beneficial, final values reported	6-12 weeks	bias		18.39	0.31 standard deviations lower (0.55 to 0.06 lower)	
CHIP-PRF Achievement subscale; 0-30; high values are beneficial	149 (1 study) 12 weeks	LOW ^{a,b} due to risk of bias, imprecision		The mean CHIP-PRF achievement subscale score in the control groups was 1.55	The mean CHIP-PRF achievement subscale score in the intervention groups was 3.39 higher (0.66 lower to 7.44 higher)	
Discontinuation due to adverse events	2588 (16 studies) 3-10 weeks	MODERATE ^b due to imprecision	OR 1.35 (0.87 to 2.11)	33 per 1000	11 more per 1000 (from 4 fewer to 17 more)	
Discontinuation due to adverse events	324 (2 studies) 12-18 weeks	LOWb due to imprecision	RR 1.47 (0.25 to 8.71)	14 per 1000	6 more per 1000 (from 9 fewer to 84 more)	
Serious adverse events	573 (3 studies) 6-10 weeks	LOWb due to imprecision	RD 0 (- 0.02 to 0.03)	0 events in control arm	0 more per 1000 (from 2 fewer to 3 more)	

⁽a) Downgraded by 1 increment if the majority of the evidence was at high risk of bias, and downgraded by 2 increments if the majority of the evidence was at very high risk of

Table 14: Clinical evidence summary: Atomoxetine versus methylphenidate

	No of			Anticipated absolute effects		
Outcomes	Participants (studies) Follow up	Quality of the evidence (GRADE)	Relative effect (95% CI)	Risk with Control	Risk difference with Atomoxetine versus methylphenidate (95% CI)	
Quality of life (Child Health Questionnaire); 0-100, higher values are beneficial, final values	147 (1 study) 6 weeks	MODERATE ^a due to risk of bias		The mean child health questionnaire score in the control groups was 9.8	The mean child health questionnaire score in the intervention groups was 0.1 higher (3.67 lower to 3.87 higher)	

⁽b) Downgraded by 1 increment if the confidence interval crossed 1 MID or by 2 increments if the confidence interval crossed both MIDs. (c) Downgraded by 1 or 2 increments because of heterogeneity, unexplained by subgroup analysis.

	No of			Anticipated absolute effects		
Outcomes	Participants (studies) Follow up	Quality of the evidence (GRADE)	Relative effect (95% CI)	Risk with Control	Risk difference with Atomoxetine versus methylphenidate (95% CI)	
reported						
ADHD total symptoms parent rated (ADHD symptoms – CRPS, ADHD-RS); lower values are beneficial	480 (2 studies) 6-8 weeks	MODERATE ^a due to risk of bias		The mean ADHD symptoms score in the control groups was -17.55	The mean ADHD symptoms score in the intervention groups was 0.13 standard deviations higher (0.05 lower to 0.31 higher)	
ADHD inattention symptoms parent rated (ADHD-RS and CPRS inattention subscales); 0-27, lower values are beneficial	490 (2 studies) 6-8 weeks	MODERATE ^a due to risk of bias		The mean ADHD-RS inattention subscale score in the control groups was -11.5	The mean ADHD-RS inattention subscale score in the intervention groups was 0.14 standard deviations higher (0.03 lower to 0.32 higher)	
ADHD hyperactivity symptoms parent rated (ADHD-RS and CPRS hyperactivity subscale); 0-27, lower values are beneficial	490 (2 studies) 6-8 weeks	MODERATE ^a due to risk of bias		The mean ADHD-RS hyperactivity subscale score in the control groups was -9.1	The mean ADHD-RS hyperactivity subscale score in the intervention groups was 0 standard deviations higher (0.18 lower to 0.18 higher)	
Behavioural outcomes (CPRS Oppositional subscale); 0-18, lower values are beneficial	326 (1 study) 8 weeks	MODERATE ^a due to risk of bias		The mean behavioural score in the control groups was -3.4	The mean behavioural score in the intervention groups was 0.4 higher (0.47 lower to 1.27 higher)	
Discontinuation due to adverse events	330 (1 study) 8 weeks	MODERATE ^a due to risk of bias	RR 3.04 (1.24 to 7.46)	36 per 1000	74 more per 1000 (from 9 more to 206 more)	

⁸ weeks bias 7.46)
(a) Downgraded by 1 increment if the majority of the evidence was at high risk of bias, and downgraded by 2 increments if the majority of the evidence was at very high risk of bias.

Table 15: Clinical evidence: Atomoxetine versus guanfacine extended release

Outcomes No of Quality of the Relative	Anticipated absolute effects
--	------------------------------

	Participants (studies) Follow up	evidence (GRADE)	effect (95% CI)	Risk with Control	Risk difference with Atomoxetine versus Guanfacine ER (95% CI)
ADHD total symptoms investigator rated (ADHD-RS total scores); 0-54; lower values are beneficial, change scores reported	225 (1 study) 10-13 weeks	LOW ^a due to risk of bias, imprecision		The mean ADHD-RS score in the control groups was -23.9	The mean ADHD-RS score in the intervention groups was 8.9 higher (5.57 to 12.23 higher)
Treatment response (CGI-I score of 1 or 2)	226 (1 study) 10-13 weeks	LOW ^{a,b} due to risk of bias, imprecision	RR 0.84 (0.68 to 1.04)	667 per 1000	107 fewer per 1000 (from 213 fewer to 27 more)
Discontinuation due to adverse events	227 (1 study) 10-13 weeks	LOW ^b due to imprecision	RR 0.57 (0.2 to 1.65)	78 per 1000	34 fewer per 1000 (from 63 fewer to 51 more)

⁽a) Downgraded by 1 increment if the majority of the evidence was at high risk of bias, and downgraded by 2 increments if the majority of the evidence was at very high risk of bias.

Table 16: Clinical evidence summary: Guanfacine versus placebo

No of			Anticipated absolute effects		
Outcomes	Participants (studies) Follow up	Quality of the evidence (GRADE)	Relative effect (95% CI)	Risk with Control	Risk difference with Guanfacine versus placebo (95% CI)
ADHD total symptoms (investigator, ADHD-RS total scores); 0-54, lower values are beneficial	34 (1 study) 8 weeks	MODERATE ^a due to imprecision		The mean ADHD-RS score in the control groups was 31.7	The mean ADHD-RS score in the intervention groups was 8.1 lower (16.47 lower to 0.27 higher)
ADHD inattention symptoms (investigator, ADHD-RS Inattentive subscale); 0-27, lower values are beneficial	34 (1 study) 8 weeks	MODERATE ^a due to imprecision		The mean ADHD-RS inattentive subscale score in the control groups was 15.4	The mean ADHD-RS inattentive subscale score in the intervention groups was 2.6 lower (6.88 lower to 1.68 lower)
ADHD total symptoms (investigator, ADHD-RS hyperactive subscale);	34 (1 study)	MODERATE ^a due to		The mean ADHD-RS hyperactive subscale score in the control groups was	The mean ADHD-RS hyperactive subscale score in the intervention groups was

⁽b) Downgraded by 1 increment if the confidence interval crossed 1 MID or by 2 increments if the confidence interval crossed both MIDs.

	No of			Anticipated absolute effects	
Outcomes	Participants (studies) Follow up	Quality of the evidence (GRADE)	Relative effect (95% CI)	Risk with Control	Risk difference with Guanfacine versus placebo (95% CI)
0-27, lower values are beneficial	8 weeks	imprecision		16.3	5.5 lower (10.95 lower to 0.05 lower)
CGI-I (score of 1 or 2; much improved or very much improved)	34 (1 study) 8 weeks	HIGH	OR 14.01 (3.12 – 62.88)	0 events in control arm	530 more per 1000 (from 290 more to 770 more)

⁽a) Downgraded by 1 increment if the confidence interval crossed 1 MID or by 2 increments if the confidence interval crossed both MIDs.

Table 17: Clinical evidence summary: Extended release guanfacine versus placebo

	No of			Anticipated absolute effects		
Outcomes	Participants (studies) Follow up	Quality of the evidence (GRADE)	Relative effect (95% CI)	Risk with Control	Risk difference with ER Guanfacine versus placebo (95% CI)	
ADHD symptoms investigator rated (ADHD-RS); 0-54, Lower values are beneficial; change scores reported	1587 (6 studies) 5-13 weeks	LOW ^{a,b} due to risk of bias, imprecision		The mean ADHD-RS in the control group was -10.6	The mean ADHD-RS in the intervention groups was 6.6 lower (7.98 to 5.23 lower)	
ADHD inattention symptoms investigator rated (ADHD-RS Inattentive subscale); 0-27, Lower values are beneficial, change scores and final values reported	878 (4 studies) 6-8 weeks	LOW ^{a,b} due to risk of bias, imprecision		The mean ADHD-RS inattentive subscale - change scores in the control groups was -6.97	The mean ADHD-RS inattentive subscale score in the intervention groups was 4.02 lower (5.19 to 2.85 lower)	
ADHD hyperactivity symptoms investigator rated (ADHD-RS Hyperactive/impulsive subscale); 0-54, lower values are beneficial, change scores reported	816 (3 studies) 6-8 weeks	HIGH		The mean ADHD-RS hyperactivity/impulsivity subscale - change scores in the control groups was -6.9	The mean ADHD-RS hyperactive subscale scores in the intervention groups was 3.87 lower (5.32 to 2.85 lower)	
ADHD hyperactivity symptoms investigator rated	62 (1 study)	MODERATE ^a due to risk of		The mean ADHD-RS hyperactivity/impulsivity subscale	The mean ADHD-RS hyperactivity/impulsivity subscale -	

	No of			Anticipated absolute effects		
Outcomes	Participants (studies) Follow up	Quality of the evidence (GRADE)	Relative effect (95% CI)	Risk with Control	Risk difference with ER Guanfacine versus placebo (95% CI)	
(Aberrant Behaviour Checklist – Hyperactivity); 0- 100, Lower values are beneficial, final values reported	8 weeks	bias		- final values in the control groups was 18.7	final values in the intervention groups was 8.1 lower (10.95 to 5.25 lower)	
CGI-I score of 1 or 2 (much improved or very much improved)	1134 (5 studies) 5-13 weeks	MODERATE ^a due to risk of bias	RR 1.8 (1.52 to 2.14)	321 per 1000	257 more per 1000 (from 167 more to 366 more)	
Academic outcome (Weiss Functional Impairment Rating Scale Academic Performance subscale; low scores are beneficial)	333 (1 study) 8 weeks	HIGH		See comment ^d	The mean weiss functional impairment rating scale academic performance subscale score in the intervention groups was 0.34 standard deviations lower (0.54 to 0.14 lower)	
Discontinuation due to adverse events	1999 (8 studies) 5-13 weeks	HIGH	RR 3.26 (2.18 to 4.87)	16 per 1000	34 more per 1000 (from 18 more to 56 more)	
Serious adverse events	62 (1 study) 8 weeks	VERY LOW ^{a,b} due to risk of bias, imprecision	OR 7.9 (0.16 to 398.87)	0 events in control arm	3 more per 1000 (from 50 fewer to 120 more)	

⁽a) Downgraded by 1 increment if the majority of the evidence was at high risk of bias, and downgraded by 2 increments if the majority of the evidence was at very high risk of

Table 18: Clinical evidence summary: Clonidine versus placebo

	No of			Anticipated absolute effects	
	Participants (studies)	Quality of the evidence	Relative effect		Risk difference with Clonidine
Outcomes	Follow up	(GRADE)	(95% CI)	Risk with Control	versus placebo (95% CI)

⁽b) Downgraded by 1 increment if the confidence interval crossed 1 MID or by 2 increments if the confidence interval crossed both MIDs. (c) Downgraded by 1 increment because of heterogeneity, unexplained by subgroup analysis.

⁽d) Control group risk not reported.

	No of			Anticipated absolute effects	
Outcomes	Participants (studies) Follow up	Quality of the evidence (GRADE)	Relative effect (95% CI)	Risk with Control	Risk difference with Clonidine versus placebo (95% CI)
ADHD total symptoms parent rated (ASQ-P total scores; 0-20; lower values are beneficial)	127 (2 studies) 16 weeks	LOW ^{a,b} due to risk of bias, imprecision		See comment ^a	The mean ADHD symptom score in the intervention groups was 3.04 lower (5.18 to 0.91 lower)
ADHD total symptoms teacher rated (ASQ-T total scores); 0-20;lower values are beneficial	126 (2 studies) 16 weeks	LOW ^{a,b} due to risk of bias, imprecision		The mean ADHD symptom score in the control groups was -3.2	The mean ADHD symptom score in the intervention groups was 2.21 lower (4.76 lower to 0.33 higher)
ADHD total symptoms investigator rated (ADHD-RS total scores); 0-54, lower values are beneficial	236 (1 study) 16 weeks	LOW due to risk of bias, imprecision		The mean ADHD symptom score in the control groups was -7.5	The mean ADHD symptom score in the intervention groups was 8.56 lower (11.5 to 5.62 lower)
ADHD inattention symptoms investigator rated (ADHD-RS inattention subscale); 0-27, lower values are beneficial, change scores reported	238 (1 study) 16 weeks	LOW due to risk of bias, imprecision		The mean ADHD inattention symptom score in the control groups was -3.4	The mean ADHD inattention symptom score in the intervention groups was 4.3 lower (6.16 to 2.44 lower)
ADHD hyperactivity symptoms (Mother/Teacher CBCL Hyperactivity subscale); 0-100, lower values are beneficial	68 (1 study) 6 weeks	HIGH		The mean mother/teacher cbcl hyperactivity subscale in the control groups was 75.8	The mean mother/teacher cbcl hyperactivity subscale in the intervention groups was 5.1 lower (5.63 to 4.57 lower)
ADHD hyperactivity symptoms investigator rated (ADHD-RS hyperactivity scores); 0-27, lower values are beneficial, change scores reported	236 (1 study) 16 weeks	LOW due to risk of bias, imprecision		The mean ADHD hyperactivity symptom score in the control groups was -4.1	The mean ADHD hyperactivity symptom score in the intervention groups was 4.52 lower (6.45 to 2.59 lower)

	No of		Relative effect (95% CI)	Anticipated absolute effects	
Outcomes	Participants (studies) Follow up	Quality of the evidence (GRADE)		Risk with Control	Risk difference with Clonidine versus placebo (95% CI)
Behavioural outcomes (Children's Global Assessment Scale) 0-100, higher values are beneficial	126 (2 studies) 16 weeks	VERY LOW ^{a,b} due to risk of bias, imprecision		See comment ^c	The mean children's global assessment scale in the intervention groups was 10.78 higher (5.93 to 15.64 higher)
Discontinued due to adverse events	250 (2 studies) 16 weeks	MODERATE ^b due to imprecision	OR 3 (0.98 to 9.15)	15 per 1000	29 more per 1000 (from 0 fewer to 110 more)
Serious adverse events	236 (1 study) 16 weeks	HIGH	RD 0 (- 0.02 to 0.02)	0 events in control arm	0 events in both arms

⁽a) Downgraded by 1 increment if the majority of the evidence was at high risk of bias, and downgraded by 2 increments if the majority of the evidence was at very high risk of

Clinical evidence summary: Clonidine versus methylphenidate **Table 19:**

	No of		Relative	Anticipated absolute effects	3
Outcomes	Participants (studies) Follow up	Quality of the evidence (GRADE)	effect (95% CI)	Risk with Control	Risk difference with Clonidine versus methylphenidate (95% CI)
ADHD total symptoms teacher rated (Conners ASQ-T total scores); 0-20; lower values are beneficial, change scores reported	60 (1 study) 16 weeks	VERY LOW ^{a,b} due to risk of bias, imprecision		The mean conners ASQ-T score in the control groups was -5.07	The mean Conners ASQ-T in the intervention groups was 1.72 higher (1.48 lower to 4.92 higher)
ADHD total symptoms parent rated (Conners ASQ-P total scores); 0-20; lower values are beneficial, change scores	60 (1 study) 16 weeks	VERY LOW ^{a,b} due to risk of bias, imprecision		See comment ^c	The mean Conners ASQ-P score in the intervention groups was 2.5 higher (1 lower to 6 higher)

⁽b) Downgraded by 1 increment if the confidence interval crossed 1 MID or by 2 increments if the confidence interval crossed both MIDs. (c) A control group risk not reported.

	No of		Relative	Anticipated absolute effects		
Outcomes	Participants (studies) Follow up	Quality of the evidence (GRADE)	effect (95% CI)	Risk with Control	Risk difference with Clonidine versus methylphenidate (95% CI)	
reported						
Behavioural outcomes (Children's Global Assessment Scale) 0-100, higher values are beneficial	60 (1 study) 16 weeks	LOW ^a due to risk of bias		See comment ^c	The mean children's global assessment scale in the intervention groups was 3.6 lower (9 lower to 1.8 higher)	
Discontinued due to adverse events	60 (1 study) 16 weeks	VERY LOW ^{a,b} due to risk of bias, imprecision	RR 0.94 (0.06 to 14.27)	34 per 1000	2 fewer per 1000 (from 32 fewer to 319 more)	

⁽a) Downgraded by 1 increment if the majority of the evidence was at high risk of bias, and downgraded by 2 increments if the majority of the evidence was at very high risk of bias.

Table 20: Clinical evidence summary: Clonidine versus desipramine

	No of	Quality of	Relative effect (95% CI)	Anticipated absolute effects		
Outcomes	Participants (studies) Follow up	the evidence (GRADE)		Risk with Control	Risk difference with Clonidine versus desipramine (95% CI)	
ADHD hyperactivity symptoms (Mother/Teacher CBCL Hyperactivity subscale); 0-100, lower values are beneficial	68 (1 study) 6 weeks	HIGH		The mean hyperactivity score in the control groups was 68.6	The mean hyperactivity score in the intervention groups was 2.1 higher (1.48 to 2.72 higher)	

Table 21: Clinical evidence summary: Clonidine versus carbamazepine

Outcomes	No of	Quality of the	Relative	Anticipated absolute effects

⁽b) Downgraded by 1 increment if the confidence interval crossed 1 MID or by 2 increments if the confidence interval crossed both MIDs.

⁽c) Control group risk not reported.

	Participants (studies) Follow up	evidence (GRADE)	effect (95% CI)	Risk with Control	Risk difference with Clonidine versus carbamazepine (95% CI)
ADHD inattention symptoms: 25% reduction in symptoms of Inattention amongst those participants with clinically significant symptoms of inattention at baseline (Vanderbilt ADHD rating scale)	22 (1 study) 4 weeks	VERY LOW ^{a,b} due to risk of bias, imprecision	RR 2.17 (0.45 to 10.46)	154 per 1000	180 more per 1000 (from 85 fewer to 1000 more)
ADHD hyperactivity symptoms: 25% reduction in symptoms of Hyperactivity amongst those participants with clinically significant symptoms of inattention at baseline (Vanderbilt ADHD rating scale)	40 (1 study) 4 weeks	LOW ^a due to risk of bias	RR 5.43 (1.89 to 15.56)	158 per 1000	699 more per 1000 (from 141 more to 1000 more)
ADHD impulsivity symptoms: 25% reduction in symptoms of Impulsivity amongst those participants with clinically significant symptoms of inattention at baseline (Vanderbilt ADHD rating scale)	35 (1 study) 4 weeks	LOW ^a due to risk of bias	RR 3.54 (1.47 to 8.55)	235 per 1000	598 more per 1000 (from 111 more to 1000 more)

⁽a) Downgraded by 1 increment if the majority of the evidence was at high risk of bias, and downgraded by 2 increments if the majority of the evidence was at very high risk of bias.

Table 22: Clinical evidence summary: Desipramine versus placebo

	No of	Quality		Anticipated absolute effects	
Outcomes	Participants (studies) Follow up	of the evidence (GRADE)	Relative effect (95% CI)	Risk with Control	Risk difference with Desipramine versus placebo (95% CI)
ADHD total symptoms investigator rated (ADHD-RS total scores); 0-54, Lower values are beneficial	41 (1 study) 6 weeks	HIGH		The mean ADHD-RS score in the control groups was 42	The mean ADHD-RS score in the intervention groups was 18 lower (24.05 to 11.95 lower)
ADHD hyperactivity symptoms (Mother/Teacher CBCL Hyperactivity subscale); 0-100, lower	68 (1 study) 6 weeks	HIGH		The mean hyperactivity subscale score in the control groups was 75.8	The mean hyperactivity subscale score in the intervention groups was 7 lower (7.58 to 6.42 lower)

⁽b) Downgraded by 1 increment if the confidence interval crossed 1 MID or by 2 increments if the confidence interval crossed both MIDs.

	No of	Quality		Anticipated absolute effects		
Outcomes	Participants (studies) Follow up	of the evidence (GRADE)	Relative effect (95% CI)	Risk with Control	Risk difference with Desipramine versus placebo (95% CI)	
values are beneficial						

Table 23: Clinical evidence summary: Venlafaxine versus methylphenidate

Table 20: Cillin	No of							
	No of			Anticipated absolute effects				
Outcomes	Participants (studies) Follow up	Quality of the evidence (GRADE)	Relative effect (95% CI)	Risk with Control	Risk difference with Venlafaxine versus methylphenidate (95% CI)			
ADHD total symptoms (ADHD- RS total scores parent rated); 0-54, Lower values are beneficial	38 (1 study) 6 weeks	MODERATE ^a due to imprecision		The mean ADHD-RS - parent rated in the control groups was -16.63	The mean ADHD-RS - parent rated in the intervention groups was 2.48 higher (2.51 lower to 7.47 higher)			
ADHD total symptoms (ADHD- RS total scores teacher rated); 0- 54, Lower values are beneficial	38 (1 study) 6 weeks	MODERATE ^a due to imprecision		The mean ADHD-RS - teacher rated in the control groups was -15.31	The mean ADHD-RS - teacher rated in the intervention groups was 2.26 higher (1.98 lower to 6.5 higher)			

⁽a) Downgraded by 1 increment if the confidence interval crossed 1 MID or by 2 increments if the confidence interval crossed both MIDs.

Table 24: Clinical evidence summary: Risperidone versus placebo

Outcomes	No of Participants (studies) Follow up	Quality of the evidence (GRADE)	Relative effect (95% CI)	Anticipated absolute effects Risk with Control	Risk difference with Risperidone versus placebo (95% CI)
ADHD inattention symptoms (8 weeks PT; parent rated; CPRS inattention subscale; 0-3; high is	84 (1 study) 8 weeks	MODERATE ^a due to imprecision		The mean ADHD inattention symptoms score in the control groups was 2.02	The mean ADHD inattention score in the intervention groups was 0.23 lower (0.36 to 0.1 lower)

	No of			Anticipated absolute effects	
Outcomes	Participants (studies) Follow up	Quality of the evidence (GRADE)	Relative effect (95% CI)	Risk with Control	Risk difference with Risperidone versus placebo (95% CI)
poor)					
ADHD hyperactivity symptoms (8 weeks PT; parent rated; CPRS hyperactivity subscale; 0-3; high is poor)	84 (1 study) 8 weeks	MODERATE ^a due to imprecision		The mean ADHD hyperactivity symptom score in the control groups was 1.67	The mean ADHD hyperactivity score in the intervention groups was 0.05 lower (0.15 lower to 0.05 higher)
Behavioural outcomes (ABC total scores and CPRS oppositional subscale); lower values are beneficial	122 (2 studies) 8-10 weeks	MODERATE ^a due to imprecision		The mean behaviour score in the control groups was 19	The mean behaviour score in the intervention groups was 0.63 standard deviations lower (0.99 to 0.26 lower)
Behavioural outcomes (Children's Global Assessment Scale) 0-100, higher values are beneficial	39 (1 study) 24 weeks	MODERATE ^a due to imprecision		The mean children's global assessment score in the control groups was 35.2	The mean children's global assessment score in the intervention groups was 5.74 higher (0.33 to 11.15 higher)
Serious adverse events	38 (1 study) 6 weeks	LOW ^a due to imprecision	OR 0.14 (0.00 to 6.82)	53 per 1000	45 fewer per 1000 (from 53 fewer to 222 more)

⁽a) Downgraded by 1 increment if the confidence interval crossed 1 MID or by 2 increments if the confidence interval crossed both MIDs.

Table 25: Clinical evidence summary: Aripiprazole versus placebo

	No of			Anticipated absolute effects			
Outcomes	Participants (studies) Follow up	Quality of the evidence (GRADE)	Relative effect (95% CI)	Risk with Control	Risk difference with Aripiprazole versus placebo (95% CI)		
ADHD total symptoms parent rated	41 (1 study) 6 weeks	LOW ^{a,b} due to risk of bias, imprecision		The mean SNAP-IV in the control groups was 0.55	The mean SNAP-IV in the intervention groups was 0.24 higher (0.3 lower to 0.78 higher)		

	No of			Anticipated absolute effects	
Outcomes	Participants (studies) Follow up	Quality of the evidence (GRADE)	Relative effect (95% CI)	Risk with Control	Risk difference with Aripiprazole versus placebo (95% CI)
(SNAP-IV); 0- 3, lower values are beneficial					

⁽a) Downgraded by 1 increment if the majority of the evidence was at high risk of bias, and downgraded by 2 increments if the majority of the evidence was at very high risk of bias.

Table 26: Clinical evidence summary: Buspirone versus methylphenidate

Outcomes	No of Participants (studies) Follow up	Quality of the evidence (GRADE)	Relative effect (95% CI)	Anticipated absolute effects	
				Risk with Control	Risk difference with Buspirone versus methylphenidate (95% CI)
ADHD total symptom reduction (Defined as ≥30% reduction in ADHD-RS)	34 (1 study) 6 weeks	VERY LOW ^{a,b} due to risk of bias, imprecision	RR 0.89 (0.65 to 1.21)	875 per 1000	96 fewer per 1000 (from 306 fewer to 184 more)
ADHD total symptoms (ADHD-RS Parent rated); 0- 54, lower values are beneficial	40 (1 study) 6 weeks	LOW ^{a,b} due to risk of bias, imprecision		The mean ADHD-RS score in the control groups was -15.6	The mean ADHD-RS score in the intervention groups was 6.65 higher (1.52 to 11.78 higher)
ADHD total symptoms (ADHD-RS Teacher rated); 0-54, lower values are beneficial	40 (1 study) 6 weeks	MODERATE ^a due to risk of bias		The mean ADHD-RS score in the control groups was -22.4	The mean ADHD-RS score in the intervention groups was 12.6 higher (7.27 to 17.93 higher)
Discontinuation due to adverse events	34 (1 study) 6 weeks	VERY LOW ^{a,b} due to risk of bias, imprecision	OR 6.61 (0.13 to 335.5)	0 events in control arm	60 more per 1000 (from 90 fewer to 200 more)
Serious adverse events	34 (1 study) 6 weeks	LOW ^a due to risk of bias	RD 0.00 (-0.11 to 0.11)	0 events in control arm	0 events in both arms

⁽b) Downgraded by 1 increment if the confidence interval crossed 1 MID or by 2 increments if the confidence interval crossed both MIDs.

NICE

- (a) Downgraded by 1 increment if the majority of the evidence was at high risk of bias, and downgraded by 2 increments if the majority of the evidence was at very high risk of bias.
- (b) Downgraded by 1 increment if the confidence interval crossed 1 MID or by 2 increments if the confidence interval crossed both MIDs.

Table 27: Clinical evidence summary: Bupropion versus placebo

	No of			Anticipated absolute effects	
Outcomes	Participants (studies) Follow up	Quality of the evidence (GRADE)	Relative effect (95% CI)	Risk with Control	Risk difference with Bupropion versus placebo (95% CI)
ADHD total symptoms parent rated (Conners Abbreviated Parent Questionnaire and CPTQ-P); lower values are beneficial, final values reported	124 (2 studies) 4-6 weeks	MODERATE ^a due to risk of bias		The mean ADHD symptoms score in the control groups was 18.18	The mean ADHD symptoms score in the intervention groups was 0.63 standard deviations lower (1.01 to 0.25 lower)
ADHD total symptoms teacher rated (Conners Abbreviated Teacher Questionnaire and CPTQ- T); lower values are beneficial, final values reported	109 (2 studies) 4-6 weeks	MODERATE ^a due to risk of bias		The mean ADHD symptoms score in the control groups was 19.64	The mean ADHD symptoms score in the intervention groups was 0.7 standard deviations lower (1.11 to 0.29 lower)
Discontinuation due to adverse events	139 (2 studies) 4-6 weeks	LOWb due to imprecision	OR 4.69 (0.72 to 30.55)	0 events in control arm	50 more per 1000 (from 10 fewer to 120 more)

⁽a) Downgraded by 1 increment if the majority of the evidence was at high risk of bias, and downgraded by 2 increments if the majority of the evidence was at very high risk of bias.

Table 28: Clinical evidence summary: Bupropion versus methylphenidate

	No of	evidence effect		Anticipated absolute effects		
Outcomes	Participants (studies) Follow up		Relative effect (95% CI)	Risk with Control	Risk difference with Bupropion versus methylphenidate (95% CI)	
ADHD total symptoms (PT;	40	LOW ^{a,b}		The mean ADHD symptoms parent	The mean ADHD symptoms parent	

⁽b) Downgraded by 1 increment if the confidence interval crossed 1 MID or by 2 increments if the confidence interval crossed both MIDs.

	No of	Quality of		Anticipated absolute effects	
Outcomes	Participants (studies) Follow up	the evidence (GRADE)	Relative effect (95% CI)	Risk with Control	Risk difference with Bupropion versus methylphenidate (95% CI)
ADHD-RS Parent rated); 0- 54, lower values are beneficial	(1 study) 6 weeks	due to risk of bias, imprecision		rated score in the control groups was -26.2	rated score in the intervention groups was 1.4 higher (3.38 lower to 6.18 higher)
ADHD total symptoms parent rated (lowa Conners rating scale; crossover trial; 0-30; lower values are beneficial)	30 (1 study) 6 weeks	LOW ^{a,b} due to risk of bias, imprecision		The mean ADHD symptoms score in the control group was 9.7	The mean ADHD symptoms parent rated score in the intervention groups was 3 higher (0.76 lower to 6.76 higher)
ADHD total symptoms (ADHD-RS Teacher rated); 0-54, lower values are beneficial, change scores PT	40 (1 study) 6 weeks	LOW ^{a,b} due to risk of bias, imprecision		The mean ADHD symptoms teacher rated score in the control groups was -7.3	The mean ADHD symptoms parent rated score in the intervention groups was 0.5 lower (6.42 lower to 5.42 higher)
ADHD total symptoms teacher rated (lowa Conners rating scale; crossover trial, final values; 0-30; lower values are beneficial)	30 (1 study) 6 weeks	LOW ^{a,b} due to risk of bias, imprecision		The mean ADHD symptoms score in the control group was 7.6	The mean ADHD symptoms parent rated score in the intervention groups was 3 higher (1.37 lower to 7.37 higher)
ADHD inattention symptoms (ADHD-RS Inattention subscale - Parent rated); 0-27, lower values are beneficial; change score PT	40 (1 study) 6 weeks	LOW ^{a,b} due to risk of bias, imprecision		The mean ADHD symptoms inattention subscale parent rated score in the control groups was -12.4	The mean ADHD symptoms inattention subscale parent rated score in the intervention groups was 1 higher (1.32 lower to 3.32 higher)
ADHD inattention symptoms parent rated (lowa Conners rating scale inattention subscale; crossover trial final values; 0-15; lower values are	30 (1 study) 6 weeks	LOW ^{a,b} due to risk of bias, imprecision		The mean inattention symptoms score in the control group was 4.4	The mean inattention symptoms parent rated score in the intervention groups was 2.4 higher (0.75 to 4.05 higher)

	No of	Quality of		Anticipated absolute effects	
Outcomes	Participants (studies) Follow up	the evidence (GRADE)	Relative effect (95% CI)	Risk with Control	Risk difference with Bupropion versus methylphenidate (95% CI)
beneficial)					
ADHD inattention symptoms (ADHD-RS Inattention subscale - Teacher rated); 0-27, lower values are beneficial, change scores PT	40 (1 study) 6 weeks	LOW ^{a,b} due to risk of bias, imprecision		The mean inattention subscale teacher rated score in the control groups was -3.5	The mean inattention subscale teacher rated score in the intervention groups was 0.4 lower (4.03 lower to 3.23 higher)
ADHD inattention symptoms teacher rated (lowa Conners rating scale inattention subscale; crossover trial final values; 0-15; lower values are beneficial)	30 (1 study) 6 weeks	LOW ^{a,b} due to risk of bias, imprecision		The mean inattention symptoms score in the control group was 5.5	The mean inattention symptoms parent rated score in the intervention groups was 1.9 higher (0.75 lower to 4.55 higher)
ADHD hyperactivity symptoms (ADHD-RS Hyperactivity subscale - Parent rated); 0-27, lower values are beneficial	40 (1 study) 6 weeks	VERY LOW ^{a,b} due to risk of bias, imprecision		The mean hyperactivity subscale - parent rated score in the control groups was -13.9	The mean hyperactivity subscale - parent rated score in the intervention groups was 0.6 higher (2.58 lower to 3.78 higher)
ADHD hyperactivity symptoms (ADHD-RS Hyperactivity subscale - Teacher rated); 0-27, lower values are beneficial	40 (1 study) 6 weeks	LOW ^b due to imprecision		The mean hyperactivity subscale - teacher rated score in the control groups was -3.8	The mean hyperactivity subscale - teacher rated score in the intervention groups was 0.1 lower (3.17 lower to 2.97 higher)
Discontinuation due to adverse events	40 (1 study) 6 weeks	LOW ^b due to imprecision	RD 0.00 (-0.09 to 0.09)	0 events in control arm	0 events in both arms

	No of Quality of		Anticipated absolute effects		
Outcomes	Participants (studies) Follow up	the evidence (GRADE)	Relative effect (95% CI)	Risk with Control	Risk difference with Bupropion versus methylphenidate (95% CI)
Serious adverse events	40 (1 study) 6 weeks	LOW ^b due to imprecision	RD 0.00 (-0.09 to 0.09)	0 events in control arm	0 events in both arms

⁽a) Downgraded by 1 increment if the majority of the evidence was at high risk of bias, and downgraded by 2 increments if the majority of the evidence was at very high risk of bias.

Table 29: Clinical evidence summary: Modafinil versus placebo

	No of			Anticipated absolute effects		
Outcomes	Participants (studies) Follow up	the evidence (GRADE)	Relative effect (95% CI)	Risk with Control	Risk difference with Modafinil versus placebo (95% CI)	
ADHD total symptoms (ADHD-RS Parent rated); 0-54, lower values are beneficial, change scores reported	46 (1 study) 5 weeks	LOW ^a due to risk of bias		The mean ADHD-RS - parent rated score in the control groups was -8.21	The mean ADHD-RS - parent rated score in the intervention groups was 14.26 lower (18.69 to 9.83 lower)	
ADHD total symptoms (ADHD-RS Teacher rated); 0-54, lower values are beneficial, final values reported	68 (2 studies) 5-6 weeks	VERY LOW ^{a,c} due to risk of bias, inconsistency		The mean ADHD-RS (teacher rated) - score in the control groups was 14.7	The mean ADHD-RS (teacher rated) score in the intervention groups was 8.17 lower (22.74 lower to 6.4 higher)	
Clinical global impressions – improvement (score of 1 or 2)	198 (1 study) 4 weeks	LOW ^{a,c} due to risk of bias and imprecision	RR 1.73 (0.91 to 3.29)	176 per 1000	129 more per 1000 (from 16 fewer to 404 more)	
Serious adverse events	248 (1 study) 4 weeks	LOW ^{a,b} due to risk of bias, imprecision	RD 0 (- 0.03 to 0.03)	0 events in control arm	0 events in both arms	
Discontinued due to	248	VERY	OR 3.67	0 events in control arm	50 more per 1000 (from 10 more to 90	

⁽b) Downgraded by 1 increment if the confidence interval crossed 1 MID or by 2 increments if the confidence interval crossed both MIDs.

	No of	Quality of	he Relative effect (95% CI)	Anticipated absolute effects		
Outcomes	Participants (studies) Follow up	the evidence (GRADE)		Risk with Control	Risk difference with Modafinil versus placebo (95% CI)	
adverse events	(1 study) 4 weeks	LOW ^{a,b} due to risk of bias, imprecision	(0.71 – 19.00)		more)	

- (a) Downgraded by 1 increment if the majority of the evidence was at high risk of bias, and downgraded by 2 increments if the majority of the evidence was at very high risk of bias.
- (b) Downgraded by 1 increment if the confidence interval crossed 1 MID or by 2 increments if the confidence interval crossed both MIDs.
- (c) Downgraded due to heterogeneity, unexplained by subgroup analysis.

Table 30: Clinical evidence summary: Modafinil versus methylphenidate

	No of		Relative effect (95% CI)	Anticipated absolute effects		
Outcomes	Participants (studies) Follow up	Quality of the evidence (GRADE)		Risk with Control	Risk difference with Modafinil versus methylphenidate (95% CI)	
ADHD total symptoms (ADHD- RS total scores Parent rated); 0-54, lower values are beneficial	60 (1 study) 6 weeks	LOW ^{a,b} due to risk of bias, imprecision		The mean ADHD-RS - parent rated score in the control groups was -22.66	The mean ADHD-RS - parent rated score in the intervention groups was 1.7 lower (8.46 lower to 5.06 higher)	
ADHD total symptoms (ADHD- RS total scores Teacher rated); 0- 54, lower values are beneficial	60 (1 study) 6 weeks	LOW ^{a,b} due to risk of bias, imprecision		The mean ADHD-RS - teacher rated score in the control groups was -21.33	The mean ADHD-RS - teacher rated score in the intervention groups was 0.8 higher (4.23 lower to 5.83 higher)	

⁽a) Downgraded by 1 increment if the majority of the evidence was at high risk of bias, and downgraded by 2 increments if the majority of the evidence was at very high risk of bias.

Table 31: Clinical evidence summary: Melatonin versus placebo

Outcomes	No of	Quality of the	Relative	Anticipated absolute effects
----------	-------	----------------	----------	------------------------------

⁽b) Downgraded by 1 increment if the confidence interval crossed 1 MID or by 2 increments if the confidence interval crossed both MIDs.

	Participants (studies) Follow up	evidence (GRADE)	effect (95% CI)	Risk with Control	Risk difference with Melatonin verses placebo (95% CI)
TNO-AZL Questionnaire for Children's Health-Related Quality of Life; 0-224, higher values are beneficial, final values reported	105 (1 study) 4 weeks	HIGH		The mean quality of life score in the control groups was 176.9	The quality of life score in the intervention groups was 2.2 higher (6.28 lower to 10.68 higher)
Behavioural outcomes (Teachers Report Form); 0- 100, lower values are beneficial, final values reported	105 (1 study) 4 weeks	MODERATE ^a due to imprecision		The mean teachers report form score in the control groups was 48.1	The mean teachers report form score in the intervention groups was 6 lower (14.52 lower to 2.52 higher)
Discontinuation due to adverse effects	105 (1 study) 4 weeks	MODERATE ^a due to imprecision	RD 0.00 (-0.04 to 0.04)	0 events in control arm	0 events in both arms

⁽a) Downgraded by 1 increment if the confidence interval crossed 1 MID or by 2 increments if the confidence interval crossed both MIDs.

Table 32: Clinical evidence summary: Amantadine versus methylphenidate

	No of	Quality of	Relative effect	Anticipated absolute effects	
Outcomes	Participants (studies) Follow up	the evidence (GRADE)		Risk with Control	Risk difference with Amantadine versus methylphenidate (95% CI)
ADHD inattention symptoms (ADHD-RS Inattention subscale - Parent rated); 0-27, lower values are beneficial	38 (1 study) 6 weeks	LOW ^a due to imprecision		The mean inattention subscale - parent rated score in the control groups was 8.45	The mean ADHD-RS inattention subscale - parent rated score in the intervention groups was 0.4 higher (4.1 lower to 4.9 higher)
ADHD inattention symptoms (ADHD-RS Inattention subscale - Teacher rated); 0-27, lower values are beneficial	38 (1 study) 6 weeks	LOW ^a due to imprecision		The mean ADHD-RS inattention subscale - teacher rated score in the control groups was 8.6	The mean ADHD-RS inattention subscale - teacher rated score in the intervention groups was 0.2 higher (2.5 lower to 2.9 higher)

	No of	Quality of		Anticipated absolute effects			
Outcomes	Participants (studies) Follow up	the evidence (GRADE)	Relative effect (95% CI)	Risk with Control	Risk difference with Amantadine versus methylphenidate (95% CI)		
ADHD hyperactivity symptoms (ADHD-RS Hyperactivity subscale - Parent rated); 0-27, lower values are beneficial	38 (1 study) 6 weeks	LOW ^a due to imprecision		The mean ADHD-RS hyperactivity subscale - parent rated score in the control groups was 8.8	The mean ADHD-RS hyperactivity subscale - parent rated score in the intervention groups was 0.6 higher (3.36 lower to 4.56 higher)		
ADHD hyperactivity symptoms (ADHD-RS Hyperactivity subscale - Teacher rated); 0-27, lower values are beneficial	38 (1 study) 6 weeks	LOW ^a due to imprecision		The mean ADHD-RS hyperactivity subscale - teacher rated score in the control groups was 10.35	The mean ADHD-RS hyperactivity subscale - teacher rated score in the intervention groups was 0.2 lower (3.54 lower to 3.14 higher)		

⁽a) Downgraded by 1 increment if the confidence interval crossed 1 MID or by 2 increments if the confidence interval crossed both MIDs.

Table 33: Clinical evidence summary: Methylphenidate and clonidine versus methylphenidate

	No of		Relative	Anticipated absolute effects		
Outcomes	Participants (studies) Follow up	Quality of the evidence (GRADE)	effect (95% CI)	Risk with Control	Risk difference with Methylphenidate and clonidine versus methylphenidate (95% CI)	
ADHD total symptoms; teacher rated (Conners ASQ-T total scores; 0-20; low values are beneficial)	61 (1 study) 16 weeks	LOW ^a due to risk of bias		The mean conners asq-t in the control groups was -5.07	The mean conners asq-t in the intervention groups was 2.21 lower (5.9 lower to 1.48 higher)	
ADHD total symptoms; parent rated (Conners ASQ-P total scores; 0-20; low values are beneficial)	61 (1 study) 16 weeks	VERY LOW ^{a,b} due to risk of bias, imprecision		See comment ^c	The mean ADHD symptoms score the intervention groups was 3 lower (6.4 to 0.4 lower)	
Behaviour (CGAS; 0-100; higher scores are beneficial)	61 (1 study) 16 weeks	VERY LOW ^{a,b} due to risk of bias,		See comment ^c	The mean ADHD symptoms score the intervention groups was 2.7 higher	

	No of		Relative Anticipated	Anticipated absolute effects	ated absolute effects	
Outcomes	Participants (studies) Follow up	Quality of the evidence (GRADE)	effect (95%	Risk with Control	Risk difference with Methylphenidate and clonidine versus methylphenidate (95% CI)	
		imprecision			(2.6 lower to 8 higher)	
Discontinued due to adverse events	61 (1 study) 16 weeks	LOWb due to imprecision	RR 2.72 (0.3 to 24.7)	34 per 1000	59 more per 1000 (from 24 fewer to 817 more)	

⁽a) Downgraded by 1 increment if the majority of the evidence was at high risk of bias, and downgraded by 2 increments if the majority of the evidence was at very high risk of

Table 34: Clinical evidence summary: Methylphenidate and clonidine versus clonidine

	No of		Relative	Anticipated absolute effects	
Outcomes	Participants (studies) Follow up	Quality of the evidence (GRADE)	effect (95% CI)	Risk with Control	Risk difference with Methylphenidate and clonidine versus clonidine (95% CI)
ADHD total symptoms; teacher rated (Conners ASQ- T total scores; 0-20; low values are beneficial)	62 (1 study) 16 weeks	VERY LOW ^{a,b} due to risk of bias, imprecision		The mean conners asq-t in the control groups was -7.28	The mean conners asq-t in the intervention groups was 4.08 lower (7.65 to 0.51 lower)
ADHD symptoms; parent rated (Conners ASQ-P total scores; 0-20; low values are beneficial)	63 (1 study) 16 weeks	VERY LOW ^{a,b} due to risk of bias, imprecision		See comment ^c	The mean ADHD symptoms score the intervention groups was 0.9 lower (6.2 lower to 4.4 higher)
Behavioural outcome (CGAS; 0-100; higher scores are beneficial)	63 (1 study) 16 weeks	VERY LOW ^{a,b} due to risk of bias, imprecision		See comment ^c	The mean ADHD symptoms score the intervention groups was 0.9 lower (6.2 lower to 4.4 higher)
Discontinued due to adverse events	62 (1 study) 16 weeks	VERY LOW ^{a,b} due to risk of bias, imprecision	OR 7.41 (0.74- 74.11)	0 events in control arm	90 more per 1000 (from 20 less to 210 more)

⁽b) Downgraded by 1 increment if the confidence interval crossed 1 MID or by 2 increments if the confidence interval crossed both MIDs. (c) A control group risk not reported.

- (a) Downgraded by 1 increment if the majority of the evidence was at high risk of bias, and downgraded by 2 increments if the majority of the evidence was at very high risk of bias.
- (b) Downgraded by 1 increment if the confidence interval crossed 1 MID or by 2 increments if the confidence interval crossed both MIDs.
- (c) Control group risk not reported.

Table 35: Clinical evidence summary: Methylphenidate and clonidine versus placebo

	No of	Relati		Anticipated absolute effects	
Outcomes	Participants (studies) Follow up	Quality of the evidence (GRADE)	effect (95% CI)	Risk with Control	Risk difference with Methylphenidate and clonidine versus placebo (95% CI)
ADHD symptoms; teacher rated (Conners ASQ-T; 0-20; low values are beneficial)	127 (2 studies) 16 weeks	VERY LOW ^{a,b} due to risk of bias, imprecision		The mean conners ASQ-T score (teacher rated) in the control groups was -3.35	The mean ADHD symptoms score the intervention groups was 5.38 lower (7.39 to 2.87 lower)
ADHD symptoms; parent rated (Conners ASQ-P; 0-20; low values are beneficial)	127 (2 studies) 16 weeks	VERY LOW ^{a,b} due to risk of bias, imprecision		See comment ^c	The mean ADHD symptoms score the intervention groups was 5.44 lower (8.44 to 2.43 lower)
Behaviour (CGAS; 0-100; higher scores are beneficial)	127 (2 studies) 16 weeks	VERY LOW ^{a,b} due to risk of bias, imprecision		See comment ^c	The mean ADHD symptoms score the intervention groups was 12.72 higher (7.86 to 17.57 higher)
Discontinued due to adverse events	61 (1 study) 16 weeks	VERY LOW ^{1ab} due to risk of bias, imprecision	RR 2.72 (0.3 to 24.7)	32 per 1000	52 more per 1000 (from 20 fewer to 375 more)

⁽a) Downgraded by 1 increment if the majority of the evidence was at high risk of bias, and downgraded by 2 increments if the majority of the evidence was at very high risk of bias.

⁽b) Downgraded by 1 increment if the confidence interval crossed 1 MID or by 2 increments if the confidence interval crossed both MIDs.

⁽c) Control group risk not reported.

Table 36: Clinical evidence summary: Atomoxetine and fluoxetine versus atomoxetine and placebo

	No of			Anticipated absolute effects		
Outcomes	Participants (studies) Follow up	Quality of the evidence (GRADE)	Relative effect (95% CI)	Risk with Control	Risk difference with Atomoxetine and fluoxetine versus atomoxetine and placebo (95% CI)	
ADHD total symptoms; investigator rated (ADHD-RS total scores); 0-54; low values are beneficial	157 (1 study) 8 weeks	VERY LOW ^{a,b} due to risk of bias, imprecision		The mean ADHD-RS in the control groups was -20.5	The mean ADHD-RS score in the intervention groups was 3.5 lower (8.06 lower to 1.06 higher)	
ADHD inattention symptoms; investigator rated (ADHD-RS inattention subscale); 0- 27; low values are beneficial	157 (1 study) 8 weeks	VERY LOW ^{a,b} due to risk of bias, imprecision		The mean ADHD-RS inattentive subscale in the control groups was -10.7	The mean ADHD-RS inattentive subscale score in the intervention groups was 2.2 lower (4.71 lower to 0.31 higher)	
ADHD hyperactivity symptoms; investigator rated (ADHD-RS hyperactivity subscale); 0-27; low values are beneficial	157 (1 study) 8 weeks	VERY LOW ^{a,b} due to risk of bias, imprecision		The mean ADHD-RS hyperactivity subscale in the control groups was -9.9	The mean ADHD-RS hyperactivity subscale score in the intervention groups was 1.2 lower (3.61 lower to 1.21 higher)	
Discontinued due to adverse events	173 (1 study) 8 weeks	VERY LOW ^{a,b} due to risk of bias, imprecision	RR 1.09 (0.12 to 10.19)	22 per 1000	2 more per 1000 (from 19 fewer to 163 more)	

1.1.3.8 Quality assessment of clinical studies included in the evidence review (adults)

Table 37: Clinical evidence summary: Immediate release Methylphenidate versus placebo

				· · · · · · · · · · · · · · · · · · ·
Outcomes	No of	Quality of the	Relative	Anticipated absolute effects

	Participants (studies) Follow up	evidence (GRADE)	effect (95% CI)	Risk with Control	Risk difference with Immediate release methylphenidate versus placebo (95% CI)
Treatment response (defined at a 30% decrease in AISRS and CGI-I of 1 or 2 and a decrease of at least 2 points on CGI-S and 30% reduction on DSM-IV rating scale)	200 (2 studies) 3-6 weeks	MODERATE ^a due to risk of bias	RR 4.45 (2.4 to 8.25)	117 per 1000	403 more per 1000 (from 164 more to 847 more)
ADHD total symptoms investigator rated (Barkleys ADHD Rating Scale and Conners Adult ADHD Rating Scale; lower values are beneficial, final values reported	108 (2 studies) 3-4 weeks	LOW ^{a,c} due to risk of bias, inconsistency		The mean ADHD symptoms - final values in the control groups was 2.1	The mean ADHD symptoms - final values in the intervention groups was 0.34 standard deviations lower (0.98 lower to 0.29 higher)
ADHD total symptoms investigator rated (ADHD RS total scores); 0-54, lower values are beneficial, change scores reported	19 (1 study) 7 weeks	VERY LOW ^{a,b} due to risk of bias, imprecision		The mean ADHD symptoms - change scores in the control groups was -12.4	The mean ADHD symptoms - change scores in the intervention groups was 2.3 higher (6.2 lower to 10.8 higher)
CGI-I score of 1 or 2 (much improved or very much improved)	65 (2 studies) 7 weeks	MODERATE ^a due to risk of bias	RR 6.42 (2.31 to 17.85)	118 per 1000	638 more per 1000 (from 154 more to 1000 more)
Behavioural outcomes (Global Assessment of Functioning and Problem Behaviour scale); higher values are beneficial, final values reported	134 (2 studies) 2-4 weeks	MODERATE ^a due to risk of bias		The mean behavioural outcomes in the control groups was 31.08	The mean behavioural outcomes in the intervention groups was 1.01 standard deviations higher (0.65 to 1.37 higher)

NICE

	No of	evidence effect		Anticipated absolute effects	
Outcomes	Participants (studies) Follow up		Relative effect (95% CI)	Risk with Control	Risk difference with Immediate release methylphenidate versus placebo (95% CI)
Discontinued due to adverse events	109 (2 studies) 3-7 weeks	HIGH	RD 0.04 (-0.18 to 0.27)	18 per 1000	40 more per 1000 (from 180 fewer to 270 more)

⁽a) Downgraded by 1 increment if the majority of the evidence was at high risk of bias, and downgraded by 2 increments if the majority of the evidence was at very high risk of bias.

Table 38: Clinical evidence summary: OROS methylphenidate versus placebo

	No of			Anticipated absolute effects	
Outcomes	Participants (studies) Follow up	Quality of the evidence (GRADE)	Relative effect (95% CI)	Risk with Control	Risk difference with Controlled release methylphenidate versus placebo (95% CI)
Quality of life (Q-LES-Q, 0-80, high scores are good)	282 (1 study) 8 weeks	HIGH		The mean Q-LES-Q score in the control group was 0.8	The mean quality of life score in the intervention group was 1.6 higher (1.52 lower to 4.72 higher)
Treatment response (30% reduction on WRAADS, CGI-I score of 1 or 2 and 30% reduction on AISRS)	526 (3 studies) 6-8 weeks	MODERATE ^a due to risk of bias	RR 2.03 (1.64 to 2.51)	288 per 1000	302 more per 1000 (from 188 more to 443 more)
ADHD total symptoms investigator rated (CAARS-O:SV total scores); 0-54, lower values are beneficial, change scores reported	1537 (5 studies) 5-13 weeks	LOW ^{a,b} due to risk of bias, imprecision		The mean investigator rated ADHD symptom score in the control groups was 9	The mean investigator rated ADHD symptom score in the intervention groups was 0.4 standard deviations lower (0.50 to 0.29 lower)
ADHD total symptoms(AISRS/AD HD-RS total scores);	124 (2 studies) 5-8 weeks	MODERATE ^a due to risk of bias		The mean investigator rated ADHD symptoms score in the control groups was 34.7	The mean investigator rated ADHD symptom score in the intervention groups was

⁽b) Downgraded by 1 increment if the confidence interval crossed 1 MID or by 2 increments if the confidence interval crossed both MIDs.

⁽c) Downgraded by 1 or 2 increments because of heterogeneity, unexplained by subgroup analysis.

	No of			Anticipated absolute effects		
Outcomes	Participants (studies) Follow up	Quality of the evidence (GRADE)	Relative effect (95% CI)	Risk with Control	Risk difference with Controlled release methylphenidate versus placebo (95% CI)	
lower values are beneficial, final values reported					0.91 standard deviations lower (1.28 to 0.53 lower)	
ADHD total symptoms self-rated (CAARS- O:SV and CAARS ADHD index total scores); lower values are beneficial, final values reported	50 (2 studies) 2-5 weeks	MODERATE° due to inconsistency		The mean self-rated ADHD symptoms score in the control groups was 57.485	The mean self-rated ADHD symptom score in the intervention groups was 0.94 standard deviations lower (2.06 to 0.19 lower)	
ADHD total symptoms self-rated (CAARS total scores); 0-54, lower values are beneficial, change scores reported	1038 (3 studies) 5-8 weeks	LOW ^{a,d} due to risk of bias, imprecision		The mean ADHD symptoms score in the control groups was -5.8	The mean ADHD symptoms score in the intervention groups was 6.37 lower (8.25 lower to 4.49 lower)	
ADHD total symptoms self-rated (CAARS total scores); 0-54, lower values are beneficial, change scores reported	279 (1 study) 13 weeks	LOW ^{a,d} due to risk of bias, imprecision		The mean ADHD symptoms score in the control groups was -8.5	The mean ADHD symptoms score in the intervention groups was 4.2 lower (7.24 lower to 1.16 lower)	
ADHD inattention symptoms self rated (CAARS inattention subscale at 8 weeks; 0-27, low values are beneficial)	281 (1 study) 8 weeks	MODERATE due to imprecision ^b		The mean ADHD inattention subscale in the control group was -3.4	The mean ADHD symptoms inattention subscale in the intervention groups was 3.1 lower (4.54 to 1.66 lower)	
ADHD inattention symptoms investigator rated (CAARS Inattention subscale);	681 (2 studies) 5 to 8 weeks	LOW ^{a,d} due to risk of bias, imprecision		The mean ADHD symptoms inattention subscale in the control groups was -3.7	The mean ADHD symptoms inattention subscale in the intervention groups was 4 lower (4.9 lower to 3.1 lower)	

	No of			Anticipated absolute effects	
Outcomes	Participants (studies) Follow up	Quality of the evidence (GRADE)	Relative effect (95% CI)	Risk with Control	Risk difference with Controlled release methylphenidate versus placebo (95% CI)
0-27, lower values are beneficial, change scores reported					
ADHD inattention symptoms investigator rated (CAARS Inattention subscale, ADHD-RS inattention subscale); lower values are beneficial, final values reported	114 (2 studies) 3-8 weeks	MODERATE ^b due to imprecision		The mean ADHD symptoms inattention subscale in the control groups was 65.55	The mean ADHD symptoms inattention subscale in the intervention groups was 0.66 standard deviations lower (1.04 lower to 0.28 higher)
ADHD inattention symptoms investigator rated (CAARS Inattention subscale); 0-27, lower values are beneficial	279 (1 study) 13 weeks	LOW ^{a,b} due to risk of bias, imprecision		The mean ADHD symptoms inattention subscale in the control groups was -5.5	The mean ADHD symptoms inattention subscale in the intervention groups was 2.46 lower (4.03 lower to 0.89 lower)
ADHD hyperactivity symptoms self rated (CAARS hyperactivity subscale at 8 weeks; 0-27, low values are beneficial)	281 (1 study) 8 weeks	MODERATE due to imprecision ^b		The mean ADHD inattention subscale in the control group was -3.2	The mean ADHD symptoms hyperactivity subscale in the intervention groups was 1 lower (2.14 to 0.14 lower)
ADHD hyperactivity symptoms investigator rated (CAARS Hyperactive subscale); 0-27; lower values are beneficial, change scores reported	683 (2 studies) 5-8 weeks	LOW ^{a,b} due to risk of bias, imprecision		The mean ADHD symptoms hyperactivity score in the control groups was -3.4	The mean hyperactivity subscale score in the intervention groups was 1.46 lower (2.35 lower to 0.57 higher)
ADHD hyperactivity symptoms investigator	114 (2 studies)	LOW ^a due to		The mean ADHD symptoms hyperactivity score in the control	The mean hyperactivity subscale score in the intervention groups was

	No of			Anticipated absolute effects	
Outcomes	Participants (studies) Follow up	Quality of the evidence (GRADE)	Relative effect (95% CI)	Risk with Control	Risk difference with Controlled release methylphenidate versus placebo (95% CI)
rated (CAARS and ADHD-RS hyperactivity subscales); lower values are beneficial, final values reported	2-8 weeks	imprecision, inconsistency		groups was 48.27	0.41 standard deviations lower (1.06 lower to 0.24 higher)
ADHD hyperactivity symptoms investigator rated (CAARS Hyperactive subscale); 0-27, lower values are beneficial, change scores	279 (1 study) 13 weeks	LOW ^{a,b} due to risk of bias, imprecision		The mean ADHD symptoms hyperactivity score in the control groups was -4.9	The mean hyperactivity subscale score in the intervention groups was 1.3 lower (2.7 lower to 0.1 higher)
CGI-I score of 1 or 2 (much improved or very much improved)	474 (3 studies) 7-13 weeks	MODERATE ^a due to risk of bias	RR 2.02 (1.52 to 2.67)	217 per 1000	220 more per 1000 (from 140 more to 300 more)
Behavioural outcomes (Global Assessment of Functioning); 0-100, higher values are beneficial	30 (1 study) 5 weeks	HIGH		The mean global assessment of functioning in the control groups was 39.4	The mean global assessment of functioning in the intervention groups was 15.8 higher (8.17 to 23.43 higher)
Emotional dysregulation (PT; CAARS-S:L Emotional Lability Scale); 0-12; lower values are beneficial, final values reported	359 (1 study) 5 weeks	VERY LOW ^{a,b} due to risk of bias, imprecision		The mean caars-s:l emotional lability scale in the control groups was 8.2	The mean caars-s:I emotional lability scale in the intervention groups was 1.3 lower (2.29 to 0.31 lower)
Emotional dysregulation (crossover trial;	94 (1 study)	MODERATE ^b due to imprecision		The mean emotional dysregulation score in the control groups was 20	The mean emotional dysregulation score in the intervention groups was 6.5 lower

	No of			Anticipated absolute effects		
Participants (studies) Outcomes Follow up	Quality of the evidence (GRADE)	Relative effect (95% CI)	Risk with Control	Risk difference with Controlled release methylphenidate versus placebo (95% CI)		
WRAADS emotional dysregulation subscale); 0-28; lower values are beneficial	4 weeks				(9.68 to 3.32 lower)	
Discontinued due to adverse events	2138 (9 studies) 6-13 weeks	HIGH	OR 3.33 (2.29 to 4.85)	23 per 1000	72 more per 1000 (from 51 more to 101 more)	

⁽a) Downgraded by 1 increment if the majority of the evidence was at high risk of bias, and downgraded by 2 increments if the majority of the evidence was at very high risk of bias.

Table 39: Clinical evidence summary: Dexamfetamine versus placebo

	No of			Anticipated absolute effects	
Outcomes	Participants (studies) Follow up	Quality of the evidence (GRADE)	Relative effect (95% CI)	Risk with Control	Risk difference with Dexamfetamine versus placebo (95% CI)
ADHD total symptoms investigator rated (DSM-IV RS total scores); 0-54; lower values are beneficial, final values reported	76 (2 studies) 2 weeks	MODERATE ^a due to imprecision		The mean investigator rated ADHD symptom score in the control groups was 31.6	The mean investigator rated ADHD symptom score in the intervention groups was 7.71 lower (12.63 to 2.79 lower)
ADHD inattention symptoms investigator rated (DSM-IV RS Inattentive subscale); 0-27; lower values are beneficial, final	76 (2 studies) 2 weeks	MODERATE ^a due to imprecision		The mean investigator rated inattentive subscale score in the control groups was 16.9	The mean investigator rated inattentive subscale score in the intervention groups was 4.53 lower (7.07 to 2 lower)

⁽b) Downgraded by 1 increment if the confidence interval crossed 1 MID or by 2 increments if the confidence interval crossed both MIDs.

	No of	Quality of the evidence (GRADE)	Relative effect (95% CI)	Anticipated absolute effects		
Outcomes	Participants (studies) Follow up			Risk with Control	Risk difference with Dexamfetamine versus placebo (95% CI)	
values reported						
ADHD hyperactive symptoms investigator rated (DSM-IV RS Hyperactive subscale); 0-27; lower values are beneficial, final values reported	76 (2 studies) 2 weeks	MODERATE ^a due to imprecision		The mean investigator rated hyperactive subscale score in the control groups was 12.7	The mean investigator rated hyperactive subscale score in the intervention groups was 3.11 lower (5.93 to 0.3 lower)	
CGI-I score of 1 or 2 (much improved or very much improved)	45 (1 study) 6 weeks	MODERATE ^b due to risk of bias	OR 14.31 (4.1 to 50.01)	0 events in control arm	583 more per 1000 (from 380 more to 787 more)	

- (a) Downgraded by 1 increment if the confidence interval crossed 1 MID or by 2 increments if the confidence interval crossed both MIDs.

 (b) Downgraded by 1 increment if the majority of the evidence was at high risk of bias, and downgraded by 2 increments if the majority of the evidence was at very high risk of bias.

Table 40: Clinical evidence summary: Lisdexamfetamine dimesylate versus placebo

	No of			Anticipated absolute effe	cts
Outcomes	Participants (studies) Follow up	Quality of the evidence (GRADE)	vidence effect	Risk with Control	Risk difference with Lisdexamfetamine dimesylate versus placebo (95% CI)
Quality of life (AAQoL); 0-100, higher values are beneficial	161 (1 study) 10 weeks	VERY LOW ^{a,c} due to risk of bias, imprecision		See comment ^d	The mean quality of life score in the intervention groups was 14,70 higher (5.90 to 23.50 higher)
ADHD total symptoms investigator rated (ADHD-RS total scores); 0-54, lower values are beneficial, change scores reported	635 (3 studies) 4-10 weeks	MODERATE ^a due to risk of bias		The mean investigator rated ADHD-RS score in the control groups was 7.5	The mean ADHD-RS score in the intervention groups was 10.51 lower (12.71 to 8.31 lower)

	No of			Anticipated absolute effe	cts
Outcomes	Participants (studies) Follow up	Quality of the evidence (GRADE)	Relative effect (95% CI)	Risk with Control	Risk difference with Lisdexamfetamine dimesylate versus placebo (95% CI)
ADHD inattention symptoms investigator rated;(ADHD-RS inattention subscale); 0-27, lower values are beneficial	153 (1 study) 10 weeks	LOW ^a due to risk of bias		The mean investigator rated ADHD-RS score in the control groups was - 6.1	The mean inattention subscale score in the intervention groups was 6.1 lower (8.26 to 3.94 lower)
ADHD hyperactivity symptoms investigator rated (ADHD-RS hyperactivity subscale); 0-27, lower values are beneficial	153 (1 study) 10 weeks	LOW ^a due to risk of bias		The mean ADHD-RS score in the control groups was -4.2	The mean hyperactivity/impulsivity subscale score in the intervention groups was 5 lower (6.8 to 3.2 lower)
CGI-I score of 1 or 2 (much improved or very much improved)	420 (1 study) 4 weeks	MODERATE ^a due to risk of bias	RR 1.99 (1.34 to 2.97)	290 per 1000	287 more per 1000 (from 99 more to 572 more)
Behavioural outcomes (global assessment of functioning); 0-100, high values are beneficial	61 (1 study) 6 weeks	LOW ^{a,c} due to risk of bias, imprecision		The mean CGAS score in the control groups was 58.9	The mean CGAS score in the intervention group was 4.6 higher (2.29 to 6.91 higher)
Discontinuation due to adverse events	577 (3 studies) 4-10 weeks	VERY LOW ^{a,c} due to risk of bias, imprecision	RR 2.19 (0.72 to 6.66)	24 per 1000	24 more per 1000 (from 6 fewer to 97 more)

⁽a) Downgraded by 1 increment if the majority of the evidence was at high risk of bias, and downgraded by 2 increments if the majority of the evidence was at very high risk of

(d) Control group risk not reported.

Table 41: Clinical evidence summary: Atomoxetine versus placebo

	No of			Anticipated absolute effects	
	Participants (studies)	Quality of the evidence	Relative effect		Risk difference with Atomoxetine versus placebo
Outcomes	Follow up	(GRADE)	(95% CI)	Risk with Control	(95% CI)

⁽b) The majority of the evidence included an indirect population (downgrade by 1 increment) or a very indirect population (downgrade by 2 increments). (c) Downgraded by 1 increment if the confidence interval crossed 1 MID or by 2 increments if the confidence interval crossed both MIDs.

	No of			Anticipated absolute effects	
Outcomes	Participants (studies) Follow up	Quality of the evidence (GRADE)	Relative effect (95% CI)	Risk with Control	Risk difference with Atomoxetine versus placebo (95% CI)
Quality of life (AAQoL); 0-100; higher values are beneficial	906 (3 studies) 10-12 weeks	MODERATE ^a due to risk of bias		The mean quality of life score in the control groups was 10.25	The mean quality of life in the intervention groups was 4.72 higher (2.66 to 6.77 higher)
Quality of life (AAQoL); 0-100; higher values are beneficial	648 (2 studies) 16-24 weeks	LOW ^a due to risk of bias		The mean quality of life score in the control groups was 11.1	The mean quality of life score in the intervention groups was 4.04 higher (1.55 to 6.54 higher)
ADHD total symptoms (multiple scales including AISRS and ADHD-RS total scores; Investigator rated); lower values are beneficial, change scores reported	872 (5 studies) 8-12 weeks	VERY LOWa,b,c due to risk of bias, imprecision, inconsistency		The mean caars total score - investigated rated in the control groups was -7.8	The mean ADHD symptoms investigator rated score in the intervention groups was 0.7 standard deviations lower (1.07 to 6.54 lower)
ADHD total symptoms (CAARS and AISRS total scores; Investigator rated); lower values are beneficial, final values reported	530 (2 studies) 8-12 weeks	VERY LOW ^{a,b,c} due to risk of bias, imprecision, inconsistency		The mean investigated rated ADHD symptom score in the control groups was 22.9	The mean ADHD symptoms investigator rated score in the intervention groups was 0.82 standard deviations lower (1.8 to 0.16 lower)
ADHD total symptoms investigator rated (CAARS and AISRS total score; Investigator rated); 0-54, lower values are beneficial	1429 (3 studies) 16-24 weeks	LOW ^{a,b} due to risk of bias, imprecision		The mean investigated rated ADHD symptom score in the control groups was -8.3	The mean ADHD symptoms investigator rated score in the intervention groups was 0.37 standard deviations lower (0.47 to 0.27 lower)
ADHD total symptoms (CAARS total score - Self rated); 0-84, lower values are	831 (2 studies) 10-12 weeks	LOW ^{a,b} due to risk of bias,		The mean self-rated ADHD symptoms score in the control groups was	The mean self-rated ADHD symptoms score in the intervention groups was

0

NICE

2018.

All rights reserved. Subject to

Notice of rights

2018. All rights reserved. Subject to Notice of rights

© NICE

	No of			Anticipated absolute effects	
Outcomes	Participants (studies) Follow up	Quality of the evidence (GRADE)	Relative effect (95% CI)	Risk with Control	Risk difference with Atomoxetine versus placebo (95% CI)
change scores reported					
ADHD hyperactivity symptoms (AISRS and CAARS Hyperactivity/impulsivity subscale - Investigator rated); lower values are beneficial	1044 (3 studies) 16-24 weeks	VERY LOW ^{a,b} due to risk of bias, imprecision		The mean hyperactivity/impulsivity subscale score in the control groups was -3.9	The mean investigator rated hyperactivity/impulsivity subscale in the intervention groups was 0.34 standard deviations lower (0.34 to 0.22 lower)
Behavioural outcomes (BRIEF-A Self Report total score); 0-100; lower values are beneficial; change scores reported	716 (2 studies) 10-12 weeks	LOW ^a due to risk of bias		The mean brief-a self report total score in the control groups was -9.76	The mean brief-a self report total score in the intervention groups was 4.92 lower (7.1 to 2.73 lower)
Discontinuation due to adverse events	1729 (7 studies) 8-14 weeks	MODERATE ^a due to risk of bias	OR 2.3 (1.53 to 3.47)	33 per 1000	40 more per 1000 (from 17 more to 73 more)
Discontinuation due to adverse events	502 (1 study) 24 weeks	MODERATE ^a due to risk of bias	RR 2.26 (1.43 to 3.58)	94 per 1000	118 more per 1000 (from 40 more to 243 more)

⁽a) Downgraded by 1 increment if the majority of the evidence was at high risk of bias, and downgraded by 2 increments if the majority of the evidence was at very high risk of bias.

(d) Control group risk not reported.

Table 42: Clinical evidence summary: Guanfacine versus placebo

Table 121 Chinese Chinese January Colone Placeto								
	No of			Anticipated absolute effects				
Outcomes	Participants (studies) Follow up	Quality of the evidence (GRADE)	Relative effect (95% CI)	Risk with Control	Risk difference with Guanfacine versus placebo (95% CI)			
ADHD total symptoms	34	MODERATE ^a		The mean investigator rated ADHD	The mean investigator rated ADHD			

⁽b) Downgraded by 1 increment if the confidence interval crossed 1 MID or by 2 increments if the confidence interval crossed both MIDs. (c) Downgraded by 1 increment because of heterogeneity, unexplained by subgroup analysis.

	No of			Anticipated absolute effects	
Outcomes	Participants (studies) Follow up	Quality of the evidence (GRADE)	Relative effect (95% CI)	Risk with Control	Risk difference with Guanfacine versus placebo (95% CI)
investigator rated (DSM-IV RS); 0-54; lower values are beneficial	(1 study) 6 weeks	due to imprecision		symptoms score in the control groups was 30.4	symptoms score in the intervention groups was 8.1 lower (14.47 to 1.73 lower)
ADHD inattention symptoms investigator rated (DSM-IV RS Inattentive subscale); 0-27; lower values are beneficial	34 (1 study) 6 weeks	MODERATE ^a due to imprecision		The mean investigator rated symptoms inattentive score in the control groups was 17.2	The mean investigator rated inattentive score in the intervention groups was 4.4 lower (7.55 to 1.25 lower)
ADHD hyperactivity symptoms investigator rated (DSM-IV RS Hyperactive subscale); 0-27; lower values are beneficial	34 (1 study) 6 weeks	MODERATE ^a due to imprecision		The mean investigator rated hyperactive score in the control groups was 13.2	The mean investigator rated hyperactive score in the intervention groups was 3.7 lower (7.56 lower to 0.16 higher)

⁽a) Downgraded by 1 increment if the confidence interval crossed 1 MID or by 2 increments if the confidence interval crossed both MIDs.

Table 43: Clinical evidence summary: Guanfacine versus dexamfetamine

	No of			Anticipated absolute effects		
Outcomes	Participants (studies) Follow up	Quality of the evidence (GRADE)	effect (95% CI)	Risk with Control	Risk difference with Guanfacine versus dexamfetamine (95% CI)	
ADHD total symptoms investigator rated(DSM-IV RS total scores); 0-54; lower values are beneficial	34 (1 study) 6 weeks	MODERATE ^a due to imprecision		The mean investigator rated ADHD symptoms score in the control groups was 24.2	The mean investigator rated ADHD symptoms score in the intervention groups was 1.9 lower (8.81 lower to 5.01 higher)	
ADHD inattention symptoms investigator	34 (1 study)	MODERATE ^a due to		The mean investigator rated inattentive score in the control groups	The mean investigator rated inattentive score in the intervention groups was	

	No of Participants (studies) Outcomes Follow up			Anticipated absolute effects		
(Quality of the evidence (GRADE)	Relative effect (95% CI)	Risk with Control	Risk difference with Guanfacine versus dexamfetamine (95% CI)	
rated (DSM-IV RS Inattentive subscale); 0-27; lower values are beneficial	6 weeks	imprecision		was 14	1.2 lower (4.69 lower to 2.29 higher)	
ADHD hyperactivity symptoms investigator rated (DSM-IV RS Hyperactive subscale); 0-27; lower values are beneficial	34 (1 study) 6 weeks	LOW ^a due to imprecision		The mean investigator rated hyperactive score in the control groups was 10.2	The mean investigator rated hyperactive score in the intervention groups was 0.7 lower (4.56 lower to 3.16 higher)	

⁽a) Downgraded by 1 increment if the confidence interval crossed 1 MID or by 2 increments if the confidence interval crossed both MIDs.

Table 44: Clinical evidence summary: Reboxetine versus placebo

	No of	Quality of	Relative effect (95% CI)	Anticipated absolute effects		
Outcomes	Participants (studies) Follow up	the evidence (GRADE)		Risk with Control	Risk difference with Reboxetine versus placebo (95% CI)	
ADHD total symptoms investigator rated (CAARS total scores); 0-54, lower values are beneficial	39 (1 study) 6 weeks	LOW ^{a,b} due to risk of bias, imprecision		The mean investigator rated ADHD symptom score in the control groups was 27.47	The mean investigator rated ADHD symptom score in the intervention groups was 5.58 lower (11.18 lower to 0.02 higher)	
ADHD inattention symptoms investigator rated (CAARS Inattentive subscale); 0-27; lower values are beneficial	39 (1 study) 6 weeks	VERY LOW ^{a,b} due to risk of bias, imprecision		The mean investigator rated inattentive score in the control groups was 16.05	The mean investigator rated inattentive score in the intervention groups was 4.74 lower (7.83 to 1.65 lower)	
ADHD hyperactivity symptoms investigator rated (CAARS	39 (1 study) 6 weeks	VERY LOW ^{a,b} due to risk of		The mean investigator rated hyperactivity score in the control groups was	The mean investigator rated hyperactivity score in the intervention groups was	

	No of Quality of		ality of	Anticipated absolute effects		
Outcomes	Participants (studies) Follow up	the evidence (GRADE)	Relative effect (95% CI)	Risk with Control	Risk difference with Reboxetine versus placebo (95% CI)	
Hyperactivity subscale); 0-27; lower values are beneficial		bias, imprecision		11.47	0.93 lower (4.12 lower to 2.26 higher)	
Behavioural outcomes (Global Assessment of Functioning); 0-100, higher values are beneficial	39 (1 study) 6 weeks	LOW ^a due to risk of bias		The mean global assessment of functioning in the control groups was 5.05	The mean global assessment of functioning in the intervention groups was 1.08 lower (0.68 to 1.48 lower)	
Discontinuation due to adverse events	40 (1 study) 6 weeks	LOW ^b due to imprecision	RR 1.48 (0.15 to 15)	59 per 1000	28 more per 1000 (from 50 fewer to 824 more)	

⁽a) Downgraded by 1 increment if the majority of the evidence was at high risk of bias, and downgraded by 2 increments if the majority of the evidence was at very high risk of bias

Table 45: Clinical evidence summary: Venlafaxine versus placebo

	No of			Anticipated absolute effects	
Outcomes	Participants (studies) Follow up	Quality of the evidence (GRADE)	Relative effect (95% CI)	Risk with Control	Risk difference with Venlafaxine versus placebo (95% CI)
ADHD total symptoms self- rated (CAARS ADHD index); 0-27, lower values are beneficial	41 (1 study) 6 weeks	MODERATE ^a due to risk of bias		The mean self-rated ADHD index score in the control groups was -12.05	The mean self-rated ADHD index score in the intervention groups was 13.3 lower (19.34 to 7.26 lower)
ADHD inattention symptoms self-rated (CAARS Inattentive subscale); 0-27, lower values are beneficial	41 (1 study) 6 weeks	LOW ^{a,b} due to risk of bias, imprecision		The mean self-rated inattentive score in the control groups was -14.65	The mean self-rated inattentive subscale in the intervention groups was 8.7 lower (14.21 to 3.19 lower)

⁽b) Downgraded by 1 increment if the confidence interval crossed 1 MID or by 2 increments if the confidence interval crossed both MIDs.

	No of			Anticipated absolute effects	
Outcomes	Participants (studies) Follow up	Quality of the evidence (GRADE)	Relative effect (95% CI)	Risk with Control	Risk difference with Venlafaxine versus placebo (95% CI)
ADHD hyperactivity symptoms self-rated (CAARS Hyperactive/Impulsive subscale); 0-27, lower values are beneficial	41 (1 study) 6 weeks	MODERATE ^a due to risk of bias		The mean self-rated hyperactive/impulsive score in the control groups was -11.35	The mean self-rated hyperactive/impulsive score in the intervention groups was 15.25 lower (22.19 to 8.31 lower)
Discontinuation due to adverse events	44 (1 study) 6 weeks	VERY LOW ^{a,b} due to risk of bias, imprecision	OR 7.39 (0.15 to 372.38)	0 events in control arm	44 more per 1000 (from 71 fewer to 163 more)
Serious adverse events	44 (1 study) 6 weeks	LOW ^{a,b} due to risk of bias, imprecision	RD 0.00 (-0.08 to 0.08)	0 events in control arm	0 events in both arms

⁽a) Downgraded by 1 increment if the majority of the evidence was at high risk of bias, and downgraded by 2 increments if the majority of the evidence was at very high risk of bias.

Table 46: Clinical evidence summary: Bupropion versus placebo

	No of			Anticipated absolute effects	
Outcomes	Participants (studies) Follow up	Quality of the evidence (GRADE)	Relative effect (95% CI)	Risk with Control	Risk difference with SR Bupropion versus placebo (95% CI)
ADHD total symptoms investigator rated (ADHD-RS total scores); 0-54, lower values are beneficial, change scores	22 (1 study) 7 weeks	VERY LOW ^{a,b} due to risk of bias, imprecision		The mean ADHD-RS in the control groups was -12.4	The mean ADHD-RS in the intervention groups was 1.3 lower (8.77 lower to 6.17 higher)
ADHD total symptoms investigator rated (CAARS total scores0; 0-54, lower scores are	42 (1 study) 6 weeks	MODERATE ^b due to imprecision		The mean CAARS in the control groups was 34.43	The mean CAARS in the intervention groups was 10.72 lower (18.57 to 2.87 lower)

⁽b) Downgraded by 1 increment if the confidence interval crossed 1 MID or by 2 increments if the confidence interval crossed both MIDs.

	No of			Anticipated absolute effects		
Outcomes	Participants (studies) Follow up	Quality of the evidence (GRADE)	Relative effect (95% CI)	Risk with Control	Risk difference with SR Bupropion versus placebo (95% CI)	
beneficial, final values reported						
CGI score of 1 or 2	22 (1 study) 7 weeks	LOW ^{a,b} due to risk of bias, imprecision	RR 2.33 (0.81 to 6.76)	273 per 1000	363 more per 1000 (from 52 fewer to 1000 more)	
Discontinuation due to adverse events	22 (1 study) 7 weeks	VERY LOW ^{a,b} due to risk of bias, imprecision	OR 0.14 (0 to 6.82)	91 per 1000	77 fewer per 1000 (from 91 fewer to 315 more)	

⁽a) Downgraded by 1 increment if the majority of the evidence was at high risk of bias, and downgraded by 2 increments if the majority of the evidence was at very high risk of bias.

Table 47: Clinical evidence summary: Bupropion versus methylphenidate

	No of			Anticipated absolute effect	S
Outcomes	Participants (studies) Follow up	Quality of the evidence (GRADE)	Relative effect (95% CI)	Risk with Control	Risk difference with SR Bupropion versus methylphenidate (95% CI)
ADHD total symptoms investigator rated (ADHD-RS total scores); 0-54 lower values are beneficial	19 (1 study) 7 weeks	LOW ^{a,b} due to risk of bias, imprecision		The mean ADHD-RS in the control groups was -10.1	The mean ADHD-RS in the intervention groups was 3.6 lower (10.65 lower to 3.45 higher)
CGI-I score of 1 or 2 (much improved or very much improved)	19 (1 study) 7 weeks	VERY LOW ^{a,b} due to risk of bias, imprecision	RR 1.27 (0.56 to 2.9)	500 per 1000	135 more per 1000 (from 220 fewer to 950 more)
Discontinued due to adverse events	19 (1 study) 7 weeks	LOW ^{a,b} due to risk of bias, imprecision	OR 0.08 (0 to 1.45)	250 per 1000	224 fewer per 1000 (from 250 fewer to 76 more)

⁽a) Downgraded by 1 increment if the majority of the evidence was at high risk of bias, and downgraded by 2 increments if the majority of the evidence was at very high risk of bias.

⁽b) Downgraded by 1 increment if the confidence interval crossed 1 MID or by 2 increments if the confidence interval crossed both MIDs.

⁽b) Downgraded by 1 increment if the confidence interval crossed 1 MID or by 2 increments if the confidence interval crossed both MIDs.

Table 48: Clinical evidence summary: Modafinil versus placebo

	No of			Anticipated absolute effects	
Outcomes	Participants (studies) Follow up	Quality of the evidence (GRADE)	Relative effect (95% CI)	Risk with Control	Risk difference with Modafinil versus placebo (95% CI)
Quality of Life (Quality of life enjoyment and satisfaction questionnaire); 0-10, higher values are beneficial	193 (1 study) 9 weeks	LOW ^a due to risk of bias		The mean quality of life score in the control groups was 4.4	The mean quality of life score in the intervention groups was 1.38 higher (1.35 lower to 4.11 higher)
ADHD total symptoms (Adult ADHD self- report scores); 0-54, lower values are beneficial	193 (1 study) 9 weeks	LOW ^a due to risk of bias		The mean self-reported ADHD symptoms score in the control groups was -12.2	The mean self-reported ADHD symptoms score in the intervention groups was 3.73 lower (8.31 to 0.85 lower)
ADHD total symptoms investigator rated (DSM IV RS total scores); 0-54, lower values are beneficial	42 (1 study) 2 weeks	MODERATE ^b due to imprecision		The mean investigator rated ADHD symptoms score in the control groups was 28.8	The mean investigator rated ADHD symptoms score in the intervention groups was 10.5 lower (16.92 to 4.08 lower)
ADHD inattention symptoms investigator rated (DSM-IV RS Inattentive subscale);0-27, lower values are beneficial	42 (1 study) 2 weeks	HIGH		The mean investigator rated inattentive score in the control groups was 16.6	The mean investigator rated inattentive score in the intervention groups was 6.1 lower (9.02 to 3.18 lower)
ADHD hyperactivity symptoms investigator rated (DSM IV RS Hyperactive subscale); 0-27, lower values are beneficial	42 (1 study) 2 weeks	MODERATE ^b due to imprecision		The mean ADHD symptoms hyperactive subscale in the control groups was 12.2	The mean ADHD symptoms hyperactive subscale in the intervention groups was 4.9 lower (8.89 to 0.91 lower)
Behavioural outcome (BRIEF-A); 0-100;	192 (1 study)	LOW ^a due to risk of		The mean brief-a score in the control groups was	The mean brief-a in the intervention groups was

	No of	cipants Quality of the evidence	Relative effect (95% CI)	Anticipated absolute effects			
Outcomes	Participants (studies) Follow up			Risk with Control	Risk difference with Modafinil versus placebo (95% CI)		
lower values are beneficial	9 weeks	bias		-8.1	3.11 lower (7.25 to 1.03 higher)		
Discontinuation due to adverse events	338 (1 study) 9 weeks	LOW ^a due to risk of bias	RR 3.22 (1.46 to 7.13)	81 per 1000	180 more per 1000 (from 110 more to 260 more)		

⁽a) Downgraded by 1 increment if the majority of the evidence was at high risk of bias, and downgraded by 2 increments if the majority of the evidence was at very high risk of bias.

Table 49: Clinical evidence summary: Modafinil versus dexamfetamine

	No of			Anticipated absolute effects	
Outcomes	Participants (studies) Follow up	Quality of the evidence (GRADE)	Relative effect (95% CI)	Risk with Control	Risk difference with Modafinil versus dexamfetamine (95% CI)
ADHD total symptoms investigator rated (DSM-IV total scores); 0-54, lower values are beneficial	42 (1 study) 2 weeks	MODERATE ^a due to imprecision		The mean investigator rated ADHD symptoms score in the control groups was 20	The mean investigator rated ADHD symptoms score in the intervention groups was 1.7 lower (8.5 lower to 5.1 higher)
ADHD inattention symptoms investigator rated (DSM-IV Inattentive subscale); 0-27, lower values are beneficial, final values reported	42 (1 study) 2 weeks	LOW ^a due to imprecision		The mean investigator rated inattentive score in the control groups was 11	The mean investigator rated inattentive score in the intervention groups was 0.5 lower (4.15 lower to 3.15 higher)
ADHD hyperactivity symptoms investigator rated	42 (1 study) 2 weeks	MODERATE ^a due to imprecision		The mean investigator rated hyperactive score in the control groups was	The mean investigator rated hyperactive score in the intervention groups was 1.7 lower

⁽b) Downgraded by 1 increment if the confidence interval crossed 1 MID or by 2 increments if the confidence interval crossed both MIDs.

	No of			Anticipated absolute effects				
Outcomes	Participants (studies) Follow up	Quality of the evidence (GRADE)	Relative effect (95% CI)	Risk with Control	Risk difference with Modafinil versus dexamfetamine (95% CI)			
(DSM-IV Hyperactive subscale); 0-27, lower values are beneficial, final values reported				9	(5.28 lower to 1.88 higher)			

⁽a) Downgraded by 1 increment if the confidence interval crossed 1 MID or by 2 increments if the confidence interval crossed both MIDs.

Table 50: Clinical evidence summary: Atomoxetine and buspirone versus placebo

	No of			Anticipated	absolute effects
Outcomes	Participants (studies) Follow up	Quality of the evidence (GRADE)	Relative effect (95% CI)	Risk with Control	Risk difference with Atomoxetine and buspirone versus placebo (95% CI)
ADHD total symptoms investigator rated (AISRS total scores); 0-54; lower values are beneficial	244 (1 study) 8 weeks	LOW ^{a,b} due to risk of bias, imprecision		See comment ^c	The mean ADHD symptoms (aisrs) in the intervention groups was 4.8 lower (7.74 to 1.86 lower)
ADHD inattention symptoms investigator rated inattention subscale (AISRS); 0-27; lower values beneficial	244 (1 study) 8 weeks	LOW ^{a,b} due to risk of bias, imprecision		See comment ^c	The mean ADHD symptoms inattention subscale (aisrs) in the intervention groups was 1.6 lower (3.56 lower to 0.36 higher)
ADHD hyperactivity symptoms investigator rated hyperactivity subscale (AISRS); 0-27; lower values beneficial	244 (1 study) 8 weeks	LOW ^{a,b} due to risk of bias, imprecision		See comment ^c	The mean ADHD symptoms hyperactivity subscale (aisrs) in the intervention groups was 3.24 lower (5.63 to 0.85 lower)
Discontinued due to adverse events	144 (1 study) 8 weeks	LOW ^b due to imprecision	RR 1.04 (0.45 to 2.37)	149 per 1000	6 more per 1000 (from 82 fewer to 204 more)

⁽a) Downgraded by 1 increment if the majority of the evidence was at high risk of bias, and downgraded by 2 increments if the majority of the evidence was at very high risk of bias.

⁽b) Downgraded by 1 increment if the confidence interval crossed 1 MID or by 2 increments if the confidence interval crossed both MIDs.

⁽c) A control group risk not reported.

See appendix F for full GRADE tables.

1.1.4 Economic evidence

1.1.4.1 Included studies

1.1.4.1.1 2008 guideline literature

One study from CG72 was included in this review³⁷²

The included study can be found in Table 51.

1.1.4.1.2 Published literature

Two health economic studies were identified in children with the relevant comparison and have been included in this review. One economic evaluation was also identified in adults. 717

One study on children was from the UK and used a decision model to compare an algorithm with atomoxetine as first line treatment versus an algorithm of standard treatment (without atomoxetine) in different subgroup populations (only the medication naïve group have been included in this review question).

The second study on children adapted the model from the UK study to a Spanish context, however it compared a sequence of atomoxetine as first line versus atomoxetine as second line (and did not include dexamfetamine in the sequence). Therefore the interventions were different, and it only looked at some of the subgroups that the UK paper looked at (again only some of which are included in this review), therefore the models were thought to be sufficiently different to be included as separate studies.

Note that although these studies compare sequences in different ways, they are both essentially asking which drug you should start with.

The adult study was from the UK and used a decision model to compare lisdexamfetamine with atomoxetine or extended release methylphenidate.

These are summarised in the health economic evidence profiles below (Table 52, Table 53) and the health economic evidence tables in Appendix H.

See also the health economic study selection flow chart in Appendix G.

1.1.4.2 Excluded studies

Five studies ^{211, 250, 278, 357, 473, 718} from CG72, all in children, have been selectively excluded due to limited applicability and/or methodological limitations.

These are listed in Appendix I, with reasons for exclusion given.

See also the health economic study selection flow chart in appendix G.

1.1.4.3 Summary of studies included in the economic evidence review

Table 51: Health economic evidence profile: [2008 guideline included economic evaluations]

Study	Applicability	Limitations	Other comments	Incremental cost	Incremental effects (QALYs)	Cost- effectivene ss	Uncertainty
King 2006 ³⁷² (UK)	Directly applicable (a)	Potentially serious limitations(b)	1 year decision tree model comparing 37 strategies in total, consisting of 18 possible sequences of three active treatments, (18 respective sequences of combination therapies were included in a sensitivity analysis), plus no treatment strategies could include; Methylphenidate- IR, Methylphenidate- MR-8 hours, Methylphenidate- MR-12 hours, Atomoxetine, Dexamfetamine, plus all the above medications combined with behavioural therapy. Effectiveness based on 6 trials include in an NMA. Cost components include; drug costs, resource use associated with responders and non-responders (psychiatrist, paediatrician, and GP consultations, and a blood test). Resource use associated non responders. Uses EQ-5D.	See evidence table as too many comparators to report.	See evidence table as too many comparators to report.	A strategy of; DEX – IR-MPH – ATX – NT was dominant	PSA undertaken (number of simulations not reported). Probability strategy is cost-effective (£30K threshold): 31% when considering all 38 strategies, but 60% when comparing only the 19 strategies that have 3 active treatments per strategy. A number of sensitivity analyses were undertaken testing structural assumptions and inputs, in some cases the results changed to the below strategy being optimal; IR-MPH – DEX – ATX – NT

THIS STUDY WAS UPDATED BY THE GUIDELINE HEALTH ECONOMIST (BY REPLICATING THE STUDY AS DESCRIBED FROM THE PAPER) TO INCLUDE UP TO DATE COSTS GIVEN THE LARGE PRICE INCREASE IN DEXAMFETAMINE PRICE.

MOST COST EFFECTIVE = A STRATEGY OF; IR-MPH - DEX - ATX - NT

Stu	dy	Applicability	Limitations	Other comments	Incremental cost	Incremental effects (QALYs)	Cost- effectivene ss	Uncertainty		
(100	(ICCD = CASE VC NO TDCATMENT), and discussion following those tables for more detail									

(ICER = £485 VS NO TREATMENT) – see discussion following these tables for more detail.

Abbreviations: NMA = Network meta-analysis; QALY: quality-adjusted life years; LDX = Lisdexamfetamine; IR-MPH: Immediate release methylphenidate; ER-MPH: extended release methylphenidate, ATX = Atomoxetine; DEX: Dexamfetamine; NT: no treatment (a) UK study, uses EQ-5D.

Table 52: Health economic evidence profile: [Children; first line Atomoxetine algorithm versus standard treatment algorithm or second line atomoxetine algorithm]

Study	Applicability	Limitations	Other comments	Increment al cost	Incremental effects (QALYs)	Cost- effectivene ss	Uncertainty
Cottrell 2008 ¹⁸⁸ (UK)	Partially applicable (a)	Potentially serious limitations ^(b)	Markov model of 1 year time horizon with monthly cycles. Population is children with ADHD. Health states are based on response to treatment and adverse events. How response was defined in the trials is not reported. Based on various RCT evidence. Some of which excluded from the clinical review. Models different sequences and patients move to the next treatment if they fail the current one. 2 out of the 5 subgroups evaluated in the study are included in this review question as they are groups 'with no history of pharmacotherapy use': • Subgroup 1: Stimulant naïve patients ○ a treatment algorithm of atomoxetine →IR-MPH→IR-	Subgroup 1 (includes IR-MPH): £408.34 Subgroup 1 (includes XR-MPH): £265.71 Subgroup 2: £480.94	Subgroup 1 (includes IR-MPH): 0.0268 Subgroup 1 (includes XR-MPH): 0.0201 Subgroup 2: 0.0417	Subgroup 1 (includes IR-MPH): £15,244 Subgroup 1 (includes XR-MPH): £13,241 Subgroup 2: £11,523	Uncertainty around the ICER not reported. Paper states a probabilistic analysis was done but data on this is not reported. Multiple sensitivity analyses are stated as being undertaken however results are not reported. Model most sensitive to the utility values used. ICER rose to beyond the threshold when the difference between the utilities for the different treatments was reduced.

⁽b) Based on limited clinical data. Some of the studies excluded subjects who were known non-responders to stimulant therapy (which is contrary to the guideline clinical review which excluded those studies). Assumed independence of treatments in the sequence. Based on doses from the trials which may not represent doses in practice.

Study	Applicability	Limitations	Other comments	Increment al cost	Incremental effects (QALYs)	Cost- effectivene ss	Uncertainty
			DEX→no treatment, with the comparator being the same sequence but without atomoxetine o same as above except IR-MPH is replaced with XR-MPH. • Subgroup 2: Stimulant contraindicated (naive) o atomoxetine followed by no treatment if that fails, compared to no treatment alone.				
Hong 2009 ³³² (Spain)	Partially applicable (c)	Potentially serious limitations ^(d)	Markov model of 1 year time horizon with monthly cycles. Population is children with ADHD. Health states are based on response to treatment and adverse events. How response was defined in the trials is not reported. Based on various RCT evidence. Some of which excluded from the clinical review. Models different sequences and patients move to the next treatment if they fail the current one. 2 out of the 3 subgroups evaluated in the study are included in this review question as they are groups 'with no history of pharmacotherapy use': Subgroup 1: Stimulant naïve patients: a treatment algorithm of atomoxetine →IR-MPH→no	Subgroup 1 (includes IR-MPH) (e): £615 Subgroup 1 (includes XR-MPH): £277 Subgroup 2: £876	Subgroup 1 (includes IR-MPH): 0.02 Subgroup 1 (includes XR-MPH): 0.013 Subgroup 2: 0.042	Subgroup 1 (includes IR-MPH): £31,007 Subgroup 1 (includes XR-MPH): £21,971 Subgroup 2: £21,079	Uncertainty around the ICER not reported. Paper states a probabilistic analysis was done but data on this is not reported. Multiple sensitivity analyses are stated as being undertaken however results are not reported. Model most sensitive to the utility values used. ICER increased dramatically when the difference between the utilities for the different treatments was reduced.

Attention deficit hyperactivity disorder (update): FINAL Pharmacological treatment

Study	Applicability	Limitations	Other comments	Increment al cost	Incremental effects (QALYs)	Cost- effectivene ss	Uncertainty
			treatment versus IR- MPH→atomoxetine→no treatment o same as above except IR-MPH is replaced with XR-MPH. • Subgroup 2: Stimulant naïve patients with contraindications o atomoxetine compared to no treatment.				

Abbreviations: ICER: incremental cost-effectiveness ratio; QALY: quality-adjusted life years; RCT: randomised controlled trial, IR-MPH: immediate release methylphenidate, EX-MPH: extended release methylphenidate, IR-DEX: immediate release dexamfetamine

- (a) UK study with an NHS cost perspective. However; population quite vague. Does not use EQ-5D and valuations of the states are based on parents not the general public.
- (b) Potential conflict of interest. Methods sometimes unclear; including if results are probabilistic, if transition probabilities from trials have been extrapolated. Assumptions made about parity where there is no data. Based on some data that has been excluded for this question. No adverse event costs or other resource use costs included.
- (c) Population quite vague. Does not use EQ-5D and valuations of the states are based on parents not the general public.
- (d) Potential conflict of interest. Methods sometimes unclear; including if results are probabilistic, if transition probabilities from trials have been extrapolated. Assumptions made about parity where there is no data. No adverse event costs or other resource use costs included. Based on some data that has been excluded for this question.
- (e) 2008 Spanish Euros converted to GBP using purchasing power parities. The incremental cost was calculated by the health economist after converting the cost of each treatment strategy into GBP's.

Table 53: Health economic evidence profile: [Adults; Lisdexamfetamine versus Atomoxetine or extended release Methylphenidate]

Study	Applicability	Limitations	Other comments	Increment al cost	Incremental effects (QALYs)	Cost- effectivene ss	Uncertainty
Zimovetz 2017 ⁷¹⁶ (UK)	Directly applicable (a)	Potentially serious limitations(b)	Decision tree model with a 1 year time horizon comparing lisdexamfetamine with ER methylphenidate and atomoxetine in adults. An NMA informs treatment effect and discontinuation risks. Costs also include resource use associated with response and non-response. Uses EQ-5D.	LDX vs ATX = - £195 LDX vs ER-MPH = -£9	LDX vs ATX = 0.01 LDX vs ER- MPH = 0.006	LDX dominant LDX dominant	PSA with 5000 simulations. Probability LDX cost effective at £20,000; vs ATX = 80%, vs ER-MPH = 61% Additional sensitivity analyses showed that the results when

Study	Applicability	Limitations	Other comments	Increment al cost	Incremental effects (QALYs)	Cost- effectivene ss	Uncertainty
							compared to MPH was sensitive to discontinuation rates. LDX remained dominant compared to ATX in all sensitivity analyses.

Abbreviations: NMA = Network meta-analysis; ICER: incremental cost-effectiveness ratio; QALY: quality-adjusted life years; LDX = Lisdexamfetamine; ER-MPH: extended release methylphenidate, ATX = Atomoxetine.

- (a) UK study, uses EQ-5D.
- (b) Potential conflict of interest. No additional treatment assumed following non response/discontinuation. NMA methods a combination of dichotomous outcomes and continuous transformed to dichotomous. Some studies in their NMA we haven't included in our review. Methods sometimes unclear; resource use estimates. No adverse event costs included. It is also acknowledged that the incremental results are very small and therefore small changes to the analysis could easily change the results to not being cost saving.

Since the previous guideline, the price of dexamfetamine has substantially increased. This is likely to affect the conclusions of all included economic studies with dexamfetamine, as they are out of date with the costs.

King et al 2006³⁷² was replicated using the information in the study, to see what impact updating the cost of the interventions would have. The original base case result of King 2006 showed that the most cost effective strategy was;

Dexamfetamine – Methylphenidate IR – Atomoxetine – No treatment.

This was also the case when the model was replicated without changing the drug costs. This added reassurance that the replication was similar to the original model (although some assumptions had to be made based on the information provided in the paper in order to replicate the model).

After updating the model to include up to date drug prices, the most cost effective option was;

Methylphenidate IR – Atomoxetine – Dexamfetamine – No treatment.

This shows that keeping all other parts of the model the same except for updating the drug prices is having an impact of the results enough to change the conclusions. The increased price of dexamfetamine means that it is no longer cost effective first or second line even though it has a higher response rate and fewer withdrawals than the other drugs. The increased cost is outweighing the additional benefit.

Note that the same limitations of the model remain as the purpose of this exercise was only to see the impact of the price changes and structural and data aspects of the model cannot be altered as it is not an original guideline model. Notable limitations include that the treatments in the sequence are independent of each other which is unlikely to reflect reality, and also the limited number of sources informing the clinical effect.

Cottrell 2008 also included dexamfetamine in the sequences evaluated. This study had 5 subgroups, which had different sequences for the intervention and comparator of each subgroup depending on previous history with stimulants. As the purpose of this study is to estimate the costs and benefits of atomoxetine versus other treatments, then the intervention arm for each subgroup always had atomoxetine first followed by other treatments, and the comparator sequence was the same sequence but without atomoxetine.

For example for a stimulant naïve population the treatments being evaluated are a sequence of; ATX - IR MPH - IR DEX - no treatment, versus; IR MPH - IR DEX - no treatment.

Because of this, dexamfetamine will always be closer to the front of the sequence in the comparator arm. Meaning that in the comparator arm, more people will be on dexamfetamine because you only go on to the next treatment if you fail the previous one. Therefore a dexamfetamine price increase will increase the total cost of the comparator arm more than the total cost of the intervention arm, therefore making the incremental cost smaller and the intervention arm more cost effective. It may even make the intervention cost saving. These are assumptions about what the impact will be, but it has been shown from the update of the King model that sequences with dexamfetamine lower down the treatment line are likely to be more cost effective than sequences with dexamfetamine nearer the front of the sequence, because of the higher price of dexamfetamine.

1.1.4.4 Unit costs

Relevant unit costs are provided below to aid consideration of cost-effectiveness. The drugs listed below are based on those identified from the clinical review as well as those commonly

used even if the review did not find evidence on them, and therefore do not include the entire list of interventions from the protocol.

The costs below are illustrative. For the commonly used ADHD drugs; a low and high dose has been demonstrated and taken from the BNF. Some doses were not taken from the BNF and the reason for this is highlighted. Advice has also been taken from the BNF about whether a single dose per day or the doses can be divided, where available. For drugs that are not used for ADHD then the clinical review was used for dosing information.

Note that there can be various branded generic versions of a drug, but drugs of the same class with the same dose have the same cost in the drug tariff regardless of who manufactures it.

Table 54: UK costs of ADHD drugs for children

Table 54. UK COSIS O	_	ioi cilliaien			
	Daily dose				
D	(or unit or	Cost (per	Cost -	Cost -	0
Drug	total)	unit)	monthly	annual	Source
Methylphenidate hydr	rochloride				
Methylphenidate immediate release	Low dose: 10mg per day	5mg tablet (pack of 30) = £3.03	£6.14	£73.73	Dose: BNF Cost: BNF (DT price)
Methylphenidate immediate release	High dose: 60mg per day	20mg tablet (pack of 30) = £10.92	£33.22	£398.58	Dose: BNF Cost: BNF (DT price)
Modified release tablet	Low dose: 18mg per day	18mg tablet (pack of 30) = £31.19	£31.62	£379.48	Dose: BNF Cost: BNF (DT price)
Modified release tablet	High dose: 54mg per day	54mg tablet (pack of 30) = £60.48	£61.32	£735.84	Dose: BNF Cost: BNF (DT price)
Modified release capsule	Low dose: 20mg per day	20mg capsule (pack of 30) = £30.00	£30.42	£365.00	Dose: BNF Cost: BNF (DT price)
Modified release capsule	High dose: 60 mg per day	60mg capsule (pack of 30) = £67.32	£68.26	£819.06	Dose: BNF Cost: BNF (NHS indicative price) (a)
Atomoxetine					
Capsule	Low dose: 40 mg per day	40mg capsule (pack of 28) = £53.09	£57.67	£692.07	Dose: BNF Cost: BNF (DT price)
Capsule	High dose: 100 mg per day	100mg capsule (pack of 28) = £70.79	£76.90	£922.80	Dose: BNF Cost: BNF (DT price)
Oral solution	High dose: 100 mg per day	4mg/1ml oral solution (300 ml) = £85	£215.45	£2,585.4 2	Dose: Using equivalent high tablet dose Cost: BNF (DT price)
Dexamfetamine					

	Daily dose				
Drug	(or unit or total)	Cost (per unit)	Cost -	Cost – annual	Source
		·	monthly		
Tablet	Low dose: 5mg per day	5mg tablet (pack of 28) = £21.53	£23.39	£280.66	Dose: BNF Cost: BNF (DT price)
Tablet	High dose: 20mg per day	10mg tablet (pack of 30) = £39.78	£80.67	£967.98	Dose: BNF Cost: BNF (DT price)
Oral solution	High dose: 20mg per day	5mg/5ml oral solution (500ml) = £114.49	£139.30	£1,671.5 5	Dose: Using equivalent high tablet dose Cost: BNF (DT price)
Lisdexamfetamine					
	Low dose: 20mg per day (b)	20mg capsule (pack of 28) = £54.62	£59.33	£712.01	Dose: guideline committee Cost: BNF (DT price)
	Low dose: 30mg per day	30mg capsule (pack of 28) = £58.24	£63.27	£759.20	Dose: BNF Cost: BNF (DT price)
	High dose: 70mg per day	70mg capsule (pack of 28) = £83.16	£90.34	£1,084.0 5	Dose: BNF Cost: BNF (DT price)
Other drugs (c)					
Guanfacine hydrochloride (modified release)	4mg per day	4mg tablet (pack of 28) = £76.16	£82.73	£992.80	Dose: Clinical review Cost: BNF (NHS indicative price)
Clonidine hydrochloride	400 micrograms per day (d)	100 microgram tablet (pack of 112) = £8.04	£8.73	£104.81	Dose: Clinical review Cost: BNF (DT price)
Risperidone	2mg per day	1mg tablet (pack of 20) = £0.80	£2.43	£29.20	Dose: Clinical review Cost: BNF (DT price)
Amantadine hydrochloride	150mg per day	100mg tablet (pack of 56) = £41.00	£33.40	£400.85	Dose: Clinical review Cost: BNF (DT price)
Melatonin (modified release)	6mg per day	2mg tablet (pack of 30) = £15.39	£46.81	£561.74	Dose: Clinical review Cost: BNF (DT price)
Bupropion hydrochloride (modified release)	150mg per day	150mg tablet (pack of 60) = £41.76	£21.17	£254.04	Dose: Clinical review Cost: BNF (DT price)
Modafinil	300mg per day	100mg tablet (pack of 30)	£17.89	£214.62	Dose: Clinical review

Drug	Daily dose (or unit or total)	Cost (per unit)	Cost – monthly	Cost – annual	Source
		= £5.88			Cost: BNF (DT price)
Buspirone hydrochloride	30mg per day	10mg tablet (pack of 30) = £4.63	£14.08	£169.00	Dose: Clinical review Cost: BNF (DT price)
Aripiprazole	20mg per day	10mg tablet (pack of 28) = £2.77	£6.02	£72.22	Dose: Clinical review Cost: BNF (DT price)
Venlafaxine hydrochloride	75mg per day	37.5mg tablet (pack of 56) = £2.04	£2.22	£26.59	Dose: Clinical review Cost: BNF (DT price)

Source: BNF, October 2017.

Table 55: UK costs of ADHD drugs for adults

	TABITE druge							
Drug	Daily dose (or unit or total)	Cost (per unit)	Cost – monthly	Cost – annual	Source of dose			
Methylphenidate hydrochloride								
Methylphenidate immediate release	Low dose: 20mg per day	10mg tablet (pack of 30) = £5.49	£11.13	£133.59	Dose: BNF Cost: BNF (DT price)			
Methylphenidate immediate release	High dose: 100mg per day	As above	£55.36	£664.30	Dose: BNF Cost: BNF (DT price)			
Modified release tablet	Low dose: 36mg per day	36mg tablet (pack of 30) = £42.45	£43.04	£516.48	Dose: BNF Cost: BNF (DT price)			
Modified release tablet	High dose: 108mg per day	54mg tablet (a) (pack of 30) = £60.48	£122.64	£1,471.6 8	Dose: BNF Cost: BNF (DT price)			
Modified release capsule	Low dose: 20mg per day	20mg capsule (pack of 30) = £30.00	£30.42	£365.00	Dose: BNF Cost: BNF (DT price)			
Modified release capsule	High dose: 100mg per day	50mg capsule (pack of 30) = £62.52	£126.78	£1,521.3 2	Dose: BNF Cost: BNF (NHS indicative price) (a)			
Atomoxetine								

⁽a) No drug tariff price available for the 60mg.

⁽b) A dose of 20mg is demonstrated here as committee opinion was that this is a dose that would be used in children, even though it is below the BNF starting dose.

⁽c) Guanfacine is the only drug from this list licensed for ADHD. It is less commonly used and is a newer drug so one example dose within the licensed range is demonstrated here. The doses of the other drugs below guanfacine were taken from the clinical review as there was no information in the BNF about doses for this condition.

⁽d) Based on a dose from a trial of 8micrograms per kg and assuming a 50kg child (a conservative estimate of weight)

Drug	Daily dose (or unit or total)	Cost (per unit)	Cost – monthly	Cost – annual	Source of dose
	Low dose: 40 mg per day	40mg tablet (pack of 28) = £53.09	£57.67	£692.07	Dose: BNF Cost: BNF (DT price)
	High dose: 100 mg per day	100mg tablet (pack of 28) = £70.79	£92.28	£1,107.3 6	Dose: BNF Cost: BNF (DT price)
Lisdexamfetamine dir	nesylate				
	Low dose: 30 mg per day	30mg tablet (pack of 28) = £58.24	£63.27	£759.20	Dose: BNF Cost: BNF (DT price)
	High dose: 70 mg per day	70mg tablet (pack of 28) = £83.16	£90.34	£1,084.0 5	Dose: BNF Cost: BNF (DT price)
Dexamfetamine sulfat	te				
	Low dose: 20mg per day	10mg tablet (pack of 30) = £39.78	£80.67	£967.98	Dose: BNF Cost: BNF (DT price)
	High dose: 60mg per day	20mg tablet (pack of 30) = £79.56	£161.33	£1,935.9 6	Dose: BNF Cost: BNF (NHS indicative price) (a)
Other drugs					
Guanfacine hydrochloride (modified release)	4mg per day	4mg tablet (pack of 28) = £76.16	£82.73	£992.80	Dose: Estimate based on children's dose Cost: BNF (NHS indicative price)
Bupropion hydrochloride (modified release)	300 mg per day	150mg tablet (pack of 60) = £41.76	£42.34	£508.08	Dose: Clinical review Cost: BNF (DT price)
Reboxetine (Edronax)	8mg per day	4mg tablet (pack of 60) = £18.91	£19.17	£230.07	Dose: Clinical review Cost: BNF (DT price)
Venlafaxine hydrochloride	225 mg per day	37.5mg tablet (pack of 56) = £2.04	£6.65	£79.78	Dose: Clinical review Cost: BNF (DT price)

Source: BNF, October 2017.

(a) No BNF drug tariff price for this dose yet.

The pricing structure of the different drugs can also impact the overall cost, as if you are taking a higher dose you could do this once a day, then a higher dose tablet tends to be cheaper than taking two tablets of half the dose. So with most drugs then are economies of scale of the higher formulations. This isn't always the case though. With some drugs it is possible to take only one tablet a day such as the modified release versions but with others you would need to take tablets at multiple points in the day which means more pills per day of lower formulations.

Costs of other healthcare resource such as hospital appointments that may differ by intervention is illustrated below.

Table 56: Staff costs associated with selecting and monitoring medication treatment

Staff	Costs	Source
Psychiatric Consultant	£107 per hour	PSSRU 2015
Band 5 nurse	£36 per hour	PSSRU 2015

For example, people on stimulants may see healthcare professionals more frequently in the beginning in order to make sure the dose is appropriate and then may see healthcare professionals less frequently.

1.1.5 Resource impact

We do not expect recommendations resulting from this review area to have a significant impact on resources.

1.1.6 Evidence statements

1.1.6.1 Clinical evidence statements

1.1.6.1.1 Children under 5

Methylphenidate versus placebo

- No evidence was identified for quality of life, CGI-I, serious adverse events or discontinuation due to adverse events. No evidence was identified for any of the important outcomes except behavioural outcomes measured by the children's global assessment scale.
- There was a clinically important benefit of methylphenidate for ADHD symptoms total (parent-teacher composite; 1 study very low quality) (parent rated; 1 study low quality) and behavioural symptoms (1 study low quality)

Risperidone versus methylphenidate

- No evidence was identified for quality of life, CGI-I or serious adverse events. No evidence was identified for any of the important outcomes.
- There was no clinical difference between risperidone and methylphenidate on total, inattentive and hyperactivity ADHD symptoms (parent rated; 1 study very low quality).
- The number of children discontinuing their medication due to adverse events was lower for risperidone compared to methylphenidate, and this was clinically important (1 study very low quality).

Risperidone and methylphenidate versus methylphenidate

- No evidence was identified for quality of life. No evidence was identified for any of the important outcomes except behavioural outcomes measured by the CPRS oppositional subscale.
- There was no clinical difference on total, inattention and hyperactivity ADHD symptoms and behaviour outcomes as reported by parents (1 study very low quality).
- There was a clinically important benefit of methylphenidate and risperidone combined on CGI-I (1 study very low quality).
- There was clinically important harm of risperidone and methylphenidate combined on discontinuation due to adverse events (1 study low quality).

1.1.6.1.2 Children and young people aged 5 to 18

Immediate release (IR) methylphenidate versus placebo

- No evidence was identified for quality of life, or serious adverse events. No evidence for any of the important outcomes except behavioural outcomes measured by children's Global assessment scale.
- There was a clinically important benefit of methylphenidate for ADHD total symptoms (parent rated; 2 studies low quality) (teacher rated; 2 studies low quality) (teacher rated; 1 study moderate quality), ADHD inattention symptoms (parent rated; 1 study moderate quality) (teacher rated; 1 study moderate quality), ADHD hyperactivity symptoms (teacher rated, 3 studies low to moderate quality), CGI-I (3 studies moderate quality), behavioural outcomes (2 studies low quality).
- There was no clinical difference for ADHD symptoms total (parent rated; 3 studies moderate quality), ADHD hyperactivity symptoms (parent rated; 1 study low quality) (teacher rated; 1 study low quality), discontinuation due to adverse events (4 studies low quality) and serious adverse events (1 study moderate quality).

OROS Methylphenidate versus placebo

- No evidence was identified for serious adverse events. No evidence was identified for any of the important outcomes except for behavioural outcomes and academic achievement.
- There was a clinically important benefit of methylphenidate for quality of life (1 study low quality), total ADHD symptoms (parent rated; 2 studies moderate quality) (teacher rated; 1 study moderate quality) (investigator rated 1 study moderate quality), ADHD inattention symptoms (parent rated; 2 studies moderate quality) (teacher rated; 2 studies low quality) (investigator rated; 1 study very low quality), ADHD hyperactivity symptoms (parent rated; 2 studies moderate quality) (investigator rated; 1 study very low quality), CGI-I (2 studies moderate quality), behavioural outcomes (1 study low quality) and academic achievement (1 study low quality).
- There was no clinical difference in the number of children discontinuing their medication due to adverse events (3 studies low quality).

IR methylphenidate versus OROS methylphenidate

- No evidence was identified for quality of life, serious adverse events or any of the important outcomes.
- There was no clinically important difference for ADHD inattention symptoms (teacher rated; 1 study moderate quality) (parent rated; 1 study moderate quality), ADHD hyperactivity symptoms (teacher rated; 1 study moderate quality) (parent rated; 1 study moderate quality), CGI-I (1 study low quality) and discontinuation due to adverse events (1 study low quality).

Lisdexamfetamine versus placebo

- No evidence was identified for quality of life, inattentive or hyperactivity ADHD symptoms
 or serious adverse events. No evidence for any of the important outcomes except
 behaviour outcomes as measured by the WFIRS-P scale and academic achievement as
 measured by the CHIP-CE academic achievement subscale.
- There was a clinically important benefit of lisdexamfetamine for ADHD total symptoms (investigator rated; 1 study moderate quality), CGI-I, academic achievement and behaviour outcomes (1 study moderate quality).
- There was no clinical difference for discontinuation due to adverse events (2 studies very low quality).

Methylphenidate versus lisdexamfetamine

 No evidence was identified for quality of life, inattentive or hyperactivity ADHD symptoms and serious adverse events. No evidence for any of the important outcomes except

- behaviour outcomes as measured by the WFIRS-P scale and academic achievement as measured by the CHIP-CE academic achievement subscale.
- There was a clinically important benefit of lisdexamfetamine for ADHD total symptoms (investigator rated; 1 study moderate quality) and CGI-I (1 study, low quality).
- There was no clinical difference for discontinuation due to adverse events, academic achievement and behaviour outcomes (1 study low quality).

Atomoxetine versus placebo

- No evidence for any of the important outcomes except behavioural outcomes measured by various scales and academic achievement measured by the CHIP-PRF achievement subscale.
- There was a clinically important benefit of atomoxetine for quality of life (2 studies moderate quality) (1 study low quality), treatment response (2 studies low quality), ADHD total symptoms (investigator rated; 3 studies low quality) (investigator rated; 6 studies moderate quality) (teacher rated; 5 studies moderate quality) (parent rated; 1 study low quality) (parent rated; 9 studies high quality) (parent rated; 2 studies low quality) (parent rated; 3 studies moderate quality), ADHD inattention symptoms (investigator rated; 5 studies low quality) (parent rated; 9 studies low quality) (parent rated; 2 studies low quality), ADHD hyperactivity symptoms (investigator rated; 5 studies moderate quality) (teacher rated; 4 studies moderate quality) (teacher rated; 1 study low quality) (parent rated; 12 studies moderate quality) (parent rated; 2 studies very low quality), CGI-I (5 studies moderate quality) and behavioural outcomes (2 studies low quality).
- There was no clinical difference for behavioural outcomes (3 studies moderate quality), academic achievement (1 study low quality), discontinuation due to adverse events (16 studies moderate quality) (2 studies low quality) and serious adverse events (3 studies low quality).

Atomoxetine versus methylphenidate

- No evidence was identified for CGI-I or serious adverse events. No evidence for any of the important outcomes except behavioural outcomes measured on the CPRS oppositional subscale.
- There was no clinical differences for quality of life (1 study moderate quality), total, inattentive and hyperactivity ADHD symptoms (parent rated; 2 studies moderate quality) or behavioural outcomes (1 study moderate quality). More children discontinued atomoxetine due to adverse events compared to methylphenidate (1 study moderate quality).

Atomoxetine versus guanfacine extended release

- No evidence was identified for quality of life, serious adverse events or any important outcomes.
- There was a clinically important benefit of guanfacine for ADHD total symptoms (investigator rated; 1 study low quality), CGI-I (1 study low quality)
- There was no clinically important difference in the number of children discontinuing due to adverse events (1 study low quality).

Guanfacine versus placebo

- No evidence was identified for quality of life, discontinuation due to adverse events or serious adverse events. No evidence for any of the important outcomes.
- There was a clinically important benefit of guanfacine for total and hyperactivity ADHD symptoms (investigator rated; 1 study moderate quality) and CGI-I scores (1 study high quality).

 There was no clinically important difference for ADHD inattention symptoms (investigator rated; 1 study moderate quality).

Extended release Guanfacine versus placebo

- No evidence was identified for quality of life. No evidence for any of the important outcomes except for academic achievement as measured by the WFIRS academic performance subscale.
- There was a clinically important benefit of extended release guanfacine for total ADHD symptoms (investigator rated; 6 studies low quality), ADHD inattention symptoms (investigator rated; 4 studies low quality), ADHD hyperactivity symptoms (investigator rated; 5 studies high to moderate quality) and CGI-I scores (5 studies moderate quality).
- There was clinically important harm of extended release guanfacine for serious adverse events (1 study very low quality); 1 participant in the guanfacine arm had a serious adverse event, compared to zero in the placebo arm.
- There was no clinically important difference for academic outcomes (1 study high quality) and discontinuation due to adverse events (8 studies high quality).

Clonidine versus placebo

- No evidence was identified for quality of life or CGI-I. No evidence for any of the important outcomes except for behavioural outcomes, as measured by CGAS.
- There was a clinically important benefit of clonidine for ADHD total symptoms (parent rated; 2 studies low quality) (teacher rated; 2 studies low quality) (investigator rated; 1 study low quality), ADHD inattention symptoms (investigator rated; 1 study low quality) and hyperactivity symptoms (investigator rated, 1 study low quality) (parent/teacher rated; 1 study high quality) and behaviour outcomes (2 studies very low quality).
- There was no clinical difference for discontinuation due to adverse events (2 studies moderate quality) or serious adverse events (1 study high quality).

Clonidine versus methylphenidate

- The only evidence identified was on ADHD total symptoms, discontinuation due to adverse events and behavioural outcomes, as measured by CGAS.
- There was a clinically important benefit of methylphenidate for ADHD total symptoms (teacher rated; 1 study very low quality) (parent rated; 1 study very low quality).
- There was no clinical difference for behavioural outcomes (1 study low quality) or in discontinuation rates due to adverse events (1 study very low quality).

Clonidine versus desipramine

- The only evidence identified was on ADHD hyperactivity symptoms.
- There was a clinically important benefit of desipramine for ADHD hyperactivity symptoms (parent/teacher rated; 1 study high quality).

Clonidine versus carbamazepine

- The only evidence identified was on ADHD symptoms.
- There was a clinically important benefit of clonidine for ADHD inattention symptoms (investigator rated; 1 study very low quality), ADHD hyperactivity symptoms (investigator rated; 1 study low quality) and ADHD impulsivity symptoms (investigator rated; 1 study low quality).

Desipramine versus placebo

- The only evidence identified was on total ADHD symptoms.
- There was a clinically important benefit of desipramine for ADHD total symptoms (investigator rated; 1 study high quality) and ADHD hyperactivity symptoms (parent/teacher rated; 1 study high quality).

Venlafaxine versus methylphenidate

- The only evidence identified was for total ADHD symptoms.
- There was no clinical difference in ADHD total symptoms (parent and teacher rated; 1 study moderate quality).

Risperidone versus placebo

- No evidence was identified for quality of life, CGI-I, ADHD total symptoms and discontinuation due to adverse events. No evidence for any of the important outcomes except for behavioural outcomes as measured by multiple scales including CGAS.
- There was a clinically important benefit of risperidone for behaviour outcomes (1 study moderate quality) and serious adverse events (1 study low quality).
- There was no clinical difference for ADHD inattention and hyperactivity symptoms (parent rated; 1 study moderate quality) or behavioural outcomes measured by the ABC and CPRS oppositional subscale (2 studies moderate quality).

Ariprazole versus placebo

- The only evidence identified was for ADHD total symptoms.
- There was clinically important harm of ariprazole for ADHD total symptoms (parent rated; 1 study low quality).

Buspirone versus methylphenidate

- The only evidence identified was for ADHD total symptoms, discontinuation due to adverse events and serious adverse events.
- There was a clinically important benefit of methylphenidate for ADHD total symptoms (parent rated; 2 studies low to very low quality) (teacher rated; 1 study moderate quality).
- There was clinically important harm of buspirone for discontinuation due to adverse events (1 study very low quality).
- There was no clinical difference for serious adverse events (1 study low quality).

Buproprion versus placebo

- The only evidence identified was for ADHD total symptoms and discontinuation due to adverse events.
- There was a clinically important benefit of buproprion for ADHD total symptoms (parent and teacher rated, 2 studies moderate quality).
- There was clinically important harm of buproprion for discontinuation due to adverse events (2 studies low quality).

Buproprion versus methylphenidate

- The only evidence identified was for ADHD symptoms, serious adverse events and discontinuation due to adverse events.
- There was a clinically important benefit of methylphenidate for ADHD total symptoms (parent rated; 2 studies low quality) (teacher rated; 1 study low quality), ADHD inattention symptoms (parent rated; 1 study low quality).
- There was no clinical difference for ADHD total symptoms (teacher rated; 1 study low quality), ADHD inattention symptoms (parent rated; 1 study low quality) (teacher rated, 1 study low quality), ADHD hyperactivity symptoms (parent rated; 1 study very low quality) (teacher rated; 1 study low quality), discontinuation due to adverse events (1 study low quality) and serious adverse events (1 study low quality).

Modafinil versus placebo

 No evidence was identified for quality of life or ADHD hyperactivity or inattention symptoms. No evidence for any important outcomes.

- There was a clinically important benefit of modafinil for ADHD total symptoms (parent rated; 1 study low quality) (teacher rated; 2 studies very low quality) and CGI-I (1 study low quality).
- There was no clinical difference for serious adverse events (1 study low quality).
- There was clinically important harm of modafinil for discontinuation due to adverse events (1 study very low quality).

Modafinil versus methylphenidate

- The only evidence identified was for ADHD total symptoms.
- There was no clinical difference for total symptoms (parent and teacher rated; 1 study low quality).

Melatonin versus placebo

- The only evidence identified was for quality of life, discontinuation due to adverse events and behavioural outcomes as measured by the Teachers Report Form.
- There was no clinical difference for quality of life, behavioural outcomes or discontinuation due to adverse events (1 study moderate to high quality).

Amantadine versus methylphenidate

- The only evidence identified was for ADHD inattention and hyperactivity symptoms.
- There was no clinical difference for ADHD inattention or hyperactivity symptoms (parent and teacher rated; 1 study low quality).

Methylphenidate and clonidine versus methylphenidate

- The only evidence identified was for ADHD total symptoms, behaviour outcomes (measured by CGAS) and discontinuation due to adverse events.
- There was a clinically important benefit of ADHD total symptoms (parent and teacher rated; 1 study low to very low quality), and behaviour outcomes (1 study very low quality).
- There was clinically important harm of methylphenidate and clonidine combined for discontinuation due to adverse events (1 study low quality).

Methylphenidate and clonidine versus clonidine

- The only evidence identified was for ADHD total symptoms, behaviour outcomes (measured by CGAS) and discontinuation due to adverse events.
- There was a clinically important benefit of methylphenidate and clonidine combined for ADHD total symptoms (parent and teacher rated; very low quality), and behaviour outcomes (1 study very low quality).
- There was no clinical difference for discontinuation due to adverse events (1 study very low quality).

Methylphenidate and clonidine versus placebo

- The only evidence identified was for ADHD total symptoms, behaviour outcomes (measured by CGAS) and discontinuation due to adverse events.
- There was a clinically important benefit of methylphenidate and clonidine for ADHD total symptoms (parent and teacher rated; 2 studies very low quality), and behaviour outcomes (2 studies very low quality).
- There was clinically important harm of methylphenidate and clonidine combined for discontinuation due to adverse events (1 study very low quality).

Atomoxetine and fluoxetine versus atomoxetine

 The only evidence identified was for ADHD symptoms and discontinuation due to adverse events.

- There was a clinically important benefit of atomoxetine and fluoxetine combined for ADHD inattention symptoms (investigator rated; 1 study very low quality).
- There was no clinical difference for ADHD total and hyperactivity symptoms (investigator rated; 1 study very low quality) or discontinuation due to adverse events (1 study very low quality).

1.1.6.1.3 Adults

Immediate release methylphenidate versus placebo

- There was no evidence identified for quality of life or serious adverse events. No evidence
 for important outcomes except for behaviour outcomes, as measured by the global
 assessment of functioning and problem behaviour scale.
- There was a clinically important benefit of methylphenidate for ADHD total symptoms (investigator rated; 3 studies very low to moderate quality), treatment response (2 studies low quality) and CGI-I (2 studies moderate quality).
- There was clinically important harm of methylphenidate for discontinuation due to adverse events (2 studies high quality).
- There was no clinical difference for behaviour outcomes (2 studies moderate quality).

OROS methylphenidate versus placebo

- There was no evidence for serious adverse events.
- There was a clinically important benefit of methylphenidate for treatment response (3 studies moderate quality), ADHD total symptoms (investigator rated; 4 studies low quality) (investigator rated; 2 studies moderate quality) (self-rated, 2 studies moderate quality) (self-rated; 2 studies low quality) (self-rated; 1 study low quality), ADHD inattention symptoms (investigator rated; 1 study low quality) (investigator rated; 1 study low quality) (self rated; 1 study moderate quality), ADHD hyperactivity symptoms (investigator rated; 2 studies low quality), CGI-I (3 studies moderate quality) and behaviour outcomes (1 study high quality), emotional dysregulation (1 study moderate quality).
- There was no clinical difference for ADHD inattention symptoms (investigator rated; 2 studies moderate quality), ADHD hyperactivity symptoms (investigator rated; 2 studies low quality)(self-rated; 1 study moderate quality) and emotional dysregulation (1 study very low quality).
- There was clinically important harm of methylphenidate for discontinuation due to adverse events (9 studies high quality) or quality of life (1 study high quality)

Dexamfetamine versus placebo

- The only evidence identified was for ADHD symptoms and CGI-I.
- There was a clinically important benefit of dexamfetamine for ADHD total, inattention and hyperactivity symptoms (investigator rated; 2 studies moderate quality) and CGI-I (1 study moderate quality).

Lisdexamfetamine versus placebo

- No evidence was identified for serious adverse events. No evidence for important outcomes except for behaviour outcomes, as measured by the GAF scale,
- There was a clinically important benefit of lisdexamfetamine for ADHD total symptoms (investigator rated; 3 studies moderate quality), ADHD inattention symptoms (investigator rated; 1 study low quality), ADHD hyperactivity symptoms (investigator rated; 1 study low quality), CGI-I (1 study moderate quality) and behaviour outcomes (1 study low quality).
- There was no clinical difference for quality of life (1 study very low quality) or discontinuation due to adverse events (3 studies very low quality).

Atomoxetine versus placebo

- There was no evidence for CGI-I or serious adverse events.
- There was a clinically important benefit of atomoxetine for quality of life (5 studies low to moderate quality), ADHD total symptoms (investigator rated, 10 studies low to very low quality) (self-rated; 2 studies low quality), ADHD inattention symptoms (self-rated; 2 studies low quality) (investigator rated; 9 studies low to very low quality) and ADHD hyperactivity symptoms (investigator rated; 9 studies very low quality) (self-rated, 2 studies moderate quality).
- There was clinically important harm of atomoxetine for discontinuation due to adverse events at 24 weeks (1 study moderate quality).
- There was no clinical difference for behaviour outcomes (2 studies low quality) or discontinuation due to adverse events up to 14 weeks (7 studies moderate quality).

Guanfacine versus placebo

- The only evidence identified was for ADHD symptoms.
- There was a clinically important benefit of guanfacine for ADHD total, inattention and hyperactivity symptoms (investigator rated; 1 study moderate quality).

Guanfacine versus dexamfetamine

- The only evidence identified was for ADHD symptoms.
- There was no clinical difference of ADHD total, inattention or hyperactivity symptoms (investigator rated; 1 study low to moderate quality)

Reboxetine versus placebo

- The only evidence identified was for ADHD symptoms, discontinuation due to adverse events and behaviour outcomes as measured by the GAF scale.
- There was a clinically important benefit of reboxetine for ADHD total symptoms (investigator rated; 1 study low quality), ADHD inattention symptoms (investigator rated; 1 study very low quality) and behaviour outcomes (1 study low quality).
- There was no clinical difference for ADHD hyperactivity symptoms (1 study very low quality) or discontinuation due to adverse events (1 study low quality).

Venlafaxine versus placebo

- The only evidence identified was for ADHD symptoms, discontinuation due to adverse events and serious adverse events.
- There was a clinically important benefit of venlafaxine for ADHD total, inattention and hyperactivity symptoms (self-rated; 1 study low to moderate quality).
- There was no clinical difference for discontinuation due to adverse events (1 study very low quality) or serious adverse events (1 study low quality).

Bupropion versus placebo

- The only evidence identified was for ADHD total symptoms, CGI-I and discontinuation due to adverse events.
- There was a clinically important benefit of buproprion for ADHD total symptoms (investigator rated, 1 study moderate quality), CGI-I (1 study low quality) and discontinuation due to adverse events (1 study very low quality)
- There was no clinical difference for ADHD total symptoms (investigator rated, 1 study very low quality)

Bupropion versus methylphenidate

 The only evidence identified was for ADHD total symptoms, CGI-I and discontinuation due to adverse events. There was a clinically important benefit of buproprion for ADHD total symptoms (investigator rated, 1 study low quality), CGI-I (1 study very low quality) and discontinuation due to adverse events (1 study low quality).

Modafinil versus placebo

- There was no evidence identified for CGI-I, serious adverse events or emotional dysregulation.
- There was a clinically important benefit of modafinil for ADHD total symptoms (self-rated; 1 study low quality) (investigator rated; 1 study moderate quality), ADHD inattention symptoms (investigator rated; 1 study high quality) and ADHD hyperactivity symptoms (investigator rated; 1 study moderate quality).
- There was clinically important harm of modafinil for discontinuation due to adverse events (1 study low quality).
- There was no clinical difference for quality of life (1 study low quality) or behaviour outcomes (1 study low quality).

Modafinil versus dexamfetamine

- The only evidence identified was for ADHD symptoms.
- There was no clinical difference for ADHD total, inattention and hyperactivity symptoms (investigator rated; 1 study moderate to low quality).

Atomoxetine and buspirone versus placebo

- The only evidence identified was for ADHD symptoms and discontinuation due to adverse events.
- There was a clinically important benefit of atomoxetine and buspirone for ADHD total symptoms (investigator rated; 1 study low quality).
- There was no clinical difference for ADHD inattention or hyperactivity symptoms (investigator rated; 1 study low quality) or discontinuation due to adverse events (1 study low quality).

1.1.6.2 Health economic evidence statements

- One cost-utility analysis found that a sequence of; Dexamfetamine [methylphenidate-IR]
 – atomoxetine no treatment, was dominant compared to other sequences of drugs for
 treating ADHD in children. This analysis was assessed as partially applicable with
 potentially serious limitations.
 - This analysis was adapted with up to date intervention costs and found that a sequence of; [methylphenidate-IR] Atomoxetine Dexamfetamine no treatment ,was cost effective compared to other sequences of drugs for treating ADHD in children (ICER: £485 compared to no treatment). This analysis was assessed as partially applicable with potentially serious limitations.
- One cost-utility analysis found that for treating ADHD in children:
 - In stimulant naive patients, a sequence of atomoxetine IR-MPH (or XR-MPH) IR-DEX no treatment was cost effective compared to the same sequence without atomoxetine (ICER: £15,244 if IR-MPH and £13,241 with XR-MPH)
 - In stimulant contraindicated (naive) patients, a sequence of atomoxetine no treatment was cost effective compared to no treatment alone (ICER: £11,523)

This analysis was assessed as partially applicable with potentially serious limitations.

- One cost-utility analysis found that for treating ADHD in children:
 - In stimulant naïve patients, a sequence of atomoxetine IR-MPH no treatment was not cost effective compared to a sequence of IR-MPH – atomoxetine – no treatment (ICER: £31,007)

- In stimulant naïve patients, a sequence of atomoxetine XR-MPH no treatment was cost effective compared to a sequence of IR-MPH – atomoxetine – no treatment at a threshold of £30,000 per QALY gained, but was not cost effective at a threshold of £20,000 per QALY gained (ICER: £21,971)
- In stimulant naïve patients with contraindications, atomoxetine was cost effective compared to no treatment at a threshold of £30,000 per QALY gained, but was not cost effective at a threshold of £20,000 per QALY gained (ICER: £21,079)

This analysis was assessed as partially applicable with potentially serious limitations.

 One cost-utility analysis found that Lisdexamfetamine was dominant compared to atomoxetine and ER-MPH for treating ADHD in adults. This analysis was assessed as directly applicable with very serious limitations.

1.2 Review question: What is the most clinically and costeffective sequence of pharmacological treatment for children and young people and adults with ADHD?

1.2.1 PICO table

For full details see the review protocol in appendix A.

Table 57: PICO characteristics of review question

Table 57: PICO	characteristics of review question
Population	Children and young people and adults with ADHD who have previously received medication for ADHD to which they are either intolerant or non-responsive Stratify by: • Age: pre-school children (under 5 years old), children and young people (5-18 years), adults (over 18 years) • Reason previous medication is unsuitable (non-response; intolerance; mixed population or unclear) • The drug(s) previously received
Intervention(s)	The following treatments (all doses), received for a minimum of 2-weeks: CNS stimulants methylphenidate methylphenidate modified release dexamfetamine lisdexamfetamine dimesylate atomoxetine guanfacine clonidine Antidepressants (all drugs should be included separately and not pooled) except for class comparisons in the following groups: Tricyclics SSRIs SNRIs MAOIs Antipsychotics Risperidone Olanzapine Clozapine Haloperidol

- Quetiapine
- o Aripriprazole
- Mood stabilisers
 - Carbamazepine
 - Valproate
 - o Lamotrigine
 - Lithium
 - o asenapine
- buspirone
- bupropion
- nicotine
- modafinil
- melatonin
- sativex
- anti-cholinesterase inhibitors (ACEi)
- Drugs used to treat Parkinson's disease

Combinations of the above (including where a medication is added to the previous medication(s))

Comparison(s)

- Placebo
- · Compared against each other
- Class vs. class comparisons for stimulants (methylphenidate short- and longacting together; dexamfetamine and lisdexamfetamine) and SSRIs will also be included

Outcomes

All outcomes to be measured at a short term (up to 3-months) and long-term (beyond 3 months) timepoints. Where multiple timepoints are reported within each definition, the longest timepoint only will be extracted.

Critical

- Quality of life [continuous]
- ADHD symptoms (total; parent) [continuous] [children and young people]
- ADHD symptoms (total; teacher) [continuous] [children and young people]
- ADHD symptoms (total; self-rated in children 13-18 years and adults)
 [continuous]
- ADHD symptoms (total; carer/partner) [continuous] [adults]
- ADHD symptoms (total; investigator) [continuous]
- ADHD symptoms (inattention; parent) [continuous] [children and young people]
- ADHD symptoms (inattention; teacher) [continuous] [children and young people]
- ADHD symptoms (inattention; self-rated in children 13-18 years and adults)
 [continuous]
- ADHD symptoms (inattention; carer/partner) [continuous] [adults]
- ADHD symptoms (inattention; investigator) [continuous]
- ADHD symptoms (hyperactivity; parent) [continuous] [children and young people]
- ADHD symptoms (hyperactivity; teacher) [continuous] [children and young people]
- ADHD symptoms (hyperactivity; self-rated in children 13-18 years and adults)
 [continuous]
- ADHD symptoms (hyperactivity; carer/partner) [continuous] [adults]
- ADHD symptoms (hyperactivity; investigator) [continuous]

	Clinical Global Impressions scale (improved or much improved) [dichotomous]
	Important
	Serious adverse events (all) [dichotomous]
	Behavioural (children)/Functional (adults) measures [continuous]
	Emotional dysregulation [continuous]
	Academic outcomes (children) [continuous]
	Substance use (alcohol and drug use) [dichotomous]
	Self-harm [dichotomous]
Study design	RCTs, systematic reviews of RCTs

1.2.2 Methods and process

This evidence review was developed using the methods and process described in Developing NICE guidelines: the manual.⁴⁷⁴ Methods specific to this review question are described in the review protocol in appendix A.

This review sought to evaluate the clinical and cost effectiveness of the sequence of pharmacological interventions to treat ADHD in people who have previously been either intolerant or non-responsive to pharmacological treatment. Studies were only included if the population had been selected based on previous failed attempt to use any one specific drug (for example all were intolerant to atomoxetine), an exception was made if the population had all failed a previous attempt of the stimulant class. It was noted in each outcome whether the previous treatment was stopped or continued throughout the trial. Previous treatment continued was termed augmentation and previous treatment that was stopped was called substitution.

Declarations of interest were recorded according to NICE's 2014 conflicts of interest policy.

1.2.3 Clinical evidence

1.2.3.1 Included studies (pre-school children: under 5 years of age)

No relevant clinical studies were identified.

See also the study selection flow chart in appendix C, study evidence tables in appendix D, forest plots in appendix E and GRADE tables in appendix F.

1.2.3.2 Included studies (children and young people aged 5 to 18)

Six randomised trials across 9 papers were included in the review; ^{139, 197, 206, 207, 257, 349, 378, 470, 691} these are summarised in Table 60 below. Evidence from these studies is summarised in the clinical evidence summary tables below

Table 58: Lisdexamfetamine dimesylate versus placebo for ADHD in Children and Young People (substitute for methylphenidate)

	No of	Quality of		Anticipated	absolute effects	
Outcomes	Participants (studies) Follow up	the evidence (GRADE)	Relative effect (95% CI)	Risk with Control	Risk difference with Lisdexamfetamine dimesylate versus placebo (95% CI)	
Clinical response: >/= 30% reduction in ADHD-RS-IV total score AND CGI-I of 1 or 2	26 (1 study) 4 weeks	VERY LOW ^{a,b} due to risk of bias, imprecision	RR 1.84 (0.76 to 4.47)	429 per 1000	360 more per 1000 (from 103 fewer to 1000 more)	
Adverse events leading to hospitalisation/death/disability	26 (1 study) 4 weeks	VERY LOW ^{a,b} due to risk of bias, imprecision	RD 0 (- 0.18 to 0.18)	0 events in control arm	0 fewer per 1000 (from 181 fewer to 181 more)	

⁽a) Downgraded by 1 increment if the majority of the evidence was at high risk of bias, and downgraded by 2 increments if the majority of the evidence was at very high risk of bias.

⁽b) Downgraded by 1 increment if the confidence interval crossed 1 MID or by 2 increments if the confidence interval crossed both MIDs.

Table 59: Lisdexamfetamine dimesylate versus atomoxetine for ADHD in Children and Young People (substitution for methylphenidate)

metnyiphenidate)				Anticipated absolute effects	
Outcomes	No of Participants (studies) Follow up	Quality of the evidence (GRADE)	Relative effect (95% CI)	Risk with Control	Risk difference with Lisdexamfetamine dimesylate versus atomoxetine (95% CI)
ADHD total symptoms (investigator rated ADHD-RS-IV, change score, 0-54, high is poor) A decreased score is an improvement in ADHD symptoms. Range 0-54.	201 (1 study) 9 weeks	MODERATE ^a due to imprecision		The mean ADHD total symptoms (investigator rated ADHD-rs-iv, change score, 0-54, high is poor) in the control groups was 41.9	The mean ADHD total symptoms (investigator rated ADHD-rs-iv, change score, 0-54, high is poor) in the intervention groups was 6.90 lower (10.32 to 3.48 lower)
Hyperactivity/impulsivity (Investigator rated, ADHD-RS-IV, high is poor) A decreased score is an improvement in ADHD symptoms. Range 0-27.	201 (1 study) 9 weeks	MODERATE ^a due to imprecision		The mean hyperactivity/impulsivity (investigator rated, ADHD-rs-iv, high is poor) in the control groups was 19.4	The mean hyperactivity/impulsivity (investigator rated, ADHD-rs-iv, high is poor) in the intervention groups was 0.63 standard deviations lower (0.91 to 0.35 lower)
Inattention (Investigator rated, ADHD-RS-IV, high is poor) A decreased score is an improvement in ADHD symptoms. Range 0-27.	201 (1 study) 9 weeks	MODERATE ^a due to imprecision		The mean inattention (investigator rated, ADHD-rs-iv, high is poor) in the control groups was 22.5	The mean inattention (investigator rated, ADHD-rs-iv, high is poor) in the intervention groups was 0.62 standard deviations lower (0.91 to 0.34 lower)
CGI-S improvement of at least one category. A decreased score is an improvement in ADHD symptoms.	192 (1 study) 9 weeks	MODERATE ^a due to imprecision	RR 1.09 (1 to 1.2)	866 per 1000	78 more per 1000 (from 0 more to 173 more)
Discontinued treatment due to adverse event	262 (1 study) 9 weeks	LOW due to imprecision	RR 0.84 (0.34 to 2.05)	75 per 1000	12 fewer per 1000 (from 49 fewer to 78 more)
Adverse events leading to	262	LOW due to	RD 0 (- 0.01 to	0 events in control arm	0 fewer per 1000

	No of			Anticipated absolute effects		
Outcomes	Participants (studies) Follow up	Quality of the evidence (GRADE)	Relative effect (95% CI)	Risk with Control	Risk difference with Lisdexamfetamine dimesylate versus atomoxetine (95% CI)	
hospitalisation/death/ disability (serious TEAEs)	(1 study) 9 weeks	imprecision	0.01)		(from 15 fewer to 15 more)	
Function/behaviour (Parent rated, WFIRS-P, 0-3, high is poor) A decreased score is an improvement in ADHD symptoms. 50 items scored 0-3 each.	220 (1 study) 9 weeks	MODERATE due to imprecision		The mean function/behaviour (parent rated, wfirs-p, 0-3, high is poor) in the control groups was 0.59	The mean function/behaviour (parent rated, wfirs-p, 0-3, high is poor) in the intervention groups was 0.08 lower (0.17 lower to 0.01 higher)	

⁽a) Downgraded by 1 increment if the confidence interval crossed 1 MID or by 2 increments if the confidence interval crossed both MIDs.

© NICE 2018. All riahts reserved. Subject to Notice of riahts.

See also the study selection flow chart in appendix C, study evidence tables in appendix D, forest plots in appendix E and GRADE tables in appendix F.

The study results were not meta-analysed as the sequence of treatments in each study was different.

1.2.3.3 Excluded studies

See the excluded studies list in appendix I.

1.2.3.4 Summary of clinical studies included in the evidence review

Table 60: Summary of studies included in the evidence review

Study	Intervention and comparison	Population	Outcomes	Comments
Carlson 2007 ¹³⁹	Methylphenidate (n=9) versus placebo (n=8). Treatment augmentation: atomoxetine continued.	Children (6-12 years old) with ADHD not responding to atomoxetine (n=17). Mean age: 9.6 years old.	 Adverse events leading to hospitalisation/ death/disability Discontinuation of treatment due to adverse events 	All patients had insufficient response to an adequate stimulant trial. A sufficient response was a rating of 1 or 2 (very much improved or much improved) on the CGI-I scale. Mean atomoxetine dose at endpoint was 1.07 mg/kg for methylphenidate group and 1.09 mg/kg for placebo group. Mean methylphenidate dose at endpoint was 1.02 mg/kg.
Cutler 2014, Wilens 2012 ^{197, 691}	Guanfacine AM (n=154) or guanfacine PM (n=153) versus placebo (n=154) Treatment augmentation: CNS stimulant continued.	Children (6 to 17 years old) with ADHD who are taking CNS stimulants (mixed amphetamine salts, lisdexamfetamine dimesylate, methylphenidate, dexmethylphenidate) but have a partial or suboptimal response (n=461). Mean age: 10.8 years old.	 Clinical Global Impressions Improvement ADHD severity Discontinuation of treatment due to adverse events 	Considered indirect evidence because patients were required to have exhibited partial (but suboptimal) response to CNS stimulant treatment. This was defined as improvement in, yet persistence of, mild to moderate ADHD symptoms (ADHD - RS-IV total score >24 and CGI> 3) as well as investigator judgement. Mean optimal dose of guanfacine was 0.088 mg/kg/day.
Dittmann 2014, Dittmann 2013, Nagy	Lisdexamfetamine dimesylate (n=133) versus atomoxetine	Children (6-17 years old) with ADHD who had an inadequate	 Clinical Global Impressions Improvement ADHD symptoms 	Patients were excluded if they experienced intolerable side

	Intervention and			
Study	comparison	Population	Outcomes	Comments
2015 ^{206, 207,} 470	(n=134) Treatment substitution: methylphenidate stopped.	response to previous methylphenidate treatment (n=267). Mean age: 10.6 years old.	 ADHD symptom subscores Adverse events leading to hospitalisation/de ath/disability Discontinuation of treatment due to adverse events Weiss Functional Impairment Rating Scale 	effects with MPH or failed to respond to more than one course of MPH. Inadequate response defined as: included but not limited to presence of residual ADHD symptoms, inadequate duration of action, variable symptom control, investigators judgement that person might benefit from alterative to methylphenidate. Mean optimal dose at week 4: Lisdexamfetamine: 52.5 mg/day Atomoxetine: 40.2 mg/day.
Gadow 2014 ²⁵⁷	Risperidone (and parent training) (n=84) versus placebo (and parent training) (n=84) Treatment augmentation: methylphenidate continued.	Children (6-12 years old) with ADHD and evidence of physical aggression who are taking OROS methylphenidate and do not show sufficient clinical response (n=168). Mean age: 8.9 years old.	 ADHD severity subscores Behavioural measures (ODD severity, peer conflict scale, CD severity) 	An alternative to OROS methylphenidate was offered to those unable to tolerate medication or swallow pills. An optimal therapeutic response was defined as CGI-I of 1 and parent rated Nisonger Child Behavior Rating Form <15. An sufficient clinical response does not meet that standard. Week 9 dose: Methylphenidate: 46 mg/day for the risperidone group and 45 mg/day for the placebo group. Risperidone: 1.7 mg/day Placebo: 1.9 mg/day
Jain 2011 ³⁴⁹	Lisdexamfetamine dimesylate (n=19) versus placebo (n=7) Treatment substitution: methylphenidate stopped.	Children (6-12 years old) with ADHD who had not responded to previous methylphenidate treatment (n=26). Mean age: 9.	 Clinical response via ADHD-RS-IV and CGI-I Adverse events leading to hospitalisation/ death/disability 	Non-response to methylphenidate was an ADHD-RS-IV score of >/=18 while receiving treatment. Varied fixed dose of lisdexamfetamine from 30 mg/day to 70

Study	Intervention and comparison	Population	Outcomes	Comments
				mg/day depending on randomisation.
Kollins 2011 ³⁷⁸	Clonidine (n=102) versus placebo (n=96) Treatment augmentation: stimulants continued.	Children aged 6- 17 years old with hyperactive or combined ADHD subtype and insufficient response to stimulant treatment (n=198). Mean age: 10.5.	 ADHD severity ADHD severity subscores Discontinuation of treatment due to adverse events 	Insufficient response defined to be a total ADHD-RS-IV score of >/= 26. Mean dose of clonidine was 0.3 mg/day in weeks 4 and 5.

See appendix D for full evidence tables.

1.2.3.5 Included studies (adults)

One study was included in the review; ¹³⁴ this is are summarised in **Table 61** below. Evidence from these studies is summarised in the clinical evidence summary below (**Table 69**).

See also the study selection flow chart in appendix C, study evidence tables in appendix D, forest plots in appendix E and GRADE tables in appendix F.

The study compared guanfacine to placebo in people who had a sub-optimal response to CNS stimulants including lisdexamfetamine, amphetamine/dextroamphetamine or methylphenidate.

Table 61: Summary of studies included in the review

Study	Intervention and comparison	Population	Outcomes	Comments
Butterfield 2016 ¹³⁴	Guanfacine (n=13) versus placebo (n=13) Treatment augmentation: CNS stimulants continued.	Adults with ADHD who had a sub-optimal response to CNS stimulants (lisdexamfetamine, amphetamine/ dextroamphetamine or methylphenidate) (n=26). Mean age: 37.5.	 ADHD symptoms Adverse events leading to hospitalisation/ death/disability 	Suboptimal response was defined as participant's dissatisfaction with clinical progress and either an ADHD-RS-IV of >/=28 or CGI-S >/= 4. Mean final dispensed dose was 4.8 mg/day. Range of 2 to 6 mg/day.

1.2.3.6 Quality assessment of clinical studies included in the evidence review

2.3.6.1 Clinical evidence (children under 5)

No evidence was found.

2.3.6.2 Clinical evidence (children and young people aged 5 to 18)

Table 62: Clinical evidence summary: Methylphenidate versus placebo for ADHD in children and young people (augmentation of atomoxetine)

	No of			Anticipated absolute effects		
Outcomes	Participants (studies) Follow up	Quality of the evidence (GRADE)	Relative effect (95% CI)	Risk with Control	Risk difference with Methylphenidate versus placebo (95% CI)	
Discontinued treatment due to adverse events	21 (1 study) 6 weeks	VERY LOW ^{a,b,c} due to risk of bias, indirectness, imprecision	RR 1.33 (0.1 to 18.57)	83 per 1000	28 more per 1000 (from 75 fewer to 1000 more)	
Adverse events leading to hospitalisation/death/disability	17 (1 study) 6 weeks	VERY LOW.c due to risk of bias, imprecision	RD 0 (-0.2 to 0.2)	0 events in control arm	0 fewer per 1000 (from 202 fewer to 202 more)	

⁽a) Downgraded by 1 increment if the majority of the evidence was at high risk of bias, and downgraded by 2 increments if the majority of the evidence was at very high risk of bias.

Table 63: Lisdexamfetamine dimesylate versus placebo for ADHD in Children and Young People (substitution for methylphenidate)

	No of	Quality of		Anticipated absolute effects		
Outcomes	Participants (studies) Follow up	the evidence (GRADE)	Relative effect (95% CI)	Risk with Control	Risk difference with Lisdexamfetamine dimesylate versus placebo (95% CI)	
Clinical response: >/= 30% reduction in ADHD-RS-IV total score AND CGI-I of 1 or 2	26 (1 study)	VERY LOW ^{a,b} due to risk of	RR 1.84 (0.76 to	429 per 1000	360 more per 1000 (from 103 fewer to 1000 more)	

⁽b) Downgraded by 1 increment if the majority of the evidence included an indirect population or 2 increments if the majority of the evidence included a very indirect population.

⁽c) Downgraded by 1 increment if the confidence interval crossed 1 MID or by 2 increments if the confidence interval crossed both MIDs.

	No of	Quality of		Anticipated absolute effects		
Outcomes	Participants (studies) Follow up	the evidence (GRADE)	Relative effect (95% CI)	Risk with Control	Risk difference with Lisdexamfetamine dimesylate versus placebo (95% CI)	
	4 weeks	bias, imprecision	4.47)			
Adverse events leading to hospitalisation/death/disability	26 (1 study) 4 weeks	VERY LOW ^{a,b} due to risk of bias, imprecision	RD 0 (- 0.18 to 0.18)	0 events in control arm	0 fewer per 1000 (from 181 fewer to 181 more)	

⁽a) Downgraded by 1 increment if the majority of the evidence was at high risk of bias, and downgraded by 2 increments if the majority of the evidence was at very high risk of bias.

Table 64: Lisdexamfetamine dimesylate versus atomoxetine for ADHD in Children and Young People (substitution for methylphenidate)

	No of	No of		Anticipated absolute effects	
Outcomes	Participants (studies) Follow up	Quality of the evidence (GRADE)	Relative effect (95% CI)	Risk with Control	Risk difference with Lisdexamfetamine dimesylate versus atomoxetine (95% CI)
ADHD total symptoms (investigator rated ADHD-RS-IV, change score, 0-54, high is poor) A decreased score is an improvement in ADHD symptoms. Range 0-54.	201 (1 study) 9 weeks	MODERATE ^a due to imprecision		The mean ADHD total symptoms (investigator rated ADHD-rs-iv, change score, 0-54, high is poor) in the control groups was 41.9	The mean ADHD total symptoms (investigator rated ADHD-rs-iv, change score, 0-54, high is poor) in the intervention groups was 6.90 lower (10.32 to 3.48 lower)
Hyperactivity/impulsivity (Investigator rated, ADHD- RS-IV, high is poor) A decreased score is an improvement in ADHD	201 (1 study) 9 weeks	MODERATE ^a due to imprecision		The mean hyperactivity/impulsivity (investigator rated, ADHD-rs-iv, high is poor) in the control groups was 19.4	The mean hyperactivity/impulsivity (investigator rated, ADHD-rs-iv, high is poor) in the intervention groups was 0.63 standard deviations lower (0.91 to 0.35 lower)

⁽b) Downgraded by 1 increment if the confidence interval crossed 1 MID or by 2 increments if the confidence interval crossed both MIDs.

	No of			Anticipated absolute effects		
Outcomes	Participants (studies) Follow up	Quality of the evidence (GRADE)	Relative effect (95% CI)	Risk with Control	Risk difference with Lisdexamfetamine dimesylate versus atomoxetine (95% CI)	
symptoms. Range 0-27.						
Inattention (Investigator rated, ADHD-RS-IV, high is poor) A decreased score is an improvement in ADHD symptoms. Range 0-27.	201 (1 study) 9 weeks	MODERATE ^a due to imprecision		The mean inattention (investigator rated, ADHD-rs-iv, high is poor) in the control groups was 22.5	The mean inattention (investigator rated, ADHD-rs-iv, high is poor) in the intervention groups was 0.62 standard deviations lower (0.91 to 0.34 lower)	
CGI-S improvement of at least one category. A decreased score is an improvement in ADHD symptoms.	192 (1 study) 9 weeks	MODERATE ^a due to imprecision	RR 1.09 (1 to 1.2)	866 per 1000	78 more per 1000 (from 0 more to 173 more)	
Discontinued treatment due to adverse event	262 (1 study) 9 weeks	LOW ^a due to imprecision	RR 0.84 (0.34 to 2.05)	75 per 1000	12 fewer per 1000 (from 49 fewer to 78 more)	
Adverse events leading to hospitalisation/death/ disability (serious TEAEs)	262 (1 study) 9 weeks	LOW ^a due to imprecision	RD 0 (- 0.01 to 0.01)	0 events in control arm	0 fewer per 1000 (from 15 fewer to 15 more)	
Function/behaviour (Parent rated, WFIRS-P, 0-3, high is poor) A decreased score is an improvement in ADHD symptoms. 50 items scored 0-3 each.	220 (1 study) 9 weeks	MODERATE ^a due to imprecision		The mean function/behaviour (parent rated, wfirs-p, 0-3, high is poor) in the control groups was 0.59	The mean function/behaviour (parent rated, wfirs-p, 0-3, high is poor) in the intervention groups was 0.08 lower (0.17 lower to 0.01 higher)	

⁽a) Downgraded by 1 increment if the confidence interval crossed 1 MID or by 2 increments if the confidence interval crossed both MIDs.

Table 65: Guanfacine AM versus placebo for ADHD in children and young people (augmentation of CNS stimulants)

	No of					Anticipated absolute effects		
Outcomes	Participants (studies) Follow up	the evidence (GRADE)	Relative effect (95% CI)	Risk with Control	Risk difference with Guanfacine AM versus placebo (95% CI)			
CGI-I (number of people rated as minimally improved or much improved or very much improved, i.e. a score of 1-3)	300 (1 study) 8 weeks	VERY LOW ^{a,b,c} due to risk of bias, indirectness and imprecision	RR 1.28 (1.09 to 1.51)	579 per 1000	162 more per 1000 (from 52 more to 295 more)			
Early discontinuation of treatment due to adverse events	303 (1 study) 9 weeks	VERY LOW ^{a,b,c} due to risk of bias, indirectness, imprecision	RR 4.08 (0.46 to 36.08)	7 per 1000	20 more per 1000 (from 4 fewer to 229 more)			
Adverse events leading to hospitalisation/death/disability (severe TEAEs)	303 (1 study) 9 weeks	VERY LOW ^{a,b,c} due to risk of bias, indirectness, imprecision	RR 3.06 (0.32 to 29.09)	7 per 1000	13 more per 1000 (from 4 fewer to 184 more)			
ADHD symptoms (ADHD-RS-IV inattention subscale) A decreased score is an improvement in ADHD symptoms. Range 0-27.	303 (1 study) 8 weeks	VERY LOW ^{a,b,c} due to risk of bias, indirectness, imprecision			The mean ADHD-RS-IV inattention subscale reduction groups was 0.36 lower standard deviations lower (0.59 to 0.13 lower)			
ADHD symptoms (ADHD-RS-IV) A decreased score is an improvement in ADHD symptoms. Range 0-54.	303 (1 study) 8 weeks	VERY LOW ^{a,b,c} due to risk of bias,		The mean ADHD-RS-IV: placebo adjusted LS mean reduction in the control groups was	The mean ADHD-RS-IV reduction in the intervention groups was 0.337 lower standard deviations lower (0.56 to 0.11 lower)			

NICE

	No of	evidence effect	Anticipated absolute effects		
Outcomes	Participants (studies) Follow up		 Risk with Control	Risk difference with Guanfacine AM versus placebo (95% CI)	
		indirectness, imprecision	37.7		
ADHD symptoms (ADHD-RS-IV hyperactivity/impulsivity subscale) A decreased score is an improvement in ADHD symptoms. Range 0-27	303 (1 study) 8 weeks	VERY LOW ^{a,b,c} due to risk of bias, indirectness, imprecision		The mean ADHD-RS-IV hyperactivity/impulsivity subscale reduction was 0.36 lower standard deviations lower (0.59 to 0.14 lower)	

- (a) Downgraded by 1 increment if the majority of the evidence was at high risk of bias, and downgraded by 2 increments if the majority of the evidence was at very high risk of bias.
- (b) Downgraded by 1 increment if the majority of the evidence included an indirect population or 2 increments if the majority of the evidence included a very indirect population.
- (c) Downgraded by 1 increment if the confidence interval crossed 1 MID or by 2 increments if the confidence interval crossed both MIDs.

Table 66: Guanfacine PM versus placebo for ADHD in children and young people (augmentation of CNS stimulants)

	No of Quality of			Anticipated absolute effects		
Outcomes	Participants (studies) Follow up	the evidence (GRADE)	Relative effect (95% CI)	Risk with Control	Risk difference with Guanfacine PM versus placebo (95% CI)	
CGI-I (number of people rated as minimally improved or much improved or very much improved, i.e. a score of 1-3)	301 (1 study) 8 weeks	VERY LOW a,b,c due to risk of bias, indirectness, imprecision	RR 1.22 (1.03 to 1.44)	579 per 1000	127 more per 1000 (from 17 more to 255 more)	
Early discontinuation of treatment due to adverse events	305 (1 study) 9 weeks	VERY LOW a,b,c due to risk of bias, indirectness,	RR 6.04 (0.74 to 49.57)	7 per 1000	33 more per 1000 (from 2 fewer to 317 more)	

	No of	Quality of		Anticipated absolute ef	fects
Outcomes	Participants (studies) Follow up	the evidence (GRADE)	Relative effect (95% CI)	Risk with Control	Risk difference with Guanfacine PM versus placebo (95% CI)
Adverse events leading to hospitalisation/death/disability (severe TEAEs)	305 (1 study) 9 weeks	imprecision VERY LOW a,b,c due to risk of bias, indirectness, imprecision	RR 10.07 (1.3 to 77.67)	7 per 1000	59 more per 1000 (from 2 more to 501 more)
ADHD symptoms (ADHD-RS-IV inattention subscale) A decreased score is an improvement in ADHD symptoms. Range 0-27.	305 (1 study) 8 weeks	VERY LOW a,b,c due to risk of bias, indirectness, imprecision			The mean ADHD-RS-IV inattention subscale reduction was 0.46 lower standard deviations lower (0.69 to 0.24 lower)
ADHD symptoms (ADHD-RS-IV) A decreased score is an improvement in ADHD symptoms. Range 0-54.	305 (1 study) 8 weeks	VERY LOW ^{a,b,c} due to risk of bias, indirectness, imprecision			The mean ADHD-RS-IV reduction was 0.40 lower standard deviations lower (0.62 to 0.17 lower)
ADHD symptoms (ADHD-RS-IV hyperactivity/impulsivity subscale) A decreased score is an improvement in ADHD symptoms. Range 0-27.	305 (1 study) 8 weeks	VERY LOW a,b,c due to risk of bias, indirectness, imprecision			The mean ADHD-RS-IV hyperactivity/impulsivity subscale: placebo adjusted IS mean reduction was 0.40 lower standard deviations lower (0.62 to 0.17 lower)

⁽a) Downgraded by 1 increment if the majority of the evidence was at high risk of bias, and downgraded by 2 increments if the majority of the evidence was at very high risk of bias.

⁽b) Downgraded by 1 increment if the majority of the evidence included an indirect population or 2 increments if the majority of the evidence included a very indirect population.

⁽c) Downgraded by 1 increment if the confidence interval crossed 1 MID or by 2 increments if the confidence interval crossed both MIDs.

Table 67: Clonidine versus placebo for ADHD in Children and Young People (augmentation of CNS stimulants)

	No of	Quality of	Relative	Anticipated absolute effects			
Outcomes	Participants (studies) Follow up	the evidence (GRADE)	effect (95% CI)	Risk with Control	Risk difference with Clonidine versus placebo (95% Cl)		
ADHD total symptoms (ADHD-RS-IV improvement, high is poor) A decreased score is an improvement in ADHD symptoms. Range 0-54.	197 (1 study)	VERY LOW ^{a,b} due to risk of bias, imprecision		The mean ADHD total symptoms (ADHD-rs-iv improvement, high is poor) in the control groups was 39	The mean ADHD total symptoms (ADHD-rs-iv improvement, high is poor) in the intervention groups was 4.20 lower (7.62 to 0.78 lower)		
Inattention (ADHD-RS-IV, high is poor) A decreased score is an improvement in ADHD symptoms. Range 0-27	197 (1 study) 5 weeks	VERY LOW ^{a,b} due to risk of bias, imprecision		The mean inattention (ADHD-rs-iv, high is poor) in the control groups was -5.8	The mean inattention (ADHD-rs-iv, high is poor) in the intervention groups was 2.00 lower (3.90 to 0.10 lower)		
Hyperactivity/impulsivity (ADHD-RS-IV, high is poor) A decreased score is an improvement in ADHD symptoms. Range 0-27.	197 (1 study) 5 weeks	VERY LOW ^{a,b} due to risk of bias, imprecision		The mean hyperactivity/impulsivity (ADHD-rs-iv, high is poor) in the control groups was -5.8	The mean hyperactivity/impulsivity (ADHD-rs-iv, high is poor) in the intervention groups was 2.10 lower (3.92 to 0.28 lower)		
Discontinued treatment due to TEAE	198 (1 study) 5 weeks	VERY LOW ^{a,b} due to risk of bias, imprecision	RR 0.31 (0.03 to 2.96)	31 per 1000	22 fewer per 1000 (from 30 fewer to 61 more)		

⁽a) Downgraded by 1 increment if the majority of the evidence was at high risk of bias, and downgraded by 2 increments if the majority of the evidence was at very high risk of bias.

⁽b) Downgraded by 1 increment if the confidence interval crossed 1 MID or by 2 increments if the confidence interval crossed both MIDs.

Table 68: Risperidone and parent training versus placebo and parent training for ADHD in children and young people (augmentation of methylphenidate)

	No of	Quality of		Anticipated absolute effects	
Outcomes	Participants (studies) Follow up	the evidence (GRADE)	Relative effect (95% CI)	Risk with Control	Risk difference with Risperidone versus placebo (95% CI)
ADHD total symptoms (parent rated ADHD-SC4, Severity Score, 0-3, high is poor) 40 item treatment response measure that includes DSM-IV scales of ADHD and ODD and the peer conflict scale.	137 (1 study) 6 weeks	MODERATE a due to imprecision		The mean ADHD total symptoms (parent rated ADHD-sc4, severity score, 0-3, high is poor) in the control groups was 1	The mean ADHD total symptoms (parent rated ADHD-sc4, severity score, 0-3, high is poor) in the intervention groups was 0.20 lower (0.4 lower to 0 higher)
ADHD total symptoms (teacher rated ADHD-SC4, Severity Score, 0-3, high is poor) ADHD-SC4 is a 40 item treatment response measure that includes DSM-IV scales of ADHD and ODD and the peer conflict scale.	86 (1 study) 6 weeks	LOW ^{a,b} due to risk of bias, imprecision		The mean ADHD total symptoms (teacher rated ADHD-sc4, severity score, 0-3, high is poor) in the control groups was 0.8	The mean ADHD total symptoms (teacher rated ADHD-sc4, severity score, 0-3, high is poor) in the intervention groups was 0.20 lower (0.43 lower to 0.03 higher)
Inattention (parent rated ADHD-SC4 Severity, 0-3, high is poor) ADHD-SC4 is a 40 item treatment response measure that includes DSM-IV scales of ADHD and ODD and the peer conflict scale.	137 (1 study) 6 weeks	MODERATE a due to imprecision		The mean inattention (parent rated ADHD-sc4 severity, 0-3, high is poor) in the control groups was 1.1	The mean inattention (parent rated ADHD-sc4 severity, 0-3, high is poor) in the intervention groups was 0.20 lower (0.42 lower to 0.02 higher

	No of	Quality of		Anticipated absolute effects			
Outcomes	Participants (studies) Follow up	the evidence (GRADE)	Relative effect (95% CI)	Risk with Control	Risk difference with Risperidone versus placebo (95% CI)		
Inattention (teacher rated ADHD-SC4 Severity, 0-3, high is poor) ADHD-SC4 is a 40 item treatment response measure that includes DSM-IV scales of ADHD and ODD and the peer conflict scale.	86 (1 study) 6 weeks	LOW ^{a,b} due to risk of bias, imprecision		The mean inattention (teacher rated ADHD-sc4 severity, 0-3, high is poor) in the control groups was 1	The mean inattention (teacher rated ADHD-sc4 severity, 0-3, high is poor) in the intervention groups was 0.20 lower (0.47 lower to 0.07 higher)		
Hyperactivity (parent rated ADHD-SC4 Severity Subscore, 0-3, high is poor) ADHD-SC4 is a 40 item treatment response measure that includes DSM-IV scales of ADHD and ODD and the peer conflict scale.	137 (1 study) 6 weeks	MODERATE a due to imprecision		The mean hyperactivity (parent rated ADHD-sc4 severity subscore, 0-3, high is poor) in the control groups was 0.8	The mean hyperactivity (parent rated ADHD-sc4 severity subscore, 0-3, high is poor) in the intervention groups was 0.20 lower (0.44 lower to 0.04 higher)		
Hyperactivity (teacher rated ADHD-SC4 Severity Subscore, 0-3, high is poor) ADHD-SC4 is a 40 item treatment response measure that includes DSM-IV scales of ADHD and ODD and the peer conflict scale.	86 (1 study) 6 weeks	LOW ^{a,b} due to risk of bias, imprecision		The mean hyperactivity (teacher rated ADHD-sc4 severity subscore, 0-3, high is poor) in the control groups was 0.4	The mean item rating ADHD-SC4 severity subscore: hyperactivity (teacher rating) in the intervention groups was 0.10 standard deviations higher (0.14 lower to 0.34 higher)		
Impulsivity (parent rated ADHD-SC4 Severity Subscore, 0-3, high is poor) ADHD-SC4 is a 40 item treatment response	137 (1 study) 6 weeks	MODERATE a due to imprecision		The mean impulsivity (parent rated ADHD-sc4 severity subscore, 0-3, high is poor) in the control groups was 0.8	The mean impulsivity (parent rated ADHD-sc4 severity subscore, 0-3, high is poor) in the intervention groups was 0.30 lower		

	No of	Quality of		Anticipated absolute effects	
Outcomes	Participants (studies) Follow up	the evidence (GRADE)	Relative effect (95% CI)	Risk with Control	Risk difference with Risperidone versus placebo (95% CI)
measure that includes DSM-IV scales of ADHD and ODD and the peer conflict scale.					(0.57 to 0.03 lower)
Impulsivity (teacher rated ADHD-SC4 Severity Subscore, 0-3, high is poor) ADHD-SC4 is a 40 item treatment response measure that includes DSM-IV scales of ADHD and ODD and the peer conflict scale.	86 (1 study) 6 weeks	LOW ^{a,b} due to risk of bias, imprecision		The mean impulsivity (teacher rated ADHD-sc4 severity subscore, 0-3, high is poor) in the control groups was 0.7	The mean impulsivity (teacher rated ADHD-sc4 severity subscore, 0-3, high is poor) in the intervention groups was 0.20 lower (0.50 lower to 0.10 higher)
Function/behaviour (parent rated ODD DSM-IV, 0-3, high is poor)	137 (1 study) 6 weeks	MODERATE a due to imprecision		The mean function/behaviour (parent rated odd dsm-iv, 0-3, high is poor) in the control groups was 1.1	The mean function/behaviour (parent rated odd dsm-iv, 0-3, high is poor) in the intervention groups was 0.30 lower (0.54 to 0.06 lower)
Function/behaviour (teacher rated ODD DSM- IV, 0-3, high is poor)	86 (1 study) 6 weeks	VERY LOW ^{a,b} due to risk of bias, imprecision		The mean function/behaviour (teacher rated odd dsm-iv, 0-3, high is poor) in the control groups was 0.4	The mean function/behaviour (teacher rated odd dsm-iv, 0-3, high is poor) in the intervention groups was 0 standard deviations higher (0.26 lower to 0.26 higher)
Function/behaviour (parent rated Peer Conflict Scale, 0-3, high is poor	137 (1 study) 6 weeks	MODERATE a due to imprecision		The mean function/behaviour (parent rated peer conflict scale, 0-3, high is poor) in the control groups was 0.6	The mean function/behaviour (parent rated peer conflict scale, 0-3, high is poor) in the intervention groups was 0.30 lower (0.49 to 0.11 lower)
Function/behaviour	86	MODERATE		The mean function/behaviour	The mean function/behaviour (teacher

	No of	Quality of		Anticipated absolute effects		
Outcomes	Participants (studies) Follow up	the evidence (GRADE)	Relative effect (95% CI)	Risk with Control	Risk difference with Risperidone versus placebo (95% CI)	
(teacher rated Peer Conflict Scale, 0-3, high is poor)	(1 study) 6 weeks	due to risk of bias		(teacher rated peer conflict scale, 0-3, high is poor) in the control groups was 0.2	rated peer conflict scale, 0-3, high is poor) in the intervention groups was 0 higher (0.15 lower to 0.15 higher)	
Function/behaviour (parent rated CD DSM-IV, 0-3, high is poor)	150 (1 study) 6 weeks	MODERATE a due to imprecision		The mean function/behaviour (parent rated cd dsm-iv, 0-3, high is poor) in the control groups was 0.2	The mean function/behaviour (parent rated cd dsm-iv, 0-3, high is poor) in the intervention groups was 0.10 lower (0.16 to 0.04 lower)	
Function/behaviour (teacher rated CD DSM-IV, 0-3, high is poor)	69 (1 study) 6 weeks	VERY LOW ^{a,b} due to risk of bias, imprecision		The mean function/behaviour (teacher rated cd dsm-iv, 0-3, high is poor) in the control groups was 0.1	The mean function/behaviour (teacher rated cd dsm-iv, 0-3, high is poor) in the intervention groups was 0 higher (0.12 lower to 0.12 higher)	

- (a) Downgraded by 1 increment if the confidence interval crossed 1 MID or by 2 increments if the confidence interval crossed both MIDs.
- (b) Downgraded by 1 increment if the majority of the evidence was at high risk of bias, and downgraded by 2 increments if the majority of the evidence was at very high risk of bias.

See appendix F for full GRADE tables.

1.2.3.6.3 Clinical evidence (adults)

Table 69: Clinical evidence summary: guanfacine versus placebo in adults with a sub-optimal response to CNS stimulants (augmentation of CNS stimulants)

	No of			Anticipated absolute effects		
Outcomes	Participants (studies) Follow up	Quality of the evidence (GRADE)	Relative effect (95% CI)	Risk with Placebo (while taking amphetamine treatment))	Risk difference with Guanfacine (95% CI)	
ADHD total symptoms (ADHD-RS, 0-54, high is poor) Participants returned to study site for	26 (1 study) 10 weeks	VERY LOW ^{a,b} due to risk of bias, imprecision		The mean ADHD total symptoms (ADHD-rs, 0-54, high is poor) in the control	The mean ADHD total symptoms (ADHD-rs, 0-54, high is poor) in the intervention	

	_
	\overline{c}
	Π
	NO.
	_
	$\overline{}$
	_
	α
	٧.
	بلر
	$\stackrel{\mathbb{P}}{=}$
	_
	_
	0
	$\overline{}$
	$\overline{}$
	S
	\neg
	D
	Sa
	m
	-
	servea
	3
	뽀
	_
	C
	Suble
	uble
	\equiv
	CD
	Š
	_
	0
\leq	Notice
3	5
J	\subseteq
	=
	O
	m
	10
	0
	Ť
	_
	=
	\supset
	ridnis
	S

	No of			Anticipated absolute effects		
Outcomes	Participants (studies) Follow up	Quality of the evidence (GRADE)	Relative effect (95% CI)	Risk with Placebo (while taking amphetamine treatment))	Risk difference with Guanfacine (95% CI)	
evaluation of ADHD symptoms				groups was 10.92	groups was 0.93 higher (5.44 lower to 7.3 higher)	
CGI-S (change score, 0-7) Participants returned to study site for evaluation of ADHD symptoms	26 (1 study)	VERY LOW ^{a,b} due to risk of bias, imprecision		The mean cgi-s (change score, 0-7) in the control groups was	The mean cgi-s (change score, 0-7) in the intervention groups was 0.15 lower (0.75 lower to 0.45 higher)	
Adverse events leading to hospitalisation/death/disabilities	26 (1 study) 10 weeks	LOW ^{a,b} due to risk of bias	RD 0 (-0.14 to 0.14)	0 events in control arm	0 fewer per 1000 (from 138 fewer to 138 more)	

⁽a) Downgraded by 1 increment if the majority of the evidence was at high risk of bias, and downgraded by 2 increments if the majority of the evidence was at very high risk of bias.

⁽b) Downgraded by 1 increment if the confidence interval crossed 1 MID or by 2 increments if the confidence interval crossed both MIDs.

1.2.4 Economic evidence

1.2.4.1 Included studies

1.2.4.1.1 2008 guideline literature

No studies were identified with the relevant comparison for this review.

1.2.4.1.2 Published literature

Seven health economic studies were identified with the relevant comparison and have been included in this review. ¹⁸⁸, ³³², ²²¹, ⁶⁴⁴, ⁵⁵⁷, ³⁹⁵, ⁷¹⁶ These are summarised in the health economic evidence profiles below (**Table 70**, **Table 71**, **Table 72**, **Table 73**) and the health economic evidence tables in appendix H.

Two of these studies compare an atomoxetine treatment algorithm with standard care or no treatment in subgroups of children with ADHD who have either failed stimulants, or are averse or contraindicated to them, in keeping with the populations of this sequencing review. Hong 2009³³² is a different version of Cottrell 2008¹⁸⁸ model but is thought to be sufficiently different and is presented as a separate study. Subgroups from these studies that were stimulant naïve are reported in the pharmacological effectiveness review.

Three studies compare types of extended release methylphenidate with immediate release methylphenidate in children who are responding sub-optimally to immediate release methylphenidate because of inadequate medication intake. Van der Schans 2015⁶⁴⁴ and Schawo 2015⁵⁵⁷ are different versions of the Faber 2008²²¹ model but are thought to be sufficiently different and are presented as separate studies.

Lachaine 2016³⁹⁵ compares guanfacine extended release added as an adjunct to long-acting stimulants with long-acting stimulants alone in children who are only partially responding to the stimulants.

Finally Zimovetz 2016⁷¹⁶ compares Lisdexamfetamine with Atomoxetine in children who had an inadequate response to Methylphenidate.

See also the health economic study selection flow chart in appendix G.

1.2.4.2 Excluded studies

No health economic studies that were relevant to this question were excluded due to assessment of limited applicability or methodological limitations.

See also the health economic study selection flow chart in appendix G.

1.2.5 Summary of studies included in the economic evidence review

Table 70: Health economic evidence profile: [Atomoxetine algorithm versus standard treatment algorithm, or no treatment]

Study	Applicability	Limitations	Other comments	Incremental cost	Incremental effects (QALYs)	Cost- effectiveness	Uncertainty
Cottrell 2008 ¹⁸⁸ (UK)	Partially applicable (a)	Potentially serious limitations (b)	Markov model of 1 year time horizon with monthly cycles, in children with ADHD. Health states are based on response to treatment and adverse events. How response was defined in the trials is not reported. Based on various RCT evidence. Some of which excluded from the clinical review. Models different sequences and patients move to the next treatment if they fail the current one. 3 out of the 5 subgroups evaluated are included in this review question as they are groups who are either failed, averse, or contraindicated to stimulants: Subgroup 1: Stimulant failed patients; Treatment algorithm of atomoxetine →IR-DEX→no treatment. Comparator is the same sequence without	Subgroup 1: £448.78 Subgroup 2 (a) (includes IR-MPH): £373.79 Subgroup 2 (b) (includes XR-MPH): £256.3 Subgroup 3: £395.98	Subgroup 1: 0.03 Subgroup 2 (a) (includes IR-MPH): 0.0235 Subgroup 2 (b) (includes XR-MPH): 0.0181 Subgroup 3: 0.0320	Subgroup 1: £14,945 Subgroup 2 (a) (includes IR-MPH): £15,878 Subgroup 2 (b) (includes XR-MPH): £14,169 Subgroup 3: £12,370	Uncertainty around the ICER not reported. Paper states a probabilistic analysis was done but data on this is not reported. Multiple sensitivity analyses are stated as being undertaken however results are not reported. Model most sensitive to the utility values used.

Study	Applicability	Limitations	Other comments	Incremental cost	Incremental effects (QALYs)	Cost- effectiveness	Uncertainty
			atomoxetine Subgroup 2a: Stimulant averse (exposed) patients; Treatment algorithm of atomoxetine →IR-MPH→IR- DEX→no treatment. Comparator is the same sequence without atomoxetine Subgroup 2b: same as above except IR-MPH is replaced with XR-MPH. Subgroup 3: Stimulant contraindicated (exposed) patients; Atomoxetine followed by no treatment if that fails, compared to no treatment alone.				
Hong 2009 ³³² (Spain)	Partially applicable (c)	Potentially serious limitations ^(d)	Markov model in children with ADHD, with 1 year time horizon with monthly cycles. Health states are based on response to treatment and adverse events. How response was defined in the trials is not reported. Based on various RCT evidence. Some of which excluded from the clinical review. Models different sequences and patients move to the next treatment if they fail the current one.	£831 (e)	0.039	£21,528	Uncertainty around the ICER not reported. Paper states a probabilistic analysis was done but data on this is not reported. Multiple sensitivity analyses are stated as being undertaken however results are not reported. Model most sensitive to the utility values used.

Attention deficit hyperactivity disorder (update): FINAL Pharmacological treatment

Study	Applicability	Limitations	Other comments	Incremental cost	Incremental effects (QALYs)	Cost- effectiveness	Uncertainty
			1 out of the 3 subgroups evaluated are included in this review question as it is a group that have been previously exposed to stimulants and failed:				
			Stimulant failed patients:				
			Atomoxetine compared to no treatment.				

Abbreviations: ICER: incremental cost-effectiveness ratio; QALY: quality-adjusted life years; RCT: randomised controlled trial, IR-MPH: immediate release methylphenidate, EX-MPH: extended release methylphenidate, IR-DEX: immediate release dexamfetamine

- (a) UK study with an NHS cost perspective. However; population quite vague. Does not use EQ-5D and valuations of the states are based on parents not the general public.
- (b) Potential conflict of interest. Methods sometimes unclear; including if results are probabilistic, if transition probabilities from trials have been extrapolated. Assumptions made about parity where there is no data. Based on some data that has been excluded for this question. No adverse event costs or other resource use costs included.
- (c) Non UK. Population quite vague. Does not use EQ-5D and valuations of the states are based on parents not the general public.
- (d) Potential conflict of interest. Methods sometimes unclear; including if results are probabilistic, if transition probabilities from trials have been extrapolated. Assumptions made about parity where there is no data. No adverse event costs or other resource use costs included. Based on some data that has been excluded for this question.
- (e) 2008 Spanish Euros converted to GBP using purchasing power parities.

Table 71: Health economic evidence profile: [Extended release methylphenidate versus Immediate release methylphenidate]

Study	Applicability	Limitations	Other comments	Incremental cost	Incremental effects (QALYs)	Cost- effectiveness	Uncertainty
Faber 2008 ²²¹ (Netherl ands)	Partially applicable ^(a)	Potentially serious limitations (b)	Markov model in children with ADHD, with a 10 year time horizon and cycles of one day. The markov model is preceded by a 2 month primary phase. Patients going into the primary phase are youths with sub optimal symptom control from	£1,321 ^(c)	0.13	£10,161	A series of univariate sensitivity analyses were performed on most of the model parameters. This involved varying base case values +/-25%. The parameters that affected the ICER the most were

Study	Applicability	Limitations	Other comments	Incremental cost	Incremental effects (QALYs)	Cost- effectiveness	Uncertainty
			methylphenidate immediate release. Only those who are then responding to immediate release methylphenidate but the treatment is suboptimal due to inefficient exposure (because of the multiple daily administration required) go into the markov phase. Staying on IR MPH is then compared to optimal response with OROS MPH. Treatment effect is based on a combination of assumptions from a panel of experts and some literature. Costs include intervention costs, as well as other healthcare costs such as consultation costs, costs for 'other interventions'. Also includes cost of special education, however as the total costs were broken down with this reported separately; these have been deducted from the incremental costs.				resource use in the optimal and suboptimal states, and the probability of stopping treatment. The cost of OROS methylphenidate also had a big impact on the ICER.
Van Der Schans 2015 ⁶⁴⁴ (Netherl ands)	Partially applicable (d)	Potentially serious limitations (e)	Markov model in children with ADHD, with 4 states, a 10 year time horizon and cycles of one day. The markov model is preceded by a 2 month primary phase. This 2 month phase was considered the time interval that a patient was	MPH OROS vs MPH IR: £597 ^(f) Medikinet/ Equasym vs MPH IR: -£449	MPH OROS vs MPH IR: 0.318 Medikinet/ Equasym vs MPH IR: 0.318	MPH OROS vs MPH IR: £1,879 Medikinet/ Equasym vs MPH IR: Dominant	A series of univariate sensitivity analyses were performed on most of the model parameters. This involved varying base case values +/-25%. In addition a multivariate sensitivity analysis was

is the

Pharmacological treatment

Attention deficit hyperactivity disorder (update): FINAL

Study	Applicability	Limitations	Other comments	Incremental cost	Incremental effects (QALYs)	Cost- effectiveness	Uncertainty
			The model has 4 states, and a 12 year time horizon with cycles of 1 day. Staying on IR MPH is then compared to switching to modified release version of OROS MPH. Treatment effect is based on estimates from a panel of experts. Costs include intervention costs, as well as other healthcare costs such as consultation costs, costs for 'other interventions'. It also includes cost of special education, and indirect costs (caregiver costs). Indirect costs were deducted in a sensitivity analysis so the incremental cost from this analysis is the one reported here.		incremental cost reported in the sensitivity analysis that excluded caregiver utility.		rates of OROS were assumed equal to IR MPH. This analysis also resulted in zero incremental QALYs.

Abbreviations: ICER: incremental cost-effectiveness ratio; QALY: quality-adjusted life years; RCT: randomised controlled trial, IR-MPH: immediate release methylphenidate, EX-MPH: extended release methylphenidate, IR-DEX: immediate release dexamfetamine

- (a) Non UK, uses different but similar discount rates, does not use EQ-5D and utilities not from the public.
- (b) Potential conflict of interest. A lot of assumptions/inputs from a panel of experts and limited data.
- (c) 2005 Dutch Euros reported as 2005 UK pounds. Total costs in the study had the special education costs deducted, then these were converted to UK pounds and the incremental cost calculated.
- (d) Non UK, uses different discount rates
- (e) Potential conflict of interest as one author has received grants from companies that make some of the products. A lot of assumptions/inputs from a panel of experts and limited data.
- (f) 2013 Dutch Euros reported as 2013 UK pounds. Total costs in the study had the special education and indirect costs deducted, then these were converted to UK pounds and the incremental cost calculated.
- (g) Non UK, uses different discount rates

(h) Potential conflict of interest. A lot of assumptions/inputs from a panel of experts and limited data. All transition probabilities are from a Delphi panel of 4 experts, hence this has been given the lowest quality rating of the three studies because there are more assumptions in this study.

Table 72: Health economic evidence profile: [Guanfacine extended release (GXR) + long-acting stimulant versus long-acting stimulant monotherapy]

Study	Applicability	Limitations	Other comments	Incremental cost	Incremental effects	Cost- effectiveness	Uncertainty
Lachain e 2016 ³⁹⁵ (Cana da)	Partially applicable (a)	Potentially serious limitations (b)	Two stage markov model with a 1 year time horizon and weekly cycles. Four health states based on the CGI-S. Looks at a population of children who are partial responders to long acting stimulants and compares staying on long acting stimulants versus adding Guanfacine as an adjunct. Treatment effect based on a single 8 week trial. Effect outcome is QALYs and also patient weeks with a response. Costs include interventions costs and costs in each health state related to managing ADHD.	£373 (c)	QALYs = 0.028 Patient weeks with a response = 6.57	£13,321	Probabilistic sensitivity analysis done. 95% probability of intervention being cost effective. Several one-way sensitivity analyses were performed by varying a single variable individually within lower and upper bounds of all key parameters. The parameters with the greatest impact on basecase ICER was (i) the calculation of transition probabilities based on trial data for the first 8 weeks and then LOCF for the remainder of the study period and (ii) the initial health state distribution assuming 100 % of patients started in the severe state. In a sensitivity analysis where patients were maintained on treatment and could transition between heath states during the

Study	Applicability	Limitations	Other comments	Incremental cost	Incremental effects	Cost- effectiveness	Uncertainty
							weeks 9-52 period the ICER increased to \$47,909 (almost £27,000).

Abbreviations: ICER: incremental cost-effectiveness ratio; QALY: quality-adjusted life years; LOCF: last observation carried forward; CGI-S: Clinical Golobal Impression - Severity

- (a) Canadian cost perspective. Uses utilities based on TTO direct elicitation.
- (b) Potential conflict of interest; funded by Shire who make Guanfacine. Assumptions about extrapolation of effect. Effectiveness based only on one trial which is only 9 weeks.
- (c) 2013 Canadian dollars reported as 2013 UK pounds. Also had a societal perspective where productivity losses were included but as this was reported separately only he ministry of health perspective has been reported here.

Table 73: Health economic evidence profile: [Lisdexamfetamine versus Atomoxetine]

Study	Applicability	Limitations	Other comments	Incremental cost	Increment al effects (QALYs)	Cost- effectiveness	Uncertainty
Zimovet z 2016 ⁷¹⁶ (UK)	Directly applicable (a)	Potentially serious limitations (b)	Decision tree model with 1 year time horizon comparing lisdexamfetamine (LDX) to atomoxetine (ATX) in children who had an inadequate response to methylphenidate (MPH). People can either tolerate or not tolerate the treatment, and then those who tolerate can either respond or not respond. Treatment effect based on a single head to head 9 week trial of the two drugs. Includes healthcare resource use of responders and non-responders.	£20	0.011	£1,586	Probabilistic sensitivity analysis done. probability intervention cost effective was 86%. Various one way sensitivity analyses tested as well as two alternative scenarios performed probabilistically using the base case inputs; one using efficacies from the MTC and one using utility weights from the direct trial. For the additional two PSA scenarios; LDX was dominant using the MTC effect estimates, and had

Study	Applicability	Limitations	Other comments	Incremental cost	Increment al effects (QALYs)	Cost- effectiveness	Uncertainty
							an ICER of £4,968 when using the head to head trial utilities. LDX remained cost effective in all sensitivity analyses and was dominant in two of them; assumptions about drug costs, and using MTC effectiveness.

Abbreviations: ICER: incremental cost-effectiveness ratio; QALY: quality-adjusted life years; MTC; mixed treatment comparison.

- (a) UK perspective. EQ-5D.
- (b) Potential conflict of interest because of funders. Some structural components that may not reflect reality. Assumptions about extrapolation of effect. Effectiveness based only on one trial which is only 9 weeks and could be argued that effect of comparator may be underestimated. SA uses MTC data but this is again data funded by the manufacturer of the intervention. Potential conflict of interest. A lot of assumptions/inputs from a panel of experts and limited data. It is also acknowledged that the incremental results are very small and therefore small changes to the analysis could easily change the results to not being cost saving.

Subgroup 3 of the Cottrell¹⁸⁸ study, and the subgroup presented from the Hong³³² study, have similar interventions (atomoxetine followed by no treatment compared to no treatment, and atomoxetine compared to no treatment, respectively), yet they have quite different ICERS. One reason for this is that the cost of atomoxetine in the Hong study, which is European, is around twice the cost atomoxetine in the Cottrell study, which might explain why the incremental cost in Hong is about twice that of Cottrell. One concern the committee had abaout the Cottrell and Hong studies was that the studies assumed atomoxetine did not have an insomnia side effect, which the committee believed was an underestimate. Had this been included in the Cottrell study, it may have had some effect on the result, but it is uncertain if it would have such a large effect as to increase the ICER above the NICE threshold.

The studies comparing extended release methylphenidate to immediate release methylphenidate all have results showing extended release methylphenidate is cost effective, but they can vary from showing the intervention is dominant to having an ICER of around £10,000. This could be explained by the fact that the Van der Schans and Schawo studies are updating the Faber model and therefore there are some differences between all three studies. Faber for example has different health states for the intervention and comparator arm, whereas Van Der Schans and Schawo do not. In the Faber paper there was no suboptimal state in the comparator arm, instead there was a non-compliance state which had the same costs attached as the optimal state, meaning that there might have been lower costs in the comparator arm in that study leading to a larger incremental cost for consultations and other intervention costs, than in van der Schans. However the incremental medication costs are larger in the Faber model, as MPH OROS is around 5 times more expensive than MPH IR. It is less than 4 times more expensive in the Van der Schans study. Therefore there are many trade-offs taking place affecting the total incremental costs of the studies.

The utilities are from different sources in all the papers, and are much closer together in the Faber study, helping to explain why the incremental QALY is smaller in that study.

The medication costs are lower for the medikinet/Equasym arm compared to MPH OROS and this alongside the savings from the resource use (because more people are 'optimal' compared to IR MPH) is why there is a cost saving of £449 in the Van Der Schans study.

In the Schawo paper, the transition probabilities are very different to Faber and Van Der Schans. Transitions that were not in Faber like restarting treatment after it is stopped are included and this is more so in the OROS arm, so there are higher costs of the other interventions aside from medication in the IR MPH arm which are expensive, and could explain the very large cost saving compared to the other studies. There is not a breakdown of total costs in the Schawo paper which might have provided more detail.

1.2.5.1 Unit costs

Please see section 1.1.4.4 for an illustration of the costs of the different medications.

Note that some of the clinical data identified for this question involves adding adjuncts to existing medication rather than changing medication, which would incur higher drug costs.

1.2.6 Resource impact

We do not expect recommendations resulting from this review area to have a significant impact on resources.

1.2.7 Evidence statements

1.2.7.1 Clinical evidence statements

- No quality of life data was found for any age group in this evidence report.
- No clinical evidence was found in the pre-school children age group for any interventions

Methylphenidate versus placebo(augmentation of atomoxetine)

 No clinical difference for discontinuation due to adverse events and serious adverse events (1 study very low quality, children and young people).

Lisdexamfetamine versus placebo (augmentation of CNS stimulants)

- Clinical benefit of lisdexamfetamine dimesylate for a combined ADHD total, inattention and hyperactivity symptoms and CGI-I outcome (1 study very low quality)
- No clinical difference was found for adverse events leading to hospitalisation/death/disability (1 study very low quality, children and young people)

Lisdexamfetamine versus atomoxetine (substitution for methylphenidate)

- Clinical benefit of lisdexamfetamine compared to atomoxetine for investigator rated ADHD total, hyperactivity and inattention symptoms (1 study low quality)
- No clinical difference for discontinuation of treatment due to adverse events or adverse
 events leading to hospitalisation/death/disability (1 study low quality, children and young
 people), or behavioural outcomes (1 study moderate quality), and CGI-S (1 study
 moderate quality, children and young people).

Guanfacine versus placebo

- Clinical benefit of guanfacine for CGI-I (1 study low quality, children and young people)
- Clinical harm of methylphenidate in adverse events leading to hospitalisation/death/disability (1 study very low quality, children and young people)
- No cilinical difference for ADHD total, inattention and hyperactivity symptoms (1 study very low quality, adults), CGI-S (1 study very low quality, adults), discontinuation due to adverse events (1 study very low quality, children and young people) and CGI-S and adverse events leading to hospitalisation/death/disabilities (1 study very low to low quality, adults)

Clonidine versus placebo (augmentation of CNS stimulants)

 No clinicall difference in investigator rated ADHD total, inattention and hyperactivity symptoms and no clinical difference in discontinuing treatment due to adverse events (1 study very low quality, children and young people)

Risperidone and parent training versus placebo (augmentation of methylphenidate)

- In children and young people there was a clinical benefit of risperidone for parent rated and teacher rated ADHD total symptoms (1 study moderate to low quality), parent and teacher rated ADHD inattention symptoms (1 study moderate quality), ODD DSM-IV (parent rated, 1 study low quality)
- In children and young people there was clinical harm of risperidone for teacher and parent rated ADHD hyperactivity symptoms (1 study low to moderate quality)
- No clinical difference for ADHD inattention symptoms (1 study low quality, children and young people) and teacher rated and parent rated behavioural outcomes (2 studies, moderate to very low quality)

1.2.7.2 Health economic evidence statements

- One cost-utility analysis found that for treating ADHD in children:
 - In stimulant failed patients, a sequence of Atomoxetine followed by IR-DEX followed by no treatment was cost effective compared to the same sequence without atomoxetine (ICER: £14,945)
 - In stimulant averse (exposed) patients, a sequence of atomoxetine followed by IR-MPH (or XR-MPH) followed by IR-DEX followed by no treatment was cost effective compared to the same sequence without atomoxetine (ICER: £15,878 if IR-MPH and £14,169 if XR-MPH)
 - In stimulant contraindicated (exposed) patients, a sequence of Atomoxetine followed by no treatment was cost effective compared to no treatment alone (ICER: £12,370)

This analysis was assessed as partially applicable with potentially serious limitations.

- One cost-utility analysis found that Atomoxetine was cost effective compared to no
 treatment at a threshold of £30,000 per QALY gained for treating ADHD in children who
 have failed stimulants, but was not cost effective at a threshold of £20,000 per QALY
 gained (ICER: £21,528). This analysis was assessed as partially applicable with
 potentially serious limitations.
- One cost-utility analysis found that OROS MPH was cost effective compared to IR-MPH for treating ADHD in children with sub optimal symptom control from IR-MPH because of incorrect medication intake (ICER: £10,161). This analysis was assessed as partially applicable with potentially serious limitations.
- One cost-utility analysis found that for treating ADHD in children;
 - OROS MPH was cost effective compared to IR-MPH in children with sub optimal symptom control from IR-MPH because of poor compliance (ICER: £1,879).
 - Medikinet CR/Equasym XL was dominant (less costly and more effective) compared to IR-MPH in children with sub optimal symptom control from IR-MPH because of poor compliance

This analysis was assessed as partially applicable with potentially serious limitations.

- One cost-utility analysis found that OROS MPH was dominant compared to IR-MPH for treating ADHD in children with sub optimal symptom control from IR-MPH because of incorrect medication intake. This analysis was assessed as partially applicable with very serious limitations.
- One cost-utility analysis found that Guanfacine extended release (GXR) + long-acting stimulant was cost effective compared with long-acting stimulant monotherapy for treating ADHD in children who are partial responders to long acting stimulants (ICER: £13,321). This analysis was assessed as partially applicable with potentially serious limitations.
- One-cost-utility analysis found that Lisdexamfetamine was cost effective compared to Atomoxetine for treating ADHD in children who had an inadequate response to methylphenidate (ICER: £1,586). This analysis was assessed as directly applicable with potentially serious limitations.

1.3 The committee's discussion of the evidence for pharmacological efficacy

This review should be read alongside Evidence reports; D: Safety of pharmacological treatment and F: Combination treatment. See evidence report F for the committee's discussion on when to decide on which treatment approach to take (pharmacological or non-pharmacological).

1.3.1 Interpreting the evidence

1.3.1.1 The outcomes that matter most

The committee considered quality of life, ADHD symptoms, CGI assessment of response and serious adverse events to be critical outcomes. ADHD symptoms were separately considered as total, hyperactivity and inattention subscales. The committee did not prioritise any one subscale. ADHD symptoms were separately considered when reported by self, parent, teacher and investigator. The committee considered that all had their merit but that symptoms reported by teacher or investigator were likely to be the most objective assessment of effect because even if the trials were blinded, parents might have been aware of the drug or placebo status, given the effect profile of some of the stimulant medication used for ADHD.

The committee considered intervention related discontinuations, serious adverse events, behavioural/functional measures, emotional dysregulation and academic outcomes to be important outcomes.

The committee recognised the importance of evaluating in detail the adverse events reported for pharmacological treatments and evidence report D explores further the potential impacts of the short and long term adverse effects of pharmacological interventions. All the outcomes in the adverse effects review were considered to be critical for supporting decision making about drug choice and initiating treatment. The outcomes were; total number of participants with an adverse event, all-cause mortality, suicide or suicidal ideation, cardiac mortality, cardiac events including tachycardia/palpitations (defined by >/120bpm) or systolic or diastolic blood pressure changes, substance misuse, abnormal growth (height and weight), increase in seizures in people with epilepsy, psychotic symptoms, disturbed sleep, liver damage, increased tics, tremors congenital defects amongst people who are pregnant, sexual dysfunction.

1.3.1.2 The quality of the evidence

The quality of the evidence for this review ranged widely between age groups and individual medications. The majority of the evidence was moderate or low quality for the more commonly prescribed medications (for example methylphenidate, atomoxetine) whereas for the less commonly prescribed medications (for example clonidine, risperidone) the quality of evidence was predominantly low or very low quality.

In children under the age of 5 there was very little evidence (only comparisons between methylphenidate and placebo, methylphenidate and risperidone and risperidone and placebo) and the majority of it was low or very low quality. There was a greater breadth of evidence in children aged 5 to 18 and adults although the majority of comparisons were between drugs and placebo, there was little in the way of large or high quality studies directly comparing different drugs.

Studies rarely reported quality of life or functional measures but frequently just ADHD symptoms. The committee noted that these were often reported by the people taking the

drugs themselves (if adults) or parents who, even if the trials were blinded, might have been aware of the drug or placebo status, given the effect profile of some of the stimulant medication used for ADHD. Some studies did use teacher reports who were less likely to be aware.

1.3.1.3 Benefits and harms

Treatment approach

Evidence report F: Combination treatment evaluates the evidence comparing pharmacological and non-pharmacological treatments and the combination of treatment approaches. The 'committee's discussion on the evidence' section in evidence report F sets out the committee's reasons for treatment approach for the different age groups. The review in this report focuses on medication choices.

Medication choice

As undertaking a network meta analysis was not possible to combine all the clinical data in any of the age groups (see the methodology chapter for further details), the committee had the difficult task of evaluating the different pairwise comparisons presented to them and trying to draw conclusions on both the direct but also indirect relationships between drug treatments. In terms of the pathway of drugs that were recommended for all the age groups the committee agreed that stimulants are effective against placebo, and in clinical practice are the most commonly used ADHD treatment and are favoured because of their fast acting nature.

The short term adverse effects of ADHD drugs are well known and this was reflected in the evidence identified in this review and in Evidence report D. A lot of people taking ADHD medication do report short term adverse effects (for example, sleep difficulties and weight loss) that can be troublesome and impact on adherence to treatment. Careful initiation and titration of medication is important to address these issues. Although adverse effects are commonly reported the drugs reported here appear to be safe at least in the short term with very few serious adverse events reported. There is a lack of information on the long term use of medication for ADHD and particular there are concerns about the long term impact of stimulants on children and young people's growth.

In summary, the evidence on adverse events is lacking; the quality of the evidence is mostly short term and of low quality, there is lack of good quality long term data and there is a scarcity of trials comparing drugs. The committee noted that when comparing the adverse events of the different drugs there is an absence of evidence and this is not evidence of the equivalence of the adverse events (or an absence of events) across the treatments. The committee based the treatment recommendations on the limited evidence base, their experience of the benefits and harms of treatment and through consensus.

Formulation choice

There are short and long acting formulations of stimulants. There are many circumstances to consider when deciding whether a short or long acting formulation of methylphenidate is used. From the experience of the committee; most clinicians would tend to use the long acting formulation in school children but may titrate with short acting to assess adverse effects and often a mix of short and long acting is used according to the person's needs. A direct comparison of the two preparations did not show any differences in effectiveness or adverse effects. A modified release formulation can provide more stability in symptom control throughout the day, and also can help prevent the stigma associated with ADHD compared to if children have to take multiple tablets per day necessitating going to the 'office' in front of peers for example. Therefore there may be a wider impact on quality of life than only through control of symptoms. For these reasons the committee stated in the recommendation that stimulants in either formulation can be offered.

1.3.1.3.1 Children under the age of 5

The committee agreed that there was insufficient evidence to justify routine use of medication in this age group. The committee discussed at length the appropriateness of recommending stimulants for very young children. The committee noted that there is a very high non acceptance of pharmacological treatments in the under 5 years age group and this is reflected in the high dropout rates in some of the studies. The committee were aware of concerns about the impact of stimulants on the growth and development of young children, particularly the theoretical concern related to the impact of methylphenidate on the growing brain; however, they did not find any evidence that reflected this concern. The committee also acknowledged other reports of the positive effect long term impact of stimulants on the brain. Drawing on their experience the committee discussed how untreated ADHD could have long lasting negative impacts on a child's life.

Taking into account the uncertainty around the evidence in this population the committee agreed that if ADHD symptoms are having a persistent significant impairment across domains after non-pharmacological approaches have been implemented and reviewed it is then only in this context that medication should be considered, The committee were clear that this would be very unusual in this age group and should only be considered having carefully reviewed the diagnosis and other options. The committee reinforced this with a recommendation that emphasised medication should only be considered in the context of an ADHD service with specialist experience of young children.

1.3.1.3.2 Children aged 5 years and over and young people

There is a larger evidence base in this age group compared to children aged under 5 and this shows a benefit of medication compared to placebo. As outlined above the short term adverse effects of medication are well known and can be managed with the careful initiation and titration of a drug. The committee acknowledged and discussed in detail the concerns about recommending medication for ADHD symptoms in children and young people. The committee were aware of concerns about the impact of stimulants on the growth and development of children, particularly the theoretical concern related to the impact of methylphenidate on the growing brain; however, they did not find any evidence that reflected this concern, the committee also acknowledged other reports of the positive effect long term impact of stimulants on the brain.

Drawing on their experience the committee discussed how the impact of unrecognised and untreated ADHD can be serious and far reaching. People report negative impacts on academic achievement, commonly underachieving at school, poorer social relationships and participation in life activities both leisure and work. People with ADHD are over represented in criminal justice systems, have more physical accidents including with cars and have a higher risk of addictive behaviour with resultant impact.

Taking into account the evidence about the effectiveness of medication, the known impacts of adverse events and the concerns about growth in children the committee recommended that ADHD group support for parents and carers and environmental modifications should be the first line of treatment. If a child or young person is still experiencing persistent impairment in at least one domain then they should be offered medication having carefully reviewed the diagnosis and undertaken baseline assessments and with regular reviews.

1.3.1.3.3 Medication choices for children aged 5 to 18 and adults

The committee noted that the drugs that showed a most convincing clinically important benefit from the evidence in this review were methylphenidate, atomoxetine, lisdexamfetamine, dexamfetamine and guanfacine. Although other drugs (for example venlafaxine, modafinil), showed benefits for some outcomes, they were generally less consistent, less evident in the teacher/investigator rated outcomes prioritised by the committee and supported by smaller, lower quality trials. The committee therefore chose not to specifically recommend the use of any other medication but instead to advise that any other medication should only be considered in the context of specialist ADHD services.

The committee noted that stimulant medication generally has a faster onset compared to non-stimulant medication. This means that in terms of first line drug treatment, starting with stimulant medication (methylphenidate, in age 5- 18 and lisdexamfetamine or methylphenidate in adults) allows for healthcare professionals to quickly determine if a person is responsive to a first line treatment and move on to other options appropriately. Starting with non-stimulant medication (for example atomoxetine) would result in all people with ADHD undergoing a longer period of titration and waiting to determine if they are responsive to their first medication option.

Lisdexamfetamine is a pro-drug of dexamfetamine, and has a longer effect profile. The committee agreed, based on consensus, that the only situation in which they would recommend dexamfetamine would be when the person has responded very well to lisdexamfetamine but is unable to tolerate its longer effect profile.

The committee noted that of the non-stimulant medication atomoxetine and guanfacine were the non-stimulant drugs that had the largest and most convincing evidence base demonstrating a clinically important benefit. The committee noted that atomoxetine is more widely used currently and that the evidence showing a benefit of atomoxetine compared to placebo was stronger than that showing a benefit of guanfacine compared to placebo. There outcomes showing a clinically important benefit for guanfacine compared to placebo were generally based on parent ratings as opposed to teacher ratings, unlike atomoxetine. There was one trial directly comparing atomoxetine with guanfacine which generally showed a clinically important benefit of guanfacine compared to atomoxetine.

1.3.1.3.4 People with ADHD and co-existing conditions

The committee noted there was no evidence to support deviating from the usual ADHD treatment ADHD pathway in people with ADHD and co-existing conditions (for example, anxiety disorder, tic disorder or autism spectrum disorder). The exceptions were people who misused substances and people who are experiencing an acute psychotic or manic episode. Historically clinicians have been hesitant to use stimulant medication in people with co-existing conditions, such as anxiety disorder, tic disorder and autism spectrum disorder, for fears of worsening their co-existing conditions. However there was no evidence identified in this review or the pharmacological adverse effects review to support this. It was noted there was a dearth of evidence evaluating the impact of ADHD treatments on people with co-morbidities, either the groups were not distinguished within the analysis or these groups had been excluded from the trial. The committee's consensus view was that healthcare professionals should consider the same medication choices for these populations, although they should consider the individual circumstances and have slower dose titration and more frequent monitoring.

The committee agreed that prescribing stimulant medication to people with ADHD with a history of/at risk of stimulant misuse or stimulant diversion is challenging. The committee recommended that healthcare professionals are generally cautious about prescribing stimulant medication in this context, although it should not be an absolute contraindication.

Healthcare professionals should also consider if less readily abused forms of stimulants (e.g. modified release) or non-stimulant medication (e.g. atomoxetine or guanfacine) may be a better option for these people.

The committee discussed, based on their own experience the treatment of people who are currently experiencing an acute psychotic or manic episode. The GC noted that healthcare professionals should not treat ADHD symptoms in someone who is acutely psychotic and that management of the acute condition should take precedent. New ADHD medication should not be started in this context and any existing ADHD medication should be stopped until the acute psychotic or manic episode has resolved.

1.3.2 Cost effectiveness and resource use

One economic evaluation was included from the previous guideline (King 2006). This was a Health Technology Assessment including an original economic model looking at different 3 treatment strategies, with clinical effect based on a Network Meta-Analysis, for a child population. This is partially applicable because of the population as it includes some studies in the network meta-analysis that were only in a responder group. Limitations include no dependence assumed between different drugs in the sequence, and only a small sample of clinical evidence was used. The results of this are discussed below when talking about dexamfetamine specifically 5 studies that were previously included in the last guideline were selectively excluded because of reasons including; prior to the date cut-off, outcomes used, and perspective.

Three new economic evaluations were identified for this question (two in children and one in adults), but only some of the subgroups included in the children studies fulfil the population criteria for this question.

Cottrell 2008 used a decision model to compare an algorithm with atomoxetine as first line treatment versus an algorithm of standard treatment (the same sequence without atomoxetine) in different child subgroup populations (included for this question are those who are stimulant naïve, or stimulant contraindicated (naïve)). The other subgroups of patients who have tried and failed stimulants or could not tolerate them are included in the sequencing question. The study found that the interventions in each subgroup of the atomoxetine algorithms were cost effective compared to the comparator algorithms. This study was rated as partially applicable because although it was a UK study, it does not use EQ-5D and valuations of the states are based on parents not the general public. It has potentially serious limitations which include; a potential conflict of interest as it is funded by the makers of atomoxetine, methods were sometimes unclear, the effectiveness data is based on some clinical data that has been excluded for this question, and no adverse event costs or other resource use costs included.

The second child study (Hong 2009) adapted the model from the UK study to a Spanish context, however it compared sequences of atomoxetine as first line versus atomoxetine as second line (and did not include dexamfetamine in the sequence). Therefore the interventions were different, and it only looked at some of the subgroups that the UK paper looked at (again only some of which are included in this review; stimulant naïve patients, and stimulant naïve patients with contraindications), therefore the models were thought to be sufficiently different to be included as separate studies. Note that although these studies compare sequences in different ways, they are both essentially looking at which drug you should start with. This study found that the intervention sequences were not cost effective. This is most likely due to the higher european prices of the drugs. This study was also rated as being partially applicable with potentially serious limitations as it is an update of the Cottrell study and therefore has some of the same limitations.

The single study identified in adults (Zimovetz 2017) used a decision model to compare Lisdexamfetamine (LDX) with Atomoxetine (ATX) and extended release Methylphenidate

(ER-MPH). This study found that LDX dominated both ATX and ER-MPH. This study was rated as directly applicable because it was from a UK NHS perspective and used EQ-5D data for QALYs. It has very serious limitations such as a potential conflict of interest as it is funded by the makers of a LDX product, also no additional treatment was assumed following non response/discontinuation. It conducted a network meta-analysis for treatment effect and discontinuations and some studies in their NMA were not included in the guideline clinical review. As the results particularly of the LDX vs MPH comparison were very close together in terms of outcomes (cost difference of £9) then changes to the model may well change the conclusions. Therefore cost effectiveness of LDX vs MPH or ATX is potentially uncertain.

Costs of the interventions identified from the clinical review and the main drugs used were presented. Modified release preparations of methylphenidate are more expensive than the short acting version. Other drugs that are more expensive are guanfacine, atomoxetine, dexamfetamine, and lisdexamfetamine. The stimulants and atomoxetine are the main drugs used for ADHD. Guanfacine is relatively new and only licensed for children who are not suitable for stimulants.

It had become apparent during discussions that one drug in particular had drastically increased in price since the previous guideline – dexamfetamine. Costing the dexamfetamine dose used in King 2006 showed that this has increased in price by over 800%. Two included economic evaluations that included this drug as part of the sequence were King 2006 and Cottrell 2008. As this information is likely to impact the cost effectiveness of the interventions, the health economist replicated the King 2006 model by updating only the drug prices as an informal exercise to see what this impact might be. This confirmed that the most cost effective strategy was now Methylphenidate IR – Atomoxetine – Dexamfetamine – No treatment, rather than the base case result from the study of; Dexamfetamine – Methylphenidate IR – Atomoxetine – No treatment. The increased price of Dexamfetamine means it is no longer cost effective first or second line even though it has a higher response rate and fewer withdrawals than the other drugs. The increased cost is outweighing the additional benefit.

With regards to the Cottrell study that also includes dexamfetamine in its sequences, this was more difficult to replicate form the paper as it was a markov model and the paper wasn't clear enough about the model structure. We can however make assumptions about what the impact of a price change of this drug would be; The intervention arm for each subgroup always had atomoxetine first followed by other treatments, and the comparator sequence was the same sequence but without atomoxetine. Because of this, dexamfetamine will always be closer to the front of the sequence in the comparator arm. Meaning that in the comparator arm, more people will be on dexamfetamine because you only go on to the next treatment if you fail the previous one. Therefore a dexamfetamine price increase will increase the total cost of the comparator arm more than the total cost of the intervention arm, therefore making the incremental cost smaller and the intervention arm more cost effective. It may even make the intervention cost saving.

As well as the interventions themselves, other resource should be considered such as appointments with staff including GPs, psychiatrists, and paediatricians. Some interventions already used in current practice such as atomoxetine are slow to act compared to stimulants, and it can take weeks for any improvement to be seen. This implies that atomoxetine may have more infrequent monitoring in the initial phase compared to stimulants because of the duration of action. Adverse events also need to be monitored which affect resource use.

If UK evidence is prioritised higher weight would be given to King 2006, Cottrell 2008, and Zimovetz 2017. The first two studies tell us that different sequences are cost effective that still involve the 3 main drugs - atomoxetine, dexamfetamine (or lisdexamfetamine, that has the same active component), and methylphenidate, and the study in adults informs that lisdexamfetamine could be more cost effective than atomoxetine and extended release methylphenidate. Overall a mixed picture, but these are the 3 that have been recommended

previously and remain at the top of the treatment algorithms in this update. Sequences of treatment are discussed in more detail below.

1.3.2.1.1 Cost effectiveness and resource use for children under the age of 5

See the non-pharmacological review and rationale for more information about these recommendations.

For pre-school children, drug treatment was previously not recommended. The GC discussed that there are some cases where a pre-school child's ADHD could be particularly severe that drug treatment might be initiated. The GC therefore agreed that they would add a caveat to make clear that only after parent training has been unsuccessful (if still causing severe impairment) should a tertiary care specialist be contacted for further opinion on the initiation of drugs.

It was also discussed how the age range for pre-school children should be defined more specifically, and this was agreed to be under the age of 5. Aged 5 and over would be school aged children. This may have resource implications if traditionally school age was defined as 6 and above in the previous guideline. The clinical studies included for pre-school children go up to the age of, and including, 6 years old. If the threshold for treatment with medication is being lowered then this could mean there may now be additional children that could be using interventions for ADHD, which would have a resource impact. It is however largely practice that as school age in England is 5 years old that most practice is to use medication in children aged 5 and above if appropriate.

1.3.2.1.2 Cost effectiveness and resource use for children aged 5 to 18

Taking all of this information alongside the economic evidence;

The study on adults showed that LDX was cost effective compared to atomoxetine or extended release methylphenidate. Assuming this could be extrapolated to a child population, and taken together with the clinical evidence on the effectiveness of stimulants led the committee to consider that lisdexamfetamine should also be a first line option alongside methylphenidate preparations but recognised that the licensing status of the drugs prevented this. If stimulants cannot be tolerated or trials of methylphenidate and LDX have not worked (including trying higher doses) then the next line of drug treatment was decided as atomoxetine or guanfacine (in children only). UK economic evaluations showed that; atomoxetine was cost effective first line (Cottrell study), and also second line (following IR-MPH – King study), and as mentioned above not cost effective compared to lisdexamfetamine.

All of this is a mixed picture, but again taking it together with the clinical evidence that atomoxetine is no better than methylphenidate, is more expensive and takes longer to work led the committee to recommend atomoxetine after stimulants in the ordering of treatments. Guanfacine was not available at the time of the previous guideline. Clinical evidence was identified to show that quanfacine and extended release quanfacine (only extended release guanfacine is listed in the BNF at this time and licensed for children) had clinical benefit compared to placebo. One large clinical study found that quanfacine had a clinical benefit compared to atomoxetine but the committee noted the greater number of studies about atomoxetine than guanfacine and they were of higher quality. Members of the committee agreed there was currently more clinical experience with atomoxetine than guanfacine. No economic evidence was found for quanfacine in this guestion. However the further down the treatment pathway we go the smaller the population that will be using those treatments because it is only those people who cannot tolerate or do not respond to the previous treatments in the sequence. At this point if someone has failed the treatments thus far (at least one stimulant and one non-stimulant), anything else should only be prescribed in the context of tertiary services or at minimum a second opinion should be obtained from a healthcare professional with specialist knowledge of ADHD.

For most subgroups of people with ADHD and a co-existing condition, the sequence is the same, although there are exceptions where the committee wanted to alter the sequence depending on the co-morbidity or risk factors such as risk of misuse. These were consensus based recommendations.

The committee consensus was that drug treatment would currently be offered to school age children as it is considered to be more effective than no treatment as demonstrated by the clinical review. And also as demonstrated by some of the cost effectiveness evidence (e.g. the sequence from Cottrell that compared atomoxetine followed by no treatment versus no treatment which had an ICER of under £12,000 per QALY). A discussion on pharmacological treatment versus other treatments (e.g. non-pharmacological) can be found in the combination review.

It is accepted that there is a lack of longer term safety data on pharmacological treatments. Economic evaluations included adverse events or discontinuations, but these tend to be short term events. These may have a longer term cost or quality of life impact dependent on what these longer term adverse events might be, which could impact cost effectiveness. Recommendations made in the adverse events review ensure that people with ADHD are regularly followed up and monitored in order to ensure that the treatment the patient is taking is the right choice for them.

Although offering medication to children aged over 5's years and young people is generally already current practice, the previous guideline separated those with moderate impairment from those with severe impairment, and drug treatment was only offered first line to those with severe impairment. It was not possible in this update to divide the populations by severity. The committee recommended offering medication to children and young people over 5 years old if their ADHD symptoms are having a persistent significant impairment on at least one domain of their everyday life even after environmental modifications. This may include some people who were previously categorised as being of moderate severity from the classification of the previous guideline. There is difficulty in practice in defining the severity of ADHD and an element of clinician judgement is needed. The opinion of the committee was although this may mean more people could receive drugs than the previous guideline, in practice the help-seeking population are likely to be mostly made up of children who meet the criteria for more severe ADHD rather than moderate. In addition, by definition ADHD (whether mild, moderate, or severe) involves impairment, and thus by using the definition 'persistent significant impairment' in the recommendation, and stating that medication should also only be offered after ADHD support and environmental modifications have been implemented and reviewed, suggests that medication would only be offered to those with more severe enduring impairment. Hence overall the committee did not feel that there would be a significant impact on practice in terms of the overall population being prescribed medication.

1.3.2.1.3 Cost effectiveness and resource use for adults aged over 18

The pathway begins the same as for children by recommending stimulants as first line, for adults this is either methylphenidate or lisdexamfetamine as the committee consensus was that the clinical evidence supports either and offering a choice is more helpful in practice. As mentioned previously, one economic evaluation for adults was identified comparing lisdexamfetamine to extended release methylphenidate and atomoxetine, and found that lisdexamfetamine was likely to be dominant. The clinical review found that both formulations of methylphenidate were effective compared to placebo. Lisdexamfetamine was also found to have benefit compared to placebo. There weren't as many direct comparisons of different drugs for adults however as there were for children.

Dexamfetamine was again placed after lisdexamfetamine. This was mainly due to the increase in price of the drug since the previous guideline. As lisdexamfetamine is a prodrug of dexamfetamine, it has a longer effect profile so can avoid someone taking multiple doses per day. This can help reduce stigma associated with ADHD when multiple doses have to be

taken throughout the day. Lisdexamfetamine is also a fairly new drug not available at the time of the last guideline. For adults in particular there is a much larger price difference between dexamafetamine and lisdexamfetamine because much higher doses of dexamfetamine are taken for adults which is driving its higher price, and as more than one tablet a day is taken the number of tablets needed per day means more tablets are required overall.

The licensing around some of the drugs was also a factor in determining their placement in the pathway. Atomoxetine for example is only licensed in adults if they had childhood symptoms. Therefore atomoxetine was a second line treatment for adults, followed by a referral to tertiary services before guanfacine could be prescribed in adults because it is not licensed for adults.

The wording of the recommendation was altered to ensure that those receiving drugs will be those for whom their ADHD has a significant impact on at least one domain of their everyday life after environmental modifications. The opinion of the committee was that not all adults with ADHD (those considered moderate or severe from the last guideline) currently receive drug treatment, and so there is unlikely to be a resource impact from this recommendation.

1.3.2.1.4 Cost effectiveness and resource use summary

The sequences of drugs involved had to be based on a number of different factors; the clinical evidence, the economic evidence, cost considerations, side effect profiles, consensus, and it was challenging to bring all the information together when faced with lots of pairwise comparisons and models comparing different sequences and have to make indirect comparisons between treatments. There is uncertainty as to which sequence of drugs is the most cost effective because some of the economic evidence identified is conflicting. It is also important to remember that there is a distinction between the continuous outcomes that the clinical review is using for decision making, and the outcomes that tend to be used in models which are dichotomous outcomes. Ideally a network meta-analysis using the clinical evidence could have informed an economic model but there is data lacking on specific sequences of treatment that would be needed for dependent probabilities of response.

1.3.3 Other factors the committee took into account

Alongside the recommendations on medication and throughout the guideline the committee have emphasised the importance of having a good relationship with the person with ADHD (or their parents and carers) and making treatment decisions together with as much information as possible. It is important that anyone that receives medication is closely and carefully monitored. The committee agreed that effective strategies for reviewing treatment, monitoring behavioural response and managing adverse events were critical when deciding on and continuing with treatment options and improving adherence to treatment in people with ADHD. The committee acknowledged the variation in the implementation in follow up and monitoring across the UK. They referred to the recommendations from the original guideline that recommended shared care arrangements with primary care. Some of the committee noted that in their experience specialist nurses undertook this role.

1.4 The committee's discussion of the evidence for sequencing pharmacological treatment

1.4.1 Interpreting the evidence

1.4.1.1 The outcomes that matter most

The committee considered quality of life, ADHD symptoms and CGI assessment of response to be critical outcomes. ADHD symptoms were separately considered as total, hyperactivity and inattention subscales. The committee did not prioritise any one subscale. ADHD symptoms were separately considered when reported by self, parent, teacher and investigator. The committee considered that all had their merit but that symptoms reported by teacher or investigator were likely to be the most objective assessment of effect.

The committee considered intervention related discontinuations, serious adverse events, behavioural/functional measures, emotional dysregulation and academic outcomes to be important outcomes.

1.4.1.2 The quality of the evidence

Most outcomes were graded as low or very low quality. The downgrades tended to be for a combination of risk of bias and imprecision. Risk of bias was assessed as high or very high for a number of reasons though most commonly due to incomplete reporting of blinding methodology utilised in the study. The other influential risk of bias domains were selection of participants, and incomplete outcome data. Imprecision was serious for over ninety per cent of the outcomes.

Some treatment comparisons had outcomes of higher quality; lisdexamfetamine, dimesylate versus atomoxetine had some outcomes considered to be of moderate quality. Risperidone versus placebo had some outcomes considered to be of moderate quality and one of high quality.

There were 24 specific treatments and additionally six separate classes (for example SSRIs) of treatments detailed in the protocol. There were zero randomised controlled trials (RCTs) in the pre-school children strata, six RCTs included in the children and young people strata and one RCT in the adults strata. There were many treatments or combinations of treatments combined with additionally previously received medication for ADHD to which participants were intolerant or non-responsive not covered in these included trials.

The committee noted that there was only a single very small trial assessing the impact of combined methylphenidate and atomoxetine, reporting very low quality outcomes. This was highlighted as an area where further research would be important.

1.4.1.3 Benefits and harms

1.4.1.3.1 Children under the age of 5

In addition to the scarcity of evidence on anything other than methylphenidate no sequencing evidence was found in this age stratum. The committee did not make specific recommendations on the sequence of medication to use in this group as they considered it to be uncommon that medication was used in this age group and recommended it should only be done after seeking expert advice.

1.4.1.3.2 Children and young people aged 5 to 18

Methylphenidate versus placebo augmented on top of previous atomoxetine treatment. No clinical difference was found in terms of discontinuation of treatment due to adverse events or adverse events leading to hospitalisation/death/disability.

Guanfacine in the morning or evening versus placebo augmented on top of previous stimulant treatment. Both morning and evening administration of guanfacine showed no clinical difference in terms of ADHD symptoms and early discontinuation of treatment due to adverse events. There was a clinical benefit for guanfacine morning/evening in terms of the CGI-I score and a clinical harm for guanfacine morning/evening in terms of adverse events leading to hospitalisation/death/disability.

Lisdexamfetamine dimesylate versus atomoxetine where previous methylphenidate treatment was stopped. There was a clinical benefit for ADHD symptoms (investigator rated), ADHD symptoms hyperactivity/impulsivity subscale (investigator rated), ADHD symptoms inattentiveness subscale (investigator rated), Weiss Functional Impairment Rating Scale - Parent Report, and CGI-S improvement. There was no clinical difference in terms of discontinued treatment due to adverse event or adverse events leading to hospitalisation/death/disability.

Risperidone versus placebo where previous methylphenidate treatment was continued. There was a clinical benefit for risperidone in terms of ADHD severity (parent rating) and the corresponding inattention, hyperactivity and impulsivity subscales. This was fairly well matched in the ADHD severity (teacher rating) where there was a clinical benefit for risperidone in terms of overall severity and for impulsivity and inattention subscales. However there was a clinical harm for risperidone for the hyperactivity subscale (teacher rating). There was a clinical benefit for risperidone in the oppositional defiant disorder (ODD) DSM-IV (parent rating), Peer Conflict Scale (parent rating), conduct disorder (CD) DSM-IV (parent rating). There was no clinical difference in terms of ODD DSM-IV (teacher rating), Peer Conflict Scale (teacher rating), CD DSM-IV (teacher rating).

Lisdexamfetamine dimesylate versus placebo where previous methylphenidate treatment was stopped. A clinical benefit was found for lisdexamfetamine dimesylate for clinical response and no clinical difference for adverse events leading to hospitalisation/death/disability.

Clonidine versus placebo where previous stimulant treatment continued. There was a clinical benefit for clonidine for ADHD symptoms (investigator rated) and both inattention and hyperactivity/impulsivity subscales. There was no clinical difference for CGI-I and discontinued treatment due to TEAE.

1.4.1.3.3 Adults over 18

Guanfacine versus placebo where previous CNS stimulant treatment continued. No clinical difference was found for ADHD symptoms or adverse events leading to hospitalisation/death/disabilities.

1.4.1.3.4 Summary

The committee considered that the body of evidence in general did not support the use of combined therapies other than in the very specific situations outlined in the recommendations for risperidone. The majority of the sequencing trials included in this review were smaller and varied greatly; this meant they couldn't be combined to increase power. As a whole the evidence was of lower quality than the trials assessing the effectiveness of medication, they also predominantly compared adding/substituting with a new medication and not adding/substituting with placebo. Therefore the committee broadly based their recommendations around the sequence of medication on the body of efficacy evidence in the general pharmacological efficacy review.

The committee discussed how long to wait to determine whether or not treatment was successful. Different medications have different expected times to onset of effect and may also require titration to an optimal tolerated dose. The committee suggested 6 weeks as a starting point at which point they would hope to see some benefits, in ADHD symptoms even if not yet in terms of overall impact, from effective medication. A shorter time point may not insure that people have a truly adequate trial of medication but a longer time point would risk leaving people on ineffective medication for a prolonged period. The choice of 6 weeks was a consensus recommendation based on the committee's experience and not on evidence identified in these reviews. The committee also noted that the expected time to efficacy may vary depending on the circumstances of an individual being treated (for example if trial period is occurring during a particularly challenging period of their personal or work life).

1.4.2 Cost effectiveness and resource use

Seven economic evaluations (cost utility analyses) were identified for this review question. All were in children. Two of these have already been included in the effectiveness of pharmacological treatments review, however particular subgroups are included here because they were considered to be subgroups that had previously been exposed to stimulant medication and either failed or could not tolerate it. The populations included here from Cottrell 2008 are; stimulant failed patients, stimulant averse (exposed) patients, and stimulant contraindicated (exposed) patients. This compared algorithms with atomoxetine first line with algorithms that did not include atomoxetine, in a 1 year markov model, and found that the intervention arms (that included atomoxetine as first line) were cost effective for all subgroups. The study was rated as partially applicable because it was a UK study with an NHS cost perspective. However it does not use EQ-5D and valuations of the states are based on parents not the general public. It has potentially serious limitations with reasons including; it has a potential conflict of interest, methods were sometimes unclear, effect was based on some data that has been excluded for this question and no adverse event costs or other resource use costs were included.

Hong 2009 was also included in the pharmacological effectiveness review, and one subgroup of stimulant failed patients is included in this review. This is a Spanish adaptation of the Cottrell study, and the intervention compares atomoxetine with no treatment. Atomoxetine was not found to be cost effective here, and this is most likely because of the higher price of the drug compared to the Cottrell study. This study is also partially applicable and with potentially serious limitations, for similar reasons to Cottrell because they are based on the same data.

Three studies compare types of extended release methylphenidate with immediate release methylphenidate in children who are responding sub-optimally to immediate release methylphenidate because of inadequate medication intake. Faber 2008 was a Markov model with a 10 year time horizon. The markov model is preceded by a 2 month primary phase. Patients going into the primary phase are youths with sub optimal symptom control from methylphenidate immediate release, but from this group only those who are responding to immediate release methylphenidate but the treatment is suboptimal due to inefficient

exposure because of the multiple daily administration are required go into the markov phase. Staying on IR MPH is then compared to optimal response with OROS MPH (a type of extended release MPH). There are 4 states in each arm (not the same for both arms). The study found OROS MPH to be cost effective. This was rated as partially applicable because it is a non UK study, it uses different but similar discount rates to NICE, and does not use EQ-5D and utilities are not from the public. It has potentially serious limitations such as a potential conflict of interest, a lot of assumptions/inputs from a panel of experts and limited data. Van der Schans 2015 is an updated version of the Faber model using slightly different health states and inputs. It also compares different versions of modified release methylphenidate (OROS MPH, or Medikinet CR/Equasym XL (these two interventions were grouped together)). This study found that MPH OROS was cost effective versus immediate release MPH, but that Medikinet/Equasym was dominant versus immediate release MPH. The Medikinet/ Equasym comparator is dominant overall because it is cheaper than MPH OROS and has the same QALYs. The applicability and quality rating given to the study was the same as for Faber 2008. The final of these three studies was Schawo 2015. This was again based on Faber but some structural aspects of the model were slightly different such as a 12 year time horizon and different assumptions about health states. Schawo found that OROS MPH was dominant. This study was also partially applicable with very serious limitations because it makes the most assumptions of the three. The three studies comparing extended release methylphenidate to immediate release have a range of results, although they are all pointing in the same direction, and this is most likely because of a number of structural and data differences in the three models.

Lachaine 2016 is a Canadian study that used a 1 year markov model to compare adding guanfacine extended release onto a long-acting stimulant versus long-acting stimulants alone in children who are only partially responding to the stimulant. This study showed that the addition of guanfacine was cost effective, and was assessed as partially applicable because of the healthcare system with potentially serious limitations as it is only based on a single short term trial and has a conflict of interest as the funders make guanfacine.

The final study was a UK study that used a 1 year decision tree to compare lisdexamfetamine with atomoxetine in children who had an inadequate response to methylphenidate. The study found that lisdexamfetamine was cost effective compared to atomoxetine, and was rated as directly applicable because it is UK, and had potentially serious limitations because similarly to the other studies it is funded by the makers of the intervention and is based on a single short term trial.

No evidence was found in adults.

In summary of the evidence, there is conflicting evidence about atomoxetine, as UK evidence found an algorithm including atomoxetine first line is cost effective, but not when a single line of treatment of atomoxetine is compared to lisdexamfetamine. Extended release methylphenidate versus immediate release in patients with suboptimal response to immediate release methylphenidate was found to be cost effective or dominant. However as they are the same drug, then extended release methylphenidate is essentially only solving the issue of compliance, and if patients were compliant to immediate release methylphenidate then they would be just as effective and immediate release methylphenidate is less costly. A study on guanfacine, although not from the UK, found that it is a cost effective addition. It is important to bear in mind though that augmenting existing treatment with another drug means that the costs of two drugs will apply, and the committee agreed that there was not enough clinical and economic evidence to say that two treatments together might be better than one.

In summary it is difficult to draw conclusions; although there is some UK evidence showing that atomoxetine first line is cost effective (in people who have tried stimulants), there is also have evidence saying that lisdexamfetamine is cost effective compared to atomoxetine in children who are partially responding to methylphenidate (and clinical evidence supports this

also). Hence in people who may have tried stimulants before and either cannot tolerate or have failed them, the committee agreed that lisdexamfetamine and atomoxetine are likely to be choices that might be tried next in the pathway. There is no economic evidence directly comparing guanfacine with other treatments, only the Lachaine study which looked at guanfacine as an adjunct to stimulant treatment (versus stimulant treatment alone). More discussion around how the order of the drug treatments in the pathway was decided can be found in the pharmacological effectiveness rationale section above.

References

- A 14-month randomized clinical trial of treatment strategies for attentiondeficit/hyperactivity disorder. The MTA Cooperative Group. Multimodal Treatment Study of Children with ADHD. Archives of General Psychiatry. 1999; 56(12):1073-86
- 2. Abbasi SH, Heidari S, Mohammadi MR, Tabrizi M, Ghaleiha A, Akhondzadeh S. Acetyl-L-carnitine as an adjunctive therapy in the treatment of attention-deficit/hyperactivity disorder in children and adolescents: a placebo-controlled trial. Child Psychiatry and Human Development. 2011; 42(3):367-75
- 3. Abikoff H, Nissley-Tsiopinis J, Gallagher R, Zambenedetti M, Seyffert M, Boorady R et al. Effects of MPH-OROS on the organizational, time management, and planning behaviors of children with ADHD. Journal of the American Academy of Child and Adolescent Psychiatry. 2009; 48(2):166-175
- 4. Abikoff HB, Vitiello B, Riddle MA, Cunningham C, Greenhill LL, Swanson JM et al. Methylphenidate effects on functional outcomes in the preschoolers with attention-deficit/hyperactivity disorder treatment study (PATS). Journal of Child and Adolescent Psychopharmacology. 2007; 17(5):581-592
- 5. Adler L, Tanaka Y, Williams D, Trzepacz PT, Goto T, Allen AJ et al. Executive function in adults with attention-deficit/hyperactivity disorder during treatment with atomoxetine in a randomized, placebo-controlled, withdrawal study. Journal of Clinical Psychopharmacology. 2014; 34(4):461-6
- 6. Adler LA, Alperin S, Leon T, Faraone S. Clinical effects of lisdexamfetamine and mixed amphetamine salts immediate release in adult ADHD: results of a crossover design clinical trial. Postgraduate Medicine. 2014; 126(5):17-24
- 7. Adler LA, Clemow DB, Williams DW, Durell TM. Atomoxetine effects on executive function as measured by the BRIEF--a in young adults with ADHD: a randomized, double-blind, placebo-controlled study. PloS One. 2014; 9(8):e104175
- 8. Adler LA, Dirks B, Deas P, Raychaudhuri A, Dauphin M, Saylor K et al. Self-reported quality of life in adults with attention-deficit/hyperactivity disorder and executive function impairment treated with lisdexamfetamine dimesylate: a randomized, double-blind, multicenter, placebo-controlled, parallel-group study. BMC Psychiatry. 2013; 13:253
- Adler LA, Dirks B, Deas PF, Raychaudhuri A, Dauphin MR, Lasser RA et al. Lisdexamfetamine dimesylate in adults with attention-deficit/ hyperactivity disorder who report clinically significant impairment in executive function: results from a randomized, double-blind, placebo-controlled study. Journal of Clinical Psychiatry. 2013; 74(7):694-702
- 10. Adler LA, Goodman D, Weisler R, Hamdani M, Roth T. Effect of lisdexamfetamine dimesylate on sleep in adults with attention-deficit/hyperactivity disorder. Behavioral and Brain Functions. 2009; 5:34
- 11. Adler LA, Goodman DW, Kollins SH, Weisler RH, Krishnan S, Zhang Y et al. Double-blind, placebo-controlled study of the efficacy and safety of lisdexamfetamine dimesylate in adults with attention-deficit/hyperactivity disorder. Journal of Clinical Psychiatry. 2008; 69(9):1364-73
- 12. Adler LA, Liebowitz M, Kronenberger W, Qiao M, Rubin R, Hollandbeck M et al. Atomoxetine treatment in adults with attention-deficit/hyperactivity disorder and comorbid social anxiety disorder. Depression and Anxiety. 2009; 26(3):212-221

- 13. Adler LA, Lynch LR, Shaw DM, Wallace SP, Ciranni MA, Briggie AM et al. Medication adherence and symptom reduction in adults treated with mixed amphetamine salts in a randomized crossover study. Postgraduate Medicine. 2011; 123(5):71-9
- 14. Adler LA, Orman C, Starr HL, Silber S, Palumbo J, Cooper K et al. Long-term safety of OROS methylphenidate in adults with attention-deficit/hyperactivity disorder: an open-label, dose-titration, 1-year study. Journal of Clinical Psychopharmacology. 2011; 31(1):108-14
- 15. Adler LA, Solanto M, Escobar R, Lipsius S, Upadhyaya H. Executive functioning outcomes over 6 months of atomoxetine for adults with ADHD: relationship to maintenance of response and relapse over the subsequent 6 months after treatment. Journal of Attention Disorders. 2016; Epublication
- 16. Adler LA, Spencer T, Brown TE, Holdnack J, Saylor K, Schuh K et al. Once-daily atomoxetine for adult attention-deficit/hyperactivity disorder: A 6-month, double-blind trial. Journal of Clinical Psychopharmacology. 2009; 29(1):44-50
- 17. Adler LA, Spencer T, McGough JJ, Hai J, Muniz R. Long-term effectiveness and safety of dexmethylphenidate extended-release capsules in adult ADHD. Journal of Attention Disorders. 2009; 12(5):449-459
- 18. Adler LA, Spencer TJ, Levine LR, Ramsey JL, Tamura R, Kelsey D et al. Functional outcomes in the treatment of adults with ADHD. Journal of Attention Disorders. 2008; 11(6):720-727
- 19. Adler LA, Spencer TJ, Williams DW, Moore RJ, Michelson D. Long-term, open-label safety and efficacy of atomoxetine in adults with ADHD: final report of a 4-year study. Journal of Attention Disorders. 2008; 12(3):248-53
- Adler LA, Weisler RH, Goodman DW, Hamdani M, Niebler GE. Short-term effects of lisdexamfetamine dimesylate on cardiovascular parameters in a 4-week clinical trial in adults with attention-deficit/hyperactivity disorder. Journal of Clinical Psychiatry. 2009; 70(12):1652-61
- 21. Adler LA, Zimmerman B, Starr HL, Silber S, Palumbo J, Orman C et al. Efficacy and safety of OROS methylphenidate in adults with attention-deficit/hyperactivity disorder: A randomized, placebo-controlled, double-blind, parallel group, dose-escalation study. Journal of Clinical Psychopharmacology. 2009; 29(3):239-247
- 22. Adler RH, Herschkowitz N, Minder CE. Homeopathic treatment of children with attention deficit disorder: a randomized, double blind, placebo-controlled crossover trial. H. Frei R. Everts, K.v. Ammon et al. Eur J Pediatr. 2005; 164: 758-767. European Journal of Pediatrics. 2007; 166(5):509
- 23. Agay N, Yechiam E, Carmel Z, Levkovitz Y. Non-specific effects of methylphenidate (Ritalin) on cognitive ability and decision-making of ADHD and healthy adults. Psychopharmacology. 2010; 210(4):511-519
- 24. Agay N, Yechiam E, Carmel Z, Levkovitz Y. Methylphenidate enhances cognitive performance in adults with poor baseline capacities regardless of attention-deficit/hyperactivity disorder diagnosis. Journal of Clinical Psychopharmacology. 2014; 34(2):261-5
- 25. Allen AJ, Kurlan RM, Gilbert DL, Coffey BJ, Linder SL, Lewis DW et al. Atomoxetine treatment in children and adolescents with ADHD and comorbid tic disorders. Neurology. 2005; 65(12):1941-9
- 26. Aman M, Rettiganti M, Nagaraja HN, Hollway JA, McCracken J, McDougle CJ et al. Tolerability, safety, and benefits of risperidone in children and adolescents with

- autism: 21-month follow-up after 8-week placebo-controlled trial. Journal of Child and Adolescent Psychopharmacology. 2015; 25(6):482-493
- 27. Aman MG, Binder C, Turgay A. Risperidone effects in the presence/absence of psychostimulant medicine in children with ADHD, other disruptive behavior disorders, and subaverage IQ. Journal of Child and Adolescent Psychopharmacology. 2004; 14(2):243-54
- 28. Aman MG, Bukstein OG, Gadow KD, Arnold LE, Molina BS, McNamara NK et al. What does risperidone add to parent training and stimulant for severe aggression in child attention-deficit/hyperactivity disorder? Journal of the American Academy of Child and Adolescent Psychiatry. 2014; 53(1):47-60.e1
- 29. Aman MG, Farmer CA, Hollway J, Arnold LE. Treatment of Inattention, overactivity, and impulsiveness in autism spectrum disorders. Child and Adolescent Psychiatric Clinics of North America. 2008; 17(4):713-738
- Aman MG, Hollway JA, Leone S, Masty J, Lindsay R, Nash P et al. Effects of risperidone on cognitive-motor performance and motor movements in chronically medicated children. Research in Developmental Disabilities. 2009; 30(2):386-96
- 31. Aman MG, Kasper W, Manos G, Mathew S, Marcus R, Owen R et al. Line-item analysis of the Aberrant Behavior Checklist: results from two studies of aripiprazole in the treatment of irritability associated with autistic disorder. Journal of Child and Adolescent Psychopharmacology. 2010; 20(5):415-22
- 32. Aman MG, Langworthy KS. Pharmacotherapy for hyperactivity in children with autism and other pervasive developmental disorders. Journal of Autism and Developmental Disorders. 2000; 30(5):451-459
- 33. Aman MG, McDougle CJ, Scahill L, Handen B, Arnold LE, Johnson C et al. Medication and parent training in children with pervasive developmental disorders and serious behavior problems: results from a randomized clinical trial. Journal of the American Academy of Child and Adolescent Psychiatry. 2009; 48(12):1143-54
- 34. Amiri S, Farhang S, Ghoreishizadeh MA, Malek A, Mohammadzadeh S. Double-blind controlled trial of venlafaxine for treatment of adults with attention deficit/hyperactivity disorder. Human Psychopharmacology. 2012; 27(1):76-81
- 35. Amiri S, Mohammadi MR, Mohammadi M, Nouroozinejad GH, Kahbazi M, Akhondzadeh S. Modafinil as a treatment for attention-deficit/hyperactivity disorder in children and adolescents: A double blind, randomized clinical trial. Progress in Neuro-Psychopharmacology and Biological Psychiatry. 2008; 32(1):145-149
- 36. Amiri S, Shafiee-Kandjani AR, Fakhari A, Abdi S, Golmirzaei J, Rafi ZA et al. Psychiatric comorbidities in ADHD children: An Iranian study among primary school students. Archives of Iranian Medicine. 2013; 16(9):513-517
- 37. An L, Cao XH, Cao QJ, Sun L, Yang L, Zou QH et al. Methylphenidate normalizes resting-state brain dysfunction in boys with attention deficit hyperactivity disorder. Neuropsychopharmacology. 2013; 38(7):1287-95
- 38. Anderson VR, Keating GM. Spotlight on methylphenidate controlled-delivery capsules (EquasymTMXL, Metadate CDTM) in the treatment of children and adolescents with attention-deficit hyperactivity disorder. CNS Drugs. 2007; 21(2):173-175
- 39. Anonymous. Guanfacine effective for attention-deficit/hyerpactivity disorder, but side effects are significant. Journal of the National Medical Association. 2008; 100(5):579-580

- 40. Apostol G, Abi-Saab W, Kratochvil CJ, Adler LA, Robieson WZ, Gault LM et al. Efficacy and safety of the novel alpha4beta2 neuronal nicotinic receptor partial agonist ABT-089 in adults with attention-deficit/hyperactivity disorder: a randomized, double-blind, placebo-controlled crossover study. Psychopharmacology. 2012; 219(3):715-25
- 41. Arabgol F, Panaghi L, Nikzad V. Risperidone versus methylphenidate in treatment of preschool children with attention-deficit hyperactivity disorder. Iranian Journal of Pediatrics. 2015; 25(1):e265
- 42. Araki A, Ikegami M, Okayama A, Matsumoto N, Takahashi S, Azuma H et al. Improved prefrontal activity in AD/HD children treated with atomoxetine: A NIRS study. Brain and Development. 2015; 37(1):76-87
- 43. Armenteros JL, Lewis JE, Davalos M. Risperidone augmentation for treatment-resistant aggression in attention-deficit/hyperactivity disorder: A placebo-controlled pilot study. Journal of the American Academy of Child and Adolescent Psychiatry. 2007; 46(5):558-565
- 44. Armstrong RB, Damaraju CV, Ascher S, Schwarzman L, O'Neill J, Starr HL. Time course of treatment effect of OROS methylphenidate in children with ADHD. Journal of Attention Disorders. 2012; 16(8):697-705
- 45. Arnold LE, Aman MG, Cook AM, Witwer AN, Hall KL, Thompson S et al. Atomoxetine for hyperactivity in autism spectrum disorders: placebo-controlled crossover pilot trial. Journal of the American Academy of Child and Adolescent Psychiatry. 2006; 45(10):1196-205
- 46. Arnold LE, Amato A, Bozzolo H, Hollway J, Cook A, Ramadan Y et al. Acetyl-L-carnitine (ALC) in attention-deficit/hyperactivity disorder: A multi-site, placebo-controlled pilot trial. Journal of Child and Adolescent Psychopharmacology. 2007; 17(6):791-801
- 47. Arnold LE, Bozzolo DR, Hodgkins P, McKay M, Beckett-Thurman L, Greenbaum M et al. Switching from oral extended-release methylphenidate to the methylphenidate transdermal system: continued attention-deficit/hyperactivity disorder symptom control and tolerability after abrupt conversion. Current Medical Research and Opinion. 2010; 26(1):129-37
- 48. Arnold LE, Farmer C, Kraemer HC, Davies M, Witwer A, Chuang S et al. Moderators, mediators, and other predictors of risperidone response in children with autistic disorder and irritability. Journal of Child and Adolescent Psychopharmacology. 2010; 20(2):83-93
- 49. Arnold LE, Gadow KD, Farmer CA, Findling RL, Bukstein O, Molina BS et al. Comorbid anxiety and social avoidance in treatment of severe childhood aggression: response to adding risperidone to stimulant and parent training; mediation of disruptive symptom response. Journal of Child and Adolescent Psychopharmacology. 2015; 25(3):203-12
- 50. Arnold VK, Feifel D, Earl CQ, Yang R, Adler LA. A 9-week, randomized, double-blind, placebo-controlled, parallel-group, dose-finding study to evaluate the efficacy and safety of modafinil as treatment for adults with ADHD. Journal of Attention Disorders. 2014; 18(2):133-44
- 51. Asherson P, Stes S, Nilsson Markhed M, Berggren L, Svanborg P, Kutzelnigg A et al. The effects of atomoxetine on emotional control in adults with ADHD: An integrated analysis of multicenter studies. European Psychiatry. 2015; 30(4):511-20

- 52. Ashkenasi A. Effect of transdermal methylphenidate wear times on sleep in children with attention deficit hyperactivity disorder. Pediatric Neurology. 2011; 45(6):381-6
- 53. Babcock T, Dirks B, Adeyi B, Scheckner B. Efficacy of lisdexamfetamine dimesylate in adults with attention-deficit/hyperactivity disorder previously treated with amphetamines: analyses from a randomized, double-blind, multicenter, placebocontrolled titration study. BMC Pharmacology & Toxicology. 2012; 13:18
- 54. Babinski DE, Waxmonsky JG, Pelham WE, Jr. Treating parents with attention-deficit/hyperactivity disorder: the effects of behavioral parent training and acute stimulant medication treatment on parent-child interactions. Journal of Abnormal Child Psychology. 2014; 42(7):1129-40
- 55. Babinski DE, Waxmonsky JG, Waschbusch DA, Humphery H, Pelham WE, Jr. Parent-reported improvements in family functioning in a randomized controlled trial of lisdexamfetamine for treatment of parental attention-deficit/hyperactivity disorder. Journal of Child and Adolescent Psychopharmacology. 2016; 27(3):250-257
- 56. Babinski DE, Waxmonsky JG, Waschbusch DA, Humphrey H, Alfonso A, Crum KI et al. A pilot study of stimulant medication for adults with attention-deficit/hyperactivity disorder (ADHD) who are parents of adolescents with ADHD: the acute effects of stimulant medication on observed parent-adolescent interactions. Journal of Child and Adolescent Psychopharmacology. 2014; 24(10):582-5
- 57. Bahcivan Saydam R, Belgin Ayvasik H, Alyanak B. Executive functioning in subtypes of attention deficit hyperactivity disorder. Noropsikiyatri Arsivi. 2015; 52(4):386-392
- 58. Bain EE, Apostol G, Sangal RB, Robieson WZ, McNeill DL, Abi-Saab WM et al. A randomized pilot study of the efficacy and safety of ABT-089, a novel alpha4beta2 neuronal nicotinic receptor agonist, in adults with attention-deficit/hyperactivity disorder. Journal of Clinical Psychiatry. 2012; 73(6):783-9
- 59. Bain EE, Robieson W, Pritchett Y, Garimella T, Abi-Saab W, Apostol G et al. A randomized, double-blind, placebo-controlled phase 2 study of alpha4beta2 agonist ABT-894 in adults with ADHD. Neuropsychopharmacology. 2013; 38(3):405-13
- 60. Banaschewski T, Johnson M, Lecendreux M, Zuddas A, Adeyi B, Hodgkins P et al. Health-related quality of life and functional outcomes from a randomized-withdrawal study of long-term lisdexamfetamine dimesylate treatment in children and adolescents with attention-deficit/hyperactivity disorder. CNS Drugs. 2014; 28(12):1191-203
- 61. Banaschewski T, Soutullo C, Lecendreux M, Johnson M, Zuddas A, Hodgkins P et al. Health-related quality of life and functional outcomes from a randomized, controlled study of lisdexamfetamine dimesylate in children and adolescents with attention deficit hyperactivity disorder. CNS Drugs. 2013; 27(10):829-40
- 62. Bangs ME, Emslie GJ, Spencer TJ, Ramsey JL, Carlson C, Bartky EJ et al. Efficacy and safety of atomoxetine in adolescents with attention-deficit/ hyperactivity disorder and major depression. Journal of Child and Adolescent Psychopharmacology. 2007; 17(4):407-419
- 63. Bangs ME, Hazell P, Danckaerts M, Hoare P, Coghill DR, Wehmeier PM et al. Atomoxetine for the treatment of attention-deficit/hyperactivity disorder and oppositional defiant disorder. Pediatrics. 2008; 121(2):e314-e320
- 64. Barbaresi WJ, Katusic SK, Colligan RC, Weaver AL, Leibson CL, Jacobsen SJ. Longterm stimulant medication treatment of attention-deficit/hyperactivity disorder: Results

- from a population-based study. Journal of Developmental and Behavioral Pediatrics. 2014; 35(7):448-457
- 65. Barkley RA, Anderson DL, Kruesi M. A pilot study of the effects of atomoxetine on driving performance in adults with ADHD. Journal of Attention Disorders. 2007; 10(3):306-16
- 66. Barnard L, Young AH, Pearson J, Geddes J, O'Brien G. A systematic review of the use of atypical antipsychotics in autism. Journal of Psychopharmacology. 2002; 16(1):93-101
- 67. Barrickman LL, Perry PJ, Allen AJ, Kuperman S, Arndt SV, Herrmann KJ et al. Bupropion versus methylphenidate in the treatment of attention-deficit hyperactivity disorder. Journal of the American Academy of Child and Adolescent Psychiatry. 1995; 34(5):649-57
- 68. Barry RJ, Clarke AR. Modafinil improves symptoms of ADHD compared with placebo in young people. Evidence-Based Mental Health. 2006; 9(3):68
- 69. Bart O, Podoly T, Bar-Haim Y. A preliminary study on the effect of methylphenidate on motor performance in children with comorbid DCD and ADHD. Research in Developmental Disabilities. 2010; 31(6):1443-7
- 70. Barton J. Atomoxetine improves teacher rated symptoms in children with ADHD more than placebo. Evidence-Based Mental Health. 2006; 9(1):7
- 71. Becker SP, Froehlich TE, Epstein JN. Effects of methylphenidate on sleep functioning in children with attention-deficit/hyperactivity disorder. Journal of Developmental and Behavioral Pediatrics. 2016; 37(5):395-404
- 72. Becker SP, McBurnett K, Hinshaw SP, Pfiffner LJ. Negative social preference in relation to internalizing symptoms among children with ADHD predominantly inattentive type: girls fare worse than boys. Journal of Clinical Child and Adolescent Psychology. 2013; 42(6):784-95
- 73. Bedard AC, Stein MA, Halperin JM, Krone B, Rajwan E, Newcorn JH. Differential impact of methylphenidate and atomoxetine on sustained attention in youth with attention-deficit/hyperactivity disorder. Journal of Child Psychology and Psychiatry and Allied Disciplines. 2015; 56(1):40-8
- 74. Bedard AC, Tannock R. Anxiety, methylphenidate response, and working memory in children with ADHD. Journal of Attention Disorders. 2008; 11(5):546-557
- 75. Bendz LM, Scates AC. Melatonin treatment for insomnia in pediatric patients with attention-deficit/hyperactivity disorder. Annals of Pharmacotherapy. 2010; 44(1):185-91
- 76. Bental B, Tirosh E. The effects of methylphenidate on word decoding accuracy in boys with attention-deficit/hyperactivity disorder. Journal of Clinical Psychopharmacology. 2008; 28(1):89-92
- 77. Benvenuto A, Battan B, Porfirio MC, Curatolo P. Pharmacotherapy of autism spectrum disorders. Brain and Development. 2013; 35(2):119-27
- 78. Berlin I, Hu MC, Covey LS, Winhusen T. Attention-deficit/hyperactivity disorder (ADHD) symptoms, craving to smoke, and tobacco withdrawal symptoms in adult smokers with ADHD. Drug and Alcohol Dependence. 2012; 124(3):268-73

- 79. Beyer von Morgenstern S, Becker I, Sinzig J. Improvement of facial affect recognition in children and adolescents with attention-deficit/hyperactivity disorder under methylphenidate. Acta Neuropsychiatrica. 2014; 26(4):202-8
- 80. Biederman J, Baldessarini RJ, Wright V, Keenan K, Faraone S. A double-blind placebo controlled study of desipramine in the treatment of ADD: III. Lack of impact of comorbidity and family history factors on clinical response. Journal of the American Academy of Child and Adolescent Psychiatry. 1993; 32(1):199-204
- 81. Biederman J, Baldessarini RJ, Wright V, Knee D, Harmatz JS. A double-blind placebo controlled study of desipramine in the treatment of ADD: I. Efficacy. Journal of the American Academy of Child and Adolescent Psychiatry. 1989; 28(5):777-84
- 82. Biederman J, Baldessarini RJ, Wright V, Knee D, Harmatz JS, Goldblatt A. A double-blind placebo controlled study of desipramine in the treatment ADD: II. Serum drug levels and cardiovascular findings. Journal of the American Academy of Child and Adolescent Psychiatry. 1989; 28(6):903-11
- 83. Biederman J, Boellner SW, Childress A, Lopez FA, Krishnan S, Zhang Y. Lisdexamfetamine dimesylate and mixed amphetamine salts extended-release in children with ADHD: a double-blind, placebo-controlled, crossover analog classroom study. Biological Psychiatry. 2007; 62(9):970-6
- 84. Biederman J, Fried R, Hammerness P, Surman C, Mehler B, Petty CR et al. The effects of lisdexamfetamine dimesylate on driving behaviors in young adults with ADHD assessed with the Manchester driving behavior questionnaire. Journal of Adolescent Health. 2012; 51(6):601-7
- 85. Biederman J, Fried R, Hammerness P, Surman C, Mehler B, Petty CR et al. The effects of lisdexamfetamine dimesylate on the driving performance of young adults with ADHD: a randomized, double-blind, placebo-controlled study using a validated driving simulator paradigm. Journal of Psychiatric Research. 2012; 46(4):484-91
- 86. Biederman J, Heiligenstein JH, Faries DE, Galil N, Dittmann R, Emslie GJ et al. Efficacy of atomoxetine versus placebo in school-age girls with attention-deficit/hyperactivity disorder. Pediatrics. 2002; 110(6):e75
- 87. Biederman J, Krishnan S, Zhang Y, McGough JJ, Findling RL. Efficacy and tolerability of lisdexamfetamine dimesylate (NRP-104) in children with attention-deficit/hyperactivity disorder: a phase III, multicenter, randomized, double-blind, forced-dose, parallel-group study. Clinical Therapeutics. 2007; 29(3):450-63
- 88. Biederman J, Melmed RD, Patel A, McBurnett K, Donahue J, Lyne A. Long-term, open-label extension study of guanfacine extended release in children and adolescents with ADHD. CNS Spectrums. 2008; 13(12):1047-55
- 89. Biederman J, Melmed RD, Patel A, McBurnett K, Konow J, Lyne A et al. A randomized, double-blind, placebo-controlled study of guanfacine extended release in children and adolescents with attention-deficit/hyperactivity disorder. Pediatrics. 2008; 121(1):e73-84
- 90. Biederman J, Mick E, Surman C, Doyle R, Hammerness P, Harpold T et al. A randomized, placebo-controlled trial of OROS methylphenidate in adults with attention-deficit/hyperactivity disorder. Biological Psychiatry. 2006; 59(9):829-35
- 91. Biederman J, Mick E, Surman C, Doyle R, Hammerness P, Kotarski M et al. A randomized, 3-phase, 34-week, double-blind, long-term efficacy study of osmotic-release oral system-methylphenidate in adults with attention-deficit/ hyperactivity disorder. Journal of Clinical Psychopharmacology. 2010; 30(5):549-553

- 92. Biederman J, Mick EO, Surman C, Doyle R, Hammerness P, Michel E et al. Comparative acute efficacy and tolerability of OROS and immediate release formulations of methylphenidate in the treatment of adults with attention-deficit/hyperactivity disorder. BMC Psychiatry. 2007; 7:49
- 93. Biederman J, Pliszka SR. Modafinil improves symptoms of attentiondeficit/hyperactivity disorder across subtypes in children and adolescents. Journal of Pediatrics. 2008; 152(3):394-399
- 94. Biederman J, Spencer TJ, Newcorn JH, Gao H, Milton DR, Feldman PD et al. Effect of comorbid symptoms of oppositional defiant disorder on responses to atomoxetine in children with ADHD: A meta-analysis of controlled clinical trial data. Psychopharmacology. 2007; 190(1):31-41
- 95. Biederman J, Swanson JM, Wigal SB, Boellner SW, Earl CQ, Lopez FA. A comparison of once-daily and divided doses of modafinil in children with attention-deficit/hyperactivity disorder: a randomized, double-blind, and placebo-controlled study. Journal of Clinical Psychiatry. 2006; 67(5):727-35
- 96. Biederman J, Swanson JM, Wigal SB, Kratochvil CJ, Boellner SW, Earl CQ et al. Efficacy and safety of modafinil film-coated tablets in children and adolescents with attention-deficit/hyperactivity disorder: results of a randomized, double-blind, placebo-controlled, flexible-dose study. Pediatrics. 2005; 116(6):e777-84
- 97. Bilder RM, Loo SK, McGough JJ, Whelan F, Hellemann G, Sugar C et al. Cognitive effects of stimulant, guanfacine, and combined treatment in child and adolescent attention-deficit/hyperactivity disorder. Journal of the American Academy of Child and Adolescent Psychiatry. 2016; 55(8):667-73
- 98. Blader JC, Pliszka SR, Kafantaris V, Foley CA, Crowell JA, Carlson GA et al. Callousunemotional traits, proactive aggression, and treatment outcomes of aggressive children with attention-deficit/hyperactivity disorder. Journal of the American Academy of Child and Adolescent Psychiatry. 2013; 52(12):1281-1293
- 99. Blader JC, Schooler NR, Jensen PS, Pliszka SR, Kafantaris V. Adjunctive divalproex versus placebo for children with ADHD and aggression refractory to stimulant monotherapy. American Journal of Psychiatry. 2009; 166(12):1392-1401
- 100. Block SL, Kelsey D, Coury D, Lewis D, Quintana H, Sutton V et al. Once-daily atomoxetine for treating pediatric attention-deficit/ hyperactivity disorder: Comparison of morning and evening dosing. Clinical Pediatrics. 2009; 48(7):723-733
- 101. Blum NJ, Jawad AF, Clarke AT, Power TJ. Effect of osmotic-release oral system methylphenidate on different domains of attention and executive functioning in children with attention-deficit-hyperactivity disorder. Developmental Medicine and Child Neurology. 2011; 53(9):843-9
- 102. Blumer JL, Findling RL, Shih WJ, Soubrane C, Reed MD. Controlled clinical trial of zolpidem for the treatment of insomnia associated with attention-deficit/ hyperactivity disorder in children 6 to 17 years of age. Pediatrics. 2009; 123(5):e770-6
- 103. Boellner SW, Stark JG, Krishnan S, Zhang Y. Pharmacokinetics of lisdexamfetamine dimesylate and its active metabolite, d-amphetamine, with increasing oral doses of lisdexamfetamine dimesylate in children with attention-deficit/hyperactivity disorder: a single-dose, randomized, open-label, crossover study. Clinical Therapeutics. 2010; 32(2):252-64

- 104. Bögels S, Hoogstad B, van Dun L, de Schutter S, Restifo K. Mindfulness training for adolescents with externalizing disorders and their parents. Behavioural and Cognitive Psychotherapy. 2008; 36(2):193-209
- 105. Bohnstedt BN, Kronenberger WG, Dunn DW, Giauque AL, Wood EA, Rembusch ME et al. Investigator ratings of ADHD symptoms during a randomized, placebocontrolled trial of atomoxetine: a comparison of parents and teachers as informants. Journal of Attention Disorders. 2005; 8(4):153-9
- 106. Boisjoli R, Vitaro F, Lacourse E, Barker ED, Tremblay RE. Impact and clinical significance of a preventive intervention for disruptive boys: 15-year follow-up. British Journal of Psychiatry. 2007; 191:415-9
- 107. Boonstra AM, Kooij JJ, Oosterlaan J, Sergeant JA, Buitelaar JK, Someren EJ. Hyperactive night and day? Actigraphy studies in adult ADHD: a baseline comparison and the effect of methylphenidate. Sleep. 2007; 30(4):433-42
- Borsting E, Mitchell L, Rouse M. Academic behaviors in children with convergence insufficiency with parent-reported ADHD. Investigative Ophthalmology and Visual Science. 2008; 49(13):2569
- 109. Bottelier MA, Schouw ML, Klomp A, Tamminga HG, Schrantee AG, Bouziane C et al. The effects of psychotropic drugs on developing brain (ePOD) study: methods and design. BMC Psychiatry. 2014; 14:48
- 110. Bouffard R, Hechtman L, Minde K, Iaboni-Kassab F. The efficacy of 2 different dosages of methylphenidate in treating adults with attention-deficit hyperactivity disorder. Canadian Journal of Psychiatry. 2003; 48(8):546-54
- Brams M, Giblin J, Gasior M, Gao J, Wigal T. Effects of open-label lisdexamfetamine dimesylate on self-reported quality of life in adults with ADHD. Postgraduate Medicine. 2011; 123(3):99-108
- 112. Brams M, Moon E, Pucci M, Lopez FA. Duration of effect of oral long-acting stimulant medications for ADHD throughout the day. Current Medical Research and Opinion. 2010; 26(8):1809-1825
- 113. Brams M, Muniz R, Childress A, Giblin J, Mao A, Turnbow J et al. A randomized, double-blind, crossover study of once-daily dexmethylphenidate in children with attention-deficit hyperactivity disorder: Rapid onset of effect. CNS Drugs. 2008; 22(8):693-704
- 114. Brams M, Turnbow J, Pestreich L. Erratum: A randomized, double-blind study of 30 versus 20 mg dexmethylphenidate extended-release in children with attention-deficit/ hyperactivity disorder: Late-day symptom control(Journal of Clinical Psychopharmacology (2012) 32:5 (637-644)). Journal of Clinical Psychopharmacology. 2012; 32(6):766
- 115. Brams M, Turnbow J, Pestreich L, Giblin J, Childress A, McCague K et al. A randomized, double-blind study of 30 versus 20 mg dexmethylphenidate extended-release in children with attention-deficit/hyperactivity disorder: late-day symptom control. Journal of Clinical Psychopharmacology. 2012; 32(5):637-44
- 116. Brams M, Weisler R, Findling RL, Gasior M, Hamdani M, Ferreira-Cornwell MC et al. Maintenance of efficacy of lisdexamfetamine dimesylate in adults with attentiondeficit/hyperactivity disorder: randomized withdrawal design. Journal of Clinical Psychiatry. 2012; 73(7):977-83
- 117. Bron TI, Bijlenga D, Boonstra AM, Breuk M, Pardoen WF, Beekman AT et al. OROSmethylphenidate efficacy on specific executive functioning deficits in adults with

- ADHD: a randomized, placebo-controlled cross-over study. European Neuropsychopharmacology. 2014; 24(4):519-28
- 118. Brown RT, Perwien A, Faries DE, Kratochvil CJ, Vaughan BS. Atomoxetine in the management of children with ADHD: effects on quality of life and school functioning. Clinical Pediatrics. 2006; 45(9):819-27
- 119. Brown RT, Sexson SB. Effects of methylphenidate on cardiovascular responses in attention deficit hyperactivity disordered adolescents. Journal of Adolescent Health Care. 1989; 10(3):179-83
- 120. Brown TE, Brams M, Gao J, Gasior M, Childress A. Open-label administration of lisdexamfetamine dimesylate improves executive function impairments and symptoms of attention-deficit/hyperactivity disorder in adults. Postgraduate Medicine. 2010; 122(5):7-17
- 121. Brown TE, Holdnack J, Saylor K, Adler L, Spencer T, Williams DW et al. Effect of atomoxetine on executive function impairments in with ADHD. Journal of Attention Disorders. 2011; 15(2):130-138
- 122. Brown TE, Landgraf JM. Improvements in executive function correlate with enhanced performance and functioning and health-related quality of life: evidence from 2 large, double-blind, randomized, placebo-controlled trials in ADHD. Postgraduate Medicine. 2010; 122(5):42-51
- 123. Bubnik MG, Hawk LW, Jr., Pelham WE, Jr., Waxmonsky JG, Rosch KS. Reinforcement enhances vigilance among children with ADHD: comparisons to typically developing children and to the effects of methylphenidate. Journal of Abnormal Child Psychology. 2015; 43(1):149-61
- 124. Buchmann J, Gierow W, Weber S, Hoeppner J, Klauer T, Benecke R et al. Restoration of disturbed intracortical motor inhibition and facilitation in attention deficit hyperactivity disorder children by methylphenidate. Biological Psychiatry. 2007; 62(9):963-969
- 125. Buitelaar J, Swaab-Barneveld H, Van der Gaag R. Prediction of clinical response to methylphenidate in children with ADHD. X World Congress of Psychiatry; 1996 August 23-26; Madrid, Spain Madrid: World Psychiatric Association. 1996;
- 126. Buitelaar JK, Michelson D, Danckaerts M, Gillberg C, Spencer TJ, Zuddas A et al. A randomized, double-blind study of continuation treatment for attention-deficit/hyperactivity disorder after 1 year. Biological Psychiatry. 2007; 61(5):694-699
- 127. Buitelaar JK, Ramos-Quiroga JA, Casas M, Kooij JJS, Niemela A, Konofal E et al. Safety and tolerability of flexible dosages of prolonged-release OROS methylphenidate in adults with attention-deficit/hyperactivity disorder. Neuropsychiatric Disease and Treatment. 2009; 5(1):457-466
- 128. Buitelaar JK, Trott GE, Hofecker M, Waechter S, Berwaerts J, Dejonkheere J et al. Long-term efficacy and safety outcomes with OROS-MPH in adults with ADHD. International Journal of Neuropsychopharmacology. 2012; 15(1):1-13
- 129. Buitelaar JK, van der Gaag RJ, Cohen-Kettenis P, Melman CT. A randomized controlled trial of risperidone in the treatment of aggression in hospitalized adolescents with subaverage cognitive abilities. Journal of Clinical Psychiatry. 2001; 62(4):239-48
- 130. Buitelaar JK, van der Gaag RJ, Swaab-Barneveld H, Kuiper M. Pindolol and methylphenidate in children with attention-deficit hyperactivity disorder. Clinical

- efficacy and side-effects. Journal of Child Psychology and Psychiatry and Allied Disciplines. 1996; 37(5):587-95
- 131. Burton B, Grant M, Feigenbaum A, Singh R, Hendren R, Siriwardena K et al. A randomized, placebo-controlled, double-blind study of sapropterin to treat ADHD symptoms and executive function impairment in children and adults with sapropterin-responsive phenylketonuria. Molecular Genetics and Metabolism. 2015; 114(3):415-24
- 132. Butter HJ, Lapierre Y, Firestone P, Blank A. A comparative study of the efficacy of ACTH4-9 analog, methylphenidate, and placebo on attention deficit disorder with hyperkinesis. Journal of Clinical Psychopharmacology. 1983; 3(4):226-30
- 133. Butter HJ, Lapierre Y, Firestone P, Blank A. Efficacy of ACTH 4-9 analog, methylphenidate, and placebo on attention deficit disorder with hyperkinesis. Progress in Neuro-Psychopharmacology and Biological Psychiatry. 1984; 8(4-6):661-4
- 134. Butterfield ME, Saal J, Young B, Young JL. Supplementary guanfacine hydrochloride as a treatment of attention deficit hyperactivity disorder in adults: A double blind, placebo-controlled study. Psychiatry Research. 2016; 236:136-41
- 135. Camporeale A, Upadhyaya H, Ramos-Quiroga JA, Williams D, Tanaka Y, Lane JR et al. Safety and tolerability of atomoxetine hydrochloride in a long-term, placebo-controlled randomized withdrawal study in European and Non-European adults with attention-deficit/ hyperactivity disorder. European Journal of Psychiatry. 2013; 27(3):206-224
- 136. Cannon M, Pelham WHJ, Sallee FR, Palumbo DR, Bukstein O, Daviss WB. Effects of clonidine and methylphenidate on family quality of life in attention-deficit/hyperactivity disorder. Journal of Child and Adolescent Psychopharmacology. 2009; 19(5):511-517
- 137. Cantilena L, Kahn R, Duncan CC, Li SH, Anderson A, Elkashef A. Safety of atomoxetine in combination with intravenous cocaine in cocaine-experienced participants. Journal of Addiction Medicine. 2012; 6(4):265-73
- 138. Cardo E, Porsdal V, Quail D, Fuentes J, Steer C, Montoya A et al. Fast vs. slow switching from stimulants to atomoxetine in children and adolescents with attention-deficit/hyperactivity disorder. Journal of Child and Adolescent Psychopharmacology. 2013; 23(4):252-61
- 139. Carlson GA, Dunn D, Kelsey D, Ruff D, Ball S, Ahrbecker L et al. A pilot study for augmenting atomoxetine with methylphenidate: Safety of concomitant therapy in children with attention-deficit/hyperactivity disorder. Child and Adolescent Psychiatry and Mental Health. 2007; 1:10
- 140. Casas M, Rosler M, Sandra Kooij JJ, Ginsberg Y, Ramos-Quiroga JA, Heger S et al. Efficacy and safety of prolonged-release OROS methylphenidate in adults with attention deficit/hyperactivity disorder: a 13-week, randomized, double-blind, placebocontrolled, fixed-dose study. World Journal of Biological Psychiatry. 2013; 14(4):268-81
- 141. Casat CD, Pleasants DZ, Schroeder DH, Parler DW. Bupropion in children with attention deficit disorder. Psychopharmacology Bulletin. 1989; 25(2):198-201
- 142. Casat CD, Pleasants DZ, Van Wyck Fleet J. A double-blind trial of bupropion in children with attention deficit disorder. Psychopharmacology Bulletin. 1987; 23(1):120-2

- 143. Castellanos-Ryan N, Seguin JR, Vitaro F, Parent S, Tremblay RE. Impact of a 2-year multimodal intervention for disruptive 6-year-olds on substance use in adolescence: randomised controlled trial. British Journal of Psychiatry. 2013; 203(3):188-95
- 144. Castells X, Ramos-Quiroga JA, Bosch R, Nogueira M, Casas M. Amphetamines for Attention Deficit Hyperactivity Disorder (ADHD) in adults. Cochrane Database of Systematic Reviews 2011, Issue 6. Art. No.: CD007813. DOI: 10.1002/14651858.CD007813.pub2.
- 145. Cetin FH, Tas Torun Y, Isik Taner Y. Atomoxetine versus OROS methylphenidate in attention deficit hyperactivity disorder: A six-month follow up study for efficacy and adverse effects. Turkiye Klinikleri Journal of Medical Sciences. 2015; 35(2):88-96
- 146. Chacko A, Wymbs BT, Chimiklis A, Wymbs FA, Pelham WE. Evaluating a comprehensive strategy to improve engagement to group-based behavioral parent training for high-risk families of children with ADHD. Journal of Abnormal Child Psychology. 2012; 40(8):1351-62
- 147. Chang K, Nayar D, Howe M, Rana M. Atomoxetine as an adjunct therapy in the treatment of co-morbid attention-deficit/hyperactivity disorder in children and adolescents with bipolar I or II disorder. Journal of Child and Adolescent Psychopharmacology. 2009; 19(5):547-51
- 148. Chang YK, Liu S, Yu HH, Lee YH. Effect of acute exercise on executive function in children with attention deficit hyperactivity disorder. Archives of Clinical Neuropsychology. 2012; 27(2):225-37
- 149. Chantiluke K, Barrett N, Giampietro V, Brammer M, Simmons A, Murphy DG et al. Inverse effect of fluoxetine on medial prefrontal cortex activation during reward reversal in ADHD and autism. Cerebral Cortex. 2015; 25(7):1757-70
- 150. Chantiluke K, Barrett N, Giampietro V, Brammer M, Simmons A, Rubia K. Disorder-dissociated effects of fluoxetine on brain function of working memory in attention deficit hyperactivity disorder and autism spectrum disorder. Psychological Medicine. 2015; 45(6):1195-205
- 151. Chavez B, Chavez-Brown M, Rey JA. Role of risperidone in children with autism spectrum disorder. Annals of Pharmacotherapy. 2006; 40(5):909-16
- 152. Chen TH, Wu SW, Welge JA, Dixon SG, Shahana N, Huddleston DA et al. Reduced short interval cortical inhibition correlates with atomoxetine response in children with attention-deficit hyperactivity disorder (ADHD). Journal of Child Neurology. 2014; 29(12):1672-1679
- 153. Cheng-Shannon J, McGough JJ, Pataki C, McCracken JT. Second-generation antipsychotic medications in children and adolescents. Journal of Child and Adolescent Psychopharmacology. 2004; 14(3):372-94
- 154. Childress AC. Guanfacine extended release as adjunctive therapy to psychostimulants in children and adolescents with attention-deficit/hyperactivity disorder. Advances in Therapy. 2012; 29(5):385-400
- 155. Childress AC, Arnold V, Adeyi B, Dirks B, Babcock T, Scheckner B et al. The effects of lisdexamfetamine dimesylate on emotional lability in children 6 to 12 years of age with ADHD in a double-blind placebo-controlled trial. Journal of Attention Disorders. 2014; 18(2):123-32
- 156. Childress AC, Brams M, Cutler AJ, Kollins SH, Northcutt J, Padilla A et al. The efficacy and safety of evekeo, racemic amphetamine sulfate, for treatment of attention-deficit/hyperactivity disorder symptoms: a multicenter, dose-optimized,

- double-blind, randomized, placebo-controlled crossover laboratory classroomstudy. Journal of Child and Adolescent Psychopharmacology. 2015; 25(5):402-14
- 157. Childress AC, Cutler AJ, Saylor K, Gasior M, Hamdani M, Ferreira-Cornwell MC et al. Participant-perceived quality of life in a long-term, open-label trial of lisdexamfetamine dimesylate in adolescents with attention-deficit/hyperactivity disorder. Journal of Child and Adolescent Psychopharmacology. 2014; 24(4):210-7
- 158. Childress AC, Spencer T, Lopez F, Gerstner O, Thulasiraman A, Muniz R et al. Efficacy and safety of dexmethylphenidate extended-release capsules administered once daily to children with attention-deficit/hyperactivity disorder. Journal of Child and Adolescent Psychopharmacology. 2009; 19(4):351-361
- 159. Ching H, Pringsheim T. Aripiprazole for autism spectrum disorders (ASD). Cochrane Database of Systematic Reviews 2012, Issue 5. Art. No.: CD009043. DOI: 10.1002/14651858.CD009043.pub2.
- 160. Cho S, Lee SI, Yoo H, Song DH, Ahn DH, Shin DW et al. A randomized, open-label assessment of response to various doses of atomoxetine in korean pediatric outpatients with attention-deficit/hyperactivity disorder. Psychiatry Investigation. 2011; 8(2):141-8
- 161. Chou CC, Huang CJ. Effects of an 8-week yoga program on sustained attention and discrimination function in children with attention deficit hyperactivity disorder. PeerJ. 2017; 5:e2883
- 162. Chronis-Tuscano A, Seymour KE, Stein MA, Jones HA, Jiles CD, Rooney ME et al. Efficacy of osmotic-release oral system (OROS) methylphenidate for mothers with attention-deficit/hyperactivity disorder (ADHD): Preliminary report of effects on ADHD symptoms and parenting. Journal of Clinical Psychiatry. 2008; 69(12):1938-1947
- 163. Classen S, Monahan M. Evidence-based review on interventions and determinants of driving performance in teens with attention deficit hyperactivity disorder or autism spectrum disorder. Traffic Injury Prevention. 2013; 14(2):188-93
- 164. Classen S, Monahan M, Brown KE, Hernandez S. Driving indicators in teens with attention deficit hyperactivity and/or autism spectrum disorder. Canadian Journal of Occupational Therapy. 2013; 80(5):274-283
- 165. Classen S, Monahan M, Wang V. Driving characteristics of teens with attention deficit hyperactivity and autism spectrum disorder. American Journal of Occupational Therapy. 2013; 67(6):664-673
- 166. Coghill D. The impact of medications on quality of life in attention-deficit hyperactivity disorder: A systematic review. CNS Drugs. 2010; 24(10):843-866
- 167. Coghill D, Banaschewski T, Lecendreux M, Soutullo C, Johnson M, Zuddas A et al. European, randomized, phase 3 study of lisdexamfetamine dimesylate in children and adolescents with attention-deficit/hyperactivity disorder. European Neuropsychopharmacology. 2013; 23(10):1208-18
- 168. Coghill D, Spende Q, Barton J, et al. Measuring quality of life in children with attention-deficit-hyperactivity disorder in the UK. 16th World Congress of the International Association for Child and Adolescent Psychiatry and Allied Professions (IACAPAP), 22–26 August 2004, Berlin, Germany. 2004;
- 169. Coghill DR, Banaschewski T, Lecendreux M, Johnson M, Zuddas A, Anderson CS et al. Maintenance of efficacy of lisdexamfetamine dimesylate in children and adolescents with attention-deficit/hyperactivity disorder: randomized-withdrawal study

- design. Journal of the American Academy of Child and Adolescent Psychiatry. 2014; 53(6):647-657.e1
- 170. Coghill DR, Banaschewski T, Lecendreux M, Soutullo C, Zuddas A, Adeyi B et al. Post hoc analyses of the impact of previous medication on the efficacy of lisdexamfetamine dimesylate in the treatment of attention-deficit/hyperactivity disorder in a randomized, controlled trial. Neuropsychiatric Disease and Treatment. 2014; 10:2039-47
- 171. Coghill DR, Banaschewski T, Lecendreux M, Zuddas A, Dittmann RW, Otero IH et al. Efficacy of lisdexamfetamine dimesylate throughout the day in children and adolescents with attention-deficit/hyperactivity disorder: results from a randomized, controlled trial. European Child and Adolescent Psychiatry. 2014; 23(2):61-8
- 172. Coghill DR, Rhodes SM, Matthews K. The neuropsychological effects of chronic methylphenidate on drug-naive Boys with attention-deficit/hyperactivity disorder. Biological Psychiatry. 2007; 62(9):954-962
- 173. Cohen-Yavin I, Yoran-Hegesh R, Strous RD, Kotler M, Weizman A, Spivak B. Efficacy of reboxetine in the treatment of attention-deficit/hyperactivity disorder in boys with intolerance to methylphenidate: an open-label, 8-week, methylphenidate-controlled trial. Clinical Neuropharmacology. 2009; 32(4):179-82
- 174. Collins S. Lisdexamfetamine dimesylate in the treatment of adult ADHD with anxiety disorder comorbidity. 2013. Available from: Http://clinicaltrials.gov/show/NCT01863459 Last accessed: 01/06/2017.
- 175. Comer JS, Chow C, Chan PT, Cooper-Vince C, Wilson LA. Psychosocial treatment efficacy for disruptive behavior problems in very young children: a meta-analytic examination. Journal of the American Academy of Child and Adolescent Psychiatry. 2013; 52(1):26-36
- 176. Comparison of duloxetine and methylphenidate in the treatment of children with attention-deficit/hyperactivity disorder. Tehran University Medical Journal. 2016; 74(3):190-8
- 177. Conners CK, Casat CD, Gualtieri CT, Weller E, Reader M, Reiss A et al. Bupropion hydrochloride in attention deficit disorder with hyperactivity. Journal of the American Academy of Child and Adolescent Psychiatry. 1996; 35(10):1314-21
- 178. Conners CK, Taylor E. Pemoline, methylphenidate, and placebo in children with minimal brain dysfunction. Archives of General Psychiatry. 1980; 37(8):922-30
- 179. Connor DF. Nadolol for self-injury, overactivity, inattention, and aggression in a child with pervasive developmental disorder. Journal of Child and Adolescent Psychopharmacology. 1994; 4(2):101-111
- 180. Connor DF, Arnsten AF, Pearson GS, Greco GF. Guanfacine extended release for the treatment of attention-deficit/hyperactivity disorder in children and adolescents. Expert Opinion on Pharmacotherapy. 2014; 15(11):1601-1610
- 181. Connor DF, Findling RL, Kollins SH, Sallee F, Lopez FA, Lyne A et al. Effects of guanfacine extended release on oppositional symptoms in children aged 6-12 years with attention-deficit hyperactivity disorder and oppositional symptoms: a randomized, double-blind, placebo-controlled trial. CNS Drugs. 2010; 24(9):755-68
- 182. Connor DF, Grasso DJ, Slivinsky MD, Pearson GS, Banga A. An open-label study of guanfacine extended release for traumatic stress related symptoms in children and adolescents. Journal of Child and Adolescent Psychopharmacology. 2013; 23(4):244-251

- 183. Corkum P, Panton R, Ironside S, MacPherson M, Williams T. Acute impact of immediate release methylphenidate administered three times a day on sleep in children with attention-deficit/hyperactivity disorder. Journal of Pediatric Psychology. 2008; 33(4):368-379
- 184. Cornforth C, Sonuga-Barke E, Coghill D. Stimulant drug effects on attention deficit/hyperactivity disorder: A review of the effects of age and sex of patients. Current Pharmaceutical Design. 2010; 16(22):2424-2433
- 185. Correia Filho AG, Bodanese R, Silva TL, Alvares JP, Aman M, Rohde LA. Comparison of risperidone and methylphenidate for reducing ADHD symptoms in children and adolescents with moderate mental retardation. Journal of the American Academy of Child and Adolescent Psychiatry. 2005; 44(8):748-55
- Cortese S, Castelnau P, Morcillo C, Roux S, Bonnet-Brilhault F. Psychostimulants for ADHD-like symptoms in individuals with autism spectrum disorders. Expert Review of Neurotherapeutics. 2012; 12(4):461-473
- 187. Costa A, Riedel M, Pogarell O, Menzel-Zelnitschek F, Schwarz M, Reiser M et al. Methylphenidate effects on neural activity during response inhibition in healthy humans. Cerebral Cortex. 2013; 23(5):1179-89
- 188. Cottrell S, Tilden D, Robinson P, Bae J, Arellano J, Edgell E et al. A modeled economic evaluation comparing atomoxetine with stimulant therapy in the treatment of children with attention-deficit/hyperactivity disorder in the United Kingdom. Value in Health. 2008; 11(3):376-388
- 189. Covey LS, Hu MC, Weissman J, Croghan I, Adler L, Winhusen T. Divergence by ADHD subtype in smoking cessation response to OROS-methylphenidate. Nicotine & Tobacco Research. 2011; 13(10):1003-8
- 190. Covey LS, Hu MC, Winhusen T, Lima J, Berlin I, Nunes E. Anxiety and depressed mood decline following smoking abstinence in adult smokers with attention deficit hyperactivity disorder. Journal of Substance Abuse Treatment. 2015; 59:104-8
- 191. Covey LS, Hu MC, Winhusen T, Weissman J, Berlin I, Nunes EV. OROS-methylphenidate or placebo for adult smokers with attention deficit hyperactivity disorder: racial/ethnic differences. Drug and Alcohol Dependence. 2010; 110(1-2):156-9
- 192. Cox DJ, Davis M, Mikami AY, Singh H, Merkel RL, Burket R. Long-acting methylphenidate reduces collision rates of young adult drivers with attention-deficit/hyperactivity disorder. Journal of Clinical Psychopharmacology. 2012; 32(2):225-30
- 193. Cox DJ, Moore M, Burket R, Merkel RL, Mikami AY, Kovatchev B. Rebound effects with long-acting amphetamine or methylphenidate stimulant medication preparations among adolescent male drivers with attention-deficit/ hyperactivity disorder. Journal of Child and Adolescent Psychopharmacology. 2008; 18(1):1-10
- 194. Cubillo A, Smith AB, Barrett N, Giampietro V, Brammer M, Simmons A et al. Drugspecific laterality effects on frontal lobe activation of atomoxetine and methylphenidate in attention deficit hyperactivity disorder boys during working memory. Psychological Medicine. 2014; 44(3):633-46
- 195. Cubillo A, Smith AB, Barrett N, Giampietro V, Brammer MJ, Simmons A et al. Shared and drug-specific effects of atomoxetine and methylphenidate on inhibitory brain dysfunction in medication-naive ADHD boys. Cerebral Cortex. 2014; 24(1):174-85

- 196. Cutler A, Pestreich L, McCague K, Muniz R. Extended-release dexmethylphenidate improves permp math test performance throughout the laboratory-classroom day in children with adhd. 163rd Annual Meeting of the American Psychiatric Association; 2010 May 22-26; New Orleans, LA. 2010;
- 197. Cutler AJ, Brams M, Bukstein O, Mattingly G, McBurnett K, White C et al. Response/remission with guanfacine extended-release and psychostimulants in children and adolescents with attention-deficit/hyperactivity disorder. Journal of the American Academy of Child and Adolescent Psychiatry. 2014; 53(10):1092-101
- 198. Davari-Ashtiani R, Shahrbabaki ME, Razjouyan K, Amini H, Mazhabdar H. Buspirone versus methylphenidate in the treatment of attention deficit hyperactivity disorder: a double-blind and randomized trial. Child Psychiatry and Human Development. 2010; 41(6):641-648
- 199. Daviss WB, Patel NC, Robb AS, McDermott MP, Bukstein OG, Pelham, Jr. et al. Clonidine for attention-deficit/hyperactivity disorder: II. ECG changes and adverse events analysis. Journal of the American Academy of Child and Adolescent Psychiatry. 2008; 47(2):189-198
- 200. De Jong CGW, Van DV, Roeyers H, Raymaekers R, Allen AJ, Knijff S et al. Differential effects of atomoxetine on executive functioning and lexical decision in attention-deficit/hyperactivity disorder and reading disorder. Journal of Child and Adolescent Psychopharmacology. 2009; 19(6):699-707
- 201. Dean AC, Sevak RJ, Monterosso JR, Hellemann G, Sugar CA, London ED. Acute modafinil effects on attention and inhibitory control in methamphetamine-dependent humans. Journal of Studies on Alcohol and Drugs. 2011; 72(6):943-53
- 202. Dell'Agnello G, Maschietto D, Bravaccio C, Calamoneri F, Masi G, Curatolo P et al. Atomoxetine hydrochloride in the treatment of children and adolescents with attention-deficit/hyperactivity disorder and comorbid oppositional defiant disorder: A placebo-controlled Italian study. European Neuropsychopharmacology. 2009; 19(11):822-834
- 203. Deputy SR. Treatment of ADHD in children with tics: a randomized controlled trial. Clinical Pediatrics. 2002; 41(9):736
- 204. DeVito EE, Blackwell AD, Clark L, Kent L, Dezsery AM, Turner DC et al. Methylphenidate improves response inhibition but not reflection-impulsivity in children with attention deficit hyperactivity disorder (ADHD). Psychopharmacology. 2009; 202(1-3):531-9
- 205. Dinca O, Paul M, Spencer NJ. Systematic review of randomized controlled trials of atypical antipsychotics and selective serotonin reuptake inhibitors for behavioural problems associated with pervasive developmental disorders. Journal of Psychopharmacology. 2005; 19(5):521-532
- 206. Dittmann RW, Cardo E, Nagy P, Anderson CS, Adeyi B, Caballero B et al. Treatment response and remission in a double-blind, randomized, head-to-head study of lisdexamfetamine dimesylate and atomoxetine in children and adolescents with attention-deficit hyperactivity disorder. CNS Drugs. 2014; 28(11):1059-69
- 207. Dittmann RW, Cardo E, Nagy P, Anderson CS, Bloomfield R, Caballero B et al. Efficacy and safety of lisdexamfetamine dimesylate and atomoxetine in the treatment of attention-deficit/hyperactivity disorder: a head-to-head, randomized, double-blind, phase IIIb study. CNS Drugs. 2013; 27(12):1081-92

- 208. Dittmann RW, Schacht A, Helsberg K, Schneider-Fresenius C, Lehmann M, Lehmkuhl G et al. Atomoxetine versus placebo in children and adolescents with attention-deficit/hyperactivity disorder and comorbid oppositional defiant disorder: A double-blind, randomized, multicenter trial in Germany. Journal of Child and Adolescent Psychopharmacology. 2011; 21(2):97-110
- 209. Dittmann RW, Wehmeier PM, Schacht A, Minarzyk A, Lehmann M, Sevecke K et al. Atomoxetine treatment and ADHD-related difficulties as assessed by adolescent patients, their parents and physicians. Child & Adolescent Psychiatry & Mental Health. 2009; 3(1):21
- Doig J, McLennan JD, Gibbard WB. Medication effects on symptoms of attentiondeficit/hyperactivity disorder in children with fetal alcohol spectrum disorder. Journal of Child and Adolescent Psychopharmacology. 2008; 18(4):365-71
- 211. Donnelly M, Haby MM, Carter R, Andrews G, Vos T. Cost-effectiveness of dexamphetamine and methylphenidate for the treatment of childhood attention deficit hyperactivity disorder. Australian and New Zealand Journal of Psychiatry. 2004; 38(8):592-601
- 212. Donnelly M, Zametkin AJ, Rapoport JL, Ismond DR, Weingartner H, Lane E et al. Treatment of childhood hyperactivity with desipramine: plasma drug concentration, cardiovascular effects, plasma and urinary catecholamine levels, and clinical response. Clinical Pharmacology and Therapeutics. 1986; 39(1):72-81
- 213. Dopfner M, Ose C, Fischer R, Ammer R, Scherag A. Comparison of the efficacy of two different modified release methylphenidate preparations for children and adolescents with attention-deficit/hyperactivity disorder in a natural setting: comparison of the efficacy of Medikinet((R)) retard and Concerta((R))--a randomized, controlled, double-blind multicenter clinical crossover trial. Journal of Child and Adolescent Psychopharmacology. 2011; 21(5):445-54
- 214. Dupaul GJ, Weyandt LL, Rossi JS, Vilardo BA, O'Dell SM, Carson KM et al. Double-blind, placebo-controlled, crossover study of the efficacy and safety of lisdexamfetamine dimesylate in college students with ADHD. Journal of Attention Disorders. 2012; 16(3):202-20
- 215. Durell T, Adler L, Wilens T, Paczkowski M, Schuh K. Atomoxetine treatment for ADHD: Younger adults compared with older adults. Journal of Attention Disorders. 2010; 13(4):401-406
- 216. Durell TM, Adler LA, Williams DW, Deldar A, McGough JJ, Glaser PE et al. Atomoxetine treatment of attention-deficit/hyperactivity disorder in young adults with assessment of functional outcomes: a randomized, double-blind, placebo-controlled clinical trial. Journal of Clinical Psychopharmacology. 2013; 33(1):45-54
- 217. Durell TM, Adler LA, Williams DW, Deldar A, McGough JJ, Glaser PE et al. "Atomoxetine treatment of attention-deficit/hyperactivity disorder in young adults with assessment of functional outcomes. A randomized, double-blind, placebo-controlled clinical trial": Erratum. Journal of Clinical Psychopharmacology. 2014; 34(4):542
- 218. Durrell TM, Adler LA, Williams DW. Erratum: Atomoxetine treatment of attention-deficit/hyperactivity disorder in young adults with assessment of functional outcomes. A randomized, double-blind, placebo-controlled clinical trial. Journal of Clinical Psychopharmacology. 2014; 34(4):542-543
- 219. Epstein JN, Brinkman WB, Froehlich T, Langberg JM, Narad ME, Antonini TN et al. Effects of stimulant medication, incentives, and event rate on reaction time variability in children with ADHD. Neuropsychopharmacology. 2011; 36(5):1060-1072

- 220. Escobar R, Montoya A, Polavieja P, Cardo E, Artigas J, Hervas A et al. Evaluation of patients' and parents' quality of life in a randomized placebo-controlled atomoxetine study in attention-deficit/hyperactivity disorder. Journal of Child and Adolescent Psychopharmacology. 2009; 19(3):253-263
- 221. Faber A, van Agthoven M, Kalverdijk LJ, Tobi H, de Jong-van den Berg LT, Annemans L et al. Long-acting methylphenidate-OROS in youths with attention-deficit hyperactivity disorder suboptimally controlled with immediate-release methylphenidate: a study of cost effectiveness in the Netherlands. CNS Drugs. 2008; 22(2):157-170
- 222. Fabiano GA, Pelham WE, Jr., Gnagy EM, Burrows-MacLean L, Coles EK, Chacko A et al. The single and combined effects of multiple intensities of behavior modification and methylphenidate for children with attention deficit hyperactivity disorder in a classroom setting. School Psychology Review. 2007; 36(2):195-216
- 223. Fabiano GA, Vujnovic RK, Pelham WE, Waschbusch DA, Massetti GM, Pariseau ME et al. Enhancing the effectiveness of special education programming for children with attention deficit hyperactivity disorder using a daily report card. School Psychology Review. 2010; 39(2):219-239
- 224. Farah MJ, Haimm C, Sankoorikal G, Smith ME, Chatterjee A. When we enhance cognition with Adderall, do we sacrifice creativity? A preliminary study. Psychopharmacology. 2009; 202(1-3):541-7
- 225. Farah MJ, Haimm C, Sankoorikal G, Smith ME, Chatterjee A. "When we enhance cognition with Adderall, do we sacrifice creativity? A preliminary study": Erratum. Psychopharmacology. 2009; 203(3):651
- 226. Faraone SV. Using meta-analysis to compare the efficacy of medications for attention-deficit/hyperactivity disorder in youths. P and T. 2009; 34(12):678-683+694
- 227. Faraone SV, Glatt SJ. A comparison of the efficacy of medications for adult attention-deficit/ hyperactivity disorder using meta-analysis of effect sizes. Journal of Clinical Psychiatry. 2010; 71(6):754-763
- 228. Faraone SV, Glatt SJ, Bukstein OG, Lopez FA, Arnold LE, Findling RL. Effects of once-daily oral and transdermal methylphenidate on sleep behavior of children with ADHD. Journal of Attention Disorders. 2009; 12(4):308-315
- Faraone SV, Spencer TJ, Kollins SH, Glatt SJ, Goodman D. Dose response effects of lisdexamfetamine dimesylate treatment in adults with ADHD: an exploratory study. Journal of Attention Disorders. 2012; 16(2):118-27
- 230. Faraone SV, Wigal SB, Hodgkins P. Forecasting three-month outcomes in a laboratory school comparison of mixed amphetamine salts extended release (adderall XR) and atomoxetine (strattera) in school-aged children with ADHD. Journal of Attention Disorders. 2007; 11(1):74-82
- 231. Farmer CA, Brown NV, Gadow KD, Arnold LE, Kolko DG, Findling RL et al. Comorbid symptomatology moderates response to risperidone, stimulant, and parent training in children with severe aggression, disruptive behavior disorder, and attention-deficit/hyperactivity disorder. Journal of Child and Adolescent Psychopharmacology. 2015; 25(3):213-24
- 232. Farmer CA, Epstein JN, Findling RL, Gadow KD, Arnold LE, Kipp H et al. Risperidone Added to Psychostimulant in Children with Severe Aggression and Attention-Deficit/Hyperactivity Disorder: Lack of Effect on Attention and Short-Term Memory. Journal of Child and Adolescent Psychopharmacology. 2016; 27:27

- 233. Fernandez-Jaen A, Fernandez-Mayoralas DM, Calleja-Perez B, Munoz-Jareno N, Campos Diaz Mdel R, Lopez-Arribas S. Efficacy of atomoxetine for the treatment of ADHD symptoms in patients with pervasive developmental disorders: a prospective, open-label study. Journal of Attention Disorders. 2013; 17(6):497-505
- 234. Findling RL, Adeyi B, Chen G, Dirks B, Babcock T, Scheckner B et al. Clinical response and symptomatic remission in children treated with lisdexamfetamine dimesylate for attention-deficit/hyperactivity disorder. CNS Spectrums. 2010; 15(9):559-568
- 235. Findling RL, Bukstein OG, Melmed RD, Lopez FA, Sallee FR, Arnold LE et al. A randomized, double-blind, placebo-controlled, parallel-group study of methylphenidate transdermal system in pediatric patients with attention-deficit/hyperactivity disorder. Journal of Clinical Psychiatry. 2008; 69(1):149-59
- 236. Findling RL, Bukstein OG, Melmed RD, López FA, Sallee FR, Arnold LE et al. "A randomized, double-blind, placebo- controlled, parallel-group study of methylphenidate transdermal system in pediatric patients with attention-deficit/hyperactivity disorder": Correction. Journal of Clinical Psychiatry. 2008; 69(2):329
- 237. Findling RL, Childress AC, Cutler AJ, Gasior M, Hamdani M, Ferreira-Cornwell MC et al. Efficacy and safety of lisdexamfetamine dimesylate in adolescents with attention-deficit/hyperactivity disorder. Journal of the American Academy of Child and Adolescent Psychiatry. 2011; 50(4):395-405
- 238. Findling RL, Childress AC, Krishnan S, McGough JJ. Long-term effectiveness and safety of lisdexamfetamine dimesylate in school-aged children with attention-deficit/hyperactivity disorder. CNS Spectrums. 2008; 13(7):614-620
- 239. Findling RL, Cutler AJ, Saylor K, Gasior M, Hamdani M, Ferreira-Cornwell MC et al. A long-term open-label safety and effectiveness trial of lisdexamfetamine dimesylate in adolescents with attention-deficit/hyperactivity disorder. Journal of Child and Adolescent Psychopharmacology. 2013; 23(1):11-21
- 240. Findling RL, Katic A, Rubin R, Moon E, Civil R, Li Y. A 6-month, open-label, extension study of the tolerability and effectiveness of the methylphenidate transdermal system in adolescents diagnosed with attention-deficit/hyperactivity disorder. Journal of Child and Adolescent Psychopharmacology. 2010; 20(5):365-375
- 241. Findling RL, McBurnett K, White C, Youcha S. Guanfacine extended release adjunctive to a psychostimulant in the treatment of comorbid oppositional symptoms in children and adolescents with attention-deficit/hyperactivity disorder. Journal of Child and Adolescent Psychopharmacology. 2014; 24(5):245-52
- 242. Findling RL, Quinn D, Hatch SJ, Cameron SJ, DeCory HH, McDowell M. Comparison of the clinical efficacy of twice-daily Ritalin and once-daily Equasym XL with placebo in children with Attention Deficit/Hyperactivity Disorder. European Child and Adolescent Psychiatry. 2006; 15(8):450-9
- 243. Findling RL, Short EJ, McNamara NK, Demeter CA, Stansbrey RJ, Gracious BL et al. Methylphenidate in the treatment of children and adolescents with bipolar disorder and attention-deficit/hyperactivity disorder. Journal of the American Academy of Child and Adolescent Psychiatry. 2007; 46(11):1445-1453
- 244. Findling RL, Turnbow J, Burnside J, Melmed R, Civil R, Li Y. A randomized, double-blind, multicenter, parallel-group, placebo-controlled, dose-optimization study of the methylphenidate transdermal system for the treatment of ADHD in adolescents. CNS Spectrums. 2010; 15(7):419-30

- 245. Findling RL, Wigal SB, Bukstein OG, Boellner SW, Abikoff HB, Turnbow JM et al. Long-term tolerability of the methylphenidate transdermal system in pediatric attention-deficit/hyperactivity disorder: a multicenter, prospective, 12-month, openlabel, uncontrolled, phase III extension of four clinical trials. Clinical Therapeutics. 2009; 31(8):1844-55
- 246. Fitzpatrick P. Effects of sustained-release and standard preparations of methylphenidate on attention deficit hyperactivity disorder: clinical outcome, performance, and cognitive event-related potentials New York, USA. University of Rochester. 1990.
- 247. Flapper BC, Schoemaker MM. Effects of methylphenidate on quality of life in children with both developmental coordination disorder and ADHD. Developmental Medicine and Child Neurology. 2008; 50(4):294-9
- 248. Focalin XR for ADHD. Medical Letter on Drugs and Therapeutics. 2009; 51(1308):22-
- 249. Fortier ME, Sengupta SM, Grizenko N, Choudhry Z, Thakur G, Joober R. Genetic evidence for the association of the hypothalamic-pituitary-adrenal (HPA) axis with ADHD and methylphenidate treatment response. Neuromolecular Medicine. 2013; 15(1):122-32
- 250. Foster EM, Jensen PS, Schlander M, Pelham, Jr., Hechtman L, Arnold LE et al. Treatment for ADHD: Is more complex treatment cost-effective for more complex cases? Health Services Research. 2007; 42(1 l):165-182
- 251. Fox O, Adi-Japha E, Karni A. The effect of a skipped dose (placebo) of methylphenidate on the learning and retention of a motor skill in adolescents with attention deficit hyperactivity disorder. European Neuropsychopharmacology. 2014; 24(3):391-6
- 252. Fredriksen M, Dahl AA, Martinsen EW, Klungsoyr O, Haavik J, Peleikis DE. Effectiveness of one-year pharmacological treatment of adult attention-deficit/hyperactivity disorder (ADHD): an open-label prospective study of time in treatment, dose, side-effects and comorbidity. European Neuropsychopharmacology. 2014; 24(12):1873-84
- 253. Froehlich TE, Antonini TN, Brinkman WB, Langberg JM, Simon JO, Adams R et al. Mediators of methylphenidate effects on math performance in children with attention-deficit hyperactivity disorder. Journal of Developmental and Behavioral Pediatrics. 2014; 35(2):100-7
- 254. Froehlich TE, Epstein JN, Nick TG, Melguizo Castro MS, Stein MA, Brinkman WB et al. Pharmacogenetic predictors of methylphenidate dose-response in attention-deficit/hyperactivity disorder. Journal of the American Academy of Child and Adolescent Psychiatry. 2011; 50(11):1129-1139.e2
- 255. Fuentes J, Danckaerts M, Cardo E, Puvanendran K, Berquin P, De Bruyckere K et al. Long-term quality-of-life and functioning comparison of atomoxetine versus other standard treatment in pediatric attention-deficit/hyperactivity disorder. Journal of Clinical Psychopharmacology. 2013; 33(6):766-74
- 256. Fung LK, Mahajan R, Nozzolillo A, Bernal P, Krasner A, Jo B et al. Pharmacologic treatment of severe irritability and problem behaviors in Autism: A systematic review and meta-analysis. Pediatrics. 2016; 137(Suppl 2):S124-S135
- 257. Gadow KD, Arnold LE, Molina BS, Findling RL, Bukstein OG, Brown NV et al. Risperidone added to parent training and stimulant medication: effects on attention-

- deficit/hyperactivity disorder, oppositional defiant disorder, conduct disorder, and peer aggression. Journal of the American Academy of Child and Adolescent Psychiatry. 2014; 53(9):948-959.e1
- 258. Gadow KD, Brown NV, Arnold LE, Buchan-Page KA, Bukstein OG, Butter E et al. Severely Aggressive Children Receiving Stimulant Medication Versus Stimulant and Risperidone: 12-Month Follow-Up of the TOSCA Trial. Journal of the American Academy of Child and Adolescent Psychiatry. 2016; 55(6):469-78
- 259. Gadow KD, Nolan EE. Methylphenidate and comorbid anxiety disorder in children with both chronic multiple tic disorder and ADHD. Journal of Attention Disorders. 2011; 15(3):246-56
- Gadow KD, Nolan EE, Sverd J, Sprafkin J, Schneider J. Methylphenidate in children with oppositional defiant disorder and both comorbid chronic multiple tic disorder and ADHD. Journal of Child Neurology. 2008; 23(9):981-90
- 261. Gadow KD, Sverd J, Nolan EE, Sprafkin J, Schneider J. Immediate-release methylphenidate for ADHD in children with comorbid chronic multiple tic disorder. Journal of the American Academy of Child and Adolescent Psychiatry. 2007; 46(7):840-8
- 262. Gadow KD, Sverd J, Sprafkin J, Nolan EE, Ezor SN. Efficacy of methylphenidate for attention-deficit hyperactivity disorder in children with tic disorder. Archives of General Psychiatry. 1995; 52(6):444-55
- 263. Gallucci G, Duncan C, Hackerman F. Combination use of atomoxetine and risperidone for hyperactivity and impulsivity in autistic disorder. Mental Health Aspects of Developmental Disabilities. 2006; 9(1):23-25
- 264. Garfinkel BD, Wender PH, Sloman L, O'Neill I. Tricyclic antidepressant and methylphenidate treatment of attention deficit disorder in children. Journal of the American Academy of Child Psychiatry. 1983; 22(4):343-8
- 265. Garg J, Arun P, Chavan BS. Comparative short term efficacy and tolerability of methylphenidate and atomoxetine in attention deficit hyperactivity disorder. Indian Pediatrics. 2014; 51(7):550-4
- 266. Garg J, Arun P, Chavan BS. Comparative efficacy of methylphenidate and atomoxetine in oppositional defiant disorder comorbid with attention deficit hyperactivity disorder. International Journal of Applied & Basic Medical Research. 2015; 5(2):114-8
- 267. Gau SS, Huang YS, Soong WT, Chou MC, Chou WJ, Shang CY et al. A randomized, double-blind, placebo-controlled clinical trial on once-daily atomoxetine in Taiwanese children and adolescents with attention-deficit/hyperactivity disorder. Journal of Child and Adolescent Psychopharmacology. 2007; 17(4):447-460
- 268. Gau SS, Shang CY. Improvement of executive functions in boys with attention deficit hyperactivity disorder: an open-label follow-up study with once-daily atomoxetine. International Journal of Neuropsychopharmacology. 2010; 13(2):243-56
- 269. Gawrilow C, Stadler G, Langguth N, Naumann A, Boeck A. Physical activity, affect, and cognition in children with symptoms of ADHD. Journal of Attention Disorders. 2016; 20(2):151-62
- 270. Gehricke JG, Hong N, Whalen CK, Steinhoff K, Wigal TL. Effects of transdermal nicotine on symptoms, moods, and cardiovascular activity in the everyday lives of smokers and nonsmokers with attention-deficit/hyperactivity disorder. Psychology of Addictive Behaviors. 2009; 23(4):644-55

- 271. Gehricke JG, Hong N, Wigal TL, Chan V, Doan A. ADHD medication reduces cotinine levels and withdrawal in smokers with ADHD. Pharmacology, Biochemistry and Behavior. 2011; 98(3):485-91
- 272. Geller D, Donnelly C, Lopez F, Rubin R, Newcorn J, Sutton V et al. Atomoxetine treatment for pediatric patients with attention-deficit/ hyperactivity disorder with comorbid anxiety disorder. Journal of the American Academy of Child and Adolescent Psychiatry. 2007; 46(9):1119-1127
- 273. Ghanizadeh A, Haghighat R. Nortriptyline for treating enuresis in ADHD--a randomized double-blind controlled clinical trial. Pediatric Nephrology. 2012; 27(11):2091-7
- 274. Ghanizadeh A, Sayyari Z, Mohammadi MR. Effect of methylphenidate and folic acid on ADHD symptoms and quality of life and aggression: a randomized double blind placebo controlled clinical trial. Iranian Journal of Psychiatry. 2013; 8(3):108-12
- 275. Ghuman JK, Aman MG, Lecavalier L, Riddle MA, Gelenberg A, Wright R et al. Randomized, placebo-controlled, crossover study of methylphenidate for attention-deficit/hyperactivity disorder symptoms in preschoolers with developmental disorders. Journal of Child and Adolescent Psychopharmacology. 2009; 19(4):329-39
- 276. Ghuman JK, Riddle MA, Vitiello B, Greenhill LL, Chuang SZ, Wigal SB et al. Comorbidity moderates response to methylphenidate in the Preschoolers with Attention-Deficit/Hyperactivity Disorder Treatment Study (PATS). Journal of Child and Adolescent Psychopharmacology. 2007; 17(5):563-80
- 277. Giblin JM, Strobel AL. Effect of lisdexamfetamine dimesylate on sleep in children with ADHD. Journal of Attention Disorders. 2011; 15(6):491-8
- 278. Gilmore A, Milne R. Methylphenidate in children with hyperactivity: review and costutility analysis. Pharmacoepidemiology and Drug Safety. 2001; 10(2):85-94
- 279. Ginsberg L, Katic A, Adeyi B, Dirks B, Babcock T, Lasser R et al. Long-term treatment outcomes with lisdexamfetamine dimesylate for adults with attention-deficit/hyperactivity disorder stratified by baseline severity. Current Medical Research and Opinion. 2011; 27(6):1097-107
- 280. Ginsberg Y, Arngrim T, Philipsen A, Gandhi P, Chen CW, Kumar V et al. Long-term (1 year) safety and efficacy of methylphenidate modified-release long-acting formulation (MPH-LA) in adults with attention-deficit hyperactivity disorder: a 26-week, flexible-dose, open-label extension to a 40-week, double-blind, randomised, placebo-controlled core study. CNS Drugs. 2014; 28(10):951-62
- 281. Ginsberg Y, Hirvikoski T, Grann M, Lindefors N. Long-term functional outcome in adult prison inmates with ADHD receiving OROS-methylphenidate. European Archives of Psychiatry and Clinical Neuroscience. 2012; 262(8):705-24
- 282. Ginsberg Y, Lindefors N. Methylphenidate treatment of adult male prison inmates with attention-deficit hyperactivity disorder: randomised double-blind placebo-controlled trial with open-label extension. British Journal of Psychiatry. 2012; 200(1):68-73
- 283. Gittelman-Klein R, Klein DF, Katz S, Saraf K, Pollack E. Comparative effects of methylphenidate and thioridazine in hyperkinetic children. I. Clinical results. Archives of General Psychiatry. 1976; 33(10):1217-31
- 284. Goez HR, Scott O, Nevo N, Bennett-Back O, Zelnik N. Using the test of variables of attention to determine the effectiveness of modafinil in children with attention-deficit hyperactivity disorder (ADHD): a prospective methylphenidate-controlled trial. Journal of Child Neurology. 2012; 27(12):1547-52

- 285. Gonzalez-Carpio Hernandez G, Serrano Selva JP. Medication and creativity in Attention Deficit Hyperactivity Disorder (ADHD). Psicothema. 2016; 28(1):20-5
- 286. Gonzalez-Heydrich J, Whitney J, Waber D, Forbes P, Hsin O, Faraone SV et al. Adaptive phase I study of OROS methylphenidate treatment of attention deficit hyperactivity disorder with epilepsy. Epilepsy and Behavior. 2010; 18(3):229-237
- 287. Goodman DW, Starr HL, Ma YW, Rostain AL, Ascher S, Armstrong RB. Randomized, 6-week, placebo-controlled study of treatment for adult attention-deficit/hyperactivity disorder: individualized dosing of osmotic-release oral system (OROS) methylphenidate with a goal of symptom remission. Journal of Clinical Psychiatry. 2017; 78(1):105-114
- 288. Goto T, Hirata Y, Takita Y, Trzepacz PT, Allen AJ, Song DH et al. Efficacy and safety of atomoxetine hydrochloride in Asian adults with ADHD: A multinational 10-week randomized double-blind placebo-controlled Asian study. Journal of Attention Disorders. 2013; 21(2):100-109
- 289. Grant M, Cohen-Pfeffer JL, McCandless S, Stahl SM, Da BI, Jurecki ER. A randomized, placebo-controlled, double-blind study of sapropterin to treat symptoms of ADHD and executive dysfunction in children and adolescents with phenylketonuria Molecular Genetics and Metabolism. 2015; 114(3):367-368
- 290. Green T, Weinberger R, Diamond A, Berant M, Hirschfeld L, Frisch A et al. The effect of methylphenidate on prefrontal cognitive functioning, inattention, and hyperactivity in velocardiofacial syndrome. Journal of Child and Adolescent Psychopharmacology. 2011; 21(6):589-95
- 291. Greenhill L, Kollins S, Abikoff H, McCracken J, Riddle M, Swanson J et al. Efficacy and safety of immediate-release methylphenidate treatment for preschoolers with ADHD. Journal of the American Academy of Child and Adolescent Psychiatry. 2006; 45(11):1284-93
- 292. Greenhill LL, Biederman J, Boellner SW, Rugino TA, Sangal RB, Earl CQ et al. A randomized, double-blind, placebo-controlled study of modafinil film-coated tablets in children and adolescents with attention-deficit/hyperactivity disorder. Journal of the American Academy of Child and Adolescent Psychiatry. 2006; 45(5):503-11
- Greenhill LL, Findling RL, Swanson JM. A double-blind, placebo-controlled study of modified-release methylphenidate in children with attention-deficit/hyperactivity disorder. Pediatrics. 2002; 109(3):E39
- 294. Greenhill LL, Muniz R, Ball RR, Levine A, Pestreich L, Jiang H. Efficacy and safety of dexmethylphenidate extended-release capsules in children with attentiondeficit/hyperactivity disorder. Journal of the American Academy of Child and Adolescent Psychiatry. 2006; 45(7):817-23
- 295. Greenhill LL, Swanson JM, Steinhoff K, Fried J, Posner K, Lerner M et al. A pharmacokinetic/pharmacodynamic study comparing a single morning dose of adderall to twice-daily dosing in children with ADHD. Journal of the American Academy of Child and Adolescent Psychiatry. 2003; 42(10):1234-41
- 296. Grizenko N, Cai E, Jolicoeur C, Ter-Stepanian M, Joober R. Effects of methylphenidate on acute math performance in children with attention-deficit hyperactivity disorder. Canadian Journal of Psychiatry. 2013; 58(11):632-9
- 297. Grizenko N, Paci M, Joober R. Is the inattentive subtype of ADHD different from the combined/hyperactive subtype? Journal of Attention Disorders. 2010; 13(6):649-57

- 298. Grizenko N, Qi Zhang DD, Polotskaia A, Joober R. Efficacy of methylphenidate in ADHD children across the normal and the gifted intellectual spectrum. Journal of the Canadian Academy of Child and Adolescent Psychiatry. 2012; 21(4):282-8
- 299. Groom MJ, Liddle EB, Scerif G, Liddle PF, Batty MJ, Liotti M et al. Motivational incentives and methylphenidate enhance electrophysiological correlates of error monitoring in children with attention deficit/hyperactivity disorder. Journal of Child Psychology and Psychiatry and Allied Disciplines. 2013; 54(8):836-45
- 300. Guardiola A, Terra AR, Ferreira LT, Londero RG. [Use of amitriptyline in attention deficit hyperactivity disorder]. Arquivos de Neuro-Psiquiatria. 1999; 57(3a):599-605
- 301. Gunther T, Herpertz-Dahlmann B, Konrad K. Sex differences in attentional performance and their modulation by methylphenidate in children with attention-deficit/hyperactivity disorder. Journal of Child and Adolescent Psychopharmacology. 2010; 20(3):179-86
- 302. Guo Y, Fijal B, Marshall S, Li G, Ahl J, Nisenbaum L et al. Comparison of efficacy and safety between intermediate and extensive/ultra-rapid metabolizers of atomoxetine in adult patients with attention-deficit hyperactivity disorder participating in a large placebo-controlled maintenance of response clinical trial. Clinical Pharmacology and Therapeutics. 2013; 93(Suppl 1):S29
- 303. Gustafsson PA, Birberg-Thornberg U, Duchen K, Landgren M, Malmberg K, Pelling H et al. EPA supplementation improves teacher-rated behaviour and oppositional symptoms in children with ADHD. Acta Paediatrica. 2010; 99(10):1540-9
- 304. Haas M, Karcher K, Pandina GJ. Treating disruptive behavior disorders with risperidone: a 1-year, open-label safety study in children and adolescents. Journal of Child and Adolescent Psychopharmacology. 2008; 18(4):337-45
- 305. Haghighat R, Ghanizadeh A. The effect of nortriptiline on nocturnal enuresis in children and adolescents with attention deficit hyperactivity disorder. Iranian Registry of Clinical Trials 2014. Available from: http://www.irct.ir/searchresult.php?keyword=&id=3930&number=16&prt=2651&total=10&m=1 Last accessed: 20/06/17.
- 306. Hamedi M, Mohammdi M, Ghaleiha A, Keshavarzi Z, Jafarnia M, Keramatfar R et al. Bupropion in adults with Attention-Deficit/Hyperactivity Disorder: a randomized, double-blind study. Acta Medica Iranica. 2014; 52(9):675-80
- 307. Hammerness P, Joshi G, Doyle R, Georgiopoulos A, Geller D, Spencer T et al. Do stimulants reduce the risk for cigarette smoking in youth with attention-deficit hyperactivity disorder? A prospective, long-term, open-label study of extended-release methylphenidate. Journal of Pediatrics. 2013; 162(1):22-7.e2
- 308. Hammerness P, McCarthy K, Mancuso E, Gendron C, Geller D. Atomoxetine for the treatment of attention-deficit/hyperactivity disorder in children and adolescents: A review. Neuropsychiatric Disease and Treatment. 2009; 5(1):215-226
- 309. Handen BL, Aman MG, Arnold LE, Hyman SL, Tumuluru RV, Lecavalier L et al. Atomoxetine, parent training, and their combination in children with autism spectrum disorder and attention-deficit/hyperactivity disorder. Journal of the American Academy of Child and Adolescent Psychiatry. 2015; 54(11):905-15
- 310. Handen BL, Johnson CR, Lubetsky M. Efficacy of methylphenidate among children with autism and symptoms of attention-deficit hyperactivity disorder. Journal of Autism and Developmental Disorders. 2000; 30(3):245-55

- 311. Handen BL, Sahl R, Hardan AY. Guanfacine in children with autism and/or intellectual disabilities. Journal of Developmental and Behavioral Pediatrics. 2008; 29(4):303-8
- 312. Handen BL, Taylor J, Tumuluru R. Psychopharmacological treatment of ADHD symptoms in children with autism spectrum disorder. International Journal of Adolescent Medicine and Health. 2011; 23(3):167-73
- 313. Hardan AY, Jou RJ, Handen BL. Retrospective study of quetiapine in children and adolescents with pervasive developmental disorders. Journal of Autism and Developmental Disorders. 2005; 35(3):387-91
- 314. Harfterkamp M, Buitelaar JK, Minderaa RB, van de Loo-Neus G, van der Gaag RJ, Hoekstra PJ. Long-term treatment with atomoxetine for attention-deficit/hyperactivity disorder symptoms in children and adolescents with autism spectrum disorder: an open-label extension study. Journal of Child and Adolescent Psychopharmacology. 2013; 23(3):194-9
- 315. Harfterkamp M, Buitelaar JK, Minderaa RB, van de Loo-Neus G, van der Gaag RJ, Hoekstra PJ. Atomoxetine in autism spectrum disorder: no effects on social functioning; some beneficial effects on stereotyped behaviors, inappropriate speech, and fear of change. Journal of Child and Adolescent Psychopharmacology. 2014; 24(9):481-5
- 316. Harfterkamp M, van de Loo-Neus G, Minderaa RB, van der Gaag R-J, Escobar R, Schacht A et al. A randomized double-blind study of atomoxetine versus placebo for attention-deficit/hyperactivity disorder symptoms in children with autism spectrum disorder. Journal of the American Academy of Child and Adolescent Psychiatry. 2012; 51(7):733-741
- 317. Harfterkamp M, van der Meer D, van der Loo-Neus G, Buitelaar JK, Minderaa RB, Hoekstra PJ. No evidence for predictors of response to atomoxetine treatment of attention-deficit/hyperactivity disorder symptoms in children and adolescents with autism spectrum disorder. Journal of Child and Adolescent Psychopharmacology. 2015; 25(4):372-375
- 318. Hazell P, Becker K, Nikkanen EA, Trzepacz PT, Tanaka Y, Tabas L et al.
 Relationship between atomoxetine plasma concentration, treatment response and tolerability in attention-deficit/hyperactivity disorder and comorbid oppositional defiant disorder. Attention Deficit and Hyperactivity Disorders. 2009; 1(2):201-10
- 319. Hazell P, Zhang S, Wolanczyk T, Barton J, Johnson M, Zuddas A et al. Comorbid oppositional defiant disorder and the risk of relapse during 9 months of atomoxetine treatment for attention-deficit/hyperactivity disorder. European Child and Adolescent Psychiatry. 2006; 15(2):105-10
- 320. Hazell PL, Stuart JE. A randomized controlled trial of clonidine added to psychostimulant medication for hyperactive and aggressive children. Journal of the American Academy of Child and Adolescent Psychiatry. 2003; 42(8):886-94
- 321. Heffner JL, Lewis DF, Winhusen TM. Osmotic release oral system methylphenidate prevents weight gain during a smoking-cessation attempt in adults with ADHD. Nicotine & Tobacco Research. 2013; 15(2):583-7
- 322. Hellwig-Brida S, Daseking M, Keller F, Petermann F, Goldbeck L. Effects of methylphenidate on intelligence and attention components in boys with attention-deficit/hyperactivity disorder. Journal of Child and Adolescent Psychopharmacology. 2011; 21(3):245-53

- 323. Helseth SA, Waschbusch DA, Gnagy EM, Onyango AN, Burrows-MacLean L, Fabiano GA et al. Effects of behavioral and pharmacological therapies on peer reinforcement of deviancy in children with ADHD-only, ADHD and conduct problems, and controls. Journal of Consulting and Clinical Psychology. 2015; 83(2):280-92
- 324. Heriot SA, Evans IM, Foster TM. Critical influences affecting response to various treatments in young children with ADHD: A case series. Child: Care, Health and Development. 2008; 34(1):121-133
- 325. Herring WJ, Wilens TE, Adler LA, Baranak C, Liu K, Snavely DB et al. Randomized controlled study of the histamine H3 inverse agonist MK-0249 in adult attention-deficit/hyperactivity disorder. Journal of Clinical Psychiatry. 2012; 73(7):e891-8
- 326. Hervas A, Huss M, Johnson M, McNicholas F, van Stralen J, Sreckovic S et al. Efficacy and safety of extended-release guanfacine hydrochloride in children and adolescents with attention-deficit/hyperactivity disorder: a randomized, controlled, phase III trial. European Neuropsychopharmacology. 2014; 24(12):1861-72
- 327. Hester R, Lee N, Pennay A, Nielsen S, Ferris J. The effects of modafinil treatment on neuropsychological and attentional bias performance during 7-day inpatient withdrawal from methamphetamine dependence. Experimental and Clinical Psychopharmacology. 2010; 18(6):489-97
- 328. Hilton RC, Rengasamy M, Mansoor B, He J, Mayes T, Emslie GJ et al. Impact of treatments for depression on comorbid anxiety, attentional, and behavioral symptoms in adolescents with selective serotonin reuptake inhibitor-resistant depression. Journal of the American Academy of Child and Adolescent Psychiatry. 2013; 52(5):482-92
- 329. Hirata Y, Goto T, Takita Y, Trzepacz PT, Allen AJ, Ichikawa H et al. Long-term safety and tolerability of atomoxetine in Japanese adults with attention deficit hyperactivity disorder. Asia-Pacific Psychiatry. 2014; 6(3):292-301
- 330. Hoebert M, van der Heijden KB, van Geijlswijk IM, Smits MG. Long-term follow-up of melatonin treatment in children with ADHD and chronic sleep onset insomnia. Journal of Pineal Research. 2009; 47(1):1-7
- 331. Holden SE, Jenkins-Jones S, Poole CD, Morgan CL, Coghill D, Currie CJ. The prevalence and incidence, resource use and financial costs of treating people with attention deficit/hyperactivity disorder (ADHD) in the United Kingdom (1998 to 2010). Child & Adolescent Psychiatry & Mental Health. 2013; 7(1):34
- 332. Hong J, Dilla T, Arellano J. A modelled economic evaluation comparing atomoxetine with methylphenidate in the treatment of children with attention-deficit/hyperactivity disorder in Spain. BMC Psychiatry. 2009; 9:15
- 333. Hong SB, Lee JH, Kim JW, Chun DH, Shin MS, Yoo HJ et al. The impact of depressive symptoms in adults with ADHD symptoms on family function and ADHD symptoms of their children. Psychiatry Investigation. 2014; 11(2):124-30
- 334. Hosenbocus S, Chahal R. A review of long-acting medications for ADHD in Canada. Journal of the Canadian Academy of Child and Adolescent Psychiatry. 2009; 18(4):331-339
- 335. Howard AL, Molina BS, Swanson JM, Hinshaw SP, Belendiuk KA, Harty SC et al. Developmental progression to early adult binge drinking and marijuana use from worsening versus stable trajectories of adolescent attention deficit/hyperactivity disorder and delinquency. Addiction. 2015; 110(5):784-95

- 336. Huizink AC, van Lier PA, Crijnen AA. Attention deficit hyperactivity disorder symptoms mediate early-onset smoking. European Addiction Research. 2009; 15(1):1-9
- 337. Hurt RD, Ebbert JO, Croghan IT, Schroeder DR, Sood A, Hays JT. Methylphenidate for treating tobacco dependence in non-attention deficit hyperactivity disorder smokers: a pilot randomized placebo-controlled trial. Journal of Negative Results in Biomedicine. 2011; 10:1
- 338. Hurwitz R, Blackmore R, Hazell P, Williams K, Woolfenden S. Tricyclic antidepressants for autism spectrum disorders (ASD) in children and adolescents. Cochrane Database of Systematic Reviews 2012, Issue 3. Art. No.: CD008372. DOI: 10.1002/14651858.CD008372.pub2.
- 339. Huss M, Ginsberg Y, Arngrim T, Philipsen A, Carter K, Chen CW et al. Open-label dose optimization of methylphenidate modified release long acting (MPH-LA): a post hoc analysis of real-life titration from a 40-week randomized trial. Clinical Drug Investigation. 2014; 34(9):639-49
- 340. Huss M, Ginsberg Y, Tvedten T, Arngrim T, Philipsen A, Carter K et al. Methylphenidate hydrochloride modified-release in adults with attention deficit hyperactivity disorder: a randomized double-blind placebo-controlled trial. Advances in Therapy. 2014; 31(1):44-65
- 341. Huss M, Hervas A, Johnson M, McNicholas F, Stralen J, Sreckovic S et al. Efficacy and safety of extended-release guanfacine hydrochloride in children and adolescents with attentiondeficit/hyperactivity disorder: A randomized, double-blind, multicentre, placebo- and active-reference phase 3 study. Australian and New Zealand Journal of Psychiatry. 2015; 49(1 suppl):111
- 342. Ialongo NS, Lopez M, Horn WF, Pascoe JM, Greenberg G. Effects of psychostimulant medication on self-perceptions of competence, control, and mood in children with attention deficit hyperactivity disorder. Journal of Clinical Child Psychology. 1994; 23(2):161-173
- 343. Ironside S, Davidson F, Corkum P. Circadian motor activity affected by stimulant medication in children with attention-deficit/hyperactivity disorder. Journal of Sleep Research. 2010; 19(4):546-51
- 344. Ishii-Takahashi A, Takizawa R, Nishimura Y, Kawakubo Y, Hamada K, Okuhata S et al. Neuroimaging-aided prediction of the effect of methylphenidate in children with attention-deficit hyperactivity disorder: a randomized controlled trial. Neuropsychopharmacology. 2015; 40(12):2676-85
- 345. Jacobi-Polishook T, Shorer Z, Melzer I. The effect of methylphenidate on postural stability under single and dual task conditions in children with attention deficit hyperactivity disorder A double blind randomized control trial. Journal of the Neurological Sciences. 2009; 280(1-2):15-21
- 346. Jafarinia M, Mohammadi MR, Modabbernia A, Ashrafi M, Khajavi D, Tabrizi M et al. Bupropion versus methylphenidate in the treatment of children with attention-deficit/hyperactivity disorder: randomized double-blind study. Human Psychopharmacology. 2012; 27(4):411-8
- 347. Jahangard L, Akbarian S, Haghighi M, Ahmadpanah M, Keshavarzi A, Bajoghli H et al. Children with ADHD and symptoms of oppositional defiant disorder improved in behavior when treated with methylphenidate and adjuvant risperidone, though weight gain was also observed Results from a randomized, double-blind, placebocontrolled clinical trial. Psychiatry Research. 2017; 251:182-191

- 348. Jahromi LB, Kasari CL, McCracken JT, Lee LS, Aman MG, McDougle CJ et al. Positive effects of methylphenidate on social communication and self-regulation in children with pervasive developmental disorders and hyperactivity. Journal of Autism and Developmental Disorders. 2009; 39(3):395-404
- 349. Jain R, Babcock T, Burtea T, Dirks B, Adeyi B, Scheckner B et al. Efficacy of lisdexamfetamine dimesylate in children with attention-deficit/hyperactivity disorder previously treated with methylphenidate: a post hoc analysis. Child & Adolescent Psychiatry & Mental Health. 2011; 5(1):35
- 350. Jain R, Babcock T, Burtea T, Dirks B, Adeyi B, Scheckner B et al. Efficacy and safety of lisdexamfetamine dimesylate in children with attention-deficit/hyperactivity disorder and recent methylphenidate use. Advances in Therapy. 2013; 30(5):472-86
- 351. Jain R, Segal S, Kollins SH, Khayrallah M. Clonidine extended-release tablets for pediatric patients with attention-deficit/hyperactivity disorder. Journal of the American Academy of Child and Adolescent Psychiatry. 2011; 50(2):171-9
- 352. Jain U, Hechtman L, Weiss M, Ahmed TS, Reiz JL, Donnelly GA et al. Efficacy of a novel biphasic controlled-release methylphenidate formula in adults with attention-deficit/hyperactivity disorder: results of a double-blind, placebo-controlled crossover study. Journal of Clinical Psychiatry. 2007; 68(2):268-77
- 353. Jans T, Graf E, Jacob C, Zwanzger U, Gross-Lesch S, Matthies S et al. A randomized controlled multicentre trial on the treatment for ADHD in mothers and children: enrolment and basic characteristics of the study sample. Attention Deficit and Hyperactivity Disorders. 2013; 5(1):29-40
- 354. Jaselskis CA, Cook EH, Jr., Fletcher KE, Leventhal BL. Clonidine treatment of hyperactive and impulsive children with autistic disorder. Journal of Clinical Psychopharmacology. 1992; 12(5):322-7
- 355. Jasinski DR, Faries DE, Moore RJ, Schuh LM, Allen AJ. Abuse liability assessment of atomoxetine in a drug-abusing population. Drug and Alcohol Dependence. 2008; 95(1-2):140-6
- 356. Jasinski DR, Krishnan S. Abuse liability and safety of oral lisdexamfetamine dimesylate in individuals with a history of stimulant abuse. Journal of Psychopharmacology. 2009; 23(4):419-27
- 357. Jensen PS, Garcia JA, Glied S, Crowe M, Foster M, Schlander M et al. Costeffectiveness of ADHD treatments: findings from the multimodal treatment study of children with ADHD. American Journal of Psychiatry. 2005; 162(9):1628-36
- 358. Jin L, Xu W, Krefetz D, Gruener D, Kielbasa W, Tauscher-Wisniewski S et al. Clinical outcomes from an open-label study of edivoxetine use in pediatric patients with attention-deficit/hyperactivity disorder. Journal of Child and Adolescent Psychopharmacology. 2013; 23(3):200-7
- 359. Johnston C, Weiss MD, Murray C, Miller NV. The effects of instructions on mothers' ratings of attention-deficit/hyperactivity disorder symptoms in referred children. Journal of Abnormal Child Psychology. 2014; 42(3):479-88
- 360. Jordan I, Robertson D, Catani M, Craig M, Murphy D. Aripiprazole in the treatment of challenging behaviour in adults with autism spectrum disorder. Psychopharmacology. 2012; 223(3):357-360
- 361. Jucaite A, Ohd J, Potter AS, Jaeger J, Karlsson P, Hannesdottir K et al. A randomized, double-blind, placebo-controlled crossover study of alpha4beta 2

- nicotinic acetylcholine receptor agonist AZD1446 (TC-6683) in adults with attention-deficit/hyperactivity disorder. Psychopharmacology. 2014; 231(6):1251-65
- 362. Kahbazi M, Ghoreishi A, Rahiminejad F, Mohammadi MR, Kamalipour A, Akhondzadeh S. A randomized, double-blind and placebo-controlled trial of modafinil in children and adolescents with attention deficit and hyperactivity disorder. Psychiatry Research. 2009; 168(3):234-237
- 363. Kandemir H, Kılıç BG, Ekinci S, Yüce M. An evaluation of the quality of life of children with ADHD and their families. Anadolu Psikiyatri Dergisi. 2014; 15(3):265-271
- 364. Kaplan S, Heiligenstein J, West S, Busner J, Harder D, Dittmann R et al. Efficacy and safety of atomoxetine in childhood attention-deficit/hyperactivity disorder with comorbid oppositional defiant disorder. Journal of Attention Disorders. 2004; 8(2):45-52
- 365. Kay GG, Michaels MA, Pakull B. Simulated driving changes in young adults with ADHD receiving mixed amphetamine salts extended release and atomoxetine. Journal of Attention Disorders. 2009; 12(4):316-29
- 366. Keating GM. Methylphenidate transdermal system: in attention-deficit hyperactivity disorder in adolescents. CNS Drugs. 2011; 25(4):333-42
- 367. Kelsey DK, Sumner CR, Casat CD, Coury DL, Quintana H, Saylor KE et al. Oncedaily atomoxetine treatment for children with attention-deficit/hyperactivity disorder, including an assessment of evening and morning behavior: a double-blind, placebocontrolled trial. Pediatrics. 2004; 114(1):e1-8
- 368. Kent JM, Hough D, Singh J, Karcher K, Pandina G. An open-label extension study of the safety and efficacy of risperidone in children and adolescents with autistic disorder. Journal of Child and Adolescent Psychopharmacology. 2013; 23(10):676-686
- 369. Keulers EH, Hendriksen JG, Feron FJ, Wassenberg R, Wuisman-Frerker MG, Jolles J et al. Methylphenidate improves reading performance in children with attention deficit hyperactivity disorder and comorbid dyslexia: an unblinded clinical trial. European Journal of Paediatric Neurology. 2007; 11(1):21-8
- 370. Khodadust N, Jalali AH, Ahmadzad-Asl M, Khademolreza N, Shirazi E. Comparison of two brands of methylphenidate (Stimdate vs. Ritalin) in children and adolescents with attention deficit hyperactivity disorder: A double-blind, randomized clinical trial. Iranian Journal of Psychiatry and Behavioral Sciences. 2012; 6(1):26-32
- 371. Kim Y, Shin M-S, Kim J-W, Yoo H-J, Cho S-C, Kim B-N. Neurocognitive effects of switching from methylphenidate-IR to OROS-methylphenidate in children with ADHD. Human Psychopharmacology: Clinical and Experimental. 2009; 24(2):95-102
- 372. King S, Griffin S, Hodges Z, Weatherly H, Asseburg C, Richardson G et al. A systematic review and economic model of the effectiveness and cost-effectiveness of methylphenidate, dexamfetamine and atomoxetine for the treatment of attention deficit hyperactivity disorder in children and adolescents. Health Technology Assessment. 2006; 10(23):iii-iv, xiii-146
- 373. King S, Waschbusch DA, Pelham WE, Frankland BW, Corkum PV, Jacques S. Subtypes of aggression in children with attention deficit hyperactivity disorder: medication effects and comparison with typical children. Journal of Clinical Child and Adolescent Psychology. 2009; 38(5):619-29
- 374. Koblan KS, Hopkins SC, Sarma K, Jin F, Goldman R, Kollins SH et al. Dasotraline for the treatment of attention-deficit/hyperactivity disorder: a randomized, double-blind,

- placebo-controlled, proof-of-concept trial in adults. Neuropsychopharmacology. 2015; 40(12):2745-52
- 375. Kollins S, Greenhill L, Swanson J, Wigal S, Abikoff H, McCracken J et al. Rationale, design, and methods of the Preschool ADHD Treatment Study (PATS). Journal of the American Academy of Child and Adolescent Psychiatry. 2006; 45(11):1275-83
- 376. Kollins SH, English J, Robinson R, Hallyburton M, Chrisman AK. Reinforcing and subjective effects of methylphenidate in adults with and without attention deficit hyperactivity disorder (ADHD). Psychopharmacology. 2009; 204(1):73-83
- 377. Kollins SH, English JS, Itchon-Ramos N, Chrisman AK, Dew R, O'Brien B et al. A pilot study of lis-dexamfetamine dimesylate (LDX/SPD489) to facilitate smoking cessation in nicotine-dependent adults with ADHD. Journal of Attention Disorders. 2014; 18(2):158-68
- 378. Kollins SH, Jain R, Brams M, Segal S, Findling RL, Wigal SB et al. Clonidine extended-release tablets as add-on therapy to psychostimulants in children and adolescents with ADHD. Pediatrics. 2011; 127(6):e1406-13
- 379. Kollins SH, Lopez FA, Vince BD, Turnbow JM, Farrand K, Lyne A et al. Psychomotor functioning and alertness with guanfacine extended release in subjects with attention-deficit/hyperactivity disorder. Journal of Child and Adolescent Psychopharmacology. 2011; 21(2):111-20
- 380. Kollins SH, Schoenfelder E, English JS, McClernon FJ, Dew RE, Lane SD. Methylphenidate does not influence smoking-reinforced responding or attentional performance in adult smokers with and without attention deficit hyperactivity disorder (ADHD). Experimental and Clinical Psychopharmacology. 2013; 21(5):375-84
- 381. Kollins SH, Youcha S, Lasser R, Thase ME. Lisdexamfetamine dimesylate for the treatment of attention deficit hyperactivity disorder in adults with a history of depression or history of substance use disorder. Innovations in Clinical Neuroscience. 2011; 8(2):28-32
- 382. Konstenius M, Jayaram-Lindstrom N, Beck O, Franck J. Sustained release methylphenidate for the treatment of ADHD in amphetamine abusers: a pilot study. Drug and Alcohol Dependence. 2010; 108(1-2):130-3
- 383. Konstenius M, Jayaram-Lindstrom N, Guterstam J, Beck O, Philips B, Franck J. Methylphenidate for ADHD and drug relapse in criminal offenders with substance dependence: A 24-week randomized placebo-controlled trial. Addiction. 2014; 109(3):440-49
- 384. Konstenius M, Jayaram-Lindstrom N, Guterstam J, Beck O, Philips B, Franck J. Methylphenidate for attention deficit hyperactivity disorder and drug relapse in criminal offenders with substance dependence: a 24-week randomized placebo-controlled trial. Addiction. 2014; 109(3):440-9
- 385. Konstenius M, Jayaram-Lindstrom N, Guterstam J, Philips B, Beck O, Franck J. Methylphenidate for ADHD in adults with substance dependence: A 24-week randomized placebo-controlled trial. European Psychiatry. 2013; 28(Suppl 1):1
- 386. Kooij JJ, Burger H, Boonstra AM, Van der Linden PD, Kalma LE, Buitelaar JK. Efficacy and safety of methylphenidate in 45 adults with attention-deficit/hyperactivity disorder. A randomized placebo-controlled double-blind cross-over trial. Psychological Medicine. 2004; 34(6):973-82
- 387. Kooij JJ, Rosler M, Philipsen A, Wachter S, Dejonckheere J, van der Kolk A et al. Predictors and impact of non-adherence in adults with attention-deficit/hyperactivity

- disorder receiving OROS methylphenidate: results from a randomized, placebocontrolled trial. BMC Psychiatry. 2013; 13:36
- 388. Krakowski AJ. Amitriptyline in treatment of hyperkinetic children. A double-blind study. Psychosomatics. 1965; 6(5):355-60
- 389. Kratochvil CJ, Michelson D, Newcorn JH, Weiss MD, Busner J, Moore RJ et al. High-dose atomoxetine treatment of ADHD in youths with limited response to standard doses. Journal of the American Academy of Child and Adolescent Psychiatry. 2007; 46(9):1128-1137
- 390. Kratochvil CJ, Newcorn JH, Arnold LE, Duesenberg D, Emslie GJ, Quintana H et al. Atomoxetine alone or combined with fluoxetine for treating ADHD with comorbid depressive or anxiety symptoms. Journal of the American Academy of Child and Adolescent Psychiatry. 2005; 44(9):915-24
- 391. Kratochvil CJ, Vaughan BS, Stoner JA, Daughton JM, Lubberstedt BD, Murray DW et al. A double-blind, placebo-controlled study of atomoxetine in young children with ADHD. Pediatrics. 2011; 127(4):e862-e868
- 392. Kubas HA, Backenson EM, Wilcox G, Piercy JC, Hale JB. The effects of methylphenidate on cognitive function in children with attention-deficit/hyperactivity disorder. Postgraduate Medicine. 2012; 124(5):33-48
- 393. Kuperman S, Perry PJ, Gaffney GR, Lund BC, Bever-Stille KA, Arndt S et al. Bupropion SR vs. methylphenidate vs. placebo for attention deficit hyperactivity disorder in adults. Annals of Clinical Psychiatry. 2001; 13(3):129-34
- 394. Kupietz SS, Winsberg BG, Richardson E, Maitinsky S, Mendell N. Effects of methylphenidate dosage in hyperactive reading-disabled children: I. Behavior and cognitive performance effects. Journal of the American Academy of Child and Adolescent Psychiatry. 1988; 27(1):70-7
- 395. Lachaine J, Sikirica V, Mathurin K. Is adjunctive pharmacotherapy in attention-deficit/hyperactivity disorder cost-effective in Canada: a cost-effectiveness assessment of guanfacine extended-release as an adjunctive therapy to a long-acting stimulant for the treatment of ADHD. BMC Psychiatry. 2016; 16:11
- 396. Lamberti M, Siracusano R, Italiano D, Alosi N, Cucinotta F, Di Rosa G et al. Head-to-Head Comparison of Aripiprazole and Risperidone in the Treatment of ADHD Symptoms in Children with Autistic Spectrum Disorder and ADHD: A Pilot, Open-Label, Randomized Controlled Study. Paediatric Drugs. 2016; 18(4):319-29
- 397. Law SF, Schachar RJ. Do typical clinical doses of methylphenidate cause tics in children treated for attention-deficit hyperactivity disorder? Journal of the American Academy of Child and Adolescent Psychiatry. 1999; 38(8):944-51
- 398. LeBlanc JC, Binder CE, Armenteros JL, Aman MG, Wang JS, Hew H et al. Risperidone reduces aggression in boys with a disruptive behaviour disorder and below average intelligence quotient: analysis of two placebo-controlled randomized trials. International Clinical Psychopharmacology. 2005; 20(5):275-83
- 399. Leddy JJ, Waxmonsky JG, Salis RJ, Paluch RA, Gnagy EM, Mahaney P et al. Dopamine-related genotypes and the dose-response effect of methylphenidate on eating in attention-deficit/hyperactivity disorder youths. Journal of Child and Adolescent Psychopharmacology. 2009; 19(2):127-36
- 400. Lee SH, Seox WS, Sung HM, Choi TY, Kim SY, Choi SJ et al. Effect of methylphenidate on sleep parameters in children with ADHD. Psychiatry Investigation. 2013; 10(1):384-390

- 401. Lee SI, Song DH, Shin DW, Kim JH, Lee YS, Hwang JW et al. Efficacy and safety of atomoxetine hydrochloride in Korean adults with attention-deficit hyperactivity disorder. Asia-Pacific Psychiatry 2014; 6(4):386-96
- 402. Lerer RJ, Artner J, Lerer MP. Handwriting deficits in children with minimal brain dysfunction: effects of methylphenidate (Ritalin) and placebo. Journal of Learning Disabilities. 1979; 12(7):450-5
- 403. Lerer RJ, Lerer MP, Artner J. The effects of methylphenidate on the handwriting of children with minimal brain dysfunction. Journal of Pediatrics. 1977; 91(1):127-32
- 404. Leuchter AF, McGough JJ, Korb AS, Hunter AM, Glaser PE, Deldar A et al. Neurophysiologic predictors of response to atomoxetine in young adults with attention deficit hyperactivity disorder: a pilot project. Journal of Psychiatric Research. 2014; 54:11-8
- 405. Levin FR, Evans SM, Brooks DJ, Garawi F. Treatment of cocaine dependent treatment seekers with adult ADHD: double-blind comparison of methylphenidate and placebo. Drug and Alcohol Dependence. 2007; 87(1):20-9
- 406. Levin FR, Mariani JJ, Specker S, Mooney M, Mahony A, Brooks DJ et al. Extended-Release Mixed Amphetamine Salts vs Placebo for Comorbid Adult Attention-Deficit/Hyperactivity Disorder and Cocaine Use Disorder: A Randomized Clinical Trial. JAMA Psychiatry. 2015; 72(6):593-602
- 407. Li JJ, Li ZW, Wang SZ, Qi FH, Zhao L, Lv H et al. Ningdong granule: a complementary and alternative therapy in the treatment of attention deficit/hyperactivity disorder. Psychopharmacology. 2011; 216(4):501-9
- 408. Li L, Yang L, Zhuo CJ, Wang YF. A randomised controlled trial of combined EEG feedback and methylphenidate therapy for the treatment of ADHD. Swiss Medical Weekly. 2013; 143:w13838
- 409. Li S, Yu B, Lin Z, Jiang S, He J, Kang L et al. Randomized-controlled study of treating attention deficit hyperactivity disorder of preschool children with combined electro-acupuncture and behavior therapy. Complementary Therapies in Medicine. 2010; 18(5):175-183
- 410. Lin DY, Kratochvil CJ, Xu W, Jin L, D'Souza DN, Kielbasa W et al. A randomized trial of edivoxetine in pediatric patients with attention-deficit/hyperactivity disorder. Journal of Child and Adolescent Psychopharmacology. 2014; 24(4):190-200
- 411. Lin HY, Gau SS. Atomoxetine treatment strengthens an anti-correlated relationship between functional brain networks in medication-naive adults with attention-deficit hyperactivity disorder: a randomized double-blind placebo-controlled clinical trial. International Journal of Neuropsychopharmacology. 2015; 19(3):1-15
- 412. Lin HY, Gau SS. Atomoxetine treatment strengthens an anti-correlated relationship between functional brain networks in medication-naïve adults with attention-deficit hyperactivity disorder: a randomized double-blind placebo-controlled clinical trial. International Journal of Neuropsychopharmacology. 2017; 19(3):pyv094
- 413. Lion-Francois L, Gueyffier F, Mercier C, Gerard D, Herbillon V, Kemlin I et al. The effect of methylphenidate on neurofibromatosis type 1: a randomised, double-blind, placebo-controlled, crossover trial. Orphanet Journal of Rare Diseases. 2014; 9:142
- 414. Liu J. Is electro-acupuncture, in combination with behaviour therapy, effective in preschool children with attention deficit hyperactivity disorder? Focus on Alternative and Complementary Therapies. 2011; 16(3):227-228

- 415. Lloyd A, Hodgkins P, Sasane R, Akehurst R, Sonuga-Barke EJ, Fitzgerald P et al. Estimation of utilities in attention-deficit hyperactivity disorder for economic evaluations. The Patient: Patient-Centered Outcomes Research. 2011; 4(4):247-57
- 416. Logemann HN, Bocker KB, Deschamps PK, Kemner C, Kenemans JL. The effect of noradrenergic attenuation by clonidine on inhibition in the stop signal task. Pharmacology, Biochemistry and Behavior. 2013; 110:104-11
- 417. Loo SK, Bilder RM, Cho AL, Sturm A, Cowen J, Walshaw P et al. Effects of d-Methylphenidate, Guanfacine, and Their Combination on Electroencephalogram Resting State Spectral Power in Attention-Deficit/Hyperactivity Disorder. Journal of the American Academy of Child and Adolescent Psychiatry. 2016; 55(8):674-682.e1
- 418. Lopez FA, Ginsberg LD, Arnold V. Effect of lisdexamfetamine dimesylate on parentrated measures in children aged 6 to 12 years with attention-deficit/hyperactivity disorder: a secondary analysis. Postgraduate Medicine. 2008; 120(3):89-102
- 419. Lufi D, Gai E. The effect of methylphenidate and placebo on eye-hand coordination functioning and handwriting of children with attention deficit hyperactivity disorder. Neurocase. 2007; 13(5):334-41
- 420. Luman M, Papanikolau A, Oosterlaan J. The unique and combined effects of reinforcement and methylphenidate on temporal information processing in attention-deficit/hyperactivity disorder. Journal of Clinical Psychopharmacology. 2015; 35(4):414-21
- 421. Lyon GJ, Samar SM, Conelea C, Trujillo MR, Lipinski CM, Bauer CC et al. Testing tic suppression: comparing the effects of dexmethylphenidate to no medication in children and adolescents with attention-deficit/hyperactivity disorder and Tourette's disorder. Journal of Child and Adolescent Psychopharmacology. 2010; 20(4):283-9
- 422. Lyon MR, Kapoor MP, Juneja LR. The effects of L-theanine (Suntheanine) on objective sleep quality in boys with attention deficit hyperactivity disorder (ADHD): a randomized, double-blind, placebo-controlled clinical trial. Alternative Medicine Review. 2011; 16(4):348-54
- 423. Malone RP, Waheed A. The role of antipsychotics in the management of behavioural symptoms in children and adolescents with autism. Drugs. 2009; 69(5):535-48
- 424. Manor I, Newcorn JH, Faraone SV, Adler LA. Efficacy of metadoxine extended release in patients with predominantly inattentive subtype attention-deficit/hyperactivity disorder. Postgraduate Medicine. 2013; 125(4):181-90
- 425. Manor I, Rubin J, Daniely Y, Adler LA. Attention benefits after a single dose of metadoxine extended release in adults with predominantly inattentive ADHD. Postgraduate Medicine. 2014; 126(5):7-16
- 426. Manos M, Frazier TW, Landgraf JM, Weiss M, Hodgkins P. HRQL and medication satisfaction in children with ADHD treated with the methylphenidate transdermal system. Current Medical Research and Opinion. 2009; 25(12):3001-10
- 427. Marchant BK, Reimherr FW, Halls C, Williams ED, Strong RE. OROS methylphenidate in the treatment of adults with ADHD: a 6-month, open-label, follow-up study. Annals of Clinical Psychiatry. 2010; 22(3):196-204
- 428. Marchant BK, Reimherr FW, Halls C, Williams ED, Strong RE, Kondo D et al. Long-term open-label response to atomoxetine in adult ADHD: influence of sex, emotional dysregulation, and double-blind response to atomoxetine. Attention Deficit and Hyperactivity Disorders. 2011; 3(3):237-44

- 429. Marchant BK, Reimherr FW, Robison RJ, Olsen JL, Kondo DG. Methylphenidate transdermal system in adult ADHD and impact on emotional and oppositional symptoms. Journal of Attention Disorders. 2011; 15(4):295-304
- 430. Martenyi F, Zavadenko NN, Jarkova NB, Yarosh AA, Soldatenkova VO, Bardenstein LM et al. Atomoxetine in children and adolescents with attention-deficit/ hyperactivity disorder: A 6-week, randomized, placebo-controlled, double-blind trial in Russia. European Child and Adolescent Psychiatry. 2010; 19(1):57-66
- 431. Martin CA, Guenthner G, Bingcang C, Rayens MK, Kelly TH. Measurement of the subjective effects of methylphenidate in 11- to 15-year-old children with attention-deficit/hyperactivity disorder. Journal of Child and Adolescent Psychopharmacology. 2007; 17(1):63-73
- 432. Martin PT, Corcoran M, Zhang P, Katic A. Randomized, double-blind, placebo-controlled, crossover study of the effects of lisdexamfetamine dimesylate and mixed amphetamine salts on cognition throughout the day in adults with attention-deficit/hyperactivity disorder. Clinical Drug Investigation. 2014; 34(2):147-57
- 433. Martins S, Tramontina S, Polanczyk G, Eizirik M, Swanson JM, Rohde LA. Weekend holidays during methylphenidate use in ADHD children: a randomized clinical trial. Journal of Child and Adolescent Psychopharmacology. 2004; 14(2):195-206
- 434. Mattes JA, Boswell L, Oliver H. Methylphenidate effects on symptoms of attention deficit disorder in adults. Archives of General Psychiatry. 1984; 41(11):1059-63
- 435. Mattingly G, Weisler R, Dirks B, Babcock T, Adeyi B, Scheckner B et al. Attention deficit hyperactivity disorder subtypes and symptom response in adults treated with lisdexamfetamine dimesylate. Innovations in Clinical Neuroscience. 2012; 9(5-6):22-30
- 436. Mattingly GW, Weisler RH, Young J, Adeyi B, Dirks B, Babcock T et al. Clinical response and symptomatic remission in short- and long-term trials of lisdexamfetamine dimesylate in adults with attention-deficit/hyperactivity disorder. BMC Psychiatry. 2013; 13:39
- 437. Mattos P. Lisdexamfetamine dimesylate in the treatment of attentiondeficit/hyperactivity disorder: pharmacokinetics, efficacy and safety in children and adolescents. Archives of Clinical Psychiatry. 2014; 41(2):34-39
- 438. Mattos P, Louza MR, Palmini AL, de Oliveira IR, Rocha FL. A multicenter, open-label trial to evaluate the quality of life in adults with ADHD treated with long-acting methylphenidate (OROS MPH): Concerta Quality of Life (CONQoL) study. Journal of Attention Disorders. 2013; 17(5):444-8
- 439. Matza LS, Johnston JA, Faries DE, Malley KG, Brod M. Responsiveness of the Adult Attention-Deficit/Hyperactivity Disorder Quality of Life Scale (AAQoL). Quality of Life Research. 2007; 16(9):1511-20
- 440. Matza LS, Rentz AM, Secnik K, Swensen AR, Revicki DA, Michelson D et al. The link between health-related quality of life and clinical symptoms among children with attention-deficit hyperactivity disorder. Journal of Developmental and Behavioral Pediatrics. 2004; 25(3):166-74
- 441. McCracken JT, McGough JJ, Loo SK, Levitt J, Del'Homme M, Cowen J et al. Combined stimulant and guanfacine administration in attention-deficit/hyperactivity disorder: a controlled, comparative study. Journal of the American Academy of Child and Adolescent Psychiatry. 2016; 55(8):657-666.e1

- 442. McGough J, McCracken J, Swanson J, Riddle M, Kollins S, Greenhill L et al. Pharmacogenetics of methylphenidate response in preschoolers with ADHD. Journal of the American Academy of Child and Adolescent Psychiatry. 2006; 45(11):1314-22
- 443. McGough JJ, Greenbaum M, Adeyi B, Babcock T, Scheckner B, Dirks B et al. Sex subgroup analysis of treatment response to lisdexamfetamine dimesylate in children aged 6 to 12 years with attention-deficit/hyperactivity disorder. Journal of Clinical Psychopharmacology. 2012; 32(1):138-40
- 444. McInnes A, Bedard AC, Hogg-Johnson S, Tannock R. Preliminary evidence of beneficial effects of methylphenidate on listening comprehension in children with attention-deficit/hyperactivity disorder. Journal of Child and Adolescent Psychopharmacology. 2007; 17(1):35-49
- 445. McRae-Clark AL, Carter RE, Killeen TK, Carpenter MJ, White KG, Brady KT. A placebo-controlled trial of atomoxetine in marijuana-dependent individuals with attention deficit hyperactivity disorder. American Journal on Addictions. 2010; 19(6):481-489
- 446. Medori R, Ramos-Quiroga JA, Casas M, Kooij JJS, Niemela A, Trott GE et al. A randomized, placebo-controlled trial of three fixed dosages of prolonged-release OROS methylphenidate in adults with attention-deficit/hyperactivity disorder. Biological Psychiatry. 2008; 63(10):981-989
- 447. Meisel V, Servera M, Garcia-Banda G, Cardo E, Moreno I. Neurofeedback and standard pharmacological intervention in ADHD: a randomized controlled trial with six-month follow-up. Biological Psychology. 2013; 94(1):12-21
- 448. Michelson D. Once-daily administration of atomoxetine: a new treatment for ADHD.155th Annual Meeting of the American Psychiatric Association. 2002;
- 449. Michelson D, Adler L, Spencer T, Reimherr FW, West SA, Allen AJ et al. Atomoxetine in adults with ADHD: two randomized, placebo-controlled studies. Biological Psychiatry. 2003; 53(2):112-20
- 450. Michelson D, Allen AJ, Busner J, Casat C, Dunn D, Kratochvil C et al. Once-daily atomoxetine treatment for children and adolescents with attention deficit hyperactivity disorder: a randomized, placebo-controlled study. American Journal of Psychiatry. 2002; 159(11):1896-901
- 451. Michelson D, Buitelaar JK, Danckaerts M, Gillberg C, Spencer TJ, Zuddas A et al. Relapse prevention in pediatric patients with ADHD treated with atomoxetine: a randomized, double-Blind, Placebo-Controlled Study. Journal of the American Academy of Child and Adolescent Psychiatry. 2004; 43(7):896-904
- 452. Michelson D, Faries D, Wernicke J, Kelsey D, Kendrick K, Sallee FR et al. Atomoxetine in the treatment of children and adolescents with attention-deficit/hyperactivity disorder: a randomized, placebo-controlled, dose-response study. Pediatrics. 2001; 108(5):E83
- 453. Mikami AY, Cox DJ, Davis MT, Wilson HK, Merkel RL, Burket R. Sex differences in effectiveness of extended-release stimulant medication among adolescents with attention-deficit/hyperactivity disorder. Journal of Clinical Psychology in Medical Settings. 2009; 16(3):233-242
- 454. Mikkelsen EJ. Efficacy of neuroleptic medication in pervasive developmental disorders of childhood. Schizophrenia Bulletin. 1982; 8(2):320-332

- 455. Miller NL, Findling RL. Is methylphenidate a safe and effective treatment for ADHD-like symptoms in children with pervasive developmental disorders? Expert Opinion on Pharmacotherapy. 2007; 8(7):1025-1028
- 456. Mohammadi MR, Hafezi P, Galeiha A, Hajiaghaee R, Akhondzadeh S. Buspirone versus methylphenidate in the treatment of children with attention- deficit/ hyperactivity disorder: randomized double-blind study. Acta Medica Iranica. 2012; 50(11):723-8
- 457. Mohammadi MR, Kazemi MR, Zia E, Rezazadeh SA, Tabrizi M, Akhondzadeh S. Amantadine versus methylphenidate in children and adolescents with attention deficit/hyperactivity disorder: A randomized, double-blind trial. Human Psychopharmacology. 2010; 25(7-8):560-565
- 458. Mohammadi MR, Mohammadzadeh S, Akhondzadeh S. Memantine versus methylphenidate in children and adolescents with attention deficit hyperactivity disorder: A double-blind, randomized clinical trial. Iranian Journal of Psychiatry. 2015; 10(2):106-114
- 459. Mohammadi MR, Mostafavi SA, Keshavarz SA, Eshraghian MR, Hosseinzadeh P, Hosseinzadeh-Attar MJ et al. Melatonin effects in methylphenidate treated children with attention deficit hyperactivity disorder: a randomized double blind clinical trial. Iranian Journal of Pediatrics. 2012; 7(2):87-92
- 460. Montoya A, Hervas A, Cardo E, Artigas J, Mardomingo MJ, Alda JA et al. Evaluation of atomoxetine for first-line treatment of newly diagnosed, treatment-naive children and adolescents with attention deficit/hyperactivity disorder. Current Medical Research and Opinion. 2009; 25(11):2745-2754
- 461. Monuteaux MC, Spencer TJ, Faraone SV, Wilson AM, Biederman J. A randomized, placebo-controlled clinical trial of bupropion for the prevention of smoking in children and adolescents with attention-deficit/hyperactivity disorder. Journal of Clinical Psychiatry. 2007; 68(7):1094-101
- 462. Moorthy G, Sallee F, Gabbita P, Zemlan F, Sallans L, Desai PB. Safety, tolerability and pharmacokinetics of 2-pyridylacetic acid, a major metabolite of betahistine, in a phase 1 dose escalation study in subjects with ADHD. Biopharmaceutics and Drug Disposition. 2015; 36(7):429-39
- 463. Morash-Conway J, Gendron M, Corkum P. The role of sleep quality and quantity in moderating the effectiveness of medication in the treatment of children with ADHD. Attention Deficit and Hyperactivity Disorders. 2017; 9(1):31-38
- 464. Moriyama TS, Polanczyk GV, Terzi FS, Faria KM, Rohde LA. Psychopharmacology and psychotherapy for the treatment of adults with ADHD-a systematic review of available meta-analyses. CNS Spectrums. 2013; 18(6):296-306
- 465. Moshe K, Karni A, Tirosh E. Anxiety and methylphenidate in attention deficit hyperactivity disorder: a double-blind placebo-drug trial. Attention Deficit and Hyperactivity Disorders. 2012; 4(3):153-8
- 466. Muir VJ, Perry CM. Guanfacine extended-release: in attention deficit hyperactivity disorder. Drugs. 2010; 70(13):1693-702
- 467. Muniz R, Brams M, Mao A, McCague K, Pestreich L, Silva R. Efficacy and safety of extended-release dexmethylphenidate compared with d,l-methylphenidate and placebo in the treatment of children with attention-deficit/hyperactivity disorder: a 12-hour laboratory classroom study. Journal of Child and Adolescent Psychopharmacology. 2008; 18(3):248-56

- 468. Murray DW, Childress A, Giblin J, Williamson D, Armstrong R, Starr HL. Effects of OROS methylphenidate on academic, behavioral, and cognitive tasks in children 9 to 12 years of age with attention-deficit/hyperactivity disorder. Clinical Pediatrics. 2011; 50(4):308-320
- 469. Nagaraj R, Singhi P, Malhi P. Risperidone in children with autism: randomized, placebo-controlled, double-blind study. Journal of Child Neurology. 2006; 21(6):450-5
- 470. Nagy P, Häge A, Coghill DR, Caballero B, Adeyi B, Anderson CS et al. Functional outcomes from a head-to-head, randomized, double-blind trial of lisdexamfetamine dimesylate and atomoxetine in children and adolescents with attention-deficit/hyperactivity disorder and an inadequate response to methylphenidate. European Child and Adolescent Psychiatry. 2015; 25(2):141-9
- 471. Nair V, Mahadevan S. Randomised controlled study-efficacy of clonidine versus carbamazepine in children with ADHD. Journal of Tropical Pediatrics. 2009; 55(2):116-121
- 472. Nandam LS, Hester R, Wagner J, Cummins TD, Garner K, Dean AJ et al. Methylphenidate but not atomoxetine or citalopram modulates inhibitory control and response time variability. Biological Psychiatry. 2011; 69(9):902-4
- 473. Narayan S, Hay J. Cost effectiveness of methylphenidate versus AMP/DEX mixed salts for the first-line treatment of ADHD. Expert Review of Pharmacoeconomics & Outcomes Research. 2004; 4(6):625-34
- 474. National Institute for Health and Care Excellence. Developing NICE guidelines: the manual. London. National Institute for Health and Care Excellence, 2014. Available from: https://www.nice.org.uk/guidance/pmg20/resources/developing-nice-guidelines-the-manual-pdf-72286708700869
- 475. Newcorn JH, Harpin V, Huss M, Lyne A, Sikirica V, Johnson M et al. Extended-release guanfacine hydrochloride in 6-17-year olds with ADHD: a randomised-withdrawal maintenance of efficacy study. Journal of Child Psychology and Psychiatry and Allied Disciplines. 2016; 57(6):717-28
- 476. Newcorn JH, Kratochvil CJ, Allen AJ, Casat CD, Ruff DD, Moore RJ et al. Atomoxetine and osmotically released methylphenidate for the treatment of attention deficit hyperactivity disorder: Acute comparison and differential response. American Journal of Psychiatry. 2008; 165(6):721-730
- 477. Newcorn JH, Michelson D, Kratochvil CJ, Allen AJ, Ruff DD, Moore RJ. Low-dose atomoxetine for maintenance treatment of attention-deficit/hyperactivity disorder. Pediatrics. 2006; 118(6):e1701-6
- 478. Newcorn JH, Spencer TJ, Biederman J, Milton DR, Michelson D. Atomoxetine treatment in children and adolescents with attention-deficit/hyperactivity disorder and comorbid oppositional defiant disorder. Journal of the American Academy of Child and Adolescent Psychiatry. 2005; 44(3):240-8
- 479. Newcorn JH, Stein MA, Childress AC, Youcha S, White C, Enright G et al. Randomized, double-blind trial of guanfacine extended release in children with attention-deficit/hyperactivity disorder: morning or evening administration. Journal of the American Academy of Child and Adolescent Psychiatry. 2013; 52(9):921-30
- 480. Newcorn JH, Stein MA, Cooper KM. Dose-response characteristics in adolescents with attention-deficit/hyperactivity disorder treated with OROS methylphenidate in a 4-week, open-label, dose-titration study. Journal of Child and Adolescent Psychopharmacology. 2010; 20(3):187-96

- 481. Ni HC, Hwang Gu SL, Lin HY, Lin YJ, Yang LK, Huang HC et al. Atomoxetine could improve intra-individual variability in drug-naive adults with attention-deficit/hyperactivity disorder comparably with methylphenidate: A head-to-head randomized clinical trial. Journal of Psychopharmacology. 2016; 30(5):459-67
- 482. Ni HC, Shang CY, Gau SS, Lin YJ, Huang HC, Yang LK. A head-to-head randomized clinical trial of methylphenidate and atomoxetine treatment for executive function in adults with attention-deficit hyperactivity disorder. International Journal of Neuropsychopharmacology. 2013; 16(9):1959-73
- 483. Niederhofer H. Agomelatine treatment with adolescents with ADHD. Journal of Attention Disorders. 2012; 16(6):530-2
- 484. Nunes EV, Covey LS, Brigham G, Hu MC, Levin FR, Somoza EC et al. Treating nicotine dependence by targeting attention-deficit/ hyperactivity disorder (ADHD) with OROS methylphenidate: the role of baseline ADHD severity and treatment response. Journal of Clinical Psychiatry. 2013; 74(10):983-90
- 485. Ogrim G, Hestad KA. Effects of neurofeedback versus stimulant medication in attention-deficit/hyperactivity disorder: a randomized pilot study. Journal of Child and Adolescent Psychopharmacology. 2013; 23(7):448-57
- 486. Olsen JL, Reimherr FW, Marchant BK, Wender PH, Robison RJ. The effect of personality disorder symptoms on response to treatment with methylphenidate transdermal system in adults with attention-deficit/hyperactivity disorder. Primary Care Companion to the Journal of Clinical Psychiatry. 2012; 14(5):PCC
- 487. Organisation for Economic Co-operation and Development (OECD). Purchasing power parities (PPP). Available from: http://www.oecd.org/std/ppp Last accessed: 26/05/17.
- 488. Overtoom CCE, Bekker EM, van der Molen MW, Verbaten MN, Kooij JJS, Buitelaar JK et al. Methylphenidate restores link between stop-signal sensory impact and successful stopping in adults with attention-deficit/hyperactivity disorder. Biological Psychiatry. 2009; 65(7):614-619
- 489. Owen R, Sikich L, Marcus RN, Corey-Lisle P, Manos G, McQuade RD et al. Aripiprazole in the treatment of irritability in children and adolescents with autistic disorder. Pediatrics. 2009; 124(6):1533-1540
- 490. Owens J, Weiss M, Nordbrock E, Mattingly G, Wigal S, Greenhill LL et al. Effect of Aptensio XR (methylphenidate HCl extended-release) capsules on sleep in children with attention-deficit/hyperactivity disorder. Journal of Child and Adolescent Psychopharmacology. 2016; 26(10):873-881
- 491. Palumbo DR, Sallee FR, Pelham WE, Jr., Bukstein OG, Daviss WB, McDermott MP. Clonidine for attention-deficit/hyperactivity disorder: I. Efficacy and tolerability outcomes. Journal of the American Academy of Child and Adolescent Psychiatry. 2008; 47(2):180-8
- 492. Parker J, Wales G, Chalhoub N, Harpin V. The long-term outcomes of interventions for the management of attention-deficit hyperactivity disorder in children and adolescents: a systematic review of randomized controlled trials. Psychology Research and Behavior Management. 2013; 6:87-99
- 493. Pataki CS, Carlson GA, Kelly KL, Rapport MD, Biancaniello TM. Side effects of methylphenidate and desipramine alone and in combination in children. Journal of the American Academy of Child and Adolescent Psychiatry. 1993; 32(5):1065-72

- 494. Paterson R, Douglas C, Hallmayer J, Hagan M, Krupenia Z. A randomised, double-blind, placebo-controlled trial of dexamphetamine in adults with attention deficit hyperactivity disorder. Australian and New Zealand Journal of Psychiatry. 1999; 33(4):494-502
- 495. Pearson DA, Santos CW, Aman MG, Arnold LE, Casat CD, Mansour R et al. Effects of extended release methylphenidate treatment on ratings of attention-deficit/hyperactivity disorder (ADHD) and associated behavior in children with autism spectrum disorders and ADHD symptoms. Journal of Child and Adolescent Psychopharmacology. 2013; 23(5):337-51
- 496. Pelham WE, Burrows-MacLean L, Gnagy EM, Fabiano GA, Coles EK, Wymbs BT et al. A dose-ranging study of behavioral and pharmacological treatment in social settings for children with ADHD. Journal of Abnormal Child Psychology. 2014; 42(6):1019-31
- 497. Pelham WE, Waxmonsky JG, Schentag J, Ballow CH, Panahon CJ, Gnagy EM et al. Efficacy of a methylphenidate transdermal system versus t.i.d. methylphenidate in a laboratory setting. Journal of Attention Disorders. 2011; 15(1):28-35
- 498. Perez-Alvarez F, Serra-Amaya C, Timoneda-Gallart CA. Cognitive versus behavioral ADHD phenotype: what is it all about? Neuropediatrics. 2009; 40(1):32-8
- 499. Peterson K, McDonagh MS, Fu R. Comparative benefits and harms of competing medications for adults with attention-deficit hyperactivity disorder: A systematic review and indirect comparison meta-analysis. Psychopharmacology. 2008; 197(1):1-11
- 500. Philipsen A, Graf E, Jans T, Matthies S, Borel P, Colla M et al. A randomized controlled multicenter trial on the multimodal treatment of adult attention-deficit hyperactivity disorder: enrollment and characteristics of the study sample. Attention Deficit and Hyperactivity Disorders. 2014; 6(1):35-47
- 501. Philipsen A, Jans T, Graf E, Matthies S, Borel P, Colla M et al. Effects of group psychotherapy, individual counseling, methylphenidate, and placebo in the treatment of adult attention-deficit/hyperactivity disorder: a randomized clinical trial. JAMA Psychiatry. 2015; 72(12):1199-210
- 502. Pierce D, Katic A, Buckwalter M, Webster K. Single- and multiple-dose pharmacokinetics of methylphenidate administered as methylphenidate transdermal system or osmotic-release oral system methylphenidate to children and adolescents with attention deficit hyperactivity disorder. Journal of Clinical Psychopharmacology. 2010; 30(5):554-64
- 503. Pliszka SR, Browne RG, Olvera RL, Wynne SK. A double-blind, placebo-controlled study of Adderall and methylphenidate in the treatment of attention-deficit/hyperactivity disorder. Journal of the American Academy of Child and Adolescent Psychiatry. 2000; 39(5):619-26
- 504. Pollak Y, Shomaly HB, Weiss PL, Rizzo AA, Gross-Tsur V. Methylphenidate effect in children with ADHD can be measured by an ecologically valid continuous performance test embedded in virtual reality. CNS Spectrums. 2010; 15(2):125-130
- 505. Posey DJ, Aman MG, McCracken JT, Scahill L, Tierney E, Arnold LE et al. Positive effects of methylphenidate on inattention and hyperactivity in pervasive developmental disorders: an analysis of secondary measures. Biological Psychiatry. 2007; 61(4):538-44

- 506. Potter AS, Dunbar G, Mazzulla E, Hosford D, Newhouse PA. AZD3480, a novel nicotinic receptor agonist, for the treatment of attention-deficit/hyperactivity disorder in adults. Biological Psychiatry. 2014; 75(3):207-14
- 507. Potter AS, Newhouse PA. Acute nicotine improves cognitive deficits in young adults with attention-deficit/hyperactivity disorder. Pharmacology, Biochemistry and Behavior. 2008; 88(4):407-17
- 508. Prada P, Nicastro R, Zimmermann J, Hasler R, Aubry JM, Perroud N. Addition of methylphenidate to intensive dialectical behaviour therapy for patients suffering from comorbid borderline personality disorder and ADHD: a naturalistic study. Attention Deficit and Hyperactivity Disorders. 2015; 7(3):199-209
- 509. Prasad S, Arellano J, Steer C, Libretto SE. Assessing the value of atomoxetine in treating children and adolescents with ADHD in the UK. International Journal of Clinical Practice. 2009; 63(7):1031-1040
- 510. Prasad S, Harpin V, Poole L, Zeitlin H, Jamdar S, Puvanendran K et al. A multicentre, randomised, open-label study of atomoxetine compared with standard current therapy in UK children and adolescents with attention-deficit/hyperactivity disorder (ADHD). Current Medical Research and Opinion. 2007; 23(2):379-394
- 511. Prince JB, Wilens TE, Biederman J, Spencer TJ, Millstein R, Polisner DA et al. A controlled study of nortriptyline in children and adolescents with attention deficit hyperactivity disorder. Journal of Child and Adolescent Psychopharmacology. 2000; 10(3):193-204
- 512. Pringsheim T, Steeves T. Pharmacological treatment for attention deficit hyperactivity disorder (ADHD) in children with comorbid tic disorders. Cochrane Database of Systematic Reviews 2011, Issue 4. Art. No.: CD007990. DOI: 10.1002/14651858.CD007990.pub2.
- 513. Punja S, Shamseer L, Hartling L, Urichuk L, Vandermeer B, Nikles CJ et al. Amphetamines for attention deficit hyperactivity disorder (ADHD) in children and adolescents. Cochrane Database of Systematic Reviews 2012, Issue 7. Art. No.: CD009996. DOI: 10.1002/14651858.CD009996.
- 514. Ramtvedt BE, Aabech HS, Sundet K. Minimizing adverse events while maintaining clinical improvement in a pediatric attention-deficit/hyperactivity disorder crossover trial with dextroamphetamine and methylphenidate. Journal of Child and Adolescent Psychopharmacology. 2014; 24(3):130-9
- 515. Ramtvedt BE, Roinas E, Aabech HS, Sundet KS. Clinical gains from including both dextroamphetamine and methylphenidate in stimulant trials. Journal of Child and Adolescent Psychopharmacology. 2013; 23(9):597-604
- 516. Ramtvedt BE, Sandvik L, Sundet K. Correspondence between children's and adults' ratings of stimulant-induced changes in ADHD behaviours in a crossover trial with medication-naive children. European Journal of Developmental Psychology. 2014; 11(6):687-700
- 517. Rapoport JL, Quinn PO, Bradbard G, Riddle KD, Brooks E. Imipramine and methylphenidate treatments of hyperactive boys. A double-blind comparison. Archives of General Psychiatry. 1974; 30(6):789-93
- 518. Rapport MD, Kofler MJ, Coiro MM, Raiker JS, Sarver DE, Alderson RM. Unexpected effects of methylphenidate in attention-deficit/hyperactivity disorder reflect decreases in core/secondary symptoms and physical complaints common to all children. Journal of Child and Adolescent Psychopharmacology. 2008; 18(3):237-247

- 519. Ray R, Rukstalis M, Jepson C, Strasser A, Patterson F, Lynch K et al. Effects of atomoxetine on subjective and neurocognitive symptoms of nicotine abstinence. Journal of Psychopharmacology. 2009; 23(2):168-76
- 520. Redman T, Scheermeyer E, Ogawa M, Sparks EC, Taylor JC, Tran VT et al. Methylphenidate for core and ADHD-like symptoms in children aged 6 to 18 years with autism spectrum disorders (ASDs). Cochrane Database of Systematic Reviews 2014, Issue 8. Art. No.: CD011144. DOI: 10.1002/14651858.CD011144.
- 521. Reichow B, Volkmar FR, Bloch MH. Systematic review and meta-analysis of pharmacological treatment of the symptoms of attention-deficit/hyperactivity disorder in children with pervasive developmental disorders. Journal of Autism and Developmental Disorders. 2013; 43(10):2435-41
- 522. Reimherr FW, Williams ED, Strong RE, Mestas R, Soni P, Marchant BK. A double-blind, placebo-controlled, crossover study of osmotic release oral system methylphenidate in adults with ADHD with assessment of oppositional and emotional dimensions of the disorder. Journal of Clinical Psychiatry. 2007; 68(1):93-101
- 523. Research Units on Pediatric Psychopharmacology Autism Network. Randomized, controlled, crossover trial of methylphenidate in pervasive developmental disorders with hyperactivity. Archives of General Psychiatry. 2005; 62(11):1266-74
- 524. Retz W, Rosler M, Ose C, Scherag A, Alm B, Philipsen A et al. Multiscale assessment of treatment efficacy in adults with ADHD: a randomized placebocontrolled, multi-centre study with extended-release methylphenidate. World Journal of Biological Psychiatry. 2012; 13(1):48-59
- 525. Reyes M, Buitelaar J, Toren P, Augustyns I, Eerdekens M. A randomized, double-blind, placebo-controlled study of risperidone maintenance treatment in children and adolescents with disruptive behavior disorders. American Journal of Psychiatry. 2006; 163(3):402-10
- 526. Rezaei V, Mohammadi MR, Ghanizadeh A, Sahraian A, Tabrizi M, Rezazadeh SA et al. Double-blind, placebo-controlled trial of risperidone plus topiramate in children with autistic disorder. Progress in Neuro-Psychopharmacology and Biological Psychiatry. 2010; 34(7):1269-72
- 527. Riahi F, Tehrani-Doost M, Shahrivar Z, Alaghband-Rad J. Efficacy of reboxetine in adults with attention-deficit/hyperactivity disorder: A randomized, placebo-controlled clinical trial. Human Psychopharmacology. 2010; 25(7-8):570-576
- 528. Richardson E, Kupietz SS, Winsberg BG, Maitinsky S, Mendell N. Effects of methylphenidate dosage in hyperactive reading-disabled children: II. Reading achievement. Journal of the American Academy of Child and Adolescent Psychiatry. 1988; 27(1):78-87
- 529. Riggs PD, Winhusen T, Davies RD, Leimberger JD, Mikulich-Gilbertson S, Klein C et al. Randomized controlled trial of osmotic-release methylphenidate with cognitive-behavioral therapy in adolescents with attention-deficit/hyperactivity disorder and substance use disorders. Journal of the American Academy of Child and Adolescent Psychiatry. 2011; 50(9):903-14
- 530. Robison RJ, Reimherr FW, Gale PD, Marchant BK, Williams ED, Soni P et al. Personality disorders in ADHD Part 2: The effect of symptoms of personality disorder on response to treatment with OROS methylphenidate in adults with ADHD. Annals of Clinical Psychiatry. 2010; 22(2):94-102

- 531. Roesch B, Corcoran M, Haffey M, Stevenson A, Wang P, Purkayastha J et al. Pharmacokinetics of coadministration of guanfacine extended release and methylphenidate extended release. Drugs in R & D. 2013; 13(1):53-61
- 532. Roesch B, Corcoran ME, Fetterolf J, Haffey M, Martin P, Preston P et al. Pharmacokinetics of coadministered guanfacine extended release and lisdexamfetamine dimesylate. Drugs in R & D. 2013; 13(2):119-28
- 533. Rosler M, Fischer R, Ammer R, Ose C, Retz W. A randomised, placebo-controlled, 24-week, study of low-dose extended-release methylphenidate in adults with attention-deficit/hyperactivity disorder. European Archives of Psychiatry and Clinical Neuroscience. 2009; 259(2):120-9
- 534. Rosler M, Ginsberg Y, Arngrim T, Adamou M, Niemela A, Dejonkheere J et al. Correlation of symptomatic improvements with functional improvements and patient-reported outcomes in adults with attention-deficit/hyperactivity disorder treated with OROS methylphenidate. World Journal of Biological Psychiatry. 2013; 14(4):282-90
- 535. Rosler M, Retz W, Fischer R, Ose C, Alm B, Deckert J et al. Twenty-four-week treatment with extended release methylphenidate improves emotional symptoms in adult ADHD. World Journal of Biological Psychiatry. 2010; 11(5):709-718
- 536. Rubia K, Halari R, Cubillo A, Mohammad AM, Brammer M, Taylor E. Methylphenidate normalises activation and functional connectivity deficits in attention and motivation networks in medication-naive children with ADHD during a rewarded continuous performance task. Neuropharmacology. 2009; 57(7-8):640-652
- 537. Rubia K, Halari R, Cubillo A, Smith AB, Mohammad AM, Brammer M et al. Methylphenidate normalizes fronto-striatal underactivation during interference inhibition in medication-naive boys with attention-deficit hyperactivity disorder. Neuropsychopharmacology. 2011; 36(8):1575-86
- 538. Rubia K, Halari R, Mohammad AM, Taylor E, Brammer M. Methylphenidate normalizes frontocingulate underactivation during error processing in attention-deficit/hyperactivity disorder. Biological Psychiatry. 2011; 70(3):255-62
- 539. Rugino TA, Samsock TC. Modafinil in children with attention-deficit hyperactivity disorder. Pediatric Neurology. 2003; 29(2):136-42
- 540. Safavi P, Dehkordi AH, Ghasemi N. Comparison of the effects of methylphenidate and the combination of methylphenidate and risperidone in preschool children with attention-deficit hyperactivity disorder. Journal of Advanced Pharmaceutical Technology and Research. 2016; 7(4):144-148
- 541. Safavi P, Hasanpour-Dehkordi A, AmirAhmadi M. Comparison of risperidone and aripiprazole in the treatment of preschool children with disruptive behavior disorder and attention deficit-hyperactivity disorder: A randomized clinical trial. Journal of Advanced Pharmaceutical Technology & Research. 2016; 7(2):43-7
- 542. Sahin S, Yuce M, Alacam H, Karabekiroglu K, Say GN, Salis O. Effect of methylphenidate treatment on appetite and levels of leptin, ghrelin, adiponectin, and brain-derived neurotrophic factor in children and adolescents with attention deficit and hyperactivity disorder. International Journal of Psychiatry in Clinical Practice. 2014; 18(4):280-7
- 543. Salehi B, Imani R, Mohammadi MR, Fallah J, Mohammadi M, Ghanizadeh A et al. Ginkgo biloba for attention-deficit/hyperactivity disorder in children and adolescents: A double blind, randomized controlled trial. Progress in Neuro-Psychopharmacology and Biological Psychiatry. 2010; 34(1):76-80

- 544. Sallee FR, Kollins SH, Wigal TL. Efficacy of guanfacine extended release in the treatment of combined and inattentive only subtypes of attention-deficit/hyperactivity disorder. Journal of Child and Adolescent Psychopharmacology. 2012; 22(3):206-14
- 545. Sallee FR, Lyne A, Wigal T, McGough JJ. Long-term safety and efficacy of guanfacine extended release in children and adolescents with attention-deficit/hyperactivity disorder. Journal of Child and Adolescent Psychopharmacology. 2009; 19(3):215-26
- 546. Sallee FR, McGough J, Wigal T, Donahue J, Lyne A, Biederman J et al. Guanfacine extended release in children and adolescents with attention-deficit/hyperactivity disorder: a placebo-controlled trial. Journal of the American Academy of Child and Adolescent Psychiatry. 2009; 48(2):155-65
- 547. Sandler AD, Bodfish JW. Open-label use of placebos in the treatment of ADHD: a pilot study. Child: Care, Health and Development. 2008; 34(1):104-10
- 548. Sandler AD, Glesne CE, Bodfish JW. Conditioned placebo dose reduction: A new treatment in attention-deficit hyperactivity disorder? Journal of Developmental and Behavioral Pediatrics. 2010; 31(5):369-375
- 549. Santisteban JA, Stein MA, Bergmame L, Gruber R. Effect of extended-release dexmethylphenidate and mixed amphetamine salts on sleep: a double-blind, randomized, crossover study in youth with attention-deficit hyperactivity disorder. CNS Drugs. 2014; 28(9):825-33
- 550. Santosh PJ, Baird G, Pityaratstian N, Tavare E, Gringras P. Impact of comorbid autism spectrum disorders on stimulant response in children with attention deficit hyperactivity disorder: a retrospective and prospective effectiveness study. Child: Care, Health and Development. 2006; 32(5):575-83
- 551. Sayer GR, McGough JJ, Levitt J, Cowen J, Sturm A, Castelo E et al. Acute and long-term cardiovascular effects of stimulant, guanfacine, and combination therapy for attention-deficit/hyperactivity disorder. Journal of Child and Adolescent Psychopharmacology. 2016; 26(10):882-888
- 552. Saylor K, Williams DW, Schuh KJ, Wietecha L, Greenbaum M. Effects of atomoxetine on self-reported high-risk behaviors and health-related quality of life in adolescents with ADHD. Current Medical Research and Opinion. 2010; 26(9):2087-2095
- 553. Scahill L, Chappell PB, Kim YS, Schultz RT, Katsovich L, Shepherd E et al. A placebo-controlled study of guanfacine in the treatment of children with tic disorders and attention deficit hyperactivity disorder. American Journal of Psychiatry. 2001; 158(7):1067-74
- 554. Scahill L, McCracken JT, King BH, Rockhill C, Shah B, Politte L et al. Extendedrelease guanfacine for hyperactivity in children with autism spectrum disorder. American Journal of Psychiatry. 2015; 172(12):1197-206
- 555. Schachar R, Ickowicz A, Crosbie J, Donnelly GA, Reiz JL, Miceli PC et al. Cognitive and behavioral effects of multilayer-release methylphenidate in the treatment of children with attention-deficit/hyperactivity disorder. Journal of Child and Adolescent Psychopharmacology. 2008; 18(1):11-24
- 556. Schachar RJ, Tannock R, Cunningham C, Corkum PV. Behavioral, situational, and temporal effects of treatment of ADHD with methylphenidate. Journal of the American Academy of Child and Adolescent Psychiatry. 1997; 36(6):754-63
- 557. Schawo S, van der Kolk A, Bouwmans C, Annemans L, Postma M, Buitelaar J et al. Probabilistic Markov model estimating cost effectiveness of methylphenidate osmotic-

- release oral system versus immediate-release methylphenidate in children and adolescents: which information is needed? Pharmacoeconomics. 2015; 33(5):489-509
- 558. Schrantee A, Tamminga HG, Bouziane C, Bottelier MA, Bron EE, Mutsaerts HJ et al. Age-dependent effects of methylphenidate on the human dopaminergic system in young vs adult patients with attention-deficit/hyperactivity disorder: a randomized clinical trial. JAMA Psychiatry. 2016; 73(9):955-62
- 559. Schulz E, Fleischhaker C, Hennighausen K, Heiser P, Haessler F, Linder M et al. A randomized, rater-blinded, crossover study comparing the clinical efficacy of Ritalin() LA (methylphenidate) treatment in children with attention-deficit hyperactivity disorder under different breakfast conditions over 2 weeks. Attention Deficit and Hyperactivity Disorders. 2010; 2(3):133-8
- 560. Schulz E, Fleischhaker C, Hennighausen K, Heiser P, Oehler KU, Linder M et al. A double-blind, randomized, placebo/active controlled crossover evaluation of the efficacy and safety of Ritalin la in children with attention-deficit/hyperactivity disorder in a laboratory classroom setting. Journal of Child and Adolescent Psychopharmacology. 2010; 20(5):377-385
- 561. Sciberras E, Fulton M, Efron D, Oberklaid F, Hiscock H. Managing sleep problems in school aged children with ADHD: a pilot randomised controlled trial. Sleep Medicine. 2011; 12(9):932-5
- 562. Secnik K, Matza LS, Cottrell S, Edgell E, Tilden D, Mannix S. Health state utilities for childhood attention-deficit/hyperactivity disorder based on parent preferences in the United Kingdom. Medical Decision Making. 2005; 25(1):56-70
- 563. Shakibaei F, Radmanesh M, Salari E, Mahaki B. Ginkgo biloba in the treatment of attention-deficit/hyperactivity disorder in children and adolescents. A randomized, placebo-controlled, trial. Complementary Therapies in Clinical Practice. 2015; 21(2):61-7
- 564. Shang CY, Pan YL, Lin HY, Huang LW, Gau SS. An open-label, randomized trial of methylphenidate and atomoxetine treatment in children with attentiondeficit/hyperactivity disorder. Journal of Child and Adolescent Psychopharmacology. 2015; 25(7):566-73
- 565. Shang CY, Yan CG, Lin HY, Tseng WY, Castellanos FX, Gau SS. Differential effects of methylphenidate and atomoxetine on intrinsic brain activity in children with attention deficit hyperactivity disorder. Psychological Medicine. 2016; 46(15):3173-3185
- 566. Sharp WS, Walter JM, Marsh WL, Ritchie GF, Hamburger SD, Castellanos FX. ADHD in girls: clinical comparability of a research sample. Journal of the American Academy of Child and Adolescent Psychiatry. 1999; 38(1):40-7
- 567. Shaywitz S, Shaywitz B, Wietecha L, Wigal S, McBurnett K, Williams D et al. Effect of atomoxetine treatment on reading and phonological skills in children with dyslexia or attention-deficit/hyperactivity disorder and comorbid dyslexia in a randomized, placebo-controlled trial. Journal of Child and Adolescent Psychopharmacology. 2016; 13:13
- 568. Shea S, Turgay A, Carroll A, Schulz M, Orlik H, Smith I et al. Risperidone in the treatment of disruptive behavioral symptoms in children with autistic and other pervasive developmental disorders. Pediatrics. 2004; 114(5):e634-41

- 569. Short EJ, Manos MJ, Findling RL, Schubel EA. A prospective study of stimulant response in preschool children: insights from ROC analyses. Journal of the American Academy of Child and Adolescent Psychiatry. 2004; 43(3):251-9
- 570. Shytle RD, Silver AA, Wilkinson BJ, Sanberg PR. A pilot controlled trial of transdermal nicotine in the treatment of attention deficit hyperactivity disorder. World Journal of Biological Psychiatry. 2002; 3(3):150-5
- 571. Sikirica V, Findling RL, Signorovitch J, Erder MH, Dammerman R, Hodgkins P et al. Comparative efficacy of guanfacine extended release versus atomoxetine for the treatment of attention-deficit/hyperactivity disorder in children and adolescents: applying matching-adjusted indirect comparison methodology. CNS Drugs. 2013; 27(11):943-53
- 572. Sikirica V, Haim Erder M, Xie J, MacAulay D, Diener M, Hodgkins P et al. Cost effectiveness of guanfacine extended release as an adjunctive therapy to a stimulant compared with stimulant monotherapy for the treatment of attention-deficit hyperactivity disorder in children and adolescents. Pharmacoeconomics. 2012; 30(8):e1-e15
- 573. Silva R, Muniz R, McCague K, Childress A, Brams M, Mao A. Treatment of children with attention-deficit/hyperactivity disorder: results of a randomized, multicenter, double-blind, crossover study of extended-release dexmethylphenidate and D,L-methylphenidate and placebo in a laboratory classroom setting. Psychopharmacology Bulletin. 2008; 41(1):19-33
- 574. Silva RR, Brams M, McCague K, Pestreich L, Muniz R. Extended-release dexmethylphenidate 30 mg/d versus 20 mg/d: duration of attention, behavior, and performance benefits in children with attention-deficit/hyperactivity disorder. Clinical Neuropharmacology. 2013; 36(4):117-21
- 575. Silva RR, Muniz R, Pestreich L, Brams M, Mao AR, Childress A et al. Dexmethylphenidate extended-release capsules in children with attention-deficit/hyperactivity disorder. Journal of the American Academy of Child and Adolescent Psychiatry. 2008; 47(2):199-208
- 576. Simonoff E, Taylor E, Baird G, Bernard S, Chadwick O, Liang H et al. Randomized controlled double-blind trial of optimal dose methylphenidate in children and adolescents with severe attention deficit hyperactivity disorder and intellectual disability. Journal of Child Psychology and Psychiatry and Allied Disciplines. 2013; 54(5):527-35
- 577. Singer HS, Brown J, Quaskey S, Rosenberg LA, Mellits ED, Denckla MB. The treatment of attention-deficit hyperactivity disorder in Tourette's syndrome: a double-blind placebo-controlled study with clonidine and desipramine. Pediatrics. 1995; 95(1):74-81
- 578. Sinzig J, Dopfner M, Lehmkuhl G. Long-acting methylphenidate has an effect on aggressive behavior in children with attention-deficit/hyperactivity disorder. Journal of Child and Adolescent Psychopharmacology. 2007; 17(4):421-432
- 579. Slama H, Fery P, Verheulpen D, Vanzeveren N, Van Bogaert P. Cognitive improvement of attention and inhibition in the late afternoon in children with attention-deficit hyperactivity disorder (ADHD) treated with osmotic-release oral system methylphenidate. Journal of Child Neurology. 2015; 30(8):1000-9
- 580. Snyder R, Turgay A, Aman M, Binder C, Fisman S, Carroll A. Effects of risperidone on conduct and disruptive behavior disorders in children with subaverage IQs.

- Journal of the American Academy of Child and Adolescent Psychiatry. 2002; 41(9):1026-36
- 581. So CY, Leung PW, Hung SF. Treatment effectiveness of combined medication/behavioural treatment with Chinese ADHD children in routine practice. Behaviour Research and Therapy. 2008; 46(9):983-992
- 582. Sobanski E, Sabljic D, Alm B, Baehr C, Dittmann RW, Skopp G et al. A randomized, waiting list-controlled 12-week trial of atomoxetine in adults with ADHD. Pharmacopsychiatry. 2012; 45(3):100-7
- 583. Sobanski E, Schredl M, Kettler N, Alm B. Sleep in adults with attention deficit hyperactivity disorder (ADHD) before and during treatment with methylphenidate: a controlled polysomnographic study. Sleep. 2008; 31(3):375-81
- 584. Solanto M, Newcorn J, Vail L, Gilbert S, Ivanov I, Lara R. Stimulant drug response in the predominantly inattentive and combined subtypes of attention-deficit/hyperactivity disorder. Journal of Child and Adolescent Psychopharmacology. 2009; 19(6):663-671
- 585. Sonuga-Barke EJ, Coghill D, DeBacker M, Swanson J. Measuring methylphenidate response in attention-deficit/hyperactvity disorder: how are laboratory classroom-based measures related to parent ratings? Journal of Child and Adolescent Psychopharmacology. 2009; 19(6):691-8
- 586. Sonuga-Barke EJ, Coghill D, Markowitz JS, Swanson JM, Vandenberghe M, Hatch SJ. Sex differences in the response of children with ADHD to once-daily formulations of methylphenidate. Journal of the American Academy of Child and Adolescent Psychiatry. 2007; 46(6):701-10
- 587. Sonuga-Barke EJ, Coghill D, Wigal T, DeBacker M, Swanson J. Adverse reactions to methylphenidate treatment for attention-deficit/hyperactivity disorder: structure and associations with clinical characteristics and symptom control. Journal of Child and Adolescent Psychopharmacology. 2009; 19(6):683-90
- 588. Sonuga-Barke EJ, Van Lier P, Swanson JM, Coghill D, Wigal S, Vandenberghe M et al. Heterogeneity in the pharmacodynamics of two long-acting methylphenidate formulations for children with attention deficit/hyperactivity disorder. A growth mixture modelling analysis. European Child and Adolescent Psychiatry. 2008; 17(4):245-54
- 589. Spencer SV, Hawk LW, Jr., Richards JB, Shiels K, Pelham WE, Jr., Waxmonsky JG. Stimulant treatment reduces lapses in attention among children with ADHD: the effects of methylphenidate on intra-individual response time distributions. Journal of Abnormal Child Psychology. 2009; 37(6):805-16
- 590. Spencer T, Biederman J, Coffey B, Geller D, Crawford M, Bearman SK et al. A double-blind comparison of desipramine and placebo in children and adolescents with chronic tic disorder and comorbid attention-deficit/hyperactivity disorder. Archives of General Psychiatry. 2002; 59(7):649-56
- 591. Spencer T, Biederman J, Wilens T, Doyle R, Surman C, Prince J et al. A large, double-blind, randomized clinical trial of methylphenidate in the treatment of adults with attention-deficit/hyperactivity disorder. Biological Psychiatry. 2005; 57(5):456-63
- 592. Spencer T, Heiligenstein JH, Biederman J, Faries DE, Kratochvil CJ, Conners CK et al. Results from 2 proof-of-concept, placebo-controlled studies of atomoxetine in children with attention-deficit/hyperactivity disorder. Journal of Clinical Psychiatry. 2002; 63(12):1140-7
- 593. Spencer T, Wilens T, Biederman J, Faraone SV, Ablon JS, Lapey K. A double-blind, crossover comparison of methylphenidate and placebo in adults with childhood-onset

- attention-deficit hyperactivity disorder. Archives of General Psychiatry. 1995; 52(6):434-43
- 594. Spencer TJ, Adler LA, McGough JJ, Muniz R, Jiang H, Pestreich L. Efficacy and safety of dexmethylphenidate extended-release capsules in adults with attention-deficit/hyperactivity disorder. Biological Psychiatry. 2007; 61(12):1380-1387
- 595. Spencer TJ, Adler LA, Weisler RH, Youcha SH. Triple-bead mixed amphetamine salts (SPD465), a novel, enhanced extended-release amphetamine formulation for the treatment of adults with ADHD: a randomized, double-blind, multicenter, placebocontrolled study. Journal of Clinical Psychiatry. 2008; 69(9):1437-1448
- 596. Spencer TJ, Landgraf JM, Adler LA, Weisler RH, Anderson CS, Youcha SH. Attention-deficit/hyperactivity disorder-specific quality of life with triple-bead mixed amphetamine salts (SPD465) in adults: results of a randomized, double-blind, placebo-controlled study. Journal of Clinical Psychiatry. 2008; 69(11):1766-75
- 597. Spencer TJ, Mick E, Surman CBH, Hammerness P, Doyle R, Aleardi M et al. A randomized, single-blind, substitution study of OROS methylphenidate (Concerta) in ADHD adults receiving immediate release methylphenidate. Journal of Attention Disorders. 2011; 15(4):286-294
- 598. Spencer TJ, Sallee FR, Gilbert DL, Dunn DW, McCracken JT, Coffey BJ et al. Atomoxetine treatment of ADHD in children with comorbid Tourette syndrome. Journal of Attention Disorders. 2008; 11(4):470-81
- 599. Stein MA, Sikirica V, Weiss MD, Robertson B, Lyne A, Newcorn JH. Does guanfacine extended release impact functional impairment in children with attention-deficit/hyperactivity disorder? results from a randomized controlled trial. CNS Drugs. 2015; 29(11):953-62
- 600. Stein MA, Waldman ID, Charney E, Aryal S, Sable C, Gruber R et al. Dose effects and comparative effectiveness of extended release dexmethylphenidate and mixed amphetamine salts. Journal of Child and Adolescent Psychopharmacology. 2011; 21(6):581-8
- 601. Steiner NJ, Frenette EC, Rene KM, Brennan RT, Perrin EC. In-school neurofeedback training for ADHD: Sustained improvements from a randomized control trial. Pediatrics. 2014; 133(3):483-492
- 602. Stocks JD, Taneja BK, Baroldi P, Findling RL. A phase 2a randomized, parallel group, dose-ranging study of molindone in children with attention-deficit/hyperactivity disorder and persistent, serious conduct problems. Journal of Child and Adolescent Psychopharmacology. 2012; 22(2):102-11
- 603. Strand MT, Hawk LW, Jr., Bubnik M, Shiels K, Pelham WE, Jr., Waxmonsky JG. Improving working memory in children with attention-deficit/hyperactivity disorder: the separate and combined effects of incentives and stimulant medication. Journal of Abnormal Child Psychology. 2012; 40(7):1193-207
- 604. Stray LL, Stray T, Iversen S, Ruud A, Ellertsen B. Methylphenidate improves motor functions in children diagnosed with Hyperkinetic Disorder. Behavioral and Brain Functions. 2009; 5:21
- 605. Su Y, Yang L, Stein MA, Cao Q, Wang Y. Osmotic Release Oral System Methylphenidate Versus Atomoxetine for the Treatment of Attention-Deficit/Hyperactivity Disorder in Chinese Youth: 8-Week Comparative Efficacy and 1-Year Follow-Up. Journal of Child and Adolescent Psychopharmacology. 2016; 26(4):362-71

- 606. Sung M, Fung DS, Cai Y, Ooi YP. Pharmacological management in children and adolescents with pervasive developmental disorder. Australian and New Zealand Journal of Psychiatry. 2010; 44(5):410-28
- 607. Surman C, Hammerness P, Petty C, Doyle R, Chu N, Gebhard N et al. Atomoxetine in the treatment of adults with subthreshold and or late onset attention-deficit hyperactivity disorder-not otherwise specified (ADHD-NOS): A prospective open-label 6-week study. CNS Neuroscience & Therapeutics. 2010; 16(1):6-12
- 608. Sutherland SM, Adler LA, Chen C, Smith MD, Feltner DE. An 8-week, randomized controlled trial of atomoxetine, atomoxetine plus buspirone, or placebo in adults with ADHD. Journal of Clinical Psychiatry. 2012; 73(4):445-50
- 609. Svanborg P, Thernlund G, Gustafsson PA, Hagglof B, Poole L, Kadesjo B. Efficacy and safety of atomoxetine as add-on to psychoeducation in the treatment of attention deficit/hyperactivity disorder: a randomized, double-blind, placebo-controlled study in stimulant-naive Swedish children and adolescents. European Child and Adolescent Psychiatry. 2009; 18(4):240-9
- 610. Svanborg P, Thernlund G, Gustafsson PA, Hagglof B, Schacht A, Kadesjo B. Atomoxetine improves patient and family coping in attention deficit/hyperactivity disorder: A randomized, double-blind, placebo-controlled study in Swedish children and adolescents. European Child and Adolescent Psychiatry. 2009; 18(12):725-735
- 611. Swanson J, Greenhill L, Wigal T, Kollins S, Stehli A, Davies M et al. Stimulant-related reductions of growth rates in the PATS. Journal of the American Academy of Child and Adolescent Psychiatry. 2006; 45(11):1304-13
- 612. Swanson JM, Greenhill LL, Lopez FA, Sedillo A, Earl CQ, Jiang JG et al. Modafinil film-coated tablets in children and adolescents with attention-deficit/hyperactivity disorder: results of a randomized, double-blind, placebo-controlled, fixed-dose study followed by abrupt discontinuation. Journal of Clinical Psychiatry. 2006; 67(1):137-47
- 613. Swearingen D, Pennick M, Shojaei A, Lyne A, Fiske K. A phase I, randomized, open-label, crossover study of the single-dose pharmacokinetic properties of guanfacine extended-release 1-, 2-, and 4-mg tablets in healthy adults. Clinical Therapeutics. 2007; 29(4):617-25
- 614. Szobot CM, Rohde LA, Katz B, Ruaro P, Schaefer T, Walcher M et al. A randomized crossover clinical study showing that methylphenidate-SODAS improves attention-deficit/hyperactivity disorder symptoms in adolescents with substance use disorder. Brazilian Journal of Medical and Biological Research. 2008; 41(3):250-7
- 615. Takahashi M, Takita Y, Yamazaki K, Hayashi T, Ichikawa H, Kambayashi Y et al. A randomized, double-blind, placebo-controlled study of atomoxetine in Japanese children and adolescents with attention-deficit/hyperactivity disorder. Journal of Child and Adolescent Psychopharmacology. 2009; 19(4):341-350
- 616. Takahashi N, Koh T, Tominaga Y, Saito Y, Kashimoto Y, Matsumura T. A randomized, double-blind, placebo-controlled, parallel-group study to evaluate the efficacy and safety of osmotic-controlled release oral delivery system methylphenidate HCl in adults with attention-deficit/hyperactivity disorder in Japan. World Journal of Biological Psychiatry. 2014; 15(6):488-98
- 617. Tamm L, Adinoff B, Nakonezny PA, Winhusen T, Riggs P. Attentiondeficit/hyperactivity disorder subtypes in adolescents with comorbid substance-use disorder. American Journal of Drug and Alcohol Abuse. 2012; 38(1):93-100

- 618. Tamm L, Carlson CL. Task demands interact with the single and combined effects of medication and contingencies on children with ADHD. Journal of Attention Disorders. 2007; 10(4):372-80
- 619. Taragin D, Berman S, Zelnik N, Karni A, Tirosh E. Parents' attitudes toward methylphenidate using n-of-1 trial: a pilot study. Attention Deficit and Hyperactivity Disorders. 2013; 5(2):105-9
- 620. Taylor FB, Russo J. Efficacy of modafinil compared to dextroamphetamine for the treatment of attention deficit hyperactivity disorder in adults. Journal of Child and Adolescent Psychopharmacology. 2000; 10(4):311-20
- 621. Taylor FB, Russo J. Comparing guanfacine and dextroamphetamine for the treatment of adult attention-deficit/hyperactivity disorder. Journal of Clinical Psychopharmacology. 2001; 21(2):223-8
- 622. Tebartz van Elst L, Maier S, Kloppel S, Graf E, Killius C, Rump M et al. The effect of methylphenidate intake on brain structure in adults with ADHD in a placebo-controlled randomized trial. Journal of Psychiatry and Neuroscience. 2016; 41(6):422-430
- 623. Tehrani-Doost M, Moallemi S, Shahrivar Z. An open-label trial of reboxetine in children and adolescents with attention-deficit/hyperactivity disorder. Journal of Child and Adolescent Psychopharmacology. 2008; 18(2):179-84
- 624. Tellechea N GA, Barros HT, Hibig A. Efficacy of imipramine in children with attention deficit hyperactivity disorder. International Pediatrics. 1991; 6(4):343-346
- 625. Tenenbaum S, Paull JC, Sparrow EP, Dodd DK, Green L. An experimental comparison of pycnogenol and methylphenidate in adults with attention-deficit/hyperactivity disorder (ADHD). Journal of Attention Disorders. 2002; 6(2):49-60
- 626. Ter-Stepanian M, Grizenko N, Zappitelli M, Joober R. Clinical response to methylphenidate in children diagnosed with attention-deficit hyperactivity disorder and comorbid psychiatric disorders. Canadian Journal of Psychiatry. 2010; 55(5):305-12
- 627. Thomson A, Maltezos S, Paliokosta E, Xenitidis K. Amfetamine for attention deficit hyperactivity disorder in people with intellectual disabilities. Cochrane database of systematic reviews (Online). 2009; (1):CD007009
- 628. Thomson A, Maltezos S, Paliokosta E, Xenitidis K. Risperidone for attention-deficit hyperactivity disorder in people with intellectual disabilities. Cochrane Database of Systematic Reviews 2009, Issue 2. Art. No.: CD007011. DOI: 10.1002/14651858.CD007011.pub2.
- 629. Thurstone C, Riggs PD, Salomonsen-Sautel S, Mikulich-Gilbertson SK. Randomized, controlled trial of atomoxetine for attention-deficit/hyperactivity disorder in adolescents with substance use disorder. Journal of the American Academy of Child and Adolescent Psychiatry. 2010; 49(6):573-582
- 630. Torrioli MG, Vernacotola S, Peruzzi L, Tabolacci E, Mila M, Militerni R et al. A double-blind, parallel, multicenter comparison of L-acetylcarnitine with placebo on the attention deficit hyperactivity disorder in fragile X syndrome boys. American Journal of Medical Genetics Part A. 2008; 146A(7):803-12
- 631. Tramontina S, Zeni CP, Ketzer CR, Pheula GF, Narvaez J, Rohde LA. Aripiprazole in children and adolescents with bipolar disorder comorbid with attention-deficit/hyperactivity disorder: A pilot randomized clinical trial. Journal of Clinical Psychiatry. 2009; 70(5):756-764

- 632. Treatment of ADHD in children with tics. American Journal of Nursing. 2002; 102(9):24D
- 633. Treatment of ADHD in children with tics: a randomized controlled trial. Neurology. 2002; 58(4):527-36
- 634. Trzepacz PT, Spencer TJ, Zhang S, Bangs ME, Witte MM, Desaiah D. Effect of atomoxetine on Tanner stage sexual development in children and adolescents with attention deficit/hyperactivity disorder: 18-month results from a double-blind, placebo-controlled trial. Current Medical Research and Opinion. 2011; 27(Suppl 2):45-52
- 635. Tucha L, Tucha O, Sontag TA, Stasik D, Laufkötter R, Lange KW. Differential effects of methylphenidate on problem solving in adults with ADHD. Journal of Attention Disorders. 2011; 15(2):161-173
- 636. Upadhyaya H, Ramos-Quiroga JA, Adler LA, Williams D, Tanaka Y, Lane JR et al. Maintenance of response after open-label treatment with atomoxetine hydrochloride in international European and non-European adult outpatients with attention-deficit/hyperactivity disorder: A placebo-controlled, randomised withdrawal study. European Journal of Psychiatry. 2013; 27(3):185-205
- 637. Upadhyaya H, Tanaka Y, Lipsius S, Kryzhanovskaya LA, Lane JR, Escobar R et al. Time-to-onset and -resolution of adverse events before/after atomoxetine discontinuation in adult patients with ADHD. Postgraduate Medicine. 2015; 127(7):677-85
- 638. van der Donk ML, Hiemstra-Beernink AC, Tjeenk-Kalff AC, van der Leij AV, Lindauer RJ. Interventions to improve executive functioning and working memory in schoolaged children with AD(H)D: a randomised controlled trial and stepped-care approach. BMC Psychiatry. 2013; 13:23
- 639. Van Der Heijden KB, Smits MG, Van Someren EJW, Ridderinkhof KR, Gunning WB. Effect of melatonin on sleep, behavior, and cognition in ADHD and chronic sleep-onset insomnia. Journal of the American Academy of Child and Adolescent Psychiatry. 2007; 46(2):233-241
- 640. van der Kolk A, Bouwmans CAM, Schawo SJ, Buitelaar JK, van Agthoven M, Hakkaart-van Roijen L. Association between quality of life and treatment response in children with attention deficit hyperactivity disorder and their parents. Journal of Mental Health Policy and Economics. 2014; 17(3):119-129
- 641. van der Meer JM, Harfterkamp M, van de Loo-Neus G, Althaus M, de Ruiter SW, Donders AR et al. A randomized, double-blind comparison of atomoxetine and placebo on response inhibition and interference control in children and adolescents with autism spectrum disorder and comorbid attention-deficit/hyperactivity disorder symptoms. Journal of Clinical Psychopharmacology. 2013; 33(6):824-7
- 642. Van der Oord S, Prins PJ, Oosterlaan J, Emmelkamp PM. Efficacy of methylphenidate, psychosocial treatments and their combination in school-aged children with ADHD: a meta-analysis. Clinical Psychology Review. 2008; 28(5):783-800
- 643. Van der Oord S, Prins PJM, Oosterlaan J, Emmelkamp PMG. Does brief, clinically based, intensive multimodal behavior therapy enhance the effects of methylphenidate in children with ADHD? European Child and Adolescent Psychiatry. 2007; 16(1):48-57
- output 644. van der Schans J, Kotsopoulos N, Hoekstra PJ, Hak E, Postma MJ. Costeffectiveness of extended-release methylphenidate in children and adolescents with

- attention-deficit/hyperactivity disorder sub-optimally treated with immediate release methylphenidate. PloS One. 2015; 10(5):e0127237
- 645. Verster JC, Bekker EM, De RM, Minova A, Eijken EJE, Kooij JJS et al. Methylphenidate significantly improves driving performance of adults with attention-deficit hyperactivity disorder: A randomized crossover trial. Journal of Psychopharmacology. 2008; 22(3):230-237
- 646. Verster JC, Bekker EM, Kooij JJS, Buitelaar JK, Verbaten MN, Volkerts ER et al. Methylphenidate significantly improves declarative memory functioning of adults with ADHD. Psychopharmacology. 2010; 212(2):277-281
- 647. Wang Y, Zheng Y, Du Y, Song D, Shin YJ, Cho S et al. Atomoxetine versus methylphenidate in paediatric outpatients with attention deficit hyperactivity disorder: A randomized, double-blind comparison trial. Australian and New Zealand Journal of Psychiatry. 2007; 41(3):222-230
- 648. Warden D, Riggs PD, Min SJ, Mikulich-Gilbertson SK, Tamm L, Trello-Rishel K et al. Major depression and treatment response in adolescents with ADHD and substance use disorder. Drug and Alcohol Dependence. 2012; 120(1-3):214-9
- 649. Waxmonsky J, Pelham WE, Gnagy E, Cummings MR, O'Connor B, Majumdar A et al. The efficacy and tolerability of methylphenidate and behavior modification in children with attention-deficit/hyperactivity disorder and severe mood dysregulation. Journal of Child and Adolescent Psychopharmacology. 2008; 18(6):573-588
- 650. Waxmonsky JG, Waschbusch DA, Akinnusi O, Pelham WE. A comparison of atomoxetine administered as once versus twice daily dosing on the school and home functioning of children with attention-deficit/hyperactivity disorder. Journal of Child and Adolescent Psychopharmacology. 2011; 21(1):21-32
- 651. Waxmonsky JG, Waschbusch DA, Babinski DE, Humphrey HH, Alfonso A, Crum KI et al. Does pharmacological treatment of ADHD in adults enhance parenting performance? Results of a double-blind randomized trial. CNS Drugs. 2014; 28(7):665-77
- 652. Weber W, Vander SA, McCarty RL, Weiss NS, Biederman J, McClellan J. Hypericum perforatum (St John's wort) for attention-deficit/hyperactivity disorder in children and adolescents: a randomized controlled trial. JAMA. 2008; 299(22):2633-2641
- 653. Wehmeier PM, Dittmann RW, Banaschewski T, Schacht A. Does stimulant pretreatment modify atomoxetine effects on core symptoms of ADHD in children assessed by quantitative measurement technology? Journal of Attention Disorders. 2014; 18(2):105-16
- 654. Wehmeier PM, Dittmann RW, Schacht A, Minarzyk A, Lehmann M, Sevecke K et al. Effectiveness of atomoxetine and quality of life in children with attention-deficit/hyperactivity disorder as perceived by patients, parents, and physicians in an open-label study. Journal of Child and Adolescent Psychopharmacology. 2007; 17(6):813-30
- 655. Wehmeier PM, Kipp L, Banaschewski T, Dittmann RW, Schacht A. Does comorbid disruptive behavior modify the effects of atomoxetine on ADHD symptoms as measured by a continuous performance test and a motion tracking device? Journal of Attention Disorders. 2015; 19(7):591-602
- 656. Wehmeier PM, Schacht A, Dittmann RW, Helsberg K, Schneider-Fresenius C, Lehmann M et al. Effect of atomoxetine on quality of life and family burden: results from a randomized, placebo-controlled, double-blind study in children and

- adolescents with ADHD and comorbid oppositional defiant or conduct disorder. Quality of Life Research. 2011; 20(5):691-702
- 657. Wehmeier PM, Schacht A, Ulberstad F, Lehmann M, Schneider-Fresenius C, Lehmkuhl G et al. Does atomoxetine improve executive function, inhibitory control, and hyperactivity? Results from a placebo-controlled trial using quantitative measurement technology. Journal of Clinical Psychopharmacology. 2012; 32(5):653-60
- 658. Wehmeier PM, Schacht A, Wolff C, Otto WR, Dittmann RW, Banaschewski T. Neuropsychological outcomes across the day in children with attention-deficit/hyperactivity disorder treated with atomoxetine: results from a placebo-controlled study using a computer-based continuous performance test combined with an infra-red motion-tracking device. Journal of Child and Adolescent Psychopharmacology. 2011; 21(5):433-44
- 659. Weisler R, Young J, Mattingly G, Gao J, Squires L, Adler L et al. Long-term safety and effectiveness of lisdexamfetamine dimesylate in adults with attention-deficit/hyperactivity disorder. CNS Spectrums. 2009; 14(10):573-85
- 660. Weisler RH, Pandina GJ, Daly EJ, Cooper K, Gassmann-Mayer C, Investigators ATTS. Randomized clinical study of a histamine H3 receptor antagonist for the treatment of adults with attention-deficit hyperactivity disorder. CNS Drugs. 2012; 26(5):421-34
- 661. Weiss M, Hechtman L. A randomized double-blind trial of paroxetine and/or dextroamphetamine and problem-focused therapy for attention-deficit/hyperactivity disorder in adults. Journal of Clinical Psychiatry. 2006; 67(4):611-9
- 662. Weiss M, Murray C, Wasdell M, Greenfield B, Giles L, Hechtman L. A randomized controlled trial of CBT therapy for adults with ADHD with and without medication. BMC Psychiatry. 2012; 12:30
- 663. Weiss M, Tannock R, Kratochvil C, Dunn D, Velez-Borras J, Thomason C et al. A randomized, placebo-controlled study of once-daily atomoxetine in the school setting in children with ADHD. Journal of the American Academy of Child and Adolescent Psychiatry. 2005; 44(7):647-55
- 664. Weiss M, Wasdell M, Patin J. A post hoc analysis of d-threo-methylphenidate hydrochloride (focalin) versus d,l-threo-methylphenidate hydrochloride (ritalin). Journal of the American Academy of Child and Adolescent Psychiatry. 2004; 43(11):1415-21
- 665. Wender PH, Reimherr FW, Marchant BK, Sanford ME, Czajkowski LA, Tomb DA. A one year trial of methylphenidate in the treatment of ADHD. Journal of Attention Disorders. 2011; 15(1):36-45
- 666. Wender PH, Reimherr FW, Wood D, Ward M. A controlled study of methylphenidate in the treatment of attention deficit disorder, residual type, in adults. American Journal of Psychiatry. 1985; 142(5):547-52
- 667. Wernicke JF, Adler L, Spencer T, West SA, Allen AJ, Heiligenstein J et al. Changes in symptoms and adverse events after discontinuation of atomoxetine in children and adults with attention deficit/hyperactivity disorder: a prospective, placebo-controlled assessment. Journal of Clinical Psychopharmacology. 2004; 24(1):30-5
- 668. Werry JS, Aman MG, Diamond E. Imipramine and methylphenidate in hyperactive children. Journal of Child Psychology and Psychiatry and Allied Disciplines. 1980; 21(1):27-35

- 669. Westover AN, Nakonezny PA, Winhusen T, Adinoff B, Vongpatanasin W. Risk of methylphenidate-induced prehypertension in normotensive adult smokers with attention deficit hyperactivity disorder. Journal of Clinical Hypertension. 2013; 15(2):124-32
- 670. Wietecha L, Williams D, Shaywitz S, Shaywitz B, Hooper SR, Wigal SB et al. Atomoxetine improved attention in children and adolescents with attention-deficit/hyperactivity disorder and dyslexia in a 16 week, acute, randomized, double-blind trial. Journal of Child and Adolescent Psychopharmacology. 2013; 23(9):605-13
- 671. Wietecha L, Young J, Ruff D, Dunn D, Findling RL, Saylor K. Atomoxetine once daily for 24 weeks in adults with attention-deficit/hyperactivity disorder (ADHD): impact of treatment on family functioning. Clinical Neuropharmacology. 2012; 35(3):125-33
- 672. Wietecha LA, Williams DW, Herbert M, Melmed RD, Greenbaum M, Schuh K. Atomoxetine treatment in adolescents with attention-deficit/hyperactivity disorder. Journal of Child and Adolescent Psychopharmacology. 2009; 19(6):719-30
- 673. Wigal S, Swanson JM, Feifel D, Sangal RB, Elia J, Casat CD et al. A double-blind, placebo-controlled trial of dexmethylphenidate hydrochloride and d,l-threo-methylphenidate hydrochloride in children with attention-deficit/hyperactivity disorder. Journal of the American Academy of Child and Adolescent Psychiatry. 2004; 43(11):1406-14
- Wigal S, Wigal T, Schuck S, Williamson D, Armstrong RB, Brams M et al. Effect of oros methylphenidate treatment on reading performance in children with ADHD.
 163rd Annual Meeting of the American Psychiatric Association; 2010 May 22-26; New Orleans, LA. 2010;
- 675. Wigal SB, Childress AC, Belden HW, Berry SA. NWP06, an extended-release oral suspension of methylphenidate, improved attention-deficit/hyperactivity disorder symptoms compared with placebo in a laboratory classroom study. Journal of Child and Adolescent Psychopharmacology. 2013; 23(1):3-10
- 676. Wigal SB, Greenhill LL, Nordbrock E, Connor DF, Kollins SH, Adjei A et al. A randomized placebo-controlled double-blind study evaluating the time course of response to methylphenidate hydrochloride extended-release capsules in children with attention-deficit/hyperactivity disorder. Journal of Child and Adolescent Psychopharmacology. 2014; 24(10):562-9
- 677. Wigal SB, Gupta S, Heverin E, Starr HL. Pharmacokinetics and therapeutic effect of OROS methylphenidate under different breakfast conditions in children with attention-deficit/hyperactivity disorder. Journal of Child and Adolescent Psychopharmacology. 2011; 21(3):255-63
- 678. Wigal SB, Jun A, Wong AA, Stehli A, Steinberg-Epstein R, Lerner MA. Does prior exposure to stimulants in children with ADHD impact cardiovascular parameters from lisdexamfetamine dimesylate? Postgraduate Medicine. 2010; 122(5):27-34
- 679. Wigal SB, Kollins SH, Childress AC, Adeyi B. Efficacy and tolerability of lisdexamfetamine dimesylate in children with attention-deficit/hyperactivity disorder: sex and age effects and effect size across the day. Child & Adolescent Psychiatry & Mental Health. 2010; 4:32
- 680. Wigal SB, McGough JJ, McCracken JT, Biederman J, Spencer TJ, Posner KL et al. A laboratory school comparison of mixed amphetamine salts extended release (Adderall XR®) and atomoxetine (Strattera®) in school-aged children with attention deficit/hyperactivity disorder. Journal of Attention Disorders. 2005; 9(1):275-289

- 681. Wigal SB, Nordbrock E, Adjei AL, Childress A, Kupper RJ, Greenhill L. Efficacy of methylphenidate hydrochloride extended-release capsules (aptensio xrtm) in children and adolescents with attention-deficit/hyperactivity disorder: a phase III, randomized, double-blind study. CNS Drugs. 2015; 29(4):331-40
- 682. Wigal SB, Wigal T, Childress A, Donnelly GA, Reiz JL. The Time Course of Effect of Multilayer-Release Methylphenidate Hydrochloride Capsules: A Randomized, Double-Blind Study of Adults With ADHD in a Simulated Adult Workplace Environment. Journal of Attention Disorders. 2016; 17:17
- 683. Wigal SB, Wigal T, Schuck S, Brams M, Williamson D, Armstrong RB et al. Academic, behavioral, and cognitive effects of OROS methylphenidate on older children with attention-deficit/hyperactivity disorder. Journal of Child and Adolescent Psychopharmacology. 2011; 21(2):121-131
- 684. Wigal SB, Wong AA, Jun A, Stehli A, Steinberg-Epstein R, Lerner MA. Adverse events in medication treatment-naive children with attention-deficit/hyperactivity disorder: results from a small, controlled trial of lisdexamfetamine dimesylate. Journal of Child and Adolescent Psychopharmacology. 2012; 22(2):149-56
- 685. Wigal T, Brams M, Gasior M, Gao J, Giblin J. Effect size of lisdexamfetamine dimesylate in adults with attention-deficit/hyperactivity disorder. Postgraduate Medicine. 2011; 123(2):169-76
- 686. Wigal T, Brams M, Gasior M, Gao J, Squires L, Giblin J et al. Randomized, double-blind, placebo-controlled, crossover study of the efficacy and safety of lisdexamfetamine dimesylate in adults with attention-deficit/hyperactivity disorder: novel findings using a simulated adult workplace environment design. Behavioral and Brain Functions. 2010; 6:34
- 687. Wigal T, Greenhill L, Chuang S, McGough J, Vitiello B, Skrobala A et al. Safety and tolerability of methylphenidate in preschool children with ADHD. Journal of the American Academy of Child and Adolescent Psychiatry. 2006; 45(11):1294-303
- 688. Wilens TE, Adler LA, Tanaka Y, Xiao F, D'Souza DN, Gutkin SW et al. Correlates of alcohol use in adults with ADHD and comorbid alcohol use disorders: exploratory analysis of a placebo-controlled trial of atomoxetine. Current Medical Research and Opinion. 2011; 27(12):2309-20
- 689. Wilens TE, Adler LA, Weiss MD, Michelson D, Ramsey JL, Moore RJ et al. Atomoxetine treatment of adults with ADHD and comorbid alcohol use disorders. Drug and Alcohol Dependence. 2008; 96(1-2):145-154
- 690. Wilens TE, Boellner SW, Lopez FA, Turnbow JM, Wigal SB, Childress AC et al. Varying the wear time of the methylphenidate transdermal system in children with attention-deficit/hyperactivity disorder. Journal of the American Academy of Child and Adolescent Psychiatry. 2008; 47(6):700-8
- 691. Wilens TE, Bukstein O, Brams M, Cutler AJ, Childress A, Rugino T et al. A controlled trial of extended-release guanfacine and psychostimulants for attention-deficit/hyperactivity disorder. Journal of the American Academy of Child and Adolescent Psychiatry. 2012; 51(1):74-85.e2
- 692. Wilens TE, Hammerness P, Martelon M, Brodziak K, Utzinger L, Wong P. A controlled trial of the methylphenidate transdermal system on before-school functioning in children with attention-deficit/hyperactivity disorder. Journal of Clinical Psychiatry. 2010; 71(5):548-56

- 693. Wilens TE, Klint T, Adler L, West S, Wesnes K, Graff O et al. A randomized controlled trial of a novel mixed monoamine reuptake inhibitor in adults with ADHD. Behavioral and Brain Functions. 2008; 4:24
- 694. Wilens TE, McBurnett K, Bukstein O, McGough J, Greenhill L, Lerner M et al. Multisite controlled study of OROS methylphenidate in the treatment of adolescents with attention-deficit/hyperactivity disorder. Archives of Pediatrics and Adolescent Medicine. 2006; 160(1):82-90
- 695. Wilens TE, Robertson B, Sikirica V, Harper L, Young JL, Bloomfield R et al. A randomized, placebo-controlled trial of guanfacine extended release in adolescents with attention-deficit/hyperactivity disorder. Journal of the American Academy of Child and Adolescent Psychiatry. 2015; 54(11):916-925.e2
- 696. Williams ED, Reimherr FW, Marchant BK, Strong RE, Halls C, Soni P et al. Personality disorder in ADHD Part 1: Assessment of personality disorder in adult ADHD using data from a clinical trial of OROS methylphenidate. Annals of Clinical Psychiatry. 2010; 22(2):84-93
- 697. Williamson D, Murray DW, Damaraju CV, Ascher S, Starr HL. Methylphenidate in children with ADHD with or without learning disability. Journal of Attention Disorders. 2014; 18(2):95-104
- 698. Winhusen TM, Lewis DF, Riggs PD, Davies RD, Adler LA, Sonne S et al. Subjective effects, misuse, and adverse effects of osmotic-release methylphenidate treatment in adolescent substance abusers with attention-deficit/hyperactivity disorder. Journal of Child and Adolescent Psychopharmacology. 2011; 21(5):455-63
- 699. Winhusen TM, Somoza EC, Brigham GS, Liu DS, Green CA, Covey LS et al. Does treatment of attention deficit hyperactivity disorder (ADHD) enhance response to smoking cessation intervention in ADHD smokers? Journal of Clinical Psychiatry. 2010; 71(12):1680-1688
- 700. Winhusen TM, Somoza EC, Brigham GS, Liu DS, Green CA, Covey LS et al. Impact of attention-deficit/hyperactivity disorder (ADHD) treatment on smoking cessation intervention in ADHD smokers: A randomized, double-blind, placebo-controlled trial. Journal of Clinical Psychiatry. 2010; 71(12):1680-1688
- 701. Witt KL, Shelby MD, Itchon-Ramos N, Faircloth M, Kissling GE, Chrisman AK et al. Methylphenidate and amphetamine do not induce cytogenetic damage in lymphocytes of children with ADHD. Journal of the American Academy of Child and Adolescent Psychiatry. 2008; 47(12):1375-83
- 702. Wolraich ML, Greenhill LL, Pelham W, Swanson J, Wilens T, Palumbo D et al. Randomized, controlled trial of oros methylphenidate once a day in children with attention-deficit/hyperactivity disorder. Pediatrics. 2001; 108(4):883-92
- 703. Wong CG, Stevens MC. The effects of stimulant medication on working memory functional connectivity in attention-deficit/hyperactivity disorder. Biological Psychiatry. 2012; 71(5):458-66
- 704. Yang L, Cao Q, Shuai L, Li H, Chan RCK, Wang Y. Comparative study of OROS-MPH and atomoxetine on executive function improvement in ADHD: A randomized controlled trial. International Journal of Neuropsychopharmacology. 2012; 15(1):15-26
- 705. Yang R, Gao W, Li R, Zhao Z. Effect of atomoxetine on the cognitive functions in treatment of attention deficit hyperactivity disorder in children with congenital hypothyroidism: a pilot study. International Journal of Neuropsychopharmacology. 2015; 18(8):pyv044

- 706. Yellin AM SC, Greenberg LM. Effects of imipramine and methylphenidate on behavior of hyperactive children. Research Communications in Psychology, Psychiatry and Behavior. 1978; 3(1):15-26
- 707. Yepes LE, Balka EB, Winsberg BG, Bialer I. Amitriptyline and methylphenidate treatment of behaviorally disordered children. Journal of Child Psychology and Psychiatry and Allied Disciplines. 1977; 18(1):39-52
- 708. Yildiz O, Sismanlar SG, Memik NC, Karakaya I, Agaoglu B. Atomoxetine and methylphenidate treatment in children with ADHD: the efficacy, tolerability and effects on executive functions. Child Psychiatry and Human Development. 2011; 42(3):257-69
- 709. Yilmaz A, Gokcen C, Fettahoglu EC, Ozatalay E. The effect of methylphenidate on executive functions in children with attention-deficit hyperactivity disorder. Bulletin of Clinical Psychopharmacology. 2013; 23(2):162-170
- 710. Young J, Rugino T, Dammerman R, Lyne A, Newcorn JH. Efficacy of guanfacine extended release assessed during the morning, afternoon, and evening using a modified Conners' Parent Rating Scale-revised: Short Form. Journal of Child and Adolescent Psychopharmacology. 2014; 24(8):435-41
- 711. Young JL, Sarkis E, Qiao M, Wietecha L. Once-daily treatment with atomoxetine in adults with attention-deficit/hyperactivity disorder: A 24-week, randomized, double-blind, placebo-controlled trial. Clinical Neuropharmacology. 2011; 34(2):51-60
- 712. Zarinara AR, Mohammadi MR, Hazrati N, Tabrizi M, Rezazadeh SA, Rezaie F et al. Venlafaxine versus methylphenidate in pediatric outpatients with attention deficit hyperactivity disorder: A randomized, double-blind comparison trial. Human Psychopharmacology. 2010; 25(7-8):530-535
- 713. Zeni CP, Tramontina S, Ketzer CR, Pheula GF, Rohde LA. Methylphenidate combined with aripiprazole in children and adolescents with bipolar disorder and attention-deficit/hyperactivity disorder: A randomized crossover trial. Journal of Child and Adolescent Psychopharmacology. 2009; 19(5):553-561
- 714. Zheng Y, Liang JM, Gao HY, Yang ZW, Jia FJ, Liang YZ et al. An open-label, self-control, prospective study on cognitive function, academic performance, and tolerability of osmotic-release oral system methylphenidate in children with attention-deficit hyperactivity disorder. Chinese Medical Journal. 2015; 128(22):2988-97
- 715. Zimovetz E, Setyawan J, Beard S, Hodgkins P. Systematic review of health state utilities in attention deficit hyperactivity disorder (ADHD). Value in Health. 2012; 15 (7):A340
- 716. Zimovetz EA, Beard SM, Hodgkins P, Bischof M, Mauskopf JA, Setyawan J. A costutility analysis of lisdexamfetamine versus atomoxetine in the treatment of children and adolescents with attention-deficit/hyperactivity disorder and inadequate response to methylphenidate. CNS Drugs. 2016; 30(10):985-96
- 717. Zimovetz EA, Joseph A, Ayyagari R, Mauskopf JA. A cost-effectiveness analysis of lisdexamfetamine dimesylate in the treatment of adults with attention-deficit/hyperactivity disorder in the UK. European Journal of Health Economics. 2017; Epublication
- 718. Zupancic JAF, Miller A, Raina P. A review of therapies for attention deficit/hyperactivity disorder, Part 3: Economic evaluation of pharmaceutical and psychological/behavioural therapies for attentiondeficit/ hyperactivity disorder.

Ottawa. Canadian Coordinating Office for Health Technology Assessment, 1998. Available from: https://www.cadth.ca/media/pdf/adhd_tr_e.pdf

Appendices

Appendix A: Review protocols

A.1 Pharmacological efficacy

Table 74: Review protocol: Pharmacological efficacy

Field	Content
Review question	What is the most clinically and cost-effective pharmacological treatment for children, young people and adults with ADHD?
Type of review question	Intervention
	A review of health economic evidence related to the same review question was conducted in parallel with this review. For details see the health economic review protocol for this NICE guideline.
Objective of the review	Inform recommendations into which drugs to use for people with ADHD when medication is indicated
Eligibility criteria – population / disease / condition / issue / domain	Children, young people and adults with ADHD Stratified by:
	Age – under 5, 5 to 18, over 18
Eligibility criteria – interventions	The following treatments (all doses), received for a minimum of 2 weeks:
	Methylphenidate
	Methylphenidate modified release
	Dexamfetamine
	Lisdexamfetamine dimesylate
	Atomoxetine
	Guanfacine
	Clonidine
	Tricyclic antidepressants
	SSRIs
	SNRIs
	MAOIs
	Risperidone
	Olanzapine
	Clozapine
	Haloperidol
	Quetiapine
	Aripiprazole
	Carbamazepine
	Valproate
	Lamotrigine
	Lithium
	Asenapine
	Buspirone
	Bupropion
	Nicotine
	Modafinil
	Melatonin

Field	Content
	Sativex
	Acetylycholinesterase inhibitors
	Antiparkinson medication
	Combinations of the above
Eligibility criteria –	Placebo
comparator(s) / control or reference (gold) standard	Each other
Outcomes and prioritisation	Critical
	Quality of life [continuous]
	ADHD symptoms (total; parent) [continuous] [children and young people]
	ADHD symptoms (total; teacher) [continuous] [children and young people]
	ADHD symptoms (total; self-rated in young people 13-18 years and adults) [continuous]
	ADHD symptoms (total; carer/partner) [continuous] [adults]
	ADHD symptoms (total; investigator) [continuous]
	ADHD symptoms (inattention; parent) [continuous] [children and young people]
	ADHD symptoms (inattention; teacher) [continuous] [children and young people]
	ADHD symptoms (inattention; self-rated in young people 13-18 years and adults) [continuous]
	ADHD symptoms (inattention; carer/partner) [continuous] [adults]
	ADHD symptoms (inattention; investigator) [continuous]
	ADHD symptoms (hyperactivity; parent) [continuous] [children and young people]
	ADHD symptoms (hyperactivity; teacher) [continuous] [children and young people]
	ADHD symptoms (hyperactivity; self-rated in children 13-18 years and adults) [continuous]
	ADHD symptoms (hyperactivity; carer/partner) [continuous] [adults] ADHD symptoms (hyperactivity; investigator) [continuous]
	Clinical Global Impressions scale (improved or much improved)
	[dichotomous]
	Important
	Serious adverse events (all) [dichotomous]
	Behavioural (children)/Functional (adults) measures [continuous] Emotional dysregulation [continuous]
	Academic outcomes (children) [continuous]
	Substance use (alcohol and drug use) [dichotomous]
	Self-harm [dichotomous]
	Outcomes to be stratified into short term (up to 3 months follow-up) and long term (>3 months follow-up). Where multiple timepoints are reported within each definition, the longest timepoint only will be extracted.
	ADHD symptoms outcomes to be preferentially extracted as continuous outcomes where available. If only dichotomous outcomes available

Field	Content
	from individual study, dichotomous outcomes will be extracted.
Eligibility criteria – study design	Blinded RCTs only
Other inclusion exclusion criteria	Studies will be excluded if ADHD diagnosis made not using DSM-III or ICD-10 or later versions. Studies evaluating treatments for ADHD in a population of people with autistic spectrum disorder will be included if no formal diagnosis of ADHD is made but there is evidence of moderate to severe symptoms of hyperactivity, impulsivity and/or inattention through validated symptom questionnaires. Crossover trials will be excluded if there is an inappropriate washout period (specific to pharmacokinetics of drug involved) Studies will be excluded if the population is selected entirely on the basis of being responders to the drug under investigation (e.g. inclusion criteria previously responded to methylphenidate, interventions are methylphenidate and placebo)
Proposed sensitivity / subgroup analysis, or meta-regression	Presence or absence of co-existing conditions (inc. intellectual disability, ASD, epilepsy, affective disorders, tic disorder, personality disorder, addiction, CD/ODD) Additional age groups (13-18, 18-25, 25-65, >65) Severity (mild, moderate severe) Dose (low, medium, high) Diagnostic method (DSM vs ICD) Region (UK vs Europe vs US vs Japan) Setting (looked after/secure estate vs general) Titration (fixed dose vs titrated)
Selection process – duplicate screening / selection / analysis	A sample of at least 10% of the abstract lists were double-sifted by a senior research fellow and discrepancies rectified, with committee input where consensus could not be reached, for more information please see the separate Methods report for this guideline.
Data management (software)	Pairwise meta-analyses were performed using Cochrane Review Manager (RevMan5). GRADEpro was used to assess the quality of evidence for each outcome. Endnote for bibliography, citations, sifting and reference management.
Information sources – databases and dates	Clinical search databases to be used: Medline, Embase, Cochrane Library, PsycINFO Date: From October 2007 Health economics search databases to be used: Medline, Embase, NHSEED, HTA Date: Medline, Embase from 2014 NHSEED, HTA – from 2008 Language: Restrict to English only Supplementary search techniques: backward citation searching Key papers: Not known
Identify if an update	Yes, 2009
Author contacts	https://www.nice.org.uk/guidance/cg72
Highlight if amendment to previous protocol	Not an amendment
Search strategy – for one database	For details please see appendix B
Data collection process – forms / duplicate	A standardised evidence table format will be used, and published as appendix D of the evidence report.
Data items – define all	For details please see evidence tables in Appendix D (clinical evidence

Field	Content
variables to be collected	tables) or H (health economic evidence tables).
Methods for assessing bias at outcome / study level	Standard study checklists were used to critically appraise individual studies. For details please see section 6.2 of Developing NICE guidelines: the manual The risk of bias across all available evidence was evaluated for each outcome using an adaptation of the 'Grading of Recommendations Assessment, Development and Evaluation (GRADE) toolbox' developed by the international GRADE working group http://www.gradeworkinggroup.org/
Criteria for quantitative synthesis	For details please see section 6.4 of Developing NICE guidelines: the manual.
Methods for quantitative analysis – combining studies and exploring (in)consistency	For details please see the separate Methods report for this guideline.
Meta-bias assessment – publication bias, selective reporting bias	For details please see section 6.2 of Developing NICE guidelines: the manual.
Confidence in cumulative evidence	For details please see sections 6.4 and 9.1 of Developing NICE guidelines: the manual and the methods section of this guideline.
Rationale / context – what is known	For details please see the introduction to the evidence review.
Describe contributions of authors and guarantor	A multidisciplinary committee developed the evidence review. The committee was convened by the National Guideline Centre (NGC) and chaired by Gillian Baird in line with section 3 of Developing NICE guidelines: the manual and the methods section of this guideline. Staff from NGC undertook systematic literature searches, critically
	appraised the evidence, conducted meta-analysis and cost- effectiveness analysis where appropriate, and drafted the evidence review in collaboration with the committee. For details please see Developing NICE guidelines: the manual.
Sources of funding / support	NGC is funded by NICE and hosted by the Royal College of Physicians.
Name of sponsor	NGC is funded by NICE and hosted by the Royal College of Physicians.
Roles of sponsor	NICE funds NGC to develop guidelines for those working in the NHS, public health and social care in England.
PROSPERO registration number	Not registered

Table 75: Health economic review protocol

	•
Review question	All questions – health economic evidence
Objective s	To identify health economic studies relevant to any of the review questions.
Search criteria	Populations, interventions and comparators must be as specified in the clinical review protocols in appendix A above. Studies must be of a relevant health economic study design (cost–utility analysis, cost–effectiveness analysis, cost–benefit analysis, cost–consequences analysis, comparative cost analysis). Studies must not be a letter, editorial or commentary, or a review of health economic evaluations. (Recent reviews will be ordered although not reviewed. The bibliographies

Review	All
question	All questions – health economic evidence
	will be checked for relevant studies, which will then be ordered.) Unpublished reports will not be considered unless submitted as part of a call for evidence.
	Studies must be in English.
Search strategy	A health economic study search will be undertaken using population-specific terms and a health economic study filter – see appendix B [in the Full guideline]. For questions being updated, the search will be run from December 2007, which was the cut-off date for the searches conducted for NICE guideline CG72
Review strategy	Studies not meeting any of the search criteria above will be excluded. Studies published before 2001, abstract-only studies and studies from non-OECD countries or the USA will also be excluded. Studies published after 2001 that were included in the previous guideline will be reassessed for inclusion and may be included or selectively excluded based on their relevance to the questions covered in this update and whether more applicable evidence is also identified. Each remaining study will be assessed for applicability and methodological limitations using the NICE economic evaluation checklist which can be found in appendix H of Developing NICE guidelines: the manual (2014). ⁴⁷⁴ Inclusion and exclusion criteria If a study is rated as both 'Directly applicable' and with 'Minor limitations' then it will be included in the guideline. A health economic evidence table will be completed and it will be included in the health economic evidence profile. If a study is rated as either 'Not applicable' or with 'Very serious limitations' then it will usually be excluded from the guideline. If it is excluded then a health economic evidence table will not be completed and it will not be included in the health economic evidence profile. If a study is rated as 'Partially applicable', with 'Potentially serious limitations' or both then there is discretion over whether it should be included.
	Where there is discretion The health economist will make a decision based on the relative applicability and quality of the available evidence for that question, in discussion with the guideline committee if required. The ultimate aim is to include health economic studies that are helpful for decision-making in the context of the guideline and the current NHS setting. If several studies are considered of sufficiently high applicability and methodological quality that they could all be included, then the health economist, in discussion with the committee if required, may decide to include only the most applicable studies and to selectively exclude the remaining studies. All studies excluded on the basis of applicability or methodological limitations will be listed with explanation as excluded health economic studies in appendix I. The health economist will be guided by the following hierarchies. Setting: UK NHS (most applicable). OECD countries with predominantly public health insurance systems (for example, France, Germany, Sweden). OECD countries with predominantly private health insurance systems (for example, Switzerland). Studies set in non-OECD countries or in the USA will be excluded before being
	assessed for applicability and methodological limitations. Health economic study type: Cost–utility analysis (most applicable). Other type of full economic evaluation (cost–benefit analysis, cost-effectiveness analysis, cost–consequences analysis).

Review	
question	All questions – health economic evidence
	Comparative cost analysis.
	Non-comparative cost analyses including cost-of-illness studies will be excluded before being assessed for applicability and methodological limitations. Year of analysis:
	The more recent the study, the more applicable it will be.
	Studies published in 2001 or later (including any such studies included in the previous guideline) but that depend on unit costs and resource data entirely or predominantly from before 2001 will be rated as 'Not applicable'.
	Studies published before 2001 (including any such studies included in the previous guideline) will be excluded before being assessed for applicability and methodological limitations.
	Quality and relevance of effectiveness data used in the health economic analysis:
	The more closely the clinical effectiveness data used in the health economic analysis match with the outcomes of the studies included in the clinical review the more useful the analysis will be for decision-making in the guideline.
	Economic evaluations that are based on studies excluded from the clinical review will be excluded.

A.2 Pharmacological sequencing

Table 76: Review protocol: Sequence of pharmacological treatment

Field	Content
Review question	What is the most clinically and cost-effective sequence of pharmacological treatment for children and young people and adults with ADHD?
Type of review question	Intervention A review of health economic evidence related to the same review question was conducted in parallel with this review. For details see the health economic review protocol for this NICE guideline.
Objective of the review	To identify the most clinically and cost-effective sequence of pharmacological treatment for people with ADHD
Eligibility criteria – population / disease / condition / issue / domain	Children and adults with ADHD who have previously received medication for ADHD to which they are either intolerant or non-responsive Stratified by: Age (children under 5, children and young people aged 5 to 18, adults aged 18 years and over) Drug previously received Drug response
Eligibility criteria – intervention(s) / exposure(s) / prognostic factor(s)	Antidepressants; Tricyclics Tricyclic antidepressants; SSRIs Tricyclic antidepressants; MNRIs Tricyclic antidepressants; MAOIs Antipsychotics; Risperidone Antipsychotics; Quetiapine Antipsychotics; Olanzapine Antipsychotics; Clozapine Antipsychotics; Aripiprazole

Antipsychotics; Haloperidol

CNS stimulants; Methylphenidate (including modified-release

preparations)

CNS stimulants: Atomoxetine CNS stimulants; Dexamfetamine CNS stimulants; Modafanil

CNS stimulants; Lisdexamfetamine dimesylate

Bupropion

Nicotine; Nicotine skin patches Nicotine; Nicotine (other formulation)

Clonidine No treatment

No treatment: Standard treatment

No treatment; Placebo

Guanfacine Melatonin

Mood stabilisers; Carbamazepine Mood stabilisers; Valproate Mood stabilisers; Lamotrigine Mood stabilisers; Buspirone Mood stabilisers; Lithium Mood stabilisers; Asenapine

Sativex

Anti-cholinesterase inhibitors

Drugs used to treat Parkinson's disease (adults only)

Combination of the above (including where a medication is added to the

previous medication)

Eligibility criteria – comparator(s) / control or reference (gold) standard All interventions will be compared with each other, unless otherwise stated

Outcomes and prioritisation

All outcomes to be measured at a short term (up to 3-months) and longterm (beyond 3 months) timepoints. Where multiple timepoints are reported within each definition, the longest timepoint only will be extracted.

Critical

- Quality of life [continuous]
- ADHD symptoms (total; parent) [continuous] [children and young people]
- ADHD symptoms (total; teacher) [continuous] [children and young people]
- ADHD symptoms (total; self-rated in children 13-18 years and adults) [continuous]
- ADHD symptoms (total; carer/partner) [continuous] [adults]
- ADHD symptoms (total; investigator) [continuous]
- ADHD symptoms (inattention; parent) [continuous] [children and young people]
- ADHD symptoms (inattention; teacher) [continuous] [children and young people]
- ADHD symptoms (inattention; self-rated in children 13-18 years and adults) [continuous]
- ADHD symptoms (inattention; carer/partner) [continuous] [adults]

	 ADHD symptoms (inattention; investigator) [continuous] ADHD symptoms (hyperactivity; parent) [continuous] [children and young people] ADHD symptoms (hyperactivity; teacher) [continuous] [children and young people] ADHD symptoms (hyperactivity; self-rated in children 13-18 years and adults) [continuous] ADHD symptoms (hyperactivity; carer/partner) [continuous] [adults] ADHD symptoms (hyperactivity; investigator) [continuous] Clinical Global Impressions scale (improved or much improved) [dichotomous] Important Serious adverse events (all) [dichotomous] Behavioural (children)/Functional (adults) measures [continuous] Emotional dysregulation [continuous] Academic outcomes (children) [continuous] Substance use (alcohol and drug use) [dichotomous] Self-harm [dichotomous]
Eligibility criteria – study design	Systematic review RCT Unit of randomisation: patient, site
Other inclusion exclusion criteria	Crossover studies permitted Minimum length of treatment 2-weeks Exclusions: Open label trials Crossover trials with inappropriate washout period Treatment duration <2 weeks ADHD diagnosis made not using DSM-III or ICD-10 or later versions. Studies evaluating treatments for ADHD in a population of people with autistic spectrum disorder will be included if no formal diagnosis of ADHD is made but there is evidence of moderate to severe symptoms of hyperactivity, impulsivity and/or inattention through validated symptom questionnaires.
Proposed sensitivity / subgroup analysis, or meta-regression	 Presence or absence of co-existing conditions (inc. intellectual disability, ASD, epilepsy, affective disorders, tic disorder, personality disorder, addiction, CD/ODD) Additional age groups (13-18, 18-25, 25-65, >65) Severity (mild, moderate severe) Dose (low, medium, high) Diagnostic method (DSM vs ICD) Region (UK vs Europe vs US vs Japan) Setting (looked after/secure estate vs general) Titration (fixed dose vs titrated)
Selection process – duplicate screening / selection / analysis	No duplicate screening was deemed necessary for this question, for more information please see the separate Methods report for this guideline.
Data management (software)	Pairwise meta-analyses were performed using Cochrane Review

	Manager (RevMan5).
	 GRADEpro was used to assess the quality of evidence for each outcome.
	 Endnote for bibliography, citations, sifting and reference management.
Information sources – databases and dates	Clinical search databases to be used: Medline, Embase, Cochrane Library, PsycINFO
	Date: From October 2007
	Health economics search databases to be used: Medline, Embase, NHSEED, HTA
	Date: Medline, Embase from 2014
	NHSEED, HTA – from 2008
	Language: Restrict to English only
	Supplementary search techniques: backward citation searching
	Key papers: Not known
Identify if an update	Not an update
Author contacts	https://www.nice.org.uk/guidance/cg72
Highlight if amendment to previous protocol	For details please see section 4.5 of Developing NICE guidelines: the manual.
Search strategy – for one database	For details please see appendix B
Data collection process – forms / duplicate	A standardised evidence table format will be used, and published as appendix D of the evidence report.
Data items – define all variables to be collected	For details please see evidence tables in Appendix D (clinical evidence tables) or H (health economic evidence tables).
Methods for assessing bias at outcome / study level	Standard study checklists were used to critically appraise individual studies. For details please see section 6.2 of Developing NICE guidelines: the manual
	The risk of bias across all available evidence was evaluated for each outcome using an adaptation of the 'Grading of Recommendations Assessment, Development and Evaluation (GRADE) toolbox' developed by the international GRADE working group http://www.gradeworkinggroup.org/
Criteria for quantitative synthesis	For details please see section 6.4 of Developing NICE guidelines: the manual.
Methods for quantitative analysis – combining studies and exploring (in)consistency	For details please see the separate Methods report for this guideline.
Meta-bias assessment – publication bias, selective reporting bias	For details please see section 6.2 of Developing NICE guidelines: the manual.
Confidence in cumulative evidence	For details please see sections 6.4 and 9.1 of Developing NICE guidelines: the manual.
Rationale / context – what is known	For details please see the introduction to the evidence review.
Describe contributions of authors and guarantor	A multidisciplinary committee developed the evidence review. The committee was convened by the National Guideline Centre (NGC) and chaired by Gillian Baird in line with section 3 of Developing NICE guidelines: the manual. Staff from NGC undertook systematic literature searches, appraised the

	evidence, conducted meta-analysis and cost-effectiveness analysis where appropriate, and drafted the evidence review in collaboration with the committee. For details please see Developing NICE guidelines: the manual.
Sources of funding / support	NGC is funded by NICE and hosted by the Royal College of Physicians.
Name of sponsor	NGC is funded by NICE and hosted by the Royal College of Physicians.
Roles of sponsor	NICE funds NGC to develop guidelines for those working in the NHS, public health and social care in England.
PROSPERO registration number	Not registered

Table 77: Health economic review protocol

Review question	All questions – health economic evidence
_	
Objective s	To identify health economic studies relevant to any of the review questions.
Search criteria	Populations, interventions and comparators must be as specified in the clinical review protocols in appendix A above. Studies must be of a relevant health economic study design (cost–utility analysis, cost–effectiveness analysis, cost–benefit analysis, cost–consequences analysis, comparative cost analysis). Studies must not be a letter, editorial or commentary, or a review of health economic evaluations. (Recent reviews will be ordered although not reviewed. The bibliographies will be checked for relevant studies, which will then be ordered.) Unpublished reports will not be considered unless submitted as part of a call for evidence. Studies must be in English.
Search strategy	A health economic study search will be undertaken using population-specific terms and a health economic study filter – see appendix B. For questions being updated, the search will be run from Decmber 2007, which was the cut-off date for the searches conducted for NICE guideline CG72
Review strategy	Studies not meeting any of the search criteria above will be excluded. Studies published before 2001, abstract-only studies and studies from non-OECD countries or the USA will also be excluded. Studies published after 2001 that were included in the previous guideline will be reassessed for inclusion and may be included or selectively excluded based on their relevance to the questions covered in this update and whether more applicable evidence is also identified. Each remaining study will be assessed for applicability and methodological limitations using the NICE economic evaluation checklist which can be found in appendix H of Developing NICE guidelines: the manual (2014). 474 Inclusion and exclusion criteria If a study is rated as both 'Directly applicable' and with 'Minor limitations' then it will be included in the guideline. A health economic evidence table will be completed and it will be included in the health economic evidence profile. If a study is rated as either 'Not applicable' or with 'Very serious limitations' then it will usually be excluded from the guideline. If it is excluded then a health economic evidence table will not be completed and it will not be included in the health economic evidence profile. If a study is rated as 'Partially applicable', with 'Potentially serious limitations' or both then there is discretion over whether it should be included.

Review question All questions - health economic evidence Where there is discretion The health economist will make a decision based on the relative applicability and quality of the available evidence for that question, in discussion with the guideline committee if required. The ultimate aim is to include health economic studies that are helpful for decision-making in the context of the guideline and the current NHS setting. If several studies are considered of sufficiently high applicability and methodological quality that they could all be included, then the health economist, in discussion with the committee if required, may decide to include only the most applicable studies and to selectively exclude the remaining studies. All studies excluded on the basis of applicability or methodological limitations will be listed with explanation as excluded health economic studies in appendix I. The health economist will be guided by the following hierarchies. Setting: UK NHS (most applicable). OECD countries with predominantly public health insurance systems (for example, France, Germany, Sweden). OECD countries with predominantly private health insurance systems (for example, Switzerland). Studies set in non-OECD countries or in the USA will be excluded before being assessed for applicability and methodological limitations. Health economic study type: Cost-utility analysis (most applicable). Other type of full economic evaluation (cost-benefit analysis, cost-effectiveness analysis, cost-consequences analysis). Comparative cost analysis. Non-comparative cost analyses including cost-of-illness studies will be excluded before being assessed for applicability and methodological limitations. Year of analysis: The more recent the study, the more applicable it will be. Studies published in 2001 or later (including any such studies included in the previous guideline) but that depend on unit costs and resource data entirely or predominantly from before 2001 will be rated as 'Not applicable'. Studies published before 2001 (including any such studies included in the previous guideline) will be excluded before being assessed for applicability and methodological limitations. Quality and relevance of effectiveness data used in the health economic analysis: The more closely the clinical effectiveness data used in the health economic analysis

be excluded.

match with the outcomes of the studies included in the clinical review the more useful

Economic evaluations that are based on studies excluded from the clinical review will

the analysis will be for decision-making in the guideline.

Appendix B: Literature search strategies

The literature searches for this review are detailed below and complied with the methodology outlined in Developing NICE guidelines: the manual, Oct 2014, updated 2017 https://www.nice.org.uk/guidance/pmg20/resources/developing-nice-guidelines-the-manual-pdf-72286708700869. The same literature search strategies were used for the 2 review questions in this review, pharmacological efficacy and pharmacological sequencing.

For more detailed information, please see the Methodology Review.

B.1 Clinical search literature search strategy

Searches for were constructed using a PICO framework where population (P) terms were combined with Intervention (I) and in some cases Comparison (C) terms. Outcomes (O) are rarely used in search strategies for interventions as these concepts may not be well described in title, abstract or indexes and therefore difficult to retrieve. Search filters were applied to the search where appropriate.

Table 78: Database date parameters and filters used

Database	Dates searched	Search filter used
Medline (OVID)	01 October 2007 – 28 April 2017	Exclusions Randomised controlled trials Systematic review studies
Embase (OVID)	01 October 2007 – 28 April 2017	Exclusions Randomised controlled trials Systematic review studies
The Cochrane Library (Wiley)	Cochrane Reviews 2007 to 2017 Issue 4 of 12 CENTRAL 2007 to 2017 Issue 3 of 12 DARE and NHSEED 2007 to 2015 Issue 1 of 4 HTA 2007 to 2017 Issue 1 of 4	None
PsycINFO (ProQuest)	01 October 2007 – 28 April 2017	Exclusions Randomised controlled trials Systematic review studies

Medline (Ovid) search terms

1.	"attention deficit and disruptive behavior disorders"/ or attention deficit disorder with hyperactivity/
2.	((attenti* or disrupt*) adj3 (adolescent* or adult* or behav* or child* or class or classes or classroom* or condition* or difficult* or disorder* or learn* or people or person* or poor or problem* or process* or youngster*)).ti.
3.	((attenti* or disrupt*) adj3 disorder*).ab.
4.	(ADHD or addh or ad hd or ad??hd).ti,ab.
5.	(attenti* adj3 deficit*).ti,ab.
6.	(((hyperkin* or hyper kin*) adj1 (syndrome* or disorder*)) or hkd).ti,ab.
7.	(minimal brain adj2 (dysfunct* or disorder*)).ti,ab.
8.	or/1-7
9.	exp Child Development Disorders, Pervasive/
10.	(autistic or autism or asperger*).ti,ab.

11.	pervasive developmental disorder*.ti,ab.
12.	(asd or pdd or pdd-nos).ti,ab.
13.	or/9-12
14.	hyperkinesis/
15.	(hyperactiv* or inattent* or hyperkin* or hyper-kin*).ti,ab.
16.	14 or 15
17.	13 and 16
18.	8 or 17
19.	limit 18 to English language
20.	letter/
21.	editorial/
22.	news/
23.	exp historical article/
24.	Anecdotes as Topic/
25.	comment/
26.	case report/
27.	(letter or comment*).ti.
28.	or/20-27
29.	randomized controlled trial/ or random*.ti,ab.
30.	28 not 29
31.	animals/ not humans/
32.	Animals, Laboratory/
33.	exp animal experiment/
34.	exp animal model/
35.	exp Rodentia/
36.	(rat or rats or mouse or mice).ti.
37.	or/30-36
38.	19 not 37
39.	randomized controlled trial.pt.
40.	controlled clinical trial.pt.
41.	randomi#ed.ab.
42.	placebo.ab.
43.	drug therapy.fs.
44.	randomly.ab.
45.	trial.ab.
46.	groups.ab.
47.	or/39-46
48.	Clinical Trials as topic.sh.
49.	trial.ti.
50.	or/39-42,44,48-49
51.	Meta-Analysis/
52.	Meta-Analysis as Topic/
53.	(meta analy* or metanaly* or metaanaly* or meta regression).ti,ab.
54.	((systematic* or evidence*) adj3 (review* or overview*)).ti,ab.
55.	(reference list* or bibliograph* or hand search* or manual search* or relevant

	journals).ab.
56.	(search strategy or search criteria or systematic search or study selection or data extraction).ab.
57.	(search* adj4 literature).ab.
58.	(medline or pubmed or cochrane or embase or psychlit or psyclit or psychinfo or psycinfo or cinahl or science citation index or bids or cancerlit).ab.
59.	cochrane.jw.
60.	((multiple treatment* or indirect or mixed) adj2 comparison*).ti,ab.
61.	or/51-60
62.	38 and (50 or 61)

Embase (Ovid) search terms

2.	attention deficit disorder/ ((attenti* or disrupt*) adj3 (adolescent* or adult* or behav* or child* or class or classes
	((attenti* or digrupt*) adi3 (adolescent* or adult* or behav* or child* or class or classes
	or classroom* or condition* or difficult* or disorder* or learn* or people or person* or poor or problem* or process* or youngster*)).ti.
3.	((attenti* or disrupt*) adj3 disorder*).ab.
4.	(ADHD or addh or ad??hd).ti,ab.
5.	(attenti* adj3 deficit*).ti,ab.
6.	(((hyperkin* or hyper kin*) adj1 (syndrome* or disorder*)) or hkd).ti,ab.
7.	(minimal brain adj2 (dysfunct* or disorder*)).ti,ab.
8.	or/1-7
9.	exp autism/
10.	(autistic or autism or asperger*).ti,ab.
11.	pervasive developmental disorder*.ti,ab.
12.	(asd or pdd or pdd-nos).ti,ab.
13.	or/9-12
14.	hyperactivity/
15.	hyperkinesia/
16.	(hyperactiv* or inattent* or hyperkin* or hyper-kin*).ti,ab.
17.	or/14-16
18.	13 and 17
19.	8 or 18
20.	limit 19 to English language
21.	letter.pt. or letter/
22.	note.pt.
23.	editorial.pt.
24.	case report/ or case study/
25.	(letter or comment*).ti.
26.	or/21-25
27.	randomized controlled trial/ or random*.ti,ab.
28.	26 not 27
29.	animal/ not human/
30.	nonhuman/
31.	exp Animal Experiment/
32.	exp Experimental Animal/

33.	animal model/
34.	exp Rodent/
35.	(rat or rats or mouse or mice).ti.
36.	or/28-35
37.	20 not 36
38.	random*.ti,ab.
39.	factorial*.ti,ab.
40.	(crossover* or cross over*).ti,ab.
41.	((doubl* or singl*) adj blind*).ti,ab.
42.	(assign* or allocat* or volunteer* or placebo*).ti,ab.
43.	crossover procedure/
44.	single blind procedure/
45.	randomized controlled trial/
46.	double blind procedure/
47.	or/38-46
48.	systematic review/
49.	meta-analysis/
50.	(meta analy* or metanaly* or meta regression).ti,ab.
51.	((systematic or evidence) adj3 (review* or overview*)).ti,ab.
52.	(reference list* or bibliograph* or hand search* or manual search* or relevant journals).ab.
53.	(search strategy or search criteria or systematic search or study selection or data extraction).ab.
54.	(search* adj4 literature).ab.
55.	(medline or pubmed or cochrane or embase or psychlit or psyclit or psychinfo or psycinfo or cinahl or science citation index or bids or cancerlit).ab.
56.	cochrane.jw.
57.	((multiple treatment* or indirect or mixed) adj2 comparison*).ti,ab.
58.	or/48-57
59.	37 and (47 or 58)

Cochrane Library (Wiley) search terms

#1.	[mh ^"attention deficit and disruptive behavior disorders"]
#2.	[mh ^"attention deficit disorder with hyperactivity"]
#3.	((attenti* or disrupt*) near/3 (adolescent* or adult* or behav* or child* or class or classes or classroom* or condition* or difficult* or disorder* or learn* or people or person* or poor or problem* or process* or youngster*)):ti
#4.	((attenti* or disrupt*) near/3 disorder*):ab
#5.	(ADHD or addh or ad next hd or ad-hd):ti,ab
#6.	(attenti* near/3 deficit*):ti,ab
#7.	(((hyperkin* or (hyper near/1 kin*)) near/1 (syndrome* or disorder*)) or hkd):ti,ab
#8.	(minimal near/1 brain near/2 (dysfunct* or disorder*)):ti,ab
#9.	(or #1-#8)
#10.	[mh "Child Development Disorders, Pervasive"]
#11.	(autistic or autism or asperger*):ti,ab
#12.	(pervasive next developmental next disorder*):ti,ab

#13.	(asd or pdd or pdd-nos):ti,ab
#14.	(or #10-#13)
#15.	[mh ^hyperkinesis]
#16.	(hyperactiv* or inattent* or hyperkin* or hyper-kin*):ti,ab
#17.	#15 or #16
#18.	#14 and #17
#19.	#9 and #17

PsycINFO (ProQuest) search terms

· cyciiii c	(Froquest) search terms
1.	(SU.EXACT.EXPLODE("Attention Deficit Disorder") OR TI((attenti* OR disrupt*) NEAR/3 (adolescent* OR adult* OR behav* OR child* OR class OR classes OR classroom* OR condition* OR difficult* OR disorder* OR learn* OR people OR person* OR poor OR problem* OR process* OR youngster*)) OR AB((attenti* OR disrupt*) NEAR/3 disorder*) OR TI,AB(ADHD OR addh OR ad-hd OR ad??hd) OR TI,AB(attenti* NEAR/3 deficit*) OR TI,AB(((hyperkin* OR (hyper-kin*)) NEAR/1 (syndrome* OR disorder*)) OR hkd) OR TI,AB(minimal NEAR/1 brain NEAR/2 (dysfunct* OR disorder*))) OR ((SU.EXACT.EXPLODE("Autism Spectrum Disorders") or TI,AB(autistic or autism or asperger*) or TI,AB(pervasive-developmental-disorder*) or TI,AB(asd or pdd or pdd-nos)) AND (SU.EXACT("Hyperkinesis") or TI,AB(hyperactiv* or inattent* or hyperkin* or hyper-kin*)))
2.	(su.exact.explode("clinical trials") OR ti,ab((clinical OR control*) NEAR/3 trial*) OR ti,ab((single* OR double* OR treble* OR triple*) NEAR/5 (blind* OR mask*)) OR ti,ab(volunteer* OR control-group OR controls) OR su.exact("placebo") OR ti,ab(placebo*))
3.	((SU.EXACT("Literature Review") or RTYPE(review) or ti(review) or me(literature review)) AND (ti,ab(systematic or evidence or methodol* or quantitative*))) or (SU.EXACT("Meta Analysis") or ti,ab(meta-analys* or metanalys* or metanalys* or meta analys*) or ti,ab((systematic or evidence* or methodol* or quantitative*) near/3 (review* or overview*)) or ti,ab((pool* or combined or combining) near/2 (data or trials or studies or results)) or RTYPE(systematic or meta*) or ME(meta analysis or systematic review))
4.	1 AND (2 OR 3)
5.	Limit to English
6.	NOT (Dissertations & Theses AND Books)

B.2 Health Economics literature search strategy

Health economic evidence was identified by conducting a broad search relating to ADHD population in NHS Economic Evaluation Database (NHS EED – this ceased to be updated after March 2015) and the Health Technology Assessment database (HTA) with no date restrictions. NHS EED and HTA databases are hosted by the Centre for Research and Dissemination (CRD). Additional searches were run on Medline and Embase.

Table 79: Database date parameters and filters used

· ····································		
Database	Dates searched	Search filter used
Medline	2014 – 28 April 2017	Exclusions Health economics
Embase	2014 – 28 April 2017	Exclusions Health economics
Centre for Research and	HTA - 2008 – 28 April 2017	None

Database	Dates searched	Search filter used
Dissemination (CRD)	NHSEED - 2008 to March 2015	

Medline (Ovid) search terms

1.	"attention deficit and disruptive behavior disorders"/ or attention deficit disorder with hyperactivity/
2.	((attenti* or disrupt*) adj3 (adolescent* or adult* or behav* or child* or class or classes or classroom* or condition* or difficult* or disorder* or learn* or people or person* or poor or problem* or process* or youngster*)).ti.
3.	((attenti* or disrupt*) adj3 disorder*).ab.
4.	(ADHD or addh or ad hd or ad??hd).ti,ab.
5.	(attenti* adj3 deficit*).ti,ab.
6.	(((hyperkin* or hyper kin*) adj1 (syndrome* or disorder*)) or hkd).ti,ab.
7.	(minimal brain adj2 (dysfunct* or disorder*)).ti,ab.
8.	or/1-7
9.	limit 8 to English language
10.	letter/
11.	editorial/
12.	news/
13.	exp historical article/
14.	Anecdotes as Topic/
15.	comment/
16.	case report/
17.	(letter or comment*).ti.
18.	or/10-17
19.	randomized controlled trial/ or random*.ti,ab.
20.	18 not 19
21.	animals/ not humans/
22.	Animals, Laboratory/
23.	exp animal experiment/
24.	exp animal model/
25.	exp Rodentia/
26.	(rat or rats or mouse or mice).ti.
27.	or/20-26
28.	9 not 27
29.	Economics/
30.	Value of life/
31.	exp "Costs and Cost Analysis"/
32.	exp Economics, Hospital/
33.	exp Economics, Medical/
34.	Economics, Nursing/
35.	Economics, Pharmaceutical/
36.	exp "Fees and Charges"/
37.	exp Budgets/
38.	budget*.ti,ab.
39.	cost*.ti.

40.	(economic* or pharmaco?economic*).ti.	
41.	(price* or pricing*).ti,ab.	
42.	(cost* adj2 (effective* or utilit* or benefit* or minimi* or unit* or estimat* or variable*)).ab.	
43.	(financ* or fee or fees).ti,ab.	
44.	(value adj2 (money or monetary)).ti,ab.	
45.	or/29-44	
46.	exp models, economic/	
47.	*Models, Theoretical/	
48.	*Models, Organizational/	
49.	markov chains/	
50.	monte carlo method/	
51.	exp Decision Theory/	
52.	(markov* or monte carlo).ti,ab.	
53.	econom* model*.ti,ab.	
54.	(decision* adj2 (tree* or analy* or model*)).ti,ab.	
55.	or/46-54	
56.	28 and (45 or 55)	

Embase (Ovid) search terms

1.	attention deficit disorder/
2.	((attenti* or disrupt*) adj3 (adolescent* or adult* or behav* or child* or class or classes or classroom* or condition* or difficult* or disorder* or learn* or people or person* or poor or problem* or process* or youngster*)).ti.
3.	((attenti* or disrupt*) adj3 disorder*).ab.
4.	(ADHD or addh or ad??hd).ti,ab.
5.	(attenti* adj3 deficit*).ti,ab.
6.	((((hyperkin* or hyper kin*) adj1 (syndrome* or disorder*)) or hkd).ti,ab.
7.	(minimal brain adj2 (dysfunct* or disorder*)).ti,ab.
8.	or/1-7
9.	limit 8 to English language
10.	letter.pt. or letter/
11.	note.pt.
12.	editorial.pt.
13.	case report/ or case study/
14.	(letter or comment*).ti.
15.	or/10-14
16.	randomized controlled trial/ or random*.ti,ab.
17.	15 not 16
18.	animal/ not human/
19.	nonhuman/
20.	exp Animal Experiment/
21.	exp Experimental Animal/
22.	animal model/

23.	exp Rodent/	
24.	(rat or rats or mouse or mice).ti.	\neg
25.	or/17-24	
26.	9 not 25	
27.	statistical model/	
28.	exp economic aspect/	
29.	27 and 28	
30.	*theoretical model/	
31.	*nonbiological model/	
32.	stochastic model/	
33.	decision theory/	
34.	decision tree/	
35.	monte carlo method/	
36.	(markov* or monte carlo).ti,ab.	
37.	econom* model*.ti,ab.	
38.	(decision* adj2 (tree* or analy* or model*)).ti,ab.	
39.	or/29-38	
40.	*health economics/	
41.	exp *economic evaluation/	
42.	exp *health care cost/	
43.	exp *fee/	
44.	budget/	
45.	funding/	
46.	budget*.ti,ab.	
47.	cost*.ti.	
48.	(economic* or pharmaco?economic*).ti.	
49.	(price* or pricing*).ti,ab.	
50.	(cost* adj2 (effective* or utilit* or benefit* or minimi* or unit* or estimat* or variable*)).ab.	
51.	(financ* or fee or fees).ti,ab.	
52.	(value adj2 (money or monetary)).ti,ab.	
53.	or/40-52	
54.	26 and (39 or 53)	

NHS EED and HTA (CRD) search terms

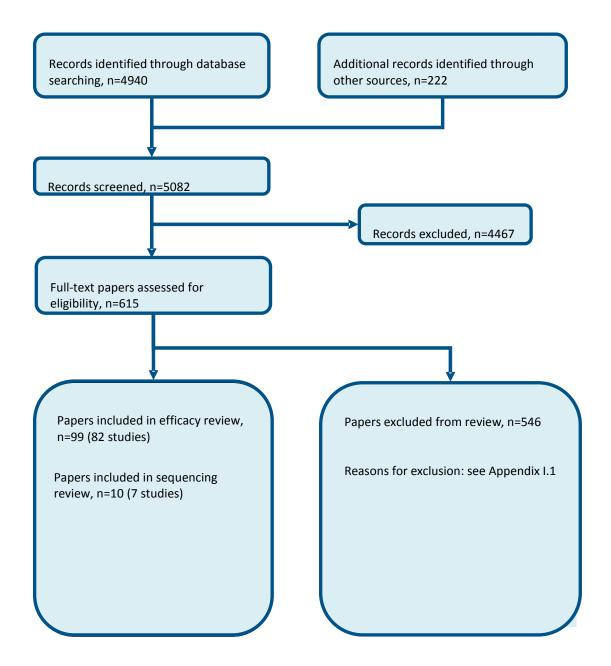
#1.	MeSH DESCRIPTOR Attention Deficit and Disruptive Behavior Disorders
#2.	MeSH DESCRIPTOR Attention Deficit Disorder with Hyperactivity
#3.	(((attenti* or disrupt*) adj3 (adolescent* or adult* or behav* or child* or class or classes or classroom* or condition* or difficult* or disorder* or learn* or people or person* or poor or problem* or process* or youngster*))):TI
#4.	(((attenti* or disrupt*) adj3 disorder*))
#5.	((ADHD or addh or ad??hd))
#6.	((attenti* adj3 deficit*))
#7.	(((((hyperkin* or hyper kin*) adj1 (syndrome* or disorder*)) or hkd))
#8.	((minimal brain adj2 (dysfunct* or disorder*)))

Attention deficit hyperactivity disorder (update): FINAL Pharmacological treatment

#9.	#1 OR #2 OR #3 OR #4 OR #5 OR #6 OR #7 OR #8
#10.	(#9) IN NHSEED, HTA

Appendix C: Clinical evidence selection

Figure 1: Flow chart of clinical study selection for the review of the most clinically and cost-effective pharmacological treatment for people with ADHD



Appendix D: Clinical evidence tables

D.1 Pharmacological efficacy

Study	Abikoff 2009 ³
Study type	RCT (Patient randomised; Parallel)
Number of studies (number of participants)	(n=19)
Countries and setting	Conducted in USA; Setting: New York
Line of therapy	Unclear
Duration of study	Intervention time: 4 weeks
Method of assessment of guideline condition	Adequate method of assessment/diagnosis: DSM-IV
Stratum	Overall
Subgroup analysis within study	Not applicable
Inclusion criteria	ADHD-RS ADHD symptoms of at least 1.5SDs above the norm for age and sex. Impaired organization, time management and planning defined by a mean score of at least 1SD below the norm on the COSS-T or COSS-P, and at least a score on 80 on WASI.
Exclusion criteria	Autism, major depression, substance abuse, OCD, PTSD, panic disorder, tic disorders, significant suicidality or a lifetime history of psychosis or mania. Learning disabilities also excluded.
Recruitment/selection of patients	Via mailings to schools, clinics, community practitioners and newspaper adverts.
Age, gender and ethnicity	Age - Range: 8 to 13 years. Gender (M:F): 15:4. Ethnicity: Not specified
Further population details	 ADHD subtype: All/mixed subtypes 2. Age: Children (6-12 years) 3. At risk population: General population Comorbidities: Mixed (26.3% ODD). Diagnostic method: DSM 6. Line of treatment: 1st line (drug naive) Severity: Mixed
Extra comments	All stimulant naive
Indirectness of population	No indirectness
Interventions	(n=19) Intervention 1: CNS stimulants - Methylphenidate (including modified-release preparations). The first 2 weeks involved flexible dosing schedules with the goal of titration to a maximum of 54mg/day. In some cases this period was extended by a week due to scheduling problems as a result of holidays or absences.

Study	Abikoff 2009 ³
	The optima dose was maintained for the final 2 weeks. The mean length was 4.6 weeks (0.8SD) on methylphenidate and 4.5(0.8SD) on placebo. A 2 day washout ensued before crossing over the remaining intervention. Mean dose was 48.3mg on MPH-OROS and 52.1mg on placebo. Duration 4 weeks. Concurrent medication/care: Not specified Further details: 1. Dose: Moderate 2. Method of titration: Titrated to optimum dose
	(n=19) Intervention 2: No treatment - Placebo. The first 2 weeks involved flexible dosing schedules with the goal of titration to a maximum of 54mg/day. In some cases this period was extended by a week due to scheduling problems as a result of holidays or absences. The optima dose was maintained for the final 2 weeks. The mean length was 4.6 weeks (0.8SD) on methylphenidate and 4.5(0.8SD) on placebo. A 2 day washout ensued before crossing over the remaining intervention. Mean dose was 48.3mg on MPH-OROS and 52.1mg on placebo. Duration 4 weeks. Concurrent medication/care: Not specified Further details: 1. Dose: Moderate 2. Method of titration: Titrated to optimum dose
Funding	Principal author funded by industry (Shire Pharmaceuticals and Novartis Pharmaceuticals)

RESULTS (NUMBERS ANALYSED) AND RISK OF BIAS FOR COMPARISON: METHYLPHENIDATE (INCLUDING MODIFIED-RELEASE PREPARATIONS) versus PLACEBO

Protocol outcome 1: ADHD symptoms at <3- or >6-months

- Actual outcome for Children (up to 18 years): SNAP-IV total scores teacher rated at 4 weeks; Group 1: mean 1.13 (SD 0.46); n=19, Group 2: mean 1.5 (SD 0.55); n=19

Risk of bias: All domain - Low, Selection - Low, Blinding - Low, Incomplete outcome data - Low, Outcome reporting - Low, Measurement - Low, Crossover - Low; Indirectness of outcome: No indirectness; Group 1 Number missing:

- Actual outcome for Children (up to 18 years): SNAP-IV hyperactivity subscores teacher rated at 4 weeks; Group 1: mean 0.72 (SD 0.51); n=19, Group 2: mean 1.16 (SD 0.65); n=19

Risk of bias: All domain - Low, Selection - Low, Blinding - Low, Incomplete outcome data - Low, Outcome reporting - Low, Measurement - Low, Crossover - Low; Indirectness of outcome: No indirectness; Group 1 Number missing:

- Actual outcome for Children (up to 18 years): SNAP-IV inattention subscores teacher rated at 4 weeks; Group 1: mean 1.55 (SD 0.6); n=19, Group 2: mean 1.84 (SD 0.64); n=19

Risk of bias: All domain - Low, Selection - Low, Blinding - Low, Incomplete outcome data - Low, Outcome reporting - Low, Measurement - Low, Crossover - Low; Indirectness of outcome: No indirectness; Group 1 Number missing:

- Actual outcome for Children (up to 18 years): SNAP-IV inattention subscores parent rated at 4 weeks; Group 1: mean 1.34 (SD 0.73); n=19, Group 2: mean 1.84 (SD 0.6); n=19

Risk of bias: All domain - Low, Selection - Low, Blinding - Low, Incomplete outcome data - Low, Outcome reporting - Low, Measurement - Low, Crossover - Low; Indirectness of outcome: No indirectness; Group 1 Number missing: ; Group 2 Number missing:

Study	Abikoff 2009 ³

- Actual outcome for Children (up to 18 years): SNAP-IV hyperactivity subscores parent rated at 4 weeks; Group 1: mean 0.65 (SD 0.5); n=19, Group 2: mean 0.96 (SD 0.79); n=19

Risk of bias: All domain - Low, Selection - Low, Blinding - Low, Incomplete outcome data - Low, Outcome reporting - Low, Measurement - Low, Crossover - Low; Indirectness of outcome: No indirectness; Group 1 Number missing: Group 2 Number missing:

- Actual outcome for Children (up to 18 years): SNAP-IV total scores parents rated at 4 weeks; Group 1: mean 0.99 (SD 0.55); n=19, Group 2: mean 1.4 (SD 0.63); n=19

Risk of bias: All domain - Low, Selection - Low, Blinding - Low, Incomplete outcome data - Low, Outcome reporting - Low, Measurement - Low, Crossover - Low; Indirectness of outcome: No indirectness; Group 1 Number missing:

Protocol outcomes not reported by the

study

Quality of life at <3- or >6-months; CGI at <3- or >6-months; Behavioural outcomes at <3- or >6-months; Serious adverse events at All; Dropped out due to adverse events at <3- or >6-months; Risky behaviour at <3- or >6-months; Employment at >6-months; Academic outcomes (literacy and numeracy) at <3- or >6-months; Emotional dysregulation at <3- or >6-months

Study (subsidiary papers)	Adler 2013 ⁹ (Adler 2013 ⁸)
Study type	RCT (Patient randomised; Parallel)
Number of studies (number of participants)	(n=161)
Countries and setting	Conducted in USA; Setting: 35 US clinical research sites
Line of therapy	Unclear
Duration of study	Intervention time: 10 weeks
Method of assessment of guideline condition	Adequate method of assessment/diagnosis: DSM-IV
Stratum	Overall
Subgroup analysis within study	Not applicable
Inclusion criteria	Met full DSM-IV criteria for ADHD. Required to have (1) a close domicile relationship (e.g. with spouse or significant other) for 6 months or more prior to screening (to ensure the availability of an informant) (2) baseline BRIEF-A Global Executive Composite GEC T-score of 65+ (3) baseline total score of 28+ on the ADHD-RS-IV.
Exclusion criteria	(1) comorbid psychiatric conditions controlled for with prohibited medication or were uncontrolled with significant symptoms (2) cardiovascular disease (3) history of moderate to severe hypertension (4) ADHD that was well controlled on current ADHD therapy (5) a history of failure to respond to an adequate course of amphetamine therapy

Study (subsidiary papers)	Adler 2013 ⁹ (Adler 2013 ⁸)
Recruitment/selection of patients	From May 2010 to November 2010
Age, gender and ethnicity	Age - Range: 18 to 55 years. Gender (M:F): 83 male, 76 female. Ethnicity: 85.5% White, 10% Black or African American, 1.26% Asian, 1.26% American Indian or Alaska Native, 1.89% Other (Also included: 7.5% Hispanic or Latino)
Further population details	1. ADHD subtype: All/mixed subtypes (81.11% combined, 18.24% inattentive, 0.63% hyperactive-impulsive). 2. Age: 3. At risk population: 4. Comorbidities: 5. Diagnostic method: 6. Line of treatment: 7. Severity:
Extra comments	ADHD
Indirectness of population	No indirectness
Interventions	(n=80) Intervention 1: CNS stimulants - Lisdexamfetamine dimesylate. Taken at 7am. During the 4 week dose optimization period, treatment was initiated at 30mg/day and titrated in 20mg/week increments to optimal dose (up to 70mg per day). Titration was based on total score on the ADHD-RS-IV with adult prompts, CGI-I scores, adverse events, and clinical judgement. An optimal dose was considered to be reached if a participant demonstrated 30%+ reduction from baseline in total score on the ADHD-RS-IV and a CGI-I rating of 'improved' or 'very much improved'. A single dose reduction was also permitted during the dose optimization period. Patients were continued on their optimal dose during the 6 week dose maintenance period and no dose reductions were permitted during this. Duration 10 weeks. Concurrent medication/care: Not specified Further details: 1. Dose: 2. Method of titration: (n=81) Intervention 2: No treatment - Placebo. Identical capsules and dosage. Duration 10 weeks. Concurrent medication/care: Not specified Further details: 1. Dose: 2. Method of titration:
Funding	Academic or government funding

RESULTS (NUMBERS ANALYSED) AND RISK OF BIAS FOR COMPARISON: LISDEXAMFETAMINE DIMESYLATE versus PLACEBO

- Actual outcome: AAQoL mean change scores (all subscales reported separately) at 10 weeks;

Risk of bias: All domain - Very high, Selection - Low, Blinding - Low, Incomplete outcome data - Very high, Outcome reporting - Low, Measurement - Low, Crossover - Low; Indirectness of outcome: No indirectness; Baseline details: Previous treatments not stated; Group 1 Number missing: 18, Reason: adverse events, protocol violation, withdrawn consent, lost to follow up, other reasons (3 participants). 1 not stated; Group 2 Number missing: 28, Reason: adverse events, protocol violation, withdrawn consent, lost to follow up, lack of efficacy, other reasons (3). 1 not stated

Protocol outcome 2: ADHD symptoms at <3- or >6-months

Study (subsidiary papers) Adler 2013⁹ (Adler 2013⁸)

- Actual outcome: ADHD-RS-IV with adult prompts inattention subscale LS mean change scores (adjusted for baseline) at 10 weeks; Group 1: mean -21.4 (SD 12.34); n=79.

Risk of bias: All domain - Very high, Selection - Low, Blinding - Low, Incomplete outcome data - Very high, Outcome reporting - Low, Measurement - Low, Crossover - Low; Indirectness of outcome: No indirectness; Baseline details: Previous treatments not stated; Group 1 Number missing: 18, Reason: adverse events, protocol violation, withdrawn consent, lost to follow up, other reasons (3 participants). 1 not stated; Group 2 Number missing: 28, Reason: adverse events, protocol violation, withdrawn consent, lost to follow up, lack of efficacy, other reasons (3). 1 not stated

- Actual outcome: ADHD-RS-IV with adult prompts hyperactivity/impulsivity subscale LS mean change scores (adjusted for baseline) at 10 weeks; Risk of bias: All domain Very high, Selection Low, Blinding Low, Incomplete outcome data Very high, Outcome reporting Low, Measurement Low, Crossover Low; Indirectness of outcome: No indirectness; Baseline details: Previous treatments not stated; Group 1 Number missing: 18, Reason: adverse events, protocol violation, withdrawn consent, lost to follow up, other reasons (3 participants). 1 not stated; Group 2 Number missing: 28, Reason: adverse events, protocol violation, withdrawn consent, lost to follow up, lack of efficacy, other reasons (3). 1 not stated
- Actual outcome: ADHD-RS-IV with adult prompts total scores LS mean change (adjusted for baseline) at 10 weeks; Group 1: mean -21.4 (SD 12); n=79, Group 2: mean -10.3 (SD 12.34); n=75; ADHD-RS-IV 0-54 Top=High is poor outcome
 Risk of bias: All domain Very high, Selection Low, Blinding Low, Incomplete outcome data Very high, Outcome reporting Low, Measurement Low, Crossover Low; Indirectness of outcome: No indirectness; Baseline details: Previous treatments not stated; Group 1 Number missing: 18, Reason: adverse events, protocol violation, withdrawn consent, lost to follow up, other reasons (3 participants). 1 not stated

Protocol outcome 3: Dropped out due to adverse events at <3- or >6-months

- Actual outcome: Drop out due to adverse events at 10 weeks;

Risk of bias: All domain - Low, Selection - Low, Blinding - Low, Incomplete outcome data - Low, Outcome reporting - Low, Measurement - Low, Crossover - Low; Indirectness of outcome: No indirectness; Baseline details: Previous treatments not stated; Group 1 Number missing: 18, Reason: adverse events, protocol violation, withdrawn consent, lost to follow up, other reasons (3 participants). 1 not stated; Group 2 Number missing: 28, Reason: adverse events, protocol violation, withdrawn consent, lost to follow up, lack of efficacy, other reasons (3). 1 not stated

Protocol outcomes not reported by the	CGI at <3- or >6-months; Behavioural outcomes at <3- or >6-months; Serious adverse events at All; Risky
study	behaviour at <3- or >6-months; Employment at >6-months; Academic outcomes (literacy and numeracy) at
	<3- or >6-months; Emotional dysregulation at <3- or >6-months

Study (subsidiary papers)	Adler 2008 ¹¹ (Mattingly 2013 ⁴³⁶ , Adler 2009 ¹⁰ , Kollins 2011 ³⁸¹)
Study type	RCT (Patient randomised; Parallel)
Number of studies (number of participants)	3 (n=420)
Countries and setting	Conducted in USA; Setting: New York. No further details

Study (subsidiary papers)	Adler 2008 ¹¹ (Mattingly 2013 ⁴³⁶ , Adler 2009 ¹⁰ , Kollins 2011 ³⁸¹)
Line of therapy	Unclear
Duration of study	Intervention time: 4 weeks
Method of assessment of guideline condition	Adequate method of assessment/diagnosis: DSM-IV
Stratum	Adult
Subgroup analysis within study	Post-hoc subgroup analysis: Prior Amphetamine (AMPH) subgroup was defined as all participants who took AMPH products with a stop date on or after the screening date. An ADHD-RS-IV total score of >18 at screening in the prior AMPH subgroup was considered a suboptimal level of symptom control
Inclusion criteria	(1) ADHD diagnosis from DSM-IV (2) at least 6 of the DSM-IV-TR subtype criteria met (3) moderate to severe ADHD as rated by a clinician on ADHD-RS (scores 28 or above) (4) resting heart rate 40 to 100 bpm and other ECG criteria
Exclusion criteria	(1) Comorbid psychiatric diagnosis with significant symptoms (2) history of seizures (3) taking medications that affect the CNS or blood pressure (4) known cardiac abnormalities (5) pregnancy or lactation (6) positive urine drug results at screening or baseline (6) women of child bearing potential not on contraceptives or not abstinent
Recruitment/selection of patients	Not specified
Age, gender and ethnicity	Age - Range: 18 to 55 years. Gender (M:F): 228:192. Ethnicity: 83.1% white, 16.9% not specified.
Further population details	1. ADHD subtype: Not applicable / Not stated / Unclear (Not specified). 2. Age: Adults 18-65 years (18-55 years). 3. At risk population: General population 4. Comorbidities: Not applicable / Not stated / Unclear (Kollins 2011 contains data possibly relevant to a subgroup analysis of those with/without depression or substance use). 5. Diagnostic method: DSM 6. Line of treatment: Not applicable / Not stated / Unclear 7. Severity: Not applicable / Not stated / Unclear
Extra comments	ADHD. The mean (SD) ADHD-RS-IV total score at screening for the prior amphetamine (AMPH) subgroup was 39.3 (7.0) for placebo and 41.50(5.7) for LDX. Duration of prior AMPH exposure was reported in the range of approximately 2 weeks to 13 years; only one participant was treated for <4 weeks
Indirectness of population	No indirectness
Interventions	(n=119) Intervention 1: CNS stimulants - Lisdexamfetamine dimesylate. Following a 7 to 28 day washout period, patients were assigned to 30mg/day. No further details. Duration 4 weeks. Concurrent medication/care: Not specified Further details: 1. Dose: Not applicable / Not stated / Unclear 2. Method of titration: Fixed dose (Titrated to fixed dose).
	(n=117) Intervention 2: CNS stimulants - Lisdexamfetamine dimesylate. Following a 7 to 28 day washout

Study (subsidiary papers)	Adler 2008 ¹¹ (Mattingly 2013 ⁴³⁶ , Adler 2009 ¹⁰ , Kollins 2011 ³⁸¹)
	period, patients were assigned to 30mg/day for 1 week with a forced dose escalation to 50mg/day from weeks 2 to 4. No further details. Duration 4 weeks. Concurrent medication/care: Not specified Further details: 1. Dose: Not applicable / Not stated / Unclear 2. Method of titration: Fixed dose (Titrated to fixed dose).
	(n=122) Intervention 3: CNS stimulants - Lisdexamfetamine dimesylate. Following a 7 to 28 day washout period, patients were assigned to 30mg/day for 1 week, 50mg/day for 1 week followed by 70mg/day for 2 weeks. No further details. Duration 4 weeks. Concurrent medication/care: Not specified Further details: 1. Dose: Not applicable / Not stated / Unclear 2. Method of titration: Fixed dose (Titrated to fixed dose).
	(n=62) Intervention 4: No treatment - Placebo. Identical capsules. Duration 4 weeks. Concurrent medication/care: Not specified Further details: 1. Dose: Not applicable / Not stated / Unclear 2. Method of titration: Fixed dose (Titrated to fixed dose).
	(n=352) Intervention 5: CNS stimulants - Lisdexamfetamine dimesylate. Overall efficacy population. LDX 30 mg + LDX 50 mg + LDX 70 mg groups combined. Duration 4 weeks. Concurrent medication/care: not reported Further details: 1. Dose: Not applicable / Not stated / Unclear 2. Method of titration: Fixed dose (Titrated to fixed dose).
	(n=39) Intervention 6: CNS stimulants - Lisdexamfetamine dimesylate. LDX with prior AMPH treatment before screening. Duration 4 weeks. Concurrent medication/care: None reported Further details: 1. Dose: Not applicable / Not stated / Unclear 2. Method of titration: Fixed dose
	(n=2) Intervention 7: No treatment - Placebo. Placebo group with prior MPH treatment before screening of trial. Duration 4 weeks. Concurrent medication/care: none reported Further details: 1. Dose: Not applicable / Not stated / Unclear 2. Method of titration: Not applicable / Not stated / Unclear
Funding	Academic or government funding (Shire Development Inc.)
RESULTS (NUMBERS ANALYSED) AND	RISK OF BIAS FOR COMPARISON: LISDEXAMFETAMINE DIMESYLATE 30MG versus PLACEBO

© NICE 2018. All riahts reserved. Subject to Notice of riahts. 254

Protocol outcome 1: CGI at <3- or >6-months

Study (subsidiary papers)

Adler 2008¹¹ (Mattingly 2013⁴³⁶, Adler 2009¹⁰, Kollins 2011³⁸¹)

- Actual outcome for Adult: CGI-I: Improved or very much improved at 4 weeks; Group 1: 68/119, Group 2: 18/62; Risk of bias: High; Indirectness of outcome: No indirectness

Protocol outcome 2: ADHD symptoms at <3- or >6-months

- Actual outcome: ADHD-RS Total Scores (final values) adjusted at 4 weeks; Group 1: mean -16.2 (SD 11.56); n=119, Group 2: mean -8.2 (SD 11.26); n=62; ADHD-RS 0-54 Top=High is poor outcome; Risk of bias: High; Indirectness of outcome: No indirectness
- Actual outcome: ADHD-RS Total Scores (final values) adjusted at 4 weeks; Risk of bias: ; Indirectness of outcome: No indirectness

Protocol outcome 3: Dropped out due to adverse events at <3- or >6-months

- Actual outcome for Adult: Discontinuation due to adverse events at 4 weeks; Group 1: 4/119, Group 2: 1/62; Risk of bias: High; Indirectness of outcome: No indirectness

RESULTS (NUMBERS ANALYSED) AND RISK OF BIAS FOR COMPARISON: LISDEXAMFETAMINE DIMESYLATE 50MG versus PLACEBO

Protocol outcome 1: CGI at <3- or >6-months

- Actual outcome for Adult: CGI-I: Improved or very much improved at 4 weeks; Group 1: 73/117, Group 2: 18/62; Risk of bias: High; Indirectness of outcome: No indirectness

Protocol outcome 2: ADHD symptoms at <3- or >6-months

- Actual outcome: ADHD-RS Total Scores (final values) adjusted at 4 weeks; Group 1: mean -17.4 (SD 11.36); n=117, Group 2: mean -8.2 (SD 11.26); n=62; ADHD-RS 0-54 Top=High is poor outcome; Risk of bias: High; Indirectness of outcome: No indirectness

Protocol outcome 3: Dropped out due to adverse events at <3- or >6-months

- Actual outcome for Adult: Discontinuation due to adverse events at 4 weeks; Group 1: 8/119, Group 2: 1/62; Risk of bias: Low; Indirectness of outcome: No indirectness

RESULTS (NUMBERS ANALYSED) AND RISK OF BIAS FOR COMPARISON: LISDEXAMFETAMINE DIMESYLATE 70MG versus PLACEBO

Protocol outcome 1: CGI at <3- or >6-months

- Actual outcome for Adult: CGI-I: Improved or very much improved at 4 weeks; Group 1: 74/122, Group 2: 18/62; Risk of bias: High; Indirectness of outcome: No indirectness

Protocol outcome 2: ADHD symptoms at <3- or >6-months

- Actual outcome: ADHD-RS Total Scores (final values) adjusted at 4 weeks; Group 1: mean -18.6 (SD 11.38); n=122, Group 2: mean -8.2 (SD 11.26); n=62; ADHD-RS 0-54 Top=High is poor outcome; Risk of bias: High; Indirectness of outcome: No indirectness

Protocol outcome 3: Dropped out due to adverse events at <3- or >6-months

Adler 2008¹¹ (Mattingly 2013⁴³⁶, Adler 2009¹⁰, Kollins 2011³⁸¹) - Actual outcome for Adult: Discontinuation due to adverse events at 4 weeks; Group 1: 9/112, Group 2: 1/62; Risk of bias: Low; Indirectness of outcome: No indirectness RESULTS (NUMBERS ANALYSED) AND RISK OF BIAS FOR COMPARISON: OVERALL LDX TREATMENT GROUP versus PLACEBO Protocol outcome 1: Dropped out due to adverse events at <3- or >6-months - Actual outcome for Adult: Clinical response (defined by a 30% or more reduction in ADHD-RS-IV and a CGI rating of 1 or 2) at 4 weeks; Group 1: 244/352, Group 2: 23/62; Risk of bias: High; Indirectness of outcome: No indirectness Protocol outcomes not reported by the study Quality of life at <3- or >6-months; CGI at <3- or >6-months; Behavioural outcomes at <3- or >6-months; Serious adverse events at All; Risky behaviour at <3- or >6-months; Employment at >6-months; Academic outcomes (literacy and numeracy) at <3- or >6-months; Emotional dysregulation at <3- or >6-months Risk of bias details

Protocol outcome 2 (Dropped out due to adverse events):

Low risk of attrition bias

Study	Adler 2009 ¹²
Study type	RCT (Patient randomised; Parallel)
Number of studies (number of participants)	(n=442)
Countries and setting	Conducted in USA; Setting: 30 investigative sites in the US
Line of therapy	Unclear
Duration of study	Intervention time: 16 weeks
Method of assessment of guideline condition	Adequate method of assessment/diagnosis: DSM-IV
Stratum	Adult
Subgroup analysis within study	Not applicable
Inclusion criteria	(1) Met DSM-IV criteria for ADHD assessed by Conners' Adult ADHD Diagnostic Interview for ADHD, (2) met DSM-IV criteria for social anxiety disorder assessed by the Structured Clinical Interview for DSM-IV-TR Axis I disorders-research version for social anxiety disorder (3) LSAS score of at least 50 at visit 1, with no more than a 30% decrease by visit 2 (4) CGI-O-S score of 4 or greater (5) dysthymia comorbidity was also

Study	Adler 2009 ¹²
	included (6) major depressive disorder included if diagnosed 6 months before visit 1.
Exclusion criteria	(1) Lifetime diagnosis of OCD, bipolar affective disorder, psychosis, factitious disorder, or somatoform disorders (2) current diagnosis of panic disorder, posttraumatic stress disorder, or an eating disorder within the year preceding visit 1 (3) current diagnosis of alcohol, drug misuse, or prescription medication misuse.
Recruitment/selection of patients	July 2005 to May 2007. No further details
Age, gender and ethnicity	Age - Range: 18 - 65 years. Gender (M:F): 237:205. Ethnicity: 74% Caucasian,36% unspecified
Further population details	1. ADHD subtype: All/mixed subtypes (57.2% combined, 42.8% not specified). 2. Age: Adults 18-65 years 3. At risk population: General population 4. Comorbidities: Affective disorder (86.9% generalized social anxiety disorder, 23.3% also had generalised anxiety disorder). 5. Diagnostic method: DSM 6. Line of treatment: Not applicable / Not stated / Unclear (Unclear). 7. Severity: Not applicable / Not stated / Unclear (CGI-S score of 4 or greater).
Extra comments	ADHD. 86.9% generalized social anxiety disorder, 23.3% also had generalised anxiety disorder
Indirectness of population	No indirectness
Interventions	(n=224) Intervention 1: CNS stimulants - Atomoxetine. Placebo given for 2 weeks (to identify and separate high placebo responders i.e. those with more than a 25% decrease in social anxiety symptoms). Atomoxetine then administered at 40mg/day for a minimum of 7 days, followed by 80mg/day (target dose) for a minimum of 7 days. At week 10, patients with significant residual symptoms could increase their dose to 100mg/day. Dose decreases were allowed, but patients were discontinued if a decrease below 40mg/day was requested. Mean final dose was 82.9mg/day (SD not specified?). Duration 16 weeks. Concurrent medication/care: Not specified Further details: 1. Dose: Not applicable / Not stated / Unclear 2. Method of titration: Titrated to optimum dose (n=218) Intervention 2: No treatment - Placebo. Placebo. Duration 16 weeks. Concurrent medication/care: not specified Further details: 1. Dose: Not applicable / Not stated / Unclear 2. Method of titration: Not applicable / Not stated / Unclear
Funding	Principal author funded by industry (Abott Laboratories, Cortex Pharmaceuticals, Bristol-Myers Squibb, Merck & Co, Eli Lilly and Company + 6 more organisations.)

RESULTS (NUMBERS ANALYSED) AND RISK OF BIAS FOR COMPARISON: ATOMOXETINE versus PLACEBO

Protocol outcome 1: Quality of life at <3- or >6-months
- Actual outcome for Adult: AAQoL Total Change scores at 14 weeks; Group 1: mean 14.9 (SD 17.1); n=224, Group 2: mean 16.5 (SD 11.1); n=218;

Study Adler 2009¹²

AAQoL 0-100 Top=High is good outcome; Risk of bias: High; Indirectness of outcome: No indirectness

- Actual outcome for Adult: AAQoL life outlook domain subscale change scores at 14 weeks; Group 1: mean 11.5 (SD 17.6); n=224, Group 2: mean 16.8 (SD 8.8); n=218; AAQOL 0-100 (if reversed and transformed) if not, 29-145 Top=High is good outcome; Risk of bias: High; Indirectness of outcome: No indirectness
- Actual outcome for Adult: AAQoL life productivity domain subscale change scores at 14 weeks; Group 1: mean 17.2 (SD 21.9); n=224, Group 2: mean 20.8 (SD 12.9); n=218; AAQOL 0-100 (if reversed and transformed) if not, 29-145? Top=High is good outcome; Risk of bias: High; Indirectness of outcome: No indirectness
- Actual outcome for Adult: AAQoL psychological health domain subscale change scores at 14 weeks; Group 1: mean 15.8 (SD 21.9); n=224, Group 2: mean 20.8 (SD 11.2); n=218; AAQOL 0-100 (if reversed and transformed) if not, 29-145 Top=High is good outcome; Risk of bias: High; Indirectness of outcome: No indirectness
- Actual outcome for Adult: AAQoL quality of relationships subscale change scores at 14 weeks; Group 1: mean 13.7 (SD 20.5); n=224, Group 2: mean 18.6 (SD 9.8); n=218; AAQOL 0-100 (if reversed and transformed) if not, 29-145 Top=High is good outcome; Risk of bias: High; Indirectness of outcome: No indirectness

Protocol outcome 2: ADHD symptoms at <3- or >6-months

- Actual outcome for Adult: CAARS:Inv:SV Total Change Scores at 14 weeks; Group 1: mean -8.7 (SD 10); n=176, Group 2: mean -5.6 (SD 10.2); n=166; CAARS 0-54 Top=High is poor outcome; Risk of bias: Very high; Indirectness of outcome: No indirectness
- Actual outcome for Adult: CAARS:Inv:SV ADHD Index Subscale Change Scores **estimated attrition and number analysed unknown (and response = inclusion criteria) at 14 weeks; Group 1: mean -5.7 (SD 7.3); n=176, Group 2: mean -3.2 (SD 6.7); n=166; CAARS 0-54 Top=High is poor outcome; Risk of bias: Very high; Indirectness of outcome: No indirectness
- Actual outcome for Adult: CAARS:Inv:SV Hyperactivity/Impulsivity Subscale Change Scores **estimated attrition and number analysed unknown (and response = inclusion criteria) at 14 weeks; Group 1: mean -3.9 (SD 5.3); n=176, Group 2: mean -2 (SD 5.2); n=166; CAARS 0-54 Top=High is poor outcome; Risk of bias: Very high; Indirectness of outcome: No indirectness
- Actual outcome for Adult: CAARS:Inv:SV Inattention Subscale Change Scores **estimated attrition and number analysed unknown (and response = inclusion criteria) at 14 weeks; Group 1: mean -4.8 (SD 5.7); n=176, Group 2: mean -3.6 (SD 6.2); n=166; CAARS 0-54 Top=High is poor outcome; Risk of bias: Very high; Indirectness of outcome: No indirectness
- Actual outcome for Adult: CGI-O-S Change Scores at 14 weeks; Group 1: mean -0.76 (SD 1.1); n=176, Group 2: mean -0.6 (SD 1); n=166; CGI-O-S 0-7 Top=High is poor outcome; Risk of bias: High; Indirectness of outcome: No indirectness

Protocol outcomes not reported by the study	CGI at <3- or >6-months; Behavioural outcomes at <3- or >6-months; Serious adverse events at All; Dropped out due to adverse events at <3- or >6-months; Risky behaviour at <3- or >6-months; Employment at >6- months; Academic outcomes (literacy and numeracy) at <3- or >6-months; Emotional dysregulation at <3- or >6-months
Risk of bias details	Protocol outcome 1 (quality of life): high risk of bias due to attrition bias Protocol outcome 2 (ADHD symptoms): very high risk of bias due to (1) high attrition bias, that was estimated (2) selection bias; only participants that didn't respond to 2 weeks of placebo treatment were included in the

Study	Adler 2009 ¹²
	analysis and (3) outcome reporting bias; number of participants included in the outcome was not specified. CGI-I-S: high risk of bias due to attrition bias

Study (subsidiary papers)	NCT00190736 trial: Adler 2009 ¹⁶ (Brown 2011 ¹²¹)
Study type	RCT (Patient randomised; Parallel)
Number of studies (number of participants)	1 (n=206)
Countries and setting	Conducted in USA; Setting: Outpatient sites
Line of therapy	Unclear
Duration of study	Intervention time: 6 months
Method of assessment of guideline condition	Adequate method of assessment/diagnosis: DSM-IV
Stratum	Overall
Subgroup analysis within study	Not applicable
Inclusion criteria	DSM-IV-TR criteria for adult ADHD met. CGI-ADHD-S score of 4 or higher.
Exclusion criteria	Comorbid exclusions: current major depression or anxiety disorder, history of bipolar disorder or psychotic disorder. Failure to respond to ADHD stimulant treatment, bupropion or other non-stimulants could cause exclusion but based on clinician opinion.
Recruitment/selection of patients	Multicentre trial with patients recruited from October 2004 to May 2006.
Age, gender and ethnicity	Age - Range: Range:18-54 years. Mean age=37.6 years. Gender (M:F): 251:250. Ethnicity: 87.9% white, 12.1% unspecified
Further population details	1. ADHD subtype: All/mixed subtypes (72% combined subtype). 2. Age: Adults 18-65 years) 3. At risk population: General population 4. Comorbidities: Not applicable / Not stated / Unclear 5. Diagnostic method: DSM 6. Line of treatment: Not applicable / Not stated / Unclear 7. Severity: Mixed
Extra comments	Adult ADHD.
Indirectness of population	No indirectness
Interventions	(n=250) Intervention 1: CNS stimulants - Atomoxetine. Patients in the intervention arm began treatment with a single oral dose of 25 mg per day for a minimum of 7 days followed by 40 mg/d for another minimum 7 days. At the end of visit 3, the dosage was increased to 80 mg/d unless the increase was precluded by tolerability issues or adverse events. At the end of visit 5, the dosage could be increased to 100 mg/d dependent on continued ADHD symptoms and/or tolerability issues. Mean final dose was 84.5mg/day.

Study (subsidiary papers)	NCT00190736 trial: Adler 2009 ¹⁶ (Brown 2011 ¹²¹)
	Duration 6 months. Concurrent medication/care: Not stated Further details: 1. Dose: 2. Method of titration: (n=251) Intervention 2: No treatment - Placebo. No details provided. Duration 6 months. Concurrent
	medication/care: Not stated Further details: 1. Dose: 2. Method of titration:
Funding	Study funded by industry (Eli Lilly and Company)

RESULTS (NUMBERS ANALYSED) AND RISK OF BIAS FOR COMPARISON: ATOMOXETINE GROUP versus PLACEBO GROUP

Protocol outcome 1: Quality of life at <3- or >6-months

- Actual outcome: Adult ADHD quality of life scale change score at 6 months; Group 1: mean -13.1 (SD 16.1); n=243,
- Risk of bias: All domain Very high, Selection Low, Blinding Low, Incomplete outcome data Very high, Outcome reporting Low, Measurement Low, Crossover Low, Subgroups Low; Indirectness of outcome: No indirectness; Baseline details: Patient characteristics and baseline symptoms measures were similar between treatment groups and similar to previous atomoxetine trial (not reported though); Group 1 Number missing: 156; Group 2 Number missing: 139
- Actual outcome: Adult ADHD Self-Report (ASRS): Screening Version (change score) -Evening at 6 months; Group 1: mean -14.3 (SD 14.6); n=243, Group 2: mean -8.5 (SD 14.2); n=248; AISRS 0-54 Top=High is poor outcome
- Risk of bias: All domain Very high, Selection Low, Blinding Low, Incomplete outcome data Very high, Outcome reporting Low, Measurement Low, Crossover Low; Indirectness of outcome: No indirectness; Baseline details: Patient characteristics and baseline symptoms measures were similar between treatment groups and similar to previous atomoxetine trial (not reported though); Group 1 Number missing: 156; Group 2 Number missing: 139 Actual outcome: Adult ADHD Self-Report (ASRS): Screening Version (change score) Evening hyperactivity impulsive subscore at 6 months;
- Risk of bias: All domain Very high, Selection Low, Blinding Low, Incomplete outcome data Very high, Outcome reporting Low, Measurement Low, Crossover Low, Subgroups Low; Indirectness of outcome: No indirectness; Baseline details: Patient characteristics and baseline symptoms measures were similar between treatment groups and similar to previous atomoxetine trial (not reported though); Group 1 Number missing: 156; Group 2 Number missing: 139

Protocol outcome 2: ADHD symptoms at <3- or >6-months

- Actual outcome: Adult ADHD Investigator Symptom Rating Scale-Total at 6 months; Group 1: mean -14.1 (SD 13.3); n=243, Group 2: mean -10.5 (SD 12.7); n=248; AISRS 0-54 Top=High is poor outcome
- Risk of bias: All domain Very high, Selection Low, Blinding Low, Incomplete outcome data Very high, Outcome reporting Low, Measurement Low, Crossover Low; Indirectness of outcome: No indirectness; Baseline details: Patient characteristics and baseline symptoms measures were similar between treatment groups and similar to previous atomoxetine trial (not reported though); Group 1 Number missing: 156, Reason: Not stated; Group 2 Number missing: 139, Reason: Not stated
- Actual outcome: Conners Adult ADHD Rating scale -Investigator rated (CAARS-Inv:SV)Evening total change score at 6 months; Group 1: mean -7.3

Study (subsidiary papers)

NCT00190736 trial: Adler 2009¹⁶ (Brown 2011¹²¹)

(SD 8.2); n=243, Group 2: mean -5 (SD 7.3); n=248; ASRS 0-54?? Top=High is poor outcome

Risk of bias: All domain - Very high, Selection - Low, Blinding - Low, Incomplete outcome data - Very high, Outcome reporting - Low, Measurement - Low, Crossover - Low; Indirectness of outcome: No indirectness; Baseline details: Patient characteristics and baseline symptoms measures were similar between treatment groups and similar to previous atomoxetine trial (not reported though); Group 1 Number missing: 156, Reason: Not stated; Group 2 Number missing: 139, Reason: Not stated

- Actual outcome: CGI ADHD scale at 6 months; Group 1: mean -1.2 (SD 1.2); n=243, Group 2: mean -0.9 (SD 1.2); n=248; CGI 0-7 Top=High is poor outcome

Risk of bias: All domain - Very high, Selection - Low, Blinding - High, Incomplete outcome data - High, Outcome reporting - Low, Measurement - Low, Crossover - Low; Indirectness of outcome: No indirectness; Baseline details: Patient characteristics and baseline symptoms measures were similar between treatment groups and similar to previous atomoxetine trial (not reported though); Group 1 Number missing: Unclear, Reason: Unclear - but states if any of the 9 evaluation visits were missed, this was viewed as not completing study

- Actual outcome: AISRS hyperactive/impulsive subscale change scores at 6 months;

Risk of bias: All domain - Very high, Selection - Low, Blinding - Low, Incomplete outcome data - Very high, Outcome reporting - Low, Measurement - Low, Crossover - Low; Indirectness of outcome: No indirectness; Baseline details: Patient characteristics and baseline symptoms measures were similar between treatment groups and similar to previous atomoxetine trial (not reported though); Group 1 Number missing: 156; Group 2 Number missing: 139 - Actual outcome: AISRS inattention subscale change scores at 6 months;

Risk of bias: All domain - Very high, Selection - Low, Blinding - Low, Incomplete outcome data - Very high, Outcome reporting - Low, Measurement - Low, Crossover - Low; Indirectness of outcome: No indirectness; Baseline details: Patient characteristics and baseline symptoms measures were similar between treatment groups and similar to previous atomoxetine trial (not reported though); Group 1 Number missing: 156; Group 2 Number missing: 139 - Actual outcome: Adult ADHD Self-Report (ASRS): Screening Version (change score) - Evening inattentive subscore at 6 months;

Risk of bias: All domain - Very high, Selection - Low, Blinding - Low, Incomplete outcome data - Very high, Outcome reporting - Low, Measurement - Low, Crossover - Low; Indirectness of outcome: No indirectness; Baseline details: Patient characteristics and baseline symptoms measures were similar between treatment groups and similar to previous atomoxetine trial (not reported though); Group 1 Number missing: 156; Group 2 Number missing: 139

Protocol outcome 3: Dropped out due to adverse events at <3- or >6-months

- Actual outcome: Drop-outs due to adverse events at 6 months; Group 1: 43/250, Group 2: 14/251

Risk of bias: All domain - Low, Selection - Low, Blinding - Low, Incomplete outcome data - Low, Outcome reporting - Low, Measurement - Low, Crossover - Low; Indirectness of outcome: No indirectness; Baseline details: Patient characteristics and baseline symptoms measures were similar between treatment groups and similar to previous atomoxetine trial (not reported though); Group 1 Number missing: Group 2 Number missing: Unclear

Protocol outcomes not reported by the study

CGI at <3- or >6-months; Behavioural outcomes at <3- or >6-months; Serious adverse events at All; Risky behaviour at <3- or >6-months; Employment at >6-months; Academic outcomes (literacy and numeracy) at <3- or >6-months; Emotional dysregulation at <3- or >6-months

Study	CR011560 trial: Adler 2009 ²¹
Study type	RCT (randomised; Parallel)
Number of studies (number of participants)	7 weeks (n=229)
Countries and setting	Conducted in USA; Setting: 27 investigative sites in the United states
Line of therapy	1st line
Duration of study	Intervention time: 7 weeks
Method of assessment of guideline condition	Adequate method of assessment/diagnosis: DSM-IV
Stratum	Overall
Subgroup analysis within study	Not applicable
Inclusion criteria	Chronic course of ADHD, AISRS score of 24 or greater, global assessment of functioning score between 41 and 60
Exclusion criteria	HAM-A score of 21 or higher, or symptoms of moderate severity of depression using HAM-D were excluded. Known non-responders were excluded. Subjects with a history of allergy to methylphenidate, any coexisting medical condition or taking medicine that could interfere. Known or suspected structural cardiac abnormality, family history of Tourette's or motor/verbal tics, history of seizure disorder, uncontrolled hyperthyroidism, other psychiatric diagnoses, suicidal ideation, history of drug or alcohol abuse in the last 6 months.
Recruitment/selection of patients	Patients that met the inclusion criteria recruited from May 2006 and November 2006.
Age, gender and ethnicity	Age - Range: 18 to 65 years. Gender (M:F): 127:99. Ethnicity: ~88% non-Hispanic, ~88% white, ~6% African American
Further population details	1. ADHD subtype: All/mixed subtypes (~80% combined type). 2. Age: Adults 18-65 years) 3. At risk population: General population 4. Comorbidities: Not applicable / Not stated / Unclear 5. Diagnostic method: DSM 6. Line of treatment: 1st line (drug naive) 7. Severity: Not applicable / Not stated / Unclear
Extra comments	Most subjects had ADHD combined type (81% in the OROS methylphenidate,79.1% in the placebo group) rather than inattentive type or hyperactive/impulsive type. All medications taken within 30 days before the 30 days before the screening visit were recorded. During the study, all new concomitant medications were listed; 93% were not taking ADHD medication at baseline
Indirectness of population	No indirectness
Interventions	(n=113) Intervention 1: CNS stimulants - Methylphenidate (including modified-release preparations) . All patients initiated treatment with 36 mg of OROS methylphenidate and continued with incremental increases of 18mg every 7 days until an individualised dose was achieved. This was achieved when AISRS decreased by 20% from baseline and CGI-I rating was achieved or titration to the maximum dose of 108 mg was reached. Mean final dose= 67.7mg (titration up each week). Patients

Study	CR011560 trial: Adler 2009 ²¹
	were washed out from all ADHD medication for 7 to 14 days before treatment. Duration 7 weeks. Concurrent medication/care: All medications taken within 30 days before the 30 days before the screening visit were recorded. Subjects were washed out from all ADHD medication for 7-14 days before the beginning of the study. During the study, all new concomitant medications were listed; .93% were not taking ADHD medication at baseline Further details: 1. Dose: 2. Method of titration: (n=116) Intervention 2: No treatment - Placebo. Mean placebo equivalent dose = 86.9mg +/- 27.81. Duration 7 weeks. Concurrent medication/care: All medications taken within 30 days before the 30 days before the screening visit were recorded. During the study, all new concomitant medications were listed; .93% were not taking ADHD medication at baseline. Further details: 1. Dose: 2. Method of titration:
Funding	Principal author funded by industry (Many companies e.g. Eli Lilly, Pfizer, also NIMH)

RESULTS (NUMBERS ANALYSED) AND RISK OF BIAS FOR COMPARISON: METHYLPHENIDATE (INCLUDING MODIFIED-RELEASE PREPARATIONS) versus PLACEBO

Protocol outcome 1: ADHD symptoms at <3- or >6-months

- Actual outcome for Adult: Adult ADHD Investigator Symptom Report Scale lease square mean change score from baseline at 7 weeks; Group 1: mean 10.6 (SD 11.43); n=110, Group 2: mean -6.8 (SD 11.42); n=116; AISRS 0-54 Top=High is poor outcome
- Risk of bias: All domain Very high, Selection Low, Blinding Low, Incomplete outcome data Very high, Outcome reporting Low, Measurement Low, Crossover Low; Indirectness of outcome: No indirectness; Baseline details: comparable for age,sex, ADHD subscale, mean body mass index and mean global assessment of functioning scores.; Group 1 Number missing: 42/113, Reason: 16 adverse events, 8 subjects' request, 5 non-adherence, 2 other unknown reasons, 8 lost to follow up; Group 2 Number missing: 26/116, Reason: 6 adverse events, 5 subjects' request, 5 non-adherence, 6 other unknown reasons, 4 lost to follow up
- Actual outcome for Adult: Final CGI-I mean change score from baseline (adjusted for baseline variables -not listed but age, sex, body weight indices and ethnicity) at 7 weeks; Group 1: mean 3.02 (SD 1.12); n=103, Group 2: mean 3.43 (SD 1.14); n=115
- Risk of bias: All domain Very high, Selection High, Blinding Low, Incomplete outcome data Very high, Outcome reporting Low, Measurement Low, Crossover Low; Indirectness of outcome: No indirectness; Baseline details: comparable for age,sex, ADHD subscale, mean body mass index and mean global assessment of functioning scores.; Group 1 Number missing: 42/113, Reason: 16 adverse events, 8 subjects' request, 5 non-adherence, 2 other unknown reasons, 8 lost to follow up; Group 2 Number missing: 26/116, Reason: 6 adverse events, 5 subjects' request, 5 non-adherence, 6 other unknown reasons, 4 lost to follow up
- Actual outcome for Adult: Treatment response (defined as at least 30% improvement on AISRS and CGI-I score of 1 or 2) at 7 weeks;
 Risk of bias: All domain Very high, Selection Low, Blinding Low, Incomplete outcome data Very high, Outcome reporting Low, Measurement Low,
 Crossover Low; Indirectness of outcome: No indirectness; Baseline details: comparable for age, sex, ADHD subscale, mean body mass index and mean

Study CR011560 trial: Adler 2009²¹

global assessment of functioning scores.; Group 1 Number missing: 42, Reason: 16 adverse events, 8 subjects' request, 5 non-adherence, 2 other unknown reasons, 8 lost to follow up; Group 2 Number missing: 26, Reason: 6 adverse events, 5 subjects' request, 5 non-adherence, 6 other unknown reasons, 4 lost to follow up

Protocol outcome 2: Dropped out due to adverse events at <3- or >6-months

- Actual outcome for Adult: Dropped out due to adverse events at 7 weeks; Group 1: 16/110, Group 2: 6/116

Risk of bias: All domain - Very high, Selection - High, Blinding - High, Incomplete outcome data - High, Outcome reporting - Low, Measurement - Low, Crossover - Low; Indirectness of outcome: No indirectness; Baseline details: comparable for age,sex, ADHD subscale, mean body mass index and mean global assessment of functioning scores.; Group 1 Number missing: 42/113, Reason: 16 adverse events, 8 subjects' request, 5 non-adherence, 2 other unknown reasons, 8 lost to follow up; Group 2 Number missing: 26/116, Reason: 6 adverse events, 5 subjects' request, 5 non-adherence, 6 other unknown reasons, 4 lost to follow up

Protocol outcomes not reported by the	Quality of life at <3- or >6-months; CGI at <3- or >6-months; Behavioural outcomes at <3- or >6-months;
study	Serious adverse events at All; Risky behaviour at <3- or >6-months; Employment at >6-months; Academic
	outcomes (literacy and numeracy) at <3- or >6-months; Emotional dysregulation at <3- or >6-months

Study	Allen 2005 ²⁵
Study type	RCT (Patient randomised; Parallel)
Number of studies (number of participants)	1 (n=148)
Countries and setting	Conducted in USA; Setting: 14 sites, chiefly hospitals and clinics in the US
Line of therapy	Mixed line
Duration of study	Intervention time: 18 weeks
Method of assessment of guideline condition	Adequate method of assessment/diagnosis: DSM-IV
Stratum	Children (up to 18 years)
Subgroup analysis within study	Not applicable
Inclusion criteria	All study subjects met the DSM-IV criteria for ADHD and had concurrent Tourette syndrome or chronic motor tic disorder, as diagnosed by clinical interview and examination by the investigator and confirmed by K-SADS-PL. Subjects' scores on the ADHDRS-IV-Parent Inv had to be at least 1.5 standard deviations above the age and sex norm for diagnostic subtype or for the total score for the combined subtype, using published norms for the ADHDRS-Parent:Inv at visits 1 and 2. Subjects' Yale Global Tic Severity Scale total scores had to be at least 5 at both visits 1 and 2.

Study	Allen 2005 ²⁵
Exclusion criteria	A Children's Yale-Brown Obsessive Compulsive Scale total score >15 or diagnosis of OCD severe enough to require pharmacotherapy; a Children's Depression Rating Scale-Revised total score >40 or diagnosis of depression severe enough to require pharmacotherapy; a history of bipolar disorder or psychosis; seizure disorder; or current use of any psychotropic medication other than study drug.
Recruitment/selection of patients	Not stated
Age, gender and ethnicity	Age - Range: 7-17.5. Gender (M:F): 131/17. Ethnicity: 87.8% white
Further population details	1. ADHD subtype: All/mixed subtypes (60.7% Combined, 35.9% Inattentive, 3.4% Hyperactive/impulsive). 2. Age: Mixed (7-17). 3. At risk population: General population 4. Comorbidities: Mixed 5. Diagnostic method: 6. Line of treatment: 7. Severity:
Indirectness of population	No indirectness
Interventions	(n=76) Intervention 1: CNS stimulants - Atomoxetine. 0.5 mg/kg/day, titrated up to 1 mg/kg/day, at visits 4 and 5 this could be titrated upward or downward or maintained within the range of 0.5 to 1.5 mg/kg/day. Duration 18 weeks. Concurrent medication/care: Psychotropic medication, other than the study drug, were not allowed at any time during the study Further details: 1. Dose: Not applicable / Not stated / Unclear 2. Method of titration: Titrated to optimum dose (n=72) Intervention 2: No treatment - Placebo. No details given. Duration 18 weeks. Concurrent medication/care: Psychotropic medication, other than the study drug, were not allowed at any time during the study Further details: 1. Dose: Not applicable / Not stated / Unclear 2. Method of titration: Not applicable / Not stated / Unclear
Funding	Study funded by industry (Sponsored by Eli Lilly and Company)

RESULTS (NUMBERS ANALYSED) AND RISK OF BIAS FOR COMPARISON: ATOMOXETINE versus PLACEBO

Protocol outcome 1: ADHD symptoms at <3- or >6-months

- Actual outcome for Children (up to 18 years): ADHD-RS total score (parent rated) at 18 weeks; Group 1: mean -10.9 (SD 10.9); n=74, Group 2: mean -4.9 (SD 10.3); n=71; ADHD-RS 0-54 Top=High is poor outcome; Risk of bias: Very high; Indirectness of outcome: No indirectness
- Actual outcome for Children (up to 18 years): ADHD-RS inattentive subscale (parent rated) at 18 weeks; Group 1: mean -5.7 (SD 6.7); n=74, Group 2: mean -2.7 (SD 6.8); n=71; ADHD-RS 0-27 Top=High is poor outcome; Risk of bias: Very high; Indirectness of outcome: No indirectness
- Actual outcome for Children (up to 18 years): ADHD-RS hyperactive subscale (parent rated) at 18 weeks; Group 1: mean -5.2 (SD 5.3); n=74, Group 2: mean -2.1 (SD 4.8); n=71; Risk of bias: Very high; Indirectness of outcome: No indirectness

Protocol outcome 2: Dropped out due to adverse events at <3- or >6-months

Study	Allen 2005 ²⁵	
- Actual outcome for Children (up to 18 years): Discontinuation due to adverse events at 18 weeks; Group 1: 2/76, Group 2: 1/72; Risk of bias: Low; Indirectness of outcome: No indirectness		
Protocol outcomes not reported by the study	Quality of life at <3- or >6-months; CGI at <3- or >6-months; Behavioural outcomes at <3- or >6-months; Serious adverse events at All; Risky behaviour at <3- or >6-months; Employment at >6-months; Academic outcomes (literacy and numeracy) at <3- or >6-months; Emotional dysregulation at <3- or >6-months	
Risk of bias details	Protocol outcome 1: Very high risk of bias due to attrition Protocol outcome 2: Low risk of bias	

Study	Amiri 2008 ³⁵
Study type	RCT (Patient randomised; Parallel)
Number of studies (number of participants)	(n=60)
Countries and setting	Conducted in Iran; Setting: Outpatient child and adolescent clinic at Roozbeh Psychiatric Hospital in Tehran, Iran.
Line of therapy	1st line
Duration of study	Intervention time: 6 weeks
Method of assessment of guideline condition	Adequate method of assessment/diagnosis: DSM-IV-TR
Stratum	Children (up to 18 years)
Subgroup analysis within study	Not applicable
Inclusion criteria	(1) Met the DSM-IV-TR diagnostic criteria for ADHD (2) newly diagnosed (3) total and/or subscale score on ADHD-RS-IV School version at least 1.5 standard deviations above norms for patient's age and gender.
Exclusion criteria	(1) History or current diagnosis of pervasive developmental disorders, schizophrenia or other psychiatric comorbidity that required pharmacotherapy (2) any evidence of suicide risk and intellectual disability (3) clinically significant chronic medical conditions (such as seizures, dependence on drugs, hyper/hypo-tension) (4) habitual consumption of more than 250 mg/day of caffeine.
Recruitment/selection of patients	Recruited from the child and adolescent clinic at Roozbeh Psychiatric Hospital
Age, gender and ethnicity	Age - Range: 16-15 years. Gender (M:F): 47:13. Ethnicity: 100% Persian
Further population details	1. ADHD subtype: Combined (100% of patients combined subtype). 2. Age: Mixed (Children and young people (6-15 years)). 3. At risk population: Not applicable / Not stated / Unclear (Not stated. Likely general population.). 4. Comorbidities: Not applicable / Not stated / Unclear (Most comorbidities excluded. No other

Study	Amiri 2008 ³⁵
	details). 5. Diagnostic method: DSM (DSM-IV-TR). 6. Line of treatment: 1st line (drug naive) (All 'newly diagnosed'). 7. Severity: Not applicable / Not stated / Unclear (ADHD-RS-IV school version scores >1.5SD above norms for age and gender. Mean ADHD-RS-IV scores at baseline approximately 40 (parent) and 35 (teacher)).
Indirectness of population	No indirectness
Interventions	(n=30) Intervention 1: CNS stimulants - Modafanil. 200-300 mg/day (once daily) depending on weight (200 mg/ day for <30 kg and 300 mg/day for >30 kg). modafanil was titrated up during the trial according to the following schedule: week 1 100 mg/day, week 2: 200 mg/day (capsule of modafanil in the morning and capsule of placebo in the afternoon) and week 3: 300 mg/day for children >30 kg (capsule of modafanil in the morning, capsule of placebo at midday and capsule of placebo at 16:00). Duration 6 weeks. Concurrent medication/care: not specified Further details: 1. Dose: Not applicable / Not stated / Unclear 2. Method of titration: Fixed dose (200-300 mg/day (once daily), depending on weight (200 mg/day for <30 kg and 300mg/day for >30 kg)). (n=30) Intervention 2: CNS stimulants - Methylphenidate (including modified-release preparations). 20-30 mg/day (once daily) depending on weight (20 mg/ day for <30 kg and 30 mg/day for >30 kg). Methylphenidate was titrated up during the trial according to the following schedule: week 1 10 mg/day (5 mg in the morning and 5 mg at midday), week 2: 20 mg/day (10 mg in the morning and 10 mg at noon) and week 3: 30 mg/day for children >30 kg (10 mg in the morning, 10 mg at midday and 10 mg at 16:00). Duration 6 weeks. Concurrent medication/care: not stated Further details: 1. Dose: Not applicable / Not stated / Unclear 2. Method of titration: Fixed dose (20-30 mg/day depending on weight (20 mg/day for <30 kg and 30 mg/day for >30 kg)).
Funding	Academic or government funding (Tehran University of Medical Sciences)

RESULTS (NUMBERS ANALYSED) AND RISK OF BIAS FOR COMPARISON: MODAFANIL GROUP versus METHYLPHENIDATE GROUP

Protocol outcome 1: ADHD symptoms at <3- or >6-months

- Actual outcome: Parent ADHD Rating Scale at 6 weeks; Group 1: mean -24.36 (SD 11.66); n=30, Group 2: mean -22.66 (SD 14.88); n=30; Risk of bias: Low; Indirectness of outcome: No indirectness
- Actual outcome: Teacher ADHD Rating Scale at 6 weeks; Group 1: mean -20.53 (SD 6.99); n=30, Group 2: mean -21.33 (SD 12.21); n=30; Risk of bias: Low; Indirectness of outcome: No indirectness

Protocol outcomes not reported by the study

Quality of life at <3- or >6-months; CGI at <3- or >6-months; Behavioural outcomes at <3- or >6-months; Serious adverse events at AII; Dropped out due to adverse events at <3- or >6-months; Risky behaviour at

Study	Amiri 2008 ³⁵
	<3- or >6-months; Employment at >6-months; Academic outcomes (literacy and numeracy) at <3- or >6-months; Emotional dysregulation at <3- or >6-months
Risk of bias details	Low risk of bias

Study	Amiri 2012 ³⁴
Study type	RCT (Patient randomised; Parallel)
Number of studies (number of participants)	1 (n=44)
Countries and setting	Conducted in Iran; Setting: Tabriz University of Medical Sciences, Department of Psychiatry
Line of therapy	1st line
Duration of study	Intervention time: 6 week
Method of assessment of guideline condition	Adequate method of assessment/diagnosis: DSM-IV
Stratum	Adult: 18-45 years
Subgroup analysis within study	Not applicable
Inclusion criteria	(1) Met DSM-IV criteria for adult ADHD (2) aged between 18-45 years
Exclusion criteria	(2) Met DSM-IV criteria for current psychiatric disorders other than adult ADHD (2) Significant chronic medical condition such as seizures or cardiovascular disease (3) history of alcohol/drug abuse or dependency within the last 6 months (4) pregnant or breastfeeding women.
Recruitment/selection of patients	The participants of the study were selected from the parents or siblings of children diagnosed with ADHD, who were referred to the Child and adolescent Psychiatry Clinic of Razi Psychiatric Hospital in Tabriz, Iran. The authors specified that this recruitment method was used due to the high familial risk for ADHD.
Age, gender and ethnicity	Age – Range: 18-45 years. Gender (M:F): 24/17. Ethnicity: not specified
Further population details	1. ADHD subtype: Not applicable / Not stated / Unclear (not reported). 2. Age: Adults 18-65 years) (Adults 18-45 years). 3. At risk population: Not applicable / Not stated / Unclear 4. Comorbidities: Not applicable / Not stated / Unclear (Not stated. No comorbid mental health or chronic medical disease). 5. Diagnostic method: DSM (DSM-IV). 6. Line of treatment: 1st line (drug naïve) (100% naïve). 7. Severity: Not applicable / Not stated / Unclear (Mean = 83 and 84 on the Conners symptoms total).
Extra comments	All participants had history of childhood ADHD evaluated by the Kiddie Schedule for Affective Disorders and Schizophrenia.
Indirectness of population	No indirectness

Study	Amiri 2012 ³⁴
Interventions	(n=22) Intervention 1: SNRI antidepressants - Venlafaxine. Dose of 75 mg per day for weeks 1 and 2, increased to 75 mg twice a day in weeks 3 and 4 and reaching the end-point dose of 225 mg per day in three divided doses for weeks 5 and 6. Dosing was not flexible. Duration 6 week. Concurrent medication/care: No other medication Further details: 1. Dose: Not applicable / Not stated / Unclear (75 mg per day for 2 weeks, 150 mg per day for 2 weeks, 225 mg per day for 2 weeks). 2. Method of titration: Fixed dose (All participants received same dose, titrated up in set stages). (n=22) Intervention 2: No treatment - Placebo. Matching Placebo (Starch) to active treatment. Duration 6 weeks. Concurrent medication/care: Not reported Further details: 1. Dose: 2. Method of titration:
Funding	Academic or government funding

RESULTS (NUMBERS ANALYSED) AND RISK OF BIAS FOR COMPARISON: VENLAFAXINE GROUP versus PLACEBO GROUP

Protocol outcome 1: ADHD symptoms at <3- or >6-months

- Actual outcome for Adult: Conners Adult ADHD Rating Scale(Self-report)-ADHD symptoms total at 6 weeks; Group 1: mean 28.8 (SD 12.21); n=20, Group 2: mean 13.55 (SD 12.83): n=21: Risk of bias: Low: Indirectness of outcome: No indirectness
- Actual outcome for Adult: Conners Adult ADHD Rating Scale(Self-report)-Inattentive symptoms at 6 weeks; Group 1: mean 25.35 (SD 1.95); n=20, Group 2: mean 14.65 (SD 12.72); n=21; Risk of bias: Low; Indirectness of outcome: No indirectness
- Actual outcome for Adult: Conners Adult ADHD Rating Scale(Self-report)-Hyperactive/impulsive symptoms at 6 weeks; Group 1: mean 26.6 (SD 10.78); n=20, Group 2: mean 11.35 (SD 11.87); n=21; Risk of bias: Low; Indirectness of outcome: No indirectness
- Actual outcome for Adult: Conners Adult ADHD Rating Scale(Self-report)-ADHD index at 6 weeks; Group 1: mean 25.35 (SD 12.47); n=20, Group 2: mean 12.05 (SD 6.01); n=21; CAARS 0-84 Top=High is poor outcome; Risk of bias: Low; Indirectness of outcome: No indirectness
- Actual outcome for Adult: Treatment response (defined as 25% drop in ADHD index of the CAARS) at 6 weeks; Group 1: 15/22, Group 2: 4/22; Risk of bias: Low; Indirectness of outcome: No indirectness

Protocol outcome 2: Serious adverse events at All

- Actual outcome for Adult: Serious adverse events at 6 weeks; Group 1: 0/22, Group 2: 0/22; Risk of bias: High; Indirectness of outcome: No indirectness

Protocol outcome 3: Dropped out due to adverse events at <3- or >6-months

- Actual outcome for Adult: Drop out due to adverse events at 6 weeks; Group 1: 1/22, Group 2: 0/22; Risk of bias: High; Indirectness of outcome: No indirectness

Protocol outcomes not reported by the Quality of life at <3- or >6-months; CGI at <3- or >6-months; Behavioural outcomes at <3- or >6-months;

Study	Amiri 2012 ³⁴
study	Risky behaviour at <3- or >6-months; Employment at >6-months; Academic outcomes (literacy and numeracy) at <3- or >6-months; Emotional dysregulation at <3- or >6-months
Risk of bias details	Low risk of bias

Study	Anon 2002 ⁶³³
Study type	RCT (Patient randomised; Parallel)
Number of studies (number of participants)	(n=136)
Countries and setting	Conducted in USA; Setting: Universities across the USA
Line of therapy	Unclear
Duration of study	Intervention time: 16 weeks
Method of assessment of guideline condition	Adequate method of assessment/diagnosis: DSM-IV
Stratum	Children (up to 18 years)
Subgroup analysis within study	Not applicable
Inclusion criteria	(1) indication from a teacher that ADHD symptoms were sufficient enough for inclusion (rated as "pretty much" or "very much" in the classroom setting using the Disruptive behaviour disorders rating scale) (2) severity of ADHD rated above specified cut off scores on the IOW conners teacher rating scale(boys in grade 2-3 = 10, grade 4 and above = 9; girls in grade 2-3 = 7, grade 4 and above =6) (3) CGAS score of 70 or more (4) DSM-IV criteria for Tourette disorder, chronic motor tic disorder, or chronic vocal tic disorder
Exclusion criteria	(1) evidence of a secondary tic disorder such as tardive tics or Huntington disease (2) major depression, PDD, autism, psychosis, intellectual disability, anorexia nervosa or bulimia, a serious cardiovascular disorder, impaired renal function or pregnancy (3) any ECG abnormalities (4) family history of cardiac problems or premature sudden death, history of syncope (5) blood pressure less than 2 SDs from the age and gender adjusted mean
Recruitment/selection of patients	Not specified
Age, gender and ethnicity	Age - Range: 7 to 14 years. Gender (M:F): 108:28. Ethnicity: Not specified
Further population details	1. ADHD subtype: All/mixed subtypes (70% inattentive, 2% hyperactive impulsive, 28% combined). 2. Age: Mixed 3. At risk population: General population 4. Comorbidities: Tic disorder and Tourette's (95% Tourette's, 4% CMTD, 1% CVTD). 5. Diagnostic method: DSM 6. Line of treatment: Mixed line (including drug naive) (58% had prior stimulant use and 36% prior use of clonidine). 7. Severity: Moderate (See inclusion criteria).

Study	Anon 2002 ⁶³³
Indirectness of population	No indirectness
Interventions Interventions	(n=37) Intervention 1: CNS stimulants - Methylphenidate (including modified-release preparations). 4 week titration individualised per participant in order to reach optimal dosages, which was defined as reaching a level of school functioning considered good, with no further room for improvement and an acceptable level of side effects. An 8 week maintenance dosage period followed, during the first 6 weeks dosage changes were permitted in cases of side effects. Duration 16 weeks. Concurrent medication/care: Not specified Further details: 1. Dose: Mixed (Mean 25.7mg/day). 2. Method of titration: Titrated to optimum dose (n=34) Intervention 2: Clonidine. 4 week titration individualised per participant in order to reach optimal dosages, which was defined as reaching a level of school functioning considered good, with no further room for improvement and an acceptable level of side effects. An 8 week maintenance dosage period followed, during the first 6 weeks dosage changes were permitted in cases of side effects. Duration 16 weeks. Concurrent medication/care: Not specified Further details: 1. Dose: Mixed (0.25mg per day mean). 2. Method of titration: Titrated to optimum dose (n=33) Intervention 3: Combination - See description. Combination of MPH and clonidine. 4 week titration of clonidine was followed by a 4 week titration of MPH, both individualised per participant in order to reach optimal dosages, which was defined as reaching a level of school functioning considered good, with no further room for improvement and an acceptable level of side effects. An 8 week maintenance dosage period followed, during the first 6 weeks dosage changes were permitted in cases of side effects. Duration 12 weeks. Concurrent medication/care: Not specified Further details: 1. Dose: Mixed (Clonidine mean 0.25mg/day and 26.1mg per day MPH). 2. Method of titration: Titrated to optimum dose
	(n=32) Intervention 4: No treatment - Placebo. Placebo. Duration 16 weeks. Concurrent medication/care: Not stated Further details: 1. Dose: 2. Method of titration:
Funding	Academic or government funding (NIC, GCRC and Tourette Syndrome Association)

RESULTS (NUMBERS ANALYSED) AND RISK OF BIAS FOR COMPARISON: METHYLPHENIDATE (INCLUDING MODIFIED-RELEASE PREPARATIONS) versus CLONIDINE

Protocol outcome 1: ADHD symptoms at <3- or >6-months

- Actual outcome for Children (up to 18 years): ASQ teacher total scores at 12 weeks; Mean; ; Risk of bias: All domain - Very high, Selection - High, Blinding - Low, Incomplete outcome data - High, Outcome reporting - Low, Measurement - Low,

Study Anon 2002⁶³³

Crossover - Low; Indirectness of outcome: No indirectness; Group 1 Number missing: 4; Group 2 Number missing: 4

- Actual outcome for Children (up to 18 years): ASQ parent total scores at 12 weeks; Mean; ;

Risk of bias: All domain - Very high, Selection - High, Blinding - Low, Incomplete outcome data - High, Outcome reporting - Low, Measurement - Low, Crossover - Low; Indirectness of outcome: No indirectness; Group 1 Number missing: 4; Group 2 Number missing: 4

RESULTS (NUMBERS ANALYSED) AND RISK OF BIAS FOR COMPARISON: METHYLPHENIDATE (INCLUDING MODIFIED-RELEASE PREPARATIONS) versus PLACEBO

Protocol outcome 1: ADHD symptoms at <3- or >6-months

- Actual outcome for Children (up to 18 years): ASQ teacher total scores at 12 weeks; Mean; ;

Risk of bias: All domain - Very high, Selection - High, Blinding - Low, Incomplete outcome data - High, Outcome reporting - Low, Measurement - Low, Crossover - Low; Indirectness of outcome: No indirectness; Group 1 Number missing: 4; Group 2 Number missing: 7

- Actual outcome for Children (up to 18 years): ASQ parent total scores at 12 weeks; Mean; ;

Risk of bias: All domain - Very high, Selection - High, Blinding - Low, Incomplete outcome data - High, Outcome reporting - Low, Measurement - Low, Crossover - Low; Indirectness of outcome: No indirectness; Group 1 Number missing: 4; Group 2 Number missing: 7

RESULTS (NUMBERS ANALYSED) AND RISK OF BIAS FOR COMPARISON: CLONIDINE versus PLACEBO

Protocol outcome 1: ADHD symptoms at <3- or >6-months

- Actual outcome for Children (up to 18 years): ASQ teacher total scores at 12 weeks; Mean; ;

Risk of bias: All domain - Very high, Selection - High, Blinding - Low, Incomplete outcome data - High, Outcome reporting - Low, Measurement - Low, Crossover - Low; Indirectness of outcome: No indirectness; Group 1 Number missing: 4; Group 2 Number missing: 7

- Actual outcome for Children (up to 18 years): ASQ parent total scores at 12 weeks; Mean; ;

Risk of bias: All domain - Very high, Selection - High, Blinding - Low, Incomplete outcome data - High, Outcome reporting - Low, Measurement - Low, Crossover - Low; Indirectness of outcome: No indirectness; Group 1 Number missing: 4; Group 2 Number missing: 7

RESULTS (NUMBERS ANALYSED) AND RISK OF BIAS FOR COMPARISON: CLONIDINE AND METHYLPHENIDATE versus PLACEBO

Protocol outcome 1: ADHD symptoms at <3- or >6-months

- Actual outcome for Children (up to 18 years): ASQ teacher total scores at 12 weeks; Mean;

Risk of bias: All domain - Very high, Selection - High, Blinding - Low, Incomplete outcome data - High, Outcome reporting - Low, Measurement - Low, Crossover - Low; Indirectness of outcome: No indirectness; Group 1 Number missing: 4; Group 2 Number missing: 7

- Actual outcome for Children (up to 18 years): ASQ parent total scores at 12 weeks; Mean; ;

Risk of bias: All domain - Very high, Selection - High, Blinding - Low, Incomplete outcome data - High, Outcome reporting - Low, Measurement - Low, Crossover - Low; Indirectness of outcome: No indirectness; Group 1 Number missing: 4; Group 2 Number missing: 7

Protocol outcomes not reported by the

Quality of life at <3- or >6-months; CGI at <3- or >6-months; Behavioural outcomes at <3- or >6-months;

Study	Anon 2002 ⁶³³
study	Serious adverse events at All; Dropped out due to adverse events at <3- or >6-months; Risky behaviour at <3- or >6-months; Employment at >6-months; Academic outcomes (literacy and numeracy) at <3- or >6-months; Emotional dysregulation at <3- or >6-months

Study	Arabgol 2015 ⁴¹
Study type	RCT (Patient randomised; Parallel)
Number of studies (number of participants)	(n=38)
Countries and setting	Conducted in Iran; Setting: Hospital. No further details
Line of therapy	Unclear
Duration of study	Intervention time: 6 weeks
Method of assessment of guideline condition	Adequate method of assessment/diagnosis: DSM-IV-TR
Stratum	Children (up to 18 years)
Subgroup analysis within study	Not applicable
Inclusion criteria	Diagnosis by two psychiatrists. No further details
Exclusion criteria	The presence of any physical condition, intellectual disability or any psychiatric comorbid disorders except conduct disorder and oppositional defiant disorder.
Recruitment/selection of patients	Allocation of outpatients by the resident of paediatric psychiatry of Imam Hossein Hospital. No further details
Age, gender and ethnicity	Age - Range: 3 to 6 years. Gender (M:F): 27:11. Ethnicity: Not specified
Further population details	1. ADHD subtype: All/mixed subtypes (57.57% combined, 33.33% hyperactive/impulsive, 9.09% inattentive). 2. Age: Pre-schoolers (<6 years) (3-6 years). 3. At risk population: Not applicable / Not stated / Unclear (Not stated, probable general population). 4. Comorbidities: Not applicable / Not stated / Unclear (Most comorbidities excluded, except ODD and conduct disorder (N not reported)). 5. Diagnostic method: DSM (DSM-IV-TR). 6. Line of treatment: Not applicable / Not stated / Unclear (Not stated. All new patients with no drug history in the 2 weeks before the study). 7. Severity: Not applicable / Not stated / Unclear (Total mean baseline scores parent ADHD-RS approximately 28).
Extra comments	ADHD
Indirectness of population	No indirectness

Study	Arabgol 2015 ⁴¹
Interventions	(n=18) Intervention 1: CNS stimulants - Methylphenidate (including modified-release preparations). Dose started at 2.5 mg per day and increased every week based on therapeutic response and the patient's tolerance. The optimal dose of methylphenidate was 20 mg/day in two divided doses. The dose was chosen according to prior studies. The mean dose was 12.83 +/- 0.56 mg/day. Duration 6 weeks. Concurrent medication/care: New patients with no drug history. No other drugs or psychological interventions allowed during the intervention stage Further details: 1. Dose: Not applicable / Not stated / Unclear 2. Method of titration: Titrated to optimum dose (Started at 2.5 mg/day and gradually increased based on the therapeutic response and patients tolerance). (n=20) Intervention 2: Antipsychotics - Risperidone. Starting dose of 0.25 mg per day in one dose, increased each week based on therapeutic response and patient's tolerance. The optimal dose was 2mg/day in two divided doses. The mean daily dose at the end of the 6 weeks was 0.89 +/- 0.48 mg/day. Dosage chosen according to effective dosing in previous studies. Duration 6 weeks. Concurrent medication/care: New patients with no drug history. No other drugs or psychological interventions allowed during the intervention stage Further details: 1. Dose: Not applicable / Not stated / Unclear 2. Method of titration: Titrated to optimum dose (Started at 0.25 mg/day and gradually increased based on therapeutic response and the patient's tolerance).
Funding	Academic or government funding (Behavioral Sciences Research Center (Shahid Beheshti Medical University))

RESULTS (NUMBERS ANALYSED) AND RISK OF BIAS FOR COMPARISON: METHYLPHENIDATE (INCLUDING MODIFIED-RELEASE PREPARATIONS) versus RISPERIDONE

Protocol outcome 1: ADHD symptoms at <3- or >6-months

- Actual outcome for Children (up to 18 years): Parent ADHD Rating Scale Total Scores (final values) at 6 weeks; Group 1: mean 15.53 (SD 6.3); n=15, Group 2: mean 16.64 (SD 9.53); n=18; ADHD-RS 0-54 Top=High is poor outcome; Risk of bias: High; Indirectness of outcome: No indirectness
- Actual outcome for Children (up to 18 years): Parent ADHD Rating Scale Inattentive Scores (final values) at 6 weeks; Group 1: mean 6.84 (SD 3.64); n=15, Group 2: mean 7.58 (SD 4.5); n=18; ADHD-RS 0-27 Top=High is poor outcome; Risk of bias: High; Indirectness of outcome: No indirectness
- Actual outcome for Children (up to 18 years): Parent ADHD Rating Scale hyperactive/impulsive Scores (final values) at 6 weeks; Group 1: mean 8.69 (SD 4.21); n=15, Group 2: mean 9 (SD 5.97); n=18; ADHD-RS 0-27 Top=High is poor outcome; Risk of bias: High; Indirectness of outcome: No indirectness
- Actual outcome for Children (up to 18 years): Conners Parent Rating Scale- Revised total scores (final values) at 6 weeks; Group 1: mean 31.69 (SD 18.43); n=15, Group 2: mean 30.76 (SD 19.2); n=18; CPRS-R 0-81? Top=High is poor outcome; Risk of bias: High; Indirectness of outcome: No indirectness

Study	Arabgol 2015 ⁴¹
Protocol outcome 2: Dropped out due to adverse events at <3- or >6-months - Actual outcome for Children (up to 18 years): Discontinuation due to side effects at 6 weeks; Group 1: 3/18, Group 2: 2/20; Risk of bias: Low; Indirectness of outcome: No indirectness	
Protocol outcomes not reported by the study	Quality of life at <3- or >6-months; CGI at <3- or >6-months; Behavioural outcomes at <3- or >6-months; Serious adverse events at All; Risky behaviour at <3- or >6-months; Employment at >6-months; Academic outcomes (literacy and numeracy) at <3- or >6-months; Emotional dysregulation at <3- or >6-months
Risk of bias details	Protocol outcome 1: (ADHD symptoms): high risk of attrition bias Protocol outcome 2: (Dropped out due to adverse events): low risk of bias

Study	Arnold 2006 ⁴⁵
Study type	RCT (Patient randomised; Parallel)
Number of studies (number of participants)	1 (n=16)
Countries and setting	Conducted in USA
Line of therapy	Unclear
Duration of study	Intervention time: 6 weeks
Method of assessment of guideline condition	Adequate method of assessment/diagnosis: DSM-IV evaluation by a child and adolescent psychiatrist
Stratum	Children (up to 18 years)
Subgroup analysis within study	Not applicable
Inclusion criteria	Define
Exclusion criteria	Define
Recruitment/selection of patients	Not reported
Age, gender and ethnicity	Age - Range: 5-15. Gender (M:F): Define. Ethnicity: Not reported
Further population details	1. ADHD subtype: Not applicable / Not stated / Unclear 2. Age: Children (6-12 years) (Mean(SD): 9.26(2.93)). 3. At risk population: General population 4. Comorbidities: ASD (43.8%). 5. Diagnostic method: DSM 6. Line of treatment: Not applicable / Not stated / Unclear 7. Severity: Not applicable / Not stated / Unclear
Indirectness of population	No indirectness

Interventions	(n=16) Intervention 1: CNS stimulants - Atomoxetine. Atomoxetine was given as split doses, morning and
	afternoon, starting at 0.25mg/kg/day and increased every 4-5 days by increments of 0.3 to 0.4 mg/kg/day. The max daily dose was 1.4mg/kg/day, not to exceed 100mg/day. For subjects also taking a significant CYP2D6 inhibitor, the dose increments were 0.2 to 0.3 mg/kg/day and dose was capped at 1.2 mg/kg/day. Duration 6 weeks. Concurrent medication/care: Concomitant medications other than systemic catecholaminergic drugs and beta-blockers were allowed if the dose was stable for 1 month before entry Further details: 1. Dose: 2. Method of titration: Titrated to optimum dose (n=16) Intervention 2: No treatment - Placebo. No treatment. Duration 6 weeks. Concurrent medication/care: Concomitant medications other than catecholaminergic drugs and beta-blockers were allowed if the dose had been stable for 1 month prior to entry Further details: 1. Dose: 2. Method of titration:
Funding	Study funded by industry (Lilly, Shire, Janssen and PediaMed)

RESULTS (NUMBERS ANALYSED) AND RISK OF BIAS FOR COMPARISON: ATOMOXETINE versus PLACEBO

Protocol outcome 1: ADHD symptoms at <3- or >6-months

- Actual outcome for Children (up to 18 years): DSM-IV Hyperactive subscale Parent rated at 6 weeks; Group 1: mean 10.4 (SD 6.88); n=16, Risk of bias: Very high; Indirectness of outcome: No indirectness
- Actual outcome for Children (up to 18 years): DSM-IV Inattentive subscale Parent rated at 6 weeks; Group 1: mean 11.2 (SD 5.53); n=16, Risk of bias: Very high; Indirectness of outcome: No indirectness
- Actual outcome for Children (up to 18 years): Treatment response (defined as CGI-I of 1 or 2 and 25% improvement on ABC-H) at 6 weeks; Group 1: 9/16, Group 2: 4/16; Risk of bias: High; Indirectness of outcome:

Protocol outcome 2: Behavioural outcomes at <3- or >6-months

- Actual outcome for Children (up to 18 years): Aberrant Behaviour Checklist Hyperactivity subscale at 6 weeks; Group 1: mean 19.31 (SD 13.42); n=16, Risk of bias: High; Indirectness of outcome: No indirectness

Protocol outcomes not reported by the study	Quality of life at <3- or >6-months; CGI at <3- or >6-months; Serious adverse events at AII; Dropped out due to adverse events at <3- or >6-months; Risky behaviour at <3- or >6-months; Employment at >6-months; Academic outcomes (literacy and numeracy) at <3- or >6-months; Emotional dysregulation at <3- or >6-months
Risk of bias details	Protocol outcome 1 (ADHD symptoms): DSM-IV outcomes: very high risk of bias due to (1) high risk of attrition bias, and (2) high risk of

Study	Arnold 2006 ⁴⁵
	measurement bias; it is unclear if a validated scale was used
	CGI-I: high risk of attrition bias
	Protocol outcome 2 (Behavioural outcomes): high risk of attrition bias.

Study	Arnold 2014 ⁵⁰
Study type	RCT (Patient randomised; Parallel)
Number of studies (number of participants)	1 (n=338)
Countries and setting	Conducted in USA; Setting: 18 medical centers in the US
Line of therapy	1st line
Duration of study	Intervention time: 9 weeks
Method of assessment of guideline condition	Adequate method of assessment/diagnosis: DSM-IV
Stratum	Adult
Subgroup analysis within study	Not applicable
Inclusion criteria	patients included if they met DSM-IV criteria for ADHD(combined, predominantly inattentive or predominantly hyperactive-impulsive subtype) for which symptoms were present before the age of 7 years and persisted for at least the prior 6 months, according to a psychiatric/clinical evaluation using the CDS. Patients on medication had to discontinue use of all medication for ADHD- washout was a minimum of 7 days after the last dose. Subjects were also required to have HAM-A and HAM-D score <15, and an AISRS total score of >24. In addition, a CGI-S rating of ADHD>4 was required for study entry
Exclusion criteria	History or current diagnosis of schizophrenia, bipolar disorder, or other psychotic disorders, suicidal ideation, history of suicide attempts, or a clinical assessment of suicide risk. Any acute psychiatric comorbidity that required pharmacotherapy was grounds for exclusion of the study as well as significant sleep disorder, use of any antidepressant within 2 weeks before baseline and drug or alcohol dependence in the last 6 months
Recruitment/selection of patients	From May 2006 to January 2007. No further details
Age, gender and ethnicity	Age - Mean (SD): 39.3(11.49). Gender (M:F): Define. Ethnicity: 87% White, 5% Black, 2% Asian, less than

Arnold 2014 ⁵⁰
1% American Indian or Alaskan native, less than 1% Pacific Islander, 5% unspecified. (Also - 8% Hispanic or Latino)
1. ADHD subtype: All/mixed subtypes (percentages not specified). 2. Age: Adults 18-65 years) 3. At risk population: General population 4. Comorbidities: Not applicable / Not stated / Unclear 5. Diagnostic method: DSM (DSM-IV). 6. Line of treatment: Mixed line (including drug naive) (Majority first line). 7. Severity: Moderate
ADH
No indirectness
(n=73) Intervention 1: CNS stimulants - Modafanil. Patients were instructed to take 6 tablets orally, once daily in the morning. The study drug was titrated from 85mg/day during the first 3 weeks, up to the assigned dosage. Duration 9 weeks. Concurrent medication/care: 32% had received ADHD medication within the past 5 years Further details: 1. Dose: Not applicable / Not stated / Unclear 2. Method of titration: Fixed dose (n=73) Intervention 2: CNS stimulants - Modafanil. Patients were instructed to take 6 tablets orally, once daily in the morning. The study drug was titrated from 85mg/day during the first 3 weeks, up to the assigned dosage. Duration 9 weeks. Concurrent medication/care: 27% had received ADHD medication within the past 5 years Further details: 1. Dose: Not applicable / Not stated / Unclear 2. Method of titration: Fixed dose (n=74) Intervention 3: CNS stimulants - Modafanil. Patients were instructed to take 6 tablets orally, once daily in the morning. The study drug was titrated from 85mg/day during the first 3 weeks, up to the assigned dosage. Duration 9 weeks. Concurrent medication/care: 45% had received ADHD medication within the past 5 years Further details: 1. Dose: Not applicable / Not stated / Unclear 2. Method of titration: Fixed dose (n=44) Intervention 4: CNS stimulants - Modafanil. Patients were instructed to take 6 tablets orally, once daily in the morning. The study drug was titrated from 85mg/day during the first 3 weeks, up to the assigned dosage. Randomisation broken, 510mg discontinued - manufacturer decision to stop producing 510mg tablets. Duration 9 weeks. Concurrent medication/care: 45% had received ADHD medication within the past 5 years Further details: 1. Dose: Not applicable / Not stated / Unclear 2. Method of titration: Fixed dose (n=74) Intervention 5: No treatment - Placebo. Placebo. No details. Duration 9 weeks. Concurrent medication/care: 39% received ADHD medication within the past 5 years Further details: 1. Dose: Not applicable / Not stated / Unclear 2. Method

Study	Arnold 2014 ⁵⁰
	stated / Unclear
Funding	Study funded by industry (Cephalon Inc (now owned by Teva Pharmaceuticals Industries Ltd))

RESULTS (NUMBERS ANALYSED) AND RISK OF BIAS FOR COMPARISON: MODAFANIL 255MG/DAY versus PLACEBO

Protocol outcome 1: Quality of life at <3- or >6-months

- Actual outcome for Adult: Quality of Life Enjoyment and Satisfaction Questionnaire - Short Form, Change scores at < 3 months (9 weeks); Group 1: mean 5.2 (SD 7.57); n=43, Group 2: mean 4.4 (SD 8.64); n=51; Q-LES-Q-SF 14-70 Top=High is good outcome; Risk of bias: Very high; Indirectness of outcome: No indirectness

Protocol outcome 2: ADHD symptoms at <3- or >6-months

- Actual outcome for Adult: Adult ADHD Self-Report Scale Change Scores at < 3 months (9 weeks); Group 1: mean -13.7 (SD 14.54); n=43, Risk of bias: Very high; Indirectness of outcome: No indirectness

Protocol outcome 3: Behavioural outcomes at <3- or >6-months

- Actual outcome for Adult: Behaviour Rating Inventory of Executive Function - Adult Version Change Scores at < 3 months (9 weeks); Group 1: mean -9.2 (SD 11.36); n=42, Group 2: mean -8.1 (SD 12.61); n=51; Risk of bias: Very high; Indirectness of outcome: No indirectness

Protocol outcome 4: Dropped out due to adverse events at <3- or >6-months

- Actual outcome for Adult: Discontinuation due to adverse events at < 3 months (9 weeks); Group 1: 19/73, Group 2: 6/74; Risk of bias: High; Indirectness of outcome: No indirectness

RESULTS (NUMBERS ANALYSED) AND RISK OF BIAS FOR COMPARISON: MODAFANIL 340MG/DAY versus PLACEBO

Protocol outcome 1: Quality of life at <3- or >6-months

- Actual outcome for Adult: Quality of Life Enjoyment and Satisfaction Questionnaire - Short Form, Change scores at < 3 months (9 weeks); Group 1: mean 5.9 (SD 10.09); n=37, Group 2: mean 4.4 (SD 8.64); n=51; Risk of bias: Very high; Indirectness of outcome: No indirectness

Protocol outcome 2: ADHD symptoms at <3- or >6-months

- Actual outcome for Adult: Adult ADHD Self-Report Scale Change Scores at < 3 months (9 weeks); Group 1: mean -18.6 (SD 16.89); n=37, Risk of bias: Very high; Indirectness of outcome: No indirectness

Protocol outcome 3: Behavioural outcomes at <3- or >6-months

- Actual outcome for Adult: Behaviour Rating Inventory of Executive Function - Adult Version Change Scores at < 3 months (9 weeks); Group 1: mean - 14.9 (SD 15.07); n=37, Group 2: mean -8.1 (SD 12.61); n=51; Risk of bias: Very high; Indirectness of outcome: No indirectness

Study Arnold 2014⁵⁰

Protocol outcome 4: Dropped out due to adverse events at <3- or >6-months

- Actual outcome for Adult: Discontinuation due to adverse events at < 3 months (9 weeks); Group 1: 19/73, Group 2: 6/74; Risk of bias: High; Indirectness of outcome: No indirectness

RESULTS (NUMBERS ANALYSED) AND RISK OF BIAS FOR COMPARISON: MODAFANIL 425MG/DAY versus PLACEBO

Protocol outcome 1: Quality of life at <3- or >6-months

- Actual outcome for Adult: Quality of Life Enjoyment and Satisfaction Questionnaire - Short Form, Change scores at < 3 months (9 weeks); Group 1: mean 7.4 (SD 7.05); n=39, Group 2: mean 4.4 (SD 8.64); n=51; Risk of bias: Very high; Indirectness of outcome: No indirectness

Protocol outcome 2: ADHD symptoms at <3- or >6-months

- Actual outcome for Adult: Adult ADHD Self-Report Scale Change Scores at < 3 months (9 weeks); Group 1: mean -17.3 (SD 13.34); n=39, Group 2: mean -12.2 (SD 14); n=51; Risk of bias: Very high; Indirectness of outcome: No indirectness

Protocol outcome 3: Behavioural outcomes at <3- or >6-months

- Actual outcome for Adult: Behaviour Rating Inventory of Executive Function - Adult Version Change Scores at < 3 months (9 weeks); Group 1: mean -13 (SD 14.02); n=39, Group 2: mean -8.1 (SD 12.61); n=51; Risk of bias: Very high; Indirectness of outcome: No indirectness

Protocol outcome 4: Dropped out due to adverse events at <3- or >6-months

- Actual outcome for Adult: Discontinuation due to adverse events at < 3 months (9 weeks); Group 1: 22/74, Group 2: 6/74; Risk of bias: High; Indirectness of outcome: No indirectness

RESULTS (NUMBERS ANALYSED) AND RISK OF BIAS FOR COMPARISON: MODAFANIL 510MG/DAY versus PLACEBO

Protocol outcome 1: Quality of life at <3- or >6-months

- Actual outcome for Adult: Quality of Life Enjoyment and Satisfaction Questionnaire - Short Form, Change scores at < 3 months (9 weeks); Group 1: mean 3.9 (SD 7.36); n=23, Group 2: mean 4.4 (SD 8.64); n=51; Q-LES-Q 14 - 70 Top=High is good outcome; Risk of bias: Very high; Indirectness of outcome: No indirectness

Protocol outcome 2: ADHD symptoms at <3- or >6-months

- Actual outcome for Adult: Adult ADHD Self-Report Scale Change Scores at < 3 months (9 weeks); Group 1: mean -10.6 (SD 13.76); n=41, Group 2: mean -13.1 (SD 15.03); n=72; AISRS 0-54 Top=High is poor outcome; Risk of bias: Very high; Indirectness of outcome: No indirectness

Protocol outcome 3: Behavioural outcomes at <3- or >6-months

- Actual outcome for Adult: Behaviour Rating Inventory of Executive Function - Adult Version Change Scores at < 3 months (9 weeks); Group 1: mean -6 (SD 13.48); n=23, Group 2: mean -8.1 (SD 12.61); n=51; Risk of bias: Very high; Indirectness of outcome: No indirectness

Study	Arnold 2014 ⁵⁰
Protocol outcome 4: Dropped out due to adverse events at <3- or >6-months - Actual outcome for Adult: Discontinuation due to adverse events at < 3 months (9 weeks); Group 1: 9/44, Group 2: 6/74; Risk of bias: High; Indirectness of outcome: No indirectness	
Protocol outcomes not reported by the study	CGI at <3- or >6-months; Serious adverse events at All; Risky behaviour at <3- or >6-months; Employment at >6-months; Academic outcomes (literacy and numeracy) at <3- or >6-months; Emotional dysregulation at <3- or >6-months
Risk of bias details	Protocol outcomes 1-3: Very high risk of bias Protocol outcome 4: High risk of bias

Study	Bangs 2007 ⁶²
Study type	RCT (Patient randomised; Parallel)
Number of studies (number of participants)	(n=142)
Countries and setting	Conducted in USA; Setting: 16 investigative sites in the US
Line of therapy	1st line
Duration of study	Intervention time: Approx 9 weeks
Method of assessment of guideline condition	Adequate method of assessment/diagnosis: DSM-IV
Stratum	Children (up to 18 years)
Subgroup analysis within study	Not applicable:
Inclusion criteria	ADHD-RS-IV score at least 1.5 standard deviations above age and sex norms and a Children's Depression Rating Scale-Revised total score of 40 or more at every visit prior to randomization.
Exclusion criteria	Patients beginning structured psychotherapy for ADHD or depression less than 1 month before the trial
Recruitment/selection of patients	From July 2002 to May 2004. No further details
Age, gender and ethnicity	Age - Range: 12 to 18 years. Gender (M:F): 104:38. Ethnicity: 83% Caucasian, 17% unspecified
Further population details	1. ADHD subtype: All/mixed subtypes (43% combined, 47% inattentive, 10% is hyperactive-impulsive). 2. Age: 3. At risk population: 4. Comorbidities: 5. Diagnostic method: 6. Line of treatment: Mixed line (including drug naive) (20% were stimulant naive). 7. Severity:
Extra comments	ADHD and major depression

Study	Bangs 2007 ⁶²
Indirectness of population	No indirectness
Interventions	(n=72) Intervention 1: CNS stimulants - Atomoxetine. 2 week screening and baseline assessment phase followed by a 1 week placebo lead in phase (visits 3 -4), an approximately 9 week double blind acute treatment phase and a 9 month open label treatment phase. At visit 4, patients were administered with atomoxetine, in once daily doses. The target dose was 1.2mg/kg per day which could be increased to 1.8mg/kg per day for patients with an inadequate response. Final mean daily dose of 1.51 +/-0.24mg/kg per day. Duration 10 weeks. Concurrent medication/care: No psychotropic drugs were allowed. Drugs that inhibit the CYP2D6 enzyme pathway were not allowed because of interactions with atomoxetine. Methylphenidate or other stimulants for ADHD could be continued up to 1 day prior to visit 3. 79.2% had prior stimulant exposure Further details: 1. Dose: 2. Method of titration: (n=70) Intervention 2: No treatment - Placebo. Placebo. Duration 10 weeks. Concurrent medication/care: No psychotropic drugs were allowed. Drugs that inhibit the CYP2D6 enzyme pathway were not allowed because of interactions with atomoxetine. Methylphenidate or other stimulants for ADHD could be continued up to 1 day prior to visit 3. 79.2% had prior stimulant exposure
	Further details: 1. Dose: 2. Method of titration:
Funding	Principal author funded by industry (Eli Lilly and Company)

RESULTS (NUMBERS ANALYSED) AND RISK OF BIAS FOR COMPARISON: ATOMOXETINE versus PLACEBO

Protocol outcome 1: ADHD symptoms at <3- or >6-months

- Actual outcome for Children (up to 18 years): ADHDRS-IV-Parent:Inv at 9 weeks; Group 1: mean -13.3 (SD 10); n=71, Group 2: mean -5.2 (SD 9.9); n=70; ADHDRS-IV-Parent:Inv 0-54 Top=High is poor outcome; Risk of bias: Low; Indirectness of outcome: No indirectness
- Actual outcome for Children (up to 18 years): CDRS-R at 9 weeks; Group 1: mean 53.4 (SD 10.9); n=71, Group 2: mean -12.8 (SD 10.4); n=70; Children's depression rating scale-revised 0-63? Top=High is poor outcome; Risk of bias: Low; Indirectness of outcome: No indirectness
- Actual outcome for Children (up to 18 years): CGI-I responders at 9 weeks; Group 1: 33/69, Group 2: 12/67; Risk of bias: Low; Indirectness of outcome: No indirectness

Protocol outcome 2: Dropped out due to adverse events at <3- or >6-months

- Actual outcome for Children (up to 18 years): discontinued due to adverse events at 9 weeks; Group 1: 1/72, Group 2: 1/70; Risk of bias: Low; Indirectness of outcome: No indirectness

Protocol outcomes not reported by the	Quality of life at <3- or >6-months; CGI at <3- or >6-months; Behavioural outcomes at <3- or >6-months;
	Serious adverse events at All; Risky behaviour at <3- or >6-months; Employment at >6-months; Academic

Study	Bangs 2007 ⁶²
study	outcomes (literacy and numeracy) at <3- or >6-months; Emotional dysregulation at <3- or >6-months
Risk of bias details	Low risk of bias

Study	Barrickman 1995 ⁶⁷
Study type	RCT (Patient randomised; Crossover: 14 days)
Number of studies (number of participants)	(n=18)
Countries and setting	Conducted in USA; Setting: Not specified
Line of therapy	Unclear
Duration of study	Intervention time: 6 weeks
Method of assessment of guideline condition	Adequate method of assessment/diagnosis: DSM-III
Stratum	Children (up to 18 years)
Subgroup analysis within study	Not applicable
Inclusion criteria	Not specified
Exclusion criteria	IQ <70 and any other major Axis I,II or III diagnoses. a seizure history, eating disorders and use of MAOI
Recruitment/selection of patients	Not specified
Age, gender and ethnicity	Age - Range: 7 to 17 years. Gender (M:F): Define. Ethnicity: 100% white
Further population details	1. ADHD subtype: Not applicable / Not stated / Unclear 2. Age: Mixed 3. At risk population: General population 4. Comorbidities: Not applicable / Not stated / Unclear 5. Diagnostic method: DSM 6. Line of treatment: Mixed line (including drug naive) (5 drug naive, 10 previously treated with methylphenidate). 7. Severity: Mixed (12 rated as severe and 3 as moderate (on CGI)).
Extra comments	ADHD. 14 day washout of other drugs
Indirectness of population	No indirectness
Interventions	(n=15) Intervention 1: CNS stimulants - Methylphenidate (including modified-release preparations) . 0.4mg/kg per day in the first week and titrated up to the maximum effective dosage in the following 2 weeks, to a fixed dose for the last 3 weeks. All subjects received 3 capsules per day (morning, afternoon and evening). Final mean dose 31 (11)mg per day. Duration 6 weeks. Concurrent medication/care: Other drugs washed out Further details: 1. Dose: 2. Method of titration:

NICE

Study	Barrickman 1995 ⁶⁷
	(n=15) Intervention 2: Bupropion. 1.5mg/kg per day in the first week, 2mg/kg per day in the second week, titrated to a final dose in the third week and fixed. Final mean dose 140 (146)mg per day (range of 50 to 200mg/day). Duration 6 weeks. Concurrent medication/care: Other drugs washed out Further details: 1. Dose: 2. Method of titration:
Funding	Funding not stated

RESULTS (NUMBERS ANALYSED) AND RISK OF BIAS FOR COMPARISON: BUPROPION versus METHYLPHENIDATE (INCLUDING MODIFIED-RELEASE PREPARATIONS)

Protocol outcome 1: ADHD symptoms at <3- or >6-months

- Actual outcome for Children (up to 18 years): Iowa Conners rating scale (parents) total at 6 weeks; Group 1: mean 12.7 (SD 5.1); n=15, Group 2: mean 9.7 (SD 5.4); n=15; Risk of bias: High; Indirectness of outcome: No indirectness
- Actual outcome for Children (up to 18 years): Iowa Conners rating scale (teacher) total at 6 weeks; Risk of bias: High; Indirectness of outcome: No indirectness
- Actual outcome for Children (up to 18 years): Iowa Conners rating scale (parent+teacher) attention subscale at 6 weeks; Group 1: mean 6.8 (SD 2.5); n=15, Group 2: mean 4.4 (SD 2.1); n=15; Risk of bias: High; Indirectness of outcome: No indirectness
- Actual outcome for Children (up to 18 years): Iowa Conners rating scale (parent+teacher) conduct subscale at 6 weeks; Group 1: mean 5.6 (SD 3.4); n=15, Group 2: mean 5.1 (SD 3.8); n=15; Risk of bias: High; Indirectness of outcome: No indirectness

Protocol outcome 2: Dropped out due to adverse events at <3- or >6-months

- Actual outcome for Children (up to 18 years): Drop out due to adverse events at 6 weeks; Group 1: 0/15, Group 2: 0/15; Risk of bias: Low; Indirectness of outcome: No indirectness

Protocol outcomes not reported by the study	Quality of life at <3- or >6-months; CGI at <3- or >6-months; Behavioural outcomes at <3- or >6-months; Serious adverse events at All; Risky behaviour at <3- or >6-months; Employment at >6-months; Academic outcomes (literacy and numeracy) at <3- or >6-months; Emotional dysregulation at <3- or >6-months
Risk of bias details	Protocol outcome 1: high risk of attrition bias Protocol outcome 2: low risk of bias

Study	Biederman 2006 ⁹⁵
Study type	RCT (Patient randomised; Parallel)
Number of studies (number of participants)	(n=248)

Study	Biederman 2006 ⁹⁵
Countries and setting	Conducted in USA; Setting: 28 centres in the US
Line of therapy	Unclear
Duration of study	Intervention time: 4 weeks
Method of assessment of guideline condition	Adequate method of assessment/diagnosis: DSM-IV
Stratum	Children (up to 18 years)
Subgroup analysis within study	Not applicable
Inclusion criteria	(1) height and weight corresponding to greater than the fifth percentile in standardized growth charts (2) stimulant naive or had manifested an unsatisfactory response to stimulant therapy (3) IQ of at least 80 (4) score of 80 or higher on the screening version of the WIAT (5) CGI-S score of 4 or more
Exclusion criteria	(1) active clinically significant GI, cardiovascular, hepatic, renal, hematologic, neoplastic, endocrine, neurologic, immunodeficiency, pulmonary or other major clinically significant disorder or disease that requires medication (2) any current psychiatric comorbidity (3) use of any prescription or non-prescription medication with psychoactive properties within 1 week of the study (4) history or evidence of substance abuse
Recruitment/selection of patients	Between February 2002 and May 2002
Age, gender and ethnicity	Age - Range: 6 to 13 years. Gender (M:F): 185:63. Ethnicity: 80% White, 20% not specified
Further population details	1. ADHD subtype: All/mixed subtypes (80% combined; 17% inattentive; 3% hyperactive impulsive). 2. Age: Children (6-12 years) 3. At risk population: General population 4. Comorbidities: Not applicable / Not stated / Unclear 5. Diagnostic method: DSM 6. Line of treatment: Mixed line (including drug naive) (Drug naive and those non-responsive to other treatment). 7. Severity: Not applicable / Not stated / Unclear (CGI-S score of 4 or more).
Indirectness of population	No indirectness
Interventions	(n=197) Intervention 1: CNS stimulants - Modafanil. Children were instructed to take 3 tablets in the early morning and 2 tablets 4 to 5 hours later. Following a 7 to 10 play placebo run in phase. They were randomised to receive 300mg in the morning, 100mg in the morning followed by 200mg, or 200mg in the morning followed by 100mg. This was stratified by weight. In those less that 30kg, they were also randomised to a higher dose of 200mg in the morning followed by 200mg later. Doses were increased gradually according to the following schedule: 100mg on days 1 to 3; thereafter daily doses increased by 100mg increments until target dose was reached. Duration 4 weeks. Concurrent medication/care: Not specified Further details: 1. Dose: Mixed 2. Method of titration: Fixed dose (Titrated to fixed dose).

Study	Biederman 2006 ⁹⁵
	(n=51) Intervention 2: No treatment - Placebo. Placebo. Duration 4 weeks. Concurrent medication/care: Not specified Further details: 1. Dose: 2. Method of titration:
Funding	Study funded by industry (Cephalon Inc, Frazer)

RESULTS (NUMBERS ANALYSED) AND RISK OF BIAS FOR COMPARISON: MODAFANIL versus PLACEBO

Protocol outcome 1: ADHD symptoms at <3- or >6-months

- Actual outcome for Children (up to 18 years): Treatment response (CGI-I score of 1 or 2) at 4 weeks; Group 1: 45/147, Group 2: 9/51 Risk of bias: All domain - Low, Selection - Low, Blinding - Low, Incomplete outcome data - Low, Outcome reporting - Low, Measurement - Low, Crossover

- Low; Indirectness of outcome: No indirectness; Group 1 Number missing: 22; Group 2 Number missing: 6

Protocol outcome 2: Serious adverse events at All

- Actual outcome for Children (up to 18 years): Serious adverse events at 4 weeks; Group 1: 0/197, Group 2: 0/51

Risk of bias: All domain - Low, Selection - Low, Blinding - Low, Incomplete outcome data - Low, Outcome reporting - Low, Measurement - Low, Crossover - Low; Indirectness of outcome: No indirectness; Group 1 Number missing: 22; Group 2 Number missing: 6

Protocol outcome 3: Dropped out due to adverse events at <3- or >6-months

- Actual outcome for Children (up to 18 years): Drop out due to adverse events at 4 weeks; Group 1: 9/197, Group 2: 0/51

Risk of bias: All domain - Low, Selection - Low, Blinding - Low, Incomplete outcome data - Low, Outcome reporting - Low, Measurement - Low, Crossover - Low; Indirectness of outcome: No indirectness; Group 1 Number missing: 22; Group 2 Number missing: 6

Protocol outcomes not reported by the	Quality of life at <3- or >6-months; CGI at <3- or >6-months; Behavioural outcomes at <3- or >6-months;
study	Risky behaviour at <3- or >6-months; Employment at >6-months; Academic outcomes (literacy and
	numeracy) at <3- or >6-months; Emotional dysregulation at <3- or >6-months

Study	Biederman 2006 ⁹⁰
Study type	RCT (Patient randomised; Parallel)
Number of studies (number of participants)	1 (n=149)
Countries and setting	Conducted in USA; Setting: Psychiatry Service Massachusetts General Hospital and Department of Psychiatry, Harvard Medical School
Line of therapy	Unclear

Study	Biederman 2006 ⁹⁰
Duration of study	Intervention + follow up: 6 weeks
Method of assessment of guideline condition	Adequate method of assessment/diagnosis: DSM-IV
Stratum	Adult
Subgroup analysis within study	Not applicable
Inclusion criteria	subjects had to satisfy full diagnostic criteria for DSM-IV ADHD based on clinical assessment and confirmed by structured diagnostic interview by age 7 as well in the last month. patients treated for anxiety disorders and depression who were receiving a stable medication regimen for at least 3 months and who had disorder specific CGI severity score of 3 or less (mildly ill) were included.
Exclusion criteria	patients with clinically significant chronic medical conditions, abnormal baseline laboratory values; IQ <80, clinically unstable psychiatric conditions (bipolar disorder, psychosis, suicidality, drug or alcohol abuse, previous adequate trial of MPH. Pregnant and nursing women were excluded also
Recruitment/selection of patients	outpatient adults with ADHD aged between 19 and 60 years
Age, gender and ethnicity	Age - Range: 19-60 years. Gender (M:F): 73:76. Ethnicity: not stated
Further population details	1. ADHD subtype: Not applicable / Not stated / Unclear (unclear/not stated). 2. Age: Adults 18-65 years) (19-60 years). 3. At risk population: General population 4. Comorbidities: Mixed (Lifetime psychiatric comorbidity (including major depression, bipolar disorder, multiple anxiety disorders, ASPD and conduct disorder) 38.3%, Substance use disorder (59.6%)). 5. Diagnostic method: DSM (On the basis of clinical assessment and confirmation by structured diagnostic interview). 6. Line of treatment: Not applicable / Not stated / Unclear 7. Severity: Not applicable / Not stated / Unclear
Extra comments	ADHD sub-type not defined. 38% of the study population had a lifetime psychiatric comorbidity. 5% suffered from major depression, 4.2% from bipolar disorder, 21% from multiple (>") anxiety disorder, 9% from ASPD, and 14% had conduct disorder. Nearly 60% had a substance use disorder of which 56% suffered from alcohol abuse/dependence and 21% from drug abuse/disorder
Indirectness of population	No indirectness
Interventions	(n=72) Intervention 1: CNS stimulants - Methylphenidate (including modified-release preparations). Medication was titrated to optimal response (a maximum daily dose of 1.3 mg/kg; initial dose of 36 mg). During titration to optimal dose, dose was increased by 36 mg/day but only for subjects who failed to attain a priori definition of improvement (CGI improvement of 1 or 2 or a reduction in the AISRS score greater than 30%) and who did not experience adverse events. All doses of OROS MPH and placebo were delivered in identical tablets. Duration 6 weeks. Concurrent medication/care: Subjects receiving stable doses of non-monoamine oxidase inhibitor antidepressants or benzodiazepines for more than 3 months were eligible for study

Study	Biederman 2006 ⁹⁰	
	Further details: 1. Dose: Not applicable / Not stated / Unclear 2. Method of titration: Titrated to optimum dose	
	(n=77) Intervention 2: No treatment - Placebo. Placebo. Duration 6 weeks. Concurrent medication/care: Subjects receiving stable doses of non-monoamine oxidase inhibitor antidepressants or benzodiazepines for more than 3 months were eligible for study Further details: 1. Dose: Not applicable / Not stated / Unclear 2. Method of titration: Not applicable / Not stated / Unclear	
Funding	Study funded by industry (Study supported by funding from the National Institute of Mental Health (NIMH) and Novartis Pharmaceuticals also supported a portion of the cost. Authors also received grant support from NIMH)	
RESULTS (NUMBERS ANALYSED) AND RISK OF BIAS FOR COMPARISON: OROS MPH GROUP versus PLACEBO GROUP		
Protocol outcome 1: ADHD symptoms at <3 - Actual outcome for Adult: Treatment responsindirectness	- or >6-months onse at 6 weeks; Group 1: 44/67, Group 2: 23/74; Risk of bias: Very high; Indirectness of outcome: No	
Protocol outcome 2: Dropped out due to adv - Actual outcome for Adult: Discontinued du indirectness	verse events at <3- or >6-months e to adverse events at 6 weeks; Group 1: 9/72, Group 2: 3/77; Risk of bias: Low; Indirectness of outcome: No	
Protocol outcomes not reported by the study	Quality of life at <3- or >6-months; CGI at <3- or >6-months; Behavioural outcomes at <3- or >6-months; Serious adverse events at All; Risky behaviour at <3- or >6-months; Employment at >6-months; Academic outcomes (literacy and numeracy) at <3- or >6-months; Emotional dysregulation at <3- or >6-months	
Risk of bias details	Protocol outcome 1: Very high risk of attrition bias	

Study (subsidiary papers)	Biederman 2007 ⁸⁷ (Childress 2014 ¹⁵⁵ , Lopez 2008 ⁴¹⁸)
Study type	RCT (Patient randomised; Parallel)
Number of studies (number of participants)	2 (n=290)
Countries and setting	Conducted in USA; Setting: 40 centres across the US
Line of therapy	Mixed line

Protocol outcome 2: Low risk of bias

NICE

2018.

All riahts reserved. Subject to Notice of riahts 289

Study (subsidiary papers)	Biederman 2007 ⁸⁷ (Childress 2014 ¹⁵⁵ , Lopez 2008 ⁴¹⁸)
	reportedly in the range of 7:30 am to 6 am among the 4 treatment groups across 4 weeks No other details reported. Duration 4 weeks. Concurrent medication/care: None reported Further details: 1. Dose: 2. Method of titration:
	(n=73) Intervention 3: CNS stimulants - Lisdexamfetamine dimesylate. 70 Mg oral capsules of LDX (30 mg/d for week 1, with forced dose escalation to 50 mg/d for week 2 and 70 mg/d for weeks 3 and 4. Median of daily dosing time was reportedly in the range of 7:30 am to 6 am among the 4 treatment groups across 4 weeks. No other details reported. Duration 4 weeks. Concurrent medication/care: None reported Further details: 1. Dose: 2. Method of titration:
	(n=72) Intervention 4: No treatment - Placebo. Matching placebo capsules. Median of daily dosing time was reportedly in the range of 7:30 am to 6 am among the 4 treatment groups across 4 weeks. Duration 4 weeks. Concurrent medication/care: None reported Further details: 1. Dose: 2. Method of titration:
	(n=218) Intervention 5: CNS stimulants - Lisdexamfetamine dimesylate. All LDX groups combined. Duration 4 weeks. Concurrent medication/care: None reported Further details: 1. Dose: 2. Method of titration:
Funding	Funding not stated

60
RESULTS (NUMBERS ANALYSED) AND RISK OF BIAS FOR COMPARISON: ALL LDX GROUPS COMBINED versus PLACEBO

Protocol outcome 1: ADHD symptoms at <3- or >6-months

- Actual outcome for Children (up to 18 years): Conners Parent Rating Scale, Revised Short Version (CPRS-R:S) Total (Least Square mean percent changes)-6 pm at 4 weeks; Group 1: mean -45.3 (SD 45.77); n=60, Group 2: mean -1.7 (SD 43.27); n=54
- Risk of bias: All domain Low, Selection Low, Blinding Low, Incomplete outcome data Low, Outcome reporting Low, Measurement Low, Crossover Low, Subgroups Low; Indirectness of outcome: No indirectness; Baseline details: comparable for age, sex, race, diagnosis, duration of disease, age at onset of ADHD; Group 1 Number missing: 42, Reason: adverse events, loss to follow-up and lack of efficacy; Group 2 Number missing: 18, Reason: adverse events, loss to follow-up and lack of efficacy, protocol violations
- Actual outcome for Children (up to 18 years): Conners Parent Rating Scale, Revised Short Version (CPRS-R:S) ADHD Index-(Least Square mean percent changes)-6 pm at 4 weeks; Group 1: mean -46 (SD 45.77); n=218, Group 2: mean -1.9 (SD 43.27); n=72
- Risk of bias: All domain Low, Selection Low, Blinding Low, Incomplete outcome data Low, Outcome reporting Low, Measurement Low, Crossover Low, Subgroups Low; Indirectness of outcome: No indirectness; Baseline details: comparable for age, sex, race, diagnosis, duration of disease, age at onset of ADHD; Group 1 Number missing: 42, Reason: adverse events, loss to follow-up and lack of efficacy; Group 2 Number missing: 18, Reason:

Study (subsidiary papers)	Biederman 2007 ⁸⁷ (Childress 2014 ¹⁵⁵ , Lopez 2008 ⁴¹⁸)
percent changes)-6 pm at 4 weeks; Group 1 Risk of bias: All domain - ; Indirectness of o	rs): Conners Parent Rating Scale, Revised Short Version (CPRS-R:S) Hyperactivity (Least Square mean I: mean -54.7 (SD 67.92); n=176, Group 2: mean 11.4 (SD 63.64); n=54 utcome: No indirectness rs): Conners Parent Rating Scale, Revised Short Version (CPRS-R:S) Oppositional (Least Square mean me? at 4 weeks;
Protocol outcomes not reported by the study	Quality of life at <3- or >6-months; CGI at <3- or >6-months; Behavioural outcomes at <3- or >6-months; Serious adverse events at All; Risky behaviour at <3- or >6-months; Employment at >6-months; Academic outcomes (literacy and numeracy) at <3- or >6-months; Emotional dysregulation at <3- or >6-months

Study	Biederman 2008 ⁸⁹
Study type	RCT (Patient randomised; Parallel)
Number of studies (number of participants)	1 (n=345)
Countries and setting	Conducted in USA; Setting: Multicentre study conducted at 48 centres in the USA
Line of therapy	Unclear
Duration of study	Intervention time: 5 weeks
Method of assessment of guideline condition	Adequate method of assessment/diagnosis: DMS-IV
Stratum	Children (up to 18 years)
Subgroup analysis within study	Not applicable
Inclusion criteria	Patients who were 6-17 years old and met DSM-IV criteria for a primary diagnosis of ADHD combined subtype, predominantly inattentive subtype, or predominantly hyperactive-impulsive subtype were eligible to participate. They were required to function intellectually at age appropriate levels; have electrocardiogram results within reference range; and have blood pressure measurements within the 95th percentile for their age, gender and height.
Exclusion criteria	Current, uncontrolled, comorbid psychiatric diagnosis (except oppositional defiant disorder) with significant symptoms, such as any sever comorbid Axis II disorder or severe Axis I disorder, or when other symptomatic manifestations would, in the opinion of the examining physician, contraindicate GXR treatment or confound efficacy or safety assessments. Patients who weighed <55 lb or were morbidly overweight or obese, pregnant, lactating, or hypertensive were not enrolled when they had any of the following: a QTc interval of

Study	Biederman 2008 ⁸⁹
	>440 milliseconds; a history of seizure during the past two years (exclusive of febrile seizures); a tic disorder; family history of Tourette's disorder; a positive urine drug screen; any abnormal thyroid function that was not adequately treated; or any cardiac condition or family history of cardiac condition that, in the opinion of the physician investigator, would require exclusion. Patients who had taken an investigational drug within 28 days, were taking medication that affect BP or heart rate, or were taking other medication that have central nervous system effects or affect performance were also not eligible to participate.
Recruitment/selection of patients	Not stated
Age, gender and ethnicity	Age - Range: 6-17. Gender (M:F): 257/88. Ethnicity: White 70.1%, Black 13.3%, Hispanic 9.9%, Asian or Pacific Islander 0.6%, Native American 0.3%, Other 5.8%
Further population details	1. ADHD subtype: All/mixed subtypes (Inattentive 26.1%, Hyperactive-impulsive 2%, Combined 71.9%). 2. Age: Mixed (Children 76.8%, Young people 23.2%). 3. At risk population: General population 4. Comorbidities: Not applicable / Not stated / Unclear 5. Diagnostic method: DSM (DSM-IV). 6. Line of treatment: Not applicable / Not stated / Unclear 7. Severity: Not applicable / Not stated / Unclear
Indirectness of population	No indirectness
Interventions	(n=87) Intervention 1: Guanfacine. Patients were randomly assigned to 1 of 3 groups of GXR treatment or placebo. All patients who received GXR began dosing at 1mg/day. GXR dosages were escalated weekly in 1mg increments beginning at 1mg/day at week 1 of the double blind treatment period with the highest dosages given during weeks 4 and 5. Duration 5 weeks. Concurrent medication/care: After a screening period patients underwent a washout of approximately one week or five times the half-life of their medication. Further details: 1. Dose: 2. Method of titration: Fixed dose (Titrated to allocated dose).
	(n=86) Intervention 2: No treatment - Placebo. dose/quantity, brand name, extra details. Duration 5 weeks. Concurrent medication/care: After a screening period patients underwent a washout of approximately one week or five times the half-life of their medication. Further details: 1. Dose: 2. Method of titration:
	(n=86) Intervention 3: Guanfacine. Patients were randomly assigned to 1 of 3 groups of GXR treatment or placebo. All patients who received GXR began dosing at 1mg/day. GXR dosages were escalated weekly in 1mg increments beginning at 1mg/day at week 1 of the double blind treatment period with the highest dosages given during weeks 4 and 5. Duration 5 weeks. Concurrent medication/care: After a screening period patients underwent a washout of approximately one week or five times the half-life of their medication. Further details: 1. Dose: 2. Method of titration: Fixed dose (Titrated to fixed dose).
	(n=86) Intervention 4: Guanfacine. Patients were randomly assigned to 1 of 3 groups of GXR treatment or placebo. All patients who received GXR began dosing at 1mg/day. GXR dosages were escalated weekly in

Study	Biederman 2008 ⁸⁹
	1mg increments beginning at 1mg/day at week 1 of the double blind treatment period with the highest dosages given during weeks 4 and 5. Duration 5 weeks. Concurrent medication/care: After a screening period patients underwent a washout of approximately one week or five times the half-life of their medication. Further details: 1. Dose: 2. Method of titration: Fixed dose (Titrated to fixed dose).
Funding	Principal author funded by industry (Dr Biederman received research support from various companies)

RESULTS (NUMBERS ANALYSED) AND RISK OF BIAS FOR COMPARISON: GUANFACINE 2MG versus PLACEBO

Protocol outcome 1: CGI at <3- or >6-months

- Actual outcome for Children (up to 18 years): CGI-I at 5 weeks; Group 1: 49/87, Group 2: 22/86; Risk of bias: Low; Indirectness of outcome: No indirectness

Protocol outcome 2: ADHD symptoms at <3- or >6-months

- Actual outcome for Children (up to 18 years): ADHD-RS-IV at 5 weeks; Mean -7.7 (95%CI -3.15 to -12.25) (p-value 0.0002) ADHD-RS-IV 0-54 Top=High is poor outcome; Risk of bias: Low; Indirectness of outcome: No indirectness
- Actual outcome for Children (up to 18 years): CPRS-R at 5 weeks; Risk of bias: Low; Indirectness of outcome: No indirectness
- Actual outcome for Children (up to 18 years): CTRS-R at 5 weeks; Mean -11.57 (95%CI -5.95 to -17.19) (p-value <0.0001); Risk of bias: Low; Indirectness of outcome: No indirectness

Protocol outcome 3: Behavioural outcomes at <3- or >6-months

- Actual outcome for Children (up to 18 years): Significant improvement in Parents Global Assessment at 5 weeks; Group 1: 54/87, Group 2: 20/86; Risk of bias: Low; Indirectness of outcome: No indirectness

Protocol outcome 4: Dropped out due to adverse events at <3- or >6-months

- Actual outcome for Children (up to 18 years): Discontinuation due to adverse events at 5 weeks; Group 1: 1/87, Group 2: 1/86; Risk of bias: Low; Indirectness of outcome: No indirectness

RESULTS (NUMBERS ANALYSED) AND RISK OF BIAS FOR COMPARISON: GUANFACINE 3MG versus PLACEBO

Protocol outcome 1: CGI at <3- or >6-months

- Actual outcome for Children (up to 18 years): CGI-I at 5 weeks; Group 1: 43/86, Group 2: 22/86; Risk of bias: Low; Indirectness of outcome: No indirectness

Protocol outcome 2: ADHD symptoms at <3- or >6-months

- Actual outcome for Children (up to 18 years): ADHD-RS-IV at 5 weeks; Mean -7.95 (95%CI -3.4 to -12.5) (p-value 0.0001) ADHD-RS-IV 0-54 Top=High

Study Biederman 2008⁸⁹

is poor outcome; Risk of bias: Low; Indirectness of outcome: No indirectness

- Actual outcome for Children (up to 18 years): CPRS-R at 5 weeks; Mean -7.36 (95%CI -0.77 to -13.95) (p-value 0.0242); Risk of bias: Low; Indirectness of outcome: No indirectness
- Actual outcome for Children (up to 18 years): CTRS-R at 5 weeks; Mean -13.48 (95%CI -7.69 to -19.26) (p-value <0.0001); Risk of bias: Low; Indirectness of outcome: No indirectness

Protocol outcome 3: Behavioural outcomes at <3- or >6-months

- Actual outcome for Children (up to 18 years): Significant improvement in Parents Global Assessment at 5 weeks; Group 1: 44/86, Group 2: 20/86; Risk of bias: Low; Indirectness of outcome: No indirectness

Protocol outcome 4: Dropped out due to adverse events at <3- or >6-months

- Actual outcome for Children (up to 18 years): Discontinuation due to adverse events at 5 weeks; Group 1: 2/86, Group 2: 1/86; Risk of bias: Low; Indirectness of outcome: No indirectness

RESULTS (NUMBERS ANALYSED) AND RISK OF BIAS FOR COMPARISON: GUANFACINE 4MG versus PLACEBO

Protocol outcome 1: CGI at <3- or >6-months

- Actual outcome for Children (up to 18 years): CGI-I at 5 weeks; Group 1: 48/86, Group 2: 22/86; Risk of bias: Low; Indirectness of outcome: No indirectness

Protocol outcome 2: ADHD symptoms at <3- or >6-months

- Actual outcome for Children (up to 18 years): ADHD-RS-IV at 5 weeks; Mean -10.39 (95%CI -5.82 to -14.97) (p-value <0.0001) ADHD-RS-IV 0-54 Top=High is poor outcome; Risk of bias: Low; Indirectness of outcome: No indirectness
- Actual outcome for Children (up to 18 years): CPRS-R at 5 weeks; Mean -12.70 (95%CI -6.11 to -19.31) (p-value <0.0001); Risk of bias: Low; Indirectness of outcome: No indirectness
- Actual outcome for Children (up to 18 years): CTRS-R at 5 weeks; Mean -12.53 (95%CI -7.76 to -18.3) (p-value <0.0001); Risk of bias: Low; Indirectness of outcome: No indirectness

Protocol outcome 3: Behavioural outcomes at <3- or >6-months

- Actual outcome for Children (up to 18 years): Significant improvement in Parents Global Assessment at 5 weeks; Group 1: 57/86, Group 2: 20/86; Risk of bias: Low; Indirectness of outcome: No indirectness

Protocol outcome 4: Dropped out due to adverse events at <3- or >6-months

- Actual outcome for Children (up to 18 years): Discontinuation due to adverse events at 5 weeks; Group 1: 1/86, Group 2: 1/86; Risk of bias: Low; Indirectness of outcome: No indirectness

Protocol outcomes not reported by the

Quality of life at <3- or >6-months; Serious adverse events at All; Risky behaviour at <3- or >6-months;

Study	Biederman 2008 ⁸⁹
study	Employment at >6-months; Academic outcomes (literacy and numeracy) at <3- or >6-months; Emotional dysregulation at <3- or >6-months
Risk of bias details	Low risk of bias

Study	Biederman 2010 ⁹¹
Study type	RCT (randomised; Parallel)
Number of studies (number of participants)	(n=223)
Countries and setting	Conducted in USA; Setting: Massachusetts General Hospital, USA
Line of therapy	Unclear
Duration of study	Intervention time: Just phase I (double blind): 6 weeks
Method of assessment of guideline condition	Adequate method of assessment/diagnosis: DSM-IV
Stratum	Overall
Subgroup analysis within study	Unclear
Inclusion criteria	Childhood onset and persistent symptoms, AISRS score of 24 or higher. Anxiety disorder/depression included if on a stable dose of medication. CGI-S score of 3 or lower also included
Exclusion criteria	Other chronic medical conditions, abnormal baseline laboratory values, IQ of less than 80, delirium, dementia, amnestic disorders, other clinically unstable psychiatric conditions, drug or alcohol abuse or dependence within 6 months preceding the study, and previous adequate trial of MPH.
Recruitment/selection of patients	patients fulfilling inclusion criteria at the outpatients clinic at Massachusetts General Hospital, USA
Age, gender and ethnicity	Age - Range: 19 to 60 years. Gender (M:F): 98:125. Ethnicity: not stated
Further population details	1. ADHD subtype: Not applicable / Not stated / Unclear (Not stated). 2. Age: Adults 18-65 years) 3. At risk population: General population 4. Comorbidities: Not applicable / Not stated / Unclear 5. Diagnostic method: DSM 6. Line of treatment: Mixed line (including drug naive) 7. Severity: Not applicable / Not stated / Unclear
Extra comments	ADHD
Indirectness of population	No indirectness
Interventions	(n=112) Intervention 1: CNS stimulants - Methylphenidate (including modified-release preparations) . OROS methylphenidate. Maximum daily dose of 1.3mg/kg, with an initial dose of 36mg. Mean daily dose 78.4+/-31.7mg. Duration 6 weeks. Concurrent medication/care: Not stated Further details: 1. Dose: 2. Method of titration:

Study	Biederman 2010 ⁹¹
	(n=115) Intervention 2: No treatment - Placebo. Mean daily dose 96.6+/-26.5mg. Duration 6 weeks. Concurrent medication/care: Not stated Further details: 1. Dose: 2. Method of titration:
Funding	Study funded by industry (Ortho-McNeil Janssen Scientific Affairs, LLC (and principal author funding from Eli Lilly and others))
RESULTS (NUMBERS ANALYSED) AND RISK OF BIAS FOR COMPARISON: METHYLPHENIDATE (INCLUDING MODIFIED-RELEASE PREPARATIONS) versus PLACEBO Protocol outcome 1: ADHD symptoms at <3- or >6-months - Actual outcome for Adult: Treatment response at 6 week; Group 1: 67/109, Group 2: 41/114; Risk of bias: High; Indirectness of outcome: No indirectness Protocol outcome 2: Dropped out due to adverse events at <3- or >6-months - Actual outcome for Adult: Discontinuation due to adverse events at 6 week; Group 1: 12/112, Group 2: 3/115; Risk of bias: Low; Indirectness of outcome: No indirectness	
Protocol outcomes not reported by the study	Quality of life at <3- or >6-months; CGI at <3- or >6-months; Behavioural outcomes at <3- or >6-months; Serious adverse events at All; Risky behaviour at <3- or >6-months; Employment at >6-months; Academic outcomes (literacy and numeracy) at <3- or >6-months; Emotional dysregulation at <3- or >6-months
Risk of bias details	Protocol outcome 1: High risk of bias Protocol outcome 2: Low risk of bias

Study (subsidiary papers)	Biederman 2012 ⁸⁴ (Biederman 2012 ⁸⁵)
Study type	RCT (Patient randomised; Parallel)
Number of studies (number of participants)	1 (n=69)
Countries and setting	Conducted in USA; Setting: Not reported
Line of therapy	Mixed line
Duration of study	Intervention time: 6 weeks
Method of assessment of guideline	Adequate method of assessment/diagnosis: A psychiatric evaluation and Structured Clinical Interview for

Study (subsidiary papers)	Biederman 2012 ⁸⁴ (Biederman 2012 ⁸⁵)
condition	DSM-IV
Stratum	Adult
Subgroup analysis within study	Not applicable
Inclusion criteria	Male and female outpatients who met full DSM-IV criteria for ADHD, subjects had an onset of symptoms in childhood, a persistence of impairing symptoms into adulthood, and did not have pharmacological treatment within the past month
Exclusion criteria	Any other clinically significant psychiatric or medical conditions, including clinically significant laboratory to ECG values, hypertension, pre-existing structural cardiac abnormalities, or a known hypersensitivity to LDX or any amphetamine compounds. Individuals who used psychotropics or any medication in the past month with clinically significant central nervous system effects, an IQ <80, or a history of substance dependence or abuse within six months preceding the study, pregnant or nursing females and people who had never held a driving license.
Recruitment/selection of patients	Not reported
Age, gender and ethnicity	Age - Range: 18-26. Gender (M:F): Not reported. Ethnicity: Not reported
Further population details	1. ADHD subtype: Not applicable / Not stated / Unclear 2. Age: Adults 18-65 years) 3. At risk population: General population 4. Comorbidities: Not applicable / Not stated / Unclear 5. Diagnostic method: DSM (DSM-IV). 6. Line of treatment: Mixed line (including drug naive) 7. Severity: Not applicable / Not stated / Unclear
Indirectness of population	No indirectness
Interventions	(n=35) Intervention 1: CNS stimulants - Lisdexamfetamine dimesylate. Medication was titrated from an initial dose of 30mg at week one to 50mg at week two and to a maximum of 70mg by week three. Subjects experiencing adverse events were able to decrease in increments of 20mg, if determined necessary by the treating clinician. Duration 6 weeks. Concurrent medication/care: Not reported Further details: 1. Dose: Not applicable / Not stated / Unclear 2. Method of titration: Fixed dose (n=34) Intervention 2: No treatment - Placebo. No details given. Duration 6 weeks. Concurrent medication/care: Not reported
	Further details: 1. Dose: Not applicable / Not stated / Unclear 2. Method of titration: Not applicable / Not stated / Unclear
Funding	Study funded by industry (Funded by Shire Pharmaceuticals Inc)
RESULTS (NUMBERS ANALYSED) AND RISK OF BIAS FOR COMPARISON: LISDEXAMFETAMINE DIMESYLATE versus PLACEBO	

0

Study (subsidiary papers) Biederman 2012⁸⁴ (Biederman 2012⁸⁵)

Protocol outcome 1: ADHD symptoms at <3- or >6-months

- Actual outcome for Adult: ADHD-RS at 6 weeks; Group 1: mean -18.4 (SD 12.6); n=31, Group 2: mean -5.4 (SD 9.9); n=30; ADHD-RS 0-54 Top=High is poor outcome; Risk of bias: High; Indirectness of outcome: No indirectness

Protocol outcome 2: Behavioural outcomes at <3- or >6-months

- Actual outcome for Adult: Global Assessment of Functioning at 6 weeks; Group 1: mean 63.5 (SD 4.4); n=31, Group 2: mean 58.9 (SD 4.8); n=30; Global Assessment of Functioning 0-100 Top=High is good outcome; Risk of bias: High; Indirectness of outcome: No indirectness

Protocol outcome 3: Dropped out due to adverse events at <3- or >6-months

- Actual outcome for Adult: Discontinuation due to adverse events at 6 weeks; Group 1: 1/35, Group 2: 1/34; Risk of bias: Low; Indirectness of outcome: No indirectness

Protocol outcomes not reported by the study	Quality of life at <3- or >6-months; CGI at <3- or >6-months; Serious adverse events at AII; Risky behaviour at <3- or >6-months; Employment at >6-months; Academic outcomes (literacy and numeracy) at <3- or >6-months; Emotional dysregulation at <3- or >6-months
Risk of bias details	Protocol outcome 1: High risk of bias Protocol outcome 2: Low risk of bias

Study	Block 2009 ¹⁰⁰
Study type	RCT (Patient randomised; Parallel)
Number of studies (number of participants)	1 (n=288)
Countries and setting	Conducted in USA; Setting: 14 outpatient sites in USA
Line of therapy	1st line
Duration of study	Intervention time: 6 weeks
Method of assessment of guideline condition	Adequate method of assessment/diagnosis: DSM-IV
Stratum	Children (up to 18 years)
Subgroup analysis within study	Not applicable
Inclusion criteria	6 to 12 years, met DSM4 criteria for ADHD, scores at least 1.5 SD above age and gender norms on the ADHD RS (Attention deficit /hyperactive disorder rating scale)parent version
Exclusion criteria	Depression/anxiety, drugs/alcohol abuse within previous three months, psychoactive medication, weight <20 kg or >65 kg at visit 1, uncontrolled hypertension, previous unresponsiveness/intolerability to atomoxetine.

Study	Block 2009 ¹⁰⁰
Recruitment/selection of patients	Recruited during routine office visits for ADHD, by referral, and by advertisement.
Age, gender and ethnicity	Age - Range: 6-12 years. Gender (M:F): 210:78. Ethnicity: 68.8% Caucasian
Further population details	1. ADHD subtype: All/mixed subtypes (Combined 75%). 2. Age: Children (6-12 years) 3. At risk population: Not applicable / Not stated / Unclear 4. Comorbidities: Mixed (32% oppositional defiant disorder). 5. Diagnostic method: DSM (DSM-IV-TR). 6. Line of treatment: 1st line (drug naive) 7. Severity: Not applicable / Not stated / Unclear
Extra comments	75% of the population met the criteria for combined subtype ADHD(both inattentive and hyperactive/impulsive symptoms). Most common co-morbidity was oppositional defiant disorder
Indirectness of population	No indirectness
Interventions	(n=102) Intervention 1: CNS stimulants - Atomoxetine. Patients in the atomoxetine treatment arms began treatment with a single daily dose of 0.8 mg/kg/day for 3 days with the dose increasing to 1.2 mg/kg/day for the remainder of the first week. Treated patients remained on the atomoxetine 1.2 mg/kg/day throughout the study unless tolerability problems precluded them from continuing on this dose. In this case, the dose was decreased to 0.8 mg/kg/day. Patients with a CGI-ADHD-S score >3 and who had no safety or tolerability contraindications could have their dose increased to 1.2 mg/kg/day. The maximum dose was 1.4 mg/kg/day and could not exceed 10mg/day regardless of weight. Mean final dose 1.25 mg/kg/day taken in AM. Duration 6 weeks. Concurrent medication/care: All patients underwent a minimum 5 day medication free evaluation period. Previous stimulant treatment 28.4% Further details: 1. Dose: 2. Method of titration: Comments: Atomoxetine taken in AM - placebo taken in PM (n=93) Intervention 2: CNS stimulants - Atomoxetine. Patients in the atomoxetine treatment arms began treatment with a single daily dose of 0.8 mg/kg/day for 3 days with the dose increasing to 1.2 mg/kg/day for the remainder of the first week. Treated patients remained on the atomoxetine 1.2 mg/kg/day throughout the
	study unless tolerability problems precluded them from continuing on this dose. In this case, the dose was decreased to 0.8 mg/kg/day. Patients with a CGI-ADHD-S score >3 and who had no safety or tolerability contraindications could have their dose increased to 1.2 mg/kg/day. The maximum dose was 1.4 mg/kg/day and could not exceed 10mg/day regardless of weight. Mean final dose 1.26 mg/kg/day taken in PM. Duration 6 weeks. Concurrent medication/care: Previous stimulant treatment 30.4% Further details: 1. Dose: 2. Method of titration: Comments: Placebo taken in AM - Atomoxetine taken in PM (n=93) Intervention 3: No treatment - Placebo. Patients received drug twice daily: once in the morning (AM) and once in the evening (PM) just prior to bedtime. Placebo taken AM and PM . Duration 6 weeks. Concurrent medication/care: Previous stimulant treatment 36.6%

Study	Block 2009 ¹⁰⁰
	Further details: 1. Dose: 2. Method of titration:
Funding	Study funded by industry (Lilly USA, LLC)

RESULTS (NUMBERS ANALYSED) AND RISK OF BIAS FOR COMPARISON: ATOMOXETINE GROUPS COMBINED versus PLACEBO AM AND PM GROUP

Protocol outcome 2: ADHD symptoms at <3- or >6-months

- Actual outcome: ADHD RS Total Score at 6 weeks;

Risk of bias: All domain – Very High, Selection - Low, Blinding - Low, Incomplete outcome data - High, Outcome reporting - High, Measurement - Low, Crossover - Low, Subgroups - Low; Indirectness of outcome: No indirectness; Group 1 Number missing: 32, Reason: Adverse event, lack of efficacy, lost to follow up, personal conflict, protocol violation, physician decision, entry criteria not met, protocol criteria not met, noncompliance.; Group 2 Number missing: 27, Reason: Adverse event, lack of efficacy, lost to follow up, personal conflict, protocol violation, physician decision, entry criteria not met, protocol criteria not met, noncompliance.

Protocol outcomes not reported by the	CGI at <3- or >6-months; Behavioural outcomes at <3- or >6-months; Serious adverse events at All;
study	Dropped out due to adverse events at <3- or >6-months; Risky behaviour at <3- or >6-months; Employment at >6-months; Academic outcomes (literacy and numeracy) at <3- or >6-months; Emotional dysregulation at
	<3- or >6-months

Study	Bouffard 2003 ¹¹⁰
Study type	RCT (Patient randomised; Crossover: 5 days)
Number of studies (number of participants)	1 (n=38)
Countries and setting	Conducted in Canada; Setting: Not reported
Line of therapy	Unclear
Duration of study	Intervention time: 4 weeks
Method of assessment of guideline condition	Adequate method of assessment/diagnosis: Telephone screen, Self-report questionnaires, clinic visits and psychiatric evaluation
Stratum	Adult
Subgroup analysis within study	Not applicable
Inclusion criteria	1. DSM-IV criteria for ADHD 2. 1.5 or more on at least 1 ADHD self-report questionnaire (either Conners'

Study	Bouffard 2003 ¹¹⁰
	Adult ADHD Rating Scale or the Adult ADHD Problem Behaviours scale 3. Estimated IQ of 80 or above on abbreviated WAIS-R 4. No psychiatric conditions that better accounted for their current symptoms or required other treatment 5. No substance abuse in the preceding 6 months 6. No medical condition contraindicating stimulants (that is, hypertension or cardiac disease)
Exclusion criteria	Not reported
Recruitment/selection of patients	Referred by physicians, other professionals, family members and by themselves
Age, gender and ethnicity	Age - Range: 17-51. Gender (M:F): 24:6. Ethnicity: Not reported
Further population details	1. ADHD subtype: Not applicable / Not stated / Unclear 2. Age: Adults 18-65 years) 3. At risk population: General population 4. Comorbidities: Not applicable / Not stated / Unclear 5. Diagnostic method: DSM 6. Line of treatment: Not applicable / Not stated / Unclear 7. Severity: Not applicable / Not stated / Unclear
Indirectness of population	No indirectness
Interventions	(n=38) Intervention 1: CNS stimulants - Methylphenidate (including modified-release preparations). Each drug was given for 4 weeks; each dose was given for 2 weeks. Methylphenidate was started with a 3-day lead in of increasing dosages, as follows: day 1, 5mg 3 times daily; day 2, 10 mg 3 times daily; day 3, 15 mg 3 times daily. If no prohibitive side effects were found, subjects resumed the lower dosage (10mg 3 times daily) and after two weeks the dose was increased to 15 mg 3 times daily for 2 subsequent weeks. Duration 4 weeks. Concurrent medication/care: Not reported Further details: 1. Dose: Not applicable / Not stated / Unclear 2. Method of titration: Fixed dose (n=38) Intervention 2: No treatment - Placebo. Placebo was given in a similar fashion to methylphenidate. Duration 4 weeks. Concurrent medication/care: Not reported Further details: 1. Dose: Not applicable / Not stated / Unclear 2. Method of titration: Not applicable / Not stated / Unclear
Funding	Academic or government funding (FRSQ grant for the study of adults with ADHD)

RESULTS (NUMBERS ANALYSED) AND RISK OF BIAS FOR COMPARISON: METHYLPHENIDATE (INCLUDING MODIFIED-RELEASE PREPARATIONS) versus PLACEBO

Protocol outcome 1: ADHD symptoms at <3- or >6-months
- Actual outcome for Adult: CAARS at 4 weeks; Group 1: mean 1 (SD 0.6); n=30, Risk of bias: High; Indirectness of outcome: No indirectness

Protocol outcome 2: Behavioural outcomes at <3- or >6-months

- Actual outcome for Adult: Adult ADHD Problem Behaviours Scale at 4 weeks; Group 1: mean 1.2 (SD 0.5); n=30, Risk of bias: High; Indirectness of

Study	Bouffard 2003 ¹¹⁰
outcome: No indirectness	
Protocol outcomes not reported by the study	Quality of life at <3- or >6-months; CGI at <3- or >6-months; Serious adverse events at All; Dropped out due to adverse events at <3- or >6-months; Risky behaviour at <3- or >6-months; Employment at >6-months; Academic outcomes (literacy and numeracy) at <3- or >6-months; Emotional dysregulation at <3- or >6-months
Risk of bias details	High risk of bias

Study	Bron 2014 ¹¹⁷
Study type	RCT (Patient randomised; Crossover: 1 week)
Number of studies (number of participants)	1 (n=27)
Countries and setting	Conducted in Netherlands; Setting: PsyQ outpatient Adult ADHD clinic in The Hague, Netherlands
Line of therapy	1st line
Duration of study	Intervention time: 6 weeks
Method of assessment of guideline condition	Adequate method of assessment/diagnosis: DIVA 2.0 (DSM-IV translation?)
Stratum	Adult
Subgroup analysis within study	Not applicable
Inclusion criteria	All participants had taken part in an open label dose optimization trial (Newcorn, 2010). It is unclear how participants were selected from this. Diagnosis of ADHD by a trained psychologist using the Diagnostic Interview for ADHD in adults, second edition (DIVA 2.0). ADHD diagnosis were based on having at least 6 of 9 DSM-IV symptoms of inattention and hyperactivity/impulsivity in childhood, a chronic persisting course of symptoms and impairment, and having at least 4 of 9 DSM-IV symptoms of inattention and hyperactivity/impulsivity in adulthood.
Exclusion criteria	Severe co-morbid psychiatric disorders at the time of screening interview, treatment with stimulants, antipsychotics, clonidine, benzodiazepines or beta-blockers within one month prior to study participation or any medication that could influence the CPT performance (i.e TCA or SSRI), any cognitive disorder like dementia or amnesic disorder, mental retardation
Recruitment/selection of patients	Drug-naive patients with combined subtype of ADHD, from the PsyQ outpatient Adult ADHD clinic in the Hague.
Age, gender and ethnicity	Age - Mean (SD): 30.5 (7.4). Gender (M:F): 17/5. Ethnicity: not reported

Study	Bron 2014 ¹¹⁷
Further population details	1. ADHD subtype: Combined (100% of the study population were of the combined subtype of ADHD). 2. Age: Adults 18-65 years) (Age 18-55 years). 3. At risk population: General population 4. Comorbidities: Mixed (50% mood disorder, 13.6% anxiety disorder, 40.7% substance abuse disorder, 4.5% eating disorder). 5. Diagnostic method: DSM (Diagnoses were based on having at least 6 of 9 DSM-IV symptoms of inattention and hyperactivity/impulsivity in childhood, a chronic persisting course of symptoms and impairment, and having at least 4 of 9 DSM-IV symptoms of inattention and hyperactivity/impulsivity in adulthood). 6. Line of treatment: 1st line (drug naive) 7. Severity: Not applicable / Not stated / Unclear
Extra comments	100% of the study population were of the combined subtype of ADHD. 77% of the stud population suffered from psychiatry history, of which 50% was mood disorder, 13.6% was anxiety disorder, 40.7% substance use disorder and 4.5% eating disorder.
Indirectness of population	No indirectness
Interventions	(n=26) Intervention 1: CNS stimulants - Methylphenidate (including modified-release preparations). OROS MPH treatment was initiated with a once daily dose of 36 mg and continued with an increment of 36 mg after 7 days, resulting in a total once daily dose of 72 mg for all patients in weeks 3 and 6. All subjects took the drug at 8am ahead of CPT task at 9:30 am. Duration 6 weeks. Concurrent medication/care: not reported Further details: 1. Dose: 2. Method of titration: Fixed dose (n=25) Intervention 2: No treatment - Placebo. Matching placebo to active treatment. Duration 6 weeks. Concurrent medication/care: not reported Further details: 1. Dose: 2. Method of titration: Fixed dose
Funding	Academic or government funding (Parnassia Bavo Academy Stimulation Fund , The Hague, Netherlands)
RESULTS (NUMBERS ANALYSED) AND RISK OF BIAS FOR COMPARISON: OROS MPH versus PLACEBO Protocol outcome 1: Dropped out due to adverse events at <3- or >6-months - Actual outcome for Adult: Discontinuation due to adverse events at 2 weeks; Risk of bias: High; Indirectness of outcome: No indirectness	
Protocol outcomes not reported by the study	Quality of life at <3- or >6-months; CGI at <3- or >6-months; ADHD symptoms at <3- or >6-months; Behavioural outcomes at <3- or >6-months; Serious adverse events at All; Risky behaviour at <3- or >6-months; Employment at >6-months; Academic outcomes (literacy and numeracy) at <3- or >6-months; Emotional dysregulation at <3- or >6-months
Risk of bias details	High risk of bias due to pre-randomisation administration of an intervention to select patients

Study	Brown 2006 ¹¹⁸ ; Weiss 2005 ⁶⁶³
Study type	RCT (Patient randomised; Parallel)
Number of studies (number of participants)	(n=153)
Countries and setting	Conducted in USA; Setting: Not stated
Line of therapy	Unclear
Duration of study	Intervention time: 7 weeks
Method of assessment of guideline condition	Adequate method of assessment/diagnosis: DSM-IV
Stratum	Children (up to 18 years)
Subgroup analysis within study	Not applicable
Inclusion criteria	(1) at least average intelligence assessed by WASI (2) anxiety or depressive disorders were not exclusion criteria
Exclusion criteria	(1) Weight less than 25kg (2) documented history of bipolar type I or II (3) history of psychosis (4) intellectual disability (5) any organic brain disease or a history of any seizure disorder (6) taking any psychotropic medication (7) history of alcohol or drug abuse (8) any other significant medical conditions
Recruitment/selection of patients	Recruited through primary care clinicians, mental health professionals and by advertisement
Age, gender and ethnicity	Age - Range: 8 to 12 years. Gender (M:F): 80.4% male. Ethnicity: 60% White, 25% Hispanic, 9% African American, 6% Other
Further population details	1. ADHD subtype: All/mixed subtypes (72.5 combined type). 2. Age: Children (6-12 years) 3. At risk population: General population 4. Comorbidities: Mixed (33.3% ODD, 29.8% learning disorder). 5. Diagnostic method: DSM 6. Line of treatment: Mixed line (including drug naive) (59.5% had previous stimulant use). 7. Severity:
Indirectness of population	No indirectness
Interventions	(n=101) Intervention 1: CNS stimulants - Atomoxetine. Administered once a day in the morning with breakfast. 0.8mg/kg per day for the first 3 days titrated to 1.8mg/kg per day maximum depending on response. Duration 7 weeks. Concurrent medication/care: Not specified Further details: 1. Dose: Mixed 2. Method of titration: Titrated to optimum dose
	(n=52) Intervention 2: No treatment - Placebo. Placebo. Duration 7 weeks. Concurrent medication/care: Not stated Further details: 1. Dose: 2. Method of titration:
Funding	Study funded by industry (Eli Lilly)

© NICE

Study Brown 2006¹¹⁸; Weiss 2005⁶⁶³

RESULTS (NUMBERS ANALYSED) AND RISK OF BIAS FOR COMPARISON: ATOMOXETINE versus PLACEBO

Protocol outcome 1: Quality of life at <3- or >6-months

- Actual outcome for Children (up to 18 years): Child Health Questionnaire at 7 weeks; Group 1: mean 7.1 (SD 12.6); n=92, Group 2: mean 3.7 (SD 9.4); n=49; Risk of bias: High; Indirectness of outcome: No indirectness

Protocol outcome 2: ADHD symptoms at <3- or >6-months

- Actual outcome for Children (up to 18 years): ADHD-RS (teacher assessed) at 7 weeks; Group 1: mean -10.3 (SD 8.7); n=99, Group 2: mean -5 (SD 6.6); n=51; Risk of bias: High; Indirectness of outcome: No indirectness
- Actual outcome for Children (up to 18 years): Conners CPRS (parent assessed) at 7 weeks; Group 1: mean -12.1 (SD 12.7); n=99, Group 2: mean -4.1 (SD 7.6); n=51; Risk of bias: High; Indirectness of outcome: No indirectness

Protocol outcomes not reported by the study	CGI at <3- or >6-months; Behavioural outcomes at <3- or >6-months; Serious adverse events at All; Dropped out due to adverse events at <3- or >6-months; Risky behaviour at <3- or >6-months; Employment at >6-months; Academic outcomes (literacy and numeracy) at <3- or >6-months; Emotional dysregulation at <3- or >6-months
Risk of bias details	All outcomes: high risk of attrition bias

Study	Buitelaar 2001 ¹²⁹
Study type	RCT (Patient randomised; Parallel)
Number of studies (number of participants)	1 (n=38)
Countries and setting	Conducted in Netherlands; Setting: Beele hospital and Groot Emaus hospital
Line of therapy	Mixed line
Duration of study	Intervention + follow up: 10 weeks
Method of assessment of guideline condition	Adequate method of assessment/diagnosis: Psychiatric, psychological and medical examination, and diagnostic and laboratory assessment was completed with information on prior treatment and developmental history
Stratum	Children (up to 18 years)
Subgroup analysis within study	Not applicable
Inclusion criteria	Subjects were included if 1) their overt aggressive behaviour persisted during hospitalisation, as reflected in a score of at least 1 on the modified Overt Aggression scale rated by nurses in the ward at the end of the

baseline phase; 2) their aggressive behaviour failed to respond to behavioural treatment approaches (typically these behavioural treatments involve contingency management and social skills training delivered
on an individual basis for at least 2 months); 3) there was a clinical indication for drug treatment; 4) they were between 12 and 18 years old; 5) they had a principle diagnosis of conduct disorder, oppositional defiant disorder, or attention-deficit/hyperactivity disorder according to DSM-IV; and 6) they had a full scale IQ between 60 and 90 on the Wechsler Intelligence Scale for Children-Revised
1)Suffering from neurologic, cardiac, pulmonary or hepatic diseases; 2) they were suffering from primary mood disorders, schizophrenia or other active psychosis, or suicidality; 3) they had a comorbid substance abuse disorder according to DSM-IV; 4) if female, they were pregnant or used inadequate contraception; 5) a major change in treatment strategy (such as transition to another ward) was expected in the near future; or 6) it was not considered feasible to discontinue current psychotropic medication
Patients hospitalised in the Beele or Groot Emaus
Age - Mean (SD): Risperidone: 14 (1.5) Placebo: 13.7 (2). Gender (M:F): 33:5. Ethnicity: Not reported
1. ADHD subtype: Not applicable / Not stated / Unclear 2. Age: Young people (13-18 years) 3. At risk population: Secure estate 4. Comorbidities: Mixed (Conduct disorder (30), ODD (6), Disruptive disorder (2)). 5. Diagnostic method: DSM 6. Line of treatment: Mixed line (including drug naive) 7. Severity: Not applicable / Not stated / Unclear
Serious indirectness: 70% stimulant naive
(n=19) Intervention 1: Antipsychotics - Risperidone. Titration began with 0.5mg twice daily at 8am and 9pm. The daily dose could be increased by 1mg daily to a maximum of 5mg twice daily. There was a two week dose-rising phase and a 4 week fixed dose phase. Duration 6 weeks. Concurrent medication/care: All patients were required to discontinue current medication Further details: 1. Dose: Not applicable / Not stated / Unclear 2. Method of titration: Mixed (There was a two week dose-rising phase and a 4 week fixed dose phase). (n=19) Intervention 2: No treatment - Placebo. Patients were given placebo tablets identical to the risperidone tablets. Duration 6 weeks. Concurrent medication/care: All patients were required to discontinue current medication Further details: 1. Dose: Not applicable / Not stated / Unclear 2. Method of titration: Not applicable / Not stated / Unclear
Study funded by industry (Funded by Janssen-Cilag)

Study	Buitelaar 2001 ¹²⁹
Protocol outcome 1: Behavioural outcomes at <3- or >6-months - Actual outcome for Children (up to 18 years): ABC - Hyperactive subscale at 6 weeks; Group 1: mean 15.8 (SD 8.6); n=19, Group 2: mean 19 (SD 7.5) n=19; Aberrant Behaviour Checklist 0-20 Top=High is poor outcome; Risk of bias: Low; Indirectness of outcome: No indirectness Protocol outcome 2: Serious adverse events at All - Actual outcome for Children (up to 18 years): Serious adverse events at 6 weeks; Group 1: 2/19, Group 2: 1/19; Risk of bias: Low; Indirectness of outcome: No indirectness	
Protocol outcomes not reported by the study	Quality of life at <3- or >6-months; CGI at <3- or >6-months; ADHD symptoms at <3- or >6-months; Dropped out due to adverse events at <3- or >6-months; Risky behaviour at <3- or >6-months; Employment at >6-months; Academic outcomes (literacy and numeracy) at <3- or >6-months; Emotional dysregulation at <3- or >6-months
Risk of bias details	Low risk of bias

Study (subsidiary papers)	LAMDA-II (EudraCT number: 2007-002111-82) trial: Casas 2013 ¹⁴⁰ (Kooij 2013 ³⁸⁷)
Study type	RCT (Patient randomised; Parallel)
Number of studies (number of participants)	1 (n=279)
Countries and setting	Conducted in Belgium, Germany, Netherlands, Spain, Sweden, USA; Setting: 42 European sites
Line of therapy	Unclear
Duration of study	Intervention + follow up: 13 weeks
Method of assessment of guideline condition	Adequate method of assessment/diagnosis: DSM-IV
Stratum	Adult
Subgroup analysis within study	Not applicable
Inclusion criteria	Subjects were adults (18-65 years) with ADHD according to DSM-IV confirmed using Conners Adult ADHD Diagnostic Interview Part II for DSM-IV. Patients had to score >24 on the 18 DSM-IV items measured by CAARS-O:SV. ADHD was not diagnosed if the symptoms were better accounted for by another psychiatric disorder.
Exclusion criteria	non response to MPH; any clinically unstable psychiatric condition, family history of schizophrenia or affective psychosis, autism, eating disorder, motor tics of Tourette's syndrome, substance use disorder, hyperthyroidism, history of seizures and glaucoma. Pregnant and breastfeeding women were also excluded.

Study (subsidiary papers)	LAMDA-II (EudraCT number: 2007-002111-82) trial: Casas 2013 ¹⁴⁰ (Kooij 2013 ³⁸⁷)
Recruitment/selection of patients	42 European sites between February 2008 and April 2009
Age, gender and ethnicity	Age - Range: 18-65 years. Gender (M:F): 146:133. Ethnicity: Predominantly white (~95%), 1% black,1% Asian and 3% other
Further population details	1. ADHD subtype: All/mixed subtypes (Predominantly combined ADHD subtype (~70%), predominantly inattentive (~26%) and predominantly hyperactive-impulsive (~3%) and not specified (~0.5%)). 2. Age: Adults 18-65 years) 3. At risk population: Not applicable / Not stated / Unclear 4. Comorbidities: Not applicable / Not stated / Unclear 5. Diagnostic method: DSM 6. Line of treatment: Not applicable / Not stated / Unclear 7. Severity: Not applicable / Not stated / Unclear
Extra comments	Predominantly combined ADHD subtype (~70%), predominantly inattentive (~26%) and predominantly hyperactive-impulsive (~3%) and not specified (~0.5%)
Indirectness of population	No indirectness
Interventions	(n=90) Intervention 1: CNS stimulants - Methylphenidate (including modified-release preparations). After up to 2 weeks screening to enable safe tapering and discontinuations of disallowed medications (4 weeks for monoamine oxidase). Subjects assigned to OROS MPH started at 36 mg. From day 8, these subjects received their randomly assigned dose for 12 weeks. Duration 13 weeks. Concurrent medication/care: concomitant medications to be discontinued during the screening period were adrenergic receptor agonists, antipsychotics, theophylline, coumarin anticoagulants or anticonvulsants, any ADHD treatment, monoamine oxidase inhibitors, herbal and OTC stimulant diet preparations or drugs containing stimulants Further details: 1. Dose: 2. Method of titration:
	(n=92) Intervention 2: CNS stimulants - Methylphenidate (including modified-release preparations). After up to 2 weeks screening to enable safe tapering and discontinuations of disallowed medications (4 weeks for monoamine oxidase). Subjects assigned to OROS MPH started at 36 mg. From day 8, these subjects received their randomly assigned dose for 12 weeks. Duration 13 weeks. Concurrent medication/care: concomitant medications to be discontinued during the screening period were adrenergic receptor agonists, antipsychotics, theophylline, coumarin anticoagulants or anticonvulsants, any ADHD treatment, monoamine oxidase inhibitors, herbal and OTC stimulant diet preparations or drugs containing stimulants Further details: 1. Dose: 2. Method of titration:
	(n=97) Intervention 3: No treatment - Placebo. After up to 2 weeks screening to enable safe tapering and discontinuations of disallowed medications (4 weeks for monoamine oxidase). Subjects assigned to placebo received placebo for 13 weeks. Duration 13 weeks. Concurrent medication/care: concomitant medications to be discontinued during the screening period were adrenergic receptor agonists, antipsychotics, theophylline, coumarin anticoagulants or anticonvulsants, any ADHD treatment, monoamine oxidase inhibitors, herbal and OTC stimulant diet preparations or drugs containing stimulants

Study (subsidiary papers)	LAMDA-II (EudraCT number: 2007-002111-82) trial: Casas 2013 ¹⁴⁰ (Kooij 2013 ³⁸⁷)
	Further details: 1. Dose: 2. Method of titration:
Funding	Study funded by industry (Authors received grants from Janssen0Cilag, Medice and Shire)

RESULTS (NUMBERS ANALYSED) AND RISK OF BIAS FOR COMPARISON: OROS MPH 54 MG GROUP versus OROS MPH 72 MG GROUP

Protocol outcome 1: ADHD symptoms at <3- or >6-months

- Actual outcome: Investigator rated Conners Adult ADHD Rating Scale (CAARS-O: SV)-difference in least square mean by ANCOVA, comparing each dose with placebo, adjusted for multiplicity using the Dunnets procedure except CGI-S at 13 weeks; Group 1: mean 23 (SD 11.1); n=90, Group 2: mean 21.6 (SD 10.2); n=92

Risk of bias: All domain - High, Selection - Low, Blinding - Low, Incomplete outcome data - High, Outcome reporting - Low, Measurement - Low, Crossover - Low, Subgroups - Low; Indirectness of outcome: No indirectness; Baseline details: groups were matched for age, sex, race, BMI, height, ADHD subtype, baseline CARRS-O-SV scores; Group 1 Number missing: 35, Reason: discontinuation, adverse events,lack of efficacy, non-compliance, withdrew consent, lost to follow-up, other; Group 2 Number missing: 29, Reason: discontinuation, adverse events,lack of efficacy, non-compliance, withdrew consent, lost to follow-up, other

- Actual outcome: Self-Report-Short Version(CAARS-S:SS)-difference in least square mean by ANCOVA, comparing each dose with placebo, adjusted for multiplicity using the Dunnets procedure except CGI-S at 13 weeks; Group 1: mean 35.6 (SD 16); n=55, Group 2: mean 35.3 (SD 14.7); n=55 Risk of bias: All domain High, Selection Low, Blinding High, Incomplete outcome data Low, Outcome reporting Low, Measurement Low, Crossover Low, Subgroups Low; Indirectness of outcome: No indirectness; Baseline details: groups were matched for age, sex, race, BMI, height, ADHD subtype, baseline CARRS-O-SV scores; Group 1 Number missing: 55, Reason: discontinuation, adverse events,lack of efficacy, non-compliance, withdrew consent, lost to follow-up, other; Group 2 Number missing: 55, Reason: discontinuation, adverse events,lack of efficacy, non-compliance, withdrew consent, lost to follow-up, other
- Actual outcome: Self-Report-Short Version including ADHD Index (12 CAARS-S:S)-difference in least square mean by ANCOVA, comparing each dose with placebo, adjusted for multiplicity using the Dunnets procedure except CGI-S at 13 weeks; Group 1: mean 16.2 (SD 7.5); n=55, Risk of bias: All domain High, Selection Low, Blinding High, Incomplete outcome data Low, Outcome reporting Low, Measurement Low, Crossover Low, Subgroups Low; Indirectness of outcome: No indirectness; Baseline details: groups were matched for age, sex, race, BMI, height, ADHD subtype, baseline CARRS-O-SV scores; Group 1 Number missing: 55, Reason: discontinuation, adverse events,lack of efficacy, non-compliance, withdrew consent, lost to follow-up, other; Group 2 Number missing: 55, Reason: discontinuation, adverse events,lack of efficacy, non-compliance, withdrew consent, lost to follow-up, other
- Actual outcome: CGI-S (Median-range) at 13 weeks; Placebo= 4.0 (1-6), OROS MPH 54 mg= 4.0 (1-7) and OROS MPH 72 mg = 3.0 (1-7); Risk of bias: All domain High, Selection Low, Blinding High, Incomplete outcome data Low, Outcome reporting Low, Measurement Low, Crossover Low, Subgroups Low; Indirectness of outcome: No indirectness; Baseline details: groups were matched for age, sex, race, BMI, height, ADHD subtype, baseline CARRS-O-SV scores; Group 1 Number missing: 55, Reason: discontinuation, adverse events,lack of efficacy, non-compliance, withdrew consent, lost to follow-up, other; Group 2 Number missing: 55, Reason: discontinuation, adverse events,lack of efficacy, non-compliance, withdrew consent, lost to follow-up, other
- Actual outcome: Hamilton Rating Scale for Anxiety (HAM-A) at 13 weeks; Group 1: mean 1.1 (SD 4.7); n=89, Group 2: mean 0.2 (SD 5.4); n=92

LAMDA-II (EudraCT number: 2007-002111-82) trial: Casas 2013¹⁴⁰ (Kooij 2013³⁸⁷)

Risk of bias: All domain - High, Selection - Low, Blinding - High, Incomplete outcome data - Low, Outcome reporting - Low, Measurement - Low, Crossover - Low, Subgroups - Low; Indirectness of outcome: No indirectness; Baseline details: groups were matched for age, sex, race, BMI, height, ADHD subtype, baseline CARRS-O-SV scores; Group 1 Number missing: 55, Reason: discontinuation, adverse events,lack of efficacy, non-compliance, withdrew consent, lost to follow-up, other; Group 2 Number missing: 55, Reason: discontinuation, adverse events,lack of efficacy, non-compliance, withdrew consent, lost to follow-up, other

- Actual outcome: Hamilton Rating Scale for Depression (HAM-D17) at 13 weeks; Group 1: mean 0.2 (SD 3.6); n=90, Group 2: mean 0.2 (SD 5.7); n=92; Hamilton Rating Scale for Depression (HAM-D17) 0-54 Top=High is poor outcome

Risk of bias: All domain - High, Selection - Low, Blinding - High, Incomplete outcome data - Low, Outcome reporting - Low, Measurement - Low, Crossover - Low, Subgroups - Low; Indirectness of outcome: No indirectness; Baseline details: groups were matched for age, sex, race, BMI, height, ADHD subtype, baseline CARRS-O-SV scores; Group 1 Number missing: 55, Reason: discontinuation, adverse events,lack of efficacy, non-compliance, withdrew consent, lost to follow-up, other; Group 2 Number missing: 68, Reason: discontinuation, adverse events,lack of efficacy, non-compliance, withdrew consent, lost to follow-up, other

Protocol outcome 2: Dropped out due to adverse events at <3- or >6-months

- Actual outcome: Discontinuation due to adverse events at 13 weeks; Group 1: 15/89, Group 2: 19/92

Risk of bias: All domain - High, Selection - Low, Blinding - High, Incomplete outcome data - Low, Outcome reporting - Low, Measurement - Low, Crossover - Low, Subgroups - Low; Indirectness of outcome: No indirectness; Baseline details: groups were matched for age, sex, race, BMI, height, ADHD subtype, baseline CARRS-O-SV scores; Group 1 Number missing: 55, Reason: discontinuation, adverse events,lack of efficacy, non-compliance, withdrew consent, lost to follow-up, other; Group 2 Number missing: 55, Reason: discontinuation, adverse events,lack of efficacy, non-compliance, withdrew consent, lost to follow-up, other

RESULTS (NUMBERS ANALYSED) AND RISK OF BIAS FOR COMPARISON: OROS MPH 54 MG GROUP versus PLACEBO GROUP

Protocol outcome 1: ADHD symptoms at <3- or >6-months

- Actual outcome: Investigator rated Conners Adult ADHD Rating Scale (CAARS-O: SV)-difference in least square mean by ANCOVA, comparing each dose with placebo, adjusted for multiplicity using the Dunnets procedure except CGI-S at 13 weeks; Group 1: mean 23 (SD 11.1); n=90, Group 2: mean 26.1 (SD 10.6): n=97

Risk of bias: All domain - High, Selection - Low, Blinding - High, Incomplete outcome data - Low, Outcome reporting - Low, Measurement - Low, Crossover - Low, Subgroups - Low; Indirectness of outcome: No indirectness; Baseline details: groups were matched for age, sex, race, BMI, height, ADHD subtype, baseline CARRS-O-SV scores; Group 1 Number missing: 55, Reason: discontinuation, adverse events,lack of efficacy, non-compliance, withdrew consent, lost to follow-up, other; Group 2 Number missing: 68, Reason: discontinuation, adverse events,lack of efficacy, non-compliance, withdrew consent, lost to follow-up, other

- Actual outcome: Self-Report-Short Version(CAARS-S:SS)-difference in least square mean by ANCOVA, comparing each dose with placebo, adjusted for multiplicity using the Dunnets procedure except CGI-S at 13 weeks; Group 1: mean 35.6 (SD 16); n=90, Group 2: mean 35.3 (SD 14.7); n=92; CAARS-S:S -54 or 0-84 Top=High is poor outcome

Risk of bias: All domain - High, Selection - Low, Blinding - High, Incomplete outcome data - Low, Outcome reporting - Low, Measurement - Low, Crossover - Low, Subgroups - Low; Indirectness of outcome: No indirectness; Baseline details: groups were matched for age, sex, race, BMI, height,

LAMDA-II (EudraCT number: 2007-002111-82) trial: Casas 2013¹⁴⁰ (Kooij 2013³⁸⁷)

ADHD subtype, baseline CARRS-O-SV scores; Group 1 Number missing: 55, Reason: discontinuation, adverse events, lack of efficacy, non-compliance, withdrew consent, lost to follow-up, other; Group 2 Number missing: 55, Reason: discontinuation, adverse events, lack of efficacy, non-compliance, withdrew consent, lost to follow-up, other

- Actual outcome: Self-Report-Short Version including ADHD Index (12 CAARS-S:S)-difference in least square mean by ANCOVA, comparing each dose with placebo, adjusted for multiplicity using the Dunnets procedure except CGI-S at 13 weeks; Group 1: mean 16.2 (SD 7.5); n=90, Group 2: mean 18.2 (SD 6.7); n=97

Risk of bias: All domain - High, Selection - Low, Blinding - High, Incomplete outcome data - Low, Outcome reporting - Low, Measurement - Low, Crossover - Low, Subgroups - Low; Indirectness of outcome: No indirectness; Baseline details: groups were matched for age, sex, race, BMI, height, ADHD subtype, baseline CARRS-O-SV scores; Group 1 Number missing: 55, Reason: discontinuation, adverse events,lack of efficacy, non-compliance, withdrew consent, lost to follow-up, other; Group 2 Number missing: 68, Reason: discontinuation, adverse events,lack of efficacy, non-compliance, withdrew consent, lost to follow-up, other

- Actual outcome: Investigator rated Conners Adult ADHD Rating Scale (CAARS-O: SV); LS mean adjusted; hyperactivity/impulsivity subscale at 13 weeks;

Risk of bias: All domain - High, Selection - Low, Blinding - Low, Incomplete outcome data - High, Outcome reporting - Low, Measurement - Low, Crossover - Low, Subgroups - Low; Indirectness of outcome: No indirectness; Baseline details: groups were matched for age, sex, race, BMI, height, ADHD subtype, baseline CARRS-O-SV scores; Group 1 Number missing: 35, Reason: discontinuation, adverse events,lack of efficacy, non-compliance, withdrew consent, lost to follow-up, other; Group 2 Number missing: 29, Reason: discontinuation, adverse events,lack of efficacy, non-compliance, withdrew consent, lost to follow-up, other

- Actual outcome: Investigator rated Conners Adult ADHD Rating Scale (CAARS-O: SV); LS mean adjusted; inattention subscale at 13 weeks; Risk of bias: All domain - High, Selection - Low, Blinding - Low, Incomplete outcome data - High, Outcome reporting - Low, Measurement - Low, Crossover - Low, Subgroups - Low; Indirectness of outcome: No indirectness; Baseline details: groups were matched for age, sex, race, BMI, height, ADHD subtype, baseline CARRS-O-SV scores; Group 1 Number missing: 35, Reason: discontinuation, adverse events,lack of efficacy, non-compliance, withdrew consent, lost to follow-up, other; Group 2 Number missing: 29, Reason: discontinuation, adverse events,lack of efficacy, non-compliance, withdrew consent, lost to follow-up, other

Protocol outcome 2: Dropped out due to adverse events at <3- or >6-months

- Actual outcome: Discontinuation due to adverse events at 13 weeks; Group 1: 15/89, Group 2: 1/97

Risk of bias: All domain - High, Selection - Low, Blinding - High, Incomplete outcome data - Low, Outcome reporting - Low, Measurement - Low, Crossover - Low, Subgroups - Low; Indirectness of outcome: No indirectness; Baseline details: groups were matched for age, sex, race, BMI, height, ADHD subtype, baseline CARRS-O-SV scores; Group 1 Number missing: 55, Reason: discontinuation, adverse events,lack of efficacy, non-compliance, withdrew consent, lost to follow-up, other; Group 2 Number missing: 68, Reason: discontinuation, adverse events,lack of efficacy, non-compliance, withdrew consent, lost to follow-up, other

RESULTS (NUMBERS ANALYSED) AND RISK OF BIAS FOR COMPARISON: OROS MPH 72 MG GROUP versus PLACEBO GROUP

Protocol outcome 1: ADHD symptoms at <3- or >6-months

- Actual outcome: Investigator rated Conners Adult ADHD Rating Scale-difference in least square mean by ANCOVA, comparing each dose with placebo,

LAMDA-II (EudraCT number: 2007-002111-82) trial: Casas 2013¹⁴⁰ (Kooij 2013³⁸⁷)

adjusted for multiplicity using the Dunnets procedure except CGI-S at 13 weeks; Group 1: mean 15.8 (SD 6.8); n=92, Group 2: mean 18.2 (SD 6.7); n=97 Risk of bias: All domain - High, Selection - Low, Blinding - High, Incomplete outcome data - Low, Outcome reporting - Low, Measurement - Low, Crossover - Low, Subgroups - Low; Indirectness of outcome: No indirectness; Baseline details: groups were matched for age, sex, race, BMI, height, ADHD subtype, baseline CARRS-O-SV scores; Group 1 Number missing: 55, Reason: discontinuation, adverse events,lack of efficacy, non-compliance, withdrew consent, lost to follow-up, other; Group 2 Number missing: 68, Reason: discontinuation, adverse events,lack of efficacy, non-compliance, withdrew consent, lost to follow-up, other

- Actual outcome: Self-Report-Short Version(CAARS-S:SS)-difference in least square mean by ANCOVA, comparing each dose with placebo, adjusted for multiplicity using the Dunnets procedure except CGI-S at 13 weeks; Group 1: mean 35.3 (SD 14.7); n=92, Group 2: mean 35.6 (SD 16); n=97 Risk of bias: All domain High, Selection Low, Blinding High, Incomplete outcome data Low, Outcome reporting Low, Measurement Low, Crossover Low, Subgroups Low; Indirectness of outcome: No indirectness; Baseline details: groups were matched for age, sex, race, BMI, height, ADHD subtype, baseline CARRS-O-SV scores; Group 1 Number missing: 55, Reason: discontinuation, adverse events,lack of efficacy, non-compliance, withdrew consent, lost to follow-up, other; Group 2 Number missing: 68, Reason: discontinuation, adverse events,lack of efficacy, non-compliance, withdrew consent, lost to follow-up, other
- Actual outcome: Self-Report-Short Version including ADHD Index (12 CAARS-S:S)-difference in least square mean by ANCOVA, comparing each dose with placebo, adjusted for multiplicity using the Dunnets procedure except CGI-S at 13 weeks; Group 1: mean 15.8 (SD 6.8); n=92, Group 2: mean 18.2 (SD 6.7); n=97

Risk of bias: All domain - High, Selection - Low, Blinding - High, Incomplete outcome data - Low, Outcome reporting - Low, Measurement - Low, Crossover - Low, Subgroups - Low; Indirectness of outcome: No indirectness; Baseline details: groups were matched for age, sex, race, BMI, height, ADHD subtype, baseline CARRS-O-SV scores; Group 1 Number missing: 55, Reason: discontinuation, adverse events,lack of efficacy, non-compliance, withdrew consent, lost to follow-up, other; Group 2 Number missing: 68, Reason: discontinuation, adverse events,lack of efficacy, non-compliance, withdrew consent, lost to follow-up, other

- - Actual outcome: Serious adverse events (suicide attempt) at 13 weeks;

Risk of bias: All domain - ; Indirectness of outcome: No indirectness

- Actual outcome: Investigator rated Conners Adult ADHD Rating Scale (CAARS-O: SV); LS mean adjusted; hyperactivity/impulsivity subscale at 13 weeks;

Risk of bias: All domain - High, Selection - Low, Blinding - Low, Incomplete outcome data - High, Outcome reporting - Low, Measurement - Low, Crossover - Low, Subgroups - Low; Indirectness of outcome: No indirectness; Baseline details: groups were matched for age, sex, race, BMI, height, ADHD subtype, baseline CARRS-O-SV scores; Group 1 Number missing: 35, Reason: discontinuation, adverse events,lack of efficacy, non-compliance, withdrew consent, lost to follow-up, other; Group 2 Number missing: 29, Reason: discontinuation, adverse events,lack of efficacy, non-compliance, withdrew consent, lost to follow-up, other

- Actual outcome: Investigator rated Conners Adult ADHD Rating Scale (CAARS-O: SV); LS mean adjusted; inattention subscale at 13 weeks; Risk of bias: All domain - High, Selection - Low, Blinding - Low, Incomplete outcome data - High, Outcome reporting - Low, Measurement - Low, Crossover - Low, Subgroups - Low; Indirectness of outcome: No indirectness; Baseline details: groups were matched for age, sex, race, BMI, height, ADHD subtype, baseline CARRS-O-SV scores; Group 1 Number missing: 35, Reason: discontinuation, adverse events,lack of efficacy, non-compliance, withdrew consent, lost to follow-up, other; Group 2 Number missing: 29, Reason: discontinuation, adverse events,lack of efficacy, non-compliance, withdrew consent, lost to follow-up, other

Study (subsidiary papers)	LAMDA-II (EudraCT number: 2007-002111-82) trial: Casas 2013 ¹⁴⁰ (Kooij 2013 ³⁸⁷)
Protocol outcome 2: Dropped out due to adverse events at <3- or >6-months - Actual outcome: Discontinuation due to adverse events at 13 weeks; Group 1: 19/92, Group 2: 1/97 Risk of bias: All domain - High, Selection - Low, Blinding - High, Incomplete outcome data - Low, Outcome reporting - Low, Measurement - Low, Crossover - Low, Subgroups - Low; Indirectness of outcome: No indirectness; Baseline details: groups were matched for age, sex, race, BMI, height, ADHD subtype, baseline CARRS-O-SV scores; Group 1 Number missing: 55, Reason: discontinuation, adverse events,lack of efficacy, non-compliance, withdrew consent, lost to follow-up, other; Group 2 Number missing: 68, Reason: discontinuation, adverse events,lack of efficacy, non-compliance, withdrew consent, lost to follow-up, other	
Protocol outcomes not reported by the study	Quality of life at <3- or >6-months; CGI at <3- or >6-months; Behavioural outcomes at <3- or >6-months; Serious adverse events at All; Risky behaviour at <3- or >6-months; Employment at >6-months; Academic outcomes (literacy and numeracy) at <3- or >6-months; Emotional dysregulation at <3- or >6-months

Study (subsidiary papers)	Casat 1987 ¹⁴² (Casat 1989 ¹⁴¹)
Study type	RCT (Patient randomised; Parallel)
Number of studies (number of participants)	1 (n=30)
Countries and setting	Conducted in USA; Setting: Not reported
Line of therapy	1st line
Duration of study	Intervention time: 6 weeks
Method of assessment of guideline condition	Adequate method of assessment/diagnosis: DSM-III criteria based on history and clinical observation
Stratum	Children (up to 18 years)
Subgroup analysis within study	Not applicable
Inclusion criteria	Children were either treatment naive or unresponsive to conventional stimulant therapy. Concurrence of parent and teacher scores on the Conners parent and teacher questionnaires (>1.5 on the Hyperactive factor for the teacher, and >1.5 on the Impulsive-Hyperactive or Restless-Immature factors for the parent)
Exclusion criteria	IQ of less than 70 on the WISC-R, history of seizure disorder, tic disorder, any unstable medical condition, and known hypersensitivity to psychotropic medications.
Recruitment/selection of patients	Not reported
Age, gender and ethnicity	Age - Mean (SD): 6.3-12.4. Gender (M:F): 25:5. Ethnicity: White (73%), Black (27%)
Further population details	1. ADHD subtype: Not applicable / Not stated / Unclear 2. Age: Children (6-12 years) (6.3-12.4). 3. At risk population: General population 4. Comorbidities: Conduct disorder (1 subject had a secondary diagnosis of

Study (subsidiary papers)	Casat 1987 ¹⁴² (Casat 1989 ¹⁴¹)
	CD). 5. Diagnostic method: DSM (DSM-III criteria based on history and clinical observation). 6. Line of treatment: 1st line (drug naive) (4/30 had previous treatment). 7. Severity: Not applicable / Not stated / Unclear (>1.5 on the Hyperactive factor for the teacher, and >1.5 on the Impulsive-Hyperactive or Restless-Immature factors for the parent).
Indirectness of population	No indirectness
Interventions	(n=20) Intervention 1: Bupropion. The midpoints of three weight ranges (20 to 30 kg, 30 to 40 kg and >40 kg) were used to determine an approximate 3mg/kg dosage on days 1-3, which was gradually escalated to approximately 6mg/kg on Days 15-28. A maximum final dose of 150mg/day was given in the lowest weight range, 200mg/day in the middle weight range and 250mg/day in the heaviest weight range. Medication was given twice a day, at 7am and 7pm. Duration 6 weeks. Concurrent medication/care: All children were free of all medication for 14 days prior to study entry Further details: 1. Dose: Not applicable / Not stated / Unclear 2. Method of titration: Titrated to optimum dose (n=10) Intervention 2: No treatment - Placebo. Placebo was given as identical 50mg and 75mg tablets, matched to bupropion. Duration 6 weeks. Concurrent medication/care: All children were free of all medication for 14 days prior to study entry Further details: 1. Dose: Not applicable / Not stated / Unclear 2. Method of titration: Not applicable / Not stated / Unclear
Funding	Study funded by industry (Funded by the Burroughs-Wellcome Company)

RESULTS (NUMBERS ANALYSED) AND RISK OF BIAS FOR COMPARISON: BUPROPION versus PLACEBO

Protocol outcome 1: CGI at <3- or >6-months

- Actual outcome for Children (up to 18 years): CGI-I at 6 weeks; Group 1: mean 2.89 (SD 0.88); n=18, Group 2: mean 3.44 (SD 0.73); n=10; CGI-I 0-7 Top=High is poor outcome; Risk of bias: High; Indirectness of outcome: No indirectness

Protocol outcome 2: ADHD symptoms at <3- or >6-months

- Actual outcome for Children (up to 18 years): CPTQ-P at 6 weeks; Group 1: mean 11.26 (SD 4.48); n=18, Group 2: mean 19.44 (SD 6.98); n=10; Risk of bias: High; Indirectness of outcome: No indirectness
- Actual outcome for Children (up to 18 years): CPTQ-T at 6 weeks; Group 1: mean 14.57 (SD 6.57); n=18, Risk of bias: High; Indirectness of outcome: No indirectness

Protocol outcome 3: Dropped out due to adverse events at <3- or >6-months

- Actual outcome for Children (up to 18 years): Discontinuation due to adverse events at 6 weeks; Group 1: 1/20, Group 2: 0/10; Risk of bias: Low; Indirectness of outcome: No indirectness

Study (subsidiary papers)	Casat 1987 ¹⁴² (Casat 1989 ¹⁴¹)
Protocol outcomes not reported by the study	Quality of life at <3- or >6-months; Behavioural outcomes at <3- or >6-months; Serious adverse events at All; Risky behaviour at <3- or >6-months; Employment at >6-months; Academic outcomes (literacy and numeracy) at <3- or >6-months; Emotional dysregulation at <3- or >6-months
Risk of bias details	High risk of attrition bias

Study	Chronis-Tuscano 2008 ¹⁶²
Study type	RCT (Patient randomised; Parallel)
Number of studies (number of participants)	1 (n=23)
Countries and setting	Conducted in USA; Setting: Treatment providers in the Washington DC metropolitan area, including families who had been seen at the University of Maryland ADHD program and the Children's National Medical Centre Hyperactivity & Learning Problems Clinic (Washington DC)
Line of therapy	1st line
Duration of study	Intervention time: 2 weeks
Method of assessment of guideline condition	Adequate method of assessment/diagnosis: DSM-IV
Stratum	Adult
Subgroup analysis within study	Not applicable
Inclusion criteria	Mothers were included in the study were administered the structured Clinical Interview for DSM-IV (SCID) to assess other psychiatric disorders. Past and current collateral reports of ADHD symptoms from individuals close to the participant.
Exclusion criteria	Mothers were excluded on the basis of any current Axis I disorder other than ADHD, Beck Depression Inventory-II scores consistently above 16, severe tics or Tourette's syndrome, a history of seizures or abnormal electroencephalogram, high blood pressure, narrowing/blockage of the GI tract, positive urine drug screen at intake or concomitant psychotropic medication use
Recruitment/selection of patients	Mothers and their children were recruited from treatment provider after completing a brief telephone screen during which suitability was assessed using the CAARS-S:SV. T scores on the ADHD index had to fall a minimum of >1.5 standard deviations above the mean for the participant's age and gender to proceed to the diagnostic assessment. Study took place in two phases. Medication was titrated over a period of 5 weeks to each participant's maximally effective dose of OROS methylphenidate. Participants began the titration with a placebo dose and dose was increased weekly from placebo to OROS MPH 36 mg/day, 54 mg/day, 72

Study	Chronis-Tuscano 2008 ¹⁶²
	mg/day up to a maximum dose of 90 mg/ day until the medication was well tolerated and certain criteria were met. if these criteria were achieved at a dose less than 90 mg, the current dose was maintained until the end of phase 1
Age, gender and ethnicity	Age - Mean (SD): 39.78(5.53). Gender (M:F): 100% female. Ethnicity: 91.3% white, 4.3% Asian and 4.3% Hispanic
Further population details	1. ADHD subtype: All/mixed subtypes (56.5% of the study population comprising mothers were of the combined subtype of ADHD, 34.8% of the inattentive subtype and 8.7% of the hyperactive/impulsive subtype). 2. Age: Adults 18-65 years) (mean (SD): 39.78 (5.53)). 3. At risk population: Looked after children 4. Comorbidities: Not applicable / Not stated / Unclear 5. Diagnostic method: DSM (Mothers were given SCID, reports were taken from those who lived with or were in close contact with mothers). 6. Line of treatment: 1st line (drug naive) (Mothers were drug-naive). 7. Severity: Not applicable / Not stated / Unclear
Extra comments	Participants included mothers, 56.5% of the study population comprising mothers were of the combined subtype of ADHD, 34.8% of the inattentive subtype and 8.7% of the hyperactive/impulsive subtype. Other c-morbid conditions were an exclusion criteria
Indirectness of population	No indirectness
Interventions	(n=9) Intervention 1: CNS stimulants - Methylphenidate (including modified-release preparations). During phase 2, mothers were randomly assigned to their maximally effective dose (based on phase 1 titration) or placebo.1 participant received 54 mg, 3 received 72 mg and 5 received 90 mg. Duration 2 weeks. Concurrent medication/care: No concomitant psychotropic treatment was allowed during the study Further details: 1. Dose: Mixed (1 received 54mg, 3 received 72mg, 5 received 90mg). 2. Method of titration: Fixed dose (fixed dose during phase 2).
	(n=11) Intervention 2: No treatment - Placebo. Matching placebo to active treatment. Duration 2 weeks. Concurrent medication/care: No concomitant psychotropic treatment was allowed during the study Further details: 1. Dose: 2. Method of titration:
Funding	Study funded by industry (Supported by McNeil Pediatrics, Division of McNeil-PPC Inc.)

RESULTS (NUMBERS ANALYSED) AND RISK OF BIAS FOR COMPARISON: OROS MPH GROUP versus PLACEBO GROUP

Protocol outcome 1: ADHD symptoms at <3- or >6-months

- Actual outcome for Adult: CAARS Self-report Inattention sub-scale at 2 weeks; Group 1: mean 57.78 (SD 15.75); n=9, Group 2: mean 65.55 (SD 16.31); n=11; CAARS Self-report 0-84 Top=High is poor outcome; Risk of bias: High; Indirectness of outcome: No indirectness
- Actual outcome for Adult: CAARS Self-report Hyperactivity/impulsivity sub-scale at 2 weeks; Group 1: mean 49.33 (SD 17.06); n=9, Group 2: mean 48.27 (SD 17.32); n=11; CAARS Self-Report 0-84 Top=High is poor outcome; Risk of bias: High; Indirectness of outcome: No indirectness

Study	Chronis-Tuscano 2008 ¹⁶²	
- Actual outcome for Adult: CAARS Self-report ADHD index sub-scale at 2 weeks; Group 1: mean 54.44 (SD 12.82); n=9, Group 2: mean 60.27 (SD 18.07); n=11; CAARS Self-Report 0-84 Top=High is poor outcome; Risk of bias: High; Indirectness of outcome: No indirectness		
Protocol outcomes not reported by the study	Quality of life at <3- or >6-months; CGI at <3- or >6-months; Behavioural outcomes at <3- or >6-months; Serious adverse events at All; Dropped out due to adverse events at <3- or >6-months; Risky behaviour at <3- or >6-months; Employment at >6-months; Academic outcomes (literacy and numeracy) at <3- or >6-months; Emotional dysregulation at <3- or >6-months	
Risk of bias details	High risk of bias	

Study	Coghill 2007 ¹⁷²
Study type	RCT (Patient randomised; Crossover: Not stated)
Number of studies (number of participants)	1 (n=25)
Countries and setting	Conducted in United Kingdom; Setting: Tayside child and adolescent psychiatric service
Line of therapy	2nd line
Duration of study	Intervention time: 4 weeks
Method of assessment of guideline condition	Adequate method of assessment/diagnosis: DSM-IV
Stratum	Overall
Subgroup analysis within study	Not applicable
Inclusion criteria	Drug naive boys with ODD, CD, anxiety disorder, depressive disorder, tic disorder, and social phobia, were included. (2) +1.5 SDs from the mean on Conners' Teacher Rating Scale short version 26 and 28.
Exclusion criteria	(1) Neurological impairment (2) learning disability (3) chronic physical illness (4) sensory or motor impairment (5) current or previous exposure to stimulant medication (6) abuse of illegal drugs
Recruitment/selection of patients	boys recruited from consecutive outpatient referrals (aged 7-15 years) to the Tayside child and adolescent psychiatric service
Age, gender and ethnicity	Age - Range: 7 to 15 years. Gender (M:F): All males. Ethnicity: Not stated
Further population details	1. ADHD subtype: Combined 2. Age: Mixed 3. At risk population: General population 4. Comorbidities: Not applicable / Not stated / Unclear 5. Diagnostic method: DSM (DSM IV and ICD-10 used). 6. Line of treatment: 1st line (drug naive) 7. Severity: Not applicable / Not stated / Unclear
Extra comments	Combined subtype and comorbid hyperkinetic disorder only

Study	Coghill 2007 ¹⁷²
Indirectness of population	No indirectness
Interventions	(n=25) Intervention 1: CNS stimulants - Methylphenidate (including modified-release preparations). 0.3mg/kg twice daily at 08:00 and midday. Crossover blocks of 4 weeks: MPH administration was continued for three cross-over periods of 28 days after initial assessment at 2 weeks from baseline testing. Participants were tested 90 mins after taking morning medication at the end of each 28 day block. Duration 4 weeks. Concurrent medication/care: Not stated Further details: 1. Dose: 2. Method of titration: (n=25) Intervention 2: CNS stimulants - Methylphenidate (including modified-release preparations). 0.6mg/kg twice daily at 08:00 and midday. Crossover blocks of 4 weeks: MPH administration was continued for three cross-over periods of 28 days after initial assessment at 2 weeks from baseline testing. Participants were tested 90 mins after taking morning medication at the end of each 28 day block. Duration 4 weeks. Concurrent medication/care: not stated Further details: 1. Dose: 2. Method of titration: (n=25) Intervention 3: No treatment - Placebo. Placebo. Duration 4 weeks. Concurrent medication/care: not stated Further details: 1. Dose: 2. Method of titration:
Funding	Other (Local trust - TENOVUS-Scotland initiative)

RESULTS (NUMBERS ANALYSED) AND RISK OF BIAS FOR COMPARISON: METHYLPHENIDATE LOW DOSE (0.3 MG/KG/DOSE) versus PLACEBO

Protocol outcome 1: ADHD symptoms at <3- or >6-months

- Actual outcome: Parent Conners' Global Index at 4 weeks; Group 1: mean 67.2 (SD 13.5); n=25, Group 2: mean 77.2 (SD 11.1); n=25
 Risk of bias: All domain High, Selection Low, Blinding Low, Outcome reporting Low, Measurement Low, Crossover High; Indirectness of outcome:
 No indirectness; Baseline details: Baseline scale scores or change scores not reported-statement that there were no differences at baseline with respect to age, BPVS percentile rank, parent or teacher rated ADHD composite Conners scores and incidence of co-morbid disorders other than separation anxiety disorder; Group 1 Number missing: ; Group 2 Number missing:
- Actual outcome: Teachers Conners' Global Index at 4 weeks; Group 1: mean 65 (SD 14.1); n=25, Group 2: mean 58.5 (SD 12.8); n=25; Teachers Conners Global Index 0-100? Top=High is poor outcome

Risk of bias: All domain - High, Selection - Low, Blinding - Low, Outcome reporting - Low, Measurement - Low, Crossover - High; Indirectness of outcome: No indirectness; Baseline details: Baseline scale scores or change scores not reported-statement that there were no differences at baseline with respect to age, BPVS percentile rank, parent or teacher rated ADHD composite Conners scores and incidence of co-morbid disorders other than separation anxiety disorder; Group 1 Number missing: ; Group 2 Number missing:

NICE

2018.

Study	nill 2007 ¹⁷²
-------	--------------------------

RESULTS (NUMBERS ANALYSED) AND RISK OF BIAS FOR COMPARISON: METHYLPHENIDATE HIGH DOSE 0.6MG/KG/DOSE versus PLACEBO

Protocol outcome 1: ADHD symptoms at <3- or >6-months

- Actual outcome: Parent Conners' Global Index at 4 weeks; Group 1: mean 67 (SD 14.8); n=25, Group 2: mean 77.2 (SD 11.1); n=25; CGI 0-100? Top=High is poor outcome

Risk of bias: All domain - High, Selection - Low, Blinding - Low, Outcome reporting - Low, Measurement - Low, Crossover - High; Indirectness of outcome: No indirectness; Baseline details: Baseline scale scores or change scores not reported-statement that there were no differences at baseline with respect to age, BPVS percentile rank, parent or teacher rated ADHD composite Conners scores and incidence of co-morbid disorders other than separation anxiety disorder; Group 1 Number missing: ; Group 2 Number missing:

- Actual outcome: Teachers Conners' Global Index at 4 weeks; Group 1: mean 58.5 (SD 12.8); n=25,

Risk of bias: All domain - High, Selection - Low, Blinding - Low, Outcome reporting - Low, Measurement - Low, Crossover - High; Indirectness of outcome: No indirectness; Baseline details: Baseline scale scores or change scores not reported-statement that there were no differences at baseline with respect to age, BPVS percentile rank, parent or teacher rated ADHD composite Conners scores and incidence of co-morbid disorders other than separation anxiety disorder; Group 1 Number missing: ; Group 2 Number missing:

- Actual outcome: Clinical Global Impressions-Improvement-CGI-I at 4 weeks;

Risk of bias: All domain - High, Selection - Low, Blinding - Low, Outcome reporting - Low, Measurement - Low, Crossover - High; Indirectness of outcome: No indirectness; Baseline details: Baseline scale scores or change scores not reported-statement that there were no differences at baseline with respect to age, BPVS percentile rank, parent or teacher rated ADHD composite Conners scores and incidence of co-morbid disorders other than separation anxiety disorder; Group 1 Number missing: ; Group 2 Number missing:

Protocol outcomes not reported by the	Quality of life at <3- or >6-months; CGI at <3- or >6-months; Behavioural outcomes at <3- or >6-months;
study	Serious adverse events at All; Dropped out due to adverse events at <3- or >6-months; Risky behaviour at
	<3- or >6-months; Employment at >6-months; Academic outcomes (literacy and numeracy) at <3- or >6-
	months; Emotional dysregulation at <3- or >6-months

Study (subsidiary papers)	NCT00763971 trial: Coghill 2013 ¹⁶⁷ (Coghill 2014 ¹⁷¹ , Banaschewski 2013 ⁶¹ , Coghill 2014 ¹⁷⁰)
Study type	RCT (Patient randomised; Parallel)
Number of studies (number of participants)	1 (n=336)
Countries and setting	Conducted in Belgium, France, Germany, Hungary, Italy, Netherlands, Poland, Spain, Sweden; Setting: Multiple European centres
Line of therapy	Unclear

Study (subsidiary papers)	NCT00763971 trial: Coghill 2013 ¹⁶⁷ (Coghill 2014 ¹⁷¹ , Banaschewski 2013 ⁶¹ , Coghill 2014 ¹⁷⁰)
Duration of study	Intervention time: 7 weeks
Method of assessment of guideline condition	Adequate method of assessment/diagnosis: DSM-IV
Stratum	Overall
Subgroup analysis within study	Not applicable
Inclusion criteria	(1) ADHD-RS-IV score of 28 or higher (2) age appropriate intellectual functioning (3) normal blood pressure measurements
Exclusion criteria	(1) pregnancy (2) failure to respond to OROS-MPH (3) comorbid psychiatric condition, other than ODD (4) laboratory abnormalities (5) substance abuse or dependence disorder, excluding nicotine (6) seizures, tics, Tourette's (7) current ADHD treatment that is providing effective control of symptoms (8) failure to respond to a course of methylphenidate, or intolerance to amphetamines or methylphenidate.
Recruitment/selection of patients	study conducted between 17 November 2008 and 16 March 2011 at 48 centres in 10 European countries (Germany, Sweden, Spain, Hungary, France, the UK, Italy, Belgium, Poland and the Netherlands)
Age, gender and ethnicity	Age - Mean (SD): 10.9(2.8) Range=6 -17 years. Gender (M:F): 268:64. Ethnicity: 98% Hispanic, 2% other
Further population details	1. ADHD subtype: All/mixed subtypes (68.7% combined). 2. Age: 3. At risk population: 4. Comorbidities: 5. Diagnostic method: 6. Line of treatment: Mixed line (including drug naive) (55% previously treated with ADHD medication). 7. Severity:
Extra comments	68.7% combined ADHD subtype
Indirectness of population	No indirectness
Interventions	(n=111) Intervention 1: CNS stimulants - Lisdexamfetamine dimesylate. 4 week stepwise dose optimization period (visits 1-4) and 3 week dose maintenance period (visits 5-7), followed by 1 week washout (visit 8). Daily dose of 30, 50 or 70mg capsules. Patients initially received 30 mg/day. If an acceptable response was not achieved, dose adjustments were made in a stepwise manner at weekly intervals to higher doses. An acceptable response was defined as at least 30% reduction in ADHD-RS-IV total score from baseline and CGI-I rating of 1 (very much improved or 2 (much improved) with tolerable adverse effects. A reduction of one dose level was permitted if individuals experienced an intolerable adverse effect. Doses could not be modified after visit 3; patients unable to tolerate the drug were withdrawn from the study. Patients who achieved an acceptable response were maintained on their optimal dose for remainder of study (visits 4-7). Duration 7 weeks. Concurrent medication/care: Not stated Further details: 1. Dose: 2. Method of titration:
	(n=111) Intervention 2: CNS stimulants - Methylphenidate (including modified-release preparations). Daily dose of 18, 36 or 54mg4 week stepwise dose optimization period (visits 1-4) and 3 week dose maintenance

Study (subsidiary papers)	NCT00763971 trial: Coghill 2013 ¹⁶⁷ (Coghill 2014 ¹⁷¹ , Banaschewski 2013 ⁶¹ , Coghill 2014 ¹⁷⁰)
	period (visits 5-7), followed by 1 week washout (visit 8).Daily dose of 18, 36 or 54mg tablets. Patients initially received 30 mg/day .lf an acceptable response was not achieved, dose adjustments were made in a stepwise manner at weekly intervals to higher doses. An acceptable response was defined as at least 30% reduction in ADHD-RS-IV total score from baseline and CGI-I rating of 1 (very much improved or 2 (much improved) with tolerable adverse effects. A reduction of one dose level was permitted if individuals experienced an intolerable adverse effect .Doses could not be modified after visit 3; patients unable to tolerate the drug were withdrawn from the study. Patients who achieved an acceptable response were maintained on their optimal dose for remainder of study (visits 4-7). Duration 7 weeks. Concurrent medication/care: not stated Further details: 1. Dose: 2. Method of titration: (n=110) Intervention 3: No treatment - Placebo. Placebo. Duration 7 weeks. Concurrent medication/care: Not stated Further details: 1. Dose: 2. Method of titration:
Funding	Study funded by industry (Shire Development LLC)

RESULTS (NUMBERS ANALYSED) AND RISK OF BIAS FOR COMPARISON: LISDEXAMFETAMINE DIMESYLATE versus METHYLPHENIDATE (INCLUDING MODIFIED-RELEASE PREPARATIONS)

Protocol outcome 1: ADHD symptoms at <3- or >6-months

- Actual outcome: ADHD-RS-IV (Least square mean data-not mention of covariates adjusted for) investigator rated at 7 weeks; Group 1: mean -24.3 (SD 10.73); n=80, Group 2: mean -18.7 (SD 9.46); n=74; ADHD-RS-IV 0-54 Top=High is poor outcome

Risk of bias: All domain - High, Selection - Low, Blinding - Low, Incomplete outcome data - High, Outcome reporting - Low, Measurement - Low, Crossover - Low, Subgroups - Low; Indirectness of outcome: No indirectness; Baseline details: comparable for age, sex, race, BMI,ADHD scales at baseline, ADHD subtype, concomitant psychiatric diagnosis and previous ADHD medication; Group 1 Number missing: 33, Reason: 7 AEs, 6 non compliance, 9 refused further participation, 33 lack of efficacy (22 in MPH), 15 other; Group 2 Number missing: 38, Reason: AEs 4, non compliance 2, 4 refused further participation, 54 lack of efficacy, 4 other

- Actual outcome: Conners Parent rating scale-revised at 7 weeks; Group 1: mean -24.9 (SD 16.1); n=80, Group 2: mean -19.1 (SD 18.1); n=74; CPRS-R 0-81 Top=High is poor outcome

Risk of bias: All domain - High, Selection - Low, Blinding - Low, Incomplete outcome data - High, Outcome reporting - Low, Measurement - Low, Crossover - Low, Subgroups - Low; Indirectness of outcome: No indirectness; Baseline details: comparable for age,sex,race,BMI,ADHD sub-type,time since diagnosis, concomitant psychiatric disorder, previous history of ADHD medication and baseline ADHD scale scores; Group 1 Number missing: 33, Reason: 7 AEs, 6 non compliance, 9 refused further participation, 33 lack of efficacy (22 in MPH), 15 other; Group 2 Number missing: 38, Reason: AEs 4, non compliance 2, 4 refused further participation, 54 lack of efficacy, 4 other

- Actual outcome: CGI-I-possible responder criteria given in proportion for all comparisons at 7 weeks; Proportion; , Comments: Proportion (and CI) of

NCT00763971 trial: Coghill 2013¹⁶⁷ (Coghill 2014¹⁷¹, Banaschewski 2013⁶¹, Coghill 2014¹⁷⁰)

patients with rating of 1 (very much improved) or 2 (much improved) at end point. LDX 78% (70-86). OROS-MPH 61% (51-70)

LDX =75/104

OROS-MPH = 57/107

Placebo = 13/106

Number of responders in treatment naive subgroup

47/147

LDX 38/47

MPH 33/58

Placebo 10/55;

Risk of bias: All domain - High, Selection - Low, Blinding - High, Incomplete outcome data - Low, Outcome reporting - Low, Measurement - Low, Crossover - Low; Indirectness of outcome: No indirectness; Baseline details: comparable for age,sex,race,BMI,ADHD sub-type,time since diagnosis,concomitant psychiatric disorder, previous history of ADHD medication and baseline ADHD scale scores; Group 1 Number missing: 33, Reason: 7 AEs, 6 non compliance, 9 refused further participation, 33 lack of efficacy (22 in MPH), 15 other; Group 2 Number missing: 38, Reason: AEs 4, non compliance 2, 4 refused further participation, 54 lack of efficacy, 4 other

- Actual outcome: WFIRS-P total change scores (subscales are reported separately but too may outcomes to report) at 7 weeks; Risk of bias: All domain - High, Selection - Low, Blinding - Low, Incomplete outcome data - High, Outcome reporting - Low, Measurement - Low, Crossover - Low, Subgroups - Low; Indirectness of outcome: No indirectness; Baseline details: comparable for age, sex, race, BMI,ADHD scales at baseline, ADHD subtype, concomitant psychiatric diagnosis and previous ADHD medication; Group 1 Number missing: 33, Reason: 7 AEs, 6 non compliance, 9 refused further participation, 33 lack of efficacy (22 in MPH), 15 other; Group 2 Number missing: 38, Reason: AEs 4, non compliance 2, 4 refused further participation, 54 lack of efficacy, 4 other

Protocol outcome 2: Dropped out due to adverse events at <3- or >6-months

- Actual outcome: adverse event leading to discontinuation of drug at 7 weeks; Group 1: 5/80, Group 2: 2/72

Risk of bias: All domain - Low, Selection - Low, Blinding - Low, Incomplete outcome data - Low, Outcome reporting - Low, Measurement - Low, Crossover - Low, Subgroups - Low; Indirectness of outcome: No indirectness; Baseline details: comparable for age,sex,race,BMI,ADHD sub-type,time since diagnosis,concomitant psychiatric disorder, previous history of ADHD medication and baseline ADHD scale scores; Group 1 Number missing: 33, Reason: 7 AEs, 6 non compliance, 9 refused further participation, 33 lack of efficacy (22 in MPH), 15 other; Group 2 Number missing: 38, Reason: AEs 4, non compliance 2, 4 refused further participation, 54 lack of efficacy, 4 other

RESULTS (NUMBERS ANALYSED) AND RISK OF BIAS FOR COMPARISON: LISDEXAMFETAMINE DIMESYLATE versus PLACEBO

Protocol outcome 1: ADHD symptoms at <3- or >6-months

- Actual outcome: ADHD-RS-IV (Least square mean data-not mention of covariates adjusted for) at 7 weeks;

Risk of bias: All domain - Very high, Selection - Low, Blinding - Low, Incomplete outcome data - Very high, Outcome reporting - Low, Measurement - Low, Crossover - Low, Subgroups - Low; Indirectness of outcome: No indirectness; Baseline details: comparable for age,sex,race,BMI,ADHD sub-type,time since diagnosis,concomitant psychiatric disorder, previous history of ADHD medication and baseline ADHD scale scores75;13 Group 1 Number missing: 33, Reason: 7 AEs, 6 non compliance, 9 refused further participation, 33 lack of efficacy (22 in MPH), 15 other; Group 2 Number missing: 68, Reason:

NCT00763971 trial: Coghill 2013¹⁶⁷ (Coghill 2014¹⁷¹, Banaschewski 2013⁶¹, Coghill 2014¹⁷⁰)

AEs 4, non compliance 2, 4 refused further participation, 54 lack of efficacy, 4 other

- Actual outcome: Conners Parent rating scale-revised at 7 weeks; Group 1: mean -24.9 (SD 16.1); n=80, Group 2: mean -5 (SD 8.42); n=42; CPRS-R 0-81 Top=High is poor outcome

Risk of bias: All domain - Very high, Selection - Low, Blinding - Low, Incomplete outcome data - Very high, Outcome reporting - Low, Measurement - Low, Crossover - Low, Subgroups - Low; Indirectness of outcome: No indirectness; Baseline details: comparable for age,sex,race,BMI,ADHD sub-type,time since diagnosis,concomitant psychiatric disorder, previous history of ADHD medication and baseline ADHD scale scores; Group 1 Number missing: 33, Reason: 7 AEs, 6 non compliance, 9 refused further participation, 33 lack of efficacy (22 in MPH), 15 other; Group 2 Number missing: 68, Reason: AEs 4, non compliance 2, 4 refused further participation, 54 lack of efficacy, 4 other

- Actual outcome: WFIRS-P total change scores (subscales are reported separately but too may outcomes to report) at 7 weeks; Risk of bias: All domain - ; Indirectness of outcome: No indirectness

Protocol outcome 2: Dropped out due to adverse events at <3- or >6-months

- Actual outcome: adverse event leading to discontinuation of drug at 7 weeks; Group 1: 5/80, Group 2: 4/63

Risk of bias: All domain - Low, Selection - Low, Blinding - High, Incomplete outcome data - Low, Outcome reporting - Low, Measurement - Low, Crossover - Low, Subgroups - Low; Indirectness of outcome: No indirectness; Baseline details: comparable for age,sex,race,BMI,ADHD sub-type,time since diagnosis,concomitant psychiatric disorder, previous history of ADHD medication and baseline ADHD scale scores; Group 1 Number missing: 33, Reason: 7 AEs, 6 non compliance, 9 refused further participation, 33 lack of efficacy (22 in MPH), 15 other; Group 2 Number missing: 68, Reason: AEs 4, non compliance 2, 4 refused further participation, 54 lack of efficacy, 4 other

Protocol outcome 3: Academic outcomes (literacy and numeracy) at <3- or >6-months

- Actual outcome: CHIP-CE PRF academic achievement subscale at 7 weeks;

Risk of bias: All domain - Very high, Selection - Low, Blinding - Low, Incomplete outcome data - Very high, Outcome reporting - Low, Measurement - Low, Crossover - Low, Subgroups - Low; Indirectness of outcome: No indirectness; Baseline details: comparable for age, sex, race, BMI,ADHD scales at baseline, ADHD subtype, concomitant psychiatric diagnosis and previous ADHD medication; Group 1 Number missing: 33, Reason: 7 AEs, 6 non compliance, 9 refused further participation, 33 lack of efficacy (22 in MPH), 15 other; Group 2 Number missing: 60, Reason: AEs 4, non compliance 2, 4 refused further participation, 54 lack of efficacy, 4 other

RESULTS (NUMBERS ANALYSED) AND RISK OF BIAS FOR COMPARISON: METHYLPHENIDATE (INCLUDING MODIFIED-RELEASE PREPARATIONS) versus PLACEBO

Protocol outcome 1: ADHD symptoms at <3- or >6-months

- Actual outcome: ADHD-RS-IV (Least square mean data-not mention of covariates adjusted for) at 7 weeks; Group 1: mean -18.7 (SD 9.46); n=74, Group 2: mean -5.7 (SD 7.13); n=42

Risk of bias: All domain - Very high, Selection - Low, Blinding - Low, Incomplete outcome data - Very high, Outcome reporting - Low, Measurement - Low, Crossover - Low, Subgroups - Low; Indirectness of outcome: No indirectness; Baseline details: comparable for age,sex,race,BMI,ADHD sub-type,time since diagnosis,concomitant psychiatric disorder, previous history of ADHD medication and baseline ADHD scale scores; Group 1 Number missing: 38, Reason: 7 AEs, 6 non compliance, 9 refused further participation, 33 lack of efficacy (22 in MPH), 15 other; Group 2 Number missing: 68, Reason: AEs 4,

NCT00763971 trial: Coghill 2013¹⁶⁷ (Coghill 2014¹⁷¹, Banaschewski 2013⁶¹, Coghill 2014¹⁷⁰)

non compliance 2, 4 refused further participation, 54 lack of efficacy, 4 other

- Actual outcome: Conners Parent rating scale-revised at 7 weeks; Group 1: mean -19.1 (SD 18.1); n=74, Group 2: mean -5 (SD 8.42); n=42 Risk of bias: All domain - Very high, Selection - Low, Blinding - Low, Incomplete outcome data - Very high, Outcome reporting - Low, Measurement - Low, Crossover - Low, Subgroups - Low; Indirectness of outcome: No indirectness; Baseline details: comparable for age,sex,race,BMI,ADHD sub-type,time since diagnosis,concomitant psychiatric disorder, previous history of ADHD medication and baseline ADHD scale scores; Group 1 Number missing: 38, Reason: 7 AEs, 6 non compliance, 9 refused further participation, 33 lack of efficacy (22 in MPH), 15 other; Group 2 Number missing: 68, Reason: AEs 4, non compliance 2, 4 refused further participation, 54 lack of efficacy, 4 other

Protocol outcome 2: Dropped out due to adverse events at <3- or >6-months

- Actual outcome: adverse event leading to discontinuation of drug at 7 weeks; Group 1: 2/72, Group 2: 4/63

Risk of bias: All domain - Low, Selection - Low, Blinding - Low, Incomplete outcome data - Low, Outcome reporting - Low, Measurement - Low, Crossover - Low, Subgroups - Low; Indirectness of outcome: No indirectness; Baseline details: comparable for age,sex,race,BMI,ADHD sub-type,time since diagnosis,concomitant psychiatric disorder, previous history of ADHD medication and baseline ADHD scale scores; Group 1 Number missing: 38, Reason: 7 AEs, 6 non compliance, 9 refused further participation, 33 lack of efficacy (22 in MPH), 15 other; Group 2 Number missing: 68, Reason: AEs 4, non compliance 2, 4 refused further participation, 54 lack of efficacy, 4 other

Protocol outcome 3: Academic outcomes (literacy and numeracy) at <3- or >6-months

- Actual outcome: CHIP-CE PRF academic achievement subscale at 7 weeks;

Risk of bias: All domain - Very high, Selection - Low, Blinding - Low, Incomplete outcome data - Very high, Outcome reporting - Low, Measurement - Low, Crossover - Low, Subgroups - Low; Indirectness of outcome: No indirectness; Baseline details: comparable for age,sex,race,BMI,ADHD sub-type,time since diagnosis,concomitant psychiatric disorder, previous history of ADHD medication and baseline ADHD scale scores; Group 1 Number missing: 33, Reason: 7 AEs, 6 non compliance, 9 refused further participation, 33 lack of efficacy (22 in MPH), 15 other; Group 2 Number missing: 68, Reason: AEs 4, non compliance 2, 4 refused further participation, 54 lack of efficacy, 4 other

Study	Conners 1980 ¹⁷⁸
Study type	RCT (Patient randomised; Parallel)
Number of studies (number of participants)	1 (n=60)
Countries and setting	Conducted in USA; Setting: Not reported
Line of therapy	Unclear
Duration of study	Intervention time: 8 weeks

Study	Conners 1980 ¹⁷⁸
Method of assessment of guideline condition	Adequate method of assessment/diagnosis: Physician diagnosed hyperkinesis
Stratum	Children (up to 18 years)
Subgroup analysis within study	Not applicable
Inclusion criteria	1) Aged between six years and zero months and eleven years and nine months 2) Verbal, performance, or full scale IQ of Wechsler's Intelligence scale for Children (WISC) was 80 or above 3) Physician diagnosed hyperkinesis due to minimal brain dysfunction 4) Visual and auditory acuity was sufficient for normal learning process (i.e. 20/50 acuity in one eye, and no bilateral hearing loss greater than 20 dB 5) Family was stable 6) No obsessive, compulsive or phobic behaviour was exhibited by the child 7) The child had normal laboratory values in relation to the established paediatric norms for the laboratory used 8)There was no current medical illness or medical history that contraindicated prescribed drug therapy 9) All prior therapy for hyperkinesis was discontinued for a minimum of eight days prior to beginning administration of study medication. 10) There was no demonstrable or suspected need for anti-seizure medications 11) No concurrent therapy referable to a chronic illness was being used 12) Current ratings on parent and school report showed moderate to severe symptoms of restlessness, inattentiveness, impulsivity, emotional lability, and distractibility 13) Family physician or paediatrician consented to participation
Exclusion criteria	Patients receiving phenothiazines within the previous six months were not admitted into the study.
Recruitment/selection of patients	Not reported
Age, gender and ethnicity	Age - Range: 6-11. Gender (M:F): 57:3. Ethnicity: White (59),Black (1)
Further population details	1. ADHD subtype: Not applicable / Not stated / Unclear 2. Age: Children (6-12 years) 3. At risk population: General population 4. Comorbidities: Not applicable / Not stated / Unclear 5. Diagnostic method: Not applicable / Not stated / Unclear (Physician diagnosed hyperkinesis). 6. Line of treatment: Not applicable / Not stated / Unclear 7. Severity: Not applicable / Not stated / Unclear
Indirectness of population	No indirectness
Interventions	(n=20) Intervention 1: CNS stimulants - Methylphenidate (including modified-release preparations). Mean dose 22 mg/day. Methylphenidate was increased in 5mg steps from an initial dosage of 10 mg/day to a maximum of 60 mg/day. Duration 8 weeks. Concurrent medication/care: No concurrent therapy was permitted in the study Further details: 1. Dose: Not applicable / Not stated / Unclear 2. Method of titration: Titrated to optimum dose (n=21) Intervention 2: No treatment - Placebo. Placebo tablets were given in morning and afternoon bottles identical to the active medication. Duration 8 weeks. Concurrent medication/care: No concurrent therapy was permitted in the study Further details: 1. Dose: Not applicable / Not stated / Unclear 2. Method of titration: Not applicable / Not

Study	Conners 1980 ¹⁷⁸
	stated / Unclear
Funding	Academic or government funding (The study was supported by a grant from the National Institute of Mental Health Psychopharmacology branch)
PREPARATIONS) versus PLACEBO Protocol outcome 1: ADHD symptoms at <3 - Actual outcome for Children (up to 18 year Indirectness of outcome: No indirectness	ISK OF BIAS FOR COMPARISON: METHYLPHENIDATE (INCLUDING MODIFIED-RELEASE - or >6-months s): Conners Parent Questionnaire at 8 weeks; Group 1: mean 0.46 (SD 0.23); n=19, Risk of bias: Low; s): Conners Teacher Questionnaire at 8 weeks; Group 1: mean 1.28 (SD 0.67); n=19, Risk of bias: Low;
Protocol outcomes not reported by the study	Quality of life at <3- or >6-months; CGI at <3- or >6-months; Behavioural outcomes at <3- or >6-months; Serious adverse events at All; Dropped out due to adverse events at <3- or >6-months; Risky behaviour at <3- or >6-months; Employment at >6-months; Academic outcomes (literacy and numeracy) at <3- or >6-months; Emotional dysregulation at <3- or >6-months
Risk of bias details	Low risk of bias

Study	Conners 1996 ¹⁷⁷
Study type	RCT (Patient randomised; Parallel)
Number of studies (number of participants)	1 (n=109)
Countries and setting	Conducted in USA; Setting: Not reported
Line of therapy	Unclear
Duration of study	Intervention time: 6 weeks
Method of assessment of guideline condition	Adequate method of assessment/diagnosis: physician diagnosis, based on history and examination
Stratum	Children (up to 18 years)
Subgroup analysis within study	Not applicable

Study	Conners 1996 ¹⁷⁷
Inclusion criteria	1) A score of moderate illness severity on the Child Diagnostic Scale; 2) a physician diagnosis of ADDH, based on history and examination; 3) occurrence of mean parent and teacher scores of at least 1.5 on the Conners Parent Questionnaire Hyperactive-Immature or Conduct Disorder factors, and the Hyperactive or Conduct Disorder factors from the Conners Teacher Questionnaire and 4) in good physical health and without evidence of laboratory, EEG or ECG abnormalities.
Exclusion criteria	1) WISC-R IQ <70; 2) body weight <20kg; 3) girls who had passed menarche; 4) known hypersensitivity to psychotropic medication; and 5) history or presence of seizure or tic disorders.
Recruitment/selection of patients	Subjects were recruited from university based outpatient psychiatry clinics, and at one site subjects were recruited from child psychiatric inpatient admissions. All sites also placed local advertisements
Age, gender and ethnicity	Age - Range: 6-12. Gender (M:F): Not reported. Ethnicity: Not reported
Further population details	1. ADHD subtype: Not applicable / Not stated / Unclear 2. Age: Children (6-12 years) 3. At risk population: General population 4. Comorbidities: Not applicable / Not stated / Unclear 5. Diagnostic method: Not applicable / Not stated / Unclear 6. Line of treatment: Mixed line (including drug naive) 7. Severity: Not applicable / Not stated / Unclear
Indirectness of population	No indirectness
Interventions	(n=72) Intervention 1: Bupropion. All treatment-phase medications were administered twice daily at 7am and 7pm. Dosage was escalated from 3mg/kg of body weight from day 1 to day 3 to 6mg/kg from day 15 to day 28. A maximum daily dose of 150mg/day was established for the lowest weight range (20 to 30kg), 200mg/day for the middle range (31 to 40kg), and 250 mg/day for the heaviest range (>40 kg). Duration 4 weeks. Concurrent medication/care: All subjects had to be free of psychotropic medication for a minimum of 14 days prior to study entry Further details: 1. Dose: Not applicable / Not stated / Unclear 2. Method of titration: Titrated to optimum dose (n=37) Intervention 2: No treatment - Placebo. Subjects were given matching placebo tablets. Duration 4 weeks. Concurrent medication/care: All subjects had to be free of psychotropic medication for a minimum of 14 days prior to study entry Further details: 1. Dose: Not applicable / Not stated / Unclear 2. Method of titration: Not applicable / Not stated / Unclear
Funding	Academic or government funding (Partially supported by Career Science Award from the NIMH to Dr Conners)
RESULTS (NUMBERS ANALYSED) AN	ND RISK OF BIAS FOR COMPARISON: BUPROPION versus PLACEBO

Study	Conners 1996 ¹⁷⁷
bias: High; Indirectness of outcome: No indi - Actual outcome for Children (up to 18 year bias: High; Indirectness of outcome: No indi Protocol outcome 2: Dropped out due to adv	s): Conners Abbreviated Parent Questionnaire at 4 weeks; Group 1: mean 13.81 (SD 6.83); n=62, Risk of rectness (s): Conners Abbreviated Teacher Questionnaire at 4 weeks; Group 1: mean 14.67 (SD 6.97); n=54, Risk of rectness
Protocol outcomes not reported by the study	Quality of life at <3- or >6-months; CGI at <3- or >6-months; Behavioural outcomes at <3- or >6-months; Serious adverse events at All; Risky behaviour at <3- or >6-months; Employment at >6-months; Academic outcomes (literacy and numeracy) at <3- or >6-months; Emotional dysregulation at <3- or >6-months
Risk of bias details	Protocol outcome 1: High risk of bias Protocol outcome 2: Low risk of bias
	FTOLOCOL DULCOTTE 2. LOW TISK OF DIAS

Study	Connor 2010 ¹⁸¹
Study type	RCT (Patient randomised; Parallel)
Number of studies (number of participants)	1 (n=217)
Countries and setting	Conducted in USA; Setting: 33 sites in the United States
Line of therapy	Unclear
Duration of study	Intervention time: 8 weeks
Method of assessment of guideline condition	Adequate method of assessment/diagnosis: DSM-IV diagnosis of ADHD based on a detained psychiatric evaluation using the Kiddie Schedule for Affective Disorders and Schizophrenia
Stratum	Children (up to 18 years)
Subgroup analysis within study	Not applicable
Inclusion criteria	A baseline score of 24 or more on the ADHD-RS-IV and a baseline score of 14 or more for males and 12 or more for females on the oppositional subscale of CPRS-R:L
Exclusion criteria	Any current co-morbid psychiatric diagnosis (except ODD, dysthymia or simple phobias), weight <55 lb (<25 kg), pre-existing cardiovascular complications, or current use of medications that affect the CNS, blood pressure or heart rate (except for ADH therapies, which were discontinued during the washout period)

Study	Connor 2010 ¹⁸¹
Recruitment/selection of patients	Not reported
Age, gender and ethnicity	Age - Range: 6-12. Gender (M:F): Male 68.7%, Female 31.3%. Ethnicity: White (66.4%), Black or African-American (22.4%), Hawaiian or other Pacific Islander (0.5%), American Indian or Alaska Native (2.8%), Other (7.9%)
Further population details	1. ADHD subtype: All/mixed subtypes (Inattentive (12.6%), Hyperactive (3.3%), Combined (84.1%)). 2. Age: Children (6-12 years) 3. At risk population: General population 4. Comorbidities: Not applicable / Not stated / Unclear 5. Diagnostic method: DSM 6. Line of treatment: Not applicable / Not stated / Unclear 7. Severity: Not applicable / Not stated / Unclear (Baseline scores of 24 or more on the ADHD-RS-IV and 14 or more for males and 12 or more for females on the CPRS-R:L).
Indirectness of population	No indirectness
Interventions	(n=138) Intervention 1: Guanfacine. Guanfacine modified release, the dose was increased in 1mg/week increments (to a maximum of 4mg/day) based on tolerance. Following this, subjects' doses were maintained at their optimal level for 3 weeks although a dose reduction of 1mg/day was allowed, if necessary, for tolerability reasons. Duration 8 weeks. Concurrent medication/care: After screening, subjects underwent a washout period that ranged from 3 days to 5 weeks during which all ADHD and other psychoactive medications were discontinued. Further details: 1. Dose: Not applicable / Not stated / Unclear 2. Method of titration: Titrated to optimum dose (n=79) Intervention 2: No treatment - Placebo. Subjects had a matching dose optimisation period for five weeks. Duration 8 weeks. Concurrent medication/care: After screening, subjects underwent a washout period that ranged from 3 days to 5 weeks during which all ADHD and other psychoactive medications were discontinued. Further details: 1. Dose: Not applicable / Not stated / Unclear 2. Method of titration: Not applicable / Not stated / Unclear
Funding	Study funded by industry (Funded by Shire Devellopment Inc)

RESULTS (NUMBERS ANALYSED) AND RISK OF BIAS FOR COMPARISON: GUANFACINE versus PLACEBO

Protocol outcome 1: ADHD symptoms at <3- or >6-months

- Actual outcome for Children (up to 18 years): ADHD-RS at 8 weeks; Group 1: mean -23.8 (SD 9.90125); n=109, Group 2: mean -11.5 (SD 9.90125); n=48; ADHD-RS 0-54 Top=High is poor outcome; Risk of bias: Very high; Indirectness of outcome: No indirectness

Protocol outcome 2: Dropped out due to adverse events at <3- or >6-months

- Actual outcome for Children (up to 18 years): Discontinued due to adverse events at 8 weeks; Group 1: 14/138, Group 2: 1/79; Risk of bias: Low;

Study	Connor 2010 ¹⁸¹
Indirectness of outcome: No indirectness	
Protocol outcomes not reported by the study	Quality of life at <3- or >6-months; CGI at <3- or >6-months; Behavioural outcomes at <3- or >6-months; Serious adverse events at All; Risky behaviour at <3- or >6-months; Employment at >6-months; Academic outcomes (literacy and numeracy) at <3- or >6-months; Emotional dysregulation at <3- or >6-months
Risk of bias details	Protocol outcome 1: Very high due to attrition and outcome reporting Protocol outcome 2: Low

Study	Davari-Ashtiani 2010 ¹⁹⁸
Study type	RCT (Patient randomised; Parallel)
Number of studies (number of participants)	(n=34)
Countries and setting	Conducted in Iran; Setting: Child and adolescent psychiatric outpatient clinic of Imam-Hossein Hospital (Tehran, Iran)
Line of therapy	1st line
Duration of study	Intervention time: 6 weeks
Method of assessment of guideline condition	Adequate method of assessment/diagnosis: DSM-IV-TR
Stratum	Children
Subgroup analysis within study	Not applicable
Inclusion criteria	Met DSM-IV-TR diagnostic criteria for ADHD
Exclusion criteria	(1) Evidence of an intellectual disability or a major psychiatric problem other than oppositional defiant disorder or conduct disorder (2) medical conditions that would preclude the safe use of methylphenidate or buspirone.
Age, gender and ethnicity	Age - Range: 6-12 years. Gender (M:F): 67% male, 33% female. Ethnicity: not specified
Further population details	1. ADHD subtype: Combined (All children diagnosed with combined subtype). 2. Age: Children (6-12 years) (Children aged 6-12 years (mean age = 8.5 years)). 3. At risk population: Not applicable / Not stated / Unclear (Not stated). 4. Comorbidities: Not applicable / Not stated / Unclear (Not stated. Most comorbidities excluded with the exception of ODD or CD (proportion of participants with ODD or CD not reported)). 5. Diagnostic method: DSM (DSM-IV-TR). 6. Line of treatment: 1st line (drug naive) (Al children newly diagnosed and had never received treatment for ADHD). 7. Severity: Not applicable / Not stated / Unclear (Medication titrated to optimal effect, up to 60mg/day for methylphenidate and 45mg/day for buspirone).

Study	Davari-Ashtiani 2010 ¹⁹⁸
Indirectness of population	No indirectness
Interventions	(n=16) Intervention 1: CNS stimulants - Methylphenidate (including modified-release preparations). Dose initiated at 0.5 mg/kg/day, and then adjusted to the optimal dosage based on the regular reports provided by the teachers and parents. The maximum dose was 60 mg/day. Duration 6 weeks. Concurrent medication/care: Not stated Further details: 1. Dose: Not applicable / Not stated / Unclear (Not specified. Maximum dose = 60 mg/day). 2. Method of titration: Titrated to optimum dose (Titrated to optimum dose). (n=18) Intervention 2: No treatment - Standard treatment. Dose initiated at 0.5 mg/kg/day, and then adjusted to the optimal dosage based on the regular reports provided by the teachers and parents. The maximum dose was 45 mg/day. Duration 6 weeks. Concurrent medication/care: Not reported Further details: 1. Dose: Not applicable / Not stated / Unclear (Not specified. Maximum dose = 45 mg/day). 2. Method of titration: Titrated to optimum dose (Titrated to optimum dose).
Funding	Academic or government funding (Behavioural Sciences Research Center of Shahid Beheshti University of Medical Sciences (Tehran, Iran))

RESULTS (NUMBERS ANALYSED) AND RISK OF BIAS FOR COMPARISON: BUSPIRONE versus METHYLPHENIDATE

Protocol outcome 1: ADHD symptoms at <3- or >6-months

- Actual outcome for Children (up to 18 years): >/=30% reduction in scores on the ADHD-RS (parent rated) at 6 weeks; Group 1: 14/18, Group 2: 14/16; Risk of bias: High; Indirectness of outcome: No indirectness

Protocol outcome 2: Serious adverse events at All

- Actual outcome for Children (up to 18 years): Serious adverse events (no description) at 6 weeks; Group 1: 0/18, Group 2: 0/16; Risk of bias: Very high; Indirectness of outcome: No indirectness

Protocol outcome 3: Dropped out due to adverse events at <3- or >6-months

- Actual outcome for Children (up to 18 years): Discontinuation due to side effects at 6 weeks; Group 1: 1/18, Group 2: 0/16; Risk of bias: high; Indirectness of outcome: No indirectness

Protocol outcomes not reported by the study	Quality of life at <3- or >6-months; CGI at <3- or >6-months; Behavioural outcomes at <3- or >6-months; Risky behaviour at <3- or >6-months; Employment at >6-months; Academic outcomes (literacy and numeracy) at <3- or >6-months; Emotional dysregulation at <3- or >6-months
Risk of bias details	Protocol outcome 1 (ADHD symptoms): high risk of attrition bias

Study	Davari-Ashtiani 2010 ¹⁹⁸
	Protocol outcome 2 (serious adverse events): very high risk of bias due to (1) high risk of attrition bias, and (2) high risk of measurement bias (outcome not adequately defined) Protocol outcome 3 (drop out due to adverse events): low risk of bias

Study	De Jong 2009 ²⁰⁰
Study type	RCT (Patient randomised; Crossover: 2 week washout)
Number of studies (number of participants)	(n=36)
Countries and setting	Conducted in Belgium, Netherlands; Setting: Outpatient clinics in the Netherlands and Belgium
Line of therapy	Unclear
Duration of study	Intervention time: 4 weeks (each arm)
Method of assessment of guideline condition	Adequate method of assessment/diagnosis: DSM-IV
Stratum	Children (up to 18 years)
Subgroup analysis within study	Not applicable
Inclusion criteria	Clinical diagnosis of ADHD if DBD scores fell at least in the subclinical range (above the 90th percentile) and ADHD- combined type criteria were met on the PDISC-IV
Exclusion criteria	(1) obsessive compulsive disorder, tic disorder, depression, or conduct disorder (2) raw score of 40 or higher on the CDRS scale (3) prior or current diagnosis of pervasive developmental disorder, anxiety disorder, post-traumatic stress disorder, and neurological disorders such as epilepsy, as assessed by clinicians (4) sever arithmetic deficits excluded (defined by a delay greater than 20 school months on the Speeded Arithmetic Test, and a score below the 3rd percentile on the Cognitive Subscales for Arithmetic. (5) IQ below 80 excluded (on WISC-III).
Recruitment/selection of patients	April 2005 to December 2007
Age, gender and ethnicity	Age - Range: 8 to 12 years. Gender (M:F): 29:17. Ethnicity: Not specified
Further population details	1. ADHD subtype: Combined 2. Age: Children (6-12 years) 3. At risk population: General population 4. Comorbidities: Not applicable / Not stated / Unclear 5. Diagnostic method: DSM 6. Line of treatment: Not applicable / Not stated / Unclear (Inclear line. 11 in the ADHD group and 4 in the ADHD + reading disorder group had previously received methylphenidate). 7. Severity: Not applicable / Not stated / Unclear
Extra comments	Combined ADHD type only. ADHD condition and ADHD and reading disorder condition.
Indirectness of population	No indirectness

Study	De Jong 2009 ²⁰⁰
Interventions	(n=20) Intervention 1: CNS stimulants - Atomoxetine. Dose was based on a child's weight and was initiated at approximately 0.6mg/kg per day for the first 7 days. The dose for the next 21 days was 1.2mg/kg per day. Mean dose (SD) = 1.11 (0.12) mg/kg per day. Administered once daily in the morning or twice daily when children were unable to tolerate a single dose. Unused pills were returned to assess compliance. If more than 2 consecutive days of full doses of medication or failing to take at least 80% of medication, patients were excluded. 2 week washout between conditions. Duration 4 weeks. Concurrent medication/care: Not specified Further details: 1. Dose: 2. Method of titration: (n=20) Intervention 2: No treatment - Placebo. Duration 4 weeks. Concurrent medication/care: Not specified Further details: 1. Dose: 2. Method of titration: (n=16) Intervention 3: CNS stimulants - Atomoxetine. Dose was based on a child's weight and was initiated at approximately 0.6mg/kg per day for the first 7 days. The dose for the next 21 days was 1.2mg/kg per day. Mean dose (SD) = 1.11 (0.12) mg/kg per day. Administered once daily in the morning or twice daily when children were unable to tolerate a single dose. Unused pills were returned to assess compliance. If more than 2 consecutive days of full doses of medication or failing to take at least 80% of medication, patients were excluded. 2 week washout between conditions. Duration 4 weeks. Concurrent medication/care: not specified Further details: 1. Dose: 2. Method of titration: (n=16) Intervention 4: No treatment - Placebo. Placebo. Duration 4 weeks. Concurrent medication/care: not specified Further details: 1. Dose: 2. Method of titration:
Funding	Principal author funded by industry (Eli Lilly and Company)

RESULTS (NUMBERS ANALYSED) AND RISK OF BIAS FOR COMPARISON: ATOMOXETINE (ADHD AND READING DISORDER) versus PLACEBO (ADHD AND READING DISORDER)

- Actual outcome for Children (up to 18 years): CGI-S (final values) adjusted for baseline at 4 weeks; Group 1: mean 3.65 (SD 0.94); n=20, Group 2: mean 4.34 (SD 0.89); n=20; CGI-S 1-7 Top=High is poor outcome; Risk of bias: Very high; Indirectness of outcome: No indirectness
- Actual outcome for Children (up to 18 years): ADHD-RS-IV Total score (final values) adjusted for baseline at 4 weeks; Group 1: mean 22.44 (SD 10.64); n=20, Risk of bias: Very high; Indirectness of outcome: No indirectness
- Actual outcome for Children (up to 18 years): ADHD-RS-IV inattention subscale (final values) at 4 weeks; Group 1: mean 12.25 (SD 5.46); n=20, Group

© NICE

Study De Jong 2009²⁰⁰

2: mean 18.28 (SD 4.87); n=20; ADHD RS IV SUBSCALE 0-27 Top=High is poor outcome; Risk of bias: Very high; Indirectness of outcome: -- Actual outcome for Children (up to 18 years): ADHD-RS-IV hyperactivity-impulsivity subscale (final values) at 4 weeks; Group 1: mean 10.32 (SD 5.68); n=20, Group 2: mean 17.03 (SD 5.01); n=20; ADHD-RS-IV SUBSCALE 0-27 Top=High is poor outcome; Risk of bias: Very high; Indirectness of outcome: --

- Actual outcome for Children (up to 18 years): CGI-I (final values) adjusted for baseline at 4 weeks; Group 1: mean 2.98 (SD 1.07); n=20, Risk of bias: Very high; Indirectness of outcome: No indirectness

RESULTS (NUMBERS ANALYSED) AND RISK OF BIAS FOR COMPARISON: ATOMOXETINE (ADHD ONLY) versus PLACEBO (ADHD ONLY)

- Actual outcome for Children (up to 18 years): ADHD-RS-IV Total score (final values) adjusted for baseline at 4 weeks; Group 1: mean 30.86 (SD 8.56); n=16, Group 2: mean 35.2 (SD 7.12); n=16; ADHD-RS-IV 0-54 Top=High is poor outcome; Risk of bias: Very high; Indirectness of outcome: No indirectness
- Actual outcome for Children (up to 18 years): ADHD-RS-IV inattention subscale (final values) adjusted for baseline at 4 weeks; Group 1: mean 15.27 (SD 4.36); n=16, Group 2: mean 17.82 (SD 3.72); n=16; ADHD RS IV subscale 0-27 Top=High is poor outcome; Risk of bias: Very high; Indirectness of outcome: No indirectness
- Actual outcome for Children (up to 18 years): ADHD-RS-IV hyperactivity-impulsivity subscale (final values) adjusted for baseline at 4 weeks; Group 1: mean 15.51 (SD 4.56); n=16, Group 2: mean 17.24 (SD 3.84); n=16; ADHD RS IV SUBSCALE 0-27 Top=High is poor outcome; Risk of bias: Very high; Indirectness of outcome: No indirectness
- Actual outcome for Children (up to 18 years): CGI-I (final values) adjusted for baseline at 4 weeks; Group 1: mean 3.69 (SD 0.96); n=16, Group 2: mean 3.7 (SD 0.92); n=16; CGI-I 1-7 Top=High is poor outcome; Risk of bias: Very high; Indirectness of outcome: No indirectness
- Actual outcome for Children (up to 18 years): CGI-S (final values) adjusted for baseline at 4 weeks; Group 1: mean 4.05 (SD 0.84); n=16, Group 2: mean 3.73 (SD 0.76); n=16; CGI-S 1-7 Top=High is poor outcome; Risk of bias: Very high; Indirectness of outcome: No indirectness

Protocol outcomes not reported by the study	Quality of life at <3- or >6-months; CGI at <3- or >6-months; Behavioural outcomes at <3- or >6-months; Serious adverse events at All; Dropped out due to adverse events at <3- or >6-months; Risky behaviour at <3- or >6-months; Employment at >6-months; Academic outcomes (literacy and numeracy) at <3- or >6-months; Emotional dysregulation at <3- or >6-months
Risk of bias details	Very high risk of bias due to (1) estimated attrition bias (2) high rate of attrition bias

Study	Dell'agnello 2009 ²⁰²
Study type	RCT (Patient randomised; Parallel)
Number of studies (number of participants)	1 (n=156)
Countries and setting	Conducted in Italy; Setting: Not stated

Study	Dell'agnello 2009 ²⁰²
Line of therapy	Unclear
Duration of study	Intervention time: 8 weeks
Method of assessment of guideline condition	Adequate method of assessment/diagnosis: DSM-IV
Stratum	Children
Subgroup analysis within study	Not applicable
Inclusion criteria	(1) All patients took part in an open-label, parent support phase. During this 6-week phase, parents received weekly standardised series of advice on the management of the behaviour problems of their children from psychologists. If patients did not have an improvement in CGI-S score of 2 or more, and at least a 30% decrease in the ADHD subscale score of investigator-rated SNAP-IV, they were randomised to the double blind phase (2) patients were required to have a score of at least 1.5 SD above the age norm for the ADHD subscale of the SNAP-IV, a CGI-S score of > 4 at both baseline and screening, a SNAP-IV ODD subscale score of at least 15, and a normal intelligence i.e. a score of >70 on an IQ test
Exclusion criteria	(1) Body weight <20 kg (2) history of bipolar disorder, psychosis, or seizure (other than febrile seizures) or past/concomitant intake of anticonvulsants for seizure control (3) risk of suicide (4) history of drug allergies (5) clinically significant cardiovascular disease (including hypertension) (6) patients taking antipsychotics, antidepressants, anticonvulsants, anorexics, anticoagulant (7) formal individual or family psychotherapy
Recruitment/selection of patients	Not specified
Age, gender and ethnicity	Age - Mean (SD): 9.9 years, Range: 6-15 years. Gender (M:F): 127:10. Ethnicity: Not specified
Further population details	1. ADHD subtype: All/mixed subtypes (89% combined). 2. Age: Mixed (Children and young people 6-15 years). 3. At risk population: Not applicable / Not stated / Unclear (Not stated). 4. Comorbidities: ODD (All participants diagnosed with ODD (DSM-IV)). 5. Diagnostic method: DSM (DSM-IV). 6. Line of treatment: Mixed line (including drug naive) (20% of the atomoxetine group and 12.5% of the placebo group had used previous drug therapy). 7. Severity: Not applicable / Not stated / Unclear (SNAP-IV score >1.5SD above norms for age and gender; CGI-S >/=4).
Extra comments	Combined ADHD subtype=89%. Only 2 patients were excluded due to having a satisfactory response in the open label phase. However during this phase (before randomisation) 15 others dropped out due to subject/physician/sponsor/caregiver decisions and entry criteria exclusion.
Indirectness of population	Serious indirectness: 20% of the atomoxetine group and 12.5% of the placebo group had used previous drug therapy
Interventions	(n=105) Intervention 1: CNS stimulants - Atomoxetine. Once daily, morning administration. Patients were titrated over 7 days from 0.5 mg/kg/day to the target dose of 1.2 mg/kg/day. Duration 8 weeks. Concurrent medication/care: Not specified.

Study	Dell'agnello 2009 ²⁰²
	Further details: 1. Dose: 2. Method of titration:
	(n=32) Intervention 2: No treatment - Placebo. Duration 8 weeks. Concurrent medication/care: antipsychotics, Further details: 1. Dose: 2. Method of titration:
Funding	Study funded by industry (Eli Lilly and Company)

RESULTS (NUMBERS ANALYSED) AND RISK OF BIAS FOR COMPARISON: ATOMOXETINE GROUP versus PLACEBO GROUP

Protocol outcome 1: ADHD symptoms at <3- or >6-months

- Actual outcome for Children (up to 18 years): ADHD subscale score of the SNAP-IV at 8 weeks; Group 1: mean -8.1 (SD 9.2); n=100, Group 2: mean -2 (SD 4.7); n=32; Risk of bias: High; Indirectness of outcome: No indirectness
- Actual outcome for Children (up to 18 years): Conners Parent Rating Scale-revised: Short Form (CPRS-R:S) ADHD index at 8 weeks; Group 1: mean 23.1 (SD 7.1); n=100, Group 2: mean 28.3 (SD 5.6); n=32; Risk of bias: High; Indirectness of outcome: No indirectness
- Actual outcome for Children (up to 18 years): Conners Teacher Rating Scale-revised: Short Form (CPRS-T:S) ADHD index at 8 weeks; Group 1: mean 21.8 (SD 8.9); n=100, Group 2: mean 28.4 (SD 6.1); n=32; Risk of bias: High; Indirectness of outcome: No indirectness
- Actual outcome for Children (up to 18 years): CGI-S (used to measure severity of symptoms) at 8 weeks; Group 1: mean 4.5 (SD 1); n=100, Group 2: mean 5.2 (SD 1); n=32; CGI-S 0-7 Top=High is poor outcome; Risk of bias: High; Indirectness of outcome: No indirectness
- Actual outcome for Children (up to 18 years): ODD subscale score of the SNAP-IV at 8 weeks; Group 1: mean -2.7 (SD 4.1); n=100, Group 2: mean -0.3 (SD 2.6); n=32; SNAP-IV 0-54 or 0-18 Top=High is poor outcome; Risk of bias: High; Indirectness of outcome: No indirectness

Protocol outcome 2: Dropped out due to adverse events at <3- or >6-months

- Actual outcome for Children (up to 18 years): Drop out due to adverse events at 8 weeks; Group 1: 3/105, Group 2: 0/32; Risk of bias: High; Indirectness of outcome: No indirectness

Protocol outcomes not reported by the study	Quality of life at <3- or >6-months; CGI at <3- or >6-months; Behavioural outcomes at <3- or >6-months; Serious adverse events at All; Risky behaviour at <3- or >6-months; Employment at >6-months; Academic outcomes (literacy and numeracy) at <3- or >6-months; Emotional dysregulation at <3- or >6-months
Risk of bias details	All outcomes: high risk of bias due to pre-randomisation administration of an intervention to select patients.

Study (subsidiary papers)	Dittmann 2011 ²⁰⁸ (Wehmeier 2011 ⁶⁵⁶)
Study type	RCT (Patient randomised; Parallel)
Number of studies (number of participants)	1 (n=181)

Study (subsidiary papers)	Dittmann 2011 ²⁰⁸ (Wehmeier 2011 ⁶⁵⁶)
Countries and setting	Conducted in Germany; Setting: outpatients from 20 child and adolescent psychiatric and paediatric practices and hospitals throughout Germany
Line of therapy	Unclear
Duration of study	Intervention time: 9 weeks
Method of assessment of guideline condition	Adequate method of assessment/diagnosis: DSM-IV-TR and DISYPS-KJ
Stratum	Overall
Subgroup analysis within study	Not applicable
Inclusion criteria	Comorbid ODD (only criteria A - C of DSM-IV-TR) or conduct disorder (DSM-IV-TR). If participants had started psychotherapy before study started they were included.
Exclusion criteria	Following all excluded: history of bipolar disorder (I or II), psychosis, pervasive developmental disorder or seizure disorder. Suicidal risk (determined by investigator). Possible requirement of psychotropic drugs.
Recruitment/selection of patients	patients recruited from November 2006 until November 2008 in a 3 to 28 day screening process
Age, gender and ethnicity	Age - Range: 6 to 17 years. Gender (M:F): 152:29. Ethnicity: Not stated
Further population details	1. ADHD subtype: All/mixed subtypes (~75% combined type). 2. Age: 3. At risk population: 4. Comorbidities: 5. Diagnostic method: 6. Line of treatment: Mixed line (including drug naive) (44.4% pretreated with stimulant medication (mainly methylphenidate). Of these, 70% were switching due to inadequate response, 23.8% due to adverse events, 10% noncompliance and 10% patient decision (multiple responses)). 7. Severity:
Extra comments	The combined subtype was most frequent (76%) followed by the predominantly inattentive type (19.45%) and hyperactive/impulsive type (5%).
Indirectness of population	No indirectness
Interventions	(n=60) Intervention 1: CNS stimulants - Atomoxetine. 1.2mg/kg. Fast titration (0.5mg/kg a day for 7 days followed by target dose). Study medication was given once in the morning. Duration 9 weeks. Concurrent medication/care: 3-28 day screening and washout period. Concomitant psychotherapy initiated before the study participation was acceptable. Further details: 1. Dose: 2. Method of titration: (n=59) Intervention 2: No treatment - Placebo. Study medication was given once in the morning. Duration 9
	weeks. Concurrent medication/care: 3-28 day screening and washout period. Concomitant psychotherapy initiated before the study participation was acceptable. Further details: 1. Dose: 2. Method of titration:

for 7 days, 9 weeks. (initiated be Further de (n=121) In	ervention 3: CNS stimulants - Atomoxetine. Slow titration (0.5mg/kg per day for 7 days, 0.8mg/kg
	followed by target dose of 1.2 mg/kg). Study medication was given once in the morning. Duration Concurrent medication/care: 3-28 day screening and washout period. Concomitant psychotherapy efore the study participation was acceptable. tails: 1. Dose: 2. Method of titration: tervention 4: CNS stimulants - Atomoxetine. Slow titration (0.5mg/kg per day for 7 days, 0.8mg/kg followed by target dose of 1.2 mg/kg).1.2mg/kg. Fast titration (0.5mg/kg a day for 7 days followed
medication study parti	lose).Study medication was given once in the morning. Duration 9 weeks. Concurrent n/care: 3-28 day screening and washout period. Concomitant psychotherapy initiated before the cipation was acceptable. tails: 1. Dose: 2. Method of titration:
Funding Study fund	led by industry (Eli Lilly and Company)

RESULTS (NUMBERS ANALYSED) AND RISK OF BIAS FOR COMPARISON: ATOMOXETINE FAST TRITRATION GROUP versus PLACEBO

Protocol outcome 1: ADHD symptoms at <3- or >6-months

- Actual outcome: Swanson, Nolan, and Pelham Rating Scale-Revised (SNAP-IV) for ADHD at 9 weeks; Group 1: mean 22.9 (SD 11.26); n=60, Group 2: mean 29.6 (SD 11.56); n=59; Risk of bias: Very high; Indirectness of outcome: No indirectness

Protocol outcome 2: Dropped out due to adverse events at <3- or >6-months

- Actual outcome for Children (up to 18 years): Discontinuation due to adverse events at 9 weeks; Group 1: 6/60, Group 2: 1/59; Risk of bias: Low; Indirectness of outcome: No indirectness

RESULTS (NUMBERS ANALYSED) AND RISK OF BIAS FOR COMPARISON: ATOMOXETINE SLOW TRITRATION GROUP versus PLACEBO

Protocol outcome 1: ADHD symptoms at <3- or >6-months

- Actual outcome: Swanson, Nolan, and Pelham Rating Scale-Revised (SNAP-IV) for ADHD at 9 weeks; Group 1: mean 22.9 (SD 11.26); n=60, Group 2: mean 21.3 (SD 11.16); n=61; Risk of bias: Very high; Indirectness of outcome: No indirectness

Protocol outcome 2: Dropped out due to adverse events at <3- or >6-months

- Actual outcome for Children (up to 18 years): Discontinuation due to adverse events at 9 weeks; Group 1: 2/61, Group 2: 1/59; Risk of bias: Low; Indirectness of outcome: No indirectness

Study (subsidiary papers)	Dittmann 2011 ²⁰⁸ (Wehmeier 2011 ⁶⁵⁶)
Protocol outcomes not reported by the study	CGI at <3- or >6-months; Behavioural outcomes at <3- or >6-months; Serious adverse events at All; Risky behaviour at <3- or >6-months; Employment at >6-months; Academic outcomes (literacy and numeracy) at <3- or >6-months; Emotional dysregulation at <3- or >6-months
Risk of bias details	Protocol outcome1: Very high due to attrition Protocol outcome 2: Low

Study (subsidiary papers)	Durell 2010-1 ²¹⁵ (Durell 2010-2 ²¹⁵)
Study type	RCT (Patient randomised; Parallel)
Number of studies (number of participants)	2 (n=536)
Countries and setting	Conducted in USA; Setting: 32 outpatients sites in the US and Puerto Rico between August 2007 and February 2009
Line of therapy	Unclear
Duration of study	Intervention time: 10 weeks
Method of assessment of guideline condition	Adequate method of assessment/diagnosis: DSM-IV
Stratum	Adult
Subgroup analysis within study	Post-hoc subgroup analysis
Inclusion criteria	(1) Adults aged 18-30 years that met DSM-IV criteria for ADHD(2) CGI-S score of 4 or greater. (3) Concomitant current or lifetime diagnosis of specific phobias, generalised anxiety disorder or social anxiety disorder were allowed in the trial as well those with a history of dysthymia within 2 years of study screening.
Exclusion criteria	(1) Depression/anxiety (2) alcohol dependence (3) serious medical illness (4) actively using drugs of abuse.
Recruitment/selection of patients	Recruited from clinics and by advertisement.
Age, gender and ethnicity	Age - Other: The mean age of the younger adults (n=55) was 21.7 years and the older adults (n=481) was 43.4 years. Gender (M:F): 76/24. Ethnicity: 90% White, 5% Hispanic and 5% other
Further population details	1. ADHD subtype: All/mixed subtypes (78% combined subtype, 21.6% inattentive subtype and 0.45% hyperactive/impulsive subtype). 2. Age: 3. At risk population: 4. Comorbidities: 5. Diagnostic method: 6. Line of treatment: Not applicable / Not stated / Unclear. 7. Severity:
Extra comments	Comorbid conditions not reported
Indirectness of population	Serious indirectness: 14-21% of younger population have had previous treatment
Interventions	(n=26) Intervention 1: CNS stimulants - Atomoxetine. Administered morning and evening. Daily dose 60 mg;

Study (subsidiary papers)	Durell 2010-1 ²¹⁵ (Durell 2010-2 ²¹⁵)
	patients with residual symptoms after 2 weeks increase to 90 mg and 120 mg after 4 weeks. Dosage could be decreased, or increase omitted if tolerability problems developed. Duration 10 weeks. Concurrent medication/care: An initial 1-week medication washout and evaluation period was in place. Previous stimulant exposure: 53.8% Further details: 1. Dose: 2. Method of titration:
	(n=29) Intervention 2: No treatment - Placebo. Placebo group. Duration 10 weeks. Concurrent medication/care: An initial 1-week medication washout and evaluation period was in place. Previous stimulant exposure: 72.4% Further details: 1. Dose: 2. Method of titration:
	(n=237) Intervention 3: CNS stimulants - Atomoxetine. Administered morning and evening. Daily dose 60 mg; patients with residual symptoms after 2 weeks increase to 90 mg and 120 mg after 4 weeks. Dosage could be decreased, or increase omitted if tolerability problems developed. Duration 10 weeks. Concurrent medication/care: An initial 1-week medication washout and evaluation period was in place. Previous stimulant exposure: 53.8% Further details: 1. Dose: 2. Method of titration:
	(n=244) Intervention 4: No treatment - Placebo. Placebo. Duration 10 weeks. Concurrent medication/care: An initial 1-week medication washout and evaluation period was in place. Previous stimulant exposure: 72.4% Further details: 1. Dose: 2. Method of titration:
Funding	Funding not stated

RESULTS (NUMBERS ANALYSED) AND RISK OF BIAS FOR COMPARISON: ATOMOXETINE YOUNGER ADULTS GROUP versus PLACEBO YOUNGER ADULTS

Protocol outcome 1: ADHD symptoms at <3- or >6-months

- Actual outcome: CAARS-Inv:SV (ADHD symptom score) - change at 10 weeks; Group 1: mean -11.77 (SD 7.3); n=26, Group 2: mean -8.38 (SD 9.4); n=29; CAARS-Inv:SV 0-54 Top=High is poor outcome; Risk of bias: High; Indirectness of outcome: No indirectness

RESULTS (NUMBERS ANALYSED) AND RISK OF BIAS FOR COMPARISON: ATOMOXETINE OLDER ADULTS GROUP versus PLACEBO OLDER ADULTS GROUP

Study (subsidiary papers)	Durell 2010-1 ²¹⁵ (Durell 2010-2 ²¹⁵)
	ting Scale-Investigator Rated: Screening Version's (CAARS-Inv:SV) - change at 10 weeks; Group 1: mean36 (SD 10.2); n=244; Risk of bias: High; Indirectness of outcome: No indirectness
Protocol outcomes not reported by the study	Quality of life at <3- or >6-months; CGI at <3- or >6-months; Behavioural outcomes at <3- or >6-months; Serious adverse events at All; Dropped out due to adverse events at <3- or >6-months; Risky behaviour at <3- or >6-months; Employment at >6-months; Academic outcomes (literacy and numeracy) at <3- or >6-months; Emotional dysregulation at <3- or >6-months
Risk of bias details	High risk of attrition bias

Study (subsidiary papers)	Durell 2013 ²¹⁶ (Durell 2014 ²¹⁷ , Durrell 2014 ²¹⁸)
Study type	RCT (Patient randomised; Parallel)
Number of studies (number of participants)	2 (n=445)
Countries and setting	Conducted in USA; Setting: 32 sites in the US and Puerto Rico
Line of therapy	Unclear
Duration of study	Intervention + follow up: 12 weeks
Method of assessment of guideline condition	Adequate method of assessment/diagnosis: DSM-IV
Stratum	Overall
Subgroup analysis within study	Not applicable
Inclusion criteria	Patients who met DSM-IV criteria for ADHD, CGI-S score of 4 (moderate symptoms) or greater. Participants with concomitant current or lifetime phobias, general anxiety disorder or social anxiety disorder were allowed in the trial as well as patients with a history of dysthymia
Exclusion criteria	Patients with current major depression, panic disorder, post-traumatic stress disorder, an eating disorder, substance abuse or dependence, as well as current or lifetime obsessive-compulsive disorder, bipolar disorder or psychosis. Any participant who had a greater than 25% reduction in their ADHD symptoms as measured by the CAARS-Inv:SV Total ADHD symptoms score between visits 1 and 2 were also excluded
Recruitment/selection of patients	in the US and Puerto Rico between August 2007 and February 2009
Age, gender and ethnicity	Age - Range: 18-30 years. Gender (M:F): 225:190. Ethnicity: 75% white,11.7% Hispanic, 8.5% African descent,5% other
Further population details	1. ADHD subtype: All/mixed subtypes (78% of participants were diagnosed as having the combined DSM-IV

Study (subsidiary papers)	Durell 2013 ²¹⁶ (Durell 2014 ²¹⁷ , Durrell 2014 ²¹⁸)
	ADHD subtype, 0.4% as the hyperactive/impulsive and 21.6% as the inattentive subtype). 2. Age: Adults 18-65 years) 3. At risk population: Not applicable / Not stated / Unclear 4. Comorbidities: Not applicable / Not stated / Unclear 5. Diagnostic method: DSM 6. Line of treatment: Mixed line (including drug naive) (64% drug naive). 7. Severity: Mixed (Moderate to severe (inclusion criteria of CGI-S score of 4 or higher)).
Extra comments	78% of participants were diagnosed as having the combined DSM-IV ADHD subtype,0.4% as the hyperactive/impulsive and 21.6% as the inattentive subtype
Indirectness of population	No indirectness
Interventions	(n=220) Intervention 1: CNS stimulants - Atomoxetine. Patients began treatment with 40 mg/d (dosed twice daily) for a minimum of 7 days. Following the last dose of 20 mg BID, the participants received 80 mg/d (dosed 40 mg BID) for a minimum of 7 days. At or after 5 weeks (visit 8), the dose could be increased to the maximum of 100 mg/d (dosed 50 mg BID, if the participants had residual symptoms in the judgement of the investigator. Duration 12 weeks. Concurrent medication/care: Participants underwent a washout period if they had been taking medications excluded by the study protocol Further details: 1. Dose: 2. Method of titration: (n=225) Intervention 2: No treatment - Placebo. Placebo. Duration 12 weeks. Concurrent medication/care: Participants underwent a washout period if they had been taking medications excluded by the study protocol Further details: 1. Dose: 2. Method of titration:
Funding	Study funded by industry (Eli Lilly and Company and /or one of its subsidiaries)

RESULTS (NUMBERS ANALYSED) AND RISK OF BIAS FOR COMPARISON: ATOMOXETINE versus PLACEBO GROUP

Protocol outcome 1: Quality of life at <3- or >6-months

- Actual outcome for Adult: Adult ADHD Quality of Life -29 (AAQOL-29) at 12 week; Group 1: mean 59.7 (SD 17.2); n=189, Group 2: mean 55.3 (SD 15.6); n=198; Risk of bias: High; Indirectness of outcome: No indirectness
- Actual outcome for Adult: Behaviour Rating Inventory of Executive Function Adult version Self -Report (BRIEF-A) at 12 week; Group 1: mean 135.2 (SD 28.4); n=161, Group 2: mean 142.6 (SD 26.6); n=167; Risk of bias: High; Indirectness of outcome: No indirectness

- Actual outcome for Adult: CGI-S at 12 week; Group 1: mean 3.7 (SD 1.2); n=192, Group 2: mean 4.1 (SD 1); n=200; Risk of bias: High; Indirectness of outcome: No indirectness
- Actual outcome for Adult: Conners Adult Self-Report(CAARS-S:SV) at 12 week; Group 1: mean 24.3 (SD 11.8); n=189, Group 2: mean 28.5 (SD 10.6); n=197; Risk of bias: High; Indirectness of outcome: No indirectness

Study (subsidiary papers)	Durell 2013 ²¹⁶ (Durell 2014 ²¹⁷ , Durrell 2014 ²¹⁸)
Protocol outcome 3: Dropped out due to adv - Actual outcome for Adult: Discontinuation outcome: No indirectness	verse events at <3- or >6-months due to adverse events at 12 week; Group 1: 21/220, Group 2: 6/225; Risk of bias: High; Indirectness of
Protocol outcomes not reported by the study	CGI at <3- or >6-months; Behavioural outcomes at <3- or >6-months; Serious adverse events at All; Risky behaviour at <3- or >6-months; Employment at >6-months; Academic outcomes (literacy and numeracy) at <3- or >6-months; Emotional dysregulation at <3- or >6-months
Risk of bias details	All outcomes at a high risk of attrition bias

Study	Escobar 2009 ²²⁰
Study type	RCT (Patient randomised; Parallel)
Number of studies (number of participants)	1 (n=151)
Countries and setting	Conducted in Spain; Setting: 12 specialized outpatient settings within Spain.
Line of therapy	Unclear
Duration of study	Intervention time: 12 weeks
Method of assessment of guideline condition	DSM-IV-TR and K-SADS-PL
Stratum	Children
Subgroup analysis within study	Post-hoc subgroup analysis
Inclusion criteria	(1) 6-15 years (2) met DSM-iV criteria for ADHD (3) ADHD-RS-IV-Parent:Inv total score ≥1.5 SD above age norm for diagnostic subtype (4) newly diagnosed (≤3 months) (5) received no prior pharmacological treatment for ADHD.
Exclusion criteria	(1) Depression/anxiety, psychosis, pervasive developmental disorder (2) any relevant non-psychiatric condition (3) general impairment of intelligence (4) alcohol dependence (5) actively using drugs of abuse (6) involved with psychotherapy (7) medication with sympathomimetic activity (8) deemed to have difficulties following procedures or communicating with site personnel.
Recruitment/selection of patients	Referral by paediatricians or by families themselves for help with behavioural problems
Age, gender and ethnicity	Age - Mean (SD): 10.3 (2.5) years. Gender (M:F): 120:31. Ethnicity: Caucasian 96%, 4% not specified
Further population details	1. ADHD subtype: All/mixed subtypes (Combined 63%). 2. Age: Mixed (Children aged >/=6 years). 3. At risk population: Not applicable / Not stated / Unclear (Not stated, likely general population). 4. Comorbidities: Mixed (45.6% participants with a comorbidity (25.5% ODD, 16.8% tic disorder, 3.4% affective disorder,

Study	Escobar 2009 ²²⁰
	12.8% anxiety disorder)). 5. Diagnostic method: DSM (DSM-IV-TR (assessed using the K-SADS-PL)). 6. Line of treatment: 1st line (drug naive) (1st line). 7. Severity: Not applicable / Not stated / Unclear (Mean total baseline ADHD-RS-IV (parent) = approx 39).
Extra comments	
Indirectness of population	No indirectness
Interventions	 (n=99) Intervention 1: CNS stimulants - Atomoxetine. 0.5 mg/kg per day first 2 weeks, 1.2 mg/kg per day for remaining 10 weeks. All doses were given once daily in the morning. Duration 12 weeks. Concurrent medication/care: After a 3-28 day screening and washout period, participants were randomised. Further details: 1. Dose: 2. Method of titration: (n=50) Intervention 2: No treatment - Placebo. Placebo. Duration 12 weeks. Concurrent medication/care: After a 3-28 day screening and washout period, participants were randomised. Further details: 1. Dose: 2. Method of titration:
Funding	Study funded by industry (Lilly Research Laboratories, Alcobendas, Spain)

RESULTS (NUMBERS ANALYSED) AND RISK OF BIAS FOR COMPARISON: ATOMOXETINE GROUP versus PLACEBO

Protocol outcome 1: Quality of life at <3- or >6-months

- Actual outcome for Children (up to 18 years): CHIP-PRF (parents edition) - achievement subscale (adjusted mean change) at 12 weeks; Group 1: mean 4.94 (SD 13.03); n=99, Risk of bias: High; Indirectness of outcome: No indirectness

Protocol outcome 2: ADHD symptoms at <3- or >6-months

- Actual outcome for Children (up to 18 years): ADHD-RS-IV-Parent:Inv at 12 weeks; Group 1: mean 26.33 (SD 12.69); n=99, Risk of bias: Low; Indirectness of outcome: No indirectness

Protocol outcomes not reported by the study	CGI at <3- or >6-months; Behavioural outcomes at <3- or >6-months; Serious adverse events at All; Dropped out due to adverse events at <3- or >6-months; Risky behaviour at <3- or >6-months; Employment at >6-months; Academic outcomes (literacy and numeracy) at <3- or >6-months; Emotional dysregulation at <3- or >6-months
Risk of bias details	Protocol outcome 1 (Quality of life) High risk of bias due to high risk of outcome reporting bias (outcome was in the study protocol but not fully reported) Protocol outcome 2 (ADHD symptoms)

Study	Escobar 2009 ²²⁰
	Low risk of bias

Study	Findling 2008 ²³⁵
Study type	RCT (Patient randomised; Parallel)
Number of studies (number of participants)	1 (n=274)
Countries and setting	Conducted in USA; Setting: Multicentre trial in the US.
Line of therapy	Mixed line
Duration of study	Intervention time: 5 weeks
Method of assessment of guideline condition	Adequate method of assessment/diagnosis: DSM-IV-TR
Stratum	Children (up to 18 years)
Subgroup analysis within study	Not applicable
Inclusion criteria	Children ages 6-12 years diagnosed with ADHD according to the DSM-IV-TR (predominantly hyperactive/impulsive, inattentive, or combined type) were eligible for study inclusion. At screening, participants were required to have a Kaufman Brief Intelligence Test (KBIT) IQ score of >80, a total score of >26 on the ADHD Rating Scale-version IV
Exclusion criteria	Children with any comorbid psychiatric diagnosis (except ODD), a history of seizures during the last 2 years, a tic disorder, or any concurrent illness or skin disorder. Participants could not have taken clonidine, atomoxetine, antidepressants, anti-hypertensives, investigational medications
Recruitment/selection of patients	Following a 2 week screening period and up to 28 day medication washout if applicable, participants entered a 5 week double dummy dose optimisation period
Age, gender and ethnicity	Age - Range: 6-12 years. Gender (M:F): 187/95. Ethnicity: 77.3% white,14.5% African American, 0.7% Asian
Further population details	1. ADHD subtype: All/mixed subtypes (80.5% of the study population were of the combined subtype of ADHD, 17% of the inattentive subtype,1.4% of the hyperactive/impulsive subtype and 1.06% of the unclassified subtype). 2. Age: Children (6-12 years) 3. At risk population: Not applicable / Not stated / Unclear 4. Comorbidities: Not applicable / Not stated / Unclear (Only included oppositional defiant disorder). 5. Diagnostic method: DSM 6. Line of treatment: Mixed line (including drug naive) (78% first line). 7. Severity:
Extra comments	80.5% of the study population were of the combined subtype of ADHD, 17% of the inattentive subtype, 1.4% of the hyperactive/impulsive subtype and 1.06% of the unclassified subtype. Participants with psychiatric comorbidities other than ODD were excluded

Study	Findling 2008 ²³⁵
Indirectness of population	No indirectness: Approximately 20% of the population had used previous treatment
Interventions	 (n=85) Intervention 1: No treatment - Placebo. Matching placebo to active treatments. Duration 5 weeks. Concurrent medication/care: Patients underwent up to 28 days medication washout period (if applicable) Further details: 1. Dose: 2. Method of titration: (n=98) Intervention 2: CNS stimulants - Methylphenidate (including modified-release preparations). Following a 2 week screening period, participants entered a 5 week dose optimization phase in which their treatments were optimised to 1 of 4 total daily dose strengths of Methylphenidate transdermal system (MTS)/placebo capsules. All participants received both a patch and capsule to be administered each day and all were initiated on the 10 mg/9 hour MTS. All treatments were administered at 7 am each morning and were assigned to participants. The dose was titrated over 5 weeks from 10mg/9hr to 15mg, 20mg and 30mg. Doses could be down-titrated at certain time points as deemed necessary by the investigator. Duration 5
	weeks. Concurrent medication/care: Patients underwent up to 28 days medication washout period (if applicable) Further details: 1. Dose: 2. Method of titration: Titrated to optimum dose
	(n=91) Intervention 3: CNS stimulants - Methylphenidate (including modified-release preparations) . Following a 2 week screening period, participants entered a 5 week dose optimization phase in which their treatments were optimised to 1 of 4 total daily dose strengths of placebo transdermal system (PTS)/ OROS methylphenidate (MPH). All participants received both a patch and capsule to be administered each day and all were initiated on 18 mg OROS MPH. All treatments were administered at 7 am each morning and were assigned to participants. The dose was titrated over 5 weeks from 18mg to 27mg, 36mg and 54mg. Doses could be down-titrated at certain time points as deemed necessary by the investigator based on tolerability. Duration 5 weeks. Concurrent medication/care: Patients underwent up to 28 days medication washout period (if applicable) Further details: 1. Dose: 2. Method of titration: Titrated to optimum dose
	i utiliel details. 1. Dose. 2. Method of titration. Titrated to optimizin dose
Funding	Study funded by industry (Shire Development Inc)

RESULTS (NUMBERS ANALYSED) AND RISK OF BIAS FOR COMPARISON: METHYLPHENIDATE OROS versus PLACEBO

Protocol outcome 1: Dropped out due to adverse events at <3- or >6-months
- Actual outcome for Children (up to 18 years): Discontinuation due to adverse events at 5 weeks; Group 1: 2/91, Group 2: 1/85; Risk of bias: Low; Indirectness of outcome: No indirectness

Study	Findling 2008 ²³⁵
Protocol outcomes not reported by the study	Quality of life at <3- or >6-months; Serious adverse events at All; Risky behaviour at <3- or >6-months; Employment at >6-months; Academic outcomes (literacy and numeracy) at <3- or >6-months; Emotional dysregulation at <3- or >6-months; CGI at <3- or >6-months; ADHD symptoms at <3- or >6-months; Behavioural outcomes at <3- or >6-months
Risk of bias details	Low risk of bias

Study	Gadow 2008 ²⁶⁰ (Gadow 1995 ²⁶² ;Gadow 2007 ²⁶¹)
Study type	RCT (Patient randomised; Crossover)
Number of studies (number of participants)	1 (n=31)
Countries and setting	Conducted in USA; Setting: Tic Disorders Clinic, Stony Brook, New York
Line of therapy	Mixed line
Duration of study	Intervention time: 8 weeks
Method of assessment of guideline condition	Adequate method of assessment/diagnosis: DSM-III or IV
Stratum	Children (up to 18 years)
Subgroup analysis within study	Not applicable
Inclusion criteria	Subjects had to meet DSM-III-R or DSM-IV diagnostic criteria for ADHD and either chronic motor tic disorder or Tourette's syndrome.
Exclusion criteria	Children who exhibited one or more of the following were excluded from consideration for the study if (a) their tics were the major clinical management concern; (b) they were too severely ill (dangerous to self or others), psychotic, or mentally retarded (IQ < 70); or (c) had a seizure disorder, major organic brain dysfunction, major medical illness, medical or other contraindication to medication (other than tics), or pervasive development disorder
Recruitment/selection of patients	Referrals from clinicians, schools, media advertisements, and parent support groups.
Age, gender and ethnicity	Age - Mean (SD): 8.95 (1.4). Gender (M:F): 25:6. Ethnicity: Caucasian 90%; 10% not stated
Further population details	1. ADHD subtype: Not applicable / Not stated / Unclear 2. Age: Children (6-12 years) 3. At risk population: General population 4. Comorbidities: Mixed (OCD, Tourette's and tic disorder, OCD). 5. Diagnostic method: DSM (DSM-III or IV). 6. Line of treatment: Not applicable / Not stated / Unclear 7. Severity: Not applicable / Not stated / Unclear
Indirectness of population	No indirectness

Study	Gadow 2008 ²⁶⁰ (Gadow 1995 ²⁶² ;Gadow 2007 ²⁶¹)
Interventions	(n=71) Intervention 1: CNS stimulants - Methylphenidate (including modified-release preparations) . 0.1mg/kg twice daily, administered approximately 3.5 hours apart, 7 days a week. Duration 2 weeks. Concurrent medication/care: All medication was stopped at least one week before the study began Further details: 1. Dose: Not applicable / Not stated / Unclear 2. Method of titration: Fixed dose (n=71) Intervention 2: CNS stimulants - Methylphenidate (including modified-release preparations) . 0.3mg/kg twice daily, administered approximately 3.5 hours apart, 7 days a week. Duration 2 weeks. Concurrent medication/care: All medication was stopped at least one week before the study began Further details: 1. Dose: Not applicable / Not stated / Unclear 2. Method of titration: Fixed dose (n=71) Intervention 3: CNS stimulants - Methylphenidate (including modified-release preparations) . 0.5mg/kg twice daily, administered approximately 3.5 hours apart, 7 days a week. Max dose 20mg. Duration 2 weeks. Concurrent medication/care: All medication was stopped at least one week before the study began Further details: 1. Dose: Not applicable / Not stated / Unclear 2. Method of titration: Fixed dose (n=71) Intervention 4: No treatment - Placebo. Placebo. Duration 2 weeks. Concurrent medication/care: All medication was stopped at least one week before the study began Further details: 1. Dose: Not applicable / Not stated / Unclear 2. Method of titration: Not applicable / Not stated / Unclear
Funding	Academic or government funding (Supported in part by a research grant from the Tourette syndrome Association, Inc and P.H.S. grant from the National Institute of Mental Health)

RESULTS (NUMBERS ANALYSED) AND RISK OF BIAS FOR COMPARISON: METHYLPHENIDATE 0.1MG versus PLACEBO

- Actual outcome for Children (up to 18 years): Abbreviated Teachers Rating Scale at 2 weeks; Group 1: mean 8 (SD 6); n=71,
- Risk of bias: All domain High, Selection Low, Blinding High, Incomplete outcome data Low, Outcome reporting Low, Measurement Low, Crossover Low; Indirectness of outcome: No indirectness; Group 1 Number missing: ; Group 2 Number missing:
- Actual outcome for Children (up to 18 years): Abbreviated Parent Rating Scale at 2 weeks; Group 1: mean 8.2 (SD 5.1); n=71,
- Risk of bias: All domain High, Selection Low, Blinding High, Incomplete outcome data Low, Outcome reporting Low, Measurement Low, Crossover Low; Indirectness of outcome: No indirectness; Group 1 Number missing; Group 2 Number missing:
- Actual outcome for Children (up to 18 years): IOWA Conners Inattention-Overactivity scale at 2 weeks; Group 1: mean 5.2 (SD 3.5); n=71, Group 2: mean 7.4 (SD 6.9); n=71
- Risk of bias: All domain High, Selection Low, Blinding Low, Incomplete outcome data Low, Outcome reporting Low, Measurement Low, Crossover Low; Indirectness of outcome: No indirectness; Group 1 Number missing:

Gadow 2008²⁶⁰ (Gadow 1995²⁶²; Gadow 2007 ²⁶¹) Study

Protocol outcome 2: Behavioural outcomes at <3- or >6-months

- Actual outcome for Children (up to 18 years); IOWA Conners Oppositional-Defiant scale at 2 weeks; Group 1; mean 1.9 (SD 2.8); n=71, Risk of bias: All domain - Low, Selection - Low, Blinding - Low, Incomplete outcome data - Low, Outcome reporting - Low, Measurement - Low, Crossover - Low; Indirectness of outcome: No indirectness; Group 1 Number missing; Group 2 Number missing;

RESULTS (NUMBERS ANALYSED) AND RISK OF BIAS FOR COMPARISON: METHYLPHENIDATE 0.3MG versus PLACEBO

Protocol outcome 1: ADHD symptoms at <3- or >6-months

- Actual outcome for Children (up to 18 years): Abbreviated Teachers Rating Scale at 2 weeks; Group 1: mean 7.3 (SD 5.8); n=71,
- Risk of bias: All domain Low, Selection Low, Blinding Low, Incomplete outcome data Low, Outcome reporting Low, Measurement Low, Crossover - Low; Indirectness of outcome: No indirectness; Group 1 Number missing: ; Group 2 Number missing:
- Actual outcome for Children (up to 18 years): Abbreviated Parent Rating Scale at 2 weeks; Group 1: mean 10 (SD 5.5); n=71, Group 2: mean 11 (SD 7); n=71
- Risk of bias: All domain Low, Selection Low, Blinding Low, Incomplete outcome data Low, Outcome reporting Low, Measurement Low, Crossover - Low; Indirectness of outcome: No indirectness; Group 1 Number missing:; Group 2 Number missing:
- Actual outcome for Children (up to 18 years): IOWA Conners Inattention-Overactivity scale at 2 weeks; Group 1: mean 4.7 (SD 3.4); n=71,

Risk of bias: All domain - Low, Selection - Low, Blinding - Low, Incomplete outcome data - Low, Outcome reporting - Low, Measurement - Low, Crossover - Low; Indirectness of outcome: No indirectness; Group 1 Number missing: ; Group 2 Number missing:

Protocol outcome 2: Behavioural outcomes at <3- or >6-months

- Actual outcome for Children (up to 18 years); IOWA Conners Oppositional-Defiant scale at 2 weeks; Group 1; mean 1.7 (SD 2.8); n=71.
- Risk of bias: All domain Low, Selection Low, Blinding Low, Incomplete outcome data Low, Outcome reporting Low, Measurement Low, Crossover - Low; Indirectness of outcome: No indirectness; Group 1 Number missing:; Group 2 Number missing:

RESULTS (NUMBERS ANALYSED) AND RISK OF BIAS FOR COMPARISON: METHYLPHENIDATE 0.5MG versus PLACEBO

Protocol outcome 1: ADHD symptoms at <3- or >6-months

- Actual outcome for Children (up to 18 years); Abbreviated Teachers Rating Scale at 2 weeks; Group 1: mean 5.7 (SD 5.1); n=71,
- Risk of bias: All domain Low, Selection Low, Blinding Low, Incomplete outcome data Low, Outcome reporting Low, Measurement Low, Crossover
- Low; Indirectness of outcome: No indirectness; Group 1 Number missing: ; Group 2 Number missing:
- Actual outcome for Children (up to 18 years): Abbreviated Parent Rating Scale at 2 weeks; Group 1: mean 7.8 (SD 4.7); n=71,
- Risk of bias: All domain Low, Selection Low, Blinding Low, Incomplete outcome data Low, Outcome reporting Low, Measurement Low, Crossover - Low; Indirectness of outcome: No indirectness; Group 1 Number missing: ; Group 2 Number missing:
- Actual outcome for Children (up to 18 years); IOWA Conners Inattention-Overactivity scale at 2 weeks; Group 1: mean 3.8 (SD 3.1); n=71,

Risk of bias: All domain - High, Selection - Low, Blinding - Low, Incomplete outcome data - High, Outcome reporting - Low, Measurement - Low,

Crossover - Low; Indirectness of outcome: No indirectness; Group 1 Number missing: ; Group 2 Number missing:

Study	Gadow 2008 ²⁶⁰ (Gadow 1995 ²⁶² ;Gadow 2007 ²⁶¹)
Risk of bias: All domain - Low, Selection - L	at <3- or >6-months s): IOWA Conners Oppositional-Defiant scale at 2 weeks; Group 1: mean 1.1 (SD 1.9); n=71, ow, Blinding - Low, Incomplete outcome data - Low, Outcome reporting - Low, Measurement - Low, Crossover less; Group 1 Number missing:; Group 2 Number missing:
Protocol outcomes not reported by the study	Quality of life at <3- or >6-months; CGI at <3- or >6-months; Serious adverse events at All; Dropped out due to adverse events at <3- or >6-months; Risky behaviour at <3- or >6-months; Employment at >6-months; Academic outcomes (literacy and numeracy) at <3- or >6-months; Emotional dysregulation at <3- or >6-months

Study	Gau 2007 ²⁶⁷
Study type	RCT (Patient randomised; Parallel)
Number of studies (number of participants)	(n=106)
Countries and setting	Conducted in Taiwan; Setting: Three outpatient sites in Taiwan, including one national and two private medical centres.
Line of therapy	Mixed line
Duration of study	Intervention time: 6 weeks
Method of assessment of guideline condition	Adequate method of assessment/diagnosis: DSM-IV
Stratum	Overall
Subgroup analysis within study	Not applicable
Inclusion criteria	(1) a total score on the ADHD Rating Scale-IV-Parent version: Investigator Administered and scored (ADHDRS-IV) of at least 25 for boys or 22 for girls, or greater than 12 for their diagnostic subtype at both visit 1 and visit 2; (2) A Clinical Global Impressions-ADHD-Severity (CGI-ADHD-S) score ≥ 4 at both visit 1 and visit 2; (3) normal intelligence as judged by investigators; and (4) no ADHD treatment medication, or completion of washout procedures before entering the study.
Exclusion criteria	Subjects were excluded if they weighed less than 20 kg or more than 60 kg; had a serious medical illness, such as cardiovascular disease; had a history of bipolar I or II disorder, psychosis, or pervasive development disorder; had anxiety disorder; had a history of any seizure disorder or prior electroencephalogram (EEG) abnormalities related to epilepsy, or had taken (or were taking anticonvulsants for seizure control; history of alcohol or drug abuse within the past 3 months; use of other psychoactive medications

Study	Gau 2007 ²⁶⁷
Recruitment/selection of patients	Eligible if they met the (DSM-IV) diagnostic criteria for ADHD, confirmed by the Chinese version of the Schedule for Affective Disorders and Schizophrenia for School-Age Children-Epidemiological Version (K-SADS-E)
Age, gender and ethnicity	Age - Range: 6-16 years. Gender (M:F): 47:6. Ethnicity: Taiwanese (not clearly specified)
Further population details	1. ADHD subtype: All/mixed subtypes (73% combined, 27% inattentive). 2. Age: Mixed 3. At risk population: General population 4. Comorbidities: Mixed (16% ODD, 8% CD). 5. Diagnostic method: DSM 6. Line of treatment: Mixed line (including drug naive) (Less than 50% drug naive). 7. Severity: Mixed (CGI-S score of 4 or higher).
Extra comments	Co-morbid conditions: ODD (16%), CD (8%)
Indirectness of population	No indirectness
Interventions	(n=72) Intervention 1: CNS stimulants - Atomoxetine. Once daily morning dose. Mean total daily dose at 43.13mg (SD = 17.27), ranging from 16.48 to 99 mg. Week 1 0.8mg/kg per day for 4 days, week 2 increased to 1.2mg/kg. Week 3 decreased or maintained based on clinical judgement. Another dose adjustment could be done to a maximum of 1.8mg/kg, time frame not specified but at visit 5. (At the time this was the maximum dose - the product label now indicates 1.4mg/kg). Duration 6 weeks. Concurrent medication/care: 56.9% previously on psychostimulants (name of intervention not specified) Further details: 1. Dose: 2. Method of titration: (n=34) Intervention 2: No treatment - Placebo. Placebo. Duration 6 weeks. Concurrent medication/care: 58.8% previously on psychostimulants Further details: 1. Dose: 2. Method of titration:
Funding	Study funded by industry (Eli & Lilly Co., Taiwan)

RESULTS (NUMBERS ANALYSED) AND RISK OF BIAS FOR COMPARISON: ATOMOXETINE versus PLACEBO

- Actual outcome for Children (up to 18 years): ADHD-RS-IV at 6 weeks; Group 1: mean 36.7 (SD 6.7); n=69, Group 2: mean 37.1 (SD 6.4); n=29; ADHD-RS-IV 0-54 Top=High is poor outcome; Risk of bias: High; Indirectness of outcome: No indirectness
- Actual outcome for Children (up to 18 years): CGI-ADHD-S at 6 weeks; Group 1: mean 5.3 (SD 0.8); n=72, Group 2: mean 5.2 (SD 0.8); n=72; CGI-ADHD-RS 1-7 Top=High is poor outcome; Risk of bias: High; Indirectness of outcome: --
- Actual outcome for Children (up to 18 years): Conners' Teacher Rating Scale (Revised: Short Form) at 6 weeks; Group 1: mean 28.6 (SD 14.8); n=69, Group 2: mean 35 (SD 17.8); n=29; CTRS 0-84 Top=High is poor outcome; Risk of bias: High; Indirectness of outcome: No indirectness
- Actual outcome for Children (up to 18 years): Conners' Parent Rating Scale (Revised: Short Form) at 6 weeks; Group 1: mean 44.7 (SD 12.9); n=69, Group 2: mean 42.6 (SD 15.4); n=29; CPRS 0-81 Top=High is poor outcome; Risk of bias: High; Indirectness of outcome: No indirectness

Study Gau 2007²⁶⁷

- Actual outcome for Children (up to 18 years): ADHD-RS-IV Hyperactivity/impulsivity subscale at 6 weeks; Group 1: mean -8.7 (SD 5.5); n=69, Group 2: mean -4.1 (SD 6.9); n=29; ADHD-RS subscale 0-27 Top=High is poor outcome; Risk of bias: High; Indirectness of outcome: No indirectness
- Actual outcome for Children (up to 18 years): ADHD-RS-IV inattention subscale at 6 weeks; Group 1: mean -8.7 (SD 6.1); n=69, Group 2: mean -5.2 (SD 7.2); n=29; ADHD-RS subscale 0-27 Top=High is poor outcome; Risk of bias: High; Indirectness of outcome: No indirectness
- Actual outcome for Children (up to 18 years): CPRS-R:S Inattention subscale at 6 weeks; Group 1: mean -3.3 (SD 3.6); n=69, Risk of bias: High; Indirectness of outcome: No indirectness
- Actual outcome for Children (up to 18 years): CPRS-R:S hyperactivity/impulsivity subscale at 6 weeks; Group 1: mean -3.1 (SD 3.3); n=69, Risk of bias: High; Indirectness of outcome: No indirectness
- Actual outcome for Children (up to 18 years): CTRS-R:S hyperactivity/impulsivity subscale at 6 weeks; Group 1: mean -2.3 (SD 4.8); n=69, Risk of bias: High; Indirectness of outcome: No indirectness
- Actual outcome for Children (up to 18 years): CTRS-R:S inattention subscale at 6 weeks; Group 1: mean -0.8 (SD 3); n=69, Risk of bias: High; Indirectness of outcome: No indirectness

Protocol outcome 2: Dropped out due to adverse events at <3- or >6-months

- Actual outcome for Children (up to 18 years): Drop out due to adverse events at 6 weeks; Risk of bias: Low; Indirectness of outcome: No indirectness

Protocol outcomes not reported by the study	Quality of life at <3- or >6-months; CGI at <3- or >6-months; Behavioural outcomes at <3- or >6-months; Serious adverse events at All; Risky behaviour at <3- or >6-months; Employment at >6-months; Academic outcomes (literacy and numeracy) at <3- or >6-months; Emotional dysregulation at <3- or >6-months
Risk of bias details	Protocol outcome 1: high risk of attrition bias Protocol outcome 2: low risk of bias

Study	Geller 2007 ²⁷²
Study type	RCT (Patient randomised; Parallel)
Number of studies (number of participants)	1 (n=176)
Countries and setting	Conducted in USA; Setting: 15 sites including sites associated with Massachusetts General Hospital, Dartmouth-Hitchcock Medical Center, and Mt Sinai Medical Center
Line of therapy	Mixed line
Duration of study	Intervention time: 12 weeks
Method of assessment of guideline condition	Adequate method of assessment/diagnosis
Stratum	Children (up to 18 years)

Study	Geller 2007 ²⁷²
Subgroup analysis within study	Not applicable
Inclusion criteria	Subjects who met DSM-IV criteria for ADHD and for at least one of the following anxiety disorders: separation anxiety disorder, generalised anxiety disorder, or social phobia.
Exclusion criteria	Significant abnormalities in baseline laboratory or electrocardiogram results; met diagnostic criteria for current posttraumatic stress disorder, panic disorder, specific phobias, or obsessive compulsive disorder; scored ≥15 on the Children's Yale-Brown Obsessive Compulsive Scale; or had a history of hypertension or bipolar, psychotic, pervasive developmental, or seizure disorders. Patients in the following categories were excluded: pregnant and lactating females, users of monoamine oxidase inhibitors within 2 weeks of visit 2, recent substance abusers, and individuals at serious risk or with medical or personal conditions likely to affect the trial or health outcomes. Concomitant use of the drugs that inhibit the CYP2D6 enzyme pathway were not permitted due to potential interactions.
Recruitment/selection of patients	By referral and advertisement
Age, gender and ethnicity	Age - Range: 8-17. Gender (M:F): 114:62. Ethnicity: White (82%)
Further population details	1. ADHD subtype: All/mixed subtypes (Combined (75%), Inattentive (23%), Hyperactive (1%)). 2. Age: Children (6-12 years) 3. At risk population: General population 4. Comorbidities: Not applicable / Not stated / Unclear 5. Diagnostic method: DSM 6. Line of treatment: Not applicable / Not stated / Unclear 7. Severity: Not applicable / Not stated / Unclear
Indirectness of population	No indirectness
Interventions	(n=87) Intervention 1: CNS stimulants - Atomoxetine. Doses were initiated at 0.8 mg/kg/day for 3 days and increased to the target dose of approximately 1.2 mg/kg/day. At visit 6 or thereafter the dose could be increased to 1.8 mg/kg/day for patient with significant residual ADHD symptoms. The daily dose could not exceed 120 mg, regardless of weight. Duration 12 weeks. Concurrent medication/care: Patients taking methylphenidate or amphetamine for the treatment of ADHD could continue taking these medications until 2 days before visit 2. Further details: 1. Dose: Not applicable / Not stated / Unclear 2. Method of titration: Titrated to optimum dose
	(n=89) Intervention 2: No treatment - Placebo. The placebo group received placebo twice daily. Duration 12 weeks. Concurrent medication/care: Patients taking methylphenidate or amphetamine for the treatment of ADHD could continue taking these medications until 2 days before visit 2. Further details: 1. Dose: Not applicable / Not stated / Unclear 2. Method of titration: Not applicable / Not stated / Unclear
Funding	Study funded by industry

Study	Geller 2007 ²⁷²	
RESULTS (NUMBERS ANALYSED) AND RISK OF BIAS FOR COMPARISON: ATOMOXETINE versus PLACEBO		
Protocol outcome 1: ADHD symptoms at <3- or >6-months - Actual outcome for Children (up to 18 years): Treatment response (defined as ≥25% reduction from baseline on ADHDRS-IV-PI) at 12 weeks; Group 1: 54/64, Group 2: 10/69; Risk of bias: High; Indirectness of outcome: No indirectness		
Protocol outcome 2: Dropped out due to adverse events at <3- or >6-months - Actual outcome for Children (up to 18 years): Discontinuation due to adverse events at 12 weeks; Group 1: 1/64, Group 2: 1/69; Risk of bias: Low; Indirectness of outcome: No indirectness		
Protocol outcomes not reported by the study	Quality of life at <3- or >6-months; CGI at <3- or >6-months; Behavioural outcomes at <3- or >6-months; Serious adverse events at All; Risky behaviour at <3- or >6-months; Employment at >6-months; Academic outcomes (literacy and numeracy) at <3- or >6-months; Emotional dysregulation at <3- or >6-months	
Risk of bias details	Protocol outcome 1: High risk of bias Protocol outcome 2: Low risk of bias	

Study	Ghuman 2009 ²⁷⁵
Study type	RCT (Patient randomised; Crossover: no washout reported)
Number of studies (number of participants)	1 (n=17)
Countries and setting	Conducted in USA; Setting: The study was conducted at the University of Arizona
Line of therapy	2nd line
Duration of study	Intervention time: 4 weeks
Method of assessment of guideline condition	Adequate method of assessment/diagnosis: DSM-IV
Stratum	Children (up to 18 years)
Subgroup analysis within study	Not stratified but pre-specified: Children with Pervasive Developmental Disorder (PDD)
Inclusion criteria	Participants were 3- to 5-year-old pre-schoolers who met the DSM-IV-TR criteria for autistic disorder (AD), Asperger disorder, or PDD Not Otherwise Specified (NOS) supported by the Autism Diagnostic Interview—Revised (ADI-R) and the Autism Diagnostic Observation Schedule (ADOS), or for developmental delays defined by intelligence quotient (IQ) and=or Vineland Adaptive Behavior Scales (VABS) composite score of below 70 □ 5. Subjects were included only if they exhibited impairing symptoms of hyperactivity and impulsivity in multiple settings (e.g., home, school, or other community places, such as Sunday school,

01 0000775
Ghuman 2009 ²⁷⁵
library, restaurant) for at least 6 months. The pre-schoolers also had to meet severity criteria based on the Hyperactive-Impulsive subscale T-score of 65, 1.5 standard deviation (SD) (93rd percentile) above the age-and sex-adjusted mean on either the Conners' Parent Rating Scale—Revised or Conners' Teacher Rating Scale—Revised (CPRS-R or CTRS-R) (Conners 2001). Impairment criteria included a score of 60 or below on the Children's Global Assessment Scale (CGAS) (Shaffer et al. 1983) and a score of moderate or above on the Clinical Global Impressions—Severity (CGI-S) scale (Guy 1976).
Exclusion criteria were: (1) Prior failed treatment with MPH defined as a minimum of 5 weeks of MPH at 15mg=day for children weighing □18.0 kg and 20 mg=day for children weighing >18.0 kg at the time of entering the study; (2) concurrent medications having central nervous system (CNS) effects (including any psychotropic medications); (3) history of tics; (4) major medical condition that could be affected negatively by MPH; and (5) diagnosis of bipolar disorder, psychosis, significant suicidality, or other psychiatric disorders requiring treatment with additional medication.
Participants were recruited through referrals from paediatricians, pre-school teachers, and interested parents in response to study flyers, media advertising, and word of mouth.
Age - Mean (SD): 4.8 (1.0)Range= 3-5 years. Gender (M:F): 13/1. Ethnicity: 64.3% Caucasian and 35.7% Hispanic
1. ADHD subtype: Not applicable / Not stated / Unclear (Not reported). 2. Age: Pre-schoolers (<6 years) 3. At risk population: General population 4. Comorbidities: Mixed (Autism (35.71%), PDD (50%), Intellectual disability (14.29%)). 5. Diagnostic method: DSM 6. Line of treatment: Mixed line (including drug naive) (8 children were drug naive and 6 had received past trials of psychotropic medications). 7. Severity: Not applicable / Not stated / Unclear
Co-morbid psychiatric disorders included oppositional defiant disorder (ODD) in 3 children (21.4%), separation anxiety disorder in 2 children (14.3%), and adjustment disorder in 1 child (7.1%).
No indirectness
(n=17) Intervention 1: CNS stimulants - Methylphenidate (including modified-release preparations). MPH was administered in gel capsules and was initiated at 1.25 mg b.i.d; subsequent dose adjustments were made weekly during clinic visits based on clinical impression until an optimal dose that produced the maximal effect with minimal side effects was reached. Sometimes, the dose was titrated at a slower rate if the pre-schooler experienced moderate adverse event. Following a week long single-blind titration, each child entered a 4-week double-blind crossover phase with 2 weeks of placebo and 2 weeks of the child's "best dose" in random order— either placebo—MPH or MPH—placebo. Duration 2 weeks. Concurrent medication/care: Con- current medications during the trial included a 2-day course of prednisone and albuterol inhaler for asthma, flonase nasal spray for nasal congestion, and atropine eye drops for lazy eye in 1 child each. Melatonin was added during the study for sleep problems in 3 children. Further details: 1. Dose: 2. Method of titration:

Study	Ghuman 2009 ²⁷⁵
	(n=17) Intervention 2: No treatment - Placebo. Matching placebo. Duration 2 weeks. Concurrent medication/care: Con- current medications during the trial included a 2-day course of prednisone and albuterol inhaler for asthma, flonase nasal spray for nasal congestion, and atropine eye drops for lazy eye in 1 child each. Melatonin was added during the study for sleep problems in 3 children. Further details: 1. Dose: 2. Method of titration:
Funding	Academic or government funding (National Institute of Mental Health grant K23 MH01883 and Arizona Institute of Mental Health Research grants to J.K.G.)

RESULTS (NUMBERS ANALYSED) AND RISK OF BIAS FOR COMPARISON: MPH GROUP versus PLACEBO GROUP

- Actual outcome for Children (up to 18 years): Conners' Parent Rating Scale-Revised-DSM-IV-ADHD Subscale-PDD subgroup at 4 weeks; Group 1: mean 21.83 (SD 8.06); n=7, Group 2: mean 30.75 (SD 9.18); n=7
- Risk of bias: All domain Low, Selection Low, Blinding Low, Incomplete outcome data Low, Outcome reporting Low, Measurement Low, Crossover Low, Subgroups Low; Indirectness of outcome: No indirectness; Baseline details: there were no significant differences in the age, gender, or CPRS-R-DSM-IV-ADHD subscale scores; Group 1 Number missing: ; Group 2 Number missing:
- Actual outcome for Children (up to 18 years): Nisonger Child Behavior Rating Form-Parent-Hyperactive Subscale-Entire Developmental Disorder sample at 4 weeks; Group 1: mean 10.5 (SD 3.78); n=7, Group 2: mean 14.14 (SD 6.75); n=7
- Risk of bias: All domain Low, Selection Low, Blinding Low, Incomplete outcome data Low, Outcome reporting Low, Measurement Low, Crossover Low, Subgroups Low; Indirectness of outcome: No indirectness; Baseline details: there were no significant differences in the age, gender, or CPRS-R-DSM-IV-ADHD subscale scores; Group 1 Number missing: ; Group 2 Number missing:
- Actual outcome for Children (up to 18 years): Conners' Parent Rating Scale-Revised-DSM-IV-ADHD Subscale-Entire Developmental Disorder sample at 4 weeks:
- Risk of bias: All domain Low, Selection Low, Blinding Low, Incomplete outcome data Low, Outcome reporting Low, Measurement Low, Crossover Low, Subgroups Low; Indirectness of outcome: No indirectness; Baseline details: there were no significant differences in the age, gender, or CPRS-R-DSM-IV-ADHD subscale scores; Group 1 Number missing:; Group 2 Number missing:
- Actual outcome for Children (up to 18 years): Nisonger Child Behavior Rating Form-Parent-Hyperactive Subscale-PDD subgroup at 4 weeks; Group 1: mean 10.5 (SD 3.83); n=7, Group 2: mean 14.14 (SD 6.75); n=7
- Risk of bias: All domain Low, Selection Low, Blinding Low, Incomplete outcome data Low, Outcome reporting Low, Measurement Low, Crossover Low, Subgroups Low; Indirectness of outcome: No indirectness; Baseline details: there were no significant differences in the age, gender, or CPRS-R-DSM-IV-ADHD subscale scores; Group 1 Number missing: ; Group 2 Number missing:
- Actual outcome for Children (up to 18 years): Clinical Global Impressions (CGI)-Global Improvement score-Clinician-PDD subgroup at 4 weeks; Group 1: mean 1.75 (SD 1.14); n=7, Group 2: mean 3 (SD 1.04); n=7
- Risk of bias: All domain Low, Selection Low, Blinding Low, Incomplete outcome data Low, Outcome reporting Low, Measurement Low, Crossover

Study Ghuman 2009²⁷⁵

- Low, Subgroups Low; Indirectness of outcome: No indirectness; Baseline details: there were no significant differences in the age, gender, or CPRS-R-DSM-IV-ADHD subscale scores; Group 1 Number missing: ; Group 2 Number missing:
- Actual outcome for Children (up to 18 years): Clinical Global Impressions (CGI)-Global Improvement score-Clinician-Entire DD Sample at 4 weeks; Group 1: mean 1.71 (SD 10.7); n=7, Group 2: mean 2.79 (SD 1.12); n=7

Risk of bias: All domain - Very high, Selection - High, Blinding - High, Incomplete outcome data - Low, Outcome reporting - Low, Measurement - Low, Crossover - High, Subgroups - Low; Indirectness of outcome: No indirectness; Baseline details: there were no significant differences in the age, gender, or CPRS-R-DSM-IV-ADHD subscale scores; Group 1 Number missing: ; Group 2 Number missing:

- Actual outcome for Children (up to 18 years): CGI- Severity of Illness score-Clinician-PDD subgroup at 4 weeks; Group 1: mean 4.42 (SD 0.79); n=7, Group 2: mean 5 (SD 0.74); n=7; CGI- Severity of Illness score-Clinician 0-7 Top=High is poor outcome
- Risk of bias: All domain Very high, Selection High, Blinding High, Incomplete outcome data Low, Outcome reporting Low, Measurement Low, Crossover High, Subgroups Low; Indirectness of outcome: No indirectness; Baseline details: there were no significant differences in the age, gender, or CPRS-R-DSM-IV-ADHD subscale scores; Group 1 Number missing: ; Group 2 Number missing:
- Actual outcome for Children (up to 18 years): CGI- Severity of Illness score-Clinician-Entire DD sample at 4 weeks; Group 1: mean 4.36 (SD 0.74); n=7, Group 2: mean 4.86 (SD 0.77); n=7
- Risk of bias: All domain Very high, Selection High, Blinding High, Incomplete outcome data Low, Outcome reporting Low, Measurement Low, Crossover High, Subgroups Low; Indirectness of outcome: No indirectness; Baseline details: there were no significant differences in the age, gender, or CPRS-R-DSM-IV-ADHD subscale scores; Group 1 Number missing: ; Group 2 Number missing:
- Actual outcome for Children (up to 18 years): Children's Global Assessment Scale-PDD subgroup at 4 weeks; Group 1: mean 54.33 (SD 6.85); n=7, Group 2: mean 49.5 (SD 5.05); n=7
- Risk of bias: All domain Very high, Selection High, Blinding High, Incomplete outcome data Low, Outcome reporting Low, Measurement Low, Crossover High, Subgroups Low; Indirectness of outcome: No indirectness; Baseline details: there were no significant differences in the age, gender, or CPRS-R-DSM-IV-ADHD subscale scores; Group 1 Number missing: ; Group 2 Number missing:
- Actual outcome for Children (up to 18 years): Children's Global Assessment Scale-Entire DD sample at 4 weeks; Group 1: mean 55.14 (SD 6.63); n=7, Group 2: mean 51.86 (SD 7.62); n=7
- Risk of bias: All domain Low, Selection Low, Blinding Low, Incomplete outcome data Low, Outcome reporting Low, Measurement Low, Crossover Low, Subgroups Low; Indirectness of outcome: No indirectness; Baseline details: there were no significant differences in the age, gender, or CPRS-R-DSM-IV-ADHD subscale scores; Group 1 Number missing: ; Group 2 Number missing:

Protocol outcomes not reported by the
study

Quality of life at <3- or >6-months; CGI at <3- or >6-months; Behavioural outcomes at <3- or >6-months; Serious adverse events at AII; Dropped out due to adverse events at <3- or >6-months; Risky behaviour at <3- or >6-months; Employment at >6-months; Academic outcomes (literacy and numeracy) at <3- or >6-months; Emotional dysregulation at <3- or >6-months

Study	Ginsberg 2012 ²⁸²
Study type	RCT (Patient randomised; Parallel)

NICE

2018.

All rights reserved. Subject to Notice of rights

Study	Ginsberg 2012 ²⁸²
	MPH. None of the inmates were known to be non-responsive or intolerant to MPH.). 7. Severity: Severe (Baseline scores on CAARS-O:SV, ASRS, CGI-S and GAF show participants had severe ADHD).
Extra comments	23.3% of the study population reported lifetime psychiatry co-morbidity of autism-spectrum disorder, 73% reported mood and anxiety disorder, 100% reported conduct disorder, 97% had antisocial personality disorder and 10% demonstrated psychotherapy as a comorbidity. All participants had a lifetime substance use disorder
Indirectness of population	Serious indirectness: 14% have had previous treatment
Interventions	(n=15) Intervention 1: CNS stimulants - Methylphenidate (including modified-release preparations). Osmotic-release oral system (OROS) methylphenidate was titrated from 36 mg/day for 4 days to 54 mg/day for 3 days and then to 72 mg/day for the remaining 4 weeks. Duration 5 weeks. Concurrent medication/care: Concurrent medication not interfering with methylphenidate was permitted for treating comorbid disorders, as long as doses were stable for at least 1 month at baseline. Medications interfering with methylphenidate had to be tapered off before the baseline visit took place. Further details: 1. Dose: Not applicable / Not stated / Unclear (72mg/day). 2. Method of titration: Fixed dose (Titrated to fixed dose of 72mg/day). (n=15) Intervention 2: No treatment - Placebo. Matching Placebo. Duration 5 weeks. Concurrent medication/care: Concurrent medication not interfering with methylphenidate was permitted for treating comorbid disorders, as long as doses were stable for at least 1 month at baseline. Medications interfering with methylphenidate had to be tapered off before the baseline visit took place. Further details: 1. Dose: 2. Method of titration:
Funding	Academic or government funding (Swedish Ministry of Health and Social Affairs and Stockholm Council, Sweden)

RESULTS (NUMBERS ANALYSED) AND RISK OF BIAS FOR COMPARISON: OROS MPH versus PLACEBO GROUP

- Actual outcome for Adult: Self-reported ADHD Symptoms Total score (Adult self-report scale) at 5 weeks; Group 1: mean 36.8 (SD 13.2); n=15, Group 2: mean 54.7 (SD 9.78); n=15; Risk of bias: Low; Indirectness of outcome: No indirectness
- Actual outcome for Adult: CGI-S ADHD at 5 weeks; Group 1: mean 4.1 (SD 0.22); n=15, Group 2: mean 5.7 (SD 0.69); n=15; Risk of bias: Low; Indirectness of outcome: No indirectness
- Actual outcome for Adult: >25% reduction in ADHD Symptoms Total score (Conners' Adult ADHD Rating Scale) at 5 weeks; Group 1: 13/15, Group 2: 0/15; Risk of bias: Low; Indirectness of outcome: No indirectness

Study	Ginsberg 2012 ²⁸²		
Protocol outcome 2: Behavioural outcomes at <3- or >6-months - Actual outcome for Adult: Global Assessment of Functioning at 5 weeks; Group 1: mean 55.2 (SD 13.4); n=15, Group 2: mean 39.4 (SD 6.91); n=15; Risk of bias: Low; Indirectness of outcome: No indirectness			
Protocol outcomes not reported by the study	Quality of life at <3- or >6-months; CGI at <3- or >6-months; Serious adverse events at All; Dropped out due to adverse events at <3- or >6-months; Risky behaviour at <3- or >6-months; Employment at >6-months; Academic outcomes (literacy and numeracy) at <3- or >6-months; Emotional dysregulation at <3- or >6-months		
Risk of bias details	Low risk of bias		

Study	Goodman 2016 ²⁸⁷
Study type	RCT (Patient randomised; Parallel)
Number of studies (number of participants)	(n=357)
Countries and setting	Conducted in USA; Setting: 35 clinical sites in the US
Line of therapy	Unclear
Duration of study	Intervention time: 6 weeks
Method of assessment of guideline condition	Adequate method of assessment/diagnosis: DSM-IV
Stratum	Adult
Subgroup analysis within study	Not applicable
Inclusion criteria	Define
Exclusion criteria	Define
Recruitment/selection of patients	Between July 2009 and February 2010
Age, gender and ethnicity	Age - Range: 18 to 65 years. Gender (M:F): Define. Ethnicity: 82% white, 11% black, 6% Asian, 1% other
Further population details	1. ADHD subtype: All/mixed subtypes (81% combined, 17% inattentive, 2% hyperactive/impulsive). 2. Age: Adults 18-65 years) 3. At risk population: General population 4. Comorbidities: Not applicable / Not stated / Unclear 5. Diagnostic method: DSM 6. Line of treatment: Not applicable / Not stated / Unclear 7. Severity: Moderate (AISRS score of above 24).
Indirectness of population	No indirectness
Interventions	(n=178) Intervention 1: CNS stimulants - Methylphenidate (including modified-release preparations) .

Study	Goodman 2016 ²⁸⁷
	Subjects were given 18mg/day of MPH which could be increased at each subsequent 3 weekly visits to 36mg, 54mg and 72mg until the participant reached an AISRS score of less than 18 or a limit of tolerability. Mean (SD) daily dose was 54.89mg(15.75mg). Duration 6 weeks. Concurrent medication/care: Not specified Further details: 1. Dose: Mixed 2. Method of titration: Titrated to optimum dose (n=179) Intervention 2: No treatment - Placebo. Placebo. Duration 6 weeks. Concurrent medication/care: Not specified Further details: 1. Dose: 2. Method of titration:
Funding	Study funded by industry (Ortho-McNeil Janssen Scientific Affairs)
Funding	Study funded by industry (Ortho-McNeil Janssen Scientific Affairs)

RESULTS (NUMBERS ANALYSED) AND RISK OF BIAS FOR COMPARISON: METHYLPHENIDATE (INCLUDING MODIFIED-RELEASE PREPARATIONS) versus PLACEBO

Protocol outcome 1: ADHD symptoms at <3- or >6-months

- Actual outcome for Adult: AlSRS total scores at 6 weeks; Group 1: mean -17.1 (SD 12.44); n=174, Group 2: mean -11.7 (SD 13.3); n=175; AISRS ? Top=High is poor outcome

Risk of bias: All domain - High, Selection - Low, Blinding - Low, Incomplete outcome data - High, Outcome reporting - Low, Measurement - Low, Crossover - Low; Indirectness of outcome: No indirectness; Group 1 Number missing: 37; Group 2 Number missing: 41

Protocol outcome 2: Dropped out due to adverse events at <3- or >6-months

- Actual outcome for Adult: Drop out due to adverse events at 6 weeks; Group 1: 8/178, Group 2: 5/179

Risk of bias: All domain - Low, Selection - Low, Blinding - Low, Incomplete outcome data - Low, Outcome reporting - Low, Measurement - Low, Crossover - Low; Indirectness of outcome: No indirectness; Group 1 Number missing: 37; Group 2 Number missing: 41

Protocol outcomes not reported by the	Quality of life at <3- or >6-months; CGI at <3- or >6-months; Behavioural outcomes at <3- or >6-months;
study	Serious adverse events at All; Risky behaviour at <3- or >6-months; Employment at >6-months; Academic
	outcomes (literacy and numeracy) at <3- or >6-months; Emotional dysregulation at <3- or >6-months

Study	Goto 2013 ²⁸⁸
Study type	RCT (Patient randomised; Parallel)
Number of studies (number of participants)	(n=391)
Countries and setting	Conducted in Japan; Setting: 45 study sites in Asia

Study	Goto 2013 ²⁸⁸
Line of therapy	Mixed line
Duration of study	Intervention time: 10 weeks
Method of assessment of guideline condition	Adequate method of assessment/diagnosis: DSM-IV
Stratum	Adult
Subgroup analysis within study	Not applicable
Inclusion criteria	(1) additional historical diagnosis of ADHD during childhood (2) score of 2 or more on at least 6 items of either the inattentive or hyperactive/impulsive subscales of CAARS)3_ CGI-S score of 4 or more
Exclusion criteria	(1) bipolar disorder (2) schizophrenia (3) depressive disorder or any current anxiety disorder
Recruitment/selection of patients	Not specified
Age, gender and ethnicity	Age - Mean (SD): 32.2(8). Gender (M:F): 185:203. Ethnicity: Not specified
Further population details	1. ADHD subtype: All/mixed subtypes (48.7% combined, 49.2% inattentive, 2.1% hyperactive/impulsive). 2. Age: Adults 18-65 years) 3. At risk population: Not applicable / Not stated / Unclear 4. Comorbidities: Not applicable / Not stated / Unclear 5. Diagnostic method: DSM 6. Line of treatment: Mixed line (including drug naive) (21.9% had prior stimulant exposure). 7. Severity: Mixed (CGI-S score of 4 or more).
Extra comments	ADHD
Indirectness of population	No indirectness
Interventions	(n=195) Intervention 1: CNS stimulants - Atomoxetine. Initiated at 40mg a day and increased to 80mg 2 weeks later. Depending on response, this could be increased to 105mg and 120mg at 2 week intervals. Patients were discontinued if they were unable to tolerate 80mg/day. Duration 10 weeks. Concurrent medication/care: Not reported Further details: 1. Dose: Not applicable / Not stated / Unclear 2. Method of titration: Fixed dose (n=196) Intervention 2: No treatment - Placebo. No details given . Duration 10 weeks. Concurrent medication/care: Not reported Further details: 1. Dose: Not applicable / Not stated / Unclear 2. Method of titration: Not applicable / Not stated / Unclear
Funding	Study funded by industry (Eli Lilly)
RESULTS (NUMBERS ANALYSED) AND RISK OF BIAS FOR COMPARISON: ATOMOXETINE versus PLACEBO	

Study Goto 2013²⁸⁸

Protocol outcome 1: Quality of life at <3- or >6-months

- Actual outcome for Adult: AAQoL at 10 weeks; Group 1: mean 12.8 (SD 15.9); n=193, Risk of bias: High; Indirectness of outcome: No indirectness

Protocol outcome 2: ADHD symptoms at <3- or >6-months

- Actual outcome for Adult: CAARS total score at 10 weeks; Group 1: mean -14.3 (SD 10.4); n=191, Risk of bias: High; Indirectness of outcome: No indirectness
- Actual outcome for Adult: CAARS Inattention subscale at 10 weeks; Group 1: mean -8.2 (SD 6); n=191, Risk of bias: High; Indirectness of outcome: No indirectness
- Actual outcome for Adult: CAARS Hyperactivity subscale at 10 weeks; Group 1: mean -6.1 (SD 5.3); n=191, Risk of bias: High; Indirectness of outcome: No indirectness

Protocol outcome 3: Behavioural outcomes at <3- or >6-months

- Actual outcome for Adult: BRIEF-A at 10 weeks; Group 1: mean -10.7 (SD 13.6); n=193, Group 2: mean -6.1 (SD 10.4); n=195; BRIEF-A 0-100 Top=High is poor outcome; Risk of bias: High; Indirectness of outcome: No indirectness

Protocol outcome 4: Dropped out due to adverse events at <3- or >6-months

- Actual outcome for Adult: Discontinuation due to adverse events at 10 weeks; Group 1: 10/195, Group 2: 3/196; Risk of bias: High; Indirectness of outcome: No indirectness

Protocol outcomes not reported by the study	CGI at <3- or >6-months; Serious adverse events at All; Risky behaviour at <3- or >6-months; Employment at >6-months; Academic outcomes (literacy and numeracy) at <3- or >6-months; Emotional dysregulation at <3- or >6-months
Risk of bias details	High risk of bias

Study	Greenhill 2002 ²⁹³
Study type	RCT (Patient randomised; Parallel)
Number of studies (number of participants)	(n=321)
Countries and setting	Conducted in USA; Setting: 32 centres in the US
Line of therapy	Mixed line
Duration of study	Intervention time: 3 weeks
Method of assessment of guideline condition	Adequate method of assessment/diagnosis: DSM-IV
Stratum	Children (up to 18 years)

2018.

All rights reserved. Subject to Notice of rights

study

Greenhill 2002²⁹³ Study PREPARATIONS) versus PLACEBO Protocol outcome 1: ADHD symptoms at <3- or >6-months - Actual outcome for Children (up to 18 years): CGI-I responders (score of 1 or 2) at 3 weeks; Group 1: 125/154, Group 2: 78/156 Risk of bias: All domain - Very high, Selection - Low, Blinding - Low, Incomplete outcome data - High, Outcome reporting - Low, Measurement - Low, Crossover - Low, Other 1 - High; Indirectness of outcome: No indirectness; Group 1 Number missing: 17; Group 2 Number missing: 28 Protocol outcome 2: Serious adverse events at All - Actual outcome for Children (up to 18 years): Serious Adverse events at 3 weeks; Group 1: 0/155, Group 2: 0/159 Risk of bias: All domain - Very high, Selection - Low, Blinding - Low, Incomplete outcome data - High, Outcome reporting - Low, Measurement - Low, Crossover - Low, Other 1 - High: Indirectness of outcome: No indirectness; Group 1 Number missing: 17; Group 2 Number missing: 28 Protocol outcome 3: Dropped out due to adverse events at <3- or >6-months - Actual outcome for Children (up to 18 years): Discontinuation due to adverse events at 3 weeks; Group 1: 2/155, Group 2: 0/159 Risk of bias: All domain - Very high, Selection - Low, Blinding - Low, Incomplete outcome data - High, Outcome reporting - Low, Measurement - Low, Crossover - Low, Other 1 - High; Indirectness of outcome: No indirectness; Group 1 Number missing: 17; Group 2 Number missing: 28 Protocol outcomes not reported by the Quality of life at <3- or >6-months; CGI at <3- or >6-months; Behavioural outcomes at <3- or >6-months; Risky behaviour at <3- or >6-months; Employment at >6-months; Academic outcomes (literacy and

Study	Hamedi 2014 ³⁰⁶
Study type	RCT (Patient randomised; Parallel)
Number of studies (number of participants)	1 (n=42)
Countries and setting	Conducted in Iran; Setting: Roozbeh Hospital (Tehran University of Medical Sciences, Tehran, Iran)
Line of therapy	Unclear
Duration of study	Intervention time: 6 weeks

numeracy) at <3- or >6-months; Emotional dysregulation at <3- or >6-months

Method of assessment of guideline condition	Adequate method of assessment/diagnosis: DSM-IV-TR
Stratum	Adult
Subgroup analysis within study	Not applicable
Inclusion criteria	None specified
Exclusion criteria	(1) Any chronic medical condition such as cardiovascular disease, epilepsy and brain organic disease (2) Substance abuse or dependence during last 6 months (3) Pregnancy or breastfeeding (4) IQ of <75 (5) Unstable psychiatric state (e.g. suicide, aggression, (6) Any psychotropic medication usage currently (7) Any usage of methylphenidate, atomoxetine, amphetamines or other ADHD medications in the last 3 months (8) bipolar disorder
Recruitment/selection of patients	Outpatients who were referred to a psychiatrist for psychiatric evaluation, between January 2013 to March 2014.
Age, gender and ethnicity	Age - Range: 20 to 60 years. Gender (M:F): 27:15. Ethnicity: 100% Persian
Further population details	1. ADHD subtype: Not applicable / Not stated / Unclear (Not specified). 2. Age: Adults 18-65 years) 3. At risk population: Not applicable / Not stated / Unclear 4. Comorbidities: Not applicable / Not stated / Unclear (Not specified). 5. Diagnostic method: DSM 6. Line of treatment: Not applicable / Not stated / Unclear (Unclear. Any usage of methylphenidate, atomoxetine, amphetamines or other ADHD medications in the last 3 months was an exclusion criteria). 7. Severity: Not applicable / Not stated / Unclear
Indirectness of population	Serious indirectness: Previous treatment not specified
Interventions	(n=21) Intervention 1: Bupropion . Each patient was randomly assigned to receive treatment either with bupropion (starting with 75mg/day to a maximum of 150mg/day). The average dose of bupropion administered for cases was 150mg/d. No further details. Duration 6 weeks. Concurrent medication/care: Not specified

© NICE 2018. All riahts reserved. Subject to Notice of riahts.

Group 2 Number missing:

	Further details: 1. Dose: Mixed 2. Method of titration: Titrated to optimum dose
	(n=21) Intervention 2: No treatment - Placebo. Placebo. Duration 6 weeks. Concurrent medication/care: No
	details Further details: 1. Dose: Not applicable / Not stated / Unclear 2. Method of titration:
Funding	Academic or government funding (Tehran University of Medical Sciences)
RESULTS (NUMBERS ANALYSED) A	AND RISK OF BIAS FOR COMPARISON: BUPROPION versus PLACEBO
Protocol outcome 1: ADHD symptoms at <3- or >6-months - Actual outcome for Adult: CAARS final values at 6 weeks; Group 1: mean 23.71 (SD 15.34); n=21,	
Risk of bias: All domain - Low, Selection - Low, Blinding - Low, Incomplete outcome data - Low, Outcome reporting - Low, Measurement - Low, Crossover - Low; Indirectness of outcome: No indirectness; Baseline details: Subtype, comorbidities, previous treatment not specified; Group 1 Number missing:;	

Protocol outcomes not reported by the	Quality of life at <3- or >6-months; CGI at <3- or >6-months; Behavioural outcomes at <3- or >6-months;
study	Serious adverse events at All; Dropped out due to adverse events at <3- or >6-months; Risky behaviour at <3-
	or >6-months; Employment at >6-months; Academic outcomes (literacy and numeracy) at <3- or >6-months;
	Emotional dysregulation at <3- or >6-months

Study	NCT00844753 trial: Handen 2015 ³⁰⁹
Study type	RCT (Site randomised; Parallel)
Number of studies (number of participants)	1 (n=128)
Countries and setting	Conducted in USA; Setting: multicentre trial in 3 US sites (University of Pittsburgh Medical Centre, Ohio State University, University of Pittsburgh and University of Rochester
Line of therapy	Unclear

Study	NCT00844753 trial: Handen 2015 ³⁰⁹
Duration of study	Intervention time: 10 weeks
Method of assessment of guideline condition	Adequate method of assessment/diagnosis: DSM-IV
Stratum	Children (up to 18 years): Children with ASD+ADHD symptoms
Subgroup analysis within study	Not applicable
Inclusion criteria	All study participants underwent a complete assessment to establish diagnosis of autistic disorder, pervasive developmental disorder – not otherwise specified (PDD-NOS), or Asperger's disorder based upon the Diagnostic and Statistical Manual of Mental Disorders Fourth Edition (DSM-IV-TR). Participants had a minimum mental age of 24 months and demonstrated significant symptoms of overactivity and/or inattention at both home and school based on a mean item score >1.50 on the parent and teacher completed SNAP scales and CGI-S >4.
Exclusion criteria	Rett disorder, childhood disintegrative disorder, lifetime diagnosis of schizophrenia or other psychotic disorder, bipolar disorder or current diagnosis of depression/OCD. Other exclusion criteria included a prior adequate trial of ATX (minimum of at least 4 weeks within the last 2 years), regular usage of beta adrenergic blocking agents, asthma medicine and prior involvement in a highly structured parent training program
Recruitment/selection of patients	from January 2009 to April 2014, participants were screened at the participating sites
Age, gender and ethnicity	Age - Mean (SD): 8.1 (2.1) Range=5-14 years. Gender (M:F): 109/19. Ethnicity: White 82%, African American 7.8%, 8% multiracial and 2% other
Further population details	1. ADHD subtype: Not applicable / Not stated / Unclear (not reported). 2. Age: 3. At risk population: 4. Comorbidities: 5. Diagnostic method: 6. Line of treatment: Mixed line (including drug naive) (55% drug naive although unsure if this includes children taking melatonin). 7. Severity:
Extra comments	Patients underwent an ASD diagnostic assessment and cognitive assessment. Both parents and teachers completed behaviour rating scales to confirm symptoms and assess levels of non-compliance. Patients were enrolled irrespective of severity of non-compliance scores. Co-morbid conditions not reported
Indirectness of population	No indirectness
Interventions	(n=32) Intervention 1: CNS stimulants - Atomoxetine. Once study eligibility was established, participants were randomised to 1 of 4 treatment arms. Dose adjustments were made at week 6. Families assigned to Parent Training (PT) met weekly for 1:1 sessions with a PT clinician for 60-90 minutes. Final dose= 49.8 (23.3) mg. Duration 10 weeks. Concurrent medication/care: Participants were free of psychotropic medications (with the exception of melatonin or low dose clonidine i.e < 0.3 mg/day for sleep) for 2 weeks before study randomisation. A single anticonvulsant for seizure control was allowed provided that stable doses and seizure free status had been six months or more.

Study

NCT00844753 trial: Handen 2015³⁰⁹

Further details: 1. Dose: 2. Method of titration:

(n=32) Intervention 2: Combination - See description. Atomoxetine (ATX) + Parent Training (PT). Once study eligibility was established, participants were randomised to 1 of 4 treatment arms. Dose adjustments were made at week 6. Families assigned to Parent Training (PT) met weekly for 1:1 sessions with a PT clinician for 60-90 minutes. Final dose= 40.0 (18.4) mg. Duration 10 weeks. Concurrent medication/care: Participants were free of psychotropic medications (with the exception of melatonin or low dose clonidine i.e < 0.3 mg/day for sleep) for 2 weeks before study randomisation. A single anticonvulsant for seizure control was allowed provided that stable doses and seizure free status had been six months or more. Further details: 1. Dose: 2. Method of titration:

(n=32) Intervention 3: Combination - See description. Placebo (PLA) + Parent Training (PT). Once study eligibility was established, participants were randomised to 1 of 4 treatment arms. Dose adjustments were made at week 6. Families assigned to Parent Training (PT) met weekly for 1:1 sessions with a PT clinician for 60-90 minutes. Final dose= 42.4 (14.3) mg. Duration 10 weeks. Concurrent medication/care: Participants were free of psychotropic medications (with the exception of melatonin or low dose clonidine i.e < 0.3 mg/day for sleep) for 2 weeks before study randomisation. A single anticonvulsant for seizure control was allowed provided that stable doses and seizure free status had been six months or more. Further details: 1. Dose: 2. Method of titration:

(n=32) Intervention 4: Combination - See description. Placebo. Once study eligibility was established, participants were randomised to 1 of 4 treatment arms. Final dose= 45.6 (20.3) mg. Duration 10. Concurrent medication/care: Participants were free of psychotropic medications (with the exception of melatonin or low dose clonidine i.e < 0.3 mg/day for sleep) for 2 weeks before study randomisation. A single anticonvulsant for seizure control was allowed provided that stable doses and seizure free status had been six months or more.

Further details: 1. Dose: 2. Method of titration:

(n=64) Intervention 5: No treatment - Placebo. Combination of two placebo arms. Duration 10 weeks. Concurrent medication/care: Participants were free of psychotropic medications (with the exception of melatonin or low dose clonidine i.e < 0.3 mg/day for sleep) for 2 weeks before study randomisation. A single anticonvulsant for seizure control was allowed provided that stable doses and seizure free status had been six months or more.

Further details: 1. Dose: 2. Method of titration:

(n=64) Intervention 6: Combination - See description. Two ATX treatment arms. Duration 10 weeks. Concurrent medication/care: Participants were free of psychotropic medications (with the exception of

Study	NCT00844753 trial: Handen 2015 ³⁰⁹
	melatonin or low dose clonidine i.e < 0.3 mg/day for sleep) for 2 weeks before study randomisation. A single anticonvulsant for seizure control was allowed provided that stable doses and seizure free status had been six months or more. Further details: 1. Dose: 2. Method of titration:
Funding	Equipment / drugs provided by industry (Trial was supported from the National Institute of mental Health to Ohio State University, University of Pittsburgh and University of Rochester)

RESULTS (NUMBERS ANALYSED) AND RISK OF BIAS FOR COMPARISON: ATX GROUP versus PLA GROUP

Protocol outcome 1: ADHD symptoms at <3- or >6-months

- Actual outcome for Children (up to 18 years): Parent Swanson, Nolam and Pelham Score (SNAP)-Total ADHD score at 10 week; Group 1: mean 1.24 (SD 0.56); n=29, Group 2: mean 1.74 (SD 0.86); n=21; SNAP 0-3 Top=High is poor outcome

Risk of bias: All domain - Very high, Selection - High, Blinding - High, Incomplete outcome data - High, Outcome reporting - Low, Measurement - Low, Crossover - Low, Subgroups - Low, Comments - ATX assignment was double blind however PT assignment was rater-single blind (family, behavior therapist and study co-ordinator were aware of assignment) but other study personnel remained blinded; Indirectness of outcome: No indirectness; Baseline details: difference in ethnicity, baseline CGI-s scores; Group 1 Number missing: 3, Reason: inadequate improvement, behavioural adverse event, lost to follow up, unable to swallow medicine, other; Group 2 Number missing: 11, Reason: inadequate improvement, behavioural adverse event, physical adverse event, lost to follow up, unable to swallow medicine, other

- Actual outcome for Children (up to 18 years): Parent Swanson, Nolam and Pelham Score (SNAP)-Inattention score at 10 week; Group 1: mean 1.45 (SD 0.71); n=25, Group 2: mean 1.79 (SD 0.84); n=21

Risk of bias: All domain - Very high, Selection - High, Blinding - High, Incomplete outcome data - High, Outcome reporting - Low, Measurement - Low, Crossover - Low, Subgroups - Low, Comments - ATX assignment was double blind however PT assignment was rater-single blind (family, behavior therapist and study co-ordinator were aware of assignment) but other study personnel remained blinded; Indirectness of outcome: No indirectness; Baseline details: difference in ethnicity, baseline CGI-s scores; Group 1 Number missing: 3, Reason: inadequate improvement, behavioural adverse event, lost to follow up, unable to swallow medicine, other; Group 2 Number missing: 11, Reason: inadequate improvement, behavioural adverse event, physical adverse event, lost to follow up, unable to swallow medicine, other

- Actual outcome for Children (up to 18 years): Parent Swanson, Nolam and Pelham Score (SNAP)-Hyperactivity score at 10 week; Group 1: mean 1.15 (SD 0.74); n=29, Group 2: mean 1.69 (SD 0.97); n=21

Risk of bias: All domain - Very high, Selection - High, Blinding - High, Incomplete outcome data - High, Outcome reporting - Low, Measurement - Low, Crossover - Low, Subgroups - Low, Comments - ATX assignment was double blind however PT assignment was rater-single blind (family, behavior therapist and study co-ordinator were aware of assignment) but other study personnel remained blinded; Indirectness of outcome: No indirectness; Baseline details: difference in ethnicity, baseline CGI-s scores; Group 1 Number missing: 3, Reason: inadequate improvement, behavioural adverse event, lost to follow up, unable to swallow medicine, other; Group 2 Number missing: 11, Reason: inadequate improvement, behavioural adverse event, physical adverse event, lost to follow up, unable to swallow medicine, other

Study

NCT00844753 trial: Handen 2015³⁰⁹

- Actual outcome for Children (up to 18 years): Teacher Swanson, Nolam and Pelham Score (SNAP)-Total ADHD score (LEAST SQUARE MEAN) at 10 week; Group 1: mean 1.49 (SD 0.74); n=29, Group 2: mean 1.44 (SD 0.85); n=21
- Risk of bias: All domain Very high, Selection High, Blinding High, Incomplete outcome data High, Outcome reporting Low, Measurement Low, Crossover Low, Subgroups Low, Comments ATX assignment was double blind however PT assignment was rater-single blind (family, behavior therapist and study co-ordinator were aware of assignment) but other study personnel remained blinded; Indirectness of outcome: No indirectness; Baseline details: difference in ethnicity, baseline CGI-s scores; Group 1 Number missing: 3, Reason: inadequate improvement, behavioural adverse event, lost to follow up, unable to swallow medicine, other; Group 2 Number missing: 11, Reason: inadequate improvement, behavioural adverse event, physical adverse event, lost to follow up, unable to swallow medicine, other
- Actual outcome for Children (up to 18 years): Teacher Swanson, Nolam and Pelham Score (SNAP)-Inattention score (LEAST SQUARE MEAN) at 10 week; Group 1: mean 1.66 (SD 0.78); n=29, Group 2: mean 1.63 (SD 0.98); n=21
- Risk of bias: All domain Very high, Selection High, Blinding High, Incomplete outcome data High, Outcome reporting Low, Measurement Low, Crossover Low, Subgroups Low, Comments ATX assignment was double blind however PT assignment was rater-single blind (family, behavior therapist and study co-ordinator were aware of assignment) but other study personnel remained blinded; Indirectness of outcome: No indirectness; Baseline details: difference in ethnicity, baseline CGI-s scores; Group 1 Number missing: 3, Reason: inadequate improvement, behavioural adverse event, lost to follow up, unable to swallow medicine, other; Group 2 Number missing: 11, Reason: inadequate improvement, behavioural adverse event, physical adverse event, lost to follow up, unable to swallow medicine, other
- Actual outcome for Children (up to 18 years): Teacher Swanson, Nolam and Pelham Score (SNAP)-Hyperactivity score (LEAST SQUARE MEAN) at 10 week; Group 1: mean 1.32 (SD 0.92); n=29, Group 2: mean 1.25 (SD 0.92); n=21
- Risk of bias: All domain Very high, Selection High, Blinding High, Incomplete outcome data High, Outcome reporting Low, Measurement Low, Crossover Low, Subgroups Low, Comments ATX assignment was double blind however PT assignment was rater-single blind (family, behavior therapist and study co-ordinator were aware of assignment) but other study personnel remained blinded; Indirectness of outcome: No indirectness; Baseline details: difference in ethnicity, baseline CGI-s scores; Group 1 Number missing: 3, Reason: inadequate improvement, behavioural adverse event, lost to follow up, unable to swallow medicine, other; Group 2 Number missing: 11, Reason: inadequate improvement, behavioural adverse event, physical adverse event, lost to follow up, unable to swallow medicine, other

RESULTS (NUMBERS ANALYSED) AND RISK OF BIAS FOR COMPARISON: ATX TREATMENT GROUPS versus PLACEBO GROUPS

Protocol outcome 1: Dropped out due to adverse events at <3- or >6-months

- Actual outcome for Children (up to 18 years): study dropout due to adverse event at 10 week; Group 1: 11/53, Group 2: 18/46
Risk of bias: All domain - Very high, Selection - High, Blinding - High, Incomplete outcome data - High, Outcome reporting - Low, Measurement - Low, Crossover - Low, Subgroups - Low, Comments - ATX assignment was double blind however PT assignment was rater-single blind (family, behavior therapist and study co-ordinator were aware of assignment) but other study personnel remained blinded; Indirectness of outcome: No indirectness; Baseline details: difference in ethnicity, baseline CGI-s scores; Group 1 Number missing: 11, Reason: inadequate improvement, behavioural adverse event, lost to follow up, unable to swallow medicine, other; Group 2 Number missing: 18, Reason: inadequate improvement, behavioural adverse event, physical adverse event, lost to follow up, unable to swallow medicine, other

Extra comments

Study	NCT00844753 trial: Handen 2015 ³⁰⁹
Protocol outcomes not reported by the study	Quality of life at <3- or >6-months; CGI at <3- or >6-months; Behavioural outcomes at <3- or >6-months; Serious adverse events at All; Risky behaviour at <3- or >6-months; Employment at >6-months; Academic outcomes (literacy and numeracy) at <3- or >6-months; Emotional dysregulation at <3- or >6-months
Study (subsidiary papers)	Harfterkamp 2012 ³¹⁶ (Harfterkamp 2014 ³¹⁵)
Study type	RCT (Patient randomised; Parallel)
Number of studies (number of participants)	1 (n=97)
Countries and setting	Conducted in Netherlands; Setting: Child and adolescent psychiatry centres (6 in total, 3 university and 3 non university)
Line of therapy	Unclear
Duration of study	Intervention time: 8 weeks
Method of assessment of guideline condition	Adequate method of assessment/diagnosis: DSM-IV
Stratum	Children (up to 18 years)
Subgroup analysis within study	Not applicable
Inclusion criteria	(1) diagnosis of ADHD and ASD (2) intelligence of at least IQ 60 (3) ADI-R scores above the cut-off for ADF (above 10 on the social interaction subscale, 8 for verbal subjects, 7 for nonverbal subjects, above 3 on restricted and repetitive behaviour subscale). (4) ADHD DSM-IV scores at least 1.5SD above the age norm for children's diagnostic subtype.
Exclusion criteria	(1) Weight of less than 20kg (2) psychosis, bipolar disorder, substance abuse, serious medical illness, history of seizures (3) ongoing use of psychoactive medications other than the study drug (4) intended start of psychotherapy or inpatient treatment. All other comorbidities were allowed. Prior experience with ADHD medication was not an exclusion criteria.
Recruitment/selection of patients	Not specified
Age, gender and ethnicity	Age - Range: 6 to 17 years. Gender (M:F): 83:14. Ethnicity: 99% White, 1% African
Further population details	1. ADHD subtype: All/mixed subtypes (Not specified). 2. Age: Mixed 3. At risk population: General population 4. Comorbidities: ASD 5. Diagnostic method: DSM 6. Line of treatment: Mixed line (including drug naive) (Less than 50% drug naive). 7. Severity: Not applicable / Not stated / Unclear (ADHD DSM-IV scores at least 1.5SD above the age norm for children's diagnostic subtype.).
F (ADUD and AOD

ADHD and ASD

Study (subsidiary papers)	Harfterkamp 2012 ³¹⁶ (Harfterkamp 2014 ³¹⁵)
Indirectness of population	No indirectness
Interventions	(n=48) Intervention 1: CNS stimulants - Atomoxetine. Titrated in 3 weeks to a fixed once daily dose of 1.2mg/kg per day (first week, 0.5mg/kg per day, second week 0.8mg/kg per day, third week 1.2mg/kg per day). Capsules were identical to placebo. Atomoxetine capsules were 5,10,20,25 or 40mg. All doses were given as two capsules taken together in the morning. Duration 8 weeks. Concurrent medication/care: Participants starting other psychoactive medication other than the study drug, or had structured psychotherapy or inpatient treatment had to discontinue Further details: 1. Dose: 2. Method of titration: (n=49) Intervention 2: No treatment - Placebo. Placebo. Duration 8 weeks. Concurrent medication/care: Participants starting other psychoactive medication other than the study drug, or had structured psychotherapy or inpatient treatment had to discontinue Further details: 1. Dose: 2. Method of titration:
Funding	Study funded by industry (Eli Lilly and Company)

RESULTS (NUMBERS ANALYSED) AND RISK OF BIAS FOR COMPARISON: ATOMOXETINE versus PLACEBO

Protocol outcome 1: ADHD symptoms at <3- or >6-months

- Actual outcome for Children (up to 18 years): ADHD-RS total change scores (adjusted for treatment, visit, baseline values MMRM) at 8 weeks; Group 1: mean 31.6 (SD 8.3); n=48, Group 2: mean 38.3 (SD 8.2); n=49; ADHD-RS-IV 0-54 Top=High is poor outcome; Risk of bias: High; Indirectness of outcome: No indirectness
- Actual outcome for Children (up to 18 years): ADHD-RS inattention subscore change scores (adjusted for treatment, visit, baseline values MMRM) at 8 weeks; Group 1: mean 17.2 (SD 4.4); n=48, Risk of bias: High; Indirectness of outcome: No indirectness
- Actual outcome for Children (up to 18 years): ADHD-RS hyperactivity-impulsivity subscore change scores (adjusted for treatment, visit, baseline values MMRM) at 8 weeks; Group 1: mean 14.5 (SD 5.1); n=48, Group 2: mean 18.4 (SD 4.8); n=49; ADHD-RS-IV 0-27 Top=High is poor outcome; Risk of bias: High; Indirectness of outcome: No indirectness
- Actual outcome for Children (up to 18 years): CGI-ADHD-I scores (dichotomised) at 8 weeks; Risk of bias: High; Indirectness of outcome: No indirectness
- Actual outcome for Children (up to 18 years): Conners Teachers Rating Scale (Revised, short form) ADHD score adjusted for baseline at 8 weeks; Group 1: mean 15.1 (SD 7.4); n=48, Group 2: mean 17.8 (SD 7.3); n=49; CTRS-R:S ADHD score? Top=High is poor outcome; Risk of bias: High; Indirectness of outcome: No indirectness
- Actual outcome for Children (up to 18 years): Conners Teachers Rating Scale (Revised, short form) oppositional score adjusted for baseline at 8 weeks ; Risk of bias: High; Indirectness of outcome: No indirectness
- Actual outcome for Children (up to 18 years): Conners Teachers Rating Scale (Revised, short form) hyperactivity score adjusted for baseline at 8 weeks; Risk of bias: High; Indirectness of outcome: No indirectness

Study (subsidiary papers) Harfterkamp 2012³¹⁶ (Harfterkamp 2014³¹⁵)

- Actual outcome for Children (up to 18 years): Conners Teachers Rating Scale (Revised, short form) cognitive/attention score - adjusted for baseline at 8 weeks; Risk of bias: High; Indirectness of outcome: No indirectness

Protocol outcome 2: Dropped out due to adverse events at <3- or >6-months

- Actual outcome for Children (up to 18 years): Drop out due to adverse events at 8 weeks; Group 1: 1/48, Group 2: 0/49; Risk of bias: Low; Indirectness of outcome: No indirectness

Protocol outcomes not reported by the study	Quality of life at <3- or >6-months; CGI at <3- or >6-months; Behavioural outcomes at <3- or >6-months; Serious adverse events at All; Employment at >6-months; Academic outcomes (literacy and numeracy) at <3- or >6-months; Emotional dysregulation at <3- or >6-months
Risk of bias details	High risk of attrition bias (other than protocol outcome 2)

Study	Huss 2015 ³⁴¹
Study type	RCT (Patient randomised; Parallel)
Number of studies (number of participants)	(n=338)
Countries and setting	Conducted in Multiple countries; Setting: 58 centres across 11 European countries, the USA and Canada.
Line of therapy	Unclear
Duration of study	Intervention time: 10-13 weeks
Method of assessment of guideline condition	Unclear method of assessment/diagnosis: 6 to 17 years
Stratum	Children (up to 18 years)
Subgroup analysis within study	Not applicable
Inclusion criteria	(1) ADHD_RS-IV score of at least 32 and a minimum score on CGI-S of 4 (2) age appropriate intellectual functioning (3) normal cardiac functioning for age sex and height
Exclusion criteria	(1) pregnant females or noncompliance with protocol contraception requirements (2) any clinically significant illness (3) current comorbid psychiatric diagnosis except for ODD (4) family history of cardiac abnormalities (5) history of alcohol or substance abuse (6) tics disorder
Recruitment/selection of patients	Between January 2011 to May 2013
Age, gender and ethnicity	Age - Range: . Gender (M:F): 249:89. Ethnicity: Not specified
Further population details	1. ADHD subtype: All/mixed subtypes (85% combined, 12% inattentive and 3% hyperactive impulsive). 2.

Study	Huss 2015 ³⁴¹
	Age: Mixed 3. At risk population: General population 4. Comorbidities: Mixed (88% no comorbidities). 5. Diagnostic method: Not applicable / Not stated / Unclear 6. Line of treatment: Not applicable / Not stated / Unclear 7. Severity: Moderate (ADHD-RS-IV score of 32 or higher).
Indirectness of population	No indirectness
Interventions	(n=115) Intervention 1: Guanfacine. The first 4 weeks was a dose optimization period followed by a 6 week maintenance period and a 2 week tapering off period. The duration was 10 weeks for children between 6 to 12 years and 13 weeks for older children, in order to allow participants to reach optimum doses of up to 0.12mg/kg per day. Tablets for administers in 1,2,3 and 4mg; children were initiated at 1mg/day and increased by mg increments after a minimum of 1 week and to a maximum of 4,5,6 or 7mg/day if between 34 and 41,4, 41.5 and 49.4, 49.5 and 58.4, and 58.5 and 91kg, respectively. Duration 10 - 13 weeks. Concurrent medication/care: Not specified Further details: 1. Dose: Not applicable / Not stated / Unclear (Mean 3.6(1.3)mg). 2. Method of titration: Titrated to optimum dose (n=112) Intervention 2: CNS stimulants - Atomoxetine. The first 4 weeks was a dose optimization period followed by a 6 week maintenance period and a 2 week tapering off period. The duration was 10 weeks for children between 6 to 12 years and 13 weeks for older children, in order to allow participants to reach optimum doses of up to 0.12mg/kg per day. Dose was initiated at 0.5mg/kg per day in those weighing less than 70kg and increased to the approximate target of 1.2mg/kg per day, and if well tolerated after 1 week increased to 1.4mg per kg per day. In those weighing more than 70kg dosage was initiated at 40mg per day and increased to 80mg per day and increased after 1 week to 100mg per day if required. Mean dose was 42.1(20.1)mg. Duration 10 - 13 weeks. Concurrent medication/care: Not specified Further details: 1. Dose: Mixed (42.1(20.1)mg per day mean). 2. Method of titration: Titrated to optimum dose (n=111) Intervention 3: No treatment - Placebo. Placebo. Duration 10 to 13 weeks. Concurrent
	medication/care: Not specified Further details: 1. Dose: Not applicable / Not stated / Unclear 2. Method of titration: Titrated to optimum dose
Funding	Study funded by industry (Shire Development)

RESULTS (NUMBERS ANALYSED) AND RISK OF BIAS FOR COMPARISON: GUANFACINE versus ATOMOXETINE

Protocol outcome 1: CGI at <3- or >6-months

- Actual outcome for Children (up to 18 years): CGI-I score of 1 or 2 at 10 to 13 weeks; Group 1: 76/114, Group 2: 63/112

Risk of bias: All domain - Very high, Selection - High, Blinding - Low, Incomplete outcome data - High, Outcome reporting - Low, Measurement - Low,

Study Huss 2015³⁴¹

Crossover - Low; Indirectness of outcome: No indirectness; Group 1 Number missing: 24; Group 2 Number missing: 23

Protocol outcome 2: ADHD symptoms at <3- or >6-months

- Actual outcome for Children (up to 18 years): ADHD-RS-IV total scores at 10 to 13 weeks; Group 1: mean -23.9 (SD 12.41); n=113, Group 2: mean - 18.6 (SD 11.91); n=112; ADHD-RS-IV 0.-54 Top=High is poor outcome

Risk of bias: All domain - Very high, Selection - High, Blinding - Low, Incomplete outcome data - High, Outcome reporting - Low, Measurement - Low, Crossover - Low; Indirectness of outcome: No indirectness; Group 1 Number missing: 24; Group 2 Number missing: 23

Protocol outcome 3: Dropped out due to adverse events at <3- or >6-months

- Actual outcome for Children (up to 18 years): Discontinuation due to adverse events at 10 to 13 weeks; Group 1: 9/115, Group 2: 5/112 Risk of bias: All domain - High, Selection - High, Blinding - Low, Incomplete outcome data - Low, Outcome reporting - Low, Measurement - Low, Crossover - Low; Indirectness of outcome: No indirectness; Group 1 Number missing: 24; Group 2 Number missing: 23

RESULTS (NUMBERS ANALYSED) AND RISK OF BIAS FOR COMPARISON: GUANFACINE versus PLACEBO

Protocol outcome 1: CGI at <3- or >6-months

- Actual outcome for Children (up to 18 years): CGI-I score of 1 or 2 at 10 to 13 weeks; Group 1: 76/115, Group 2: 49/111
Risk of bias: All domain - Very high, Selection - High, Blinding - Low, Incomplete outcome data - High, Outcome reporting - Low, Measurement - Low, Crossover - Low; Indirectness of outcome: No indirectness; Group 1 Number missing: 24; Group 2 Number missing: 23

Protocol outcome 2: ADHD symptoms at <3- or >6-months

- Actual outcome for Children (up to 18 years): ADHD-RS-IV total scores at 10 to 13 weeks; Group 1: mean -23.9 (SD 12.41); n=114, Group 2: mean -15 (SD 13.07); n=111; ADHD-RS 0-54 Top=High is poor outcome

Risk of bias: All domain - Very high, Selection - High, Blinding - Low, Incomplete outcome data - High, Outcome reporting - Low, Measurement - Low, Crossover - Low; Indirectness of outcome: No indirectness; Group 1 Number missing: 24; Group 2 Number missing: 23

Protocol outcome 3: Dropped out due to adverse events at <3- or >6-months

- Actual outcome for Children (up to 18 years): Discontinuation due to adverse events at 10 to 13 weeks; Group 1: 9/115, Group 2: 1/111 Risk of bias: All domain - High, Selection - High, Blinding - Low, Incomplete outcome data - Low, Outcome reporting - Low, Measurement - Low, Crossover - Low; Indirectness of outcome: No indirectness; Group 1 Number missing: 24; Group 2 Number missing: 23

RESULTS (NUMBERS ANALYSED) AND RISK OF BIAS FOR COMPARISON: ATOMOXETINE versus PLACEBO

Protocol outcome 1: CGI at <3- or >6-months

- Actual outcome for Children (up to 18 years): CGI-I score of 1 or 2 at 10 to 13 weeks; Group 1: 63/112, Group 2: 49/111
Risk of bias: All domain - Very high, Selection - High, Blinding - Low, Incomplete outcomedata - High, Outcome reporting - Low, Measurement - Low, Crossover - Low; Indirectness of outcome: No indirectness; Group 1 Number missing: 24; Group 2 Number missing: 23

Study	Huss 2015***

Protocol outcome 2: ADHD symptoms at <3- or >6-months

- Actual outcome for Children (up to 18 years): ADHD-RS-IV total scores at 10 to 13 weeks; Group 1: mean -18.6 (SD 11.91); n=112, Group 2: mean -15 (SD 13.07); n=111; ADHD-RS-IV 0-54 Top=High is poor outcome

Risk of bias: All domain - Very high, Selection - High, Blinding - Low, Incomplete outcome data - High, Outcome reporting - Low, Measurement - Low, Crossover - Low; Indirectness of outcome: No indirectness; Group 1 Number missing: 24; Group 2 Number missing: 23

Protocol outcome 3: Dropped out due to adverse events at <3- or >6-months

- Actual outcome for Children (up to 18 years): Discontinuation due to adverse events at 10 to 13 weeks; Group 1: 5/112, Group 2: 1/111 Risk of bias: All domain - High, Selection - High, Blinding - Low, Incomplete outcome data - Low, Outcome reporting - Low, Measurement - Low, Crossover - Low; Indirectness of outcome: No indirectness; Group 1 Number missing: 24; Group 2 Number missing: 23

Protocol outcomes not reported by the	Quality of life at <3- or >6-months; Behavioural outcomes at <3- or >6-months; Serious adverse events at All;
study	Risky behaviour at <3- or >6-months; Employment at >6-months; Academic outcomes (literacy and
	numeracy) at <3- or >6-months; Emotional dysregulation at <3- or >6-months

Study	Jain 2011 ³⁴⁹
Study type	RCT (Patient randomised; Parallel)
Number of studies (number of participants)	1 (n=26)
Countries and setting	Conducted in USA; Setting: 40 study sites across USA
Line of therapy	2nd line
Duration of study	Intervention time: 4 weeks intervention plus 1 week screening and 1 week washout period
Method of assessment of guideline condition	Adequate method of assessment/diagnosis: DSM-IV-TR criteria
Stratum	Children (up to 18 years)
Subgroup analysis within study	Not applicable
Inclusion criteria	Children aged 6-12 years old. Met DSM-IV-TR criteria for ADHD. Had ADHD-RS-IV score of >/=28 at baseline after washout. Prior ADHD treatment was discontinued before washout period. Non-remitters to methylphenidate treatment.
Exclusion criteria	None detailed
Recruitment/selection of patients	Subgroup of larger study

Study	Jain 2011 ³⁴⁹
Age, gender and ethnicity	Age - Mean (SD): 9 years old. Gender (M:F): 15 (58%) Male, 11 (42%) female. Ethnicity: Not reported
Further population details	1. ADHD subtype: All/mixed subtypes (Subtype not specified). 2. Age: Children (6-12 years) 3. At risk population: General population 4. Comorbidities: Not applicable / Not stated / Unclear (Comorbidities not specified). 5. Diagnostic method: DSM (DSM-IV-TR criteria). 6. Line of treatment: 2nd line (non-response to CNS stimulants) (Nonremitter to methylphenidate treatment). 7. Severity: Mixed (ADHD-RS >/= 28).
Indirectness of population	No indirectness
Interventions	(n=19) Intervention 1: CNS stimulants - Lisdexamfetamine dimesylate. Randomised equally to either 30 mg/day for 4 weeks, 30 mg/day for week 1 and 50 mg/day for weeks 2-4, 30 mg/day for week 1 and 50 mg/day for week 2 and 70 mg/day for weeks 3-4. Duration 4 weeks. Concurrent medication/care: 1 week washout period before LDX treatment. Further details: 1. Dose: Mixed (Varied dose from 30 mg/day to 70 mg/day depending on randomisation). 2. Method of titration: Fixed dose (Varied dose from 30 mg/day to 70 mg/day depending on randomisation). (n=7) Intervention 2: No treatment - Placebo. Placebo for 4 weeks. Duration 4 weeks. Concurrent medication/care: 1 week washout period before LDX treatment. Further details: 1. Dose: Not applicable / Not stated / Unclear 2. Method of titration: Fixed dose
Funding	Study funded by industry (Funded by Shire Canada Inc.)

RESULTS (NUMBERS ANALYSED) AND RISK OF BIAS FOR COMPARISON: LISDEXAMFETAMINE DIMESYLATE versus PLACEBO

Protocol outcome 1: ADHD symptoms at <3- or >6-months

- Actual outcome for Children (up to 18 years): Clinical response: >/= 30% reduction in ADHD-RS-IV total score and CGI-I of 1 or 2 at 4 weeks; Group 1: 15/19, Group 2: 3/7

Risk of bias: All domain - High, Selection - Low, Blinding - Low, Incomplete outcome data - Low, Outcome reporting - Low, Measurement - Low, Crossover - Low, Subgroups - High; Indirectness of outcome: No indirectness; Baseline details: Aged 6-12 years old, nonremitters to MPH treatment, ADHD-RS-IV score >/= 28; Blinding details: Investigator and the patient (and his/her parent/guardian) were blinded to treatment; Group 1 Number missing: ; Group 2 Number missing:

Protocol outcome 2: Serious adverse events at All

- Actual outcome for Children (up to 18 years): Serious adverse events at 4 weeks; Group 1: 0/19, Group 2: 0/7
- Risk of bias: All domain High, Selection Low, Blinding Low, Incomplete outcome data Low, Outcome reporting Low, Measurement Low, Crossover Low, Subgroups High; Indirectness of outcome: No indirectness; Baseline details: Aged 6-12 years old, nonremitters to MPH treatment, ADHD-RS-IV score >/= 28; Blinding details: Investigator and the patient (and his/her parent/guardian) were blinded to treatment; Group 1 Number missing: ; Group 2 Number missing:

Study	Jain 2011 ³⁴⁹
Protocol outcomes not reported by the study	Quality of life at <3- or >6-months; CGI at <3- or >6-months; Behavioural outcomes at <3- or >6-months; Dropped out due to adverse events at <3- or >6-months; Risky behaviour at <3- or >6-months; Employment at >6-months; Academic outcomes (literacy and numeracy) at <3- or >6-months; Emotional dysregulation at <3- or >6-months

Study	Jahangard 2017 ³⁴⁷
Study type	RCT (Patient randomised; Parallel)
Number of studies (number of participants)	1 (n=84)
Countries and setting	Conducted in Iran; Setting:
Line of therapy	1st line
Duration of study	Intervention time: 8 weeks
Method of assessment of guideline condition	Adequate method of assessment/diagnosis
Stratum	Children (up to 18 years)
Subgroup analysis within study	Not applicable
Inclusion criteria	1) the scores of the Conners Parent rating scale revised - long version was 70 and higher, 2) based on the structured interview a psychiatrist diagnosed ADHD and symptoms of ODD according to DSM-IV, 3) a previous standard treatment with MPH (10-15mg/d) failed within the first 3-5 weeks of treatment, 4) family counselling sessions (2-4 sessions within the first 3-5 weeks) to cope with the child's symptoms of ADHD and ODD failed to show improvements, 5) age was between 8 and 12 years, 6) no other serious medical or psychiatric disorders such as epilepsy, autism, mental retardation, eating disorders, depressive or anxiety disorders were diagnosed, and 7) behavioural observations, parents information on child's history and school reports from the past 6 months were also taken into account.
Exclusion criteria	Not stated.
Recruitment/selection of patients	Children were recruited from the children's frashchian hospital, hamadan university of medical sciences, Hamadan (Iran) during late spring to summer 2014.
Age, gender and ethnicity	Age - Mean (SD): 8.557 (1.204). Gender (M:F): 62 male, 22 female. Ethnicity: Not stated.
Further population details	1. ADHD subtype: All/mixed subtypes 2. Age: Children (6-12 years) (7.28-9.95). 3. At risk population: General population 4. Comorbidities: ODD 5. Diagnostic method: DSM 6. Line of treatment: 2nd line (non-response only, mixed treatment) (Children were enrolled in the study, if previous treatments with standard

Study	Jahangard 2017 ³⁴⁷
	dosages of MPH (10-15mg/d) and family counselling failed to show improvements). 7. Severity: Not applicable / Not stated / Unclear
Indirectness of population	No indirectness
Interventions	 (n=42) Intervention 1: Antipsychotics - Risperidone. MPH and Risperidone (0.5 mg/d). Tablets of risperidone and placebo were identical in shape, colour, size, texture and scent. Duration 8 weeks. Concurrent medication/care: All participants were on methylphenidate (1 mg/kg/d), Ritalin, sustained. Further details: 1. Dose: 2. Method of titration: Fixed dose (0.5mg/d). (n=42) Intervention 2: No treatment - Placebo. MPH and placebo. Tablets of risperidone and placebo were identical in shape, colour, size, texture and scent. Duration 8 weeks. Concurrent medication/care: All participants were on methylphenidate (1 mg/kg/d), Ritalin, sustained. Further details: 1. Dose: Not applicable / Not stated / Unclear 2. Method of titration: Not applicable / Not stated / Unclear
Funding	Other (The entire study has been performed without external funding.)
	Care (The online state) has been performed without external randings,

RESULTS (NUMBERS ANALYSED) AND RISK OF BIAS FOR COMPARISON: RISPERIDONE versus PLACEBO

Protocol outcome 1: ADHD symptoms at <3- or >6-months

- Actual outcome for Children (up to 18 years): Cognitive problems/inattention - Conners Parent Rating Scale Revised - Long Version (CPRS) at 8 weeks PT; Group 1: mean 1.79 (SD 0.3); n=42, Group 2: mean 2.02 (SD 0.33); n=42

Risk of bias: All domain - Low, Selection - Low, Blinding - Low, Incomplete outcome data - Low, Outcome reporting - Low, Measurement - Low, Crossover - Low, Subgroups - Low; Indirectness of outcome: No indirectness; Group 1 Number missing: 0, Reason: N/A; Group 2 Number missing: 0, Reason: N/A

- Actual outcome for Children (up to 18 years): Hyperactivity Conners Parent Rating Scale Revised Long Version (CPRS) at 8 weeks PT; Group 1: mean 1.62 (SD 0.23); n=42, Group 2: mean 1.67 (SD 0.24); n=42
- Risk of bias: All domain Low, Selection Low, Blinding Low, Incomplete outcome data Low, Outcome reporting Low, Measurement Low, Crossover Low, Subgroups Low; Indirectness of outcome: No indirectness; Group 1 Number missing: 0, Reason: N/A; Group 2 Number missing: 0, Reason: N/A

Protocol outcome 2: Behavioural outcomes at <3- or >6-months

- Actual outcome for Children (up to 18 years): Oppositional problems Conners Parent Rating Scale Revised Long Version (CPRS) at 8 weeks PT; Group 1: mean 1.71 (SD 0.29); n=42, Group 2: mean 1.92 (SD 0.27); n=42
- Risk of bias: All domain Low, Selection Low, Blinding Low, Incomplete outcome data Low, Outcome reporting Low, Measurement Low, Crossover Low, Subgroups Low; Indirectness of outcome: No indirectness; Group 1 Number missing: 0, Reason: N/A; Group 2 Number missing: 0, Reason: N/A

Protocol outcome 3: Emotional dysregulation at <3- or >6-months

- Actual outcome for Children (up to 18 years): Social problems - Conners Parent Rating Scale Revised - Long Version (CPRS) at 8 weeks PT; Group 1:

Study	Jahangard 2017 ³⁴⁷
mean 1.77 (SD 0.41); n=42, Group 2: mean 2.04 (SD 0.41); n=42 Risk of bias: All domain - Low, Selection - Low, Blinding - Low, Incomplete outcome data - Low, Outcome reporting - Low, Measurement - Low, Crossove - Low, Subgroups - Low; Indirectness of outcome: No indirectness; Group 1 Number missing: 0, Reason: N/A; Group 2 Number missing: 0, Reason: N/A	
Protocol outcomes not reported by the study	Quality of life at <3- or >6-months; CGI at <3- or >6-months; Serious adverse events at AII; Dropped out due to adverse events at <3- or >6-months; Risky behaviour at <3- or >6-months; Employment at >6-months; Academic outcomes (literacy and numeracy) at <3- or >6-months

Study	Jain 2011 ³⁵¹
Study type	RCT (Patient randomised; Parallel)
Number of studies (number of participants)	(n=236)
Countries and setting	Conducted in USA; Setting: 13 centres in the USA
Line of therapy	Unclear
Duration of study	Intervention time: 8 weeks
Method of assessment of guideline condition	Adequate method of assessment/diagnosis: DSM-IV
Stratum	Children (up to 18 years)
Subgroup analysis within study	Not applicable
Inclusion criteria	(1) ADHD diagnosis of the hyperactive or combined subtype (2) Minimum score of 26 on the ADHD RS IV
Exclusion criteria	(1)Females of childbearing age who refused to use birth control (2) any clinically significant illness or abnormality that would increase the safety risk of clonidine (3) clinically significant abnormalities on ECGs (4) any diagnosis or history of a psychiatric disorder that required psychotropic medication and patients with a severe concomitant axis II or II disorder that could interfere with assessment (5) history of conduct disorders, syncopal episodes, seizures (6) use of any investigational drug within 30 days of the study or had positive drug tests for any medications other than those used to treat ADHD
Recruitment/selection of patients	From October 2007 to August 2008
Age, gender and ethnicity	Age - Range: 6 to 17 years. Gender (M:F): 165:63. Ethnicity: 60% White, 28% Black, 6% Hispanic/Latino, 6% unspecified
Further population details	1. ADHD subtype: All/mixed subtypes (combined or hyperactive/impulsive subtypes). 2. Age: Mixed (Mean age 9.5). 3. At risk population: General population 4. Comorbidities: Not applicable / Not stated / Unclear 5. Diagnostic method: DSM 6. Line of treatment: Not applicable / Not stated / Unclear 7. Severity: Moderate

Study	Jain 2011 ³⁵¹ (Minimum score of 26 on ADHD-RS-IV).
Indirectness of population	No indirectness
Interventions	(n=158) Intervention 1: Clonidine. Patients were randomly assigned to receive clonidine 0.2mg per day or 0.4mg per day. A forced dose escalating titration schedule of 0.1mg per day per week was used to achieve the target dose for the patient, followed by dose tapering in 0.1mg per day per week intervals until cessation of treatment at the end of week 8. Patients who experiences adverse events that warranted dose reduction were discontinued from the study. Duration 8 weeks. Concurrent medication/care: Not specified Further details: 1. Dose: Mixed 2. Method of titration: Fixed dose (n=78) Intervention 2: No treatment - Placebo. Placebo. Duration 8 weeks. Concurrent medication/care: Not specified Further details: 1. Dose: 2. Method of titration:
Funding	Study funded by industry (Addrenex Pharmaceuticals)

RESULTS (NUMBERS ANALYSED) AND RISK OF BIAS FOR COMPARISON: CLONIDINE versus PLACEBO

Protocol outcome 1: ADHD symptoms at <3- or >6-months

- Actual outcome for Children (up to 18 years): ADHD-RS IV total scores at 5 weeks; Group 1: mean -16.06 (SD 13.27); n=158, Group 2: mean -7.5 (SD 9.41); n=78; ADHD RS 0-54 Top=High is poor outcome

Risk of bias: All domain - Very high, Selection - Low, Blinding - Low, Incomplete outcome data - Very high, Outcome reporting - Low, Measurement - Low, Crossover - Low; Indirectness of outcome: No indirectness; Group 1 Number missing: 52; Group 2 Number missing: 35

- Actual outcome for Children (up to 18 years): ADHD-RS IV hyperactivity scores at 5 weeks; Group 1: mean -8.362 (SD 7.034); n=152, Group 2: mean -4.1 (SD 7); n=76; ADHD RS 0-54 Top=High is poor outcome

Risk of bias: All domain - Very high, Selection - Low, Blinding - Low, Incomplete outcome data - Very high, Outcome reporting - Low, Measurement - Low, Crossover - Low; Indirectness of outcome: No indirectness; Group 1 Number missing: 52; Group 2 Number missing: 35

- Actual outcome for Children (up to 18 years): ADHD-RS IV inattention scores at 5 weeks; Group 1: mean -7.7 (SD 7.122); n=152, Group 2: mean -3.4 (SD 6.58); n=76; ADHD RS subscale 0-27 Top=High is poor outcome

Risk of bias: All domain - Very high, Selection - Low, Blinding - Low, Incomplete outcome data - Very high, Outcome reporting - Low, Measurement - Low, Crossover - Low; Indirectness of outcome: No indirectness; Group 1 Number missing: 52; Group 2 Number missing: 35

Protocol outcome 2: Serious adverse events at All

- Actual outcome for Children (up to 18 years): Serious adverse events at 5 weeks; Group 1: 0/158, Group 2: 0/78
Risk of bias: All domain - Low, Selection - Low, Blinding - Low, Incomplete outcome data - Low, Outcome reporting - Low, Measurement - Low, Crossover

- Low; Indirectness of outcome: No indirectness; Group 1 Number missing: ; Group 2 Number missing:

Study	Jain 2011 ³⁵¹
Protocol outcome 3: Dropped out due to adverse events at <3- or >6-months - Actual outcome for Children (up to 18 years): Drop out due to adverse events at 5 weeks; Group 1: 20/158, Group 2: 1/78 Risk of bias: All domain - Low, Selection - Low, Blinding - Low, Incomplete outcome data - Low, Outcome reporting - Low, Measurement - Low, Crosso - Low; Indirectness of outcome: No indirectness; Group 1 Number missing: ; Group 2 Number missing:	
Protocol outcomes not reported by the study	Quality of life at <3- or >6-months; CGI at <3- or >6-months; Behavioural outcomes at <3- or >6-months; Risky behaviour at <3- or >6-months; Employment at >6-months; Academic outcomes (literacy and numeracy) at <3- or >6-months; Emotional dysregulation at <3- or >6-months

Study	Jafarinia 2012 ³⁴⁶
Study type	RCT (Patient randomised; Parallel)
Number of studies (number of participants)	1 (n=44)
Countries and setting	Conducted in Iran; Setting: Outpatient child and adolescent psychiatry clinics at Roozbeh Psychiatric Hospital
Line of therapy	1st line
Duration of study	Intervention time: 6 week
Method of assessment of guideline condition	Adequate method of assessment/diagnosis: DSM-IV-TR
Stratum	Children (up to 18 years)
Subgroup analysis within study	Not applicable
Inclusion criteria	(1) Children and adolescents aged 6-17 years who met the DSM-IV-TR diagnostic criteria for ADHD (2) total and/or subscale scores on ADHD-RS-IV School version of at least 1.5 standard deviations (SD"s) above norms for patients age and gender (3) prior to entry, the diagnosis of ADHD was confirmed by a child and adolescent psychiatrist. At screening, the clinicians conducted a psychiatric assessment based on the DSM-IV-TR criteria for ADHD, the Kiddie Schedule for Affective Disorders and Schizophrenia-Present and Lifetime diagnostic interview and performed a thorough medical evaluation
Exclusion criteria	(1) Psychiatric comorbidities (excluding ODD) (2) high risk of suicide (3) intellectual disability (4) any clinically important chronic medical condition such as epilepsy
Recruitment/selection of patients	Outpatient clinics from May 2010 to November
Age, gender and ethnicity	Age Range: 6-17 years. Gender (M:F): 13/31. Ethnicity: All Persian
Further population details	1. ADHD subtype: Not applicable / Not stated / Unclear (not reported). 2. Age: Mixed (Children and young

Study	Jafarinia 2012 ³⁴⁶
	people (6 to 17 years)). 3. At risk population: Looked after children 4. Comorbidities: Not applicable / Not stated / Unclear (Comorbidities not specified). 5. Diagnostic method: DSM 6. Line of treatment: 1st line (drug naïve) (All naïve). 7. Severity: Not applicable / Not stated / Unclear (Possibly excluding mild? 1.5 standard deviations above norms for patient's age and gender).
Extra comments	Subtypes of ADHD not reported. None of the patients had the diagnosis of co-morbid ODD disorder.
Indirectness of population	No indirectness
Interventions	(n=20) Intervention 1: CNS stimulants - Methylphenidate (including modified-release preparations). MPH 20-30 mg/day depending on weight (20 mg/day for <30 kg) and 30 mg/day for >30 kg). MPH was titrated up during the trial according to the following schedule: 10 mg/day (5 mg in the morning and 5 mg at midday) in week 1; 20 mg/day (10 mg in the morning and 10 mg at midday) in week 2; 20 mg/day for children < 30 kg and 30 mg/day for children > 30 kg. (10 mg in the morning, 10 mg at midday and 10 mg at 16:00) in week 3 and thereafter. Mean dosage at weeks 6 were 25.5mg/day. Duration 6 weeks. Concurrent medication/care: None reported. Further details: 1. Dose: 2. Method of titration: (n=20) Intervention 2: Bupropion. 50 mg capsules 100-150 mg/day depending on weight (100 mg/day for patients < 30 kg and 150 mg/day for patients > 30 kg. Bupropion was started at 50 mg for patients < 30 kg and 75 mg for patients > 30 kg and then titrated up to 100 mg/day for patients < 30 kg and 150 mg/day for patients > 30 kg. Duration 6 weeks. Concurrent medication/care: None reported Further details: 1. Dose: 2. Method of titration:
Funding	Academic or government funding (Tehran University of Medical Sciences (grant number 9745))

RESULTS (NUMBERS ANALYSED) AND RISK OF BIAS FOR COMPARISON: BUPROPION GROUP versus MPH GROUP

Protocol outcome 1: ADHD symptoms at <3- or >6-months

- Actual outcome for Children (up to 18 years): ADHD-RS-IV-Teacher -Hyperactivity at 6 weeks; Group 1: mean -3.8 (SD 5.1); n=20, Group 2: mean -3.9 (SD 4.8); n=20; ADHD RS hyperactivity subscale 0-27 Top=High is poor outcome; Risk of bias: Low; Indirectness of outcome: No indirectness
- Actual outcome for Children (up to 18 years): ADHD-RS-IV-Parent Response (50% reduction in scores) at 6 weeks; Group 1: 18/20, Group 2: 15/20; Risk of bias: Low; Indirectness of outcome: Serious indirectness
- Actual outcome for Children (up to 18 years): ADHD-RS-IV-Parent -Total Score at 6 weeks; Group 1: mean -24.8 (SD 7.3); n=20, Group 2: mean -26.2 (SD 8.1); n=20; ADHD-RS 0-54 Top=High is poor outcome; Risk of bias: Low; Indirectness of outcome: No indirectness
- Actual outcome for Children (up to 18 years): ADHD-RS-IV-Parent -Inattention at 6 weeks; Group 1: mean -11.4 (SD 3.8); n=20, Group 2: mean -12.4 (SD 3.7); n=20; Risk of bias: --; Indirectness of outcome: No indirectness
- Actual outcome for Children (up to 18 years): ADHD-RS-IV-Parent -Hyperactivity at 6 weeks; Group 1: mean -13.3 (SD 4.6); n=20, Group 2: mean -13.9

Study Jafarinia 2012³⁴⁶

(SD 5.6); n=20; ADHD-RS 0-27 Top=High is poor outcome; Risk of bias: Low; Indirectness of outcome: No indirectness

- Actual outcome for Children (up to 18 years): ADHD-RS-IV-Teacher -Total Score at 6 weeks; Group 1: mean -7.8 (SD 8.5); n=20, Group 2: mean -7.3 (SD 10.5); n=20; ADHD-RS 0-54 Top=High is poor outcome; Risk of bias: Low; Indirectness of outcome: No indirectness
- Actual outcome for Children (up to 18 years): ADHD-RS-IV-Teacher -Inattention at 6 weeks; Group 1: mean -3.9 (SD 6); n=20, Group 2: mean -3.5 (SD 5.7); n=20; ADHD-RS 0-27 Top=High is poor outcome; Risk of bias: --; Indirectness of outcome: No indirectness
- Actual outcome for Children (up to 18 years): ADHD-RS-IV-Teacher -Hyperactivity at 6 weeks; Group 1: mean -3.9 (SD 4.8); n=20, Group 2: mean -3.8 (SD 5.1); n=20; ADHD-RS 0-27 Top=High is poor outcome; Risk of bias: Low; Indirectness of outcome: No indirectness

Protocol outcome 2: Serious adverse events at All

- Actual outcome for Children (up to 18 years): Serious adverse events at 6 weeks; Group 1: 0/20, Group 2: 0/20; Risk of bias: ; Indirectness of outcome: No indirectness

Protocol outcome 3: Dropped out due to adverse events at <3- or >6-months

- Actual outcome for Children (up to 18 years): Drop out due to adverse events at 6 weeks; Group 1: 0/20, Group 2: 0/20; Risk of bias: Low; Indirectness of outcome: No indirectness

Protocol outcomes not reported by the study	Quality of life at <3- or >6-months; CGI at <3- or >6-months; Behavioural outcomes at <3- or >6-months; Risky behaviour at <3- or >6-months; Employment at >6-months; Academic outcomes (literacy and numeracy) at <3- or >6-months; Emotional dysregulation at <3- or >6-months
Risk of bias details	All outcomes: low risk of bias

Study	Kahbazi 2009 ³⁶²
Study type	RCT (randomised; Parallel)
Number of studies (number of participants)	(n=46)
Countries and setting	Conducted in Iran; Setting: Roozbeh psychiatric hospital
Line of therapy	Unclear
Duration of study	Intervention time: 5 weeks
Method of assessment of guideline condition	Adequate method of assessment/diagnosis: DSM-IV
Stratum	Children
Subgroup analysis within study	Not applicable
Inclusion criteria	ADHD-RS-IV score of at least 1.5 SDs above norms.

Study	Kahbazi 2009 ³⁶²
Exclusion criteria	(1) Current or history of pervasive developmental disorders, schizophrenia or other psychiatric disorders (2) current psychiatric disorders that require drugs (3) any evidence of suicidal risk or intellectual disabilities (4) other chronic medical conditions excluded, including organic brain disorder, seizures (5) current abuse or dependence on drugs in the last 6 months (6) hypertension or hypotension (7) habitual consumption of more than 250 mg/day of caffeine.
Recruitment/selection of patients	From December 2005 to March 2007
Age, gender and ethnicity	Age – Range: 6 to 15 years. Gender (M:F): 35:11 . Ethnicity: All Persian
Further population details	1. ADHD subtype: Combined (All patients with combined subtype). 2. Age: Mixed (Children and young people (aged 6-15 years; mean age approx. 9 years)). 3. At risk population: Not applicable / Not stated / Unclear (Not stated). 4. Comorbidities: Not applicable / Not stated / Unclear (Most comorbidities excluded). 5. Diagnostic method: DSM (DSM-IV-TR). 6. Line of treatment: Not applicable / Not stated / Unclear (Not stated). 7. Severity: Not applicable / Not stated / Unclear (ADHD-RS-IV total or subscale scores > 1.5SD compared to norms for age and gender. Mean baseline scores approximately 36).
Extra comments	ADHD combined type
Indirectness of population	Serious indirectness: Unclear if participants have previously received medication for ADHD
Interventions	(n=23) Intervention 1: CNS stimulants – Modafinil. Once daily 200-300 mg per day depending on weight (200 mg/day for <30kg and 300 mg/day for >30kg). Titration process: week 1 100 mg/day, week 2 200 mg/day, week 3 300 mg/day (for children weighing >30 kg). Duration 6 weeks. Concurrent medication/care: Not stated Further details: 1. Dose: 2. Method of titration: (n=23) Intervention 2: No treatment – Placebo. Placebo. Duration 6 weeks. Concurrent medication/care: not stated Further details: 1. Dose: 2. Method of titration:
Funding	Other author(s) funded by industry (Tehran University of Medical Sciences)

RESULTS (NUMBERS ANALYSED) AND RISK OF BIAS FOR COMPARISON: MODAFANIL versus PLACEBO

Protocol outcome 1: ADHD symptoms at <3- or >6-months

- Actual outcome for Children (up to 18 years): ADHD-RS-Parent scale change scores at 6 weeks; Group 1: mean -22.47 (SD 8.92); n=23, Group 2: mean -8.21 (SD 6.15); n=23; ADHD-RS-parent scale 0-54 Top=High is poor outcome; Risk of bias: Low; Indirectness of outcome: No indirectness - Actual outcome for Children (up to 18 years): ADHD-RS-Teacher scale change scores at 6 weeks; Group 1: mean -23.26 (SD 8.15); n=23, Group 2: mean -7.69 (SD 5.04); n=23; ADHD-RS-teacher scale 0-54 Top=High is poor outcome; Risk of bias: Low; Indirectness of outcome: No indirectness

Study	Kahbazi 2009 ³⁶²
Protocol outcomes not reported by the study	Quality of life at <3- or >6-months; CGI at <3- or >6-months; Behavioural outcomes at <3- or >6-months; Serious adverse events at All; Dropped out due to adverse events at <3- or >6-months; Risky behaviour at <3- or >6-months; Employment at >6-months; Academic outcomes (literacy and numeracy) at <3- or >6-months; Emotional dysregulation at <3- or >6-months
Risk of bias details	All outcomes: low risk of bias

Study	Kelsey 2004 ³⁶⁷
Study type	RCT (Patient randomised; Parallel)
Number of studies (number of participants)	(n=197)
Countries and setting	Conducted in USA; Setting: 12 outpatient sites in the US
Line of therapy	Unclear
Duration of study	Intervention time: 8 weeks
Method of assessment of guideline condition	Adequate method of assessment/diagnosis: DSM-IV
Stratum	Children (up to 18 years)
Subgroup analysis within study	Not applicable
Inclusion criteria	(1) ADHD diagnosis confirmed by K-SADS-L (2) 1.5SDs above gender and age norms on ADHD-RS
Exclusion criteria	(1) serious medical illness (2) history of psychosis or bipolar disorder (3) alcohol or drug abuse within the past 3 months (4) ongoing use of psychoactive medication other than the study drug
Recruitment/selection of patients	Patients were recruited via advertisements and referrals.
Age, gender and ethnicity	Age - Range: 6 to 12 years. Gender (M:F): 139: 58. Ethnicity: Not specified
Further population details	1. ADHD subtype: All/mixed subtypes (69% combined, 3% hyperactive/impulsive and 28% inattentive). 2. Age: Children (6-12 years) 3. At risk population: General population 4. Comorbidities: Mixed (35% ODD). 5. Diagnostic method: DSM 6. Line of treatment: Mixed line (including drug naive) (52% had previous stimulant exposure). 7. Severity: Not applicable / Not stated / Unclear (1.5SDs above gender and age norms on ADHD-RS).
Extra comments	ADHD
Indirectness of population	No indirectness
Interventions	(n=133) Intervention 1: CNS stimulants - Atomoxetine. Single daily dose in the morning. Patients began on

Study	Kelsey 2004 ³⁶⁷
	0.8mg/kg per day for 3 days, followed by 1.2mg/kg per day for the remainder of the first week. The daily dose was then increased after 4 weeks if required, to a maximum of 1.8mg/kg per day. Duration 8 weeks. Concurrent medication/care: Not specified Further details: 1. Dose: Mixed 2. Method of titration: Titrated to optimum dose (n=64) Intervention 2: No treatment - Placebo. Placebo. Duration 8 weeks. Concurrent medication/care: Not stated Further details: 1. Dose: 2. Method of titration:
Funding	Study funded by industry (Eli Lilly)

RESULTS (NUMBERS ANALYSED) AND RISK OF BIAS FOR COMPARISON: ATOMOXETINE versus PLACEBO

Protocol outcome 1: ADHD symptoms at <3- or >6-months

- Actual outcome for Children (up to 18 years): ADHDRS inattention subscale at 8 weeks; Group 1: mean -8.3 (SD 8); n=133, Group 2: mean -4.1 (SD 6.1); n=64

Risk of bias: All domain - High, Selection - Low, Blinding - Low, Incomplete outcome data - High, Outcome reporting - Low, Measurement - Low, Crossover - Low; Indirectness of outcome: No indirectness; Group 1 Number missing: 26; Group 2 Number missing: 17

- Actual outcome for Children (up to 18 years): ADHDRS hyperactive/impulsive subscale at 8 weeks; Group 1: mean -8.5 (SD 7.5); n=133, Group 2: mean -2.9 (SD 5.8); n=64

Risk of bias: All domain - High, Selection - Low, Blinding - Low, Incomplete outcome data - High, Outcome reporting - Low, Measurement - Low, Crossover - Low; Indirectness of outcome: No indirectness; Group 1 Number missing: 26; Group 2 Number missing: 17

- Actual outcome for Children (up to 18 years): ADHDRS total score at 8 weeks; Group 1: mean -16.7 (SD 14.5); n=126, Group 2: mean -7 (SD 10.8); n=60; ADHD-RS 0-54 Top=High is poor outcome

Risk of bias: All domain - High, Selection - Low, Blinding - Low, Incomplete outcome data - High, Outcome reporting - Low, Measurement - Low, Crossover - Low; Indirectness of outcome: No indirectness; Group 1 Number missing: 26; Group 2 Number missing: 17

Protocol outcome 2: Dropped out due to adverse events at <3- or >6-months

- Actual outcome for Children (up to 18 years): Discontinuation due to adverse events at 8 weeks; Group 1: 6/133, Group 2: 1/64
Risk of bias: All domain - Low, Selection - Low, Blinding - Low, Incomplete outcome data - Low, Outcome reporting - Low, Measurement - Low, Crossover - Low; Indirectness of outcome: No indirectness; Group 1 Number missing: Group 2 Number missing:

Protocol outcomes not reported by the	Quality of life at <3- or >6-months; CGI at <3- or >6-months; Behavioural outcomes at <3- or >6-months;
study	Serious adverse events at All; Risky behaviour at <3- or >6-months; Employment at >6-months; Academic
	outcomes (literacy and numeracy) at <3- or >6-months; Emotional dysregulation at <3- or >6-months

Study	Kollins 2011 ³⁷⁹
Study type	RCT (Patient randomised; Parallel)
Number of studies (number of participants)	6 week (n=178)
Countries and setting	Conducted in USA; Setting: 9 sites in the US
Line of therapy	Unclear
Duration of study	Intervention time: 6 week
Method of assessment of guideline condition	Adequate method of assessment/diagnosis: DSM-IV
Stratum	Children (up to 18 years)
Subgroup analysis within study	Stratified then randomised: stratified by age category (6-12 years and 13-17 years) and site
Inclusion criteria	Male and female subjects 6-17 years meeting DSM-IV-TR criteria for a diagnosis of ADHD, a baseline score of >24 on the ADHD-RS-IV and a baseline score> 4 on the CGI-S scale were enrolled.
Exclusion criteria	Any current co-morbid psychiatric diagnosis (except ODD), weight <25 kg, any cardiac condition, or a Pediatric Daytime Sleepiness Scale (PDSS) score >22 at screening and/or baseline.
Recruitment/selection of patients	9 sites in the US from May to October 2005. After confirmation of eligibility at the baseline visit
Age, gender and ethnicity	Age - Mean (SD): 12.6 (2.81) Range=6-17 years. Gender (M:F): 124/54. Ethnicity: White 66.9%, Black 16.3% and Hispanic 12.4%
Further population details	1. ADHD subtype: All/mixed subtypes 2. Age: Mixed 3. At risk population: General population 4. Comorbidities: Mixed 5. Diagnostic method: DSM 6. Line of treatment: Mixed line (including drug naive) (71.9% had used psychostimulants in the 12 months before the study start). 7. Severity:
Extra comments	74.7% of the study population were combined subtype of ADHD, 23.6% of the population was of the inattentive subtype and 1.7% of the population
Indirectness of population	No indirectness
Interventions	(n=121) Intervention 1: Guanfacine. The dose optimisation phase started at a dose of 1 mg/day. The dose was increased in 1 mg/ week increments to a maximum of 3 mg/day based on overall clinical response and tolerability. Patients were administered individually titrated dose in the morning. Duration 6 weeks. Concurrent medication/care: A washout period before study reported although no details provided. Further details: 1. Dose: 2. Method of titration:
	(n=57) Intervention 2: No treatment - Placebo. Matching placebo to active treatment. Duration 6 weeks. Concurrent medication/care: A washout period before study reported although no details provided. Further details: 1. Dose: 2. Method of titration:

Study	Kollins 2011 ³⁷⁹		
Funding	Study funded by industry (Shire Development Inc)		
RESULTS (NUMBERS ANAL	RESULTS (NUMBERS ANALYSED) AND RISK OF BIAS FOR COMPARISON: GXR GROUP versus PLACEBO GROUP		
- Actual outcome for Children	(up to 18 years): ADHD-RS-IV total score at 6 weeks; Group 1: mean -18 (SD 10.72); n=114, Group 2: mean -11.9 (SD bw; Indirectness of outcome: No indirectness		
	(up to 18 years): ADHD-RS-IV Inattentive scale at 6 weeks; Group 1: mean -8.8 (SD 5.98); n=114, Group 2: mean -5.5 (SD v; Indirectness of outcome: No indirectness		
- Actual outcome for Children (up to 18 years): ADHD-RS-IV Hyperactivity/impulsivity scale at 6 weeks; Group 1: mean -9.2 (SD 5.83); n=114, Group 2: mean -6.5 (SD 6.68); n=54; Risk of bias: Low; Indirectness of outcome: No indirectness			

Protocol outcome 2: Dropped out due to adverse events at <3- or >6-months

bias: Low; Indirectness of outcome: No indirectness

- Actual outcome for Children (up to 18 years): Adverse events leading to discontinuation at 6 weeks; Group 1: 1/114, Group 2: 1/54; Risk of bias: Low; Indirectness of outcome: No indirectness

- Actual outcome for Children (up to 18 years): Much improved or very much improved on CGI-I at 6 weeks; Group 1: 65/114, Group 2: 19/54; Risk of

Protocol outcomes not reported by the study	Quality of life at <3- or >6-months; CGI at <3- or >6-months; Behavioural outcomes at <3- or >6-months; Serious adverse events at All; Risky behaviour at <3- or >6-months; Employment at >6-months; Academic outcomes (literacy and numeracy) at <3- or >6-months; Emotional dysregulation at <3- or >6-months
Risk of bias details	Low risk of bias

Study	Kooij 2004 ³⁸⁶
Study type	RCT (Patient randomised; Crossover: 1 week)
Number of studies (number of participants)	1 (n=45)
Countries and setting	Conducted in Netherlands; Setting: Outpatient clinic of GGZ Delfland in Delft, Netherlands
Line of therapy	Unclear
Duration of study	Intervention time: 3 weeks
Method of assessment of guideline condition	Adequate method of assessment/diagnosis: Semi-structured diagnostic interviews for ADHD and co-morbid disorders based on DSM-IV criteria

Protocol outcome 1: ADHD symptoms at <3- or >6-months

Study	Kooij 2004 ³⁸⁶
Stratum	Adult
Subgroup analysis within study	Not applicable
Inclusion criteria	All ADHD types were eligible; subjects with co-morbid psychiatric disorders were included, unless these disorders required to be treated first or when treatment with methylphenidate was contra-indicated.
Exclusion criteria	Subjects with clinically significant medical conditions, abnormal baseline laboratory values, a history of tic disorders, mental retardation (IQ <75), organic brain disorders, clinically unstable psychiatric conditions (i.e. suicidal behaviours, psychosis, mania, physical aggression, currently ongoing substance abuse), current use of psychotropics, prior use of methylphenidate or amphetamines
Recruitment/selection of patients	Subjects were self-referred or referred by other clinicians
Age, gender and ethnicity	Age - Range: 20-56. Gender (M:F): 24:21. Ethnicity: Not reported
Further population details	1. ADHD subtype: All/mixed subtypes 2. Age: Adults 18-65 years) (20-56). 3. At risk population: General population 4. Comorbidities: Mixed (Mood disorders (n=28), anxiety disorders (n=34), SUDs (n=37), bulimia nervosa (n=3)). 5. Diagnostic method: DSM (Semi-structured diagnostic interviews for ADHD and co-morbid disorders based on DSM-IV criteria). 6. Line of treatment: 1st line (drug naive) 7. Severity: Not applicable / Not stated / Unclear
Indirectness of population	No indirectness
Interventions	(n=45) Intervention 1: CNS stimulants - Methylphenidate (including modified-release preparations). Medication was dispensed in tablets of 10mg, it was prescribed in four or five times a day dosing, dosing was adjusted to five times a day when rebounding occurred. Study medication was titrated up from low to high doses to avoid exposure to high initial doses and minimise side effects. Treatment began at 0.5 mg/kg/day by week 1, followed by 0.75 mg/kg/day by week 2 and up to 1 mg/kg/day by week 3 unless adverse effects emerged. Duration 3 weeks. Concurrent medication/care: Not reported Further details: 1. Dose: Not applicable / Not stated / Unclear 2. Method of titration: Titrated to optimum dose
	(n=45) Intervention 2: No treatment - Placebo. Identical placebo tablets were dispensed by the study pharmacy. Duration 3 weeks. Concurrent medication/care: Not reported Further details: 1. Dose: Not applicable / Not stated / Unclear 2. Method of titration: Not applicable / Not stated / Unclear
Funding	Academic or government funding (The Board of Scientific Activities (WAC) of the Reiner de Graaf Hospital)
	ND RISK OF BIAS FOR COMPARISON: IMMEDIATE RELEASE MPH versus PLACEBO

Study	Kooij 2004 ³⁸⁶
- Actual outcome for Adult: Treatment response	onse at 3 weeks; Group 1: 17/45, Group 2: 3/45; Risk of bias: Low; Indirectness of outcome: No indirectness
Protocol outcome 2: Dropped out due to ad - Actual outcome for Adult: Discontinued du indirectness	verse events at <3- or >6-months e to adverse events at 3 weeks; Group 1: 0/45, Group 2: 0/45; Risk of bias: Low; Indirectness of outcome: No
Protocol outcomes not reported by the study	Quality of life at <3- or >6-months; CGI at <3- or >6-months; Behavioural outcomes at <3- or >6-months; Serious adverse events at All; Risky behaviour at <3- or >6-months; Employment at >6-months; Academic outcomes (literacy and numeracy) at <3- or >6-months; Emotional dysregulation at <3- or >6-months
Risk of bias details	Low risk of bias

Study	Kratochvil 2005 ³⁹⁰
Study type	RCT (Patient randomised; Parallel)
Number of studies (number of participants)	1 (n=173)
Countries and setting	Conducted in USA; Setting: Multicentre study at 20 sites in the USA
Line of therapy	Unclear
Duration of study	Intervention time: 8 weeks
Method of assessment of guideline condition	Adequate method of assessment/diagnosis: DSM
Stratum	Children (up to 18 years)
Subgroup analysis within study	Not applicable
Inclusion criteria	Patients were children and adolescents ages 7-17 with DSM-IV defined ADHD (any subtype) and comorbid depressive or anxiety symptoms that met minimum severity criteria; for example Children's Depression Rating Scale-Revised total score of >36 or Multidimensional Anxiety Scale for Children total score at least 1 SD above age and gender norms.
Exclusion criteria	History of psychosis, bipolar disease or serious medical illness. Patients judged by the investigator to be at serious suicidal risk and patients with a history of drug or alcohol abuse or evidence of illicit drug use during drug screen at time of study entry were excluded.
Recruitment/selection of patients	Patients were recruited by advertisement and referral
Age, gender and ethnicity	Age - Range: 7-17. Gender (M:F): Male 70%, Female 30%. Ethnicity: 84.15% White, 15.85% other
Further population details	1. ADHD subtype: All/mixed subtypes (Hyperactive/impulsive 2%, Inattentive 20.7%, Combined 77.3%). 2.

Study	Kratochvil 2005 ³⁹⁰
	Age: Mixed (Children and adolescents). 3. At risk population: General population 4. Comorbidities: Mixed (Generalised anxiety 31.85%, Specific phobias 13.55, Separation anxiety 9.25%, OCD 6.3, Panic 1.2%, Agoraphobia 1.5%, Dysthymia 14.95%, Major depression 45.7%, Adjustment 1.9%, Seasonal 1.5%, Other (NOS) 18.25%). 5. Diagnostic method: DSM (DSM-IV). 6. Line of treatment: Not applicable / Not stated / Unclear 7. Severity: Not applicable / Not stated / Unclear (score at least 1 SD above age and gender norms).
Indirectness of population	No indirectness
Interventions	(n=106) Intervention 1: CNS stimulants - Atomoxetine. At study entry participants were randomised to receive fluoxetine (20mg) or placebo, and atomoxetine was added to this after 3 weeks. Atomoxetine was initiated at 0.5mg/kg per day and increased at weekly intervals to 0.8 and 1.2mgkg per day. Duration 5 weeks. Concurrent medication/care: Not stated (but psychotropic/other drugs effecting CNS excluded) Further details: 1. Dose: 2. Method of titration: (n=46) Intervention 2: CNS stimulants – Atomoxetine and Fluoxetine. At study entry participants were randomised to receive fluoxetine (20mg) or placebo, and atomoxetine was added to this after 3 weeks. Atomoxetine was initiated at 0.5mg/kg per day and increased at weekly intervals to 0.8 and 1.2mgkg per day. Duration 5 weeks. Concurrent medication/care: Not stated (but psychotropic/other drugs effecting CNS excluded) Further details: 1. Dose: 2. Method of titration:
Funding	Principal author funded by industry (Grants from Eli Lilly, GlaxoSmithKline, Cephalon and McNeil)

RESULTS (NUMBERS ANALYSED) AND RISK OF BIAS FOR COMPARISON: ATOMOXETINE and FLUOXETINE versus ATOMOXETINE

- Actual outcome: ADHD-RS Change Score (total scores) at 5 weeks; Group 1: mean -24 (SD 13.6); n=106; Group 2: mean -20.5 (SD12.9) (n=37) Risk of bias: high; Indirectness of outcome: No indirectness

Actual outcome: ADHD-RS Change Score (hyperactivity subscale) at 5 weeks; Group 1: mean -11.1 (SD 7.2); n=106, Group 2 mean: -9.9(6.8), n=37) Risk of bias: high; Indirectness of outcome: No indirectness

Actual outcome: ADHD-RS Change Score (inattention subscale) at 5 weeks; Group 1: mean -12.9 (SD 7.5); n=106, Group 2 mean: -10.7(7.1) n=37 Risk of bias: high; Indirectness of outcome: No indirectness

Actual outcome: drop out due to adverse events at 5 weeks; Group 1 3/127; Group 2 1/37

Protocol outcomes not reported by the study

Quality of life at <3- or >6-months; CGI at <3- or >6-months; ADHD symptoms at <3- or >6-months; Behavioural outcomes at <3- or >6-months; Serious adverse events at All; Dropped out due to adverse events at <3- or >6-months; Risky behaviour at <3- or >6-months; Employment at >6-months; Academic outcomes (literacy and numeracy) at <3- or >6-months; Emotional dysregulation at <3- or >6-months

2018.

All rights reserved. Subject to Notice of rights

Study	Kratochvil 2011 ³⁹¹
	necessary. 4 weekly and 1 biweekly visits allowed for flexible titration to 0.8, 1.2, 1.4 and a maximum 1.8 mg/kg per day, on the basis of tolerability and clinical judgement of the pharmacotherapist. Mean final daily dose was 1.5 mg/kg (+/-0.3). Duration 8 weeks. Concurrent medication/care: Not stated (but psychotropic/other drugs effecting CNS excluded) Further details: 1. Dose: 2. Method of titration:
Funding	Academic or government funding (NIMH (and also Eli Lilly and some universities))
Funding	

RESULTS (NUMBERS ANALYSED) AND RISK OF BIAS FOR COMPARISON: ATOMOXETINE versus PLACEBO

Protocol outcome 1: ADHD symptoms at <3- or >6-months

- Actual outcome: ADHD-RS Parent Change Score at 8 weeks; Group 1: mean -13.2 (SD 1.7); n=44, Risk of bias: High; Indirectness of outcome: No indirectness
- Actual outcome: ADHD-RS Teacher Change Score at 8 weeks; Group 1: mean -12.5 (SD 1.7); n=44, Risk of bias: high; Indirectness of outcome: No indirectness
- Actual outcome: CGI stated as an outcome but not reported at 8 weeks; Risk of bias: ; Indirectness of outcome: No indirectness
- Actual outcome: ADHD-RS Parent Change Score (hyperactivity subscale) at 8 weeks; Group 1: mean -6.2 (SD 1); n=44, Group 2: mean -2.8 (SD 0.8); n=49; Risk of bias: high; Indirectness of outcome: No indirectness
- Actual outcome: ADHD-RS Parent Change Score (inattentive subscale) at 8 weeks; Group 1: mean -7.3 (SD 0.8); n=44, Risk of bias: high; Indirectness of outcome: No indirectness
- Actual outcome: ADHD-RS Teacher Change Score (inattentive subscale) at 8 weeks; Group 1: mean -6.6 (SD 1); n=44, Risk of bias: high; Indirectness of outcome: No indirectness
- Actual outcome: ADHD-RS Teacher Change Score (hyperactivity subscale) at 8 weeks; Group 1: mean -5.5 (SD 1); n=44, Risk of bias: high; Indirectness of outcome: No indirectness

Protocol outcome 2: Dropped out due to adverse events at <3- or >6-months

- Actual outcome: Drop out due to adverse events at 8 weeks; Risk of bias: high; Indirectness of outcome: No indirectness

Protocol outcomes not reported by the study	Quality of life at <3- or >6-months; CGI at <3- or >6-months; Behavioural outcomes at <3- or >6-months; Serious adverse events at All; Risky behaviour at <3- or >6-months; Employment at >6-months; Academic outcomes (literacy and numeracy) at <3- or >6-months; Emotional dysregulation at <3- or >6-months
Risk of bias details	All outcomes: high risk of attrition bias

Study Kuperman 2001³⁹³

Study	Kuperman 2001 ³⁹³
Study type	RCT (Patient randomised; Parallel)
Number of studies (number of participants)	1 (n=30)
Countries and setting	Conducted in USA; Setting: Not reported
Line of therapy	Unclear
Duration of study	Intervention time: 7 weeks
Method of assessment of guideline condition	Adequate method of assessment/diagnosis: A standard clinical assessment conducted by a study physician consisting of a psychiatric evaluation utilising a structured diagnostic interview and medical history
Stratum	Adult
Subgroup analysis within study	Not applicable
Inclusion criteria	Patients had to meet the following criteria: 1) the presence of full DSM-IV criteria for a diagnosis of ADHD at the time of study entry; 2) the presence of a chronic course of ADHD symptoms from childhood to adulthood; and 3) endorsement of moderate or severe level of impairment attributed to the ADHD symptoms.
Exclusion criteria	Any clinically significant chronic medical conditions, another current Axis 1 diagnosis, a history of tic disorders, mental retardation (IQ<80), organic brain disorders, any patient with recent seizure disorder, patients with eating disorders, patients taking any other psychotropic medication, females of child bearing age not using adequate contraception.
Recruitment/selection of patients	Patients were recruited from the community through the use of newspaper advertisements
Age, gender and ethnicity	Age - Mean (SD): Bupropion SR: 33.2 (10.8), Methylphenidate: 31.4 (7.3), Placebo: 32.2 (9.8). Gender (M:F): 21:9. Ethnicity: Not reported
Further population details	1. ADHD subtype: Not applicable / Not stated / Unclear 2. Age: Adults 18-65 years) 3. At risk population: General population 4. Comorbidities: Not applicable / Not stated / Unclear 5. Diagnostic method: DSM (A standard clinical assessment conducted by a study physician consisting of a psychiatric evaluation utilising a structured diagnostic interview and medical history). 6. Line of treatment: Not applicable / Not stated / Unclear 7. Severity: Not applicable / Not stated / Unclear
Indirectness of population	Serious indirectness: Unclear line of therapy
Interventions	(n=11) Intervention 1: Bupropion . Sustained release bupropion was used and given at 8am and 4pm, while a placebo tablet was given at noon. Bupropion SR was titrated over 2 weeks to a maximum daily dose of 300mg/d, administered as 200mg at 8am and 100mg at 4pm. Duration 7 weeks. Concurrent medication/care: Subjects were not permitted to use any other psychotropic medications Further details: 1. Dose: Not applicable / Not stated / Unclear 2. Method of titration: Titrated to optimum dose
	(n=8) Intervention 2: CNS stimulants - Methylphenidate (including modified-release preparations).

Study	Kuperman 2001 ³⁹³
	Methylphenidate was titrated over 1 week to a maximum dose of 0.9 mg/kg/d and divided into 3 doses, administered at 8am, noon, and 4pm. Duration 7 weeks. Concurrent medication/care: Patients were not permitted to use psychotropic medication during the study. Further details: 1. Dose: Not applicable / Not stated / Unclear 2. Method of titration: Titrated to optimum dose (n=11) Intervention 3: No treatment - Placebo. Placebo patients were given placebo doses at 8am, noon and 4pm. Duration 7 weeks. Concurrent medication/care: Patients were not permitted to use other psychotropic medication during the study. Further details: 1. Dose: Not applicable / Not stated / Unclear 2. Method of titration: Not applicable / Not stated / Unclear
Funding	Study funded by industry (Funded by Glaxo Wellcome)

RESULTS (NUMBERS ANALYSED) AND RISK OF BIAS FOR COMPARISON: BUPROPION versus METHYLPHENIDATE (INCLUDING MODIFIED-RELEASE PREPARATIONS)

Protocol outcome 1: CGI at <3- or >6-months

- Actual outcome for Adult: Treatment response at 7 weeks; Group 1: 7/11, Group 2: 4/8; Risk of bias: High; Indirectness of outcome: No indirectness

Protocol outcome 2: ADHD symptoms at <3- or >6-months

- Actual outcome for Adult: ADHD-RS at 7 weeks; Group 1: mean -13.7 (SD 6.9); n=11, Group 2: mean -10.1 (SD 8.3); n=8; Risk of bias: High; Indirectness of outcome: No indirectness

Protocol outcome 3: Dropped out due to adverse events at <3- or >6-months

- Actual outcome for Adult: Discontinued due to adverse events at 7 weeks; Group 1: 0/11, Group 2: 2/8; Risk of bias: High; Indirectness of outcome: No indirectness

RESULTS (NUMBERS ANALYSED) AND RISK OF BIAS FOR COMPARISON: BUPROPION versus PLACEBO

Protocol outcome 1: CGI at <3- or >6-months

- Actual outcome for Adult: Treatment response at 7 weeks; Group 1: 7/11, Group 2: 3/11; Risk of bias: High; Indirectness of outcome: No indirectness

Protocol outcome 2: ADHD symptoms at <3- or >6-months

- Actual outcome for Adult: ADHD-RS at 7 weeks; Group 1: mean -13.7 (SD 6.9); n=11, Group 2: mean -12.4 (SD 10.6); n=11; ADHD-RS 0-54 Top=High is poor outcome; Risk of bias: High; Indirectness of outcome: No indirectness

Study Kuperman 2001³⁹³

Protocol outcome 3: Dropped out due to adverse events at <3- or >6-months

- Actual outcome for Adult: Discontinued due to adverse events at 7 weeks; Group 1: 0/11, Group 2: 1/11; Risk of bias: High; Indirectness of outcome: No indirectness

RESULTS (NUMBERS ANALYSED) AND RISK OF BIAS FOR COMPARISON: METHYLPHENIDATE (INCLUDING MODIFIED-RELEASE PREPARATIONS) versus PLACEBO

Protocol outcome 1: CGI at <3- or >6-months

- Actual outcome for Adult: Treatment response at 7 weeks; Group 1: 4/8, Group 2: 3/11; Risk of bias: High; Indirectness of outcome: No indirectness

Protocol outcome 2: ADHD symptoms at <3- or >6-months

- Actual outcome for Adult: ADHD-RS at 7 weeks; Group 1: mean -10.1 (SD 8.3); n=8, Group 2: mean -12.4 (SD 10.6); n=11; ADHD-RS 0-54 Top=High is poor outcome; Risk of bias: High; Indirectness of outcome: No indirectness

Protocol outcome 3: Dropped out due to adverse events at <3- or >6-months

- Actual outcome for Adult: Discontinued due to adverse events at 7 weeks; Group 1: 2/8, Group 2: 1/11; Risk of bias: High; Indirectness of outcome: No indirectness

Protocol outcomes not reported by the study	Quality of life at <3- or >6-months; Behavioural outcomes at <3- or >6-months; Serious adverse events at All; Risky behaviour at <3- or >6-months; Employment at >6-months; Academic outcomes (literacy and numeracy) at <3- or >6-months; Emotional dysregulation at <3- or >6-months
Risk of bias details	High risk of attrition bias

Study	Lee 2014 ⁴⁰¹
Study type	RCT (Patient randomised; Parallel)
Number of studies (number of participants)	1 (n=74)
Countries and setting	Conducted in Japan, South Korea, Taiwan; Setting: 45 study sites: 10 in Korea, 29 in Japan and 6 in Taiwan
Line of therapy	Mixed line
Duration of study	Intervention time: 10 weeks
Method of assessment of guideline condition	Adequate method of assessment/diagnosis: Conners Adult ADHD Diagnostic Interview for DSM-IV

Study	Lee 2014 ⁴⁰¹
Stratum	Adult
Subgroup analysis within study	Not applicable
Inclusion criteria	Patients were required to meet additional criteria, which included a score of 2 or more on 6 or more items of either the inattentive or hyperactive/impulsive subscale scores at visits 1 and 2 on the Conners' Adult ADHD Rating Scale-Investigator-rated: Screening Version; and a CGI-ADHD-S score of 4 or more at visits 1 and 2.
Exclusion criteria	A history of bipolar disorder or schizophrenia, depressive disorder with 12 or more on the 17 item Hamilon Depression Rating Scale and current anxiety disorders.
Recruitment/selection of patients	Not reported
Age, gender and ethnicity	Age - Mean (SD): 33.3 (8.8). Gender (M:F): 28:45. Ethnicity: Not reported
Further population details	1. ADHD subtype: All/mixed subtypes (Inattentive (39.7%). Hyperactive/impulsive (4.1%), Combined (56.2%)). 2. Age: Adults 18-65 years) (Mean (SD): 33.3 (8.8)). 3. At risk population: General population 4. Comorbidities: Not applicable / Not stated / Unclear 5. Diagnostic method: DSM (Conners Adult ADHD Diagnostic Interview for DSM-IV). 6. Line of treatment: Mixed line (including drug naive) 7. Severity: Not applicable / Not stated / Unclear (2 or more on 6 or more items of either the inattentive or hyperactive/impulsive subscale scores, CGI-ADHD-S score of 4 or more).
Indirectness of population	Serious indirectness: 19.2% not stimulant naive
Interventions	(n=37) Intervention 1: CNS stimulants - Atomoxetine. Treatment was initiated at the lowest dose (atomoxetine 40mg once daily) for the first two weeks, and during the 10 week treatment period, the dose was up titrated in a stepwise fashion (80 mg and 105 mg)to a maximum of 120 mg once daily if there were no issues with tolerability. Duration 10 weeks. Concurrent medication/care: Not reported Further details: 1. Dose: Not applicable / Not stated / Unclear 2. Method of titration: Titrated to optimum dose (n=37) Intervention 2: No treatment - Placebo. Placebo tablets were given once daily. Duration 10 weeks. Concurrent medication/care: Not reported Further details: 1. Dose: Not applicable / Not stated / Unclear 2. Method of titration: Not applicable / Not stated / Unclear
Funding	Study funded by industry (Funded by Eli Lilly and Company)

Protocol outcome 1: Quality of life at <3- or >6-months
- Actual outcome for Adult: AAQoL at 10 weeks; Group 1: mean 19.6 (SD 17.8); n=36, Risk of bias: High; Indirectness of outcome: No indirectness

Study Lee 2014⁴⁰¹

Protocol outcome 2: ADHD symptoms at <3- or >6-months

- Actual outcome for Adult: Treatment response (CGI-ADHD-S) at 10 weeks; Group 1: 18/36, Group 2: 10/37; Risk of bias: High; Indirectness of outcome: No indirectness
- Actual outcome for Adult: CAARS Total score at 10 weeks; Group 1: mean -18.9 (SD 11.1); n=36, Group 2: mean -9 (SD 8.8); n=37; Risk of bias: High; Indirectness of outcome: No indirectness
- Actual outcome for Adult: CAARS Inattention subscale at 10 weeks; Group 1: mean -10 (SD 5.5); n=36, Group 2: mean -4.2 (SD 4); n=37; CAARS 0-27 Top=High is poor outcome; Risk of bias: High; Indirectness of outcome: No indirectness
- Actual outcome for Adult: CAARS Hyperactivity subscale at 10 weeks; Group 1: mean -8.9 (SD 6.4); n=36, Group 2: mean -4.9 (SD 5.5); n=37; CAARS 0-27 Top=High is poor outcome; Risk of bias: High; Indirectness of outcome: No indirectness

Protocol outcome 3: Dropped out due to adverse events at <3- or >6-months

- Actual outcome for Adult: Discontinuation due to adverse effects at 10 weeks; Group 1: 0/36, Group 2: 1/37; Risk of bias: High; Indirectness of outcome: No indirectness

Protocol outcomes not reported by the study	CGI at <3- or >6-months; Behavioural outcomes at <3- or >6-months; Serious adverse events at All; Risky behaviour at <3- or >6-months; Employment at >6-months; Academic outcomes (literacy and numeracy) at <3- or >6-months; Emotional dysregulation at <3- or >6-months
Risk of bias details	High risk of attrition bias

Study	Martenyi 2010 ⁴³⁰
Study type	RCT (Patient randomised; Parallel)
Number of studies (number of participants)	(n=105)
Countries and setting	Conducted in Russia; Setting: 8 university clinics/hospitals
Line of therapy	Unclear
Duration of study	Intervention time: 6 weeks
Method of assessment of guideline condition	Adequate method of assessment/diagnosis
Stratum	Overall: Children
Subgroup analysis within study	Not stratified but pre-specified: Age (6-12 years vs 13-16 years)
Inclusion criteria	(1) 4+ on CGI-ADHD-S (2) minimum score of 25 (boys) and 22 (girls) on ADHD-S-IV Parent version (or more than 12 for their subtype) (3) included if washout completed/ stimulant naive.
Exclusion criteria	(1) weight less than 20kg, more than 60kg (2) experiencing no clinical benefit after adequate trial of

NICE

2018. All rights reserved. Subject to Notice of rights

Study Martenyi 2010⁴³⁰

RESULTS (NUMBERS ANALYSED) AND RISK OF BIAS FOR COMPARISON: ATOMOXETINE versus PLACEBO

Protocol outcome 1: ADHD symptoms at <3- or >6-months

- Actual outcome for Children (up to 18 years): Treatment response at 6 weeks; Group 1: 52/72, Group 2: 16/33; Risk of bias: Low; Indirectness of outcome: No indirectness
- Actual outcome for Children (up to 18 years): Conners' Parent Rating Scale (Revised, short form): oppositional subscale (adjusted for baseline score) at 6 weeks; Group 1: mean -1.3 (SD 3.4); n=72, Group 2: mean -0.6 (SD 3.45); n=33; CPRS ? Top=High is poor outcome; Risk of bias: Low; Indirectness of outcome: No indirectness
- Actual outcome for Children (up to 18 years): ADHD-RS-Parent:Inv hyperactivity/impulsive subscale (adjusted for baseline score) at 6 weeks; Group 1: mean -7.6 (SD 4.24); n=72, Group 2: mean -4.8 (SD 4.02); n=33; ADHD-RS hyperactivity/impulsive subscale 0-27 Top=High is poor outcome; Risk of bias: Low; Indirectness of outcome: No indirectness
- Actual outcome for Children (up to 18 years): ADHD-RS-Parent:Inv inattentive subscale (adjusted for baseline score) at 6 weeks; Group 1: mean -8.7 (SD 4.24); n=72, Group 2: mean -6.5 (SD 4.6); n=33; ADHD-RS inattentive subscale 0-27 Top=High is poor outcome; Risk of bias: Low; Indirectness of outcome: No indirectness

Protocol outcome 2: Serious adverse events at All

- Actual outcome for Children (up to 18 years): Serious adverse events (including deaths or suicidal ideation) at 6 weeks; Group 1: 0/72, Group 2: 0/33; Risk of bias: Low; Indirectness of outcome: No indirectness

Protocol outcome 3: Dropped out due to adverse events at <3- or >6-months

- Actual outcome for Children (up to 18 years): Drop out due to adverse events at 6 weeks; Group 1: 1/72, Group 2: 0/33; Risk of bias: Low; Indirectness of outcome: No indirectness

Protocol outcomes not reported by the study	Quality of life at <3- or >6-months; CGI at <3- or >6-months; Behavioural outcomes at <3- or >6-months; Risky behaviour at <3- or >6-months; Employment at >6-months; Academic outcomes (literacy and numeracy) at <3- or >6-months; Emotional dysregulation at <3- or >6-months
Risk of bias details	Low risk of bias

Study	NCT00246220;CR002479 trial: Medori 2008 ⁴⁴⁶
Study type	RCT (Patient randomised; Parallel)
Number of studies (number of participants)	1 (n=401)
Countries and setting	Conducted in Germany; Setting: study conducted at 51 investigator sites in 13 European countries from April 2005 to June 2006
Line of therapy	Unclear

Study	NCT00246220;CR002479 trial: Medori 2008 ⁴⁴⁶
Duration of study	Intervention time: 5 weeks
Method of assessment of guideline condition	Adequate method of assessment/diagnosis
Stratum	Adult:
Subgroup analysis within study	Not applicable
Inclusion criteria	men and woman with a diagnosis of ADHD with diagnosis of ADHD according to the criteria of the Diagnostics and Statistical Manual of Mental diseases, Fourth Edition (DSM-IV) and confirmed by the Conners Adult ADHD symptoms from childhood following CAADID interview. CAARS total score of >24 at screening
Exclusion criteria	Patients were excluded if the investigator judged they (or their child) had a history of poor response or intolerance to methylphenidate; they had been diagnosed with any current clinically unstable psychiatric condition (e.g. bipolar disorder acute mood disorder) by the investigator, or they had been diagnosed with substance use disorder according to DSM-IV criteria within the last 6 months. Other exclusions included family history of psychosis, serious illnesses, hyperthyroidism, myocardial infarction, or stroke within 6 months of screening and history of seizures, glaucoma or uncontrolled hypertension
Recruitment/selection of patients	patients that met inclusion criterial between the time period April 2005 to June 2006
Age, gender and ethnicity	Age - Range: 18-65 years, Mean=34.0 years. Gender (M:F): 182/219. Ethnicity: 97.5% Caucasian (white), 2.5% other
Further population details	1. ADHD subtype: All/mixed subtypes (70.8% combined, 24.2% inattentive, 4% hyperactive-impulsive, 1% not specified). 2. Age: 3. At risk population: 4. Comorbidities: 5. Diagnostic method: 6. Line of treatment: Not applicable / Not stated / Unclear (non-responders to MPH were excluded from study). 7. Severity:
Extra comments	Mixed ADHD subtype: 70.8% combined, 24.2% inattentive, 4% hyperactive-impulsive, 1% not specified. Comorbidities included active or previous mood disorders reported by 48% of the study population and anxiety disorders reported by 30% of the population. Active or previous alcohol/substance abuse was reported by 0.7% and 13.5% subjects.
Indirectness of population	No indirectness
Interventions	(n=101) Intervention 1: CNS stimulants - Methylphenidate (including modified-release preparations). Patients receiving 18 mg or 36 mg methylphenidate received the treatment dose for 5 weeks. Mean daily dose. 24mg/kg per day. Duration 5 weeks. Concurrent medication/care: Trial included a washout period of up to 4 weeks during which current therapy was tapered to discontinuation patients on a stable dosage of antidepressant therapy for at least 3 months prior to screening were allowed to continue at the same daily dose during the study with the exception of monoamine oxidase inhibitors which were tapered to discontinuation with a minimum washout period of 2 weeks

Study NCT00246220;CR002479 trial: Medori 2008⁴⁴⁶

Further details: 1. Dose: 2. Method of titration:

(n=96) Intervention 2: No treatment - Placebo. Patients were randomised into one of four treatment groups to receive oral doses of 18 mg, 36 mg or 72 mg placebo once daily. Patients receiving 18 mg or 36 mg placebo received the treatment dose for 5 weeks. Duration 5 weeks. Concurrent medication/care: Trial included a washout period of up to 4 weeks during which current therapy was tapered to discontinuation. Patients on a stable dosage of antidepressant therapy for at least 3 months prior to screening were allowed to continue at the same daily dose during the study with the exception of monoamine oxidase inhibitors which were tapered to discontinuation with a minimum washout period of 2 weeks

Further details: 1. Dose: 2. Method of titration:

(n=102) Intervention 3: CNS stimulants - Methylphenidate (including modified-release preparations). Patients in the 72 mg methylphenidate arm were titrated from a starting dose of 36 mg/day for 4 days to 54 mg/day for 3 days, after which 72 mg /day was delivered for 4 weeks. Mean daily dose of .96mg/kg per day. Duration 5 weeks. Concurrent medication/care: Trial included a washout period of up to 4 weeks during which current therapy was tapered to discontinuation patients on a stable dosage of antidepressant therapy for at least 3 months prior to screening were allowed to continue at the same daily dose during the study with the exception of monoamine oxidase inhibitors which were tapered to discontinuation with a minimum washout period of 2 weeks

Further details: 1. Dose: 2. Method of titration:

(n=102) Intervention 4: CNS stimulants - Methylphenidate (including modified-release preparations) . Patients receiving 18 mg or 36 mg methylphenidate received the treatment dose for 5 weeks. Mean daily dose .5mg/kg per day. Duration 5 weeks. Concurrent medication/care: Trial included a washout period of up to 4 weeks during which current therapy was tapered to discontinuation patients on a stable dosage of antidepressant therapy for at least 3 months prior to screening were allowed to continue at the same daily dose during the study with the exception of monoamine oxidase inhibitors which were tapered to discontinuation with a minimum washout period of 2 weeks

Further details: 1. Dose: 2. Method of titration:

(n=305) Intervention 5: CNS stimulants - Methylphenidate (including modified-release preparations) . OROS MPH combined. Duration 5 weeks. Concurrent medication/care: Trial included a washout period of up to 4 weeks during which current therapy was tapered to discontinuation patients on a stable dosage of antidepressant therapy for at least 3 months prior to screening were allowed to continue at the same daily dose during the study with the exception of monoamine oxidase inhibitors which were tapered to discontinuation with a minimum washout period of 2 weeks Further details: 1. Dose: 2. Method of titration:

Study	NCT00246220;CR002479 trial: Medori 2008 ⁴⁴⁶
Funding	Study funded by industry (Janssen Pharmaceutica)

RESULTS (NUMBERS ANALYSED) AND RISK OF BIAS FOR COMPARISON: METHYLPHENIDATE 36MG (INCLUDING MODIFIED-RELEASE PREPARATIONS) versus PLACEBO GROUP

Protocol outcome 1: ADHD symptoms at <3- or >6-months

- Actual outcome: CAARS Self Form Total Scores (mean change scores) at 5 weeks;

Risk of bias: All domain - High, Selection - High, Blinding - Low, Incomplete outcome data - Low, Outcome reporting - Low, Measurement - Low, Crossover - Low, Subgroups - Low; Indirectness of outcome: No indirectness; Baseline details: currently active and stable psychiatric comorbidities in the study population included mood and anxiety disorders in 12% of patients and personality disorders in 1% of patients; Group 1 Number missing: Group 2 Number missing:

- Actual outcome: CGI-S at 5 weeks; CGI-S 7 point scale Top=; Mean change in placebo group= -0.5(n=93) .MC in 18 mg/day methylphenidate group=-0.9(N=97).MC in 36 mg/day methylphenidate group=-0.90 (N=100)and MC in 72 mg/day methylphenidate group=-1.2 (n=98); Risk of bias: All domain High, Selection High, Blinding Low, Incomplete outcome data Low, Outcome reporting Low, Measurement Low, Crossover Low, Subgroups Low; Indirectness of outcome: No indirectness; Baseline details: currently active and stable psychiatric comorbidities in the study population included mood and anxiety disorders in 12% of patients and personality disorders in 1% of patients; Group 1 Number missing: ; Group 2 Number missing:
- Actual outcome: CAARS Observer Form Total (mean change scores) at 5 weeks;

Risk of bias: All domain - High, Selection - High, Blinding - Low, Incomplete outcome data - Low, Outcome reporting - Low, Measurement - Low, Crossover - Low, Subgroups - Low; Indirectness of outcome: No indirectness; Baseline details: currently active and stable psychiatric comorbidities in the study population included mood and anxiety disorders in 12% of patients and personality disorders in 1% of patients; Group 1 Number missing: ; Group 2 Number missing:

missing:

Protocol outcome 3: Dropped out due to adverse events at <3- or >6-months

- Actual outcome: Drop out due to adverse events at 5 weeks; Group 1: 2/101, Group 2: 0/96

Risk of bias: All domain - High, Selection - High, Blinding - Low, Incomplete outcome data - Low, Outcome reporting - Low, Measurement - Low, Crossover - Low, Subgroups - Low; Indirectness of outcome: No indirectness; Baseline details: currently active and stable psychiatric comorbidities in the study population included mood and anxiety disorders in 12% of patients and personality disorders in 1% of patients; Group 1 Number missing: ; Group 2 Number missing:

RESULTS (NUMBERS ANALYSED) AND RISK OF BIAS FOR COMPARISON: METHYLPHENIDATE 36MG (INCLUDING MODIFIED-RELEASE PREPARATIONS) versus METHYLPHENIDATE 72MG (INCLUDING MODIFIED-RELEASE PREPARATIONS)

Protocol outcome 1: ADHD symptoms at <3- or >6-months

- Actual outcome: CAARS Self Form Total Scores (mean change scores) at 5 weeks;

Study NCT00246220;CR002479 trial: Medori 2008⁴⁴⁶

Risk of bias: All domain - High, Selection - High, Blinding - Low, Incomplete outcome data - Low, Outcome reporting - Low, Measurement - Low, Crossover - Low, Subgroups - Low; Indirectness of outcome: No indirectness; Baseline details: currently active and stable psychiatric comorbidities in the study population included mood and anxiety disorders in 12% of patients and personality disorders in 1% of patients; Group 1 Number missing: ; Group 2 Number missing:

- Actual outcome: CAARS Observer Form - Total (mean change scores) at 5 weeks;

Risk of bias: All domain - High, Selection - High, Blinding - Low, Incomplete outcome data - Low, Outcome reporting - Low, Measurement - Low, Crossover - Low, Subgroups - Low; Indirectness of outcome: No indirectness; Baseline details: currently active and stable psychiatric comorbidities in the study population included mood and anxiety disorders in 12% of patients and personality disorders in 1% of patients; Group 1 Number missing: ; Group 2 Number missing:

Protocol outcome 2: Dropped out due to adverse events at <3- or >6-months

- Actual outcome: Drop out due to adverse events at 5 weeks;

Risk of bias: All domain - High, Selection - High, Blinding - Low, Incomplete outcome data - Low, Outcome reporting - Low, Measurement - Low, Crossover - Low, Subgroups - Low; Indirectness of outcome: No indirectness; Baseline details: currently active and stable psychiatric comorbidities in the study population included mood and anxiety disorders in 12% of patients and personality disorders in 1% of patients; Group 1 Number missing: ; Group 2 Number missing:

RESULTS (NUMBERS ANALYSED) AND RISK OF BIAS FOR COMPARISON: OROS MPH COMBINED versus PLACEBO GROUP

Protocol outcome 1: ADHD symptoms at <3- or >6-months

- Actual outcome: CAARS Self Form Total Scores CAARS:S-S at 5 weeks; Group 1: mean -12.1 (SD 10.5); n=306, Group 2: mean -8 (SD 10); n=96 Risk of bias: All domain High, Selection High, Blinding Low, Incomplete outcome data Low, Outcome reporting Low, Measurement Low, Crossover Low, Subgroups Low; Indirectness of outcome: No indirectness; Baseline details: currently active and stable psychiatric comorbidities in the study population included mood and anxiety disorders in 12% of patients and personality disorders in 1% of patients; Group 1 Number missing: ; Group 2 Number missing:
- Actual outcome: CAARS Self Form Total Scores CAARS :0-SV at 5 weeks; Group 1: mean -12 (SD 13.7); n=306, Group 2: mean -5.8 (SD 11.3); n=96 Risk of bias: All domain High, Selection High, Blinding Low, Incomplete outcome data Low, Outcome reporting Low, Measurement Low, Crossover Low, Subgroups Low; Indirectness of outcome: No indirectness; Baseline details: currently active and stable psychiatric comorbidities in the study population included mood and anxiety disorders in 12% of patients and personality disorders in 1% of patients; Group 1 Number missing: ; Group 2 Number missing:

Protocol outcomes not reported by the study

Quality of life at <3- or >6-months; CGI at <3- or >6-months; Serious adverse events at AII; Risky behaviour at <3- or >6-months; Employment at >6-months; Academic outcomes (literacy and numeracy) at <3- or >6-months; Emotional dysregulation at <3- or >6-months

Study	Merged with Newcorn 2005 trial: Michelson 2001 ⁴⁵²
Study type	RCT (Patient randomised; Parallel)
Number of studies (number of participants)	1 (n=297)
Countries and setting	Conducted in USA; Setting: 13 outpatient investigative sites
Line of therapy	Unclear
Duration of study	Intervention + follow up: 13 weeks
Method of assessment of guideline condition	Adequate method of assessment/diagnosis: DSM-IV
Stratum	Adults
Subgroup analysis within study	Not applicable
Inclusion criteria	(1) Diagnosis confirmed by KSADS-PL (2) ADHD-RS score 1.5 standard deviations above age and gender norms
Exclusion criteria	(1) Patients who met diagnostic criteria for current major depression or anxiety disorder or for current or past bipolar or psychotic disorders (2) IQ below 80 (3) history of seizure disorder
Recruitment/selection of patients	Recruitment by referral and advertisements
Age, gender and ethnicity	Age - Range: 8 to 18 years. Gender (M:F): 178:102 (study 1) and 170:86. Ethnicity: 75.8% white, 17.9% African-American, 1% Asian, 2% Hispanic, 3% not specified
Further population details	1. ADHD subtype: All/mixed subtypes 2. Age: Mixed 3. At risk population: General population 4. Comorbidities: Mixed (38% ODD). 5. Diagnostic method: DSM 6. Line of treatment: Not applicable / Not stated / Unclear 7. Severity: Not applicable / Not stated / Unclear (1.5 SDs above age and gender norms on ADHD RS).
Extra comments	Most patients met criteria for combined subtype of ADHD (proportion of subtype is stated for each treatment group in both studies)
Indirectness of population	No indirectness
Interventions	(n=213) Intervention 1: CNS stimulants - Atomoxetine. 12 to 18 day evaluation and medication washout period was followed by randomisation to dosage, for approximately 8 weeks. All patients began on 0.5 mg/kg per day, and this was titrated up to 0.8mg/kg and then 1.2 mg/kg at weekly intervals. Duration 8 weeks. Concurrent medication/care: Not specified Further details: 1. Dose: Moderate 2. Method of titration: Titrated to optimum dose (n=84) Intervention 2: No treatment - Placebo. Placebo. Duration 8 weeks. Concurrent medication/care: Not
	specified Further details: 1. Dose: 2. Method of titration:

Study	Merged with Newcorn 2005 trial: Michelson 2001 ⁴⁵²
Funding	Study funded by industry (research funded by Eli Lilly and Company)

Protocol outcome 1: Quality of life at <3- or >6-months

- Actual outcome for Children (up to 18 years): Child Health Questionnaire psychosocial summary score at 8 weeks; Group 1: mean 6 (SD 9); n=84, Risk of bias: High; Indirectness of outcome: No indirectness

Protocol outcome 2: CGI at <3- or >6-months

- Actual outcome for Children (up to 18 years): CGI-S at 8 weeks; Group 1: mean 4.8 (SD 0.9); n=84, Group 2: mean 4.7 (SD 0.8); n=84; 1-7 CGI-S Top=High is poor outcome; Risk of bias: High; Indirectness of outcome: No indirectness

Protocol outcome 3: ADHD symptoms at <3- or >6-months

- Actual outcome for Children (up to 18 years): ADHD-RS total at 8 weeks; Group 1: mean 13.6 (SD 14); n=84, Group 2: mean -5.8 (SD 10.9); n=83; ADHD-RS 0-54 Top=High is poor outcome; Risk of bias: High; Indirectness of outcome: No indirectness
- Actual outcome for Children (up to 18 years): ADHD-RS inattention subscale at 8 weeks; Group 1: mean -7 (SD 8.1); n=84, Group 2: mean -2.5 (SD 6.6); n=83; ADHD-RS inattention subscale 0-27 Top=High is poor outcome; Risk of bias: High; Indirectness of outcome: No indirectness
- Actual outcome for Children (up to 18 years): ADHD-RS hyperactivity impulsivity subscale at 8 weeks; Group 1: mean -6.6 (SD 7.1); n=84, Group 2: mean -3.2 (SD 5.6); n=83; ADHD hyperactivity impulsivity subscale 0-27 Top=High is poor outcome; Risk of bias: High; Indirectness of outcome: No indirectness
- Actual outcome for Children (up to 18 years): CPRS-R ADHD index at 8 weeks; Group 1: mean -8.9 (SD 9.7); n=84, Risk of bias: High; Indirectness of outcome: No indirectness
- Actual outcome for Children (up to 18 years): CPRS-R hyperactive subscale at 8 weeks; Group 1: mean -4.1 (SD 4.9); n=84, Risk of bias: High; Indirectness of outcome: No indirectness
- Actual outcome for Children (up to 18 years): CPRS-R cognitive subscale not extracted at 8 weeks; Risk of bias: ; Indirectness of outcome: No indirectness

Protocol outcome 4: Behavioural outcomes at <3- or >6-months

- Actual outcome for Children (up to 18 years): CPRS-R oppositional subscale at 8 weeks; Group 1: mean -2.4 (SD 3.9); n=84, Risk of bias: High; Indirectness of outcome: No indirectness

Protocol outcome 5: Dropped out due to adverse events at <3- or >6-months

- Actual outcome for Children (up to 18 years): Discontinued due to adverse events at 8 weeks; Group 1: 2/84, Group 2: 0/84; Risk of bias: High; Indirectness of outcome: No indirectness

Study	Merged with Newcorn 2005 trial: Michelson 2001 ⁴⁵²
Protocol outcomes not reported by the study	Serious adverse events at All; Risky behaviour at <3- or >6-months; Employment at >6-months; Academic outcomes (literacy and numeracy) at <3- or >6-months; Emotional dysregulation at <3- or >6-months
Risk of bias details	All outcomes: high risk of attrition bias

Study	Michelson 2002 ⁴⁵⁰
Study type	RCT (Patient randomised; Parallel)
Number of studies (number of participants)	(n=170)
Countries and setting	Conducted in USA; Setting: 9 outpatient sites in the US
Line of therapy	Mixed line
Duration of study	Intervention time: 6 weeks
Method of assessment of guideline condition	Adequate method of assessment/diagnosis: DSM-IV
Stratum	Children (up to 18 years)
Subgroup analysis within study	Not applicable
Inclusion criteria	(1) confirmed diagnosis by K-SADS-PL (2) 1.5 SDs above age and gender norms as assessed by ADHD-RS-IV
Exclusion criteria	(1) serious medical illness (2) history of psychosis or bipolar disorder (3) alcohol or drug abuse within the past 3 months (4) ongoing use of psychoactive medications other than the study drug
Recruitment/selection of patients	Recruited by referral or advertisements
Age, gender and ethnicity	Age - Range: 6 to 16 years. Gender (M:F): 120:50. Ethnicity: Not specified
Further population details	1. ADHD subtype: All/mixed subtypes (57.6% combined, 40.6% inattentive, 1.8% hyperactive impulsive). 2. Age: Mixed 3. At risk population: General population 4. Comorbidities: Mixed (20% ODD). 5. Diagnostic method: DSM 6. Line of treatment: Mixed line (including drug naive) (55.3% had previous stimulant treatment). 7. Severity: Not applicable / Not stated / Unclear (1.5SDs above age and gender norms).
Extra comments	ADHD
Indirectness of population	No indirectness
Interventions	(n=85) Intervention 1: CNS stimulants - Atomoxetine. Single daily dose in the morning. Patients began on 0.5mg/kg per day for 3 days, followed by 0.75mg/kg per day for the remainder of the first week. The daily dose was then increased to 1mg/kg per day. Depending on response this could be increased to 1.5mg/kg per day. Duration 6 weeks. Concurrent medication/care: Not specified

Study	Michelson 2002 ⁴⁵⁰
	Further details: 1. Dose: Mixed 2. Method of titration: Titrated to optimum dose
	(n=85) Intervention 2: No treatment - Placebo. Placebo. Duration 6 weeks. Concurrent medication/care: Not stated
	Further details: 1. Dose: 2. Method of titration:
Funding	Study funded by industry (Eli Lilly)

Protocol outcome 1: ADHD symptoms at <3- or >6-months

- Actual outcome for Children (up to 18 years): 25% reduction in ADHD-RS scores at 6 weeks; Group 1: 50/84, Group 2: 26/83; Risk of bias: High; Indirectness of outcome: No indirectness
- Actual outcome for Children (up to 18 years): ADHD RS inattention subscale at 6 weeks; Group 1: mean -7.1 (SD 6.9); n=84, Group 2: mean -2.9 (SD 5.7); n=83; Risk of bias: High; Indirectness of outcome: No indirectness
- Actual outcome for Children (up to 18 years): ADHD RS hyperactive impulsive subscale at 6 weeks; Group 1: mean -5.7 (SD 6.8); n=84, Group 2: mean -2.1 (SD 5.7); n=83; Risk of bias: High; Indirectness of outcome: No indirectness

Protocol outcome 2: Dropped out due to adverse events at <3- or >6-months

- Actual outcome for Children (up to 18 years): Discontinuation due to adverse events at 6 weeks; Group 1: 2/85, Group 2: 1/85; Risk of bias: Low; Indirectness of outcome: No indirectness

Protocol outcomes not reported by the study	Quality of life at <3- or >6-months; CGI at <3- or >6-months; Behavioural outcomes at <3- or >6-months; Serious adverse events at All; Risky behaviour at <3- or >6-months; Employment at >6-months; Academic outcomes (literacy and numeracy) at <3- or >6-months; Emotional dysregulation at <3- or >6-months
Risk of bias details	Protocol outcome 1 (ADHD symptoms): high risk of attrition bias Protocol outcome 2 (discontinuation): low risk of bias

Study	Michelson 2003 ⁴⁴⁹
Study type	RCT (Patient randomised; Parallel)
Number of studies (number of participants)	2 (n=515)
Countries and setting	Conducted in USA; Setting: Two studies, the first at 14 sites, the second at 17 sites
Line of therapy	Mixed line

Study	Michelson 2003 ⁴⁴⁹
Duration of study	Intervention time:
Method of assessment of guideline condition	Adequate method of assessment/diagnosis
Stratum	Adult
Subgroup analysis within study	Not applicable
Inclusion criteria	Meet DSM-IV criteria at interview (CAAR-D) with moderate disability, confirmed by informant
Exclusion criteria	Comorbid psychiatric disorder. Episodic recreational drug use allowed, but not active use during the trial.
Recruitment/selection of patients	From clinics and advertisements
Age, gender and ethnicity	Age - Mean (SD): 40.2 (11.7). Gender (M:F): 144/102. Ethnicity: Not stated
Further population details	1. ADHD subtype: All/mixed subtypes (356 combined, 167 inattentive, 13 hyperactive/impulsive). 2. Age: Adults 18-65 years) (18-30y). 3. At risk population: General population 4. Comorbidities: Not applicable / Not stated / Unclear (Nil). 5. Diagnostic method: DSM 6. Line of treatment: Mixed line (including drug naive) 7. Severity: Moderate (moderate and above).
Indirectness of population	No indirectness
Interventions	(n=270) Intervention 1: CNS stimulants - Atomoxetine. Atomoxetine, flexible dose 30-60mg twice a day. Duration 8 weeks. Concurrent medication/care: Nil Further details: 1. Dose: Not applicable / Not stated / Unclear 2. Method of titration: Titrated to optimum dose (n=266) Intervention 2: No treatment - Placebo. Identical regimen to active treatment. Duration 8 weeks. Concurrent medication/care: nil Further details: 1. Dose: 2. Method of titration:
Funding	Study funded by industry (Eli Lilly and Company)

Protocol outcome 1: ADHD symptoms at <3- or >6-months

- Actual outcome for Adult: CAARS-INV, study 1 at 8 weeks; Group 1: mean -6 (SD 9.3); n=133, Group 2: mean -9.5 (SD 10.1); n=134 Risk of bias: All domain High, Selection Low, Blinding Low, Incomplete outcome data High, Outcome reporting Low, Measurement Low, Crossover Low; Indirectness of outcome: No indirectness; Group 1 Number missing: 27.6%; Group 2 Number missing: 23%
- Actual outcome for Adult: CAARS-INV, study 2 at 8 weeks; Group 1: mean -6.7 (SD 9.3); n=124, Group 2: mean -10.5 (SD 10.9); n=124 Risk of bias: All domain Very high, Selection Low, Blinding Low, Incomplete outcome data Very high, Outcome reporting Low, Measurement Low, Crossover Low; Indirectness of outcome: No indirectness; Group 1 Number missing: 36%; Group 2 Number missing: 25%

0

Study Michelson 2003⁴⁴⁹

- Actual outcome for Adult: CAARS-INV inattentive subscale, study 1 at 8 weeks;

Risk of bias: All domain - High, Selection - Low, Blinding - Low, Incomplete outcome data - High, Outcome reporting - Low, Measurement - Low, Crossover - Low; Indirectness of outcome: No indirectness; Group 1 Number missing: 27.6%; Group 2 Number missing: 23%

- Actual outcome for Adult: CAARS-INV hyperactive/impulsive subscale, study 1 at 8 weeks;

Risk of bias: All domain - High, Selection - Low, Blinding - Low, Incomplete outcome data - High, Outcome reporting - Low, Measurement - Low, Crossover - Low; Indirectness of outcome: No indirectness; Group 1 Number missing: 27.6%; Group 2 Number missing: 23%

- Actual outcome for Adult: CAARS-INV hyperactive/impulsive subscale, study 2 at 8 weeks;

Risk of bias: All domain - Very high, Selection - Low, Blinding - Low, Incomplete outcome data - Very high, Outcome reporting - Low, Measurement - Low, Crossover - Low; Indirectness of outcome: No indirectness; Group 1 Number missing: 36%; Group 2 Number missing: 25%

- Actual outcome for Adult: CAARS-INV inattentive subscale, study 2 at 8 weeks;

Risk of bias: All domain - Very high, Selection - Low, Blinding - Low, Incomplete outcome data - Very high, Outcome reporting - Low, Measurement - Low, Crossover - Low; Indirectness of outcome: No indirectness; Group 1 Number missing: 36%; Group 2 Number missing: 25%

Protocol outcome 2: Dropped out due to adverse events at <3- or >6-months

- Actual outcome for Adult: Drop out due to adverse events at 8 weeks; Group 1: 11/141, Group 2: 6/139

Risk of bias: All domain - Low, Selection - Low, Blinding - Low, Incomplete outcome data - High, Outcome reporting - Low, Measurement - Low, Crossover

- Low; Indirectness of outcome: No indirectness ; Group 1 Number missing: 27.6%; Group 2 Number missing: 23% and 200 outcomes of outcomes outcomes of outcomes of outcomes outcomes of outcomes of outcomes of outcomes of outcomes of outcomes outcomes of outcomes outcomes of outcomes of outcomes outcomes of outcomes of outcomes outcomes outcomes of outcomes outcomes outcomes of outcomes outco
- Actual outcome for Adult: Drop out due to adverse events (study 2) at 8 weeks; Group 1: 12/129, Group 2: 3/127

Risk of bias: All domain - Low, Selection - Low, Blinding - Low, Incomplete outcome data - Low, Outcome reporting - Low, Measurement - Low, Crossover

- Low; Indirectness of outcome: No indirectness; Group 1 Number missing: 36%; Group 2 Number missing: 25%

Protocol outcomes not reported by the	Quality of life at <3- or >6-months; CGI at <3- or >6-months; Behavioural outcomes at <3- or >6-months;
study	Serious adverse events at All; Risky behaviour at <3- or >6-months; Employment at >6-months; Academic
	outcomes (literacy and numeracy) at <3- or >6-months; Emotional dysregulation at <3- or >6-months

Study	Mohammadi 2010 ⁴⁵⁷
Study type	RCT (Patient randomised; Parallel)
Number of studies (number of participants)	(n=40)
Countries and setting	Conducted in Iran; Setting: Outpatient clinic and adolescent clinic at Roozbeh Psychiatric Hospital in Tehran, Iran
Line of therapy	Unclear
Duration of study	Intervention time: 6 weeks

Study	Mohammadi 2010 ⁴⁵⁷
Method of assessment of guideline condition	Adequate method of assessment/diagnosis: DSM-IV-TR
Stratum	Children (up to 18 years): Children between ages of 6-14 years
Subgroup analysis within study	Not applicable
Inclusion criteria	Total and/or subscale scores on ADHD-RS-IV School version of at least 1.5 standard deviations above norms for patient's age and gender.
Exclusion criteria	(1) History or current diagnosis of pervasive developmental disorders, schizophrenia or other psychiatric disorders or any current psychiatric comorbidity that required pharmacotherapy (2) evidence of suicide risk and intellectual disability
Recruitment/selection of patients	From the outpatient child and adolescent clinic at Roozbeh Psychiatric Hospital
Age, gender and ethnicity	Age – Range: 6-14 years old. Gender (M:F): 70% male/30% female. Ethnicity: Not specified
Further population details	1. ADHD subtype: Combined (100%). 2. Age: Children (6-12 years) (Children aged 6-14 years). 3. At risk population: Not applicable / Not stated / Unclear (Not stated). 4. Comorbidities: Not applicable / Not stated / Unclear (Many comorbidities excluded (psychiatric and significant chronic medical disorders). No further information). 5. Diagnostic method: DSM (DSM-IV-TR). 6. Line of treatment: Not applicable / Not stated / Unclear (Not clearly stated, although all participants stated to be newly diagnosed and response to previous medication was not an exclusion criteria). 7. Severity: Not applicable / Not stated / Unclear (ADHD-RS-IV >1.5SD above general population. Mean ADHD-RS-IV subscales at baseline = ~15 (inattentive; parent) and 17 (hyperactivity/impulsivity; parent)).
Extra comments	Comorbid conditions: not stated.
Indirectness of population	No indirectness
Interventions	(n=20) Intervention 1: CNS stimulants – Methylphenidate (including modified-release preparations) .20-30 mg/day. 10mg/day during week 1, 20mg/day during week 2 and 30mg/day during week 3 if >30kg Duration 6 weeks. Concurrent medication/care: not stated Further details: 1. Dose: Not applicable / Not stated / Unclear (20-30mg/day depending on weight). 2. Method of titration: Fixed dose (Methylphenidate was titrated up during the trial according to a fixed schedule)
	(n=20) Intervention 2: Drugs used to treat Parkinson's disease – Amantadine. 100-150 mg/day depending on weight (100mg/day for <30kg and 150 mg/day for >30kg). Amantidine was titrated up during the trial according to a fixed schedule; 50 mg/day for week 1, 100mg/day for week 2 (one capsule in the morning and one at midday), and 150mg/day for week 3 (one capsule in the morning, one at midday, and one at 4pm). Duration 6 weeks. Concurrent medication/care: Not described. Further details: 1. Dose: Not applicable / Not stated / Unclear (100-150mg/day depending on weight). 2.

outcome: No indirectness

Study	Mohammadi 2010 ⁴⁵⁷	
	Method of titration: Fixed dose (Amantidine was titrated up during the trial according to a fixed schedule; 50 mg/day for week 1, 100mg/day for week 2, and 150mg/day for week 3).	
Funding	Academic or government funding (Grant from Tehran University of Medical Sciences)	
RESULTS (NUMBERS ANALYSED) AND RISK OF BIAS FOR COMPARISON: AMANTADINE versus METHYLPHENIDATE (INCLUDING MODIFIED-RELEASE PREPARATIONS)		
Protocol outcome 1: ADHD symptoms at <3- or >6-months - Actual outcome for Children (up to 18 years): ADHD-RS (parent); inattentive subscale at 6 weeks; Group 1: mean 8.85 (SD 8.11); n=19, Group 2: mean 8.45 (SD 5.85); n=19; ADHD-RS-IV 0-54 Top=High is poor outcome; Risk of bias: Low; Indirectness of outcome: No indirectness - Actual outcome for Children (up to 18 years): ADHD-RS (teacher); inattentive subscale at 6 weeks; Group 1: mean 8.8 (SD 5.19); n=19, Group 2: mean 8.6 (SD 3.01); n=19; ADHD-RS-IV 0-54 Top=High is poor outcome; Risk of bias: Low; Indirectness of outcome: No indirectness		

Protocol outcomes not reported by the study	Quality of life at <3- or >6-months; CGI at <3- or >6-months; Behavioural outcomes at <3- or >6-months; Serious adverse events at All; Dropped out due to adverse events at <3- or >6-months; Risky behaviour at <3- or >6-months; Employment at >6-months; Academic outcomes (literacy and numeracy) at <3- or >6-months; Emotional dysregulation at <3- or >6-months
Risk of bias details	All outcomes: low risk of bias

- Actual outcome for Children (up to 18 years): ADHD-RS (parent); hyperactivity/impulsivity subscale at 6 weeks; Group 1: mean 9.4 (SD 6.75); n=19, Group 2: mean 8.8 (SD 5.65); n=19; ADHD-RS-IV 0-54 Top=High is poor outcome; Risk of bias: Low; Indirectness of outcome: No indirectness of outcome for Children (up to 18 years): ADHD-RS (teacher); hyperactivity/impulsivity subscale at 6 weeks; Risk of bias: Low; Indirectness of

Study	Mohammadi 2012 ⁴⁵⁶
Study type	RCT (Patient randomised; Parallel)
Number of studies (number of participants)	1 (n=46)
Countries and setting	Conducted in Iran; Setting:
Line of therapy	Unclear
Duration of study	Intervention + follow up: 6 weeks
Method of assessment of guideline condition	Adequate method of assessment/diagnosis: DSM-IV

Study	Mohammadi 2012 ⁴⁵⁶	
Stratum	Children (up to 18 years): Children	
Subgroup analysis within study	Not applicable	
Inclusion criteria	(1) ADHD-RS-IV score of at least 1.5 standard deviations above norms for patient's age and gender	
Exclusion criteria	(1) History or current diagnosis of pervasive developmental disorders, schizophrenia, or other psychiatric disorders (2) any current psychiatric comorbidity that required pharmacotherapy (3) any evidence of suicide risk or intellectual disability (4) any chronic medical condition including organic brain disorder, seizures, and current abuse of dependence on drugs the last 6 months. (5) hypertension or hypotension	
Recruitment/selection of patients	Recruited from Roozbeh Psychiatric hospital	
Age, gender and ethnicity	Age-Range: 6 to 14 years. Gender (M:F): 25:15. Ethnicity: not specified	
Further population details	1. ADHD subtype: Combined (All patients had combined subtype of ADHD). 2. Age: Children (6-12 years) (Children 6-14 years). 3. At risk population: Not applicable / Not stated / Unclear (Not stated). 4. Comorbidities: Not applicable / Not stated / Unclear (Most comorbidities excluded, no details reported). 5. Diagnostic method: DSM (DSM-IV). 6. Line of treatment: 1st line (drug naïve) (First line). 7. Severity: Not applicable / Not stated / Unclear (Not reported).	
Indirectness of population	No indirectness	
Interventions	(n=23) Intervention 1: CNS stimulants - Methylphenidate (including modified-release preparations). Methylphenidate tablets 20-30 mg doses depending on weight (20 mg/day for patients <30 kg, and 30 mg/day for patients over 30 kg. Duration 6 weeks. Concurrent medication/care: Not reported Further details: 1. Dose: Not applicable / Not stated / Unclear (20-30 mg/day). 2. Method of titration: Fixed dose (Fixed dose dependent on weight). (n=23) Intervention 2: No treatment - Standard treatment. Buspirone tablets 20-30 mg doses depending on	
	weight (20 mg/day for patients less than 30 kg, and 30 mg/day for patients over 30 kg. Duration 6 weeks. Concurrent medication/care: Not reported Further details: 1. Dose: Not applicable / Not stated / Unclear (20-30 mg/day). 2. Method of titration: Fixed dose (Fixed dependent on weight).	
Funding	Academic or government funding (Tehran University of Medical Sciences)	

RESULTS (NUMBERS ANALYSED) AND RISK OF BIAS FOR COMPARISON: MPH GROUP versus BUSPIRONE

Protocol outcome 1: ADHD symptoms at <3- or >6-months

- Actual outcome for Children (up to 18 years): ADHD-RS-IV total (parent) at 6 weeks; Group 1: mean -15.6 (SD 7.81); n=20, Group 2: mean -8.95 (SD 8.73); n=20; ADHD-RS 0-54 Top=High is poor outcome; Risk of bias: High; Indirectness of outcome: No indirectness

Study	Mohammadi 2012 ⁴⁵⁶	
- Actual outcome for Children (up to 18 years): ADHD-RS-IV total teacher at 6 weeks; Group 1: mean -22.4 (SD 9.9); n=20, Group 2: mean -9.8 (SD 7.06); n=20; ADHD-RS-IV 0-54 Top=High is poor outcome; Risk of bias: High; Indirectness of outcome: No indirectness		
Protocol outcomes not reported by the study	Quality of life at <3- or >6-months; CGI at <3- or >6-months; Behavioural outcomes at <3- or >6-months; Serious adverse events at All; Dropped out due to adverse events at <3- or >6-months; Risky behaviour at <3- or >6-months; Employment at >6-months; Academic outcomes (literacy and numeracy) at <3- or >6-months; Emotional dysregulation at <3- or >6-months	
Risk of bias details	High risk of attrition bias	

Study	Montoya 2009 ⁴⁶⁰
Study type	RCT (Patient randomised; Parallel)
Number of studies (number of participants)	(n=151)
Countries and setting	Conducted in Spain; Setting: 12 specialised outpatient settings in Spain
Line of therapy	1st line
Duration of study	Intervention time: 12 weeks
Method of assessment of guideline condition	Adequate method of assessment/diagnosis: DSM-IV-TR and K-SADS-PL (for confirmation)
Stratum	Children (up to 18 years)
Subgroup analysis within study	Not applicable
Inclusion criteria	(1) Newly diagnosed (time since diagnosis ≤ 3 months) (2) treatment-naïve, with ADHD defined according to DSM-IV-TR (3) ADHDRS-IV-Parent:Inv total score ≥ 1.5 standard deviations above the age norm for their diagnostic subtype.
Exclusion criteria	(1) History of bipolar disorder, psychosis, pervasive developmental disorder or seizure disorder, glaucoma or hypertension (2) IQ below 70 (3) substance abuse in past 3 months (4) planned start of structured psychotherapy (5) taking regular psychoactive or sympathomimetic medication
Recruitment/selection of patients	Not specified
Age, gender and ethnicity	Age - Range: 6-15 years. Gender (M:F): 120 males, 31 females. Ethnicity: 96% Caucasian, 3.3% Hispanic, 0.7% African
Further population details	1. ADHD subtype: All/mixed subtypes (63.1% combined, 32.9% inattentive, 4% hyperactive). 2. Age: Mixed (Children and young people aged 6-15 years). 3. At risk population: Not applicable / Not stated / Unclear (Not stated). 4. Comorbidities: Mixed (46% of participants had any comorbidity (25.5% ODD; 16.8% tic

NICE

Study	Montoya 2009 ⁴⁶⁰ disorder; 3.4% affective disorder; 12.8% anxiety disorder)). 5. Diagnostic method: DSM (DSM-IV-TR). 6. Line of treatment: 1st line (drug naïve) (All participants were treatment naive). 7. Severity: Not applicable / Not stated / Unclear (Mean total ADHD-RD-IV score (parent) = 39).
Extra comments	Comorbid conditions: 45.6% (type not stated). Subgroup analysis of subtypes and comorbidities available
Indirectness of population	No indirectness
Interventions	(n=100) Intervention 1: CNS stimulants - Atomoxetine. Starting dose 0.5mg/kg per day during the first 2 weeks. Titrated to target dose of 1.2 mg/kg/day for the remaining 10 weeks. Because the medication was formulated in capsules, only discrete dosing was possible. Patients divided into 6 weight ranges to approximate target doses, and the target dose range was 0.4 to 0.9mg/kg per day for the 0.5mg/kg dose, and 0.8 to 1.4mg/kg per day for the 1.2mg/kg target dose. Duration 12 weeks. Concurrent medication/care: Treatment-naive Further details: 1. Dose: Not applicable / Not stated / Unclear 2. Method of titration: Fixed dose (Titrated to target dose). (n=51) Intervention 2: No treatment - Placebo. Placebo. Duration 12 weeks. Concurrent medication/care: Treatment naive Further details: 1. Dose: Not applicable / Not stated / Unclear 2. Method of titration: Not applicable / Not stated / Unclear
Funding	Study funded by industry (Lilly Research Laboratories, Alcobendas, Spain)

RESULTS (NUMBERS ANALYSED) AND RISK OF BIAS FOR COMPARISON: ATOMOXETINE versus PLACEBO

Protocol outcome 1: ADHD symptoms at <3- or >6-months

- Actual outcome for Children (up to 18 years): ADHDRS-IV-Parent:Inv scale total at 12 weeks; Group 1: mean 26.3 (SD 12.7); n=100, Group 2: mean 34.8 (SD 12.3); n=51; ADHD-RS 0-54 Top=High is poor outcome; Risk of bias: Low; Indirectness of outcome: No indirectness
- Actual outcome for Children 'up to 18 years): Conners' Parent Rating Scale (Revised, short form) total scores at 12 weeks; Group 1: mean 37.8 (SD 18.7); n=100, Risk of bias: Low; Indirectness of outcome: No indirectness
- Actual outcome for Children 'up to 18 years): Conners' Parent Rating Scale (Revised, short form) hyperactivity subscale at 12 weeks; Group 1: mean 6.5 (SD 4.9); n=100, Group 2: mean 8.6 (SD 5.5); n=51; CPRS revised short form? Top=High is poor outcome; Risk of bias: Low; Indirectness of outcome: No indirectness
- Actual outcome for Children 'up to 18 years): Conners' Parent Rating Scale (Revised, short form) oppositional subscale at 12 weeks; Group 1: mean 6.3 (SD 5.1); n=100, Group 2: mean 7.2 (SD 6.1); n=51; CPRS revised short form? Top=High is poor outcome; Risk of bias: Low; Indirectness of outcome: No indirectness
- Actual outcome for Children 'up to 18 years): Conners' Parent Rating Scale (Revised, short form) cognitive problems subscale at 12 weeks; Group 1:

Study	Montoya 2009 ⁴⁶⁰
mean 10.2 (SD 5.2); n=100, Group 2: mean 13.4 (SD 4.2); n=51; CPRS revised short form ? Top=High is poor outcome; Risk of bias: Low; Indirectness of outcome: No indirectness - Actual outcome for Children (up to 18 years): ADHDRS-IV-Parent:Inv inattention subscale at 12 weeks; Group 1: mean 14.5 (SD 6.5); n=100, Group 2: mean 19.6 (SD 5.9); n=51; ADHD RS IV 0-27 Top=High is poor outcome; Risk of bias: Low; Indirectness of outcome: No indirectness - Actual outcome for Children (up to 18 years): ADHDRS-IV-Parent:Inv hyperactivity-impulsivity subscale at 12 weeks; Group 1: mean 11.9 (SD 7.3);	
	; ADHD RS IV 0-27 Top=High is poor outcome; Risk of bias: Low; Indirectness of outcome: No indirectness
Protocol outcomes not reported by the study	Quality of life at <3- or >6-months; CGI at <3- or >6-months; Behavioural outcomes at <3- or >6-months; Serious adverse events at All; Dropped out due to adverse events at <3- or >6-months; Risky behaviour at <3- or >6-months; Employment at >6-months; Academic outcomes (literacy and numeracy) at <3- or >6-months; Emotional dysregulation at <3- or >6-months
Risk of bias details	Low risk of bias

Study	Nagaraj 2006 ⁴⁶⁹
Study type	RCT (Patient randomised; Parallel)
Number of studies (number of participants)	1 (n=40)
Countries and setting	Conducted in India; Setting: Paediatric Neurodevelopment Clinic of the department of Paediatrics at the Advanced Paediatric Centre of the Postgraduate Institute of Medical Education and Research, Chandigarh, India
Line of therapy	Unclear
Duration of study	Intervention time: 6 months
Method of assessment of guideline condition	Adequate method of assessment/diagnosis
Stratum	Children (up to 18 years)
Subgroup analysis within study	Not applicable
Inclusion criteria	Children diagnosed with autism according to the Diagnostic and Statistical Manual of Mental Disorders-IV criteria.
Exclusion criteria	(1) Severe intellectual disability (2) any significant co-existing disease or illness (neurologic, cardiovascular, respiratory, genetic) (3) severe malnutrition (weight for age <60% of National Center for Health Statistics median)
Recruitment/selection of patients	Children were referred to the outpatient clinics of the centre with varying symptoms, including hyperactivity,

Study	Nagaraj 2006 ⁴⁶⁹	
	aggression, stereotypies and language difficulties	
Age, gender and ethnicity	Age – Other: Up to 12 years old. Gender (M:F): 34/5. Ethnicity: Not specified Check	
Further population details	1. ADHD subtype: All/mixed subtypes 2. Age: Children (6-12 years) 3. At risk population: 4. Comorbidities: ASD 5. Diagnostic method: DSM 6. Line of treatment: Not applicable / Not stated / Unclear 7. Severity: Not applicable / Not stated / Unclear	
Indirectness of population	Serious indirectness: 20% have had previous treatment	
Interventions	 (n=20) Intervention 1: Antipsychotics – Risperidone. 0.5mg daily for the first two weeks and then 1mg daily for the subsequent period. Further details: 1. Dose: 2. Method of titration: Fixed dose (n=20) Intervention 2: No treatment – Placebo. Placebo. Duration 6 months. Concurrent medication/care: No medication was given concurrently Further details: 1. Dose: 2. Method of titration: 	
Funding	Funding not stated	
RESULTS (NUMBERS ANALYSED) AND RISK OF BIAS FOR COMPARISON: RISPERIDONE versus PLACEBO Protocol outcome 1: Behavioural outcomes at <3- or >6-months - Actual outcome for Children (up to 18 years): Children's Global Assessment Score at 6 months; Group 1: mean 40.94 (SD 7.83); n=19, Group 2: mean 35.2 (SD 9.38); n=20; Global Assessment Scale 1-100 Top=High is good outcome; Risk of bias: Low; Indirectness of outcome: No indirectness		
Protocol outcomes not reported by the study	Quality of life at <3- or >6-months; CGI at <3- or >6-months; ADHD symptoms at <3- or >6-months; Serious adverse events at All; Dropped out due to adverse events at <3- or >6-months; Risky behaviour at <3- or >6-months; Employment at >6-months; Academic outcomes (literacy and numeracy) at <3- or >6-months; Emotional dysregulation at <3- or >6-months	
Risk of bias details	Low risk of bias	

Study	Nair 2009 ⁴⁷¹
Study type	RCT (Patient randomised; Crossover)
Number of studies (number of participants)	1 (n=50)
Countries and setting	Conducted in India; Setting: semi-urban tertiary care hospital in Pondicherry, South India

Study	Nair 2009 ⁴⁷¹
Line of therapy	Unclear
Duration of study	Intervention + follow up: 2 years
Method of assessment of guideline condition	DSM-IV
Stratum	Children (up to 18 years)
Subgroup analysis within study	Post-hoc subgroup analysis: Separate results presented for participants with comorbid conduct disorder, and for participants with comorbid ODD
Inclusion criteria	Children aged 4-12 years diagnosed with ADHD as per the DSM-IV criteria.
Exclusion criteria	(1) Children with history of sensitivity to drug testing (possibly those with previous intolerance excluded?) (2) Children suffering from organic disorders.
Recruitment/selection of patients	Children presenting at a tertiary hospital over a 2-year period. Children whose parents could not afford to pay for psychostimulant medication were invited to participate in the trial
Age, gender and ethnicity	Age - Mean (SD): 7.1 (2.5) range=4- 12 years. Gender (M:F): 4:1. Ethnicity: 100% Indian
Further population details	1. ADHD subtype: All/mixed subtypes (Combined (55%), others not stated). 2. Age: Mixed (4-12 years). 3. At risk population: General population (General population, possibly low SES group (children whose parents could not afford psychostimulant medication)). 4. Comorbidities: Mixed (15% conduct disorder, 12.5% seizures, 10% ODD). 5. Diagnostic method: DSM (DSM-IV). 6. Line of treatment: Not applicable / Not stated / Unclear (Not stated. Likely first line, as parents of children included were unable to afford typical first line medication). 7. Severity: Not applicable / Not stated / Unclear (Total scores Vanderbilt rating scale 420 approx. 45).
Extra comments	The predominant subtype of ADHD was the combined type (55%). 15% of the study group also had conduct disorder, 12.5% had seizures, and 10% had ODD.
Indirectness of population	No indirectness
Interventions	 (n=25) Intervention 1: Clonidine. 8 μg/kg dose. Duration 4 weeks. Concurrent medication/care: Not reported Further details: 1. Dose: 2. Method of titration: (n=25) Intervention 2: Mood stabilisers – Carbamazepine. No dosage details provided. Duration 4 weeks. Concurrent medication/care: Not reported Further details: 1. Dose: 2. Method of titration:
Funding	Academic or government funding

NICE

Study	Nair 2009 ⁴⁷¹
Study	Naii 2009

Protocol outcome 1: ADHD symptoms at <3- or >6-months

- Actual outcome for Children (up to 18 years): Vanderbilt ADHD rating scale (children with comorbid conduct disorder; number experiencing >25% improvement in symptoms): ODD group at 4 weeks; Group 1: 0/0, Group 2: 1/4; Risk of bias: Very high; Indirectness of outcome: No indirectness
- Actual outcome for Children (up to 18 years): Vanderbilt ADHD rating scale (children with comorbid conduct disorder; number experiencing >25% improvement in symptoms): Inattention group at 4 weeks; Group 1: 3/9, Group 2: 2/13; Risk of bias: Very high; Indirectness of outcome: No indirectness
- Actual outcome for Children (up to 18 years): Vanderbilt ADHD rating scale (children with comorbid conduct disorder; number experiencing >25% improvement in symptoms): Hyperactivity group at 4 weeks; Group 1: 18/21, Group 2: 3/19; Risk of bias: Very high; Indirectness of outcome: No indirectness
- Actual outcome for Children (up to 18 years): Vanderbilt ADHD rating scale (children with comorbid conduct disorder; number experiencing >25% improvement in symptoms): Impulsivity group at 4 weeks; Group 1: 15/18, Group 2: 4/17; Risk of bias: Very high; Indirectness of outcome: No indirectness
- Actual outcome for Children (up to 18 years): Vanderbilt ADHD rating scale (children with comorbid conduct disorder; number experiencing >25% improvement in symptoms): Conduct disorder group at 4 weeks; Group 1: 2/3, Group 2: 0/3; Risk of bias: Very high; Indirectness of outcome: No indirectness

Protocol outcomes not reported by the study	Quality of life at <3- or >6-months; CGI at <3- or >6-months; Behavioural outcomes at <3- or >6-months; Serious adverse events at All; Dropped out due to adverse events at <3- or >6-months; Risky behaviour at <3- or >6-months; Employment at >6-months; Academic outcomes (literacy and numeracy) at <3- or >6-months; Emotional dysregulation at <3- or >6-months
Risk of bias details	Very high risk of attrition bias

Study	Newcorn 2008 ⁴⁷⁶
Study type	RCT (Patient randomised; Parallel)
Number of studies (number of participants)	1 (n=191)
Countries and setting	Conducted in USA; Setting: 20 sites in the USA
Line of therapy	1st line
Duration of study	Intervention time: 6 weeks
Method of assessment of guideline condition	Adequate method of assessment/diagnosis: Clinical history and semi-structured interview
Stratum	Children (up to 18 years)
Subgroup analysis within study	Not applicable
Inclusion criteria	Subjects who met DSM-IV criteria for ADHD, ADHD symptoms was required to be at least 1.5 SD above the

Study	Newcorn 2008 ⁴⁷⁶
	Us age and gender norms as assessed by ADHD-RS-IV.
Exclusion criteria	Patients who had seizures, bipolar disorder, a psychotic illness, or a pervasive developmental disorder or who were taking concomitant psychoactive medications were excluded from the study.
Recruitment/selection of patients	Not reported
Age, gender and ethnicity	Age - Range: 6-16. Gender (M:F): Not reported. Ethnicity: Not reported
Further population details	1. ADHD subtype: All/mixed subtypes (Details unclear). 2. Age: Mixed (6-16). 3. At risk population: Not applicable / Not stated / Unclear 4. Comorbidities: ODD 5. Diagnostic method: DSM 6. Line of treatment: 1st line (drug naive) 7. Severity: Not applicable / Not stated / Unclear
Indirectness of population	No indirectness
Interventions	(n=82) Intervention 1: CNS stimulants - Atomoxetine. 0.8-1.8 mg/kg per day, administered as a divided twice daily dose. Duration 6 weeks. Concurrent medication/care: No concomitant psychoactive medication was permitted Further details: 1. Dose: Not applicable / Not stated / Unclear 2. Method of titration: Titrated to optimum dose (n=82) Intervention 2: CNS stimulants - Methylphenidate (including modified-release preparations). 18-54 mg /day, administered as a single morning dose. Duration 6 weeks. Concurrent medication/care: No concomitant psychoactive mediation was permitted Further details: 1. Dose: Not applicable / Not stated / Unclear 2. Method of titration: Titrated to optimum dose (n=27) Intervention 3: No treatment - Placebo. Placebo. Duration 6 weeks. Concurrent medication/care: No concomitant medication was permitted Further details: 1. Dose: Not applicable / Not stated / Unclear 2. Method of titration: Not applicable / Not stated / Unclear
Funding	Study funded by industry (Supported by Eli Lilly and Company)

RESULTS (NUMBERS ANALYSED) AND RISK OF BIAS FOR COMPARISON: ATOMOXETINE versus OROS METHYLPHENIDATE

Protocol outcome 1: Quality of life at <3- or >6-months

- Actual outcome for Children (up to 18 years): CHQ at 6 Weeks; Group 1: mean 9.9 (SD 11.5); n=72, Risk of bias: High; Indirectness of outcome: No indirectness

Protocol outcome 2: ADHD symptoms at <3- or >6-months

- Actual outcome for Children (up to 18 years): ADHD-RS Inattentive subscale at 6 Weeks; Group 1: mean -9.7 (SD 7.1); n=82, Group 2: mean -11 (SD

Study Newcorn 2008⁴⁷⁶

7.2); n=82; ADHD-RS 0-27 Top=High is poor outcome; Risk of bias: Very high; Indirectness of outcome: No indirectness

- Actual outcome for Children (up to 18 years): ADHD-RS Hyperactive subscale at 6 Weeks; Group 1: mean -8.2 (SD 7.2); n=82, Risk of bias: Very high; Indirectness of outcome: No indirectness
- Actual outcome for Children (up to 18 years): ADHD-RS Inattentive subscale at 6 Weeks; Risk of bias: Very high; Indirectness of outcome: No indirectness
- Actual outcome for Children (up to 18 years): CPRS at 6 Weeks; Group 1: mean -10.9 (SD 9.2); n=78, Risk of bias: High; Indirectness of outcome: No indirectness

RESULTS (NUMBERS ANALYSED) AND RISK OF BIAS FOR COMPARISON: ATOMOXETINE versus PLACEBO

Protocol outcome 1: Quality of life at <3- or >6-months

- Actual outcome for Children (up to 18 years): CHQ at 6 Weeks; Group 1: mean 9.9 (SD 11.5); n=72, Risk of bias: High; Indirectness of outcome: No indirectness

Protocol outcome 2: ADHD symptoms at <3- or >6-months

- Actual outcome for Children (up to 18 years): ADHD-RS Inattentive subscale at 6 Weeks; Group 1: mean -9.7 (SD 7.1); n=82, Group 2: mean -5.4 (SD 7.4); n=27; ADHD-RS 0-27 Top=High is poor outcome; Risk of bias: Very high; Indirectness of outcome: No indirectness
- Actual outcome for Children (up to 18 years): ADHD-RS Hyperactive subscale at 6 Weeks; Group 1: mean -8.2 (SD 7.2); n=82, Group 2: mean -3.8 (SD 5.5); n=27; ADHD-RS 0-27 Top=High is poor outcome; Risk of bias: Very high; Indirectness of outcome: No indirectness
- Actual outcome for Children (up to 18 years): CPRS at 6 Weeks; Group 1: mean -10.9 (SD 9.2); n=78, Risk of bias: High; Indirectness of outcome: No indirectness

RESULTS (NUMBERS ANALYSED) AND RISK OF BIAS FOR COMPARISON: OROS METHYLPHENIDATE versus PLACEBO

Protocol outcome 1: Quality of life at <3- or >6-months

- Actual outcome for Children (up to 18 years): CHQ at 6 Weeks; Group 1: mean 9.8 (SD 11.8); n=75, Risk of bias: High; Indirectness of outcome: No indirectness

Protocol outcome 2: ADHD symptoms at <3- or >6-months

- Actual outcome for Children (up to 18 years): ADHD-RS Inattentive subscale at 6 Weeks; Group 1: mean -11 (SD 7.2); n=82, Group 2: mean -5.2 (SD 7.4); n=27; ADHD-RS 0-27 Top=High is poor outcome; Risk of bias: Very high; Indirectness of outcome: No indirectness
- Actual outcome for Children (up to 18 years): ADHD-RS Hyperactive subscale at 6 Weeks; Group 1: mean -8.2 (SD 7.2); n=82, Group 2: mean -3.8 (SD 5.5); n=27; ADHD-RS 0-27 Top=High is poor outcome; Risk of bias: Very high; Indirectness of outcome: No indirectness
- Actual outcome for Children (up to 18 years): CPRS at 6 Weeks; Group 1: mean -13.5 (SD 8.2); n=76, Risk of bias: High; Indirectness of outcome: No indirectness

Protocol outcomes not reported by the

CGI at <3- or >6-months; Behavioural outcomes at <3- or >6-months; Serious adverse events at All;

Study	Newcorn 2008 ⁴⁷⁶
study	Dropped out due to adverse events at <3- or >6-months; Risky behaviour at <3- or >6-months; Employment at >6-months; Academic outcomes (literacy and numeracy) at <3- or >6-months; Emotional dysregulation at <3- or >6-months
Risk of bias details	Protocol outcome 1: High risk of bias Protocol outcome 2: Very high risk of bias

Study (subsidiary papers)	Newcorn 2013 ⁴⁷⁹ (Stein 2015 ⁵⁹⁹)
Study type	RCT (Patient randomised; Parallel)
Number of studies (number of participants)	1 (n=340)
Countries and setting	Conducted in Multiple countries, USA; Setting: Conducted in 47 sites in the USA and Canada between November 2009 and September 2010.
Line of therapy	Unclear
Duration of study	Intervention + follow up: 8 week
Method of assessment of guideline condition	Adequate method of assessment/diagnosis: DSM-IV
Stratum	Children (up to 18 years)
Subgroup analysis within study	Not applicable
Inclusion criteria	ADHD-RS-IV baseline score of 28 or more, and a CGI-S score of 4 or more.
Exclusion criteria	(1) Any controlled or uncontrolled psychiatric diagnosis (except oppositional defiant disorder) (2) risk of suicidality (3) history or presence of cardiac abnormalities or a primary sleep disorder (4) body weight of less than 55 lbs or a body mass index over the 95th percentile (6) use of another investigational product within 30 days of baseline (7) predominantly inattentive subtype of ADHD
Recruitment/selection of patients	440 outpatient subjects were screened and 340 were randomised. No other details provided.
Age, gender and ethnicity	Age - Range: 6-12 years. Gender (M:F): Define. Ethnicity: predominantly white (57.1), African American (36.1), Asian (0.6%), American Indian (0.3%), other (5.93%)
Further population details	1. ADHD subtype: All/mixed subtypes (Predominantly inattentive subtype was an exclusion criteria). 2. Age: Children (6-12 years) 3. At risk population: Not applicable / Not stated / Unclear 4. Comorbidities: Not applicable / Not stated / Unclear 5. Diagnostic method: DSM 6. Line of treatment: Not applicable / Not stated / Unclear (Not stated). 7. Severity: Mixed (Possibly excluding mild?).
Extra comments	Predominantly hyperactive –impulsive= 1.83%, Combined subtype=96.1%, Predominantly inattentive =2.1% (this was an exclusion criteria- however 7 subjects with predominantly inattentive subtype were inadvertently

Study (subsidiary papers)	Newcorn 2013 ⁴⁷⁹ (Stein 2015 ⁵⁹⁹)
	randomised to treatment groups. These remained in the full set analysis when considering the intent to treat analyses.
Indirectness of population	No indirectness
Interventions	(n=113) Intervention 1: Guanfacine. Guanfacine (GXR) was administered in the morning, on awakening and matching placebo in the evening at approximately 7 pm (+- 1.5 hours). Guanfacine (GXR) was administered in the morning, on awakening and matching placebo in the evening. The study consisted of a 5-week dose optimisation (days 1-35), a 3 week dose maintenance period (days 35-56) and a 9 day dose taper period. During dose optimisation a starting dose of 1 mg/d was titrated upward in 1 mg increments after a minimum of 1 week at the previous dose, based on clinical response and tolerability up to a maximum of 4 mg/d. Subjects were maintained on their optimal dose for 3 weeks (dose maintenance) during which efficacy and safety was assessed weekly and the dose could not be increased. A single 1 mg dose reduction was allowed during either dose optimisation or maintenance based on tolerability. After study completion subject had their dose of drug tapered in 1 mg increments over a period of 9 days. The final efficacy evaluation was scheduled at visit 10. Duration 8 weeks. Concurrent medication/care: Not reported Further details: 1. Dose: 2. Method of titration:
	(n=114) Intervention 2: Guanfacine. Placebo was administered in the morning, on awakening and matching Guanfacine (GXR) in the evening at approximately 7 pm (+-1.5 hours). The study consisted of a 5 week dose optimisation (days 1-35), a 3 week dose maintenance period (days 35-56) and a 9 day dose taper period. During dose optimisation a starting dose of 1 mg/d was titrated upward in 1 mg increments after a minimum of 1 week at the previous dose, based on clinical response and tolerability up to a maximum of 4 mg/d. Subjects were maintained on their optimal dose for 3 weeks (dose maintenance) during which efficacy and safety was assessed weekly and the dose could not be increased. A single 1 mg dose reduction was allowed during either dose optimisation or maintenance based on tolerability. After study completion subjects had their dose of drug tapered in 1 mg increments over a period of 9 days .The final efficacy evaluation was scheduled at visit 10. Duration 8 weeks. Concurrent medication/care: None reported Further details: 1. Dose: 2. Method of titration:
	(n=113) Intervention 3: No treatment - Placebo. Placebo (AM) and Placebo (PM). Duration 8 weeks. Concurrent medication/care: None reported Further details: 1. Dose: 2. Method of titration:
	(n=227) Intervention 4: Guanfacine. AM and PM combined data. Duration 8 weeks. Concurrent medication/care: None reported Further details: 1. Dose: 2. Method of titration:

Study (subsidiary papers)	Newcorn 2013 ⁴⁷⁹ (Stein 2015 ⁵⁹⁹)
Funding	Study funded by industry (Clinical research and writing/editorial support was funded by the sponsor, Shire Development LLC)
RESULTS (NUMBERS ANALYSED) AND RISK OF BIAS FOR COMPARISON: GUANFACINE ALL ACTIVE versus PLACEBO	
Protocol outcome 1: ADHD symptoms at <3- or >6-months - Actual outcome for Children (up to 18 years): Investigator administered ADHD-RS-IV total scores at 8 weeks (visit 10); Group 1: mean -20 (SD 12.97); n=221, Group 2: mean -11 (SD 12.93); n=112; ADHD-RS 0-54 Top=High is poor outcome; Risk of bias: Low; Indirectness of outcome: No indirectness - Actual outcome for Children (up to 18 years): Investigator administered ADHD-RS-IV hyperactivity/impulsivity subscale at 8 weeks (visit 10); Group 1:	

- Actual outcome for Children (up to 18 years): Investigator administered ADHD-RS-IV hyperactivity/impulsivity subscale at 8 weeks (visit 10); Group 1: mean -10 (SD 6.77); n=215, Group 2: mean -5.3 (SD 6.71); n=112; ADHD-RS 0-27 Top=High is poor outcome; Risk of bias: Low; Indirectness of outcome: No indirectness
- Actual outcome for Children (up to 18 years): Investigator administered ADHD-RS-IV inattention subscale at 8 weeks (visit 10); Group 1: mean -9.9 (SD

- Actual outcome for Children (up to 18 years): Investigator administered ADHD-RS-IV inattention subscale at 8 weeks (visit 10); Group 1: mean -9.9 (SD 7.12); n=215, Group 2: mean -5.7 (SD 7.01); n=112; ADHD-RS 0-27 Top=High is poor outcome; Risk of bias: Low; Indirectness of outcome: No indirectness

Protocol outcome 2: Academic outcomes (literacy and numeracy) at <3- or >6-months

- Actual outcome for Children (up to 18 years): Weiss Functional Impairment Rating Scale - Academic Performance (Least square mean ANCOVA) at 8 weeks (visit 10); Mean -0.34 (95%CI -0.54 to -0.13); Risk of bias: Low; Indirectness of outcome: No indirectness

Protocol outcomes not reported by the study	Quality of life at <3- or >6-months; CGI at <3- or >6-months; Behavioural outcomes at <3- or >6-months; Serious adverse events at AII; Dropped out due to adverse events at <3- or >6-months; Risky behaviour at <3- or >6-months; Employment at >6-months; Emotional dysregulation at <3- or >6-months
Risk of bias details	Low risk of bias

Study (subsidiary papers)	Palumbo 2008 ⁴⁹¹ (Daviss 2008 ¹⁹⁹ , Cannon 2009 ¹³⁶)
Study type	RCT
Number of studies (number of participants)	1 (n=122)
Countries and setting	Conducted in USA; Setting: University of Rochester Clinical Trials Co-ordination Center (CTCC). Four sites participated: University of Cincinnati, University of Rochester, University of Pittsburgh and State University of New York Buffalo.
Line of therapy	Unclear
Duration of study	Intervention + follow up: 16 weeks

Study (subsidiary papers)	Palumbo 2008 ⁴⁹¹ (Daviss 2008 ¹⁹⁹ , Cannon 2009 ¹³⁶)
Method of assessment of guideline condition	Adequate method of assessment/diagnosis: DSM-IV
Stratum	Overall
Subgroup analysis within study	Not applicable
Inclusion criteria	Children aged 7-12 years of any race/ethnic background and in school were enrolled. Each subject met DSM-IV criteria for ADHD of any sub-type. A designated teacher in daily contact with the subject had to indicate the presence of sufficient number of ADHD symptoms using the DSM-IV and rate the severity of these symptoms on the loqa Conners Rating Scale. A designated parent daily contact with the subject had to indicate the presence of sufficient number of ADHD symptoms at home in Iowa Conners Rating Scale. Investigators rating of global function on CGAS had to be less than or equal to 70 with difficulty in at least two areas such as school and home.
Exclusion criteria	Subjects were excluded if there was evidence of a tic disorder, major depression, pervasive developmental disorder, autism, psychosis, mental retardation or other medical disorders that would preclude safe use of MPH or clonidine. Family history of long QT syndrome, cardiomyopathy or premature (less than 45 years) death were also exclusions
Recruitment/selection of patients	School officials were contacted regarding participation in the study according to institutional review board guidelines and adherence to specific school-based policies between October 2000 and April 2004
Age, gender and ethnicity	Age - Mean (SD): 9.5 (1.6). Gender (M:F): 98:24. Ethnicity: white= 78%, black=11%, Hispanic=6% and other=5%
Further population details	1. ADHD subtype: All/mixed subtypes (75% combined). 2. Age: Children (6-12 years) 3. At risk population: General population 4. Comorbidities: Mixed (45% ODD, 9% conduct disorder). 5. Diagnostic method: DSM (47% had received stimulants, 7% had received clonidine). 6. Line of treatment: Mixed line (including drug naive) 7. Severity: Not applicable / Not stated / Unclear (CGAS score of less than 70).
Extra comments	ADHD subtype data not provided for overall population. Breakdown for individual treatments groups provided. Majority of the subjects (~75% had combined type ADHD)
Indirectness of population	No indirectness
Interventions	(n=29) Intervention 1: CNS stimulants - Methylphenidate (including modified-release preparations). Treatment period of 16 weeks which included 8 week dose titration period and 8 week dose maintenance period. In the titration period, MPH was administered as immediate-release MPH (5 mg capsule) or matching placebo tablets. Dosing was initiated with one capsule (5 mg) before school. After 3 days, adding an n additional 5 mg capsule at lunchtime was allowed. These doses were adjusted to optimal effect based on regular reports provided by the teacher and parents. The daily dose was allowed to be increased by one 5 mg capsule every 3 school days. If ADHD symptoms were worse than the baseline state or were a problem later in the day, then a third 5 mg dose was added after school. These doses were administered at 7 am, 11

Study (subsidiary papers)

Palumbo 2008⁴⁹¹ (Daviss 2008¹⁹⁹, Cannon 2009¹³⁶)

am, and 3 pm. The dose titration was continued until either the optimal dose or the maximum dose of 60 mg/day was reached. During the 8 week titration period, subjects received MPH (or placebo) at the doses found to be optimal. Duration 16 weeks. Concurrent medication/care: Previous use of MPH or clonidine was permitted. However any treatment had to be discontinued at least 6 weeks (2 weeks for MPH) before enrolment. All psychosocial interventions were recorded at enrolment and did not allow any change in these treatments during the study

Further details: 1. Dose: 2. Method of titration:

(n=31) Intervention 2: Clonidine. Treatment period of 16 weeks which included 8 week dose titration period and 8 week dose maintenance period. In the titration period, Clonidine was administered as brand name Catapres (0.1 mg scored tablets) or matching scored placebo tablets. Dosing was initiated with 1/2 tablet at bedtime. The dose was increased by 1/2 tablet every 3 years initially using a 3 times daily dosing schedule (before school, after school, bedtime). A fourth dose (lunchtime) could be added if needed due to waning efficacy or to reduce side effects. The dose titration was continued until either the optimal dose or the maximum dose of 60 mg/day was reached. During the 8 week titration period, subjects received clonidine (or placebo) at the doses found to be optimal. Duration 16 weeks. Concurrent medication/care: Previous use of MPH or clonidine was permitted. However any treatment had to be discontinued at least 6 weeks (2 weeks for MPH) before enrolment. All psychosocial interventions were recorded at enrolment and did not allow any change in these treatments during the study by dividing the dose further.

Further details: 1. Dose: 2. Method of titration:

(n=32) Intervention 3: Clonidine and methylphenidate combination. Treatment period of 16 weeks which included 8 week dose titration period and 8 week dose maintenance period. In the titration period, Clonidine was administered as brand name Catapres (0.1 mg scored tablets) or matching scored placebo tablets. Dosing was initiated with 1/2 tablet at bedtime. The dose was increased by 1/2 tablet initially using a 3 times daily dosing schedule (before school, after school, bedtime). A fourth dose (lunchtime) could be added if needed due to waning efficacy or to reduce side effects. The dose titration was continued until either the optimal dose or the maximum dose of 60 mg/day was reached. After 4 weeks, methylphenidate was then added and titrated up to the optimal dose throughout the following 4 weeks. Duration 16 weeks. Concurrent medication/care: Previous use of MPH or clonidine was permitted. However any treatment had to be discontinued at least 6 weeks (2 weeks for MPH) before enrolment. All psychosocial interventions were recorded at enrolment and did not allow any change in these treatments during the study by dividing the dose further.

Further details: 1. Dose: 2. Method of titration:

(n=30) Intervention 4: No treatment - Placebo. Placebo tablets as administered for drugs. Duration 16 weeks. Concurrent medication/care: Previous use of MPH or clonidine was permitted. However any

Study (subsidiary papers)	Palumbo 2008 ⁴⁹¹ (Daviss 2008 ¹⁹⁹ , Cannon 2009 ¹³⁶)
	treatment had to be discontinued at least 6 weeks (2 weeks for MPH) before enrolment. All psychosocial interventions were recorded at enrolment and did not allow any change in these treatments during the study by dividing the dose further. Further details: 1. Dose: 2. Method of titration:
Funding	Academic or government funding (Project supported by NINDS grant 5R01 NS039087. Additional NIG support came from K23 MH065375 and K24 AA000301)

Protocol outcome 1: ADHD symptoms at 16 weeks; Conners ASQ-T mean difference adj for baseline; very high risk of bias. Indirectness of outcome: No indirectness

Protocol outcome 2: Behavioural outcomes at 16 weeks: CGAS mean difference adjusted for baseline; very high risk of bias. Indirectness of outcome: No indirectness

Protocol outcome 3: Drop out due to adverse events at 16 weeks: discontinuation due to adverse events; high risk of bias. Indirectness of outcome: No indirectness

RESULTS (NUMBERS ANALYSED) AND RISK OF BIAS FOR COMPARISON: CLONIDINE versus PLACEBO

Protocol outcome 1: ADHD symptoms at 16 weeks; Conners ASQ-T mean difference adj for baseline; very high risk of bias. Indirectness of outcome: No indirectness

Protocol outcome 2: Behavioural outcomes at 16 weeks: CGAS mean difference adjusted for baseline; very high risk of bias. Indirectness of outcome: No indirectness

Protocol outcome 3: Drop out due to adverse events at 16 weeks: discontinuation due to adverse events; high risk of bias. Indirectness of outcome: No indirectness

RESULTS (NUMBERS ANALYSED) AND RISK OF BIAS FOR COMPARISON: COMBINATION versus PLACEBO

Protocol outcome 1: ADHD symptoms at 16 weeks; Conners ASQ-T mean difference adj for baseline; very high risk of bias. Indirectness of outcome: No indirectness

Protocol outcome 3: Drop out due to adverse events at 16 weeks: discontinuation due to adverse events; high risk of bias. Indirectness of outcome: No indirectness

Protocol outcomes not reported by the study	Quality of life at <3- or >6-months; CGI at <3- or >6-months; Behavioural outcomes at <3- or >6-months; Serious adverse events at All; Risky behaviour at <3- or >6-months; Employment at >6-months; Academic
	outcomes (literacy and numeracy) at <3- or >6-months; Emotional dysregulation at <3- or >6-months

Study	Paterson 1999 ⁴⁹⁴
Study type	RCT (randomised; Parallel)
Number of studies (number of participants)	1 (n=45)
Countries and setting	Conducted in Australia; Setting: Not reported
Line of therapy	Unclear
Duration of study	Intervention time: 6 weeks
Method of assessment of guideline condition	Adequate method of assessment/diagnosis: DSM-IV ADHD symptom checklist questionnaire
Stratum	Adult
Subgroup analysis within study	Not applicable
Inclusion criteria	Subjects were eligible for inclusion if they reported the presence of at least four inattentive and/or five hyperactive symptoms during the previous 6 months.
Exclusion criteria	Subjects were excluded from the study on the grounds of either having an insufficient ADHD score, or comorbidity for other major psychiatric disorders including a history of current substance abuse. Patients were screened for organic disorders that would contraindicate the use of dexamfetamine. All patients had a sample of urine tested to screen for illicit substance abuse.
Recruitment/selection of patients	Two psychiatrists working in private practice, screened consecutive patients for a research trial into adult ADHD using a questionnaire based on the DSM-IV symptoms.
Age, gender and ethnicity	Age - Range: 19-57. Gender (M:F): 27:18. Ethnicity: Not reported
Further population details	1. ADHD subtype: All/mixed subtypes 2. Age: Adults 18-65 years) (19-57). 3. At risk population: General population 4. Comorbidities: Not applicable / Not stated / Unclear 5. Diagnostic method: DSM (DSM-IV ADHD symptom checklist questionnaire). 6. Line of treatment: Not applicable / Not stated / Unclear 7. Severity: Not applicable / Not stated / Unclear
Indirectness of population	Serious indirectness: Unclear line of therapy
Interventions	(n=24) Intervention 1: CNS stimulants - Dexamfetamine. Subjects began at a low dose and the dose was gradually increased, patients were told to take the dose before early afternoon to avoid insomnia. For the first week patients took one tablet each morning after breakfast. For the second week, they took one tablet after breakfast and one tablet after lunch. For the third week, they took two tablets after breakfast and one after lunch. For the remaining three weeks, patients were instructed that they could take up to six tablets per day but incremental increases were not to be more than one tablet per day, with two days between increases. Duration 6 weeks. Concurrent medication/care: Not reported Further details: 1. Dose: Not applicable / Not stated / Unclear 2. Method of titration: Titrated to optimum dose

Study	Paterson 1999 ⁴⁹⁴
	(n=21) Intervention 2: No treatment - Placebo. Placebo tablets were given with identical instructions to dexamfetamine tablets. Duration 6 weeks. Concurrent medication/care: Not reported Further details: 1. Dose: Not applicable / Not stated / Unclear 2. Method of titration: Not applicable / Not stated / Unclear
Funding	Academic or government funding (Research grant from the Health Department of Western Australia)
RESULTS (NUMBERS ANALYSED) AND RISK OF BIAS FOR COMPARISON: DEXAMFETAMINE versus PLACEBO Protocol outcome 1: CGI at <3- or >6-months - Actual outcome for Adult: CGI-I score of 1 or 2 at 6 weeks; Group 1: 14/24, Group 2: 0/21; Risk of bias: Low; Indirectness of outcome: No indirectness	
Protocol outcomes not reported by the study	Quality of life at <3- or >6-months; ADHD symptoms at <3- or >6-months; Behavioural outcomes at <3- or >6-months; Serious adverse events at All; Dropped out due to adverse events at <3- or >6-months; Risky behaviour at <3- or >6-months; Employment at >6-months; Academic outcomes (literacy and numeracy) at <3- or >6-months; Emotional dysregulation at <3- or >6-months
Risk of bias details	Low risk of bias

Study (subsidiary papers)	PATS trial: Greenhill 2006 ²⁹¹ (Kollins 2006 ³⁷⁵)
Study type	RCT (Patient randomised; Crossover)
Number of studies (number of participants)	2 (n=165)
Countries and setting	Conducted in USA; Setting: Six academic sites (Columbia University, Duke University, John Hopkins University, New York University, University of California, Irvine and University of California, Los Angeles.)
Line of therapy	1st line
Duration of study	Intervention time: 5 week
Method of assessment of guideline condition	Adequate method of assessment/diagnosis: DSM-IV
Stratum	Children (up to 18 years)
Subgroup analysis within study	Not applicable
Inclusion criteria	Age 35-65 months, age and sex adjusted T score more than or equal to 65 on the Hyperactive-Impulsive

Study (subsidiary papers)	PATS trial: Greenhill 2006 ²⁹¹ (Kollins 2006 ³⁷⁵)
	subscale of both the Conners Parent and Teacher rating scales, score <55 on the Child Global Assessment scale, met DSM-IV criteria for ADHD, hyperactive/impulsive or combined subtype, on Parent Diagnostic Interview Schedule for Children-IV and clinical interview by experienced clinician; symptoms were required to be present for a minimum of 9 months, IQ > 70 as on the Differential Abilities scale; children scoring <70 were considered for inclusion if their composite score from the Vineland Adaptive Behaviour scale was >70, Participation in a school-type programme at least 2 half-days/week, where class included at least 8 same age peers; if child had been expelled from an eligible programme in the 3 months before screening, they could be considered for enrolment (these children were not required to have Teachers Conners scales for inclusion, but previous teacher rating were sought for baseline if there was no other teacher at that time), child must have been residing with primary caretaker for at least 6 months before screening, systolic and diastolic blood pressure below 95th percentile for age and gender. Pre-schoolers who continued to meet ADHD severity criteria after 10 weeks of parent training continued onto the open label phase.
Exclusion criteria	Children or their parents could not understand or follow instructions given in the study, if either of the following conditions were met: evidence of moderate to severe adverse events or evidence of a much improved response to any dose of MPH or another stimulant or >5 weeks of exposure to at least 30mg/day of MPH or equivalent doses of other stimulants. use of any other psychotropic medication or had taken an investigational drug in the past 30 days; episodic use of sympathomimetic decongestants for the common cold were allowed under the study physician's supervision, a history of motor or vocal tics or Tourette's syndrome, major medical conditions that would interfere with involvement in a long-term study or could be affected negatively by MPH, children were excluded if there were current evidence of adjustment disorder, autism, psychosis, significant suicidality or other psychiatric disorder in addition to ADHD that required treatment with additional medication. Evidence of current physical, sexual or emotional abuse, living with anyone who currently abuses stimulants or cocaine, history of bipolar in both biological parents
Recruitment/selection of patients	Patients were recruited from six academic sites from clinics, paid and public service advertisements in newspapers and on the radio, primary care physicians, nursery schools. day care centres and kindergartens. Study was comprised of seven stages. Pre-schoolers who were eligible to enter the controlled medication phases were those who continued meet ADHD severity criteria after 10 weeks of parent training. This involved an open label safety lead in phase. Children who tolerated all open MPH doses in the led-in phase then entered the 5 week crossover titration phase
Age, gender and ethnicity	Age - Range: 3-5.5 years. Gender (M:F): 122/43. Ethnicity: 63% white,18% black, 18% hispanic,18%, Asian 1%, Alaskan native 0.6%
Further population details	1. ADHD subtype: All/mixed subtypes (24% of the study population were of the hyperactive-impulsive subtype of ADHD and 76% were of the combined subtype of ADHD). 2. Age: Pre-schoolers (<6 years) 3. At risk population: Not applicable / Not stated / Unclear 4. Comorbidities: Mixed (Oppositional defiant disorder (52%), communication disorder (22%), elimination disorder (8%), specific phobia (8%), anxiety disorder (8%), developmental coordination disorder (3%), conduct disorder (2%), Pica (2%), Adjustment disorder

Study (subsidiary papers)	PATS trial: Greenhill 2006 ²⁹¹ (Kollins 2006 ³⁷⁵)
	(2%), reactive attachment disorder (2%), OCD (0.7%), sleepwalking disorder (0.3%)). 5. Diagnostic method: DSM (Diagnostic interview schedule for children IV- Parent version). 6. Line of treatment: 1st line (drug naive) (All participants were stimulant naive). 7. Severity: Not applicable / Not stated / Unclear
Extra comments	24% of the study population were of the hyperactive-impulsive subtype of ADHD and 76% were of the combined subtype of ADHD.55% of the study sample had ODD as a co-morbidity, 20% had communication disorder, 8% has elimination disorder, 7% specific phobia, 10% had anxiety disorder,4% had developmental co-ordination disorder,3% had conduct disorder, 0.6% had adjustment disorder and 0.6% had both obsessive-compulsive disorder and sleepwalking disorder
Indirectness of population	No indirectness
Interventions	 (n=165) Intervention 1: CNS stimulants - Methylphenidate (including modified-release preparations). Subjects were randomised to one of five sequences of four different MPH doses (1.25, 2.5, 5, 7.5 mg) and placebo admixture t.i.d in identical capsules for 1 week each. Duration 5 weeks. Concurrent medication/care: None reported Further details: 1. Dose: 2. Method of titration: (n=165) Intervention 2: CNS stimulants - Methylphenidate (including modified-release preparations). Subjects were randomised to one of five sequences of four different MPH doses (1.25, 2.5, 5, 7.5 mg) and placebo administered t.i.d in identical capsules for 1 week each. Duration 5 weeks. Concurrent medication/care: None reported Further details: 1. Dose: 2. Method of titration:
	Further details. 1. Dose. 2. Method of titration.
	(n=165) Intervention 3: CNS stimulants - Methylphenidate (including modified-release preparations). Subjects were randomised to one of five sequences of four different MPH doses (1.25, 2.5, 5, 7.5 mg) and placebo administered t.i.d in identical capsules for 1 week each. Duration 5 weeks. Concurrent medication/care: None reported Further details: 1. Dose: 2. Method of titration:
	(n=142) Intervention 4: CNS stimulants - Methylphenidate (including modified-release preparations). Subjects were randomised to one of five sequences of four different MPH doses (1.25, 2.5, 5, 7.5 mg) and placebo administered t.i.d in identical capsules for 1 week each. Duration 5 weeks. Concurrent medication/care: None reported Further details: 1. Dose: 2. Method of titration:
	(n=165) Intervention 5: No treatment - Placebo. Subjects were randomised to one of five sequences of four different MPH doses (1.25, 2.5, 5, 7.5 mg) and placebo administered t.i.d in identical capsules for 1 week each. Duration 5 weeks. Concurrent medication/care: None reported

NICE

Study (subsidiary papers)	PATS trial: Greenhill 2006 ²⁹¹ (Kollins 2006 ³⁷⁵)
	Further details: 1. Dose: 2. Method of titration:
Funding	Academic or government funding (National institute of Mental Health and various US universities)
RESULTS (NUMBERS ANALYSED) AND R PREPARATIONS) versus PLACEBO	ISK OF BIAS FOR COMPARISON: METHYLPHENIDATE (INCLUDING MODIFIED-RELEASE

Protocol outcome 1: ADHD symptoms at <3- or >6-months

- Actual outcome for Children (up to 18 years): SNAP-IV total score (Parent-Teacher composite) at 5 weeks; Group 1: mean 1.46 (SD 0.57); n=61, Group 2: mean 17.79 (SD 0.61); n=53; SNAP-IV Unclear Top=Unclear

Risk of bias: All domain - Very High, Selection - Low, Blinding - Low, Incomplete outcome data - Low, Outcome reporting - Low, Measurement - Low, Crossover - Low, Subgroups - Low, Other 1 - High; Indirectness of outcome: No indirectness; Group 1 Number missing:

- Actual outcome for Children (up to 18 years): Excellent responders (as defined by SNAP-IV) at 5 weeks; Group 1: 7/61, Group 2: 13/53 Risk of bias: All domain - ; Indirectness of outcome: No indirectness

Protocol outcome 2: Dropped out due to adverse events at <3- or >6-months

- Actual outcome for Children (up to 18 years): Drop out due to adverse events at 5 weeks; Group 1: 1/61, Group 2: 0/53 Risk of bias: All domain - ; Indirectness of outcome: No indirectness

Protocol outcomes not reported by the	Quality of life at <3- or >6-months; CGI at <3- or >6-months; Behavioural outcomes at <3- or >6-months;
study	Serious adverse events at All; Dropped out due to adverse events at <3- or >6-months; Risky behaviour at
	<3- or >6-months; Employment at >6-months; Academic outcomes (literacy and numeracy) at <3- or >6-
	months; Emotional dysregulation at <3- or >6-months

Study	Pliszka 2000 ⁵⁰³
Study type	RCT (Patient randomised; Parallel)
Number of studies (number of participants)	1 (n=58)
Countries and setting	Conducted in USA; Setting: Not reported
Line of therapy	Unclear
Duration of study	Intervention time: 3 weeks
Method of assessment of guideline condition	Adequate method of assessment/diagnosis: Diagnostic Interview Schedule for Children

Study	Pliszka 2000 ⁵⁰³
Stratum	Children (up to 18 years)
Subgroup analysis within study	Not applicable
Inclusion criteria	Subjects had to meet DISC criteria for ADHD and not meet DISC criteria for major depression episode, manic episode, or tic disorder. In addition, the child could not have any history of psychosis or have signs of psychosis or significantly depressed mood on the mental status examination. The child had to be at least 1.5 SD above the mean for his/her age and sex on the IOWA CTRS I/O factor. The score on the parent Conners Global Index had to be similarly elevated. The KBIT composite IQ could not be lower than 75.
Exclusion criteria	Not specified
Recruitment/selection of patients	Not reported
Age, gender and ethnicity	Age - Mean (SD): 8.1(1.4). Gender (M:F): Not reported. Ethnicity: Not reported
Further population details	1. ADHD subtype: Not applicable / Not stated / Unclear 2. Age: Children (6-12 years) 3. At risk population: General population 4. Comorbidities: Not applicable / Not stated / Unclear 5. Diagnostic method: DSM 6. Line of treatment: Mixed line (including drug naive) 7. Severity: Not applicable / Not stated / Unclear
Indirectness of population	No indirectness
Interventions	(n=20) Intervention 1: CNS stimulants - Methylphenidate (including modified-release preparations). The starting doses for children weighing less than 60lb was 5mg; for children above 60lb it was 10mg. if there was improvement in all 3 ratings (morning, afternoon and evening), the child continued to receive one dose in the morning for week two. If there was no improvement on the afternoon teacher rating a noon dose was added for week 2. If there was no improvement in the parent evening ratings, an after-school dose was added. Duration 3 weeks. Concurrent medication/care: Not reported Further details: 1. Dose: Not applicable / Not stated / Unclear 2. Method of titration: Titrated to optimum dose (n=18) Intervention 2: No treatment - Placebo. Placebo subjects were randomly assigned to follow either the methylphenidate or Adderall algorithm. Duration 3 weeks. Concurrent medication/care: Not reported Further details: 1. Dose: Not applicable / Not stated / Unclear 2. Method of titration: Not applicable / Not stated / Unclear
Funding	Study funded by industry (Funded by Shire Richwood Inc)

RESULTS (NUMBERS ANALYSED) AND RISK OF BIAS FOR COMPARISON: METHYLPHENIDATE (INCLUDING MODIFIED-RELEASE PREPARATIONS) versus PLACEBO

Protocol outcome 1: CGI at <3- or >6-months

- Actual outcome for Children (up to 18 years): CGI score ≤2 at 3 weeks; Group 1: 13/20, Group 2: 5/18; Risk of bias: High; Indirectness of outcome: No

Study	Pliszka 2000 ⁵⁰³
indirectness	
Protocol outcome 2: Dropped out due to adv - Actual outcome for Children (up to 18 year Indirectness of outcome: No indirectness	verse events at <3- or >6-months s): Discontinuation due to adverse events at 3 weeks; Group 1: 1/20, Group 2: 0/18; Risk of bias: Low;
Protocol outcomes not reported by the study	Quality of life at <3- or >6-months; ADHD symptoms at <3- or >6-months; Behavioural outcomes at <3- or >6-months; Serious adverse events at All; Risky behaviour at <3- or >6-months; Employment at >6-months; Academic outcomes (literacy and numeracy) at <3- or >6-months; Emotional dysregulation at <3- or >6-months
Risk of bias details	Protocol outcome 1: High risk of bias Protocol outcome 2: Low risk of bias

Study (subsidiary papers)	Reimherr 2007 ⁵²² (Robison 2010 ⁵³⁰)
Study type	RCT (Patient randomised; Crossover: not stated)
Number of studies (number of participants)	(n=47)
Countries and setting	Conducted in USA; Setting: Not stated
Line of therapy	Unclear
Duration of study	Intervention time: 8 weeks
Method of assessment of guideline condition	Adequate method of assessment/diagnosis: DSM-IV
Stratum	Overall
Subgroup analysis within study	Not applicable
Inclusion criteria	(1) At least moderate ADHD symptoms and the UTAH criteria (2) Non-childbearing women
Exclusion criteria	(1) Depression, generalized anxiety disorder, PTSD, bipolar, schizophrenia or other psychotic disorders (2) Seizure disorders (3) hyperthyroidism and hypothyroidism
Recruitment/selection of patients	From August 2004 to December 2005 at the University of Utah
Age, gender and ethnicity	Age - Range: 18 to 65 years. Gender (M:F): 31:16 . Ethnicity: not stated
Further population details	1. ADHD subtype: Not applicable / Not stated / Unclear (Not stated?). 2. Age: Adults 18-65 years) 3. At risk population: General population 4. Comorbidities: Not applicable / Not stated / Unclear 5. Diagnostic method: DSM 6. Line of treatment: Not applicable / Not stated / Unclear 7. Severity: Not applicable / Not stated /

Indirectness of population defiant disorder No indirectness	gulation, 40% had comorbid emotional dysregulation and oppositional
Indirectness of population defiant disorder No indirectness	
·	
Interventions (n=47) Intervention 1: CNS stimulant	
started on 18mg a day and increased maximum dose of 90mg/day. Once a on the WRAADDS, the dose remaine constant for the last 2 weeks. Duratic Further details: 1. Dose: Not applicable.	ts - Methylphenidate (including modified-release preparations). Subjects of every 2 to 3 days by 9mg, depending on tolerance. This was up to a patient rated much improved or better on the CGI-I or improved 50% ed constant. Generally a stable dose was obtained in 2 weeks and held on 4 weeks. Concurrent medication/care: Not stated ble / Not stated / Unclear 2. Method of titration: Titrated to optimum dose - Placebo. Placebo. Duration 4 weeks. Concurrent medication/care: not of titration:
Funding Academic or government funding (Mo	IcNeil Pediatrics)

RESULTS (NUMBERS ANALYSED) AND RISK OF BIAS FOR COMPARISON: METHYLPHENIDATE (INCLUDING MODIFIED-RELEASE PREPARATIONS) versus PLACEBO

Protocol outcome 1: ADHD symptoms at <3- or >6-months

- Actual outcome: ADHD-RS total scores at 4 weeks; Group 1: mean 21.4 (SD 14.1); n=47, Group 2: mean 31.3 (SD 14.8); n=47; ADHD-RS 0-54 Top=High is poor outcome

Risk of bias: All domain - Low, Selection - Low, Blinding - Low, Incomplete outcome data - Low, Outcome reporting - Low, Measurement - Low, Crossover - Low; Indirectness of outcome: No indirectness; Baseline details: ethnicity not stated; Group 1 Number missing: 1, Reason: reasons not stated. (6 also eliminated after randomization but before treatment, not stated why); Group 2 Number missing: 1, Reason: reasons not stated

- Actual outcome: ADHD-RS inattention subscale scores at 4 weeks; Group 1: mean 12 (SD 8.1); n=47, Group 2: mean 17.8 (SD 7.6); n=47; ADHD-RS inattention subscale 0-27 Top=High is poor outcome

Risk of bias: All domain - Low, Selection - Low, Blinding - Low, Incomplete outcome data - Low, Outcome reporting - Low, Measurement - Low, Crossover - Low; Indirectness of outcome: No indirectness; Baseline details: ethnicity not stated; Group 1 Number missing: 1, Reason: reasons not stated. (6 also eliminated after randomization but before treatment, not stated why); Group 2 Number missing: 1, Reason: reasons not stated

- Actual outcome: ADHD-RS hyperactivity/impulsivity subscale scores at 4 weeks; Group 1: mean 9.5 (SD 6.7); n=47, Group 2: mean 14.1 (SD 7.4); n=47; ADHD-RS hyperactivity/impulsivity subscale 0-27 Top=High is poor outcome

Risk of bias: All domain - Low, Selection - Low, Blinding - Low, Incomplete outcome data - Low, Outcome reporting - Low, Measurement - Low, Crossover - Low; Indirectness of outcome: No indirectness; Baseline details: ethnicity not stated; Group 1 Number missing: 1, Reason: reasons not stated. (6 also

Study (subsidiary papers)	Reimherr 2007 ⁵²² (Robison 2010 ⁵³⁰)
- Actual outcome: CGI-I Score of 1 or 2 at 4 Risk of bias: All domain - ; Indirectness of o	utcome: No indirectness sregulation subscale at 4 weeks; Group 1: mean 5.1 (SD 3.9); n=47, Group 2: mean 7.7 (SD 3.5); n=47
Protocol outcomes not reported by the study	Quality of life at <3- or >6-months; CGI at <3- or >6-months; Behavioural outcomes at <3- or >6-months; Serious adverse events at All; Dropped out due to adverse events at <3- or >6-months; Risky behaviour at <3- or >6-months; Employment at >6-months; Academic outcomes (literacy and numeracy) at <3- or >6-months; Emotional dysregulation at <3- or >6-months

Study	Retz 2012 ⁵²⁴
Study type	RCT (Patient randomised; Parallel)
Number of studies (number of participants)	(n=162)
Countries and setting	Conducted in Germany; Setting: Randomisation performed by Medice's Galenic Department.
Line of therapy	Unclear
Duration of study	Intervention time: 8 weeks
Method of assessment of guideline condition	Adequate method of assessment/diagnosis: DSM-IV and Wender Utah Rating scale
Stratum	Adult: Adults 18+years
Subgroup analysis within study	Not applicable
Inclusion criteria	(1) undergone a washout period of at least 2 weeks for any psychopharmacological drug
Exclusion criteria	(1) subjects with a score of less than 30 on the Wender Utah Rating Scale (2)IQ of less than 85 (2) dementia, schizophrenia, bipolar disorder, current major depression, acute anxiety disorders and other unstable psychiatric conditions (3) any other serious medical conditions (4) subjects with drug or alcohol dependence during 6 months before screening (5) pregnant or nursing women (6) BMI of less than 20 or a body weight of 130kg or over (6) any other psychopharmacological drugs being taken
Recruitment/selection of patients	Block randomisation, recruitment not specified
Age, gender and ethnicity	Age - Range: 18+ years. Gender (M:F): 76:86. Ethnicity: Not specified
Further population details	1. ADHD subtype: Not applicable / Not stated / Unclear (Not stated). 2. Age: Adults 18-65 years) (Mean age approx. 37 years). 3. At risk population: Not applicable / Not stated / Unclear (Not reported). 4.

Study	Retz 2012 ⁵²⁴
	Comorbidities: Not applicable / Not stated / Unclear (Most current comorbidities excluded. Unclear N of those not excluded.). 5. Diagnostic method: DSM (DSM-IV). 6. Line of treatment: Not applicable / Not stated / Unclear (Unclear). 7. Severity: Not applicable / Not stated / Unclear (CGI Severity = 5.2).
Extra comments	ADHD
Indirectness of population	No indirectness
Interventions	(n=84) Intervention 1: CNS stimulants - Methylphenidate (including modified-release preparations). 2 week titration period followed by 6 weeks of continued dose. Medication was individually titrated BID after breakfast and lunch to an optimal dose on the basis of tolerability and according to the body weight with a maximum daily dose of 1mg/kg starting with 10-30mg/day. Patients were assigned to one of four weight classes (less than 55kg, 55-69kg, 70-104kg, 105-130kg) with doses of 40, 60, 80 and 120mg daily respectively. At week 8 the mean daily doses were 66+/- 20mg. Duration 8 weeks. Concurrent medication/care: Not specified. 29.8% had previously received methylphenidate treatment Further details: 1. Dose: 2. Method of titration: (n=78) Intervention 2: No treatment - Placebo. Placebo. At week 8 the mean daily doses were 78+/- 17mg. Duration 8 weeks. Concurrent medication/care: not specified. 37.2% had previously received methylphenidate treatment Further details: 1. Dose: 2. Method of titration:
Funding	Study funded by industry (Medice, Germany)

RESULTS (NUMBERS ANALYSED) AND RISK OF BIAS FOR COMPARISON: METHYLPHENIDATE (EXTENDED RELEASE) versus PLACEBO

Protocol outcome 1: CGI at <3- or >6-months

- Actual outcome for Adult: CGI score of 1 or 2 (% improved or very much improved) at 8 weeks; Group 1: 42/84, Group 2: 19/78; Risk of bias: Low; Indirectness of outcome: No indirectness

Protocol outcome 2: ADHD symptoms at <3- or >6-months

- Actual outcome for Adult: Treatment response at 8 weeks; Group 1: 42/84, Group 2: 14/78; Risk of bias: Low; Indirectness of outcome: No indirectness

Protocol outcome 3: Dropped out due to adverse events at <3- or >6-months

- Actual outcome for Adult: Drop out due to adverse events at 8 weeks; Group 1: 3/84, Group 2: 1/78; Risk of bias: Low; Indirectness of outcome: No indirectness

Protocol outcomes not reported by the Quality of	f life at <3- or >6-months; Behavioural outcomes at <3- or >6-months; Serious adverse events at All;
--	--

Study	Retz 2012 ⁵²⁴
study	Risky behaviour at <3- or >6-months; Employment at >6-months; Academic outcomes (literacy and numeracy) at <3- or >6-months; Emotional dysregulation at <3- or >6-months
Risk of bias details	Low risk of bias

Study	Riahi 2010 ⁵²⁷
Study type	RCT (Patient randomised; Parallel)
Number of studies (number of participants)	(n=40)
Countries and setting	Conducted in Iran; Setting: Psychiatry clinic at Roozbeh Hospital in Tehran
Line of therapy	Unclear
Duration of study	Intervention time: 6 weeks
Method of assessment of guideline condition	Adequate method of assessment/diagnosis: Wender Utah Criteria
Stratum	Adult
Subgroup analysis within study	Not applicable
Inclusion criteria	(1) psychotropic medications to be stopped 2 weeks prior to the study
Exclusion criteria	(1) major psychiatric or medical problems (e.g. mood and anxiety disorders)
Recruitment/selection of patients	From the Roozbeh hospital. 6 patients after randomisation rejected to use medication, so another block of 6 patients were added and randomly assigned to the study
Age, gender and ethnicity	Age - Range of means: 31.3(7.2), 32.1(7). Gender (M:F): 18:23. Ethnicity: Not specified
Further population details	1. ADHD subtype: All/mixed subtypes 2. Age: Adults 18-65 years) 3. At risk population: General population 4. Comorbidities: Not applicable / Not stated / Unclear 5. Diagnostic method: DSM 6. Line of treatment: Not applicable / Not stated / Unclear 7. Severity: Not applicable / Not stated / Unclear
Extra comments	ADHD
Indirectness of population	No indirectness
Interventions	(n=23) Intervention 1: Other antidepressants - Reboxetine. Started at 4mg in the morning and then increased to 8mg daily (4mg in the morning and 4mg in the afternoon). No further details. Duration 6 weeks. Concurrent medication/care: Not specified Further details: 1. Dose: Not applicable / Not stated / Unclear 2. Method of titration: Fixed dose
	(n=17) Intervention 2: No treatment - Placebo. Placebo. Duration 6 weeks. Concurrent medication/care: No

Study	Riahi 2010 ⁵²⁷
	details Further details: 1. Dose: Not applicable / Not stated / Unclear 2. Method of titration: Not applicable / Not stated / Unclear
Funding	Academic or government funding (Tehran University of Medical Sciences)

RESULTS (NUMBERS ANALYSED) AND RISK OF BIAS FOR COMPARISON: REBOXETINE versus PLACEBO

Protocol outcome 1: ADHD symptoms at <3- or >6-months

- Actual outcome for Adult: Conners Adult ADHD Rating Scale inattentiveness subscore at 6 weeks; Group 1: mean 11.31 (SD 5.17); n=22, Group 2: mean 16.05 (SD 4.65); n=17; CAARS ? Top=High is poor outcome; Risk of bias: Very high; Indirectness of outcome: No indirectness
- Actual outcome for Adult: Conners Adult ADHD Rating Scale hyperactivity subscore at 6 weeks; Group 1: mean 10.54 (SD 4.89); n=22, Group 2: mean 11.47 (SD 5.14); n=17; CAARS ? Top=High is poor outcome; Risk of bias: Very high; Indirectness of outcome: No indirectness
- Actual outcome for Adult: Conners Adult ADHD Rating Scale ADHD index subscore at 6 weeks; Group 1: mean 15.77 (SD 6.36); n=22, Group 2: mean 21.05 (SD 5.6); n=17; CAARS ? Top=High is poor outcome; Risk of bias: Very high; Indirectness of outcome: No indirectness
- Actual outcome for Adult: Conners Adult ADHD Rating Scale total score at 6 weeks; Group 1: mean 21.86 (SD 9.63); n=22, Group 2: mean 27.47 (SD 8.18); n=17; CAARS ? Top=High is poor outcome; Risk of bias: Very high; Indirectness of outcome: No indirectness

Protocol outcome 2: Behavioural outcomes at <3- or >6-months

- Actual outcome for Adult: Global Assessment of Functioning scale at 6 weeks; Group 1: mean 6.13 (SD 0.83); n=22, Group 2: mean 5.05 (SD 0.42); n=17; GAF ? Top=High is poor outcome; Risk of bias: Very high; Indirectness of outcome: No indirectness

Protocol outcome 3: Dropped out due to adverse events at <3- or >6-months

- Actual outcome for Adult: Drop out due to adverse events at 6 weeks; Group 1: 2/23, Group 2: 1/17; Risk of bias: Low; Indirectness of outcome: No indirectness

Protocol outcomes not reported by the study	Quality of life at <3- or >6-months; CGI at <3- or >6-months; Serious adverse events at All; Risky behaviour at <3- or >6-months; Employment at >6-months; Academic outcomes (literacy and numeracy) at <3- or >6-months; Emotional dysregulation at <3- or >6-months

Study (subsidiary papers)	Rosler 2009 ⁵³³ (Rosler 2010 ⁵³⁵)
Study type	RCT (Patient randomised; Parallel)
Number of studies (number of participants)	1 (n=359)

Study (subsidiary papers)	Rosler 2009 ⁵³³ (Rosler 2010 ⁵³⁵)
Countries and setting	Conducted in Germany; Setting: 28 study centres across Germany
Line of therapy	Mixed line
Duration of study	Intervention time: 24 weeks
Method of assessment of guideline condition	Adequate method of assessment/diagnosis: DSM-IV
Stratum	Adult
Subgroup analysis within study	Not applicable
Inclusion criteria	Study subjects fulfilled DSM-IV criteria for ADHD. Diagnosis was established by psychiatric expert assessment including a German version of the ADHD Rating Scale-IV
Exclusion criteria	Individuals with low intelligence (IQ<85), schizophrenia, bipolar disorder, acute depressive episode, acute anxiety disorders and other unstable psychiatric conditions were excluded, as were subjects with any serious medical illness. Subjects with evidence of drug/alcohol dependence during the preceding 6 months had participated in a previous drug trial in the last 30 days. Subjects treated with any psychopharmacological drug before study inclusion.
Recruitment/selection of patients	Subjects were outpatients. No other details reported
Age, gender and ethnicity	Age - Other: > 18 years. Gender (M:F): 178/179. Ethnicity: not reported
Further population details	1. ADHD subtype: All/mixed subtypes (Proportion not reported). 2. Age: 3. At risk population: 4. Comorbidities: 5. Diagnostic method: 6. Line of treatment: Mixed line (including drug naive) (38.3% of the study population had received earlier stimulant treatment). 7. Severity:
Extra comments	Breakdown of ADHD subtypes in participant not available for overall population.
Indirectness of population	No indirectness
Interventions	(n=241) Intervention 1: CNS stimulants - Methylphenidate (including modified-release preparations). MPH ER is a MPH preparation with a proportion of 50% immediate release MPH and 50% of extended release MPH. Medication was titrated b.i.d after breakfast and lunch during the first 5 weeks to a maximum dose of 60 mg/day starting with 10 mg/day. The interval between the two doses should be of 6-8 hours. The minimum maintenance dose after week 5 was 20 mg/day. Duration 24 weeks. Concurrent medication/care: psychopharmacological drug in addition to study medication were not included Further details: 1. Dose: 2. Method of titration:
	(n=118) Intervention 2: No treatment - Placebo. Matching Placebo. Duration 24 weeks. Concurrent medication/care: psychopharmacological drug in addition to study medication were not included Further details: 1. Dose: 2. Method of titration:

Study (subsidiary papers)	Rosler 2009 ⁵³³ (Rosler 2010 ⁵³⁵)
Funding	Study funded by industry (Study funded by Medice)
Protocol outcome 1: ADHD symptoms at <3	RISK OF BIAS FOR COMPARISON: MPH EXTENDED RELEASE (MPH ER) versus PLACEBO GROUP is or >6-months err Adult Attention Deficit Disorder Scale (WRAADDS) at 24 Weeks; Risk of bias: Very high; Indirectness of
Protocol outcomes not reported by the study	Quality of life at <3- or >6-months; CGI at <3- or >6-months; Behavioural outcomes at <3- or >6-months; Serious adverse events at All; Dropped out due to adverse events at <3- or >6-months; Risky behaviour at <3- or >6-months; Employment at >6-months; Academic outcomes (literacy and numeracy) at <3- or >6-months; Emotional dysregulation at <3- or >6-months
Risk of bias details	Very high

Study	Rugino 2003 ⁵³⁹
Study type	RCT (Patient randomised; Parallel)
Number of studies (number of participants)	1 (n=22)
Countries and setting	Conducted in USA; Setting: Not specified
Line of therapy	Unclear
Duration of study	Intervention time: 6 weeks
Method of assessment of guideline condition	Adequate method of assessment/diagnosis: DSM-IV
Stratum	Children (up to 18 years)
Subgroup analysis within study	Not applicable
Inclusion criteria	1) Reliable transportation to and from the development center; 2) regular school attendance; 3) an average Conners Teacher Rating Scale ADHD index t score of 70 or higher; 4) an average percentile score for the ADHD Rating Scale IV of 70 or higher; and 5) a verbal intelligence quotient of 80 or higher.
Exclusion criteria	1) Acute medical or uncontrolled psychiatric illness; 2) allergy to modafinil or any of the components of the tablet; 3) mitral valve prolapse, left ventricular hypertrophy, cardiac ischemia, clinically significant cardiac arrhythmia, or a history of syncope; 4) use of the following medications within 30 days before the study:

Study	Rugino 2003 ⁵³⁹
	psychoactive medications other than stimulants prescribed to manage ADHD, anti-epileptics, or medications metabolised primarily through the hepatic cytochrome P450 system; 5) more than three migraine headaches within 3 months before the study; 6) female with potential of becoming pregnant during the study; 7) uncontrolled seizure disorder; 8) sleep disorder with insomnia; and 9) history of manic episodes or psychosis
Recruitment/selection of patients	Patients that presented to the regional development centre were recruited
Age, gender and ethnicity	Age - Range: 5 to 15 years. Gender (M:F): 15:9. Ethnicity: 100% Caucasian
Further population details	1. ADHD subtype: All/mixed subtypes (16 combined type, 4 inattentive, 1 hyperactive impulsive). 2. Age: Mixed 3. At risk population: General population 4. Comorbidities: Mixed (6 ODD, 3 enuresis, 4 learning disorder, 2 adjustment disorder, 2 borderline intelligence quotient (both in the modafinil group), 1 selective mutism (in the placebo group)). 5. Diagnostic method: DSM 6. Line of treatment: Not applicable / Not stated / Unclear 7. Severity: Not applicable / Not stated / Unclear (Above 70 on ADHD-RS-IV).
Extra comments	Study was terminated early due to primary investigator relocating to another state.
Indirectness of population	No indirectness
Interventions	(n=11) Intervention 1: CNS stimulants - Modafinil. Mean dose of 264mg (+/- 50mg). Range 200mg - 300mg. If a patient developed a severe adverse event or acute illness the medication was immediately discontinued and the patient was withdrawn from the study. If the patient developed a potentially severe adverse event, or an adverse event, the medication dosage was reduced to the maximum tolerated dosage. If a minor adverse event occurred that required medical management for longer than 2 weeks, the dose was reduced to the maximum tolerated dose. Dosages were increased based on response, as judged by the Conners DSM-IV total t score. Once the dosage was stable for at least 5 days, the study was concluded for that patient. Duration 6 weeks (+/- 3.3 weeks). Concurrent medication/care: Not specified Further details: 1. Dose: Mixed 2. Method of titration: Titrated to optimum dose
	(n=11) Intervention 2: No treatment - Placebo. Placebo. Duration 5.3 weeks (+/- 3.3 weeks). Concurrent medication/care: Not specified Further details: 1. Dose: Not applicable / Not stated / Unclear 2. Method of titration: Not applicable / Not stated / Unclear
Funding	Funding not stated

RESULTS (NUMBERS ANALYSED) AND RISK OF BIAS FOR COMPARISON: MODAFANIL versus PLACEBO

Protocol outcome 1: ADHD symptoms at <3- or >6-months
- Actual outcome for Children (up to 18 years): ADHD-RS total scores at 6 weeks (mean); Group 1: mean 14 (SD 6.7); n=11, Group 2: mean 14.7 (SD

Study	Rugino 2003 ⁵³⁹	
3.2); n=11; ADHD-RS-IV 0-54 Top=High is poor outcome; Risk of bias: Low; Indirectness of outcome: No indirectness		
Protocol outcome 2: Dropped out due to adverse events at <3- or >6-months - Actual outcome for Children (up to 18 years): Discontinuation due to adverse events at 6 weeks (mean); Group 1: 1/11, Group 2: 0/11; Risk of bias: Low; Indirectness of outcome: No indirectness		
Protocol outcomes not reported by the study	Quality of life at <3- or >6-months; CGI at <3- or >6-months; Behavioural outcomes at <3- or >6-months; Serious adverse events at All; Risky behaviour at <3- or >6-months; Employment at >6-months; Academic outcomes (literacy and numeracy) at <3- or >6-months; Emotional dysregulation at <3- or >6-months	
Risk of bias details	Low risk of bias	

Study	Safavi 2016 ⁵⁴⁰
Study type	RCT (Patient randomised; Parallel)
Number of studies (number of participants)	1 (n=42)
Countries and setting	Conducted in Iran; Setting: Conducted at a clinic of child psychiatry affiliated with the Shahrekord University of Medical Sciences.
Line of therapy	1st line
Duration of study	Intervention time:
Method of assessment of guideline condition	Adequate method of assessment/diagnosis
Stratum	Children (up to 18 years)
Subgroup analysis within study	Not applicable
Inclusion criteria	Being 3-6 years old, suffering from hyperactive/impulsive or mixed subtype of ADHD comorbid with DBDs diagnosed by a child psychiatrist based on DSM-V.
Exclusion criteria	Having mental retardation or other developmental disorders and any physical disorder, and being on treatment with any psychotropic drug during the last 4 weeks. Besides that, if children showed significant or intolerable adverse effects during the treatment, they were excluded from the study.
Recruitment/selection of patients	Study population selected based on convenience sampling from children referred to the clinic.
Age, gender and ethnicity	Age - Mean (SD): 4.495 (1.18). Gender (M:F): 33 male, 9 female. Ethnicity: Not stated.
Further population details	1. ADHD subtype: All/mixed subtypes (36 combined, 6 hyperactive/impulsive). 2. Age: Pre-schoolers (<6 years) (3-6 years old). 3. At risk population: Looked after children 4. Comorbidities: Not applicable / Not

Study	Safavi 2016 ⁵⁴⁰
	stated / Unclear 5. Diagnostic method: DSM 6. Line of treatment: Not applicable / Not stated / Unclear 7. Severity: Not applicable / Not stated / Unclear
Indirectness of population	No indirectness
Interventions	(n=21) Intervention 1: Antipsychotics - Risperidone. MPH and Risperidone. Risperidone was started with a single dose of 1.25 mg/day and was increased by 0.25 - 0.5 mg each week to a maximum dose of 2mg/day. Duration 6 weeks. Concurrent medication/care: Both groups were taking methylphenidate. Methylphenidate was started at a dose of 2.5 mg twice daily and was increased 2.5-5mg each week based on the treatment response and the patients tolerance, to a maximum of 20/day. Further details: 1. Dose: Mixed 2. Method of titration: Titrated to optimum dose (n=21) Intervention 2: No treatment - Standard treatment. MPH. Methylphenidate was started at a dose of 2.5 mg twice daily and was increased 2.5-5mg each week based on the treatment response and the patients tolerance, to a maximum of 20/day. Duration 6 weeks. Concurrent medication/care: Both groups were taking methylphenidate. Methylphenidate was started at a dose of 2.5 mg twice daily and was increased 2.5-5mg each week based on the treatment response and the patients tolerance, to a maximum of 20/day. Further details: 1. Dose: Mixed 2. Method of titration: Titrated to optimum dose
Funding	Academic or government funding (This research was financially supported by the Research and Technology Deputy of the Shahrekord University of Medical Sciences)

RESULTS (NUMBERS ANALYSED) AND RISK OF BIAS FOR COMPARISON: RISPERIDONE versus STANDARD TREATMENT

Protocol outcome 1: CGI at <3- or >6-months

- Actual outcome for Children (up to 18 years): CGI-I scores reported by parents at 6 weeks PT; Group 1: 16/21, Group 2: 13/21 Risk of bias: All domain - Very high, Selection - Low, Blinding - High, Incomplete outcome data - High, Outcome reporting - Low, Measurement - Low, Crossover - Low, Subgroups - Low; Indirectness of outcome: No indirectness; Group 1 Number missing: 5, Reason: 2 - Discontinued before week 3 due to severely increased appetite and sleepiness. 3 - Discontinued due to decreased appetite, agitation and nervousness and aggression. Group 2 Number missing: 0

Protocol outcome 2: ADHD symptoms at <3- or >6-months

- Actual outcome for Children (up to 18 years): ADHD total score - Conners Parent Rating Scale (CPRS) at 6 weeks PT; Group 1: mean 30.52 (SD 15.81); n=21, Group 2: mean 33.85 (SD 15.22); n=21

Risk of bias: All domain - Very high, Selection - Low, Blinding - High, Incomplete outcome data - High, Outcome reporting - Low, Measurement - Low, Crossover - Low, Subgroups - Low; Indirectness of outcome: No indirectness; Group 1 Number missing: 5, Reason: 2 - Discontinued before week 3 due to severely increased appetite and sleepiness. 3 - Discontinued due to decreased appetite, agitation and nervousness and aggression. Group 2 Number missing: 0

Study Safavi 2016⁵⁴⁰

- Actual outcome for Children (up to 18 years): Hyperactivity - Conners Parent Rating Scale (CPRS) at 6 weeks PT; Group 1: mean 7.52 (SD 3.46); n=21, Group 2: mean 7.14 (SD 4.21); n=21

Risk of bias: All domain - Very high, Selection - Low, Blinding - High, Incomplete outcome data - High, Outcome reporting - Low, Measurement - Low, Crossover - Low, Subgroups - Low; Indirectness of outcome: No indirectness; Group 1 Number missing: 5, Reason: 2 - Discontinued before week 3 due to severely increased appetite and sleepiness. 3 - Discontinued due to decreased appetite, agitation and nervousness and aggression. Group 2 Number missing: 0

- Actual outcome for Children (up to 18 years): Inattention - Conners Parent Rating Scale (CPRS) at 6 weeks PT; Group 1: mean 6.67 (SD 3.79); n=21, Group 2: mean 6.67 (SD 3.98); n=21

Risk of bias: All domain - Very high, Selection - Low, Blinding - High, Incomplete outcome data - High, Outcome reporting - Low, Measurement - Low, Crossover - Low, Subgroups - Low; Indirectness of outcome: No indirectness; Group 1 Number missing: 5, Reason: 2 - Discontinued before week 3 due to severely increased appetite and sleepiness. 3 - Discontinued due to decreased appetite, agitation and nervousness and aggression. Group 2 Number missing: 0

Protocol outcome 3: Behavioural outcomes at <3- or >6-months

- Actual outcome for Children (up to 18 years): Oppositional defiant disorder - Conners Parent Rating Scale (CPRS) at 6 weeks PT; Group 1: mean 7.24 (SD 3.75); n=21, Group 2: mean 8.76 (SD 3.86); n=21

Risk of bias: All domain - Very high, Selection - Low, Blinding - High, Incomplete outcome data - High, Outcome reporting - Low, Measurement - Low, Crossover - Low, Subgroups - Low; Indirectness of outcome: No indirectness; Group 1 Number missing: 5, Reason: 2 - Discontinued before week 3 due to severely increased appetite and sleepiness. 3 - Discontinued due to decreased appetite, agitation and nervousness and aggression. Group 2 Number missing: 0

Protocol outcome 4: Serious adverse events at All

- Actual outcome for Children (up to 18 years): Reported side effects by parents at 6 weeks PT; Group 1: 17/21, Group 2: 17/21 Risk of bias: All domain - Very high, Selection - Low, Blinding - High, Incomplete outcome data - High, Outcome reporting - Low, Measurement - Low, Crossover - Low, Subgroups - Low; Indirectness of outcome: No indirectness; Group 1 Number missing: 5, Reason: 2 - Discontinued before week 3 due to severely increased appetite and sleepiness. 3 - Discontinued due to decreased appetite, agitation and nervousness and aggression. Group 2 Number missing: 0

Protocol outcome 5: Dropped out due to adverse events at <3- or >6-months

- Actual outcome for Children (up to 18 years): Parents decided to discontinue medication at 6 weeks PT; Group 1: 5/21, Group 2: 0/21 Risk of bias: All domain - Very high, Selection - Low, Blinding - High, Incomplete outcome data - High, Outcome reporting - Low, Measurement - Low, Crossover - Low, Subgroups - Low; Indirectness of outcome: No indirectness; Group 1 Number missing: 5, Reason: 2 - Discontinued before week 3 due to severely increased appetite and sleepiness. 3 - Discontinued due to decreased appetite, agitation and nervousness and aggression. Group 2 Number missing: 0

Protocol outcomes not reported by the study

Quality of life at <3- or >6-months; Risky behaviour at <3- or >6-months; Employment at >6-months; Academic outcomes (literacy and numeracy) at <3- or >6-months; Emotional dysregulation at <3- or >6-mo

Study	Safavi 2016 ⁵⁴⁰
	months

Study	Sallee 2009 ⁵⁴⁶
Study type	RCT (Patient randomised; Parallel)
Number of studies (number of participants)	(n=324)
Countries and setting	Conducted in USA; Setting: 51 sites in the USA
Line of therapy	Unclear
Duration of study	Intervention time: 9 weeks
Method of assessment of guideline condition	Adequate method of assessment/diagnosis: DSM-IV
Stratum	Children (up to 18 years)
Subgroup analysis within study	Not applicable
Inclusion criteria	(1) minimum baseline score of 24 on ADHD-RS-IV
Exclusion criteria	(1) any current severe Axis 1 or Axis 2 disorders or any other current uncontrolled comorbid psychiatric diagnosis (excluding ODD) (2) weight less than 25kg (3) morbid obesity (4) current medication that affects blood pressure or heart rate (except for ADHD therapies, which were discontinued during the washout period) (5) hypertension or orthostatic hypotension (6) abnormal ECG or vital signs (7) previous treatment of ADHD with guanfacine, or intolerance to guanfacine
Recruitment/selection of patients	From March to October 2004
Age, gender and ethnicity	Age - Range: 6 to 17 years. Gender (M:F): 223: 89. Ethnicity: 67% white, 17% black, 9% Hispanic, 2.8% Asian or Pacific Islander, 0.3% Native American
Further population details	1. ADHD subtype: All/mixed subtypes (73% combined, 26% inattentive, 2% hyperactive/impulsive). 2. Age: Mixed 3. At risk population: General population 4. Comorbidities: Mixed (5.6% ODD). 5. Diagnostic method: DSM 6. Line of treatment: Not applicable / Not stated / Unclear 7. Severity: Mixed (Mean ADHD-RS-IV score of 40.1 (SD 8.65)).
Indirectness of population	No indirectness
Interventions	(n=258) Intervention 1: Guanfacine. Randomised to 1,2,3 or 4mg per day of guanfacine which was stratified by weight (less than 75 pounds, or 75 to 110 pounds). Dosage taken once daily in the morning. Duration 6 weeks (plus 3 weeks discontinuation). Concurrent medication/care: Not specified Further details: 1. Dose: Mixed 2. Method of titration: Fixed dose

Study	Sallee 2009 ⁵⁴⁶
	(n=66) Intervention 2: No treatment - Placebo. Placebo. Duration 6 weeks (plus 3 weeks discontinuation). Concurrent medication/care: Not specified Further details: 1. Dose: 2. Method of titration:
Funding	Principal author funded by industry (Shire Development)
RESULTS (NUMBERS ANALYSED) AND RISK OF BIAS FOR COMPARISON: GUANFACINE versus PLACEBO	

Protocol outcome 1: ADHD symptoms at <3- or >6-months

- Actual outcome for Children (up to 18 years): ADHD-RS-IV total scores (adjusted) at 6 weeks; Group 1: mean -19.6 (SD 13.9); n=243, Group 2: mean -12.2 (SD 13); n=63; ADHD RS 0-54 Top=High is poor outcome

Risk of bias: All domain - High, Selection - Low, Blinding - Low, Incomplete outcome data - High, Outcome reporting - Low, Measurement - Low, Crossover - Low; Indirectness of outcome: No indirectness; Group 1 Number missing: 88; Group 2 Number missing: 25

- Actual outcome for Children (up to 18 years): Treatment response (CGI I score of 1 or 2) at 6 weeks;

Risk of bias: All domain - High, Selection - Low, Blinding - Low, Incomplete outcome data - High, Outcome reporting - Low, Measurement - Low, Crossover - Low; Indirectness of outcome: No indirectness; Group 1 Number missing: 88; Group 2 Number missing: 25

Protocol outcome 2: Dropped out due to adverse events at <3- or >6-months

- Actual outcome for Children (up to 18 years): Drop out due to adverse events at 6 weeks;

Risk of bias: All domain - Low, Selection - Low, Blinding - Low, Incomplete outcome data - Low, Outcome reporting - Low, Measurement - Low, Crossover - Low; Indirectness of outcome: No indirectness; Group 1 Number missing: 88; Group 2 Number missing: 25

Protocol outcomes not reported by the	Quality of life at <3- or >6-months; CGI at <3- or >6-months; Behavioural outcomes at <3- or >6-months;
study	Serious adverse events at All; Risky behaviour at <3- or >6-months; Employment at >6-months; Academic
	outcomes (literacy and numeracy) at <3- or >6-months; Emotional dysregulation at <3- or >6-months

Study	Scahill 2001 ⁵⁵³
Study type	RCT (Patient randomised; Parallel)
Number of studies (number of participants)	1 (n=34)
Countries and setting	Conducted in USA; Setting: The Tic Disorders Clinic of the Yale Child Study Center
Line of therapy	Unclear
Duration of study	Intervention time: 8 weeks
Method of assessment of guideline	Adequate method of assessment/diagnosis: clinical evaluation by an interdisciplinary team consisting of a

Study	Scahill 2001 ⁵⁵³
condition	child psychiatrist, a child psychiatrist nurse specialist, and/or a psychologist
Stratum	Children (up to 18 years)
Subgroup analysis within study	Not applicable
Inclusion criteria	Subjects aged 7-15 year, a DSM-IV diagnosis of ADHD (any type), a DSM-IV tic disorder (any type), and a score of 1.5 or more standard deviation units for age and gender on the 10-item Conners hyperactivity index rated by the teacher or a parent. Children had to be enrolled in the same school for at least a month before entry, with no planned change in school placement for at least 10 weeks after entry
Exclusion criteria	Evidence of current major depression, generalised anxiety disorder, separation anxiety disorder, or psychotic symptoms (based on all available information); WISCR IQ <70; and a prior adequate trial of guanfacine (dose of 1.5mg or more/day for at least 2 weeks) Subjects had to be free of all psychotropic medication for at least two weeks and free of any significant medical problem. Children with moderate or more severe tic symptoms (Yale Global Tic Severity Scale total tic core >22) or significant obsessive compulsive symptoms (Children's Yale-Brown Obsessive Compulsive Scale total; score >15) were also excluded
Recruitment/selection of patients	Subjects were recruited from the Tic Disorders Clinic of the Yale Child Study Center
Age, gender and ethnicity	Age - Range: 7-14. Gender (M:F): 31:3. Ethnicity: Caucasian (29), African-American (2), Hispanic (2), Asian (1)
Further population details	1. ADHD subtype: Not applicable / Not stated / Unclear 2. Age: Mixed (7-14 years). 3. At risk population: General population 4. Comorbidities: Tic disorder and Tourette's (Tourette's disorder (20), Chronic motor tic disorder (12), Stimulant-induced tic disorder (2)). 5. Diagnostic method: DSM (clinical evaluation by an interdisciplinary team consisting of a child psychiatrist, a child psychiatrist nurse specialist, and/or a psychologist). 6. Line of treatment: Mixed line (including drug naive) 7. Severity: Not applicable / Not stated / Unclear
Indirectness of population	Very serious indirectness: 70% naive
Interventions	(n=17) Intervention 1: Guanfacine. At screening, parents were given a blister pack containing placebo capsules and instructed to give the capsules to their children three times a day, the placebo capsules were gradually replaced with guanfacine, beginning with a single 0.5mg dose at bedtime (the morning and afternoon doses remained placebo). On day 4, the morning dose of placebo was replaced with 0.5mg of guanfacine, and on day 8 the afternoon dose was replaced with guanfacine. Duration 8 weeks. Concurrent medication/care: Prior to entry parents were advised on how to taper their child's current ineffective medication Further details: 1. Dose: Not applicable / Not stated / Unclear 2. Method of titration: Titrated to optimum dose
	(n=17) Intervention 2: No treatment - Placebo. Placebo capsules were given three times a day. Duration 8 weeks. Concurrent medication/care: Prior to entry parents were advised on how to taper their child's current

Study	Scahill 2001 ⁵⁵³
	ineffective medication Further details: 1. Dose: Not applicable / Not stated / Unclear 2. Method of titration: Not applicable / Not stated / Unclear
Funding	Academic or government funding (Funded by grants from the Children's Clinical Research Center, Mental Health Research Centre and the Tourette Syndrome Association)

RESULTS (NUMBERS ANALYSED) AND RISK OF BIAS FOR COMPARISON: GUANFACINE versus PLACEBO

Protocol outcome 1: CGI at <3- or >6-months

- Actual outcome for Children (up to 18 years): ADHD Rating Scale Hyperactive/Impulsive subscale at 8 weeks; Group 1: mean 10.8 (SD 8.1); n=17, Group 2: mean 16.3 (SD 8.1); n=17; ADHD-RS 0-27 Top=High is poor outcome; Risk of bias: Low; Indirectness of outcome: No indirectness
- Actual outcome for Children (up to 18 years): CGI score of 1 or 2 at 8 weeks; Group 1: 9/17, Group 2: 0/17; Risk of bias: Low; Indirectness of outcome: No indirectness

Protocol outcome 2: ADHD symptoms at <3- or >6-months

- Actual outcome for Children (up to 18 years): ADHD Rating Scale Total score at 8 weeks; Group 1: mean 23.6 (SD 13.6); n=17, Group 2: mean 31.7 (SD 11.2); n=17; ADHD-RS 0-54 Top=High is poor outcome; Risk of bias: Low; Indirectness of outcome: No indirectness
- Actual outcome for Children (up to 18 years): ADHD Rating Scale Inattention subscale at 8 weeks; Group 1: mean 12.8 (SD 7.2); n=17, Group 2: mean 15.4 (SD 5.4); n=17; ADHD-RS 0-27 Top=High is poor outcome; Risk of bias: Low; Indirectness of outcome: No indirectness

Protocol outcomes not reported by the study	Quality of life at <3- or >6-months; Behavioural outcomes at <3- or >6-months; Serious adverse events at All; Dropped out due to adverse events at <3- or >6-months; Risky behaviour at <3- or >6-months; Employment at >6-months; Academic outcomes (literacy and numeracy) at <3- or >6-months; Emotional dysregulation at <3- or >6-months
Risk of bias details	Protocol outcome 1: Low risk of bias Protocol outcome 2: Low risk of bias

Study	Scahill 2015 ⁵⁵⁴
Study type	RCT (Site randomised; Parallel)
Number of studies (number of participants)	1 (n=62)
Countries and setting	Conducted in USA; Setting: Research units on the Paediatric Psychopharmacology Autism Network
Line of therapy	Mixed line

Study	Scahill 2015 ⁵⁵⁴
Duration of study	Intervention time: 8 weeks
Method of assessment of guideline condition	Adequate method of assessment/diagnosis: Based on clinical assessment and corroborated by the Autism Diagnostic Observational Schedule and the Social Communication Questionnaire
Stratum	Children (up to 18 years)
Subgroup analysis within study	Not applicable
Inclusion criteria	A minimum score of 24 on the parent-rated Aberrant behaviour Checklist-hyperactivity subscale, a CGI-S score of moderate or greater and an IQ of 35 (or mental age of 18 months) or greater.
Exclusion criteria	Children with a significant medical condition by history, physical examination, or laboratory testing were excluded; females with a positive pregnancy test were also excluded. Children with a lifetime diagnosis of psychosis or bipolar disorder or current diagnosis of major depression, obsessive-compulsive disorder, or substance abuse were excluded.
Recruitment/selection of patients	Subjects recruited from clinic registries, current referrals to the active clinical programs at each site, local website announcements, and outreach to parent support groups.
Age, gender and ethnicity	Age - Range: 5-14. Gender (M:F): 53:9. Ethnicity: White 65%, Black 18%, Asian 8%, Pacific Islander 3%, Mixed 6%
Further population details	1. ADHD subtype: All/mixed subtypes 2. Age: Children (6-12 years) (5-14 years). 3. At risk population: General population 4. Comorbidities: ASD (Primary diagnosis). 5. Diagnostic method: DSM (Based on clinical assessment and corroborated by the Autism Diagnostic Observational Schedule and the Social Communication Questionnaire). 6. Line of treatment: Mixed line (including drug naive) 7. Severity: Not applicable / Not stated / Unclear
Indirectness of population	No indirectness
Interventions	(n=30) Intervention 1: Guanfacine. The starting dose was 1mg per day, children weighing less than 25kg remained on the 1mg dose until day 14, and if well-tolerated the dose could be increased to 2mg until day 28 and increased to 3mg for the remaining 3 weeks of the trial. Children weighing 25kg or more were eligible for an increase to 2mg at day 7, 3mg at day 17 and 4mg at day 21 or 28. Duration 8 weeks. Concurrent medication/care: Subjects were required to be medication free at baseline Further details: 1. Dose: Not applicable / Not stated / Unclear 2. Method of titration: Titrated to optimum dose
	(n=32) Intervention 2: No treatment - Placebo. Placebo treatment not described. Duration 8 weeks. Concurrent medication/care: Subjects were required to be medication free at baseline Further details: 1. Dose: Not applicable / Not stated / Unclear 2. Method of titration: Not applicable / Not stated / Unclear

Study	Scahill 2015 ⁵⁵⁴
Funding	Academic or government funding (Funded by NIMH grants)

RESULTS (NUMBERS ANALYSED) AND RISK OF BIAS FOR COMPARISON: GUANFACINE EXTENDED RELEASE versus PLACEBO

Protocol outcome 1: ADHD symptoms at <3- or >6-months

- Actual outcome for Children (up to 18 years): ADHD-RS at 8 weeks; Mean 25.2 (95%Cl 21.44 to 29.03); Risk of bias: High; Indirectness of outcome: No indirectness
- Actual outcome for Children (up to 18 years): Treatment response at 8 weeks; Group 1: 15/30, Group 2: 3/32; Risk of bias: High; Indirectness of outcome: No indirectness

Protocol outcome 2: Behavioural outcomes at <3- or >6-months

- Actual outcome for Children (up to 18 years): Aberrant Behaviour Checklist - hyperactivity subscale at 8 weeks; Risk of bias: High; Indirectness of outcome: No indirectness

Protocol outcome 3: Serious adverse events at All

- Actual outcome for Children (up to 18 years): Serious adverse events at 8 weeks; Group 1: 1/30, Group 2: 0/32; Risk of bias: High; Indirectness of outcome: No indirectness

Protocol outcome 4: Dropped out due to adverse events at <3- or >6-months

- Actual outcome for Children (up to 18 years): Discontinued due to adverse events at 8 weeks; Group 1: 4/30, Group 2: 0/32; Risk of bias: high; Indirectness of outcome: No indirectness

Protocol outcomes not reported by the study	Quality of life at <3- or >6-months; CGI at <3- or >6-months; Risky behaviour at <3- or >6-months; Employment at >6-months; Academic outcomes (literacy and numeracy) at <3- or >6-months; Emotional dysregulation at <3- or >6-months
Risk of bias details	All outcomes: high risk of attrition bias

Study	Simonoff 2013 ⁵⁷⁶
Study type	RCT (Patient randomised; Parallel)
Number of studies (number of participants)	1 (n=122)
Countries and setting	Conducted in United Kingdom; Setting: Department of Child and Adolescent Psychiatry, Kings College London, Institute of Psychiatry
Line of therapy	Unclear

Simonoff 2013 ⁵⁷⁶
Intervention + follow up: 16 weeks
Adequate method of assessment/diagnosis
Children (up to 18 years)
Not applicable
Participant inclusion criteria was were 7-15 years of age, a diagnosis of ICD-10 Hyperkinetic disorder (HD) and full scale IQ of 3—69. Diagnosis of HD was through Child and Adolescent Psychiatric Assessment (CAPA). Symptoms of autism were measured with the parent reported Special Communication Questionnaire (SCQ) Additional criteria was living in a stable situation and regular school attendance
Participant inclusion criteria was were 7-15 years of age, a diagnosis of ICD-10 Hyperkinetic disorder (HD) and full scale IQ of 3—69. Diagnosis of HD was through Child and Adolescent Psychiatric Assessment (CAPA). Symptoms of autism were measured with the parent reported Special Communication Questionnaire (SCQ) Additional criteria was living in a stable situation and regular school attendance
890 children (764 through community screening, 129 through clinical referral) for eligibility between June 005 and July 2008. Community screening involved using the up to date Special Education Needs Register in four health districts to identify eligible patients. Also individual special schools were also approached from recruitment areas.
Age - Mean (SD): 134 (28) in months. Gender (M:F): 85:37. Ethnicity: not reported
1. ADHD subtype: Not applicable / Not stated / Unclear 2. Age: Mixed (7-15). 3. At risk population: General population 4. Comorbidities: Not applicable / Not stated / Unclear 5. Diagnostic method: ICD (ICD-10). 6. Line of treatment: Not applicable / Not stated / Unclear 7. Severity: Severe
ADHD sub-type not reported
No indirectness
(n=61) Intervention 1: CNS stimulants - Methylphenidate (including modified-release preparations). Immediate release methylphenidate supplied as Equasym in 5, 10, and 20 mg tablets. Participants were assessed on three daily doses 0.5 (LOW DOSE), 1.0(MEDIUM DOSE), and 1.5 (HIGH DOSE) mg/kg, given in increasing dose and delivered 3 times daily at breakfast, lunchtime and after school. At the end of the titration, two senior medical investigators independently judged optimal dose for each participant using parent, teacher and clinician ratings on adverse events and behavioural improvement on the parent and teachers Conners ADHD index and hyperactivity scale. This dose was then prescribed for the remainder of the 16 week trial. Duration 16 weeks. Concurrent medication/care: not reported Further details: 1. Dose: Not applicable / Not stated / Unclear 2. Method of titration: Titrated to optimum dose

Study	Simonoff 2013 ⁵⁷⁶
	(n=61) Intervention 2: No treatment - Placebo. a matching placebo in identical "doses" was manufactured. Duration 16 weeks. Concurrent medication/care: Not reported Further details: 1. Dose: Not applicable / Not stated / Unclear 2. Method of titration: Not applicable / Not stated / Unclear
Funding	Academic or government funding (Study was funded by The Health Foundation, formerly the PPP Foundation)

RESULTS (NUMBERS ANALYSED) AND RISK OF BIAS FOR COMPARISON: MPH GROUP versus PLACEBO GROUP

Protocol outcome 1: ADHD symptoms at <3- or >6-months

- Actual outcome for Children (up to 18 years): Conners Parent ADHD Index at 16 weeks; Group 1: mean 19.1 (SD 10.93); n=61, Risk of bias: High; Indirectness of outcome: No indirectness
- Actual outcome for Children (up to 18 years): Conners Teacher ADHD Index at 16 weeks; Group 1: mean 14.5 (SD 9.37); n=61, Risk of bias: High; Indirectness of outcome: No indirectness
- Actual outcome for Children (up to 18 years): Conners Teacher ADHD Index (Hyperactivity) at 16 weeks; Risk of bias: High; Indirectness of outcome: No indirectness
- Actual outcome for Children (up to 18 years): Conners Parent ADHD Index (Hyperactivity) at 16 weeks; Group 1: mean 7.7 (SD 5.47); n=61, Risk of bias: High; Indirectness of outcome: No indirectness

Protocol outcome 2: Dropped out due to adverse events at <3- or >6-months

- Actual outcome for Children (up to 18 years): Discontinuation due to adverse events at 16 weeks; Group 1: 5/61, Group 2: 0/61; Risk of bias: Low; Indirectness of outcome: No indirectness

Protocol outcomes not reported by the study	Quality of life at <3- or >6-months; CGI at <3- or >6-months; Behavioural outcomes at <3- or >6-months; Serious adverse events at All; Risky behaviour at <3- or >6-months; Employment at >6-months; Academic outcomes (literacy and numeracy) at <3- or >6-months; Emotional dysregulation at <3- or >6-months
Risk of bias details	Protocol outcome 1: High risk of bias Protocol outcome 2: Low risk of bias

Study	Singer 1995 ⁵⁷⁷
Study type	RCT (Patient randomised; Crossover: 1 week)

Study	Singer 1995 ⁵⁷⁷
Number of studies (number of participants)	1 (n=34)
Countries and setting	Conducted in USA; Setting: Johns Hopkins Hospital (USA)
Line of therapy	1st line
Duration of study	Intervention time: 6 weeks
Method of assessment of guideline condition	Adequate method of assessment/diagnosis: DSM-III
Stratum	Children (up to 18 years)
Subgroup analysis within study	Not applicable
Inclusion criteria	Children not receiving other medication. The diagnosis of TS and ASDHD were made by a paediatric neurologist using Diagnostic and Statistical Manual IIIR criteria, with independent confirmation by a child psychologist.
Exclusion criteria	Not stated
Recruitment/selection of patients	Not stated
Age, gender and ethnicity	Age - Range: 7.2-13.6 years. Gender (M:F): 31/3. Ethnicity: 33 Caucasian, 1 African American
Further population details	1. ADHD subtype: 2. Age: Children (6-12 years) (7.2-13.6). 3. At risk population: General population 4. Comorbidities: Tic disorder and Tourette's 5. Diagnostic method: DSM (DSM-III). 6. Line of treatment: 1st line (drug naive) 7. Severity: Not applicable / Not stated / Unclear
Indirectness of population	No indirectness
Interventions	(n=34) Intervention 1: Tricyclic antidepressants - Amitriptyline. Dosage schedules were standardised within and between all treatment groups; each child started with one capsule per day (evening) and added one additional capsule every week to a maximum daily dose of one capsule four times a day. The patient then was maintained of the highest daily dose for an additional 2 weeks (total treatment time was 6 weeks). Each capsule contained a fixed amount of medication or placebo: for desipramine, 25mg. The total daily dose of desipramine mimicked the dosage successfully used by Donnelly et al to treat non-TS children with ADHD. Each patient was maintained at the highest dose that did not produce side effects. Duration 6 weeks. Concurrent medication/care: Patients were not receiving any other medication Further details: 1. Dose: Not applicable / Not stated / Unclear 2. Method of titration: Titrated to optimum dose (Patients were maintained on the highest dose that did not produce side effects).
	(n=34) Intervention 2: Clonidine. Dosage schedules were standardised within and between all treatment groups; each child started with one capsule per day (evening) and added one additional capsule every week to a maximum daily dose of one capsule four times a day. The patient then was maintained of the highest daily dose for an additional 2 weeks (total treatment time was 6 weeks). Each capsule contained a fixed

Study	Singer 1995 ⁵⁷⁷
	amount of medication or placebo: for clonidine, 0.05mg. The total daily dose of clonidine, 0.2mg/d, prescribed as 0.05mg four times a day, was based on the successful treatment regimen reported by Hunt et al. Each patient was maintained at the highest dose that did not produce side effects. Duration 6 weeks. Concurrent medication/care: Patients were not receiving other medications. Further details: 1. Dose: Not applicable / Not stated / Unclear 2. Method of titration: Titrated to optimum dose (Each patient was maintained at the highest dose that did not produce side effects.). (n=34) Intervention 3: No treatment - Placebo. Each capsules contained a fixed amount of medication or placebo. Duration 6 weeks. Concurrent medication/care: Patients were not receiving other medication Further details: 1. Dose: 2. Method of titration:
Funding	Academic or government funding (Tourette Syndrome Association and the United States Public Health Service)

RESULTS (NUMBERS ANALYSED) AND RISK OF BIAS FOR COMPARISON: DESIPRAMINE versus PLACEBO

Protocol outcome 1: Behavioural outcomes at <3- or >6-months

- Actual outcome for Children (up to 18 years): Mother/Teacher CBCL - Hyperactivity subscale at 6 weeks; Group 1: mean 68.6 (SD 1.4); n=34, Group 2: mean 75.8 (SD 1); n=34; Risk of bias: Low; Indirectness of outcome: No indirectness

RESULTS (NUMBERS ANALYSED) AND RISK OF BIAS FOR COMPARISON: CLONIDINE versus DESIPRAMINE

Protocol outcome 1: Behavioural outcomes at <3- or >6-months

- Actual outcome for Children (up to 18 years): Mother/Teacher CBCL - Hyperactivity subscale at 6 weeks; Group 1: mean 70.7 (SD 1.2); n=34, Group 2: mean 68.6 (SD 1.4); n=34; Risk of bias: Low; Indirectness of outcome: No indirectness

RESULTS (NUMBERS ANALYSED) AND RISK OF BIAS FOR COMPARISON: CLONIDINE versus PLACEBO

Protocol outcome 1: Behavioural outcomes at <3- or >6-months

- Actual outcome for Children (up to 18 years): Mother/Teacher CBCL - Hyperactivity subscale at 6 weeks; Group 1: mean 70.7 (SD 1.2); n=34, Risk of bias: Low; Indirectness of outcome: No indirectness

Protocol outcomes not reported by the
study

Quality of life at <3- or >6-months; CGI at <3- or >6-months; ADHD symptoms at <3- or >6-months; Serious adverse events at All; Dropped out due to adverse events at <3- or >6-months; Risky behaviour at <3- or >6-months; Employment at >6-months; Academic outcomes (literacy and numeracy) at <3- or >6-months; Emotional dysregulation at <3- or >6-months

Study	Singer 1995 ⁵⁷⁷
Risk of bias details	Low risk of bias

Study	Spencer 1995 ⁵⁹³
Study type	RCT (Patient randomised; Crossover)
Number of studies (number of participants)	(n=25)
Countries and setting	Conducted in USA; Setting: Not specified
Line of therapy	Mixed line
Duration of study	Intervention time: 7 weeks
Method of assessment of guideline condition	Adequate method of assessment/diagnosis: DSM-III
Stratum	Adult
Subgroup analysis within study	Not applicable
Inclusion criteria	ADHD-III diagnosis of childhood onset and current ADHD
Exclusion criteria	(1)Excluded for having other psychiatric disorders only if treatment with MPH was contraindicated or compliance to the trial could be jeopardised (2) any clinically significant chronic medical conditions or abnormal baseline laboratory values (3) history of tics disorder, IQ of less than 75, organic brain disorders, clinically unstable psychiatric conditions, or substance or alcohol abuse or dependence within the 6 months preceding the study or currently used psychotropics
Recruitment/selection of patients	Massachusetts General Hospital, Boston
Age, gender and ethnicity	Age - Range: 18 to 60 years. Gender (M:F): Define. Ethnicity: All non-Hispanic
Further population details	1. ADHD subtype: Not applicable / Not stated / Unclear 2. Age: Adults 18-65 years) 3. At risk population: General population 4. Comorbidities: Mixed (26% past major depression with severe impairment, 52% with at least moderate impairment, 35% current anxiety disorder). 5. Diagnostic method: DSM 6. Line of treatment: Not applicable / Not stated / Unclear 7. Severity: Not applicable / Not stated / Unclear
Indirectness of population	No indirectness
Interventions	(n=25) Intervention 1: CNS stimulants - Methylphenidate (including modified-release preparations) . Participants were titrated up to 0.5mg/kg per day by week 1, 0.75mg/kg per day by week 2, and up to 1mg/kg per day by week 3, unless adverse effects emerged. Average dose of 0.92mg/kg per day by week 3(0.04 SD). Duration 3 weeks. Concurrent medication/care: Not specified Further details: 1. Dose: 2. Method of titration:

Study	Spencer 1995 ⁵⁹³
	(n=25) Intervention 2: No treatment - Placebo. Placebo. Duration 3 weeks. Concurrent medication/care: Not specified Further details: 1. Dose: 2. Method of titration:
Funding	Funding not stated
RESULTS (NUMBERS ANALYSED) AND RISK OF BIAS FOR COMPARISON: METHYLPHENIDATE (INCLUDING MODIFIED-RELEASE PREPARATIONS) versus PLACEBO	

Protocol outcome 1: ADHD symptoms at <3- or >6-months

- Actual outcome for Adult: Treatment response (CGI-I score of less than 2 and at least 30% reduction in individual rating scale scores) at 3 weeks; Group 1: 18/23, Group 2: 1/23

Risk of bias: All domain - Low, Selection - Low, Blinding - Low, Incomplete outcome data - Low, Outcome reporting - Low, Measurement - Low, Crossover - Low; Indirectness of outcome: No indirectness; Group 1 Number missing: 2; Group 2 Number missing: 2

Protocol outcomes not reported by the	Quality of life at <3- or >6-months; CGI at <3- or >6-months; Behavioural outcomes at <3- or >6-months;
study	Serious adverse events at All; Dropped out due to adverse events at <3- or >6-months; Risky behaviour at
	<3- or >6-months; Employment at >6-months; Academic outcomes (literacy and numeracy) at <3- or >6-
	months; Emotional dysregulation at <3- or >6-months

Study	Spencer 2002 ⁵⁹²
Study type	RCT (Patient randomised; Parallel)
Number of studies (number of participants)	2 (n=291)
Countries and setting	Conducted in USA; Setting: 17 investigational sites in the USA
Line of therapy	Mixed line
Duration of study	Intervention time: 9 weeks
Method of assessment of guideline condition	Adequate method of assessment/diagnosis: Assessed by clinical interview and the Kiddie Schedule for Affective Disorders and Schizophrenia
Stratum	Children (up to 18 years)
Subgroup analysis within study	Not applicable
Inclusion criteria	Patients were required to have a score on the ADHD-RS at least 1.5 SDs above the age and gender norms for their diagnostic subtype (primarily inattentive or primarily hyperactive/impulsive) or the total scores for the

Study	Spencer 2002 ⁵⁹²
	combined subtype.
Exclusion criteria	Patients were excluded from the study if, based on their genotype, they were characterised as poor metabolisers of CYP2D6. They were also ineligible to participate if they weighed less than 25kg (55lb) at study entry; had a documented history of bipolar I or II disorder or any history of psychosis; had any organic brain disease or a history of any seizure disorder; were taking any psychotropic medication; had any history of alcohol or drug abuse within the past 3 months; or had significant prior or current medical conditions.
Recruitment/selection of patients	Patients were recruited by referral and by advertisement
Age, gender and ethnicity	Age - Mean (SD): Atomoxetine: 9.7 (1.6) Placebo: 10 (1.5). Gender (M:F): 201:52. Ethnicity: Not reported
Further population details	1. ADHD subtype: All/mixed subtypes (Atomoxetine: Inattentive 18.6%, Hyperactive 0.8%, Combined 80.6% Placebo: Inattentive 19.4%, Hyperactive 1.6%, Combined 79%). 2. Age: Children (6-12 years) 3. At risk population: General population 4. Comorbidities: Mixed (ODD 39%, elimination disorders 10%, phobias 11%, dysthymia 5%, GAD 3%, MDD 3%). 5. Diagnostic method: DSM 6. Line of treatment: Mixed line (including drug naive) 7. Severity: Not applicable / Not stated / Unclear (at least 1.5 SDs above the age and gender norms for their diagnostic subtype).
Indirectness of population	No indirectness
Interventions	(n=65) Intervention 1: CNS stimulants - Atomoxetine. In the stimulant naive stratum, patients received active drug before school and in the late afternoon or early evening, as well as a midday dose of placebo. The double blind dosing schedule for patients randomised to atomoxetine allowed patients to be titrated to a maximum dose of 2mg/kg/day or a total dose of 90mg/day based on therapeutic response and tolerability. in the stimulant-prior-exposure stratum, medication was given before and after school. Duration 9 weeks. Concurrent medication/care: Not reported Further details: 1. Dose: Not applicable / Not stated / Unclear 2. Method of titration: Titrated to optimum dose (n=62) Intervention 2: No treatment - Placebo. The stimulant naive group received placebo 3 times daily, whereas the stimulant-prior-exposure group received placebo before and after school. Duration 9 weeks. Concurrent medication/care: Not reported Further details: 1. Dose: Not applicable / Not stated / Unclear 2. Method of titration: Not applicable / Not stated / Unclear (n=62) Intervention 3: No treatment - Placebo. The stimulant naive group received placebo 3 times daily, whereas the stimulant-prior-exposure group received placebo before and after school. Duration 9 weeks. Concurrent medication/care: Not reported Further details: 1. Dose: Not applicable / Not stated / Unclear 2. Method of titration: Not applicable / Not stated / Unclear

Study	Spencer 2002 ⁵⁹²
	(n=64) Intervention 4: CNS stimulants - Atomoxetine. In the stimulant naive stratum, patients received active drug before school and in the late afternoon or early evening, as well as a midday dose of placebo. The double blind dosing schedule for patients randomised to atomoxetine allowed patients to be titrated to a maximum dose of 2mg/kg/day or a total dose of 90mg/day based on therapeutic response and tolerability. In the stimulant-prior-exposure stratum, medication was given before and after school. Duration 9 weeks. Concurrent medication/care: Not reported Further details: 1. Dose: Not applicable / Not stated / Unclear 2. Method of titration: Titrated to optimum dose
Funding	Study funded by industry (Funded by Eli Lilly and Company)

RESULTS (NUMBERS ANALYSED) AND RISK OF BIAS FOR COMPARISON: ATOMOXETINE (STUDY 1) versus PLACEBO (STUDY 1)

Protocol outcome 1: ADHD symptoms at <3- or >6-months

- Actual outcome for Children (up to 18 years): Treatment response (Study 1) at 9 weeks; Group 1: 42/64, Group 2: 15/61; Risk of bias: Low; Indirectness of outcome: No indirectness
- Actual outcome for Children (up to 18 years): ADHD RS total (Study 1) at 9 weeks; Group 1: mean -15.6 (SD 13.7); n=64, Group 2: mean -5.5 (SD 11.6); n=61; ADHD-RS 0-54 Top=High is poor outcome; Risk of bias: Low; Indirectness of outcome: No indirectness
- Actual outcome for Children (up to 18 years): ADHD RS Inattentive subscale (Study 1) at 9 weeks; Group 1: mean -7.5 (SD 7.2); n=64, Group 2: mean -3 (SD 6.6); n=61; ADHD-RS 0-27 Top=High is poor outcome; Risk of bias: Low; Indirectness of outcome: No indirectness
- Actual outcome for Children (up to 18 years): ADHD RS Hyperactive subscale (Study 1) at 9 weeks; Group 1: mean -8 (SD 7.4); n=64, Group 2: mean 2.5 (SD 5.9); n=61; ADHD-RS 0-27 Top=High is poor outcome; Risk of bias: Low; Indirectness of outcome: No indirectness

RESULTS (NUMBERS ANALYSED) AND RISK OF BIAS FOR COMPARISON: ATOMOXETINE (STUDY 2) versus PLACEBO (STUDY 2)

Protocol outcome 1: ADHD symptoms at <3- or >6-months

- Actual outcome for Children (up to 18 years): Treatment response (Study 2) at 9 weeks; Group 1: 38/63, Group 2: 25/60; Risk of bias: Low; Indirectness of outcome: No indirectness
- Actual outcome for Children (up to 18 years): ADHD RS total (Study 2) at 9 weeks; Group 1: mean -14.4 (SD 13); n=63, Group 2: mean -5.9 (SD 13); n=60; ADHD-RS 0-54 Top=High is poor outcome; Risk of bias: Low; Indirectness of outcome: No indirectness
- Actual outcome for Children (up to 18 years): ADHD RS Inattentive subscale (Study 2) at 9 weeks; Group 1: mean -7.6 (SD 7.6); n=63, Group 2: mean -3 (SD 6.8); n=60; ADHD-RS 0-27 Top=High is poor outcome; Risk of bias: Low; Indirectness of outcome: No indirectness
- Actual outcome for Children (up to 18 years): ADHD RS Hyperactive subscale (Study 2) at 9 weeks; Group 1: mean -6.9 (SD 6.6); n=63, Group 2: mean -2.9 (SD 7.1); n=60; ADHD-RS 0-27 Top=High is poor outcome; Risk of bias: Low; Indirectness of outcome: No indirectness

Protocol outcomes not reported by the	Quality of life at <3- or >6-months; CGI at <3- or >6-months; Behavioural outcomes at <3- or >6-months;
study	Serious adverse events at All; Dropped out due to adverse events at <3- or >6-months; Risky behaviour at

Study	Spencer 2002 ⁵⁹²
	<3- or >6-months; Employment at >6-months; Academic outcomes (literacy and numeracy) at <3- or >6-months; Emotional dysregulation at <3- or >6-months
Risk of bias details	Low risk of bias

Study	Spencer 2002 ⁵⁹⁰
Study type	RCT (Patient randomised; Parallel)
Number of studies (number of participants)	1 (n=41)
Countries and setting	USA
Line of therapy	Mixed line
Duration of study	Intervention time: 6 weeks
Method of assessment of guideline condition	Adequate method of assessment/diagnosis: Ascertained from clinical referrals to a paediatric psychopharmacology unit.
Stratum	Children (up to 18 years)
Subgroup analysis within study	Not applicable
Inclusion criteria	Not reported
Exclusion criteria	Any clinically significant chronic medical conditions or abnormal baseline laboratory values, low IQ (IQ <75), clinically unstable psychiatric conditions (i.e., suicidality), current bipolar disorder, psychosis, drug or alcohol abuse or dependence, or current use of other psychotropic drugs. Pregnant or nursing females were also excluded. Patients with a personal history of non-geriatric cardiac disease and transient tics were also excluded.
Recruitment/selection of patients	Patients were clinically referred
Age, gender and ethnicity	Age - Mean (SD): Desipramine: 10.6 (2.4) Placebo 11.3 (3). Gender (M:F): 34:7. Ethnicity: Not reported
Further population details	1. ADHD subtype: Combined 2. Age: Mixed (5-17 years). 3. At risk population: General population 4. Comorbidities: Mixed (Any comorbid disorder: 80%). 5. Diagnostic method: DSM 6. Line of treatment: Mixed line (including drug naive) 7. Severity: Not applicable / Not stated / Unclear
Indirectness of population	No indirectness
Interventions	(n=21) Intervention 1: Tricyclic antidepressants - Amitriptyline. Medication was given as 25mg capsules, twice a day to minimise adverse effects. Study medication was titrated up to 3.5mg/kg by weeks 3 unless adverse effects developed. Duration 6 weeks. Concurrent medication/care: No subject was taking psychoactive medication within 1 month of the baseline assessment, and no additional psychoactive

Study	Spencer 2002 ⁵⁹⁰	
	medication was allowed in the trial. Further details: 1. Dose: Not applicable / Not stated / Unclear 2. Method of titration: Titrated to optimum dose (n=20) Intervention 2: No treatment - Placebo. Placebo was administered as identical 25mg capsules. Duration 6 weeks. Concurrent medication/care: No subject was taking psychoactive medication within 1 month of the baseline assessment, and no additional psychoactive medication was allowed in the trial. Further details: 1. Dose: Not applicable / Not stated / Unclear 2. Method of titration: Not applicable / Not stated / Unclear	
Funding	Academic or government funding (Funded by the Tourette's Society Association and the National Institute of Mental Health)	
RESULTS (NUMBERS ANALYSED) AND RISK OF BIAS FOR COMPARISON: DESIPRAMINE versus PLACEBO Protocol outcome 1: ADHD symptoms at <3- or >6-months - Actual outcome for Children (up to 18 years): Treatment response at 6 weeks; Group 1: 15/21, Group 2: 0/20; Risk of bias: Low; Indirectness of outcome: No indirectness		
Protocol outcomes not reported by the study	Quality of life at <3- or >6-months; CGI at <3- or >6-months; Behavioural outcomes at <3- or >6-months; Serious adverse events at AII; Dropped out due to adverse events at <3- or >6-months; Risky behaviour at <3- or >6-months; Employment at >6-months; Academic outcomes (literacy and numeracy) at <3- or >6-months; Emotional dysregulation at <3- or >6-months	
Risk of bias details	Low risk of bias	

Study	Spencer 2008 ⁵⁹⁸
Study type	RCT (Patient randomised; Parallel)
Number of studies (number of participants)	1 (n=117)
Countries and setting	Conducted in USA; Setting: 14 centres in USA
Line of therapy	1st line
Duration of study	Intervention time:
Method of assessment of guideline condition	Adequate method of assessment/diagnosis: meet DSM-IV criteria

Study	Spencer 2008 ⁵⁹⁸
Stratum	Children (up to 18 years)
Subgroup analysis within study	Not applicable
Inclusion criteria	DSM-IV diagnosis through k-SADS-PL assessment, ADHD-RS-IV being 1.5 SD above norms and sustained over 10-18 day period and global tic severity scale on YGTSS >5
Exclusion criteria	OCD or depression currently severe enough to warrant treatment, history of psychotic or seizure disorder, psychotropic use (apart from study drug).
Recruitment/selection of patients	not stated
Age, gender and ethnicity	Age - Mean (SD): 11.2 (2.4). Gender (M:F): 102/15. Ethnicity: Caucasian 88%, African descent 4%, Hispanic 4%, Other 4%
Further population details	1. ADHD subtype: All/mixed subtypes (Combined 65.9%, Inattentive 31%, Hyperactive/Inattentive 3%). 2. Age: Mixed (Age 7 to 17). 3. At risk population: General population 4. Comorbidities: Tic disorder and Tourette's 5. Diagnostic method: DSM 6. Line of treatment: Mixed line (including drug naive) 7. Severity: Not applicable / Not stated / Unclear
Indirectness of population	No indirectness
Interventions	(n=61) Intervention 1: CNS stimulants - Atomoxetine. Flexible dose 0.5-1-1.5mg/kg/day (max 110mg/day regardless of weight). Duration 8 weeks. Concurrent medication/care: nil Further details: 1. Dose: Not applicable / Not stated / Unclear 2. Method of titration: Titrated to optimum dose (n=56) Intervention 2: No treatment - Placebo. Placebo tablet titrated in the same way as Atomoxetine. Duration 8 weeks. Concurrent medication/care: Nil Further details: 1. Dose: 2. Method of titration:
Funding	Study funded by industry (Eli Lilly and Co sponsored)

RESULTS (NUMBERS ANALYSED) AND RISK OF BIAS FOR COMPARISON: ATOMOXETINE versus PLACEBO

Protocol outcome 1: ADHD symptoms at <3- or >6-months

- Actual outcome for Children (up to 18 years): ADHDRS-IV-Parent:Inv total at 8 weeks; Group 1: mean -10.4 (SD 11); n=60, Group 2: mean -4.4 (SD 9.9); n=56

Risk of bias: All domain - Low, Selection - Low, Blinding - Low, Incomplete outcome data - Low, Outcome reporting - Low, Measurement - Low, Crossover - Low; Indirectness of outcome: No indirectness; Group 1 Number missing: 2.5, Reason: Three discontinued prior to first baseline measure, one after; Group 2 Number missing: 1.5, Reason: Three discontinued prior to first baseline measure

- Actual outcome for Children (up to 18 years): ADHDRS-IV-Parent:Inv Inattention subscale at 8 weeks; Group 1: mean -5.4 (SD -6.3); n=60, Group 2: mean -2.3 (SD 6.4); n=56

Study Spencer 2008⁵⁹⁸

Risk of bias: All domain - Low, Selection - Low, Blinding - Low, Incomplete outcome data - Low, Outcome reporting - Low, Measurement - Low, Crossover - Low; Indirectness of outcome: No indirectness; Group 1 Number missing: 2.5, Reason: Three discontinued prior to first baseline measure, one after; Group 2 Number missing: 1.5, Reason: Three discontinued prior to first baseline measure

- Actual outcome for Children (up to 18 years): ADHDRS-IV-Parent:Inv Hyperactivity subscale at 8 weeks; Group 1: mean -5.1 (SD 5.7); n=60, Group 2: mean -2.1 (SD 4.8); n=56

Risk of bias: All domain - Low, Selection - Low, Blinding - Low, Incomplete outcome data - Low, Outcome reporting - Low, Measurement - Low, Crossover - Low; Indirectness of outcome: No indirectness; Group 1 Number missing: 2.5, Reason: Three discontinued prior to first baseline measure, one after; Group 2 Number missing: 1.5, Reason: Three discontinued prior to first baseline measure

Protocol outcome 2: Dropped out due to adverse events at <3- or >6-months

- Actual outcome for Children (up to 18 years): Discontinuation because of adverse event at 8 weeks; Group 1: 2/61, Group 2: 1/56
Risk of bias: All domain - High, Selection - Low, Blinding - Low, Incomplete outcome data - High, Outcome reporting - Low, Measurement - Low,
Crossover - Low; Indirectness of outcome: No indirectness; Group 1 Number missing: 1, Reason: Three discontinued prior to allocation, one after; Group
2 Number missing: 0, Reason: Three discontinued prior to allocation

Protocol outcomes not reported by the	Quality of life at <3- or >6-months; CGI at <3- or >6-months; Behavioural outcomes at <3- or >6-months;
study	Serious adverse events at All; Risky behaviour at <3- or >6-months; Employment at >6-months; Academic
	outcomes (literacy and numeracy) at <3- or >6-months; Emotional dysregulation at <3- or >6-months

Study	Spencer 2005 ⁵⁹¹ (Biederman 2006) ⁹⁰
Study type	RCT (Patient randomised; Parallel)
Number of studies (number of participants)	3 (n=146)
Countries and setting	Conducted in USA; Setting: Psychiatry Service Massachusetts General Hospital and Department of Psychiatry, Harvard Medical School
Line of therapy	Unclear
Duration of study	Intervention + follow up: 6 weeks
Method of assessment of guideline condition	Adequate method of assessment/diagnosis
Stratum	Adult
Subgroup analysis within study	Not applicable
Inclusion criteria	subjects had to satisfy full diagnostic criteria for DSM-IV ADHD based on clinical assessment and confirmed by structured diagnostic interview by age 7 as well in the last month. They must also have

Study	Spencer 2005 ⁵⁹¹ (Biederman 2006) ⁹⁰
	described a chronic course of ADHD symptomatology from childhood to adulthood and endorsed a moderate or severe level of impairment attributed to ADHD symptoms.
Exclusion criteria	patients with clinically significant chronic medical conditions, abnormal baseline laboratory values; IQ <80, clinically unstable psychiatric conditions (bipolar disorder, psychosis, suicidality, drug or alcohol abuse, previous adequate trial of stimulant or current use of psychotropics. Pregnant and nursing women were excluded also.
Recruitment/selection of patients	Outpatient adults with ADHD aged between 19 and 60 years recruited from clinical referrals and advertisements in the local media.
Age, gender and ethnicity	Age - Median (IQR): 19-60 years. Gender (M:F): 85: 61. Ethnicity: not stated
Further population details	1. ADHD subtype: Not applicable / Not stated / Unclear (Not defined). 2. Age: Adults 18-65 years) (19-60 years). 3. At risk population: General population 4. Comorbidities: Mixed (Major depression with at least moderate impairment (8.2%), multiple anxiety disorders (2%), at least one anxiety disorder (13%), substance abuse or dependence (0%), conduct disorder (0%), oppositional disorder (3.4%), ASP (0%)). 5. Diagnostic method: DSM 6. Line of treatment: Not applicable / Not stated / Unclear 7. Severity: Not applicable / Not stated / Unclear (Subjects met full DSM-IV-R criteria (at least six of nine symptoms) for inattentive or hyperactive/impulsive subtypes (or both) by age 7 and within the past month).
Extra comments	ADHD sub-type not defined
Indirectness of population	No indirectness
Interventions	(n=104) Intervention 1: CNS stimulants - Methylphenidate (including modified-release preparations). Weekly supplies of Methylphenidate (MPH) were dispensed by the pharmacy in identically appearing 5 and 10 mg capsules. Study physicians prescribed medication under double blind conditions in TID dosing (7:30 am, noon, and 5 pm) Compliance was monitored by pill counts at each physician visit. Study medication was titrated (forced titration) up to 0.5 mg/kg/day by week 1, 0.75 mg/kg/day by week 2 and 1.0 mg/kg/day by week 3, in TID dosing unless adverse effects emerged. The dose was allowed to be increased up to a maximum of 1.3 mg/kg/ by week 5 and 6 if efficacy was partial and treatment was well tolerated. Duration 6 weeks. Concurrent medication/care: Psychoactive medication was not permitted during the protocol Further details: 1. Dose: 2. Method of titration:
	(n=42) Intervention 2: No treatment - Placebo. Weekly supplies of placebo were dispensed by the pharmacy in identically appearing 5 and 10 mg capsules. Study physicians prescribed medication under double blind conditions in TID dosing (7:30 am, noon, and 5 pm) Compliance was monitored by pill counts at each physician visit. Study medication was titrated (forced titration) up to 0.5 mg/kg/day by week 1, 0.75 mg/kg/day by week 2 and 1.0 mg/kg/day by week 3, in TID dosing unless adverse effects emerged. The dose was allowed to be increased to a maximum of 1.3 mg/kg/ by week 5 and 6 if efficacy was partial and treatment was well tolerated. Duration 6 weeks. Concurrent medication/care: Psychoactive medication were

Study	Spencer 2005 ⁵⁹¹ (Biederman 2006) ⁹⁰	
	not permitted during the protocol Further details: 1. Dose: 2. Method of titration:	
Funding	Study funded by industry (Study supported by funding from the National Institute of Mental Health (NIMH) and Novartis Pharmaceuticals also supported a portion of the cost. Authors also received grant support from NIMH)	
RESULTS (NUMBERS ANALYSED) AND RISK OF BIAS FOR COMPARISON: MPH GROUP versus PLACEBO GROUP		
Protocol outcome 1: ADHD symptoms at <3- or >6-months - Actual outcome for Adult: Treatment response at 6 weeks; Group 1: 59/78, Group 2: 6/32; Risk of bias: High; Indirectness of outcome: No indirectness		
Protocol outcomes not reported by the study	Quality of life at <3- or >6-months; CGI at <3- or >6-months; Behavioural outcomes at <3- or >6-months; Serious adverse events at All; Dropped out due to adverse events at <3- or >6-months; Risky behaviour at <3- or >6-months; Employment at >6-months; Academic outcomes (literacy and numeracy) at <3- or >6-months; Emotional dysregulation at <3- or >6-months	
Risk of bias details	High risk of attrition bias	

Study	Spencer 2008 ⁵⁹⁸
Study type	RCT (Patient randomised; Parallel)
Number of studies (number of participants)	1 (n=117)
Countries and setting	Conducted in USA; Setting: 14 centres in USA
Line of therapy	1st line
Duration of study	Intervention time:
Method of assessment of guideline condition	Adequate method of assessment/diagnosis: meet DSM-IV criteria
Stratum	Children (up to 18 years)
Subgroup analysis within study	Not applicable
Inclusion criteria	DSM-IV diagnosis through k-SADS-PL assessment, ADHD-RS-IV being 1.5 SD above norms and sustained over 10-18 day period and global tic severity scale on YGTSS >5
Exclusion criteria	OCD or depression currently severe enough to warrant treatment, history of psychotic or seizure disorder,

Study	Spencer 2008 ⁵⁹⁸
	psychotropic use (apart from study drug).
Recruitment/selection of patients	not stated
Age, gender and ethnicity	Age - Mean (SD): 11.2 (2.4). Gender (M:F): 102/15. Ethnicity: Caucasian 88%, African descent 4%, Hispanic 4%, Other 4%
Further population details	1. ADHD subtype: All/mixed subtypes (Combined 65.9%, Inattentive 31%, Hyperactive/Inattentive 3%). 2. Age: Mixed (Age 7 to 17). 3. At risk population: General population 4. Comorbidities: Tic disorder and Tourette's 5. Diagnostic method: DSM 6. Line of treatment: Mixed line (including drug naive) 7. Severity: Not applicable / Not stated / Unclear
Indirectness of population	No indirectness
Interventions	(n=61) Intervention 1: CNS stimulants - Atomoxetine. Flexible dose 0.5-1-1.5mg/kg/day (max 110mg/day regardless of weight). Duration 8 weeks. Concurrent medication/care: nil Further details: 1. Dose: Not applicable / Not stated / Unclear 2. Method of titration: Titrated to optimum dose (n=56) Intervention 2: No treatment - Placebo. Placebo tablet titrated in the same way as Atomoxetine. Duration 8 weeks. Concurrent medication/care: Nil Further details: 1. Dose: 2. Method of titration:
Funding	Study funded by industry (Eli Lilly and Co sponsored)

RESULTS (NUMBERS ANALYSED) AND RISK OF BIAS FOR COMPARISON: ATOMOXETINE versus PLACEBO

Protocol outcome 1: ADHD symptoms at <3- or >6-months

- Actual outcome for Children (up to 18 years): ADHDRS-IV-Parent:Inv total at 8 weeks; Group 1: mean -10.4 (SD 11); n=60, Group 2: mean -4.4 (SD 9.9); n=56

Risk of bias: All domain - Low, Selection - Low, Blinding - Low, Incomplete outcome data - Low, Outcome reporting - Low, Measurement - Low, Crossover - Low; Indirectness of outcome: No indirectness; Group 1 Number missing: 2.5, Reason: Three discontinued prior to first baseline measure, one after; Group 2 Number missing: 1.5, Reason: Three discontinued prior to first baseline measure

- Actual outcome for Children (up to 18 years): ADHDRS-IV-Parent:Inv Inattention subscale at 8 weeks; Group 1: mean -5.4 (SD -6.3); n=60, Group 2: mean -2.3 (SD 6.4); n=56

Risk of bias: All domain - Low, Selection - Low, Blinding - Low, Incomplete outcome data - Low, Outcome reporting - Low, Measurement - Low, Crossover - Low; Indirectness of outcome: No indirectness; Group 1 Number missing: 2.5, Reason: Three discontinued prior to first baseline measure, one after; Group 2 Number missing: 1.5, Reason: Three discontinued prior to first baseline measure

- Actual outcome for Children (up to 18 years): ADHDRS-IV-Parent:Inv Hyperactivity subscale at 8 weeks; Group 1: mean -5.1 (SD 5.7); n=60, Group 2: mean -2.1 (SD 4.8); n=56

Risk of bias: All domain - Low, Selection - Low, Blinding - Low, Incomplete outcome data - Low, Outcome reporting - Low, Measurement - Low, Crossover

Study Spencer 2008⁵⁹⁸

- Low; Indirectness of outcome: No indirectness; Group 1 Number missing: 2.5, Reason: Three discontinued prior to first baseline measure, one after; Group 2 Number missing: 1.5, Reason: Three discontinued prior to first baseline measure

Protocol outcome 2: Dropped out due to adverse events at <3- or >6-months

- Actual outcome for Children (up to 18 years): Discontinuation because of adverse event at 8 weeks; Group 1: 2/61, Group 2: 1/56
Risk of bias: All domain - High, Selection - Low, Blinding - Low, Incomplete outcome data - High, Outcome reporting - Low, Measurement - Low,
Crossover - Low; Indirectness of outcome: No indirectness; Group 1 Number missing: 1, Reason: Three discontinued prior to allocation, one after; Group
2 Number missing: 0, Reason: Three discontinued prior to allocation

Protocol outcomes not reported by the	Quality of life at <3- or >6-months; CGI at <3- or >6-months; Behavioural outcomes at <3- or >6-months;
study	Serious adverse events at All; Risky behaviour at <3- or >6-months; Employment at >6-months; Academic
	outcomes (literacy and numeracy) at <3- or >6-months; Emotional dysregulation at <3- or >6-months

Study	Sutherland 2012 ⁶⁰⁸
Study type	RCT (Patient randomised; Parallel)
Number of studies (number of participants)	(n=241)
Countries and setting	Conducted in USA; Setting: 8 sites in the US
Line of therapy	Unclear
Duration of study	Intervention time: 8 weeks
Method of assessment of guideline condition	Adequate method of assessment/diagnosis: DSM-IV-TR and AISRS
Stratum	Adult
Subgroup analysis within study	Not applicable
Inclusion criteria	Score of 24 or more on the AISRS scale, less than 15 on the Hamilton Anxiety Rating Scale, and less than 20 on the Montogmery Asberg Depression Rating Scale.
Exclusion criteria	(1) lifetime or current history of psychosis, bipolar, intellectual disability (2) current anxiety or depressive disorders (3) substance abuse of dependence within 3 months of screening or positive urine screen for drugs of abuse at screening (4) used atomoxetine, buspirone, or a monoamine oxidase inhibitor within 2 weeks prior to screening (5) seizure disorder, urinary retention, narrow-angle glaucoma, or cardiac conduction defects (6) general medical conditions considered clinically significant as judged by the investigator (7) poor metabolizers of cytochrome or used substances with psychoactive properties and potent cytochrome inducers or inhibitors.

Study	Sutherland 2012 ⁶⁰⁸
Recruitment/selection of patients	Study conducted from November 2004 to December 2005
Age, gender and ethnicity	Age - Range: 18 to 60 years. Gender (M:F): 59% male (no further details). Ethnicity: 80% White, 10% Hispanic, 7% African American, 3% other/mixed ethnicity (approximate percentages)
Further population details	1. ADHD subtype: Not applicable / Not stated / Unclear (Not specified). 2. Age: Adults 18-65 years) (Mean age = 37 years, 18-60 years). 3. At risk population: General population (General population). 4. Comorbidities: Not applicable / Not stated / Unclear (Most comorbidities excluded, others not reported). 5. Diagnostic method: DSM (DSM-IV-TR). 6. Line of treatment: Not applicable / Not stated / Unclear (Probably not first line). Exclusion criteria: use of atomoxetine, buspirone or a monoamine oxidase inhibitor 2 weeks prior to screening). 7. Severity: Not applicable / Not stated / Unclear (Mean scores AISRS = 36).
Extra comments	ADHD
Indirectness of population	No indirectness
Interventions	(n=97) Intervention 1: CNS stimulants - Atomoxetine. Atomoxetine started at 40 mg/day and increased to 80 mg/day (40 mg every morning and 40 mg every evening) after 2 weeks. After 4 weeks the dose could be increased to 100 mg/day (60 mg morning, 40 mg evening) based on tolerability and efficacy. Mean (SD) doses were 39.1(6.1) during weeks 1 and 2, 74.6(9.6) during weeks 3 and 4, and 89.7(21.6) during weeks 5-7. 1 week period after this in which the medication was tapered and discontinued. Duration 8 weeks. Concurrent medication/care: Not specified. Some psychoactive medication formed part of the exclusion criteria. Further details: 1. Dose: 2. Method of titration: (n=97) Intervention 2: Combination - See description. Atomoxetine started at 40mg/day and increased to 80mg/day (40mg every morning and 40mg every evening) after 2 weeks. After 4 weeks the dose could be increased to 100mg/day (60mg morning, 40mg evening) based on tolerability and efficacy. Buspirone was
	started at 15mg/day (7.5mg twice daily), increased to 30mg/day (15mg twice daily) after 1 week, and increased to 45mg/day (15mg 3 times daily) after 3 weeks. Mean (SD) doses of atomoxetine were 39.6(6.0) during weeks 1 and 2, 74.4(12.9) during weeks 3 and 4, and 90.7(20.9) during weeks 5-7. 1 week period after this in which the medication was tapered and discontinued. Duration 8 weeks. Concurrent medication/care: Not specified. Some psychoactive medication formed part of the exclusion criteria. Further details: 1. Dose: 2. Method of titration: (n=47) Intervention 3: No treatment - Placebo. Placebo. No further details. Duration 8 weeks. Concurrent medication/care: Not specified. Some psychoactive medication formed part of the exclusion criteria. Further details: 1. Dose: 2. Method of titration:
Funding	Study funded by industry (Pfizer Global Research)
	class, lands by madely (1 med Closel 1 tools on)

Study Sutherland 2012⁶⁰⁸

RESULTS (NUMBERS ANALYSED) AND RISK OF BIAS FOR COMPARISON: ATOMOXETINE versus PLACEBO

Protocol outcome 1: ADHD symptoms at <3- or >6-months

- Actual outcome for Adult: Adult ADHD Investigator Rating Scale total scores (LS mean difference, adj for baseline scores, study week, treatment group, week-by treatment interaction) at 8 weeks; Risk of bias: High; Indirectness of outcome: No indirectness
- Actual outcome for Adult: Adult ADHD Investigator Rating Scale inattentive subscale change scores (LS mean difference, adj for baseline scores, study week, treatment group, week-by treatment interaction) at 8 weeks; Risk of bias: High; Indirectness of outcome: No indirectness
- Actual outcome for Adult: Adult ADHD Investigator Rating Scale hyperactive/impulsive subscale change scores (LS mean difference, adj for baseline scores, study week, treatment group, week-by treatment interaction) at 8 weeks; Risk of bias: High; Indirectness of outcome: No indirectness
- Actual outcome for Adult: Brown Attention Deficit Disorder scale total change scores at 8 weeks; Group 1: mean -32.3 (SD 25.6); n=97, Group 2: mean -22.2 (SD 26.3); n=47; Brown ADD scale ? Top=High is poor outcome; Risk of bias: High; Indirectness of outcome: No indirectness
- Actual outcome for Adult: Drop out due to adverse events at 8 weeks; Group 1: 11/97, Group 2: 7/47; Risk of bias: High; Indirectness of outcome: No indirectness

RESULTS (NUMBERS ANALYSED) AND RISK OF BIAS FOR COMPARISON: ATOMOXETINE AND BUSPIRONE versus PLACEBO

- Actual outcome for Adult: Adult ADHD Investigator Rating Scale total change scores (LS mean difference, adj for baseline scores, study week, treatment group, week-by treatment interaction) at 8 weeks; Risk of bias: High; Indirectness of outcome: No indirectness
- Actual outcome for Adult: Adult ADHD Investigator Rating Scale inattentive subscale change scores (LS mean difference, adj for baseline scores, study week, treatment group, week-by treatment interaction) at 8 weeks; Risk of bias: High; Indirectness of outcome: No indirectness
- Actual outcome for Adult: Adult ADHD Investigator Rating Scale hyperactive/impulsive subscale change scores (LS mean difference, adj for baseline scores, study week, treatment group, week-by treatment interaction) at 8 weeks; Mean; Risk of bias: High; Indirectness of outcome: No indirectness
- Actual outcome for Adult: Brown Attention Deficit Disorder scale total change scores at 8 weeks; Group 1: mean -35.4 (SD 27.7); n=97, Group 2: mean 22.2 (SD 26.3); n=47; Brown ADD scale ? Top=Unclear; Risk of bias: High; Indirectness of outcome: No indirectness
- Actual outcome for Adult: Drop out due to adverse events at 8 weeks; Group 1: 15/97, Group 2: 7/47; Risk of bias: High; Indirectness of outcome: No indirectness

Protocol outcomes not reported by the study	Quality of life at <3- or >6-months; CGI at <3- or >6-months; Behavioural outcomes at <3- or >6-months; Serious adverse events at All; Dropped out due to adverse events at <3- or >6-months; Risky behaviour at <3- or >6-months; Employment at >6-months; Academic outcomes (literacy and numeracy) at <3- or >6-months; Emotional dysregulation at <3- or >6-months
Risk of bias details	High risk of attrition bias

RCT (randomised; Parallel) (n=245) Conducted in Japan; Setting: 41 study centres in Japan Unclear Intervention time: 8 weeks Adequate method of assessment/diagnosis: DSM-IV Overall Not applicable (1) CGI-S severity of 3+ (2) symptom score at least 1.5 SD above norm on ADHD-RS (3) normal intelligence on WISC-III. (1) Antipsychotics taken in the last 26 weeks (2) bipolar disorder (3) psychosis (4) history suicidal risk Outpatients. No further details Age - Range: 6 to 17 years. Gender (M:F): 209:36. Ethnicity: 100% Japanese
(n=245) Conducted in Japan; Setting: 41 study centres in Japan Unclear Intervention time: 8 weeks Adequate method of assessment/diagnosis: DSM-IV Overall Not applicable (1) CGI-S severity of 3+ (2) symptom score at least 1.5 SD above norm on ADHD-RS (3) normal intelligence on WISC-III. (1) Antipsychotics taken in the last 26 weeks (2) bipolar disorder (3) psychosis (4) history suicidal risk Outpatients. No further details Age - Range: 6 to 17 years. Gender (M:F): 209:36. Ethnicity: 100% Japanese
Unclear Intervention time: 8 weeks Adequate method of assessment/diagnosis: DSM-IV Overall Not applicable (1) CGI-S severity of 3+ (2) symptom score at least 1.5 SD above norm on ADHD-RS (3) normal intelligence on WISC-III. (1) Antipsychotics taken in the last 26 weeks (2) bipolar disorder (3) psychosis (4) history suicidal risk Outpatients. No further details Age - Range: 6 to 17 years. Gender (M:F): 209:36. Ethnicity: 100% Japanese
Intervention time: 8 weeks Adequate method of assessment/diagnosis: DSM-IV Overall Not applicable (1) CGI-S severity of 3+ (2) symptom score at least 1.5 SD above norm on ADHD-RS (3) normal intelligence on WISC-III. (1) Antipsychotics taken in the last 26 weeks (2) bipolar disorder (3) psychosis (4) history suicidal risk Outpatients. No further details Age - Range: 6 to 17 years. Gender (M:F): 209:36. Ethnicity: 100% Japanese
Adequate method of assessment/diagnosis: DSM-IV Overall Not applicable (1) CGI-S severity of 3+ (2) symptom score at least 1.5 SD above norm on ADHD-RS (3) normal intelligence on WISC-III. (1) Antipsychotics taken in the last 26 weeks (2) bipolar disorder (3) psychosis (4) history suicidal risk Outpatients. No further details Age - Range: 6 to 17 years. Gender (M:F): 209:36. Ethnicity: 100% Japanese
Overall Not applicable (1) CGI-S severity of 3+ (2) symptom score at least 1.5 SD above norm on ADHD-RS (3) normal intelligence on WISC-III. (1) Antipsychotics taken in the last 26 weeks (2) bipolar disorder (3) psychosis (4) history suicidal risk Outpatients. No further details Age - Range: 6 to 17 years. Gender (M:F): 209:36. Ethnicity: 100% Japanese
Not applicable (1) CGI-S severity of 3+ (2) symptom score at least 1.5 SD above norm on ADHD-RS (3) normal intelligence on WISC-III. (1) Antipsychotics taken in the last 26 weeks (2) bipolar disorder (3) psychosis (4) history suicidal risk Outpatients. No further details Age - Range: 6 to 17 years. Gender (M:F): 209:36. Ethnicity: 100% Japanese
(1) CGI-S severity of 3+ (2) symptom score at least 1.5 SD above norm on ADHD-RS (3) normal intelligence on WISC-III. (1) Antipsychotics taken in the last 26 weeks (2) bipolar disorder (3) psychosis (4) history suicidal risk Outpatients. No further details Age - Range: 6 to 17 years. Gender (M:F): 209:36. Ethnicity: 100% Japanese
on WISC-III. (1) Antipsychotics taken in the last 26 weeks (2) bipolar disorder (3) psychosis (4) history suicidal risk Outpatients. No further details Age - Range: 6 to 17 years. Gender (M:F): 209:36. Ethnicity: 100% Japanese
Outpatients. No further details Age - Range: 6 to 17 years. Gender (M:F): 209:36. Ethnicity: 100% Japanese
Age - Range: 6 to 17 years. Gender (M:F): 209:36. Ethnicity: 100% Japanese
1. ADHD subtype: All/mixed subtypes (61.2% inattentive, 4.5% hyperactive/impulsive, 34.2% combined). 2. Age: Mixed 3. At risk population: General population 4. Comorbidities: Not applicable / Not stated / Unclear 5. Diagnostic method: DSM 6. Line of treatment: Mixed line (including drug naive) (46% stimulant naive). 7. Severity: Not applicable / Not stated / Unclear (1.5 SDs above ADHD-RS norms for age and gender).
ADHD
No indirectness
(n=62) Intervention 1: CNS stimulants - Atomoxetine. 0.5mg/kg per day, at meals (before or after) in the morning and in the evening. No further details. Duration 8 weeks. Concurrent medication/care: 54.8% had previous stimulant exposure. Randomization stratified by prior use of psychostimulants, age and ADHD subtype Further details: 1. Dose: 2. Method of titration: (n=60) Intervention 2: CNS stimulants - Atomoxetine. 1.2mg/kg per day, at meals (before or after) in the morning and in the evening. Titrated with intermediate steps: 0.5mg/kg per day, followed by 0.8mg/kg per day for 1 week. No further details. Duration 8 weeks. Concurrent medication/care: 55% had previous stimulant exposure. Randomization stratified by prior use of psychostimulants, age and ADHD subtype
F (r

Study	Takahashi 2009 ⁶¹⁵
	(n=61) Intervention 3: CNS stimulants - Atomoxetine. 1.8mg/kg per day, at meals (before or after) in the morning and in the evening. 1.2mg/kg per day, at meals (before or after) in the morning and in the evening. Titrated with intermediate steps: 0.5mg/kg per day, followed by 0.8mg/kg per day for 1 week, followed by 1.2mg/kg per day for 1 week. Duration 8 weeks. Concurrent medication/care: 54.1% had previous stimulant exposure. Randomization stratified by prior use of psychostimulants, age and ADHD subtype. Further details: 1. Dose: 2. Method of titration: (n=62) Intervention 4: No treatment - Placebo. Placebo. Identical capsules. Duration 8 weeks. Concurrent medication/care: 51.6% had previous stimulant exposure. Randomization stratified by prior use of psychostimulants, age and ADHD subtype Further details: 1. Dose: 2. Method of titration:
Funding	Principal author funded by industry (Authors work for Eli Lilly and Company)

RESULTS (NUMBERS ANALYSED) AND RISK OF BIAS FOR COMPARISON: ATOMOXETINE 0.5MG versus PLACEBO

Protocol outcome 1: ADHD symptoms at <3- or >6-months

- Actual outcome: ADHD-RS-Parent Version hyperactive impulsive subscale scores translated and validated in Japanese, rated by teachers at 8 weeks; Risk of bias: Low; Indirectness of outcome: No indirectness
- Actual outcome: ADHD-RS-Parent Version Inattentive subscale translated and validated in Japanese, rated by teachers at 8 weeks; Risk of bias: Low; Indirectness of outcome: No indirectness
- Actual outcome: ADHD-RS-Parent Version Total Scores translated and validated in Japanese, rated by teachers at 8 weeks; Group 1: mean -9.6 (SD 9.1); n=62, Group 2: mean -8.1 (SD 7.1); n=61; ADHD-RS 0-54 Top=High is poor outcome; Risk of bias: Low; Indirectness of outcome: No indirectness

Protocol outcome 2: Dropped out due to adverse events at <3- or >6-months

- Actual outcome: Discontinuation due to adverse events at 8 weeks; Risk of bias: High; Indirectness of outcome: No indirectness

RESULTS (NUMBERS ANALYSED) AND RISK OF BIAS FOR COMPARISON: ATOMOXETINE 1.2MG versus PLACEBO

- Actual outcome: ADHD-RS-Parent Version hyperactive/impulsive subscale scores translated and validated in Japanese, rated by teachers at 8 weeks; Risk of bias: Low; Indirectness of outcome: No indirectness
- Actual outcome: ADHD-RS-Parent Version inattentive subscale scores translated and validated in Japanese, rated by teachers at 8 weeks; Risk of bias: Low; Indirectness of outcome: No indirectness
- Actual outcome: ADHD-RS-Parent Version Total Scores translated and validated in Japanese, rated by teachers at 8 weeks; Group 1: mean -10.8 (SD 6.8); n=58, Group 2: mean -8.1 (SD 7.1); n=61; ADHD-RS 0-27 Top=High is poor outcome; Risk of bias: Low; Indirectness of outcome: No indirectness

Study Takahashi 2009⁶¹⁵

Protocol outcome 2: Dropped out due to adverse events at <3- or >6-months

- Actual outcome: Discontinuation due to adverse events at 8 weeks; Risk of bias: Low; Indirectness of outcome: No indirectness

RESULTS (NUMBERS ANALYSED) AND RISK OF BIAS FOR COMPARISON: ATOMOXETINE 1.8MG versus PLACEBO

Protocol outcome 1: ADHD symptoms at <3- or >6-months

- Actual outcome: ADHD-RS-Parent Version Total Scores translated and validated in Japanese, rated by teachers at 8 weeks; Group 1: mean -11.6 (SD 8.8); n=60, Group 2: mean -8.1 (SD 7.1); n=61; ADHD-RS 0-54 Top=High is poor outcome; Risk of bias: Low; Indirectness of outcome: No indirectness Actual outcome: ADHD-RS-Parent Version Inattentive subscale translated and validated in Japanese, rated by teachers at 8 weeks; Group 1: mean -
- Actual outcome: ADHD-RS-Parent Version Inattentive subscale translated and validated in Japanese, rated by teachers at 8 weeks; Group 1: mean 6.8 (SD 5.8); n=60, Group 2: mean -4.7 (SD 4.7); n=61; ADHD-RS 0-27 Top=High is poor outcome; Risk of bias: Low; Indirectness of outcome: No indirectness
- Actual outcome: ADHD-RS-Parent Version Hyperactive/impulsive subscale translated and validated in Japanese, rated by teachers at 8 weeks; Group 1: mean -4.8 (SD 4.4); n=60, Group 2: mean -3.4 (SD 3.3); n=62; Risk of bias: High; Indirectness of outcome: No indirectness

Protocol outcome 2: Dropped out due to adverse events at <3- or >6-months

- Actual outcome: Discontinuation due to adverse events at 8 weeks; Risk of bias: High; Indirectness of outcome: No indirectness

Protocol outcomes not reported by the study	Quality of life at <3- or >6-months; CGI at <3- or >6-months; Behavioural outcomes at <3- or >6-months; Serious adverse events at All; Risky behaviour at <3- or >6-months; Employment at >6-months; Academic outcomes (literacy and numeracy) at <3- or >6-months; Emotional dysregulation at <3- or >6-months
Risk of bias details	All outcomes low risk of bias

Study	Takahashi 2014 ⁶¹⁶
Study type	RCT (Patient randomised; Parallel)
Number of studies (number of participants)	1 (n=284)
Countries and setting	Conducted in Japan; Setting: 39 sites across Japan
Line of therapy	Unclear
Duration of study	Intervention time: 8 weeks
Method of assessment of guideline condition	Adequate method of assessment/diagnosis: DSM-IV
Stratum	Adults (18 years and over)

Study	Takahashi 2014 ⁶¹⁶
Subgroup analysis within study	Not applicable
Inclusion criteria	Subjects aged 18-64 years, met the diagnosis of ADHD according to DSM-IV before the age of 7 years based on Conners' Adult ADHD diagnostic interview for DSM-IV Japanese version (CAADID). Participants were also required to have a DSM-IV score of 24 or more on the CAARS-O:IR screening version.
Exclusion criteria	Subjects excluded if they were a non-responder to methylphenidate and/or had a history of hypersensitivity or intolerance to MPH or had been treated with MPH or any other medications for ADHD within 4 weeks before the screening visit. Diagnosis of bipolar I disorder, schizophrenia, schizoaffective disorder, severe OCD, PDD, or suicidality. Patients with confirmed cancer or other serious illnesses were also excluded.
Recruitment/selection of patients	Subjects were recruited 22 February 2011 to 19 April 2012
Age, gender and ethnicity	Age - Range: 18-64. Gender (M:F): 139:145. Ethnicity: Not specified
Further population details	1. ADHD subtype: 55% inattentive, 64% combined, 1% hyperactive 2. Age: Not specified 3. At risk population: General population 4. Comorbidities: Not specified 5. Diagnostic method: DSM. 6. Line of treatment: Unclear line 7. Severity: Baseline CAARS-O:SV score of 31.75
Indirectness of population	No indirectness
Interventions	(n=143) Intervention 1: OROS Methylphenidate.4 week titration period, 4 week efficacy period. Started on 18mg/day on the first week and increased by increments of 18mg a week up to maximum dose of 72mg per day until an individually optimised dose was achieved. Duration 8 weeks. Concurrent medication/care: Not specified Further details: 1. Dose: Not applicable / Not stated / Unclear 2. Method of titration: Titrated to optimum dose (n=141) Intervention 2: No treatment - Placebo. Duration 8 weeks. Concurrent medication/care: Not specified Further details: 1. Dose: Not applicable / Not stated / Unclear 2. Method of titration: Not applicable / Not stated / Unclear
Funding	Janssen Pharmaceutical KK, Japan

RESULTS (NUMBERS ANALYSED) AND RISK OF BIAS FOR COMPARISON: OROS MPH versus PLACEBO

Protocol outcome 1: ADHD symptoms (observer rated) at <3- or >6-months

- Actual outcome for Adults (over 18 years): CAARS-O:SV total scores at 8 weeks; Group 1: mean -19.5 (SD 15.42); n=143, Group 2: mean -12.5 (SD 15.97); n=140; CAARS-O:SV 0-84 Top=High is poor outcome; Risk of bias: Low; Indirectness of outcome: No indirectness
- Actual outcome for Children (up to 18 years): CAARS-O:SV inattention scores at 8 weeks; Group 1: mean -8 (SD 6.26); n=143, Group 2: mean -5 (SD 5.93); n=140; Risk of bias: Low; Indirectness of outcome: No indirectness
- Actual outcome for Children (up to 18 years): CAARS-O:SV hyperactivity scores at 8 weeks; Group 1: mean -4.5 (SD 4.51); n=143, Group 2: mean -2.9

Study Takahashi 2014 616

(SD 4.84); n=140; Risk of bias: Low; Indirectness of outcome: No indirectness

Protocol outcome 2: ADHD symptoms (self rated) at <3- or >6-months

- Actual outcome for Adults (over 18 years): CAARS-S:SV total scores at 8 weeks; Group 1: mean -18 (SD 16.45); n=141, Group 2: mean -10.9 (SD 16.55); n=140; CAARS-O:SV 0-84 Top=High is poor outcome; Risk of bias: Low; Indirectness of outcome: No indirectness
- Actual outcome for Children (up to 18 years): CAARS-S:SV inattention scores at 8 weeks; Group 1: mean -6.5 (SD 6.35); n=141, Group 2: mean -3.4 (SD 5.99); n=140; Risk of bias: Low; Indirectness of outcome: No indirectness
- Actual outcome for Children (up to 18 years): CAARS-S:SV hyperactivity scores at 8 weeks Group 1: mean -4.2 (SD 4.73); n=141, Group 2: mean -3.2 (SD 5.02); n=140; Risk of bias: Low; Indirectness of outcome: No indirectness

Protocol outcome 2: Quality of life at <3- or >6-months

- Actual outcome for Adults (over 18 years): Q-LES-Q total scores at 8 weeks Group 1: mean 2.4 (SD 14); n=142, Group 2: mean 0.8 (SD 12.69); n=140; Q-LES-Q 16-80 Top=High is good outcome; Risk of bias: Low; Indirectness of outcome: No indirectness

Protocol outcome 3: Discontinued due to adverse events at <3- or >6-months

- Actual outcome for Adults (over 18 years): Drop out due to adverse events at 8 weeks; Group 1: 6/143, Group 2: 1/141; Risk of bias: Low; Indirectness of outcome: No indirectness

Protocol outcomes not reported by the study	Behavioural outcomes at <3- or >6-months; Serious adverse events at All;; Risky behaviour at <3- or >6-months; Employment at >6-months; Academic outcomes (literacy and numeracy) at <3- or >6-months; Emotional dysregulation at <3- or >6-months
Risk of bias details	Protocol outcome 1: Low risk of bias Protocol outcome 2: Low risk of bias Protocol outcome 3: Low risk of bias

Study	Taylor 2000 ⁶²⁰
Study type	RCT (Patient randomised; Crossover: 4 days)
Number of studies (number of participants)	1 (n=22)
Countries and setting	Conducted in USA; Setting: Not reported

Study	Taylor 2000 ⁶²⁰
Line of therapy	Mixed line
Duration of study	Intervention time: 7 weeks
Method of assessment of guideline condition	Adequate method of assessment/diagnosis: A neurological exam; clinical, developmental and childhood histories; and a semi-structured interview
Stratum	Adult
Subgroup analysis within study	Not applicable
Inclusion criteria	Subjects had to 1. Meet full DSM-IV criteria for the disorder by the age of 7 years as well as currently, 2. Describe a chronic course of ADHD symptoms, 3. Endorse at least a moderate level of impairment from the symptoms, and 4. Provide corroborating history of the disorder from at least one parent or older sibling.
Exclusion criteria	Narcolepsy and conditions associated with altered cognitive abilities including schizophrenia, Tourette's disorder, and diagnosable neurologic conditions. Medical conditions likely to affect mood and cognition, such as metabolic disorders, mental retardation, untreated endocrine disorders, and pregnancy, precluded entry into the study. Subjects using any cannabis, cocaine, heroin or non-prescription amphetamines within 6 months of beginning drug trials were excluded. Subjects taking tricyclic antidepressants, venlafaxine, or bupropion within 3 months starting the study or prescription stimulants within 2 weeks prior to the beginning of the study were not included because of the efficacy of these drugs for ADHD symptoms would make interpretation of the results more difficult.
Recruitment/selection of patients	Health providers informed them of the study and gave them information on how to contact the clinic if they expressed interest
Age, gender and ethnicity	Age - Range: 18-59. Gender (M:F): 13:9. Ethnicity: Not reported
Further population details	1. ADHD subtype: All/mixed subtypes (Inattentive (11), Combined (9), Hyperactive (2)). 2. Age: Adults 18-65 years) 3. At risk population: General population 4. Comorbidities: Mixed (Depression (10), General anxiety disorder (3), Alcohol dependence (3)). 5. Diagnostic method: DSM 6. Line of treatment: Mixed line (including drug naive) 7. Severity: Not applicable / Not stated / Unclear
Indirectness of population	No indirectness
Interventions	(n=22) Intervention 1: CNS stimulants - Dexamfetamine. Patients were given 5mg of dexamfetamine; each drug phase began with one capsule twice daily and was increased by an addition capsule twice daily every 1 to 2 days as tolerated up to four capsules per dose (a maximum of 8 capsules daily). Duration 2 weeks. Concurrent medication/care: No details given Further details: 1. Dose: Not applicable / Not stated / Unclear 2. Method of titration: Titrated to optimum dose
	(n=22) Intervention 2: CNS stimulants - Modafinil. Patients were given 50 mg of modafinil, each drug phase began with one capsule twice daily and was increased by an addition capsule twice daily every 1 to 2 days

Study	Taylor 2000 ⁶²⁰
	as tolerated up to four capsules per dose (a maximum of 8 capsules daily). Duration 2 weeks. Concurrent medication/care: No details given Further details: 1. Dose: Not applicable / Not stated / Unclear 2. Method of titration: Titrated to optimum dose (n=22) Intervention 3: No treatment - Placebo. Patients were given lactose; each drug phase began with one capsule twice daily and was increased by an addition capsule twice daily every 1 to 2 days as tolerated up to four capsules per dose (a maximum of 8 capsules daily). Duration 2 weeks. Concurrent medication/care: No details given Further details: 1. Dose: Not applicable / Not stated / Unclear 2. Method of titration: Not applicable / Not stated / Unclear
Funding	Funding not stated

RESULTS (NUMBERS ANALYSED) AND RISK OF BIAS FOR COMPARISON: DEXAMFETAMINE versus PLACEBO

Protocol outcome 1: ADHD symptoms at <3- or >6-months

- Actual outcome for Adult: DSM-IV ADHD scale at 2 weeks; Group 1: mean 20 (SD 11.3); n=21, Risk of bias: Low; Indirectness of outcome: No indirectness
- Actual outcome for Adult: DSM-IV ADHD Inattention subscale at 2 weeks; Group 1: mean 11 (SD 6.7); n=21, Risk of bias: Low; Indirectness of outcome: No indirectness
- Actual outcome for Adult: DSM-IV ADHD Hyperactivity subscale at 2 weeks; Group 1: mean 9 (SD 5.4); n=21, Risk of bias: Low; Indirectness of outcome: No indirectness

RESULTS (NUMBERS ANALYSED) AND RISK OF BIAS FOR COMPARISON: MODAFANIL versus DEXAMFETAMINE

Protocol outcome 1: ADHD symptoms at <3- or >6-months

- Actual outcome for Adult: DSM-IV ADHD scale at 2 weeks; Group 1: mean 18.3 (SD 11.2); n=21, Risk of bias: Low; Indirectness of outcome: No indirectness
- Actual outcome for Adult: DSM-IV ADHD Inattention subscale at 2 weeks; Group 1: mean 10.5 (SD 5.3); n=21, Risk of bias: Low; Indirectness of outcome: No indirectness
- Actual outcome for Adult: DSM-IV ADHD Hyperactivity subscale at 2 weeks; Group 1: mean 7.3 (SD 6.4); n=21, Group 2: mean 12.2 (SD 6.8); n=21; Risk of bias: Low; Indirectness of outcome: No indirectness

RESULTS (NUMBERS ANALYSED) AND RISK OF BIAS FOR COMPARISON: MODAFANIL versus PLACEBO

Study	Taylor 2000 ⁶²⁰
 - Actual outcome for Adult: DSM-IV ADHD scale at 2 weeks; Group 1: mean 18.3 (SD 11.2); n=21, Risk of bias: Low; Indirectness of outcome indirectness - Actual outcome for Adult: DSM-IV ADHD Inattention subscale at 2 weeks; Group 1: mean 10.5 (SD 5.3); n=21, Risk of bias: Low; Indirectness outcome: No indirectness - Actual outcome for Adult: DSM-IV ADHD Hyperactivity subscale at 2 weeks; Group 1: mean 7.3 (SD 6.4); n=21, Risk of bias: Low; Indirectnesoutcome: No indirectness 	
Protocol outcomes not reported by the study	Quality of life at <3- or >6-months; CGI at <3- or >6-months; Behavioural outcomes at <3- or >6-months; Serious adverse events at All; Dropped out due to adverse events at <3- or >6-months; Risky behaviour at <3- or >6-months; Employment at >6-months; Academic outcomes (literacy and numeracy) at <3- or >6-months; Emotional dysregulation at <3- or >6-months
Risk of bias details	Low risk of bias

Study	Taylor 2001 ⁶²¹
Study type	RCT (Patient randomised; Crossover: 4 days)
Number of studies (number of participants)	1 (n=17)
Countries and setting	Conducted in USA; Setting: Not reported
Line of therapy	Mixed line
Duration of study	Intervention time: 6 weeks
Method of assessment of guideline condition	Adequate method of assessment/diagnosis: DSM-IV
Stratum	Adult
Subgroup analysis within study	Not applicable
Inclusion criteria	Subjects had to meet DSM-IV criteria for the disorder from 7 years old on with a corroborating history from at least one relative
Exclusion criteria	Conditions already associated with frontostriatal pathology, including organic brain disorders, schizophrenia, and Tourette disorder. Medical conditions likely to affect mood or cognition, such as metabolic disorders, central nervous system conditions, mental retardation, untreated endocrine disorders, and pregnancy precluded entry into the study. Subjects using substances such as cannabis, amphetamines, cocaine, and heroin within 6 months of beginning drug trials were excluded. Subjects taking tricyclics, venlafaxine, or bupropion within 3 months, or stimulants within 2 weeks, before the beginning of the study were not included because the efficacy of these drugs for ADHD symptoms would make the interpretation of the results more

Study	Taylor 2001 ⁶²¹
	difficult.
Recruitment/selection of patients	Not reported
Age, gender and ethnicity	Age - Mean (SD): 41.2 (11.4). Gender (M:F): 7:10. Ethnicity: No details
Further population details	1. ADHD subtype: All/mixed subtypes 2. Age: Adults 18-65 years) 3. At risk population: General population 4. Comorbidities: Not applicable / Not stated / Unclear 5. Diagnostic method: DSM 6. Line of treatment: Not applicable / Not stated / Unclear 7. Severity: Not applicable / Not stated / Unclear
Indirectness of population	No indirectness
Interventions	(n=17) Intervention 1: CNS stimulants - Dexamfetamine. Patients received 2.5mg of guanfacine, the dosing schedule began with one capsule and was increased by an additional capsule every day to 2 days, as tolerated up to 20 mg. Duration 2 weeks. Concurrent medication/care: No concomitant medication was permitted Further details: 1. Dose: Not applicable / Not stated / Unclear 2. Method of titration: Titrated to optimum dose (n=17) Intervention 2: Guanfacine. Patients received 0.25 mg of guanfacine, the dosing schedule began with one capsule and was increased by an additional capsule every day to 2 days, as tolerated up to 2 mg. Duration 2 weeks. Concurrent medication/care: No concomitant medication was permitted Further details: 1. Dose: Not applicable / Not stated / Unclear 2. Method of titration: Titrated to optimum dose (n=17) Intervention 3: No treatment - Placebo. Placebo capsules contained lactose. Duration 2 weeks. Concurrent medication/care: No concomitant medication was permitted Further details: 1. Dose: Not applicable / Not stated / Unclear 2. Method of titration: Not applicable / Not stated / Unclear
Funding	Funding not stated

RESULTS (NUMBERS ANALYSED) AND RISK OF BIAS FOR COMPARISON: DEXAMFETAMINE versus GUANFACINE

- Actual outcome for Adult: ADHD DSM-IV total score at 2 weeks; Group 1: mean 24.2 (SD 12); n=17, Risk of bias: Low; Indirectness of outcome: No indirectness
- Actual outcome for Adult: ADHD DSM-IV hyperactivity subscale at 2 weeks; Group 1: mean 10.2 (SD 6.4); n=17, Risk of bias: Low; Indirectness of outcome: No indirectness
- Actual outcome for Adult: ADHD DSM-IV inattentive subscale at 2 weeks; Group 1: mean 14 (SD 6.1); n=17, Risk of bias: Low; Indirectness of outcome: No indirectness

0

Study Taylor 2001⁶²¹

RESULTS (NUMBERS ANALYSED) AND RISK OF BIAS FOR COMPARISON: DEXAMFETAMINE versus PLACEBO

Protocol outcome 1: ADHD symptoms at <3- or >6-months

- Actual outcome for Adult: ADHD DSM-IV total score at 2 weeks; Group 1: mean 24.2 (SD 12); n=17, Group 2: mean 30.4 (SD 10.6); n=17; Risk of bias: Low; Indirectness of outcome: No indirectness
- Actual outcome for Adult: ADHD DSM-IV hyperactivity subscale at 2 weeks; Group 1: mean 10.2 (SD 6.4); n=17, Risk of bias: Low; Indirectness of outcome: No indirectness
- Actual outcome for Adult: ADHD DSM-IV inattentive subscale at 2 weeks; Group 1: mean 14 (SD 6.1); n=17, Group 2: mean 17.2 (SD 5.2); n=17; Risk of bias: Low; Indirectness of outcome: No indirectness

RESULTS (NUMBERS ANALYSED) AND RISK OF BIAS FOR COMPARISON: GUANFACINE versus PLACEBO

- Actual outcome for Adult: ADHD DSM-IV total score at 2 weeks; Group 1: mean 22.3 (SD 8.2); n=17, Risk of bias: Low; Indirectness of outcome: No indirectness
- Actual outcome for Adult: ADHD DSM-IV hyperactivity subscale at 2 weeks; Group 1: mean 9.5 (SD 5); n=17, Risk of bias: Low; Indirectness of outcome: No indirectness
- Actual outcome for Adult: ADHD DSM-IV inattentive subscale at 2 weeks; Group 1: mean 12.8 (SD 4.1); n=17, Risk of bias: Low; Indirectness of outcome: No indirectness

Protocol outcomes not reported by the study	Quality of life at <3- or >6-months; CGI at <3- or >6-months; Behavioural outcomes at <3- or >6-months; Serious adverse events at All; Dropped out due to adverse events at <3- or >6-months; Risky behaviour at <3- or >6-months; Employment at >6-months; Academic outcomes (literacy and numeracy) at <3- or >6-months; Emotional dysregulation at <3- or >6-months
Risk of bias details	Low risk of bias

Study	Tenenbaum 2002 ⁶²⁵
Study type	RCT (Patient randomised; Crossover: 1 week)
Number of studies (number of participants)	1 (n=24)
Countries and setting	Conducted in USA; Setting: The Attention Deficit Center, St Louis
Line of therapy	Unclear
Duration of study	Intervention time: 3 weeks
Method of assessment of guideline	Adequate method of assessment/diagnosis: DSM-IV as operationalised by clinical interview and standard

Study	Tenenbaum 2002 ⁶²⁵
condition	rating scales
Stratum	Adult
Subgroup analysis within study	Not applicable
Inclusion criteria	Not reported
Exclusion criteria	Any clinically significant medical conditions such as heart condition, untreated thyroid condition, or tic disorder. Participants with active substance or alcohol abuse/dependence in the six months preceding the study were also excluded. Pregnant or nursing females were excluded on the basis of self-report. Other criteria included neurological trauma or disorder (e.g. concussion, epilepsy), chronic diseases, poor physical health, and poor vision (unless corrected). Individuals who were taking psychoactive medication (including methylphenidate) were excluded from the study unless they discontinued such medications under the supervision of their prescribing physician for the duration of the study.
Recruitment/selection of patients	Subjects were recruited via newspaper advertisements, outpatient therapy practices, support groups and posted notices
Age, gender and ethnicity	Age - Range: 24-53. Gender (M:F): 11:13. Ethnicity: Caucasian (100%)
Further population details	1. ADHD subtype: Combined 2. Age: Adults 18-65 years) (24-53). 3. At risk population: General population 4. Comorbidities: Not applicable / Not stated / Unclear 5. Diagnostic method: DSM (DSM-IV as operationalised by clinical interview and standard rating scales). 6. Line of treatment: Not applicable / Not stated / Unclear 7. Severity: Not applicable / Not stated / Unclear
Indirectness of population	Serious indirectness: Unclear line of therapy
Interventions	(n=24) Intervention 1: CNS stimulants - Methylphenidate (including modified-release preparations) . On treatment days 1 and 2, MPH was given as 5mg in the morning and at lunch; placebo was given at 4pm and in the evening. On days 3 and 4, 5mg was given in the morning, at lunch and at 4pm; placebo was given in the evening. On days 5-7 10mg was given in the morning and at lunch, 5mg was given at 4pm and placebo given in the evening. On days 8-10, 10mg was given in the morning, at lunch and 4pm whilst placebo was given in the evening. On days 11-13, 15mg was given in the morning and at lunch, 10mg was given at 4pm and placebo in the evening. On days 14-21, 15mg was given three times a day and placebo in the evening. Duration 3 weeks. Concurrent medication/care: Patients were advised to discontinue any psychoactive medication they were previously taking during the study period Further details: 1. Dose: Not applicable / Not stated / Unclear 2. Method of titration: Mixed (Titrated to fixed dose).
	(n=24) Intervention 2: No treatment - Placebo. Placebo was administered four times a day. Duration 3 weeks. Concurrent medication/care: Patients were advised to discontinue any psychoactive medication they were previously taking during the study period

Study	Tenenbaum 2002 ⁶²⁵
	Further details: 1. Dose: Not applicable / Not stated / Unclear 2. Method of titration: Not applicable / Not stated / Unclear
Funding	Study funded by industry (Funded by Henkel Corporation)
PREPARATIONS) versus PLACEBO Protocol outcome 1: ADHD symptoms at <	RISK OF BIAS FOR COMPARISON: METHYLPHENIDATE (INCLUDING MODIFIED-RELEASE 3- or >6-months 9 Rating Scale at 3 weeks; Group 1: mean 2.08 (SD 2.6); n=24, Risk of bias: High; Indirectness of outcome:
Protocol outcomes not reported by the study	Quality of life at <3- or >6-months; CGI at <3- or >6-months; Behavioural outcomes at <3- or >6-months; Serious adverse events at All; Dropped out due to adverse events at <3- or >6-months; Risky behaviour at <3- or >6-months; Employment at >6-months; Academic outcomes (literacy and numeracy) at <3- or >6-months; Emotional dysregulation at <3- or >6-months
Risk of bias details	High risk of attrition bias

Study	Tramontina 2009 ⁶³¹
Study type	RCT (Patient randomised; Parallel)
Number of studies (number of participants)	1 (n=43)
Countries and setting	Conducted in Brazil; Setting: hospital de Clinicas de Porto Alegre, Rio Grande do Sul, Brazil
Line of therapy	Unclear
Duration of study	Intervention + follow up: 6 week
Method of assessment of guideline condition	Adequate method of assessment/diagnosis: DSM-IV-TR
Stratum	Children (up to 18 years): children
Subgroup analysis within study	Not applicable
Inclusion criteria	Age 8-17 years, DSM IV Bipolar 1 or 2 disorder comorbid with DSM-IV ADHD, clear reports of ADHD symptom onset preceding any mood symptomatology and acutely manic or mixed state defined as Young Mania Rating Scale score >20 at baseline

Ctudy	Tramontina 2009 ⁶³¹
Study Exclusion criteria	Estimated IQ lower than 7- assessed using the Wechsler Intelligence Scale for Children by a trained psychologist, use of any medication 4 weeks prior to entering the study, diagnosis of pervasive developmental disorder, schizophrenia, or substance abuse or dependence, severe suicide/homicide risk contraindicating outpatient treatment, previous use of aripiprazole, any other acute or chronic disease that might interfere with the study and pregnancy.
Recruitment/selection of patients	Recruitment was performed in the community through press releases. Initial assessment involved telephone interview conducted by a child psychiatrist for identification of eligible candidates. After primary care givers had endorsed symptoms of bipolar disorder and ADHD according to DSM-IV, children, adolescent and their parents underwent a further 3 stage confirmatory process involving further evaluation
Age, gender and ethnicity	Age - Range: 8-17 years. Gender (M:F): 20/23. Ethnicity: 90.7% white, 9.30% other
Further population details	1. ADHD subtype: All/mixed subtypes (79% of patients were of combined subtype of ADHD and 21% of either inattentive or hyperactive/impulsive subtype). 2. Age: Mixed (8-17 years). 3. At risk population: Not applicable / Not stated / Unclear (Not reported). 4. Comorbidities: Mixed (100% of participants were diagnosed with bipolar disorder. 37% of patients had comorbid psychosis symptoms, 48.8% had anxiety disorders and 81.4% had comorbid disruptive behavioural disorders). 5. Diagnostic method: DSM (DSM-IV). 6. Line of treatment: Not applicable / Not stated / Unclear (Unclear line of treatment; response not an exclusion criteria). 7. Severity: Not applicable / Not stated / Unclear (Mean SNAP-IV score = 2.21 (intervention) and 2.02 (control); scale = 0-3)).
Indirectness of population	Serious indirectness: Unclear line
Interventions	(n=18) Intervention 1: Antipsychotics - Aripiprazole. Patients initially received a weekly supply of aripiprazole based on their weight. Subjects weighing more than 50 kg received a 5 mg starting dose, while those weighing less received 2 mg dose. Patients were assessed weekly for 6 weeks and doses were increased 5mg/weekly according to clinical response and onset of adverse events until a maximum dose of 20 mg/d was reached. Duration 6 weeks. Concurrent medication/care: No concomitant treatment was allowed during study Further details: 1. Dose: Not applicable / Not stated / Unclear (Mean final dose = 13.61mg (SD = 5.37; range = 5-20mg)). 2. Method of titration: Titrated to optimum dose (Titrated to optimum dose based on response and side effects). (n=25) Intervention 2: No treatment - Placebo. Matching placebo to active treatment. Duration 6 weeks.
	Concurrent medication/care: No concomitant treatment allowed Further details: 1. Dose: 2. Method of titration:
Funding	Equipment / drugs provided by industry (part funded by Bristol-Myers Squib)

	Study	Tramontina 2009 ⁶³¹
	RESULTS (NUMBERS ANALYSED) AND R	ISK OF BIAS FOR COMPARISON: ARIPIPRAZOLE versus PLACEBO
Protocol outcome 1: ADHD symptoms at <3- or >6-months - Actual outcome for Children (up to 18 years): Swanson, Nolan and Pelham Scale-version IV (SNAP-IV); adjusted for baseline SNAP-IV score and type ADHD at 6 weeks; Group 1: mean 0.79 (SD 0.87092); n=17, Group 2: mean 0.55 (SD 0.87082); n=24; Risk of bias: Very High; Indirectness of outcome indirectness - Actual outcome for Children (up to 18 years): CGI-Severity at 6 weeks; Group 1: mean 2.05 (SD 0.60872); n=17, Group 2: mean 1.64 (SD 0.60872) n=24; Risk of bias: Very high; Indirectness of outcome: No indirectness		s): Swanson, Nolan and Pelham Scale-version IV (SNAP-IV); adjusted for baseline SNAP-IV score and type of 0.87092); n=17, Group 2: mean 0.55 (SD 0.87082); n=24; Risk of bias: Very High; Indirectness of outcome: s): CGI-Severity at 6 weeks; Group 1: mean 2.05 (SD 0.60872); n=17, Group 2: mean 1.64 (SD 0.60872);
	Protocol outcomes not reported by the study	Quality of life at <3- or >6-months; CGI at <3- or >6-months; Behavioural outcomes at <3- or >6-months; Serious adverse events at All; Dropped out due to adverse events at <3- or >6-months; Risky behaviour at <3- or >6-months; Employment at >6-months; Academic outcomes (literacy and numeracy) at <3- or >6-months; Emotional dysregulation at <3- or >6-months
	Risk of bias details	All outcomes: very high risk of bias due to (1) selection bias (differences at baseline in sex, race and bipolar disorder type) and (2) outcome reporting bias; standard deviation was not reported and was estimated.

Study	Van der Heijden 2007 ⁶³⁹
Study type	RCT (Patient randomised; Parallel)
Number of studies (number of participants)	1 (n=107)
Countries and setting	Conducted in Netherlands; Setting: Outpatient clinics at the Gelderse Vallei General Hospital and Kempenhaeghe by seven Dutch community mental health institutions and three paediatric hospital departments
Line of therapy	Unclear
Duration of study	Intervention + follow up: 4 week
Method of assessment of guideline condition	Adequate method of assessment/diagnosis: DSM-IV criteria assessed using structured interview
Stratum	Children (up to 18 years): Children
Subgroup analysis within study	Not applicable
Inclusion criteria	Children aged between 6-12 years, diagnosis of ADHD and chronic sleep-onset insomnia (SOI) as well as written informed consent from parents

Study	Van der Heijden 2007 ⁶³⁹
Exclusion criteria	Total IQ<8-, pervasive developmental disorder, chronic pain, known disturbed hepatic or renal function, epilepsy, earlier use of melatonin and use of stimulants, neuroleptics, clonidine, antidepressants, hypnotics or beta blockers within 4 weeks before enrolment
Recruitment/selection of patients	Children with possible ADHD were referred for participation to outpatient clinics for sleep-wake disorders of the Gelderse Vallei General Hospital and Kempenhaeghe by seven Dutch community mental health institutions and three paediatric hospital departments. 20 children were also recruited through advertisements in magazines, newspapers or via the Dutch ADHD patient support Centre.
Age, gender and ethnicity	Age - Range: 6-12 years. Melatonin Group- mean (SD)=9.1(2.3) and Placebo -mean (SD)=9.3 (1.8). Gender (M:F): 78/27. Ethnicity: Not reported
Further population details	1. ADHD subtype: All/mixed subtypes (73% of patients were of combined subtype of ADHD, 21% of patients were of the inattentive subtype and 3.8% were of the hyperactive/impulsive subtype). 2. Age: Children (6-12 years) (Children 6-12 years). 3. At risk population: Not applicable / Not stated / Unclear (Not stated). 4. Comorbidities: Mixed (All children had chronic sleep-onset insomnia. Approximately 63% of children had a psychiatric comorbidity including disruptive behavioural disorder, anxiety disorder and depressive disorder). 5. Diagnostic method: DSM (DSM-IV). 6. Line of treatment: Not applicable / Not stated / Unclear (Unclear line. Response not an exclusion criteria.). 7. Severity: Not applicable / Not stated / Unclear (Not reported).
Indirectness of population	No indirectness
Interventions	 (n=54) Intervention 1: Melatonin. 3 mg of Melatonin when body weight <40 kg (n=44), 6 mg when body weight was > 40 kg (n=9) in fast-release tablets at 7 pm. Duration 4 weeks. Concurrent medication/care: Not reported Further details: 1. Dose: 2. Method of titration: (n=53) Intervention 2: No treatment - Placebo. Identical appearing tablets as active treatment at 7 pm. Duration 4 weeks. Concurrent medication/care: None reported Further details: 1. Dose: 2. Method of titration:
	i dittiel details. 1. Dose. 2. Metriod di titration.
Funding	Academic or government funding (Maarteb Kapelle Foundation and Foundation De Drie Lichten)

RESULTS (NUMBERS ANALYSED) AND RISK OF BIAS FOR COMPARISON: MELATONIN GROUP versus PLACEBO GROUO

Protocol outcome 1: Quality of life at <3- or >6-months

- Actual outcome for Children (up to 18 years): TNO-AZL Questionnaire for Children's Health Related Quality of Life, Parent form (TACQOL-P) at 4 weeks; Group 1: mean 179.1 (SD 21.8); n=53, Group 2: mean 176.9 (SD 22.5); n=52; Risk of bias: Low; Indirectness of outcome: No indirectness

Protocol outcome 2: Behavioural outcomes at <3- or >6-months

Study	Van der Heijden 2007 ⁶³⁹
- Actual outcome for Children (up to 18 years): Child Behaviour Check List (CBCL) at 4 weeks; Group 1: mean 55.1 (SD 18.4); n=53, Group 2: mean 45.3 (SD 25.7); n=52; Risk of bias: Low; Indirectness of outcome: No indirectness - Actual outcome for Children (up to 18 years): Teacher's report form (TRF) at 4 weeks; Group 1: mean 42.1 (SD 19.1); n=53, Group 2: mean 48.1 (SD 25); n=52; Risk of bias: Low; Indirectness of outcome: No indirectness Protocol outcome 3: Dropped out due to adverse events at <3- or >6-months - Actual outcome for Children (up to 18 years): Discontinuation due to adverse events at 4 weeks; Group 1: 0/53, Group 2: 0/52; Risk of bias: Low; Indirectness of outcome: No indirectness	
Protocol outcomes not reported by the study	CGI at <3- or >6-months; ADHD symptoms at <3- or >6-months; Serious adverse events at All; Risky behaviour at <3- or >6-months; Employment at >6-months; Academic outcomes (literacy and numeracy) at <3- or >6-months; Emotional dysregulation at <3- or >6-months
Risk of bias details	Low risk of bias

Study	Wang 2007 ⁶⁴⁷
Study type	RCT (Patient randomised; Parallel)
Number of studies (number of participants)	1 (n=330)
Countries and setting	Conducted in China, Mexico, South Korea; Setting: Not stated
Line of therapy	Mixed line
Duration of study	Intervention time: 8 weeks
Method of assessment of guideline condition	Adequate method of assessment/diagnosis: Clinical interview and K-SADS-PL
Stratum	Children (up to 18 years)
Subgroup analysis within study	Not applicable
Inclusion criteria	Children and adolescents aged 6-16, weighing between 20 and 60 kg who met DSM-IV criteria for ADHD, with a score of ≥25 for boys or ≥22 for girls, or >12 for a specific subtype, on the ADHDRS-IV Parent:Inv as well as a CGI-S score of ≥4
Exclusion criteria	Any history of bipolar, psychotic or pervasive developmental disorders; suicidal risk; or ongoing use of psychoactive medications other than the study drug. Patients with motor tics, a diagnosis or family history of Tourette's syndrome or those who met DSM-IV criteria for anxiety disorder
Recruitment/selection of patients	Not reported

Study	Wang 2007 ⁶⁴⁷
Age, gender and ethnicity	Age - Range: 6-16. Gender (M:F): 270:60. Ethnicity:
Further population details	1. ADHD subtype: All/mixed subtypes 2. Age: Mixed (6-16). 3. At risk population: General population 4. Comorbidities: Not applicable / Not stated / Unclear 5. Diagnostic method: DSM 6. Line of treatment: Mixed line (including drug naive) 7. Severity: Not applicable / Not stated / Unclear
Indirectness of population	No indirectness
Interventions	(n=164) Intervention 1: CNS stimulants - Atomoxetine. Therapy began at 0.8mg/kg/day administered once daily in the morning which was titrated to 1.2mg/kg/day on day 5, and could be either maintained or titrated upward or downward within the final range of 0.8-1.8mg/kg/day. Duration 8 weeks. Concurrent medication/care: Not reported Further details: 1. Dose: Not applicable / Not stated / Unclear 2. Method of titration: Titrated to optimum dose (n=166) Intervention 2: CNS stimulants - Methylphenidate (including modified-release preparations). Therapy began at 0.2mg/kg/day administered twice daily, which was titrated to 0.4mg/kg/day on day 5 and could be maintained or titrated upwards or downward within the final range of 0.2-0.6mg/kg/day. Duration 8 weeks. Concurrent medication/care: Not reported Further details: 1. Dose: Not applicable / Not stated / Unclear 2. Method of titration: Titrated to optimum dose
Funding	Funding not stated

RESULTS (NUMBERS ANALYSED) AND RISK OF BIAS FOR COMPARISON: ATOMOXETINE versus METHYLPHENIDATE (INCLUDING MODIFIED-RELEASE PREPARATIONS)

Protocol outcome 1: ADHD symptoms at <3- or >6-months

- Actual outcome for Children (up to 18 years): ADHDRS-IV Hyperactivity subscale at 8 weeks; Group 1: mean -9.7 (SD 5.8); n=162, Group 2: mean -9.5 (SD 5.5); n=164; ADHD-RS 0-27 Top=High is poor outcome; Risk of bias: High; Indirectness of outcome: No indirectness
- Actual outcome for Children (up to 18 years): ADHDRS-IV Inattention subscale at 8 weeks; Group 1: mean -11.3 (SD 5.7); n=162, Group 2: mean -12 (SD 5.4); n=164; ADHD-RS 0-27 Top=High is poor outcome; Risk of bias: High; Indirectness of outcome: No indirectness
- Actual outcome for Children (up to 18 years): ADHDRS-IV Total score at 8 weeks; Group 1: mean -21.1 (SD 10.3); n=162, Group 2: mean -21.6 (SD 9.6); n=164; ADHD-RS 0-54 Top=High is poor outcome; Risk of bias: High; Indirectness of outcome: No indirectness

Protocol outcome 2: Behavioural outcomes at <3- or >6-months

- Actual outcome for Children (up to 18 years): CPRS Oppositional subscale at 8 weeks; Group 1: mean -3 (SD 3.9); n=162, Risk of bias: High; Indirectness of outcome: No indirectness

Protocol outcome 3: Dropped out due to adverse events at <3- or >6-months

Study	Wang 2007 ⁶⁴⁷	
- Actual outcome for Children (up to 18 years): Discontinuation due to adverse events at 8 weeks; Group 1: 18/164, Group 2: 6/166; Risk of bias: Low; Indirectness of outcome: No indirectness		
Protocol outcomes not reported by the study	Quality of life at <3- or >6-months; CGI at <3- or >6-months; Serious adverse events at All; Risky behaviour at <3- or >6-months; Employment at >6-months; Academic outcomes (literacy and numeracy) at <3- or >6-months; Emotional dysregulation at <3- or >6-months	
Risk of bias details	Protocol outcome 1-2: High risk of bias Protocol outcome 3: Low risk of bias	

Study	Weiss 2005 ⁶⁶³
Study type	RCT (Site randomised; Parallel)
Number of studies (number of participants)	1 (n=153)
Countries and setting	Conducted in Canada, Puerto Rico, USA; Setting: Eight investigative sites in the United States, two in Canada and one site in Puerto Rico
Line of therapy	Unclear
Duration of study	Intervention time: 7 weeks
Method of assessment of guideline condition	Adequate method of assessment/diagnosis: Subjects were evaluated by clinical assessment and confirmed using a structured parent interview/
Stratum	Children (up to 18 years)
Subgroup analysis within study	Not applicable
Inclusion criteria	Children aged 8-12 years with ADHD as defined by DSM-IV were eligible to participate. Diagnostic criteria were evaluated by clinic assessment and confirmed using a structured parent interview, the behavioural module of the Schedule for Affective Disorders and Schizophrenia for School-age Children-Present and Lifetime Version. ADHD symptoms had to be at least 1 SD above age and sex norms on the ADHD-RS-IV-Teacher version: Investigation administered and scored. Patients were also required to have a mean Conners Parent Rating Scale ADHD Index score at least 1.5 SDs above age and sex norms.
Exclusion criteria	Unavailability of a primary teacher willing to keep telephone appointments and to provide ratings and reports as part of the study, evidence of a significant intellectual deficit, serious medical illness, or use of other psychotropic medication.
Recruitment/selection of patients	Community advertisements were used to aid in patient recruitment
Age, gender and ethnicity	Age - Range: 8-12 years. Gender (M:F): 123/30. Ethnicity:

Study	Weiss 2005 ⁶⁶³
Further population details	1. ADHD subtype: All/mixed subtypes (Hyperactive/impulsive 0.7%, Inattentive 26.8%, 72.5%). 2. Age: Children (6-12 years) (8-12 years). 3. At risk population: General population 4. Comorbidities: Mixed (ODD 33.3%, Generalised anxiety disorder 2.6%, Learning disorder 29.8%, Motor skills disorder 6.5%, Communications disorder 8.1%). 5. Diagnostic method: DSM (DSM-IV). 6. Line of treatment: Mixed line (including drug naive) 7. Severity: Not applicable / Not stated / Unclear (At least 1.0 SDs above age and sex norms on ADHD-RS-IV-T and CPRS-RS score at least 1.5 SDs above age sex and norms).
Indirectness of population	No indirectness
Interventions	(n=101) Intervention 1: CNS stimulants - Atomoxetine. Patients assigned to atomoxetine received 0.8mg/kg/day in the morning for 3 days, after which the dose was increased to 1.2mg/kg/day. After 3 weeks, patients with significant residual symptomatology (defined as a CGI-S score of 3 or more) and for whom there was no safety or tolerability contraindication could have their dose increased to 1.8mg/kg/day. Duration 7 weeks. Concurrent medication/care: Not reported Further details: 1. Dose: Not applicable / Not stated / Unclear 2. Method of titration: Titrated to optimum dose (n=52) Intervention 2: No treatment - Placebo. Subjects were given study medication identical in appearance to atomoxetine. Duration 7 weeks. Concurrent medication/care: Not reported Further details: 1. Dose: Not applicable / Not stated / Unclear 2. Method of titration: Not applicable / Not stated / Unclear
Funding	Principal author funded by industry (Drs Tannock, Weiss, Kratochvil, Dunn and Velez-Borras were paid consultants and/or investigators for studies sponsored by ELi Lilly and company)

RESULTS (NUMBERS ANALYSED) AND RISK OF BIAS FOR COMPARISON: ATOMOXETINE versus PLACEBO

Protocol outcome 1: CGI at <3- or >6-months

- Actual outcome for Children (up to 18 years): CGI-I at 7 weeks; Group 1: mean 2.6 (SD 1); n=99, Group 2: mean 3.4 (SD 1); n=51; Clinical global impressions scale 1-7 Top=High is poor outcome; Risk of bias: High; Indirectness of outcome: No indirectness

- Actual outcome for Children (up to 18 years): Treatment response at 7 weeks; Group 1: 69/100, Group 2: 22/51; Risk of bias: High; Indirectness of outcome: No indirectness
- Actual outcome for Children (up to 18 years): ADHD-RS Inattentive subscale Teacher rated at 7 weeks; Group 1: mean -7.5 (SD 7.4); n=100, Group 2: mean -4.3 (SD 6.2); n=51; ADHD-RS 0-27 Top=High is poor outcome; Risk of bias: High; Indirectness of outcome: No indirectness
- Actual outcome for Children (up to 18 years): ADHD-RS Hyperactive/impulsive subscale Teacher rated at 7 weeks; Group 1: mean -7 (SD 6.3); n=100, Group 2: mean -3 (SD 5.3); n=51; ADHD-RS 0-27 Top=High is poor outcome; Risk of bias: High; Indirectness of outcome: No indirectness
- Actual outcome for Children (up to 18 years): ADHD-RS total score at 7 weeks; Group 1: mean -14.5 (SD 12.3); n=100, Group 2: mean -7.2 (SD 9.7);

Weiss 2005⁶⁶³ Study

n=51; ADHD-RS 0-54 Top=High is poor outcome; Risk of bias: ; Indirectness of outcome: No indirectness

Protocol outcome 3: Dropped out due to adverse events at <3- or >6-months

- Actual outcome for Children (up to 18 years): Discontinued due to adverse events at 7 weeks; Group 1: 6/101, Group 2: 0/52; Risk of bias: Low; Indirectness of outcome: No indirectness

Protocol outcome 4: Academic outcomes (literacy and numeracy) at <3- or >6-months

- Actual outcome for Children (up to 18 years): Academic Performance Rating Scale at 7 weeks; Group 1: mean 4.8 (SD 9.2); n=70, Group 2: mean 2.2 (SD 9.6); n=36; Risk of bias: High; Indirectness of outcome: No indirectness

Protocol outcomes not reported by the study	Quality of life at <3- or >6-months; Behavioural outcomes at <3- or >6-months; Serious adverse events at All; Risky behaviour at <3- or >6-months; Employment at >6-months; Emotional dysregulation at <3- or >6-months
Risk of bias details	Protocol outcomes 1, 2 and 4: High risk of bias due to attrition Protocol 3: Low risk of bias

Study	Wender 1985 ⁶⁶⁶
Study type	RCT (Patient randomised; Crossover: 1 week)
Number of studies (number of participants)	1 (n=37)
Countries and setting	Conducted in USA; Setting: Not reported
Line of therapy	Unclear
Duration of study	Intervention time: 2 weeks
Method of assessment of guideline condition	Adequate method of assessment/diagnosis: Semi-structured personal and family history instrument, including questions appropriate for diagnosis according to DSM-III criteria
Stratum	Adult
Subgroup analysis within study	Not applicable
Inclusion criteria	Subjects must have had a history of attention deficit disorder with hyperactivity and attentional deficit persisting from childhood. In addition, he or she must have had two of the following characteristics: 1) affective lability, 2) inability to complete tasks, 3) hot or explosive temper, 4) impulsivity, and 5) stress intolerance
Exclusion criteria	Subjects that had never met DSM-III criteria for schizophrenia or schizoaffective disorder, currently had no mood disorder (including mild forms), and had none of the schizoid, schizotypal, or borderline personality

Protocol outcomes not reported by the

Study	Wender 1985 ⁶⁶⁶
	disorder, such as unstable and intense interpersonal relationships with idealisation and devaluation, identity disturbances, intolerance of being alone, and physically self-damaging acts, including self-mutilation and suicidal gestures.
Recruitment/selection of patients	Collaboration with the Salt Lake Community Mental Health Center which has a catchment area of about 200,000 people, and with local psychiatrists, psychologists, and social workers in private practice.
Age, gender and ethnicity	Age - Mean (SD): 31.1 (6.7). Gender (M:F): 20:17. Ethnicity: White (100%)
Further population details	1. ADHD subtype: Not applicable / Not stated / Unclear (Residual type). 2. Age: Adults 18-65 years) (Mean (SD): 31.1 (6.7)). 3. At risk population: General population 4. Comorbidities: Mixed (Dysthymic disorder (68%), cyclothymic disorder (22%), and generalised anxiety disorder (11%)). 5. Diagnostic method: DSM (Semi-structured personal and family history instrument, including questions appropriate for diagnosis according to DSM-III criteria). 6. Line of treatment: Not applicable / Not stated / Unclear 7. Severity: Not applicable / Not stated / Unclear
Indirectness of population	Serious indirectness: Unclear line of therapy
Interventions	(n=37) Intervention 1: CNS stimulants - Methylphenidate (including modified-release preparations). The initial dose was 5mg at 8am and noon, increased by 5mg per dose every 2-3 days on the basis of the patient's report. The maximum dose was set at three tablets three times a day. Duration 2 weeks. Concurrent medication/care: Not reported Further details: 1. Dose: Not applicable / Not stated / Unclear 2. Method of titration: Titrated to optimum dose (n=37) Intervention 2: No treatment - Placebo. Placebo tablets were dispensed at 10mg tablets identical to methylphenidate tablets. Duration 2 weeks. Concurrent medication/care: Not reported Further details: 1. Dose: Not applicable / Not stated / Unclear 2. Method of titration: Not applicable / Not stated / Unclear
Funding	Academic or government funding (Funded in part by NIMH grant)
RESULTS (NUMBERS ANALYSED) AND RISK OF BIAS FOR COMPARISON: METHYLPHENIDATE (INCLUDING MODIFIED-RELEASE PREPARATIONS) versus PLACEBO	
Protocol outcome 1: Behavioural outcomes at <3- or >6-months - Actual outcome for Adult: Global Assessment Scale at 2 weeks; Group 1: mean 69.17 (SD 9.66); n=37, Group 2: mean 61.26 (SD 8.02); n=37; Global Assessment Scale 0-100 Top=High is good outcome; Risk of bias: High; Indirectness of outcome: No indirectness	

Quality of life at <3- or >6-months; CGI at <3- or >6-months; ADHD symptoms at <3- or >6-months; Serious

Study	Wender 1985 ⁶⁶⁶
study	adverse events at All; Dropped out due to adverse events at <3- or >6-months; Risky behaviour at <3- or >6-months; Employment at >6-months; Academic outcomes (literacy and numeracy) at <3- or >6-months; Emotional dysregulation at <3- or >6-months
Risk of bias details	High risk of bias due to attrition bias

Study	Wernicke 2004 ⁶⁶⁷
Study type	RCT (Patient randomised; Parallel)
Number of studies (number of participants)	4 (n=Children - 200 Adults - 284)
Countries and setting	Conducted in USA; Setting: Not reported
Line of therapy	Unclear
Duration of study	Intervention time: 9 weeks
Method of assessment of guideline condition	Adequate method of assessment/diagnosis: DSM-IV
Stratum	Children
Subgroup analysis within study	Not applicable
Inclusion criteria	Children: School aged children who met DSM-IV criteria for the diagnosis of ADHD. Adults: Adults who met DSM-IV criteria for ADHD as assessed by clinical interview and confirmed by the Conners' Adult ADHD Diagnostic Interview for DSM-IV
Exclusion criteria	Not reported
Recruitment/selection of patients	Not reported
Age, gender and ethnicity	Age - Range: Children 7-12, Adults unclear. Gender (M:F): Not reported. Ethnicity: Not reported
Further population details	1. ADHD subtype: Not applicable / Not stated / Unclear 2. Age: Mixed (Children 7-12 years, Adults). 3. At risk population: General population 4. Comorbidities: Not applicable / Not stated / Unclear 5. Diagnostic method: DSM 6. Line of treatment: Not applicable / Not stated / Unclear 7. Severity: Not applicable / Not stated / Unclear
Indirectness of population	No indirectness
Interventions	(n=102) Intervention 1: CNS stimulants - Atomoxetine. The studies included a 2 week evaluation/washout period followed by approximately 9 weeks of double blind treatment with either atomoxetine (titrated based on clinical response to a maximum dose of2mg/kg/d and administered as evenly divided dose twice daily) or placebo. Duration 9 weeks. Concurrent medication/care: Not reported

Study	Wernicke 2004 ⁶⁶⁷
	Further details: 1. Dose: 2. Method of titration: Titrated to optimum dose (n=92) Intervention 2: No treatment - Placebo. The studies included a 2 week evaluation/washout period followed by approximately 9 weeks of double blind treatment with either atomoxetine (titrated based on clinical response to a maximum dose of 2mg/kg/d and administered as evenly divided dose twice daily) or placebo. Duration 9 weeks. Concurrent medication/care: Not reported Further details: 1. Dose: 2. Method of titration: (n=195) Intervention 3: No treatment - Placebo. For patients receiving atomoxetine, dosing was initiated at 30mg twice a day, and titrated based on clinical response to a maximum of 60mg twice a day. Duration 10 weeks. Concurrent medication/care: Not reported Further details: 1. Dose: 2. Method of titration: Titrated to optimum dose (n=89) Intervention 4: CNS stimulants - Atomoxetine. For patients receiving atomoxetine, dosing was initiated at 30mg twice a day, and titrated based on clinical response to a maximum of 60mg twice a day. Duration 10 weeks. Concurrent medication/care: Not reported Further details: 1. Dose: 2. Method of titration: Titrated to optimum dose
Funding	Study funded by industry (Eli Lilly and Company)

RESULTS (NUMBERS ANALYSED) AND RISK OF BIAS FOR COMPARISON: ATOMOXETINE - CHILDREN versus PLACEBO - CHILDREN

Protocol outcome 1: ADHD symptoms at <3- or >6-months

- Actual outcome for Adult: ADHD-RS at 9 weeks; Group 1: mean -17.2 (SD 12.6); n=102, Group 2: mean -6.4 (SD 12.4); n=92; ADHD Rating Scale 0-54 Top=High is poor outcome; Risk of bias: Very high; Indirectness of outcome: No indirectness

RESULTS (NUMBERS ANALYSED) AND RISK OF BIAS FOR COMPARISON: ATOMOXETINE - ADULTS versus PLACEBO - ADULTS

Protocol outcome 1: ADHD symptoms at <3- or >6-months

- Actual outcome for Adult: CAARS total score at 10 weeks; Group 1: mean -11.2 (SD 10.7); n=89, Group 2: mean -7 (SD 9.5); n=195; Risk of bias: Very high; Indirectness of outcome: No indirectness

Protocol outcomes not reported by the	
study	

Quality of life at <3- or >6-months; CGI at <3- or >6-months; Behavioural outcomes at <3- or >6-months; Serious adverse events at All; Dropped out due to adverse events at <3- or >6-months; Risky behaviour at <3- or >6-months; Employment at >6-months; Academic outcomes (literacy and numeracy) at <3- or >6-months; Emotional dysregulation at <3- or >6-months

Study	Wernicke 2004 ⁶⁶⁷
Risk of bias details	All outcomes: very high risk of bias. Various details are not reported across multiple domains; including exclusion criteria, allocation concealment, baseline characteristics and attrition rates.

Study	Wietecha 2009 ⁶⁷² (Wietecha 2013 ⁶⁷⁰ ; Saylor 2009 ⁵⁵²)
Study type	RCT (Patient randomised; Parallel)
Number of studies (number of participants)	1 (n=209)
Countries and setting	Conducted in USA; Setting: multicentre trial- no other information provided
Line of therapy	Unclear
Duration of study	Intervention time: 16 weeks
Method of assessment of guideline condition	Adequate method of assessment/diagnosis: Assessed for DSM-IV criteria in structured interview by research team
Stratum	Children (up to 18 years): Children with ADHD and Dyslexia
Subgroup analysis within study	Stratified then randomised: Population: children with ADHD and dyslexia, amongst a wider sample of children with ADHD. Subgroup data only reported here.
Inclusion criteria	DSM-IV diagnosis of ADHD confirmed by the Kiddie Schedule for Affective Disorders and Schizophrenia for School-Aged Children-Present and Lifetime Version. ADHD-RS-IV scores had to be 1.5+ SDs above age and gender norms. Participants with dyslexia were required to have a 22+ point discrepancy between the WASI Verbal Intelligence Quotient or Performance Intelligence Quotient (whichever was higher) and the Woodcock Jonson III Basic Reading Skills score, Letter Word Identification score, or Word Attack score, or a score of 89 or less on any of the Woodcock Johnson III subscales
Exclusion criteria	(1) history of bipolar I or II, psychosis, autism, Asperger's syndrome, pervasive developmental disorder (2) taking anticonvulsants for seizure control
Recruitment/selection of patients	Not specified
Age, gender and ethnicity	Age - Range: 10 to 16 years. Gender (M:F): 3:1. Ethnicity: 11.48% African American, 72.72% White, 0.014% Eastern Asian, 13.88% Hispanic, 0.005% West Asian
Further population details	1. ADHD subtype: All/mixed subtypes (40.67% inattentive, 36.84 combined, 1.91% hyperactive/impulsive). 2. Age: Mixed (Range = 10-17 years, mean = 12.2 years). 3. At risk population: Not applicable / Not stated / Unclear (Not stated). 4. Comorbidities: Intellectual disability (Dyslexia). 5. Diagnostic method: DSM (DSM-IV). 6. Line of treatment: Mixed line (including drug naive) (<70% of participants are drug naive). 7. Severity:
Indirectness of population	

Study	Wietecha 2009 ⁶⁷² (Wietecha 2013 ⁶⁷⁰ ; Saylor 2009 ⁵⁵²)
Interventions	(n=120) Intervention 1: CNS stimulants - Atomoxetine. 0.5mg/kg/day for 3 days followed by 1-1.4mg/kg/day. Administered once a day with food. No further details. Duration 16 weeks. Concurrent medication/care: Not reported Further details: 1. Dose: 2. Method of titration: (n=89) Intervention 2: No treatment - Placebo. Placebo. Duration 16 weeks. Concurrent medication/care: No details Further details: 1. Dose: 2. Method of titration:
Funding	Study funded by industry (Eli Lilly and Company)

RESULTS (NUMBERS ANALYSED) AND RISK OF BIAS FOR COMPARISON: ADHD+DYSLEXIA (ATOMOXETINE)-ACUTE PHASE versus PLACEBO (ACUTE PHASE)

- Actual outcome for Children (up to 18 years): ADHD-RS-IV Parent Version: Inv Total Scores (least square mean adjusted for baseline) at 16 weeks; Group 1: mean -18.07 (SD 41.15); n=62, Risk of bias: Very high; Indirectness of outcome: No indirectness
- Actual outcome for Children (up to 18 years): ADHD-RS-IV Teacher Version: Inv total scores (least square mean adjusted for baseline) at 16 weeks; Group 1: mean -8.26 (SD 10.3859); n=21, Group 2: mean -3.6 (SD 10.3859); n=22; ADHD-RS-Teacher 0-54 Top=High is poor outcome; Risk of bias: Very high; Indirectness of outcome: No indirectness
- Actual outcome for Children (up to 18 years): ADHD-RS-IV Teacher Version: Inv Hyperactive subscale (least square mean adjusted for baseline) at 16 weeks; Group 1: mean -3.03 (SD 6.87142); n=21, Group 2: mean -2.52 (SD 6.87142); n=22; ADHD-RS 0-27 Top=High is poor outcome; Risk of bias: Very high; Indirectness of outcome: No indirectness
- Actual outcome for Children (up to 18 years): ADHD-RS-IV Teacher Version: Inv Inattentive subscale (least square mean adjusted for baseline) at 16 weeks; Group 1: mean -5.24 (SD 5.8171); n=21, Group 2: mean -1.08 (SD 5.8171); n=22; ADHD-RS 0-27 Top=High is poor outcome; Risk of bias: Very high; Indirectness of outcome: No indirectness
- Actual outcome for Children (up to 18 years): ADHD-RS-IV Parent Version: Inv Inattentive subscale (least square mean adjusted for baseline) at 16 weeks; Group 1: mean -9.82 (SD 6.94); n=62, Group 2: mean -6.83 (SD 6.94); n=58; ADHD-RS 0-27 Top=High is poor outcome; Risk of bias: Very high; Indirectness of outcome: No indirectness
- Actual outcome for Children (up to 18 years): ADHD-RS-IV Parent Version: Inv Hyperactive subscale (least square mean adjusted for baseline) at 16 weeks; Group 1: mean -7.71 (SD 5.6634); n=62, Group 2: mean -4.44 (SD 5.6634); n=58; Risk of bias: Very high; Indirectness of outcome: No indirectness

Study	Wietecha 2009 ⁶⁷² (Wietecha 2013 ⁶⁷⁰ ; Saylor 2009 ⁵⁵²)
	months; Emotional dysregulation at <3- or >6-months
Risk of bias details	Very high risk of bias due to attrition and selection bias

Study	Wehmeier 2011 ⁶⁵⁸
Study type	RCT (Patient randomised; Parallel)
Number of studies (number of participants)	(n=128)
Countries and setting	Conducted in Germany; Setting: 16 study sites across Germany
Line of therapy	Unclear
Duration of study	Intervention time: 8 weeks
Method of assessment of guideline condition	Adequate method of assessment/diagnosis: DSM-IV
Stratum	Children (up to 18 years)
Subgroup analysis within study	Not applicable
Inclusion criteria	Aged 6 to 12 years with a diagnosis of ADHD according to DSM-IV-TR
Exclusion criteria	(1) previous treatment with atomoxetine or psychotropic medication other than the study drug (2) over or underweight (2) history of bipolar disorder, psychosis, PDD, seizure disorder (other than febrile seizures), serious suicidal risk, and any other relevant acute or unstable medical condition.
Recruitment/selection of patients	Not specified
Age, gender and ethnicity	Age - Range: 6 to 12 years. Gender (M:F): 97:28. Ethnicity: Not specified
Further population details	1. ADHD subtype: All/mixed subtypes 2. Age: Children (6-12 years) 3. At risk population: General population 4. Comorbidities: Mixed (40% ODD or CD). 5. Diagnostic method: DSM 6. Line of treatment: Not applicable / Not stated / Unclear 7. Severity: Mixed
Indirectness of population	No indirectness
Interventions	(n=63) Intervention 1: CNS stimulants - Atomoxetine. Medication was given once daily in the morning. Titration was initiated at 0.5mg/kg per day for 1 week, followed by 7 weeks on the standard target dose of 1.2mg/kg per day. Duration 8 weeks. Concurrent medication/care: Not specified Further details: 1. Dose: 2. Method of titration:

Study	Wehmeier 2011 ⁶⁵⁸
	(n=62) Intervention 2: No treatment. Matching placebo. Duration 8 weeks. Concurrent medication/care: Not specified Further details: 1. Dose: 2. Method of titration:
Funding	Study funded by industry (Eli Lilly and Company)

RESULTS (NUMBERS ANALYSED) AND RISK OF BIAS FOR COMPARISON: ATOMOXETINE versus NO TREATMENT

Protocol outcome 1: ADHD symptoms at <3- or >6-months

- Actual outcome for Children (up to 18 years): ADHD-RS total score (LS mean difference) at 8 weeks; MD; 11.6 (95%CI 8.2 to 15.99) ADHD-RS 0-54 Top=High is poor outcome;

Risk of bias: All domain - High, Selection - High, Blinding - Low, Incomplete outcome data - High, Outcome reporting - Low, Measurement - Low, Crossover - Low; Indirectness of outcome: No indirectness; Group 1 Number missing: 9; Group 2 Number missing: 11

- Actual outcome for Children (up to 18 years): ADHD-RS hyperactivity subscale score (LS mean difference) at 8 weeks; MD; 6.55 (95%CI 4.74 to 8.35) ADHD-RS 0-27 Top=High is poor outcome;

Risk of bias: All domain - High, Selection - High, Blinding - Low, Incomplete outcome data - High, Outcome reporting - Low, Measurement - Low, Crossover - Low; Indirectness of outcome: No indirectness; Group 1 Number missing: 9; Group 2 Number missing: 11

- Actual outcome for Children (up to 18 years): ADHD-RS inattention subscale score (LS mean difference) at 8 weeks; MD; 5.12 (95%CI 3.3 to 6.94) ADHD RS 0-27 Top=High is poor outcome;

Risk of bias: All domain - ; Indirectness of outcome: No indirectness

Protocol outcome 2: Dropped out due to adverse events at <3- or >6-months

- Actual outcome for Children (up to 18 years): Dropped out due to adverse events at 8 weeks; Group 1: 3/63, Group 2: 2/62 Risk of bias: All domain - High, Selection - High, Blinding - Low, Incomplete outcome data - Low, Outcome reporting - Low, Measurement - Low, Crossover - Low; Indirectness of outcome: No indirectness; Group 1 Number missing: 9; Group 2 Number missing: 11

Protocol outcomes not reported by the study	Quality of life at <3- or >6-months; CGI at <3- or >6-months; Behavioural outcomes at <3- or >6-months; Serious adverse events at All; Risky behaviour at <3- or >6-months; Employment at >6-months; Academic
	outcomes (literacy and numeracy) at <3- or >6-months; Emotional dysregulation at <3- or >6-months

Study (subsidiary papers)	Wehmeier 2012 ⁶⁵⁷ (Wehmeier 2015 ⁶⁵⁵ , Wehmeier 2014 ⁶⁵³)
Study type	RCT (Patient randomised; Parallel)
Number of studies (number of participants)	2 (n=125)
Countries and setting	Conducted in Germany; Setting: 16 study sites located all over Germany included 3 university departments

Study (subsidiary papers)	Wehmeier 2012 ⁶⁵⁷ (Wehmeier 2015 ⁶⁵⁵ , Wehmeier 2014 ⁶⁵³)
	for child and adolescent psychiatry, 1 non-university hospital for child and adolescent psychiatry, and 12 office-based practices for child and adolescent psychiatry and/or paediatrics.
Line of therapy	Mixed line
Duration of study	Intervention + follow up: 8 weeks
Method of assessment of guideline condition	Adequate method of assessment/diagnosis: DSM-IV
Stratum	Children (up to 18 years)
Subgroup analysis within study	Not applicable
Inclusion criteria	Eligible were girls and boys aged 6 to 12 years with a diagnosis of ADHD according to Diagnostic and Statistical Manual of Mental Disorders, Fourth Edition, Text Revision, criteria. The diagnosis was confirmed using the Diagnose-Checklist Hyper Hyperkinetische Disorders), a structured instrument that is routinely used for the diagnostic assessment of ADHD in Germany.12 The items of this instrument correspond to those of the ADHD Rating Scale (ADHD-RS)
Exclusion criteria	Exclusion criteria comprised previous treatment with ATX, treatment with psychotropic medication other than the study drug, clinically relevant overweight and underweight, a history of bipolar disorder, psychosis, pervasive developmental disorder, seizure disorder (other than febrile seizures), serious suicidal risk, and other relevant acute or unstable medical condition. Psychotherapy initiated before the study was acceptable
Recruitment/selection of patients	Study recruited from October 2007 to May 2009. No other details reported
Age, gender and ethnicity	Age - Mean (SD): 9.0 (1.79) Range: 6-12 years. Gender (M:F): 97/28. Ethnicity: 99% white, 1% not reported
Further population details	1. ADHD subtype: All/mixed subtypes (70.4% of the study population included patients with combined subtype of ADHD, 22.4% with predominantly inattentive subtype and 0.8% with predominantly hyperactive/impulsive subtype). 2. Age: Children (6-12 years) 3. At risk population: Not applicable / Not stated / Unclear 4. Comorbidities: Mixed (31.2% oppositional defiant disorder, 16.8% conduct disorder). 5. Diagnostic method: DSM 6. Line of treatment: Mixed line (including drug naive) (75.2% of the study population were stimulant naive, previous treatment with atomoxetine was an exclusion criteria). 7. Severity: Not applicable / Not stated / Unclear
Extra comments	70.4% of the study population included patients with combined subtype of ADHD, 22.4% with predominantly inattentive subtype and 0.8% with predominantly hyperactive/impulsive subtype. 40% of the study population also had at least 1 psychiatric comorbidity which included 31.2% having ODD, 16.8% conduct disorder, 40% with a combination of ODD and conduct disorder, 0.8% with tic disorder and mood disorder
Indirectness of population	No indirectness
Interventions	(n=63) Intervention 1: CNS stimulants - Atomoxetine. Treatment with ATX starting at 0.5 mg/kg per day for 1 week, followed by 7 weeks on the standard target dosage of 1.2 mg/kg per day. Medication was given once

Study (subsidiary papers)	Wehmeier 2012 ⁶⁵⁷ (Wehmeier 2015 ⁶⁵⁵ , Wehmeier 2014 ⁶⁵³)
	daily in the morning. The cb-CPT plus MT was carried out in the morning (before taking the medication), at noon, and in the late afternoon/early evening on visit days. Duration 8 weeks. Concurrent medication/care: none reported Further details: 1. Dose: 2. Method of titration: (n=62) Intervention 2: No treatment - Placebo. Matching Placebo to active treatment. Duration 8 weeks. Concurrent medication/care: Not reported Further details: 1. Dose: 2. Method of titration:
Funding	Study funded by industry (Lilly Deutschland , German affiliate of Eli Lilly and Company)

RESULTS (NUMBERS ANALYSED) AND RISK OF BIAS FOR COMPARISON: ATOMOXETINE GROUP versus PLACEBO GROUP

- Actual outcome for Children (up to 18 years): ADHD RS Total score-Least square mean difference at 8 weeks; MD 11.60 (standard error 1.73); Risk of bias: High; Indirectness of outcome: No indirectness
- Actual outcome for Children (up to 18 years): CGI-S-Least square mean difference at 8 weeks; MD 1.11 (Standard error 0.18); Risk of bias: High; Indirectness of outcome: No indirectness
- Actual outcome for Children (up to 18 years): Weekly Ratings of Morning and Evening Behaviour -Revised Investigator rated (WREMB-R-Inv)-Least square mean difference at 8 weeks; MD 5.74 (standard error 1.11); Risk of bias: High; Indirectness of outcome: No indirectness
- Actual outcome for Children (up to 18 years): CGI-S-comparison of subjects with or without ODD/CD at 8 weeks; Risk of bias: ; Indirectness of outcome: No indirectness
- Actual outcome for Children (up to 18 years): WREMB-R-Inv -comparison of subjects with or without ODD/CD at 8 weeks; Risk of bias: ; Indirectness of outcome: No indirectness
- Actual outcome for Children (up to 18 years): ADHD RS Total score-comparison of subjects with or without stimulant pre-treatment at 8 weeks; Risk of bias: ; Indirectness of outcome: No indirectness
- Actual outcome for Children (up to 18 years): CGI-S-comparison of subjects with or without stimulant pre-treatment at 8 weeks; Risk of bias: ; Indirectness of outcome: No indirectness
- Actual outcome for Children (up to 18 years): Weekly Rating of Evening and Morning Behaviour (WREMB-R-Inv) -comparison of subjects with or without stimulant pre-treatment at 8 weeks; Risk of bias: ; Indirectness of outcome: No indirectness
- Actual outcome for Children (up to 18 years): Weekly Rating of Evening and Morning Behaviour (WREMB-R)-Total Score (Least Square Mean Difference) at 8 weeks; MD 5.74 (Standard Error 1.11); Risk of bias: High; Indirectness of outcome: No indirectness
- Actual outcome for Children (up to 18 years): ADHD-RS-Total Score (Least Square Mean Difference) at 8 weeks; MD 11.60 (Standard error 1.73); Risk of bias: High; Indirectness of outcome: No indirectness
- Actual outcome for Children (up to 18 years): ADHD-RS-Hyperactivity(Least Square Mean Difference) at 8 weeks; MD 6.55 (Standard error 0.92); Risk of bias: High; Indirectness of outcome: No indirectness

Study (subsidiary papers)	Wehmeier 2012 ⁶⁵⁷ (Wehmeier 2015 ⁶⁵⁵ , Wehmeier 2014 ⁶⁵³)
- Actual outcome for Children (up to 18 years): ADHD-RS-Inattention(Least Square Mean Difference) at 8 weeks; MD 5.12 (Standard error 0.93); Risk of bias: High; Indirectness of outcome: No indirectness	
Protocol outcome 2: Dropped out due to adverse events at <3- or >6-months - Actual outcome for Children (up to 18 years): Adverse events leading to discontinuation at 8 weeks; Group 1: 2/63, Group 2: 3/62; Risk of bias: High; Indirectness of outcome: No indirectness	
Protocol outcomes not reported by the study	Quality of life at <3- or >6-months; CGI at <3- or >6-months; Behavioural outcomes at <3- or >6-months; Serious adverse events at All; Risky behaviour at <3- or >6-months; Employment at >6-months; Academic outcomes (literacy and numeracy) at <3- or >6-months; Emotional dysregulation at <3- or >6-months
Risk of bias details	All outcomes high risk of bias due to attrition bias

Study	Wilens 2008 ⁶⁸⁹
Study type	RCT (Patient randomised; Parallel)
Number of studies (number of participants)	1 (n=147)
Countries and setting	Conducted in Canada, USA; Setting: Multicentre trial conducted in 14 sites (13 in the US and 1 in Canada)
Line of therapy	Unclear
Duration of study	Intervention + follow up: 3 months
Method of assessment of guideline condition	Adequate method of assessment/diagnosis: DSM-IV-TR + AISRS
Stratum	Adult: Adults
Subgroup analysis within study	Not applicable
Inclusion criteria	(1) Subjects >18 years of age meeting DSM-IV-TR criteria for ADHD (any subtype) and ADHD symptoms > 20 on the AISRS. (2) subjects also met DSM-IV-TR criteria for alcohol use disorders (abuse or dependence) (3) other substance use did not preclude participation provided that the primary substance the patient abused or had dependence on was alcohol and that subjects were not actively abusing other substances at study entry (4) all subjects included were alcohol free for at least 4 days before randomisation but not longer than 30 days. The minimum four abstinent days had to be consecutive and overlap with the week before randomisation
Exclusion criteria	Patients with a diagnosis of current bipolar disorder, major depressive disorder or psychosis were excluded as well as subjects with significant cognitive impairment.

Study	Wilens 2008 ⁶⁸⁹
Recruitment/selection of patients	Not reported
Age, gender and ethnicity	Age - Other: >18 years. Mean (SD)= 34.3 (10.2) in Atomoxetine group and 34.8 (9.9) in Placebo. Gender (M:F): 125/22. Ethnicity: 88% Caucasian, 4% African descent, 0.7% Asian, 6% Hispanic and 1.4% other
Further population details	1. ADHD subtype: All/mixed subtypes (83.7%=combined subtype, 1.36%= hyperactive/impulsive and 14.3%= inattentive). 2. Age: Not applicable / Not stated / Unclear (Adults aged >18 years. Unclear if any adults >65 years were included.). 3. At risk population: Not applicable / Not stated / Unclear (Not stated). 4. Comorbidities: Addiction (44.2% of the subjects in the trial had an alcohol abuse disorder and 55.8% had alcohol dependence. No other co-morbidity reported.). 5. Diagnostic method: DSM (DSM-IV-TR). 6. Line of treatment: Not applicable / Not stated / Unclear (Not stated. Response not an exclusion criteria). 7. Severity: Not applicable / Not stated / Unclear (AISRS baseline mean = ~40.3, ASRS baseline mean = 50, CGI-S baseline mean = 4.8).
Indirectness of population	No indirectness
Interventions	(n=72) Intervention 1: CNS stimulants - Atomoxetine. Atomoxetine (25-100 mg daily) for approximately 12 weeks. Treatment was initiated at 25 mg/day at the beginning of the second week and 80 mg at the end of the second week. At any other visit after 4 weeks of treatment, the dose could be increased to 100 mg/day. 80 or 100 mg doses could be administered as a single daily dose or equally divided according to tolerability. Duration 12 weeks. Concurrent medication/care: No other psychopharmacological treatment were permitted during the study other than limited hypnotic use Further details: 1. Dose: Not applicable / Not stated / Unclear (25-100 mg daily). 2. Method of titration: Titrated to optimum dose (Unclear. Appears as if titrated to optimum response and tolerability.). (n=75) Intervention 2: No treatment - Placebo. Placebo to match active treatment. Duration 12 weeks. Concurrent medication/care: No other psychopharmacological treatment were permitted during the study other than limited, intermittent hypnotic use Further details: 1. Dose: Not applicable / Not stated / Unclear 2. Method of titration:
Funding	Study funded by industry (study funded Elli Lilly and Company)

RESULTS (NUMBERS ANALYSED) AND RISK OF BIAS FOR COMPARISON: ATOMOXETINE versus PLACEBO

Protocol outcome 1: CGI at <3- or >6-months

- Actual outcome for Adult: CGI-I at 12 weeks; Group 1: mean 2.9 (SD 1.1); n=32, Group 2: mean 3.4 (SD 1.2); n=48; CGI-I 1-7 Top=High is poor outcome; Risk of bias: Very high; Indirectness of outcome: No indirectness

Study Wilens 2008⁶⁸⁹

- Actual outcome for Adult: ADHD Investigator Symptom Rating Scale (AISRS) at 12 weeks; Group 1: mean -13.6 (SD 11.35); n=32, Group 2: mean -8.31 (SD 11.44); n=48; AISRS 0-54 Top=High is poor outcome; Risk of bias: Very high; Indirectness of outcome: No indirectness
- Actual outcome for Adult: Adult ADHD Self-report Scale (ASRS) at 12 weeks; Group 1: mean -12.9 (SD 12.8); n=32, Group 2: mean -8.3 (SD 12.9); n=48; ASRS 0-54? Top=High is poor outcome; Risk of bias: Very high; Indirectness of outcome: No indirectness
- Actual outcome for Adult: CGI-S at 12 weeks; Group 1: mean -1 (SD 1.2); n=32, Group 2: mean -0.7 (SD 1.1); n=48; CGI-S 1-7 Top=High is poor outcome; Risk of bias: Very high; Indirectness of outcome: No indirectness

Protocol outcome 3: Behavioural outcomes at <3- or >6-months

- Actual outcome for Adult: Obsessive Compulsive Drinking Scale (OCDS) at 12 weeks; Group 1: mean -6 (SD 5.5); n=32, Group 2: mean -3.4 (SD 7.04); n=48; OCDS ? Top=High is poor outcome; Risk of bias: Very high; Indirectness of outcome: No indirectness

Protocol outcome 4: Dropped out due to adverse events at <3- or >6-months

- Actual outcome for Adult: Discontinuation due to adverse events at 12 weeks; Group 1: 7/67, Group 2: 2/73; Risk of bias: High; Indirectness of outcome: No indirectness

Protocol outcomes not reported by the study	Quality of life at <3- or >6-months; Serious adverse events at All; Risky behaviour at <3- or >6-months; Employment at >6-months; Academic outcomes (literacy and numeracy) at <3- or >6-months; Emotional dysregulation at <3- or >6-months
Risk of bias details	All outcomes: very high risk of bias, downgraded twice for attrition bias due to (1) over 10% of the data missing overall and (2) a difference of over 10% in missing rates between groups

Study	Wilens 2015 ⁶⁹⁵
Study type	RCT (Patient randomised; Parallel)
Number of studies (number of participants)	15 weeks, including 7 week dose titration, 6 week maintenance phase and 2 week taper (n=312)
Countries and setting	Conducted in USA; Setting: Phase 3 trial, multicentre, 48 sites
Line of therapy	1st line
Duration of study	:
Method of assessment of guideline condition	Adequate method of assessment/diagnosis: DSM-IV ADHD determined by K-SADS-PL assessment
Stratum	Children (up to 18 years)
Subgroup analysis within study	Not applicable
Inclusion criteria	Age 13-17 with ADHD and ADHDRS-IV score >=32 and CGI-S >=4

Study	Wilens 2015 ⁶⁹⁵
Exclusion criteria	Comorbid psychiatric diagnosis except oppositional defiant disorder, cardiac disorder, or any medications that affected the heart or led to sedation.
Recruitment/selection of patients	Not stated
Age, gender and ethnicity	Age - Mean (SD): 14.5 (1.39). Gender (M:F): 103/54. Ethnicity: White 72.8%, African American or black 17.0%, other and mixed 10.2%
Further population details	1. ADHD subtype: All/mixed subtypes (Combined 67.9%, inattentive 29.2%, Hyperactive 2.9%). 2. Age: Young people (13-18 years) 3. At risk population: General population 4. Comorbidities: ODD (Present in 11%). 5. Diagnostic method: DSM 6. Line of treatment: Mixed line (including drug naive) (Around 75% population had previously used stimulant medication). 7. Severity: Mixed
Indirectness of population	No indirectness
Interventions	(n=157) Intervention 1: Guanfacine. Titrated from 1mg up to 4-7mg once daily, depending on weight, over 7 weeks. Duration 15 weeks. Concurrent medication/care: Pts excluded if on medication affecting the heart, blood pressure or with central-nervous-system side-effects. Otherwise could continue medication and psychosocial treatment, as long as held steady during the trial Further details: 1. Dose: 2. Method of titration:
	(n=155) Intervention 2: No treatment - Placebo. One tablet once a day, increased depending on weight over seven weeks, then maintained for six weeks. Duration 15 weeks. Concurrent medication/care: Pts excluded if on medication affecting the heart, blood pressure or with central-nervous-system side-effects. Otherwise could continue medication and psychosocial treatment, as long as held steady during the trial Further details: 1. Dose: 2. Method of titration:
Funding	Study funded by industry (Phase 3 clinical trial by Shire Development, LLC)

RESULTS (NUMBERS ANALYSED) AND RISK OF BIAS FOR COMPARISON: GUANFACINE versus PLACEBO

Protocol outcome 1: ADHD symptoms at <3- or >6-months

- Actual outcome for Children (up to 18 years): ADHD-RS-IV total at 13 weeks;

Risk of bias: All domain - High, Selection - Low, Blinding - Low, Incomplete outcome data - High, Outcome reporting - Low, Measurement - Low, Crossover - Low; Indirectness of outcome: No indirectness; Group 1 Number missing: 51, Reason: Adverse events (9), protocol violation (1), participant withdrawal (16), lost to fu (10), lack of efficacy (9), other (6); Group 2 Number missing: 52, Reason: Adverse events (3), protocol violation (3), participant withdrawal (12), lost to fu (3), lack of efficacy (25), other (6)

- Actual outcome for Children (up to 18 years): ADHD-RS-IV hyperactivity/impulsivity subscale at 13 weeks;

Risk of bias: All domain - Low, Selection - Low, Blinding - Low, Incomplete outcome data - High, Outcome reporting - Low, Measurement - Low, Crossover - Low; Indirectness of outcome: No indirectness; Group 1 Number missing: 51, Reason: Adverse events (9), protocol violation (1), participant withdrawal

Study Wilens 2015⁶⁹⁵

(16), lost to fu (10), lack of efficacy (9), other (6); Group 2 Number missing: 52, Reason: Adverse events (3), protocol violation (3), participant withdrawal (12), lost to fu (3), lack of efficacy (25), other (6)

- Actual outcome for Children (up to 18 years): ADHD-RS-IV inattentive subscale at 13 weeks;

Risk of bias: All domain - Low, Selection - Low, Blinding - Low, Incomplete outcome data - High, Outcome reporting - Low, Measurement - Low, Crossover - Low; Indirectness of outcome: No indirectness; Group 1 Number missing: 51, Reason: Adverse events (9), protocol violation (1), participant withdrawal (16), lost to fu (10), lack of efficacy (9), other (6); Group 2 Number missing: 52, Reason: Adverse events (3), protocol violation (3), participant withdrawal (12), lost to fu (3), lack of efficacy (25), other (6)

Protocol outcome 2: Dropped out due to adverse events at <3- or >6-months

- Actual outcome for Children (up to 18 years): Early termination (any reason) at 15 weeks; Group 1: 51/157, Group 2: 52/155
- Risk of bias: All domain Low, Selection Low, Blinding Low, Incomplete outcome data Low, Outcome reporting Low, Measurement Low, Crossover Low; Indirectness of outcome: No indirectness; Group 1 Number missing: 3, Reason: Adverse events (9), protocol violation (1), participant withdrawal (16), lost to fu (10), lack of efficacy (9), other (6); Group 2 Number missing: 3, Reason: Adverse events (3), protocol violation (3), participant withdrawal (12), lost to fu (3), lack of efficacy (25), other (6)
- Actual outcome for Children (up to 18 years): Early termination (for adverse event) at 15 weeks; Group 1: 9/157, Group 2: 3/155
- Risk of bias: All domain Low, Selection Low, Blinding Low, Incomplete outcome data Low, Outcome reporting Low, Measurement Low, Crossover Low; Indirectness of outcome: No indirectness; Group 1 Number missing: 3, Reason: Adverse events (9), protocol violation (1), participant withdrawal (16), lost to fu (10), lack of efficacy (9), other (6); Group 2 Number missing: 3, Reason: Adverse events (3), protocol violation (3), participant withdrawal (12), lost to fu (3), lack of efficacy (25), other (6)

Protocol outcome 3: Academic outcomes (literacy and numeracy) at <3- or >6-months

- Actual outcome for Children (up to 18 years): WFIRS-P Learning and School (LS) subscale at 13 weeks;
- Risk of bias: All domain High, Selection Low, Blinding Low, Incomplete outcome data High, Outcome reporting High, Measurement Low, Crossover Low; Indirectness of outcome: No indirectness; Group 1 Number missing: 51, Reason: Adverse events (9), protocol violation (1), participant withdrawal (16), lost to fu (10), lack of efficacy (9), other (6); Group 2 Number missing: 52, Reason: Adverse events (3), protocol violation (3), participant withdrawal (12), lost to fu (3), lack of efficacy (25), other (6)

Protocol outcomes not reported by the study	Quality of life at <3- or >6-months; CGI at <3- or >6-months; Behavioural outcomes at <3- or >6-months; Serious adverse events at All; Risky behaviour at <3- or >6-months; Employment at >6-months; Emotional
•	dysregulation at <3- or >6-months

Study	Wolraich 2001 ⁷⁰²
Study type	RCT (Patient randomised; Parallel)
Number of studies (number of participants)	(n=278)

NICE

2018.

All rights reserved. Subject to Notice of rights

Study	Wolraich 2001 ⁷⁰²
	methylphenidate dosage prior to the study. 29 were on 5mg tid, 41 on 10mg t.i.d. and 25 on 15mg t.i.d. Duration 4 weeks. Concurrent medication/care: Behavioural interventions allowed if started before the study Further details: 1. Dose: 2. Method of titration: (n=89) Intervention 3: No treatment - Placebo. Placebo. Duration 4 weeks. Concurrent medication/care: Behavioural interventions allowed if started before the trial Further details: 1. Dose: 2. Method of titration:
Funding	Study funded by industry (AZLA Corporation)

RESULTS (NUMBERS ANALYSED) AND RISK OF BIAS FOR COMPARISON: OROS METHYLPHENIDATE (INCLUDING MODIFIED-RELEASE PREPARATIONS) versus IR METHYLPHENIDATE (INCLUDING MODIFIED-RELEASE PREPARATIONS)

Protocol outcome 1: ADHD symptoms at <3- or >6-months

- Actual outcome for Children (up to 18 years): SNAP-IV teacher rated inattention subscale at 4 weeks;

Risk of bias: All domain - High, Selection - Low, Blinding - Low, Incomplete outcome data - High, Outcome reporting - Low, Measurement - Low, Crossover - Low; Indirectness of outcome: No indirectness; Group 1 Number missing: 15; Group 2 Number missing: 13

- Actual outcome for Children (up to 18 years): SNAP-IV teacher rated hyperactivity/impulsivity subscale at 4 weeks;

Risk of bias: All domain - High, Selection - Low, Blinding - Low, Incomplete outcome data - High, Outcome reporting - Low, Measurement - Low, Crossover - Low; Indirectness of outcome: No indirectness; Group 1 Number missing: 15; Group 2 Number missing: 13

- Actual outcome for Children (up to 18 years): SNAP-IV parent rated hyperactivity/impulsivity subscale at 4 weeks;

Risk of bias: All domain - High, Selection - Low, Blinding - Low, Incomplete outcome data - High, Outcome reporting - Low, Measurement - Low, Crossover - Low; Indirectness of outcome: No indirectness; Group 1 Number missing: 15; Group 2 Number missing: 13

- Actual outcome for Children (up to 18 years): Treatment response (CGI score of 1 or 2) at 4 weeks;

Risk of bias: All domain - High, Selection - Low, Blinding - Low, Incomplete outcome data - High, Outcome reporting - Low, Measurement - Low, Crossover - Low; Indirectness of outcome: No indirectness; Group 1 Number missing: 15; Group 2 Number missing: 13

RESULTS (NUMBERS ANALYSED) AND RISK OF BIAS FOR COMPARISON: OROS METHYLPHENIDATE (INCLUDING MODIFIED-RELEASE PREPARATIONS) versus PLACEBO

Protocol outcome 1: ADHD symptoms at <3- or >6-months

- Actual outcome for Children (up to 18 years): SNAP-IV teacher rated inattention subscale at 4 weeks;

Risk of bias: All domain - Very high, Selection - Low, Blinding - Low, Incomplete outcome data - Very high, Outcome reporting - Low, Measurement - Low, Crossover - Low; Indirectness of outcome: No indirectness; Group 1 Number missing: 15; Group 2 Number missing: 43

- Actual outcome for Children (up to 18 years): SNAP-IV teacher rated hyperactivity/impulsivity subscale at 4 weeks;

Risk of bias: All domain - High, Selection - Low, Blinding - Low, Incomplete outcome data - High, Outcome reporting - Low, Measurement - Low,

Study Wolraich 2001⁷⁰²

Crossover - Low; Indirectness of outcome: No indirectness; Group 1 Number missing: 15; Group 2 Number missing: 13

- Actual outcome for Children (up to 18 years): SNAP-IV parent rated hyperactivity/impulsivity subscale at 4 weeks;

Risk of bias: All domain - High, Selection - Low, Blinding - Low, Incomplete outcome data - High, Outcome reporting - Low, Measurement - Low, Crossover - Low; Indirectness of outcome: No indirectness; Group 1 Number missing: 15; Group 2 Number missing: 13

- Actual outcome for Children (up to 18 years): Treatment response (CGI score of 1 or 2) at 4 weeks:

Risk of bias: All domain - Very high, Selection - Low, Blinding - Low, Incomplete outcome data - Very high, Outcome reporting - Low, Measurement - Low, Crossover - Low; Indirectness of outcome: No indirectness; Group 1 Number missing: 15; Group 2 Number missing: 38

Protocol outcome 2: Dropped out due to adverse events at <3- or >6-months

- Actual outcome for Children (up to 18 years): Drop out due to adverse events at 4 weeks;

Risk of bias: All domain - ; Indirectness of outcome: No indirectness

RESULTS (NUMBERS ANALYSED) AND RISK OF BIAS FOR COMPARISON: IR METHYLPHENIDATE (INCLUDING MODIFIED-RELEASE PREPARATIONS) versus PLACEBO

Protocol outcome 1: ADHD symptoms at <3- or >6-months

- Actual outcome for Children (up to 18 years): SNAP-IV teacher rated inattention subscale at 4 weeks;

Risk of bias: All domain - Very high, Selection - Low, Blinding - Low, Incomplete outcome data - Very high, Outcome reporting - Low, Measurement - Low, Crossover - Low; Indirectness of outcome: No indirectness; Group 1 Number missing: 15; Group 2 Number missing: 38

- Actual outcome for Children (up to 18 years): SNAP-IV parent rated hyperactivity/impulsivity subscale at 4 weeks;

Risk of bias: All domain - Very high, Selection - Low, Blinding - Low, Incomplete outcome data - Very high, Outcome reporting - Low, Measurement - Low, Crossover - Low; Indirectness of outcome: No indirectness; Group 1 Number missing: 13; Group 2 Number missing: 38

- Actual outcome for Children (up to 18 years): Treatment response (CGI score of 1 or 2) at 4 weeks;

Risk of bias: All domain - Very high, Selection - Low, Blinding - Low, Incomplete outcome data - Very high, Outcome reporting - Low, Measurement - Low, Crossover - Low; Indirectness of outcome: No indirectness; Group 1 Number missing: 13; Group 2 Number missing: 38

Protocol outcome 2: Dropped out due to adverse events at <3- or >6-months

- Actual outcome for Children (up to 18 years): Drop out due to adverse events at 4 weeks;

Risk of bias: All domain - ; Indirectness of outcome: No indirectness

Protocol outcomes not reported by the study

Quality of life at <3- or >6-months; CGI at <3- or >6-months; Behavioural outcomes at <3- or >6-months; Serious adverse events at All; Risky behaviour at <3- or >6-months; Employment at >6-months; Academic outcomes (literacy and numeracy) at <3- or >6-months; Emotional dysregulation at <3- or >6-months

Study (subsidiary papers)

Young 2011⁷¹¹ (Wietecha 2012⁶⁷¹)

NICE

2018.

All riahts reserved. Subject to Notice of riahts

Study (subsidiary papers)	Young 2011 ⁷¹¹ (Wietecha 2012 ⁶⁷¹)
	Further details: 1. Dose: 2. Method of titration:
	(n=234) Intervention 2: No treatment - Placebo. Placebo. Duration 24 weeks. Concurrent medication/care: not stated Further details: 1. Dose: 2. Method of titration:
Funding	Study funded by industry (Lilly USA)

RESULTS (NUMBERS ANALYSED) AND RISK OF BIAS FOR COMPARISON: ATOMOXETINE versus PLACEBO

Protocol outcome 1: ADHD symptoms at <3- or >6-months

- Actual outcome for Adult: CAARS total ADHD symptoms score (adjusted) at 24 weeks; Group 1: mean -14.3 (SD 11.8); n=264, Group 2: mean -8.3 (SD 11); n=232; CAARS 0 90 Top=High is poor outcome; Risk of bias: Very high; Indirectness of outcome: No indirectness
- Actual outcome for Adult: CAARS ADHD symptoms score inattentive subscale (adjusted) at 24 weeks; Group 1: mean -8.1 (SD 6.9); n=264, Group 2: mean -4.4 (SD 6.4); n=232; Risk of bias: Very high; Indirectness of outcome: No indirectness
- Actual outcome for Adult: CAARS ADHD symptoms score hyperactive/impulsivity subscale (adjusted) at 24 weeks; Group 1: mean -6.2 (SD 6); n=264, Risk of bias: Very high; Indirectness of outcome: No indirectness
- Actual outcome for Adult: AISRS scale total score (adjusted) at 24 weeks; Group 1: mean -13.7 (SD 12.5); n=264, Group 2: mean -8 (SD 11); n=232; AISRS 0 54 Top=High is poor outcome; Risk of bias: Very high; Indirectness of outcome: No indirectness
- Actual outcome for Adult: AISRS scale inattentive subscale score (adjusted) at 24 weeks; Group 1: mean -7.6 (SD 7); n=264, Group 2: mean -4.4 (SD 6.3); n=232; AISRS SUBSCALE 0-27 Top=High is poor outcome; Risk of bias: Very high; Indirectness of outcome: No indirectness
- Actual outcome for Adult: AISRS scale hyperactivity subscale score (adjusted) at 24 weeks; Risk of bias: Very high; Indirectness of outcome: No indirectness
- Actual outcome for Adult: CGI-ADHD-S at 24 weeks; Risk of bias: Very high; Indirectness of outcome: No indirectness
- Actual outcome for Adult: Patients responded (based on 25% decrease from baseline on CAARS) at 24 weeks; Group 1: 180/264, Group 2: 97/232; Risk of bias: ; Indirectness of outcome: No indirectness

Protocol outcome 2: Dropped out due to adverse events at <3- or >6-months

- Actual outcome for Adult: Dropped out due to adverse events at 24 weeks; Group 1: 57/268, Group 2: 22/234; Risk of bias: High; Indirectness of outcome: No indirectness

Protocol outcome 3: Emotional dysregulation at <3- or >6-months

- Actual outcome for Adult: Montgomery–Åsberg Depression Rating Scale total score (adjusted) at 24 weeks; Group 1: mean -0.6 (SD 6.5); n=264, Group 2: mean 0.4 (SD 6.2); n=232; MADRS 0-60 Top=High is poor outcome; Risk of bias: Very high; Indirectness of outcome: No indirectness

Protocol outcomes not reported by the Quality of life at <3- or >6-months; CGI at <3- or >6-months; Behavioural outcomes at <3- or >6-months;

Study (subsidiary papers)	Young 2011 ⁷¹¹ (Wietecha 2012 ⁶⁷¹)
study	Serious adverse events at All; Risky behaviour at <3- or >6-months; Employment at >6-months; Academic outcomes (literacy and numeracy) at <3- or >6-months
Risk of bias details	All outcomes: very high risk of bias, downgraded twice for attrition bias due to (1) over 10% of the data missing overall and (2) a difference of over 10% in missing rates between groups, with an attrition rate of over 50% in the experimental group.

Study	Zarinara 2010 ⁷¹²
Study type	RCT (Patient randomised; Parallel)
Number of studies (number of participants)	1 (n=38)
Countries and setting	Conducted in Iran; Setting: Outpatient clinic and adolescent clinic at Roozbeh Psychiatric Hospital in Tehran, Iran
Line of therapy	Unclear
Duration of study	Intervention time: 6 weeks
Method of assessment of guideline condition	Adequate method of assessment/diagnosis: DSM-IV-TR
Stratum	Children (up to 18 years): Children
Subgroup analysis within study	Not applicable
Inclusion criteria	Subjects included those that clearly met the DSM-IV-TR diagnostic criteria for ADHD. Total and/or subscale scores on ADHD-RS-IV School version of at least 1.5 standard deviations above norms for patient's age and gender.
Exclusion criteria	History or current diagnosis of pervasive developmental disorders, schizophrenia or other psychiatric disorders or any current psychiatric comorbidity that required pharmacotherapy, any evidence of suicide risk and intellectual disability. Patients were also excluded if they had a chronic medical condition or hypertension/hypotension.
Recruitment/selection of patients	From the outpatient child and adolescent clinic at Roozbeh Psychiatric Hospital
Age, gender and ethnicity	Age - Range: 6-13 years old. Gender (M:F): 27:11. Ethnicity: 100% Persian
Further population details	1. ADHD subtype: Combined (100% combined). 2. Age: Children (6-12 years) (6-13 years). 3. At risk population: Not applicable / Not stated / Unclear (Not stated). 4. Comorbidities: Not applicable / Not stated / Unclear (Not stated. Psychiatric comorbidities were exclusion criteria). 5. Diagnostic method: DSM (DSM-IV-TR). 6. Line of treatment: Not applicable / Not stated / Unclear (Unclear line. Response not exclusion criteria). 7. Severity: Not applicable / Not stated / Unclear (Baseline ADHD-RS-IV scores were ~ 30

Interventions Intervention 1: Other antidepressants - Venlafaxine. Patients were randomised to receive 50-75 mg/day for syd kg and 75 mg day for >30 kg one capsule in the morning and one at midday) and week 3:75 mg/day for children >30 kg (one capsule in the morning, one at midday and one at 16:00). Duration 6 weeks. Concurrent medication/care: not stated Further details: 1. Dose: Not applicable / Not stated / Unclear (50-75 mg/day). 2. Method of titration: Fixed dose (Dose titrated according to weight). Intervention 2: CNS stimulants - Methylphenidate (including modified-release preparations) . Patients were randomised to receive 20-30 mg/day depending on weight.20mg per day for <30 kg and 30mg day for >30 kg. Titration of drug involved the following schedule: week 1: 10 mg/day(5 mg in the morning and 5 mg at mid-day), week 2: 20 mg/ day (10 mg in the morning and 10 mg at mid-day) and week 3:30 mg/day for children >30 kg (10 mg in the morning, 10 mg midday and 10 mg at mid-day) and week 3:30 mg/day for children >30 kg (10 mg in the morning, 10 mg midday and 10 mg at 16:00). Duration 6 weeks. Concurrent medication/care: not stated Further details: 1. Dose: Not applicable / Not stated / Unclear (20-30 mg/day). 2. Method of titration: Fixed dose (Titrated according to weight). Funding Academic or government funding (Grant from Tehran University of Medical Sciences)	Study	Zarinara 2010 ⁷¹²
Interventions (n=19) Intervention 1: Other antidepressants - Venlafaxine. Patients were randomised to receive 50-75 mg/day depending on weight.50 mg per day for <30 kg and 75 mg day for >30 kg. Titration of drug involved the following schedule: week 1: 25 mg/day, week 2: 50 mg/ day (one capsule in the morning and one at midday) and week 3:75 mg/day for children >30 kg (one capsule in the morning, one at midday and one at 16:00). Duration 6 weeks. Concurrent medication/care: not stated Further details: 1. Dose: Not applicable / Not stated / Unclear (50-75 mg/day). 2. Method of titration: Fixed dose (Dose titrated according to weight). (n=19) Intervention 2: CNS stimulants - Methylphenidate (including modified-release preparations) . Patients were randomised to receive 20-30 mg/day depending on weight.20mg per day for <30 kg and 30mg day for >30 kg. Titration of drug involved the following schedule: week 1: 10 mg/day(5 mg in the morning and 5 mg at mid-day), week 2: 20 mg/ day (10 mg in the morning and 10 mg at mid-day) and week 3:30 mg/day for children >30 kg (10 mg in the morning, 10 mg midday and 10 mg at 16:00). Duration 6 weeks. Concurrent medication/care: not stated Further details: 1. Dose: Not applicable / Not stated / Unclear (20-30 mg/day). 2. Method of titration: Fixed dose (Titrated according to weight).		(teacher)).
mg/day depending on weight.50 mg per day for <30 kg and 75 mg day for >30 kg. Titration of drug involved the following schedule: week 1: 25 mg/day, week 2: 50 mg/ day (one capsule in the morning and one at midday) and week 3:75 mg/day for children >30 kg (one capsule in the morning, one at midday and one at 16:00). Duration 6 weeks. Concurrent medication/care: not stated Further details: 1. Dose: Not applicable / Not stated / Unclear (50-75 mg/day). 2. Method of titration: Fixed dose (Dose titrated according to weight). (n=19) Intervention 2: CNS stimulants - Methylphenidate (including modified-release preparations) . Patients were randomised to receive 20-30 mg/day depending on weight.20mg per day for <30 kg and 30mg day for >30 kg. Titration of drug involved the following schedule: week 1: 10 mg/day(5 mg in the morning and 5 mg at mid-day), week 2: 20 mg/ day (10 mg in the morning and 10 mg at mid-day) and week 3:30 mg/day for children >30 kg (10 mg in the morning, 10 mg midday and 10 mg at 16:00). Duration 6 weeks. Concurrent medication/care: not stated Further details: 1. Dose: Not applicable / Not stated / Unclear (20-30 mg/day). 2. Method of titration: Fixed dose (Titrated according to weight).	Indirectness of population	No indirectness
Funding Academic or government funding (Grant from Tehran University of Medical Sciences)	Interventions	mg/day depending on weight.50 mg per day for <30 kg and 75 mg day for >30 kg. Titration of drug involved the following schedule: week 1: 25 mg/day, week 2: 50 mg/ day (one capsule in the morning and one at midday) and week 3:75 mg/day for children >30 kg (one capsule in the morning, one at midday and one at 16:00). Duration 6 weeks. Concurrent medication/care: not stated Further details: 1. Dose: Not applicable / Not stated / Unclear (50-75 mg/day). 2. Method of titration: Fixed dose (Dose titrated according to weight). (n=19) Intervention 2: CNS stimulants - Methylphenidate (including modified-release preparations) . Patients were randomised to receive 20-30 mg/day depending on weight.20mg per day for <30 kg and 30mg day for >30 kg. Titration of drug involved the following schedule: week 1: 10 mg/day(5 mg in the morning and 5 mg at mid-day), week 2: 20 mg/ day (10 mg in the morning and 10 mg at mid-day) and week 3:30 mg/day for children >30 kg (10 mg in the morning, 10 mg midday and 10 mg at 16:00). Duration 6 weeks. Concurrent medication/care: not stated Further details: 1. Dose: Not applicable / Not stated / Unclear (20-30 mg/day). 2. Method of titration: Fixed
	Funding	Academic or government funding (Grant from Tehran University of Medical Sciences)

RESULTS (NUMBERS ANALYSED) AND RISK OF BIAS FOR COMPARISON: VENLAFAXINE versus METHYLPHENIDATE

- Protocol outcome 1: ADHD symptoms at <3- or >6-months
 Actual outcome: Parent ADHD Rating Scale at 6 weeks; Group 1: mean -14.15 (SD 7.01); n=18, Group 2: mean -16.63 (SD 8.59); n=18; Risk of bias: Low; Indirectness of outcome: No indirectness
- Actual outcome: Teacher ADHD Rating Scale at 6 weeks; Group 1: mean -13.05 (SD 4.77); n=18, Group 2: mean -15.31 (SD 8.13); n=18; Risk of bias: Low; Indirectness of outcome: No indirectness

Protocol outcomes not reported by the study	Quality of life at <3- or >6-months; CGI at <3- or >6-months; Behavioural outcomes at <3- or >6-months; Serious adverse events at All; Dropped out due to adverse events at <3- or >6-months; Risky behaviour at <3- or >6-months; Employment at >6-months; Academic outcomes (literacy and numeracy) at <3- or >6-months; Emotional dysregulation at <3- or >6-months
Risk of bias details	Low risk of bias

D.2 Pharmacological sequencing

D.2.1 Pre-School children (under 6 years of age)

No evidence found.

D.2.2 Children and young people (6-18 years old)

Study	Carlson 2007 ¹³⁹
Study type	RCT (Patient randomised; Parallel)
Number of studies (number of participants)	1 (n=25, n=17 in treatment groups of interest)
Countries and setting	Conducted in USA; Setting: No details provided
Line of therapy	2nd line
Duration of study	Intervention time: 10 weeks (2 phases)
Method of assessment of guideline condition	Adequate method of assessment/diagnosis: DSM-IV
Stratum	Children (up to 18 years)
Subgroup analysis within study	Not applicable
Inclusion criteria	DSM-IV diagnosis of ADHD (any type), a rating on the ADHD Rating Scale Version IV Parent Reported-Investigator Reported version (ADHDRS-IV-PARENT:Inv) of at least 1.5 standard deviations above age and gender norms; and a severity rating of at least moderate on the Clinical Global Impressions Severity Scale (CGI-S). Previous treatment failure in preceding 12 months: insufficient response to an adequate stimulant trial (inadequate response was determined by the child's prescribing physician)
Exclusion criteria	Children weighing less than 22 kg or more than 60 kg at study entry were excluded. Also children that had any other Axis 1 diagnosis. Presence if comorbid oppositional defiant disorder was not an exclusion criteria. Children who had a history of intolerance or non-response to atomoxetine were excluded. All patients were required to be free of any excluded medications for at least 5 days prior to baseline ratings and randomization.
Recruitment/selection of patients	5 outpatient centres in the US

Study	Carlson 2007 ¹³⁹
Age, gender and ethnicity	Age - Mean (SD): 9.6 (1.8) - for 25 who met inclusion criteria . Gender (M:F): 21 (83%) of original 25 who met inclusion criteria were male Ethnicity: 83% Caucasian
Further population details	1. ADHD subtype: All/mixed subtypes (19 of 25 had combined subtype). 2. Age: Children (6-12 years) 3. At risk population: Not applicable / Not stated / Unclear 4. Comorbidities: Not applicable / Not stated / Unclear (12 of 25 who met inclusion criteria has oppositional defiant disorder). 5. Diagnostic method: DSM (DSM-IV diagnosis of ADHD). 6. Line of treatment: Mixed line (non-response only, mixed treatment) (None 1st line. All had prior stimulant treatment and those with insufficient response were included.). 7. Severity: Mixed (Severity of at least moderate on the CGI-S).
Extra comments	Of the 25 who met inclusion criteria: 79% met the criteria for ADHD combined subtype,50% comorbid with oppositional defiant disorder.
Indirectness of population	No indirectness
Interventions	(n=9) Intervention 1: CNS stimulants - Methylphenidate (including modified-release preparations) . Titrated to target dose of 1.08 mg/kg/day with a maximum of 1.2 mg/kg/day. 6 week trial Duration 6 week trial on OROS methylphenidate. 4 weeks previously on atomoxetine and placebo, atomoxetine sustained during OROS methylphenidate trial. Concurrent medication/care: All children received an open label 4 week trial of atomoxetine and placebo. Doses were titrated to target dose of 1.2 mg/kg/day, with a maximum of 1.4 mg/kg/day. Patients/investigators were unaware of when active augmentation would start. After 4 weeks, patients with improved symptoms remained on atomoxetine and placebo (n=4). Patients with no improvements were randomly assigned to methylphenidate or placebo. All patients were required to be free of any excluded medications for at least 5 days prior to baseline ratings and randomisation. Further details: 1. Dose: Moderate (Titrated to target dose of 1.08 mg/kg/day with a maximum of 1.2 mg/kg/day). 2. Method of titration: Titrated to optimum dose (Titrated to target dose of 1.08 mg/kg/day with a maximum of 1.2 mg/kg/day).
	(n=8) Intervention 2: No treatment - Placebo. No details. Duration 6 week trial on placebo. 4 weeks previously on atomoxetine and placebo, atomoxetine sustained during placebo trial Concurrent medication/care: All children received an open label 4 week trial of atomoxetine and placebo. Doses were titrated to target dose of 1.2 mg/kg/day, with a maximum of 1.4 mg/kg/day. Patients/investigators were unaware of when active augmentation would start. After 4 weeks, patients with improved symptoms remained on atomoxetine and placebo (n=4). Patients with no improvements were randomly assigned to methylphenidate or placebo. All patients were required to be free of any excluded medications for at least 5 days prior to baseline ratings and randomisation. Further details: 1. Dose: Not applicable / Not stated / Unclear (Placebo). 2. Method of titration: Not applicable / Not stated / Unclear (Not stated if titration was imitated in placebo group).

Study	Carlson 2007 ¹³⁹	
Funding	Study funded by industry (Eli Lilly)	
ATOMOXETINE/PLACEBO THEN PLACEBO Protocol outcome 1: Serious adverse events - Actual outcome for Children (up to 18 year bias: Very high; Indirectness of outcome: No	RESULTS (NUMBERS ANALYSED) AND RISK OF BIAS FOR COMPARISON: ATOMOXETINE/ PLACEBO THEN METHYLPHENIDATE versus ATOMOXETINE/PLACEBO THEN PLACEBO Protocol outcome 1: Serious adverse events at All - Actual outcome for Children (up to 18 years): Adverse events leading to hospitalisation/death/disability at 10 weeks; Group 1: 0/9, Group 2: 0/7; Risk of bias: Very high; Indirectness of outcome: No indirectness	
Protocol outcome 2: Dropped out due to adverse events at <3- or >6-months - Actual outcome for Children (up to 18 years): Discontinuation of treatment due to TEAEs at After 6 week trial of MPH vs placebo (phase 2); Group 1: 1/9, Group 2: 1/12; Risk of bias: Very high; Indirectness of outcome: No indirectness		
Protocol outcomes not reported by the study	Quality of life at <3- or >6-months; CGI at <3- or >6-months; ADHD symptoms at <3- or >6-months; Behavioural outcomes at <3- or >6-months; Risky behaviour at <3- or >6-months; Employment at >6-months; Academic outcomes (literacy and numeracy) at <3- or >6-months; Emotional dysregulation at <3- or >6-months	

Study (subsidiary papers)	NCT00734578 trial: Cutler 2014 ¹⁹⁷ (Wilens 2012 ⁶⁹¹)
Study type	RCT (Patient randomised; Parallel)
Number of studies (number of participants)	1 (n=461. 455 received study drug.)
Countries and setting	Conducted in USA; Setting: Multicentre (59 US sites)
Line of therapy	Unclear
Duration of study	Intervention + follow up: 9 weeks
Method of assessment of guideline condition	Adequate method of assessment/diagnosis: DSM-IV
Stratum	Children (up to 18 years)
Subgroup analysis within study	Not applicable
Inclusion criteria	Children and adolescents 6-17 years of age with a primary diagnosis of ADHD exhibiting partial but suboptimal response to a stable (>4 weeks) dose of a long acting oral psychostimulant. Suboptimal response was defined as symptom improvement in the opinion of the investigator yet persistence of mild-to-moderate ADHD symptoms of any subtype, based on a detailed psychiatric evaluation using the Kiddie-

Study (subsidiary papers)	NCT00734578 trial: Cutler 2014 ¹⁹⁷ (Wilens 2012 ⁶⁹¹)
	Schedule for Affective Disorders and Schizophrenia-Present and Lifetime version (K-SADS-PL). Subjects were required to have exhibited partial but suboptimal response to treatment with a long-acting oral psychostimulant for > 4 weeks prior to screening. A suboptimal response was documented at least 14 days before the baseline visit and confirmed at the baseline visit. Suboptimal response was defined as treatment with a stable dose of psychostimulant for >4 weeks with improvement in, yet persistence of, mild to moderate ADHD symptoms (ADHD -RS-IV total score >24 and CGI> 3) as well as investigator judgement.
Exclusion criteria	Patients with a current, controlled or uncontrolled comorbid, psychiatric diagnosis (except ODD), including any severe comorbid disorders, a history or presence cardiac abnormality and as well as participants who did not demonstrate a response to their current stimulant medication
Recruitment/selection of patients	Patients from 59 US sites from September 2008 through December 2009
Age, gender and ethnicity	Age - Range: 6-17 years. Gender (M:F): 326/129. Ethnicity: 67.7% white, 32.3% other
Further population details	1. ADHD subtype: All/mixed subtypes (All subtypes included). 2. Age: 3. At risk population: 4. Comorbidities: 5. Diagnostic method: 6. Line of treatment: 7. Severity:
Indirectness of population	Serious indirectness: Patients who did not demonstrate a response to their current stimulant were excluded.
Interventions	(n=154) Intervention 1: Guanfacine. At baseline, subjects were randomised in a 1:1:1 ratio (stratified by psychostimulant type) to receive guanfacine (GXR) on awakening and placebo at bedtime (GXR AM). 9 week treatment included dose optimisation (5 weeks), dose maintenance (3 weeks) and dose tapering (1 week). Duration 9 weeks. Concurrent medication/care: Subjects continued to take their stable morning psychostimulant dose in addition to their morning or evening dose of GXR or placebo Further details: 1. Dose: High (Mean (SD) 3.3 (1) mg/day). 2. Method of titration: Titrated to optimum dose (n=153) Intervention 2: Guanfacine. At baseline, subjects were randomised in a 1:1:1 ratio to receive placebo on awakening and GXR at bedtime (GXR PM). 9 week treatment included dose optimisation (5 weeks), dose maintenance (3 weeks) and dose tapering (1 week). Duration 9 weeks. Concurrent medication/care: Subjects continued to take their stable morning psychostimulant dose in addition to their morning or evening dose of GXR or placebo Further details: 1. Dose: High (Mean (SD) 3.2 (1) mg/day). 2. Method of titration: Titrated to optimum dose
	(n=154) Intervention 3: No treatment - Placebo. At baseline, subjects were randomised in a 1:1:1 ratio to receive placebo at both morning and bedtime in addition to their current psychostimulant dose. 9 week treatment included dose optimisation (5 weeks), dose maintenance (3 weeks) and dose tapering (1 week). Duration 9 weeks. Concurrent medication/care: subjects continued to take their stable morning psychostimulant dose in addition to their morning or evening dose of GXR or placebo Further details: 1. Dose: Not applicable / Not stated / Unclear (Placebo). 2. Method of titration: Not applicable / Not stated / Unclear (Unclear).

Study (subsidiary papers)	NCT00734578 trial: Cutler 2014 ¹⁹⁷ (Wilens 2012 ⁶⁹¹)
Funding	Study funded by industry (Clinical research was funded by Shire Development LLC. Shire provided funding to SCI and MedErgy for supporting and editing the clinical papers.)

RESULTS (NUMBERS ANALYSED) AND RISK OF BIAS FOR COMPARISON: GXR AM versus PLACEBO

Protocol outcome 1: CGI at <3- or >6-months

- Actual outcome for Children (up to 18 years): CGI-I improved or much improved or very much improved at 8 weeks; Group 1: 105/149, Group 2: 88/152; Risk of bias: High; Indirectness of outcome: No indirectness

Protocol outcome 2: ADHD symptoms at <3- or >6-months

- Actual outcome for Children (up to 18 years): ADHD-RS-IV: placebo adjusted LS mean reduction at 8 weeks; MD -4.5 (95%CI -7.5 to -1.4); Risk of bias: High; Indirectness of outcome: No indirectness
- Actual outcome for Children (up to 18 years): ADHD-RS-IV inattention subscale: placebo adjusted LS mean reduction at 8 weeks; MD -2.4 (95%CI -3.9 to -0.9); Risk of bias: High; Indirectness of outcome: No indirectness
- Actual outcome for Children (up to 18 years): ADHD-RS-IV hyperactivity/impulsivity subscale: placebo adjusted LS mean reduction at 8 weeks; MD -2.1 (95%CI -3.4 to -0.7); Risk of bias: High; Indirectness of outcome: No indirectness

Protocol outcome 3: Dropped out due to adverse events at <3- or >6-months

- Actual outcome for Children (up to 18 years): Early discontinuation of treatment due to adverse events at 9 weeks; Group 1: 4/150, Group 2: 1/154; Risk of bias: High; Indirectness of outcome: No indirectness
- Actual outcome for Children (up to 18 years): Severe TEAEs at 9 weeks; Group 1: 3/150, Group 2: 1/153; Risk of bias: High; Indirectness of outcome: No indirectness

RESULTS (NUMBERS ANALYSED) AND RISK OF BIAS FOR COMPARISON: GXR PM versus PLACEBO

Protocol outcome 1: CGI at <3- or >6-months

- Actual outcome for Children (up to 18 years): CGI-I improved or much improved or very much improved at 8 weeks; Group 1: 110/148, Group 2: 88/152; Risk of bias: High; Indirectness of outcome: No indirectness

Protocol outcome 2: ADHD symptoms at <3- or >6-months

- Actual outcome for Children (up to 18 years): ADHD-RS-IV: placebo adjusted LS mean reduction at 8 weeks; MD -5.3 (95%CI -8.3 to -2.3); Risk of bias: High; Indirectness of outcome: No indirectness
- Actual outcome for Children (up to 18 years): ADHD-RS-IV inattention subscale: placebo adjusted LS mean reduction at 8 weeks; MD -3.1 (95%CI -4.6 to -1.5); Risk of bias: High; Indirectness of outcome: No indirectness
- Actual outcome for Children (up to 18 years): ADHD-RS-IV hyperactivity/impulsivity subscale: placebo adjusted LS mean reduction at 8 weeks; MD -2.3

Study (subsidiary papers)	NCT00734578 trial: Cutler 2014 ¹⁹⁷ (Wilens 2012 ⁶⁹¹)
(95%CI -3.6 to -0.9); Risk of bias: High; Indi	rectness of outcome: No indirectness
Protocol outcome 3: Dropped out due to adverse events at <3- or >6-months - Actual outcome for Children (up to 18 years): Severe TEAEs at 9 weeks; Group 1: 10/152, Group 2: 1/153; Risk of bias: High; Indirectness of outcome: No indirectness - Actual outcome for Children (up to 18 years): Early discontinuation of treatment due to adverse events at 9 weeks; Group 1: 6/152, Group 2: 1/153; Risk of bias: High; Indirectness of outcome: No indirectness	
Protocol outcomes not reported by the study	Quality of life at <3- or >6-months; Behavioural outcomes at <3- or >6-months; Adverse events leading to hospitalisation/death/disability at All; Risky behaviour at <3- or >6-months; Employment at >6-months; Academic outcomes (literacy and numeracy) at <3- or >6-months; Emotional dysregulation at <3- or >6-

months

Study (subsidiary papers)	NCT01106430 trial: Dittmann 2014 ²⁰⁶ (Nagy 2015 ⁴⁷⁰ , Dittmann 2013 ²⁰⁷)
Study type	RCT (Patient randomised; Parallel)
Number of studies (number of participants)	1 (n=267)
Countries and setting	Conducted in Belgium, Canada, Germany, Hungary, Italy, Poland, Spain, Sweden, USA; Setting: 51 sites in 9 countries including Canada, USA, and seven European countries: Belgium, Germany, Hungary, Italy, Poland, Spain, Sweden
Line of therapy	Unclear
Duration of study	Intervention time: 9 weeks
Method of assessment of guideline condition	Adequate method of assessment/diagnosis: DSM-IV-TR criteria
Stratum	Overall
Subgroup analysis within study	Not applicable
Inclusion criteria	ADHD-RS-IV total score of 28 or higher at baseline, and an inadequate response to previous or current MPH treatment
Exclusion criteria	Intolerable adverse events from previous MPH treatment, previous exposure to amfetamine or ATX, previous treatment with more than one MPH medication, failure to respond to more than one previous course of MPH medication and good control of ADHD symptoms. Comorbid psychiatric diagnosis, conduct disorder, suicide risk, weight below 22.7 kg, suspected substance abuse and history of seizures
Recruitment/selection of patients	Study was conducted between June 2010 to July 2012 at the 51 centres in 9 countries

© NICE

2018.

All riahts reserved. Subject to Notice of riahts

Study (subsidiary papers)	NCT01106430 trial: Dittmann 2014 ²⁰⁶ (Nagy 2015 ⁴⁷⁰ , Dittmann 2013 ²⁰⁷)
	Method of titration: Titrated to optimum dose (Optimization phase involved adjustment until and 'acceptable' response was achieved. This was defined as a reduction of at least 30% from baseline ADHD-RS-IV score and a CGI-I score of 1 or 2 with tolerable side effects.). Comments: Patients to who were unable to tolerate the study drug were withdrawn from the study.
Funding	Study funded by industry (Shire)

RESULTS (NUMBERS ANALYSED) AND RISK OF BIAS FOR COMPARISON: LDX GROUP versus ATX GROUP

Protocol outcome 1: CGI at <3- or >6-months

- Actual outcome for Children (up to 18 years): CGI improvement of at least one category at Baseline to 9 weeks; Group 1: 90/95, Group 2: 84/97; Risk of bias: Low; Indirectness of outcome: No indirectness

Protocol outcome 2: ADHD symptoms at <3- or >6-months

- Actual outcome for Children (up to 18 years): ADHD-RS-IV change score (investigator rated) at Baseline to 9 weeks; Group 1: mean -26.3 (SD 11.94); n=100, Group 2: mean -19.4 (SD 12.82); n=101; Risk of bias: Low; Indirectness of outcome: No indirectness
- Actual outcome for Children (up to 18 years): ADHD-RS-IV inattentiveness subscale LS mean change. LDX ATX. (investigator rated) at Baseline to 9 weeks; MD -3.4 (95%CI -4.9 to -1.8); Risk of bias: Low; Indirectness of outcome: No indirectness
- Actual outcome for Children (up to 18 years): ADHD-RS-IV hyperactivity/impulsivity subscale LS mean change. LDX ATX. (investigator rated) at Baseline to 9 weeks; MD -3.2 (95%CI -4.6 to -1.7); Risk of bias: Low; Indirectness of outcome: No indirectness

Protocol outcome 3: Behavioural outcomes at <3- or >6-months

- Actual outcome for Children (up to 18 years): Weiss Functional Impairment Rating Scale - Parent Report (WFIRS-P) - LS mean change at Baseline to endpoint; Group 1: mean -0.35 (SD 0.3652); n=107, Group 2: mean -0.27 (SD 0.3234); n=113; Risk of bias: Low; Indirectness of outcome: No indirectness

Protocol outcome 4: Adverse events leading to hospitalisation/death/disabilityevents at All

- Actual outcome for Children (up to 18 years): Serious TEAE at Within 9 week treatment period. All patients received at least one dose of study drug. ; Group 1: 0/128, Group 2: 0/134; Risk of bias: Low; Indirectness of outcome: No indirectness

Protocol outcome 5: Dropped out due to adverse events at <3- or >6-months

- Actual outcome for Children (up to 18 years): Discontinued treatment due to adverse event at Within 9 week treatment period. All patients received at least one dose of study drug.; Group 1: 8/128, Group 2: 10/134; Risk of bias: Low; Indirectness of outcome: No indirectness

Protocol outcomes not reported by the	Quality of life at <3- or >6-months; Risky behaviour at <3- or >6-months; Employment at >6-months;
study	Academic outcomes (literacy and numeracy) at <3- or >6-months; Emotional dysregulation at <3- or >6-

Study (subsidiary papers)	NCT01106430 trial: Dittmann 2014 ²⁰⁶ (Nagy 2015 ⁴⁷⁰ , Dittmann 2013 ²⁰⁷)
	months

Study	Gadow 2014 ²⁵⁷
Study type	RCT (Patient randomised; Parallel)
Number of studies (number of participants)	1 (n=168)
Countries and setting	Conducted in USA; Setting: 4 sites in USA.
Line of therapy	2nd line
Duration of study	Intervention time: 9 weeks
Method of assessment of guideline condition	Adequate method of assessment/diagnosis: ADHD via DSM-IV criteria. Plus evidence of serious physical aggression and severe disruptive behaviour and ODD or CD.
Stratum	Children (up to 18 years)
Subgroup analysis within study	Not applicable
Inclusion criteria	Evidence of serious physical aggression as defined by parent report to a blinded clinician of a level 3 or greater on Overt Aggression Scale-M of assault against objects, others or self and severe disruptive behaviour defined as equal or above of the 90th percentile using the NCBRF D total and co-occurring ODD or CD.
Exclusion criteria	Full scale IQ<70, pregnancy, medical consideration (seizures, abnormal liver function, first degree family history of type 2 diabetes), lifetime history of pervasive developmental disorder, psychotic disorder, eating disorder, substance abuse disorder, current major depressive disorder, bipolar disorder, attempted suicide, evidence of child abuse.
Recruitment/selection of patients	Parents/guardians signed consent forms and study participants gave consent.
Age, gender and ethnicity	Age - Mean (SD): 8.9 (2). Gender (M:F): Male 77%, Female 23% . Ethnicity: 53% white/Caucasian/European geographic ancestry
Further population details	1. ADHD subtype: All/mixed subtypes (Any subtype of ADHD). 2. Age: Children (6-12 years) 3. At risk population: General population 4. Comorbidities: Not applicable / Not stated / Unclear (Mix of ODD (74%) and CD (26%)). 5. Diagnostic method: DSM (DSM-IV). 6. Line of treatment: 2nd line (non-response only, mixed treatment) (Children who did not show sufficient clinical response to OROS methylphenidate. A second treatment was added.). 7. Severity: Mixed (A rating of at least moderately ill by a blinded clinician. Severity score >/=4 CGI.).
Extra comments	Randomisation stratified by site and balanced by ODD and CD
Indirectness of population	No indirectness

Study	Gadow 2014 ²⁵⁷
Interventions	(n=84) Intervention 1: Antipsychotics - Risperidone. Medication adjusted to achieve optimal therapeutic response. Participant assessments conducted by blinded evaluator without knowledge of treatment or adverse events. Mean dose was 1.7 +/- 0.6 mg/day at week 9. Treatment given in the morning or evening. Duration 6 weeks. Concurrent medication/care: Methylphenidate dose was 46 +/- 17 mg/day at week 9. Treatment given in the morning. Parents given parent training in child behaviour management techniques throughout 9 week intervention period. Further details: 1. Dose: High (Mean dose was 1.7 +/- 0.6 mg/day). 2. Method of titration: Titrated to optimum dose (Adjusted to achieve an optimal therapeutic response). (n=84) Intervention 2: No treatment - Placebo. Medication adjusted to achieve optimal therapeutic response. Participant assessments conducted by blinded evaluator without knowledge of treatment or adverse events. Mean dose was 1.9 +/- 0.7 mg/day at week 9. Treatment given in the morning or evening. Duration 6 weeks. Concurrent medication/care: Methylphenidate dose was 45 +/- 15 mg/day at week 9. Treatment given in the morning. Parents given parent training in child behaviour management techniques throughout 9 week intervention period. Further details: 1. Dose: Not applicable / Not stated / Unclear (Placebo. 1.9 +/- 0.7 mg/day). 2. Method of titration: Titrated to optimum dose (Adjusted to achieve an optimal therapeutic response).
Funding	Academic or government funding (Study supported by grants from National Institute of Mental Health (NIMH), Case Western Reserve University, University of Pittsburgh, SUNY Stony Brook. Project supported by National Institutes of Health General Clinical Research Center grant, Clinical and Translational Science Awards, National Center for Advancing Translational Sciences grants.)

RESULTS (NUMBERS ANALYSED) AND RISK OF BIAS FOR COMPARISON: RISPERIDONE versus PLACEBO

Protocol outcome 1: ADHD symptoms at <3- or >6-months

- Actual outcome for Children (up to 18 years): ADHD-SC4 Severity Score (parent rating) at 6 weeks (9th week of complete study); Group 1: mean 0.8 (SD 0.5); n=66, Group 2: mean 1 (SD 0.7); n=71; Risk of bias: Low; Indirectness of outcome: No indirectness
- Actual outcome for Children (up to 18 years): ADHD-SC4 Severity Score (teacher rating) at 6 weeks (9th week of complete study); Group 1: mean 0.6 (SD 0.5); n=38, Group 2: mean 0.8 (SD 0.6); n=48; Risk of bias: High; Indirectness of outcome: No indirectness
- Actual outcome for Children (up to 18 years): ADHD-SC4 Severity Subscore: Attention (parent rating) at 6 weeks (9th week of complete study); Group 1: mean 0.9 (SD 0.6); n=66, Group 2: mean 1.1 (SD 0.7); n=71; Risk of bias: Low; Indirectness of outcome: No indirectness
- Actual outcome for Children (up to 18 years): ADHD-SC4 Severity Subscore: Impulsivity (parent rating) at 6 weeks (9th week of complete study); Group 1: mean 0.8 (SD 0.7); n=66, Group 2: mean 1.1 (SD 0.9); n=71; Risk of bias: Low; Indirectness of outcome: No indirectness
- Actual outcome for Children (up to 18 years): ADHD-SC4 Severity Subscore: Impulsivity (teacher rating) at 6 weeks (9th week of complete study); Group 1: mean 0.5 (SD 0.6); n=38, Group 2: mean 0.7 (SD 0.8); n=48; Risk of bias: High; Indirectness of outcome: No indirectness

Study Gadow 2014²⁵⁷

- Actual outcome for Children (up to 18 years): ADHD-SC4 Severity Subscore: Inattention (teacher rating) at 6 weeks (9th week of complete study); Group 1: mean 0.8 (SD 0.6); n=38, Group 2: mean 1 (SD 0.7); n=48; Risk of bias: High; Indirectness of outcome: No indirectness
- Actual outcome for Children (up to 18 years): ADHD-SC4 Severity Subscore: Hyperactivity (teacher rating) at 6 weeks (9th week of complete study); Group 1: mean 0.5 (SD 0.6); n=38, Group 2: mean 0.4 (SD 0.5); n=48; Risk of bias: High; Indirectness of outcome: No indirectness
- Actual outcome for Children (up to 18 years): ADHD-SC4 Severity Subscore: Hyperactivity (parent rating) at 6 weeks (9th week of complete study); Group 1: mean 0.6 (SD 0.6); n=66, Group 2: mean 0.8 (SD 0.8); n=71; Risk of bias: Low; Indirectness of outcome: No indirectness

Protocol outcome 2: Behavioural outcomes at <3- or >6-months

- Actual outcome for Children (up to 18 years): ODD DSM-IV (parent rating) at 6 weeks (9th week of complete study); Group 1: mean 0.8 (SD 0.6); n=66, Group 2: mean 1.1 (SD 0.8); n=71; Risk of bias: Low; Indirectness of outcome: No indirectness
- Actual outcome for Children (up to 18 years): ODD DSM-IV (teacher rating) at 6 weeks (9th week of complete study); Group 1: mean 0.4 (SD 0.6); n=38, Group 2: mean 0.4 (SD 0.6); n=48; Risk of bias: High; Indirectness of outcome: No indirectness
- Actual outcome for Children (up to 18 years): Peer Conflict Scale (teacher rating) at 6 weeks (9th week of complete study); Group 1: mean 0.2 (SD 0.4); n=38, Group 2: mean 0.2 (SD 0.3); n=48; Risk of bias: High; Indirectness of outcome: No indirectness
- Actual outcome for Children (up to 18 years): Peer Conflict Scale (parent rating) at 6 weeks (9th week of complete study); Group 1: mean 0.3 (SD 0.4); n=66, Group 2: mean 0.6 (SD 0.7); n=71; Risk of bias: Low; Indirectness of outcome: No indirectness
- Actual outcome for Children (up to 18 years): CD DSM-IV (parent rating) at 6 weeks (9th week of complete study); Group 1: mean 0.1 (SD 0.2); n=73, Group 2: mean 0.2 (SD 0.2); n=77; Risk of bias: Low; Indirectness of outcome: No indirectness
- Actual outcome for Children (up to 18 years): CD DSM-IV (teacher rating) at 6 weeks (9th week of complete study); Group 1: mean 0.1 (SD 0.3); n=30, Group 2: mean 0.1 (SD 0.2); n=39; Risk of bias: High; Indirectness of outcome: No indirectness

Protocol outcomes not reported by the	Quality of life at <3- or >6-months; CGI at <3- or >6-months; Adverse events leading to
study	hospitalisation/death/disability at All; Dropped out due to adverse events at <3- or >6-months; Risky
	behaviour at <3- or >6-months; Employment at >6-months; Academic outcomes (literacy and numeracy) at
	<3- or >6-months; Emotional dysregulation at <3- or >6-months

Study	Jain 2011 ³⁴⁹
Study type	RCT (Patient randomised; Parallel)
Number of studies (number of participants)	1 (n=26)
Countries and setting	Conducted in USA; Setting: 40 study sites across USA
Line of therapy	2nd line
Duration of study	Intervention time: 4 weeks intervention plus 1 week screening and 1 week washout period
Method of assessment of guideline	Adequate method of assessment/diagnosis: DSM-IV-TR criteria

Study	Jain 2011 ³⁴⁹
condition	
Stratum	Children (up to 18 years)
Subgroup analysis within study	Not applicable
Inclusion criteria	Children aged 6-12 years old. Met DSM-IV-TR criteria for ADHD. Had ADHD-RS-IV score of >/=28 at baseline after washout. Prior ADHD treatment was discontinued before washout period. Non-remitters to methylphenidate treatment.
Exclusion criteria	None detailed
Recruitment/selection of patients	Subgroup of larger study
Age, gender and ethnicity	Age - Mean (SD): 9 years old. Gender (M:F): 15 (58%) Male, 11 (42%) female. Ethnicity: Not reported
Further population details	1. ADHD subtype: All/mixed subtypes (Subtype not specified). 2. Age: Children (6-12 years) 3. At risk population: General population 4. Comorbidities: Not applicable / Not stated / Unclear (Comorbidities not specified). 5. Diagnostic method: DSM (DSM-IV-TR criteria). 6. Line of treatment: 2nd line (non-response to CNS stimulants) (Non-remitter to methylphenidate treatment). 7. Severity: Mixed (ADHD-RS >/= 28).
Indirectness of population	No indirectness
Interventions	(n=19) Intervention 1: CNS stimulants - Lisdexamfetamine dimesylate. Randomised equally to either 30 mg/day for 4 weeks, 30 mg/day for week 1 and 50 mg/day for weeks 2-4, 30 mg/day for week 1 and 50 mg/day for week 2 and 70 mg/day for weeks 3-4. Duration 4 weeks. Concurrent medication/care: 1 week washout period before LDX treatment. Further details: 1. Dose: Mixed (Varied dose from 30 mg/day to 70 mg/day depending on randomisation). 2. Method of titration: Fixed dose (Varied dose from 30 mg/day to 70 mg/day depending on randomisation). (n=7) Intervention 2: No treatment - Placebo. Placebo for 4 weeks. Duration 4 weeks. Concurrent medication/care: 1 week washout period before LDX treatment.
	Further details: 1. Dose: Not applicable / Not stated / Unclear 2. Method of titration: Fixed dose
Funding	Study funded by industry (Funded by Shire Canada Inc.)

RESULTS (NUMBERS ANALYSED) AND RISK OF BIAS FOR COMPARISON: LISDEXAMFETAMINE DIMESYLATE versus PLACEBO

Protocol outcome 1: ADHD symptoms at <3- or >6-months

- Actual outcome for Children (up to 18 years): Clinical response: >/= 30% reduction in ADHD-RS-IV total score and CGI-I of 1 or 2 at 4 weeks; Group 1: 15/19, Group 2: 3/7; Risk of bias: High; Indirectness of outcome: No indirectness

Study	Jain 2011 ³⁴⁹							
Protocol outcome 2: Serious adverse events at All - Actual outcome for Children (up to 18 years): Adverse events leading to hospitalisation/death/disability at 4 weeks; Group 1: 0/19, Group 2: 0/7 bias: High; Indirectness of outcome: No indirectness								
Protocol outcomes not reported by the study	Quality of life at <3- or >6-months; CGI at <3- or >6-months; Behavioural outcomes at <3- or >6-months; Dropped out due to adverse events at <3- or >6-months; Risky behaviour at <3- or >6-months; Employment at >6-months; Academic outcomes (literacy and numeracy) at <3- or >6-months; Emotional dysregulation at <3- or >6-months							

Study	Kollins 2011 ³⁷⁸
Study type	RCT (Patient randomised; Parallel)
Number of studies (number of participants)	1 (n=198)
Countries and setting	Conducted in USA; Setting: 22 centres in USA
Line of therapy	2nd line
Duration of study	Intervention time: 8 weeks. Dose reduced after week 5.
Method of assessment of guideline condition	Adequate method of assessment/diagnosis: Diagnostic and Statistical Manual of Mental Disorders, Fourth Edition.
Stratum	Children (up to 18 years)
Subgroup analysis within study	Not applicable
Inclusion criteria	Aged 6-17 years old. Hyperactive or combined ADHD subtype. Stable regimen of stimulant treatment (methylphenidate or amphetamine). Stimulant treatment was inadequate: total score of >/= 26 on ADHD-RS-IV after 4 weeks of stimulant treatment. Other inclusion criteria were intelligence quotient >/= 80 and BMI >/= 5th percentile for patient's age and gender.
Exclusion criteria	Current diagnosis or history of psychiatric disorder, sever co-morbid Axis I or Axis II disorder, history of conduct disorder, history of syncopal episodes or seizures, current or past drug abuse, history of clonidine intolerance, use of investigational drug within 30 days of study initiation. Significant illness or abnormality that would increase safety risk of clonidine, clinically significant electrocardiogram readings. Females of childbearing age who were pregnant or lactating or refused birth control. Concomitant use of antihypertensive medications, psychotropic drugs, oral corticosteroids, sedating antihistamines, antidiabetic medications, diet aids and bronchodilators > 3 days per week.
Age, gender and ethnicity	Age - Mean (SD): Placebo group: 10.5 (2.5), Clonidine group: 10.4 (2.5). Gender (M:F): 145 male, 52 female. Ethnicity: Race: 54% white, 27% black, 11% Hispanic, 8% other

Study	Kollins 2011 ³⁷⁸
Further population details	1. ADHD subtype: All/mixed subtypes (Hyperactive or combined ADHD subtype). 2. Age: Mixed (6-17 years old). 3. At risk population: General population 4. Comorbidities: Not applicable / Not stated / Unclear 5. Diagnostic method: DSM (Diagnostic and Statistical Manual of Mental Disorders, Fourth Edition.). 6. Line of treatment: Mixed line (non-response only, mixed treatment) 7. Severity: Mixed (Mean ADHD-RS-IV score was 39 for stimulant group and 38.9 for clonidine group).
Indirectness of population	No indirectness
Interventions	(n=102) Intervention 1: Clonidine. 0.1 - 0.4 mg/day. Patients started at 0.1 mg/day and dose could be increased by 0.1 mg per week until maximum does achieved Duration 8 weeks though reduced dose after 5 weeks. Concurrent medication/care: 58% patients were on methylphenidate and 42% on amphetamines. Further details: 1. Dose: Mixed (0.1 - 0.4 mg/day). 2. Method of titration: Titrated to optimum dose (Clonidine could be increased to reach a maximum dose). (n=96) Intervention 2: No treatment - Placebo. Placebo. Duration 8 weeks. Concurrent medication/care: 62% patients were on methylphenidate and 38% on amphetamines. Further details: 1. Dose: Not applicable / Not stated / Unclear 2. Method of titration: Not applicable / Not stated / Unclear
Funding	Study funded by industry (Study supported by Adrenex Pharmaceuticals, a Shionogi company. Medical writing assistance provided by MedThink ShiCom Inc. Dr Nicole Foreman and Dr Chao Wang (of Shionogi Inc) assisted in analysis and reviewed manuscript.)

RESULTS (NUMBERS ANALYSED) AND RISK OF BIAS FOR COMPARISON: CLONIDINE versus PLACEBO

Protocol outcome 1: CGI at <3- or >6-months

- Actual outcome for Children (up to 18 years): CGI-I at baseline to week 5; Group 1: mean 2.5 (SD 1.2); n=102, Group 2: mean 3 (SD 1.2); n=95; Risk of bias: Very high; Indirectness of outcome: No indirectness

Protocol outcome 2: ADHD symptoms at <3- or >6-months

- Actual outcome for Children (up to 18 years): ADHD-RS-IV improvement at baseline to week 5; Group 1: mean -15.7 (SD 12.3); n=102, Group 2: mean -11.5 (SD 12.2); n=95; Risk of bias: Very high; Indirectness of outcome: No indirectness
- Actual outcome for Children (up to 18 years): ADHD-RS-IV inattention subscale improvement at baseline to week 5; Group 1: mean -7.8 (SD 6.8); n=102, Group 2: mean -5.8 (SD 6.8); n=95; Risk of bias: Very high; Indirectness of outcome: No indirectness
- Actual outcome for Children (up to 18 years): ADHD-RS-IV hyperactivity/impulsivity subscale improvement at baseline to week 5; Group 1: mean -7.9 (SD 6.7); n=102, Group 2: mean -5.8 (SD 6.3); n=95; Risk of bias: Very high; Indirectness of outcome: No indirectness

Protocol outcome 3: Dropped out due to adverse events at <3- or >6-months

Study	Kollins 2011 ³⁷⁸							
- Actual outcome for Children (up to 18 years): Discontinued treatment due to TEAE at baseline to week 8; Group 1: 1/102, Group 2: 3/96; Risk of bias: Very high; Indirectness of outcome: No indirectness								
Protocol outcomes not reported by the study	Quality of life at <3- or >6-months; Behavioural outcomes at <3- or >6-months; Serious adverse events at Al Risky behaviour at <3- or >6-months; Employment at >6-months; Academic outcomes (literacy and numeracy) at <3- or >6-months; Emotional dysregulation at <3- or >6-months							

D.2.3 Adults

Study	Butterfield 2016 ¹³⁴
Study type	RCT (Patient randomised; Parallel)
Number of studies (number of participants)	1 (n=26)
Countries and setting	Conducted in USA; Setting: Conducted at the Rochester Center for Behavioural Medicine (RCBM). In Detroit, USA.
Line of therapy	2nd line
Duration of study	Intervention time: 10 weeks
Method of assessment of guideline condition	Adequate method of assessment/diagnosis: Diagnosis derived from the Diagnostic and Statistical Manual of Mental Disorders, 4th Edition. Assessed by psychiatric intake.
Stratum	Adult
Subgroup analysis within study	Not applicable
Inclusion criteria	Current ADHD diagnosis. On current treatment of stimulant medications at the time of the screening interview. Had ADHD pharmacological treatment for multiple years. There was a sub-optimal response to current treatment. This was defined as participant's dissatisfaction to clinical progress, a visit 1 baseline score of >/=28 by ADHD-RS or CGI-RS of >/=4.
Exclusion criteria	Severe comorbid psychiatric diagnoses, history of psychosis, pervasive developmental disorders, severe Axis II disorders, severe substance dependence. History of hyperthyroidism, hypertension, resting blood pressure >140 mmHg, diastolic blood pressure >90 mmHg, affiliation with study team, receiving unregulated medication, participated in a clinical trial within 30 days, weight less than 30kg or more than 120kg.
Recruitment/selection of patients	Recruited from local advertisements and the clinic's existing patient population.
Age, gender and ethnicity	Age - Mean (SD): 37.54 (12.22). Gender (M:F): 12/14. Ethnicity: 85.6% Caucasian, 11.5 African-American, 3.8% Other
Further population details	1. ADHD subtype: All/mixed subtypes (All participants had ADHD diagnosis using diagnostic criteria for adult ADHD (inattentive, hyperactive/impulsive, combined subtypes)). 2. Age: Adults 18-65 years) (Age 19-62.). 3.

Study	Butterfield 2016 ¹³⁴							
	At risk population: General population (Recruited from local advertisements and the clinic's existing patient population.). 4. Comorbidities: Not applicable / Not stated / Unclear (Excluded people with Axis 1 disorders severe Axis 2 disorders, severe substance dependence.). 5. Diagnostic method: DSM (Diagnostic and Statistical Manual of Mental Health Disorders (4th edition)). 6. Line of treatment: Not applicable / Not stated Unclear (Not first line therapy. Sub-optimal response to various ADHD medications). 7. Severity: Not applicable / Not stated / Unclear (Baseline score of >/=28 by ADHD-RS or CGI-RS of >/=4.).							
Indirectness of population	No indirectness							
Interventions	(n=13) Intervention 1: Guanfacine. 1mg on second visit and then titrated to optimum dose based on response and tolerance. Doses available were 1mg, 2mg, 3mg, 4mg. A 2 week down titration was begun on visit 9. Duration 10 weeks. Concurrent medication/care: Stimulant medication previously taken by all participants was continued throughout the study. These medications included lisdexamfetamine, mixed salts, methylphenidate. Further details: 1. Dose: Mixed (1mg on second visit and then titrated to optimum dose based on response and tolerance). 2. Method of titration: Titrated to optimum dose (n=13) Intervention 2: No treatment - Placebo. Placebo matched to guanfacine hydrochloride. Duration 10 weeks. Concurrent medication/care: Stimulant medication previously taken by all participants was continued throughout the study. These medications included lisdexamfetamine, mixed salts, methylphenidate. Further details: 1. Dose: Not applicable / Not stated / Unclear (Unclear if dose was altered). 2. Method of titration: Not applicable / Not stated / Unclear (Unclear if imitation took place).							
Funding	Academic or government funding (Study sponsorship by Shire.)							
Protocol outcome 1: ADHD symptoms at <3- or >6-months - Actual outcome for Adult: ADHD-RS at 9 weeks; Group 1: mean 11.85 (SD 7.62); n=13, Group 2: mean 10.92 (SD 8.9); n=13; ADHD-RS 0-54 Top=High is poor outcome; Risk of bias: Very high; Indirectness of outcome: No indirectness								
Protocol outcomes not reported by the study	Quality of life at <3- or >6-months; Behavioural outcomes at <3- or >6-months; Dropped out due to adverse events at <3- or >6-months; Risky behaviour at <3- or >6-months; Employment at >6-months; Academic outcomes (literacy and numeracy) at <3- or >6-months; Emotional dysregulation at <3- or >6-months							

Appendix E: Forest plots

E.1 Pharmacological efficacy

E.1.1 Children under the age of 5

Methylphenidate versus placebo

Figure 2: ADHD total symptoms parent/ teacher rated at 4 weeks (SNAP-IV parent-teacher composite scores of </=1)

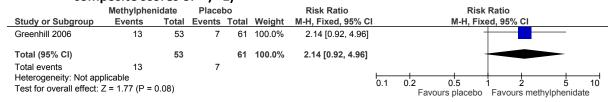


Figure 3: ADHD total symptoms parent rated at 4 weeks; Conners' Parent Rating Scale DSM-IV ADHD subscale; 0-54; lower values are beneficial

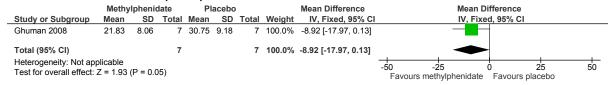
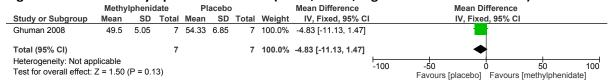


Figure 4: Behaviour symptoms at 4 weeks (CGAS; 0-100; higher values are beneficial)



Risperidone versus methylphenidate

Figure 5: ADHD total symptoms at 6 weeks (ADHD-RS total scores) parent rated; 0-54, Lower values are beneficial, final values reported

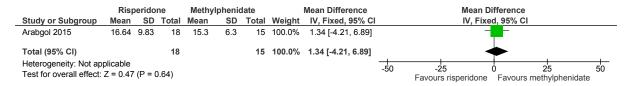


Figure 6: ADHD inattention symptoms at 6 weeks (ADHD-RS inattentive subscale) parent rated; 0-27, Lower values are beneficial

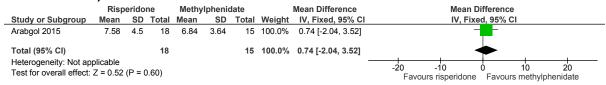
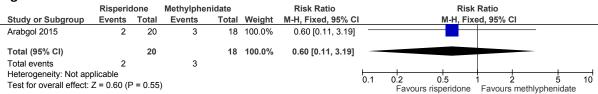


Figure 7: ADHD hyperactivity symptoms at 6 weeks (ADHD-RS hyperactive subscale) parent rated; 0-27, lower values are beneficial

	•	•							
	Ris	perido	ne	Methy	Ipheni	date		Mean Difference	Mean Difference
Study or Subgroup	Mean	SD	Total	Mean	SD	Total	Weight	IV, Fixed, 95% CI	IV, Fixed, 95% CI
Arabgol 2015	9	5.97	18	8.69	4.21	15	100.0%	0.31 [-3.18, 3.80]	_ <mark>_</mark> _
Total (95% CI)			18			15	100.0%	0.31 [-3.18, 3.80]	•
Heterogeneity: Not ap Test for overall effect:			0.86)						-20 -10 0 10 20 Favours risperidone Favours methylphenidate

Figure 8: Discontinuation due to adverse events at 6 weeks



Risperidone and methylphenidate versus methylphenidate

Figure 9: ADHD total symptoms (6 weeks PT; parent rated; CPRS total scores, low scores are beneficial, 0-81)

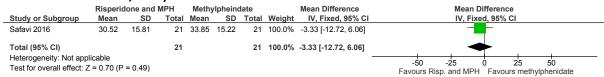


Figure 10: ADHD inattention symptoms (6 weeks PT; parent rated; CPRS inattention subscale; high is poor, 0-18)

•	,	•									
	Risperid	Risperidone and MPH Methy			Ipheni	date		Mean Difference	Mean Difference		
Study or Subgroup	Mean	SD	Total	Mean	SD	Total	Weight	IV, Fixed, 95% CI	IV, Fixed, 95% CI		
Safavi 2016	6.67	3.79	21	6.67	3.98	21	100.0%	0.00 [-2.35, 2.35]			
Total (95% CI)			21			21	100.0%	0.00 [-2.35, 2.35]			
Heterogeneity: Not applicable									-10 -5 0 5 10		
Test for overall effect: 2	Z = 0.00 (P)	= 1.00)							Favours Rish and MPH Favours MPH		

Figure 11: ADHD hyperactivity symptoms (6 weeks PT; parent rated; CPRS hyperactivity subscale; high is poor, 0-18)

	Risperid	one and	MPH	Methy	Iphenio	date		Mean Difference	Mean Difference
Study or Subgroup	Mean	SD	Total	Mean	SD	Total	Weight	IV, Fixed, 95% CI	IV, Fixed, 95% CI
Safavi 2016	7.52	3.46	21	7.14	4.21	21	100.0%	0.38 [-1.95, 2.71]	
Total (95% CI)			21			21	100.0%	0.38 [-1.95, 2.71]	
Heterogeneity: Not applicable Test for overall effect: Z = 0.32 (P = 0.75)									-4 -2 0 2 4 Favours Risp and MPH Favours MPH

Figure 12: CGI-I score of 1 or 2 (6 weeks PT)

	Risperidone and	d MPH	Methylphe	nidate		Risk Ratio	Risk	Risk Ratio		
Study or Subgroup	Events	Total	Events	Total	Weight	M-H, Fixed, 95% CI	M-H, Fix	ed, 95% CI		
Safavi 2016	16	21	13	21	100.0%	1.23 [0.82, 1.86]	-	_		
Total (95% CI)		21		21	100.0%	1.23 [0.82, 1.86]	•	•		
Total events	16		13							
Heterogeneity: Not app Test for overall effect:							0.01 0.1 Favours Methylphenidate	1 10 Favours Risp. and MPH	100	

Figure 13: Behaviour outcomes (6 weeks PT; parent rated; CPRS oppositional defiant disorder subscale; 0-18, high is poor)

	Risperide	one and	MPH	Methy	Iphenio	date		Mean Difference	Mean Difference
Study or Subgroup	Mean	SD	Total	Mean	SD	Total	Weight	IV, Fixed, 95% CI	IV, Fixed, 95% CI
Safavi 2016	7.24	3.75	21	8.76	3.86	21	100.0%	-1.52 [-3.82, 0.78]	-
Total (95% CI)			21			21	100.0%	-1.52 [-3.82, 0.78]	
Heterogeneity: Not app Test for overall effect: 2		= 0.20)							-10 -5 0 5 10 Favours Risp and MPH Favours Methylphenidate

Figure 14: Discontinued due to adverse events (6 weeks PT)

	Risperidone and	IMPH	Methylphe	nidate		Peto Odds Ratio	Peto Odds Ratio
Study or Subgroup	Events	Total	Events	Total	Weight	Peto, Fixed, 95% CI	Peto, Fixed, 95% CI
Safavi 2016	5	21	0	21	100.0%	9.17 [1.45, 58.07]	
Total (95% CI)		21		21	100.0%	9.17 [1.45, 58.07]	
Total events	5		0				
Heterogeneity: Not app Test for overall effect:							0.1 0.2 0.5 1 2 5 10 Favours Risp. and MPH Favours Methylphenidate

E.1.2 Children and adolescents (aged 5 to 18)

Immediate release methylphenidate versus placebo

Figure 15: ADHD total symptoms parent rated (4-7 week crossover trials; Abbreviated Parent Rating scale and parent rated ADHD index; lower values are beneficial; final values reported)

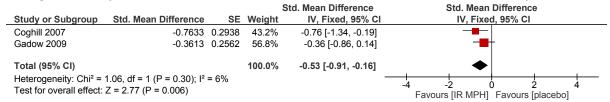


Figure 16: ADHD total symptoms parent rated (16 weeks PT; ASQ-Parent total score; 0-20; low values are beneficial; change scores reported)

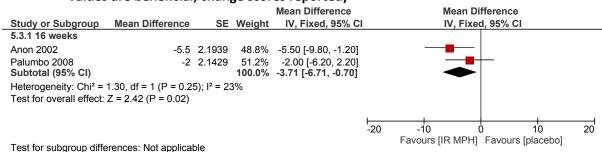


Figure 17: ADHD total symptoms parent rated (16 weeks PT; parent rated ADHD index; 0-30, lower values are beneficial; final values reported)

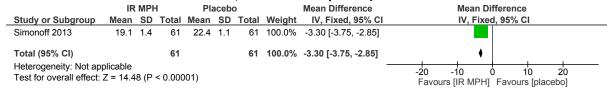


Figure 18: ADHD total symptoms teacher rated (4-7 week crossover trials; Abbreviated Parent Rating scale and parent rated ADHD index; lower values are beneficial; final values reported)

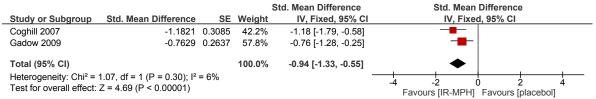


Figure 19: ADHD total symptoms teacher rated (16 weeks PT, ASQ-teacher total score; 0-20; lower values are beneficial; change scores reported)

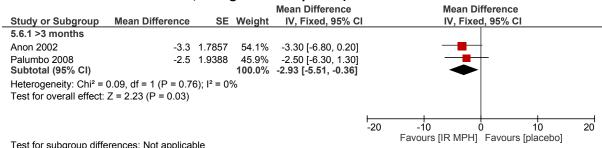


Figure 20: ADHD total symptoms teacher rated (16 weeks PT; parent rated ADHD index; 0-30 lower values are beneficial; final values reported)

	IR	MPH	4	Pla	acebo)		Mean Difference	Mean Difference
Study or Subgroup	Mean	SD	Total	Mean	SD	Total	Weight	IV, Fixed, 95% CI	IV, Fixed, 95% CI
Simonoff 2013	14.5	1.2	61	18.6	1.3	61	100.0%	-4.10 [-4.54, -3.66]	
Total (95% CI)			61			61	100.0%	-4.10 [-4.54, -3.66]	•
Heterogeneity: Not ap Test for overall effect:		0 (P	< 0.000	001)					-20 -10 0 10 20 Favours [IR MPH] Favours [placebo]

Figure 21: ADHD hyperactivity symptoms parent rated (4-8 weeks; PT; SNAP-IV and Parent Symptom Questionnaire hyperactivity subscales; lower values are beneficial; final values reported)

	Methy	Iphenio	date	PI	acebo			Std. Mean Difference	Std. Mean Difference
Study or Subgroup	Mean	SD	Total	Mean	SD	Total	Weight	IV, Fixed, 95% CI	IV, Fixed, 95% CI
Conners 1980	0.46	0.23	19	0.75	0.36	19	17.0%	-0.94 [-1.61, -0.27]	
Wolraich 2001	1.1	0.69	94	1.83	0.89	89	83.0%	-0.92 [-1.22, -0.61]	•
Total (95% CI)			113			108	100.0%	-0.92 [-1.20, -0.64]	•
Heterogeneity: Chi ² = Test for overall effect:		,	,,	2 = 0%					-1 -1 0 2 4 Favours methylphenidate Favours placebo

Figure 22: ADHD hyperactivity symptoms parent rated at 16 weeks (Conners Parent ADHD index hyperactive subscale; low scores are beneficial, 0-15)

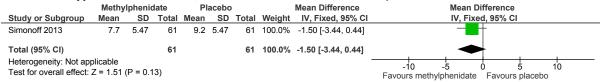


Figure 23: ADHD hyperactivity symptoms teacher rated (4 weeks; PT; SNAP-IV hyperactivity subscales; 0-3; lower values are beneficial)

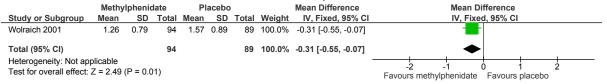


Figure 24: ADHD hyperactivity symptoms teacher rated at 16 weeks (Conners Teacher ADHD index hyperactive subscale; low scores are beneficial, 0-15)

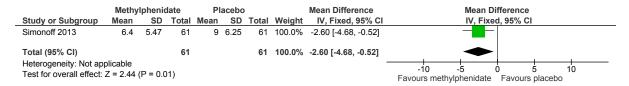


Figure 25: ADHD inattention symptoms parent rated (SNAP-IV inattention subscale) at 4 weeks; 0-3; lower values are beneficial

	IR meth	ylpheni	date	PI	acebo)		Mean Difference	Mean Difference
Study or Subgroup	Mean	SD	Total	Mean	SD	Total	Weight	IV, Fixed, 95% CI	IV, Fixed, 95% CI
Wolraich 2001	1.39	0.73	94	2	0.78	89	100.0%	-0.61 [-0.83, -0.39]	•
Total (95% CI)			94			89	100.0%	-0.61 [-0.83, -0.39]	•
Heterogeneity: Not app Test for overall effect: 2		P < 0.000	001)					-	-2 -1 0 1 2 Favours [IR-MPH] Favours [placebo]

Figure 26: ADHD inattention symptoms teacher rated (SNAP-IV inattention subscale) at 4 weeks; 0-3; lower values are beneficial

	IR meth	nylpheni	date	PI	acebo			Mean Difference	Mean Difference
Study or Subgroup	Mean	SD	Total	Mean	SD	Total	Weight	IV, Fixed, 95% CI	IV, Fixed, 95% CI
Wolraich 2001	1.26	0.79	94	1.97	0.79	89	100.0%	-0.71 [-0.94, -0.48]	·
Total (95% CI)			94			89	100.0%	-0.71 [-0.94, -0.48]	•
Heterogeneity: Not app Test for overall effect:		P < 0.000	001)						-2 -1 0 1 2 Favours [IR-MPH] Favours [placebo]

Figure 27: Clinical Global Impressions score of 1 or 2 at 3 to 9 weeks

	Methylphen	idate	Placel	oo		Risk Ratio			Risk	Ratio			
Study or Subgroup	Events	Total	Events	Total	Weight	M-H, Fixed, 95% C	l		M-H, Fix	ed, 95% (CI		
Greenhill 2002	125	154	78	156	78.9%	1.62 [1.36, 1.93]				-			
Pliszka 2000	13	20	5	18	5.4%	2.34 [1.04, 5.27]					•	—	
Wolraich 2001	45	95	15	89	15.8%	2.81 [1.69, 4.67]				_	•	-	
Total (95% CI)		269		263	100.0%	1.85 [1.56, 2.19]				•	•		
Total events	183		98										
Heterogeneity: Chi ² =	5.07, df = 2 (P	= 0.08);	$I^2 = 61\%$				0.1	0.2	0.5	<u> </u>	<u> </u>	_	10
Test for overall effect:	Z = 7.10 (P <	0.00001)				0.1		vours placebo	Favours	methylph	nenida	

Figure 28: Behavioural outcomes at 16 weeks (Children's Global Assessment Scale; 0-100; higher values are beneficial)

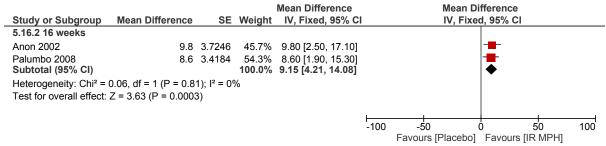


Figure 29: Discontinuation due to adverse events at 3 to 16 weeks

	Methylpher	idate	Placel	oo		Peto Odds Ratio	Peto Odds Ratio
Study or Subgroup	Events	Total	Events	Total	Weight	Peto, Fixed, 95% Cl	Peto, Fixed, 95% CI
5.17.1 <3 months							
Greenhill 2002	2	155	0	159	66.7%	7.63 [0.48, 122.58]	
Pliszka 2000	1	20	0	18	33.3%	6.69 [0.13, 338.79]	
Subtotal (95% CI)		175		177	100.0%	7.30 [0.76, 70.45]	
Total events	3		0				
Heterogeneity: Chi ² =	0.00, df = 1 (P	= 0.96);	$I^2 = 0\%$				
Test for overall effect:	Z = 1.72 (P =	0.09)					
5.17.2 >/= 3 months							
Palumbo 2008	1	29	0	30	17.1%	7.65 [0.15, 385.67]	
Simonoff 2013	5	61	0	61	82.9%	7.91 [1.33, 47.05]	
Subtotal (95% CI)		90		91	100.0%	7.87 [1.55, 39.86]	
Total events	6		0				
Heterogeneity: Chi ² =	0.00, df = 1 (P	= 0.99);	$I^2 = 0\%$				
Test for overall effect:	Z = 2.49 (P =	0.01)					
							0.1 0.2 0.5 1 2 5 10
							Favours IR-MPH Favours placebo

Figure 30: Serious adverse events at 3 weeks

_	MPH	1	Place	bo		Risk Difference		Risk D	fference		
Study or Subgroup	Events	Total	Events	Total	Weight	M-H, Fixed, 95% CI		M-H, Fix	ed, 95% CI		
Greenhill 2002	0	155	0	159	100.0%	0.00 [-0.01, 0.01]					
Total (95% CI)		155		159	100.0%	0.00 [-0.01, 0.01]			•		
Total events	0		0								
Heterogeneity: Not ap Test for overall effect:		P = 1.0	0)				-1	-0.5 Favours [IR-MPH]		.5 acebo]	1

OROS methylphenidate versus placebo

Figure 31: Quality of Life (Child Health Questionnaire at 6 weeks; 0-100, higher values are beneficial)

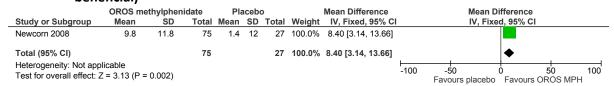


Figure 32: ADHD total symptoms parent rated at 6 weeks (CPRS total scores: 0-54, lower values are beneficial, change scores reported)

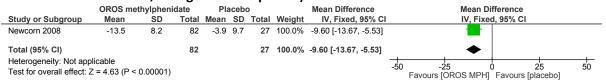


Figure 33: ADHD total symptoms parent rated at 4 weeks (SNAP-IV total scores: 0-3, lower values are beneficial, final values)

	OROS me	ethylphen	idate	PI	acebo			Mean Difference	Mean Difference
Study or Subgroup	Mean	SD	Total	Mean	SD	Total	Weight	IV, Fixed, 95% CI	IV, Fixed, 95% CI
Abikoff 2009	0.99	0.55	19	1.4	0.63	19	100.0%	-0.41 [-0.79, -0.03]	-
Total (95% CI)			19			19	100.0%	-0.41 [-0.79, -0.03]	•
Heterogeneity: Not app Test for overall effect:		= 0.03)							Favours [OROS MPH] Favours [placebo]

Figure 34: ADHD total symptoms teacher rated (SNAP-IV total scores at 4 weeks; 0-3; lower values are beneficial)

	OROS me	thylphen	idate	PI	acebo			Mean Difference	Mean Difference
Study or Subgroup	Mean	SD	Total	Mean	SD	Total	Weight	IV, Fixed, 95% CI	IV, Fixed, 95% CI
Abikoff 2009	1.13	0.46	19	1.5	0.55	19	100.0%	-0.37 [-0.69, -0.05]	•
Total (95% CI) Heterogeneity: Not app Test for overall effect: 2		= 0.02)	19			19	100.0%	-0.37 [-0.69, -0.05]	-100 -50 0 50 100 Favours [OROS-MPH] Favours [Placebo]

Figure 35: ADHD total symptoms investigator rated (7 weeks; ADHD-RS total scores; 0-54; lower values are beneficial)

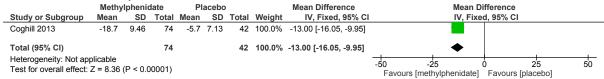


Figure 36: ADHD inattention symptoms investigator rated (ADHD-RS Inattentive subscale at 6 weeks; 0-27; lower values are beneficial

	OROS me	thylphen	idate	Pla	acebo	0		Mean Difference		Me	an Dif	ference		
Study or Subgroup	Mean	SD	Total	Mean	SD	Total	Weight	IV, Fixed, 95% CI		IV,	Fixed	, 95% CI		
Newcorn 2008	-11	7.2	82	-5.2	7.4	27	100.0%	-5.80 [-9.00, -2.60]						
Total (95% CI)			82			27	100.0%	-5.80 [-9.00, -2.60]			•			
Heterogeneity: Not app Test for overall effect:		0.0004)							-50	-25 Favours OROS	0 MPH		25 acebo	50

Figure 37: ADHD inattention symptoms teacher rated (SNAP-IV inattention subscale) at 4 weeks; 0-3; lower values are benficial

	OROS me	thylpheni	idate	PI	acebo			Mean Difference	Mean Difference
Study or Subgroup	Mean	SD	Total	Mean	SD	Total	Weight	IV, Fixed, 95% CI	IV, Fixed, 95% CI
Abikoff 2009	1.55	0.6	19	1.84	0.64	19	26.4%	-0.29 [-0.68, 0.10]	
Wolraich 2001	1.34	0.84	94	1.97	0.79	89	73.6%	-0.63 [-0.87, -0.39]	-
Total (95% CI)			113			108	100.0%	-0.54 [-0.74, -0.34]	•
Heterogeneity: Chi ² = 2 Test for overall effect: 2								-	-2 -1 0 1 2 Favours [OROS MPH] Favours [Placebo]

Figure 38: ADHD inattention symptoms parent rated (SNAP-IV inattention subscale) at 4 weeks; 0-3; lower values are benficial

	OROS me	thylpheni	date	PI	acebo			Mean Difference	Mean Difference
Study or Subgroup	Mean	SD	Total	Mean	SD	Total	Weight	IV, Fixed, 95% CI	IV, Fixed, 95% CI
Abikoff 2009	0.99	0.51	19	1.4	0.63	19	25.4%	-0.41 [-0.77, -0.05]	
Wolraich 2001	1.38	0.68	94	2	0.78	89	74.6%	-0.62 [-0.83, -0.41]	-
Total (95% CI)			113			108	100.0%	-0.57 [-0.75, -0.38]	◆
Heterogeneity: Chi ² = 0 Test for overall effect: 2									-2 -1 0 1 2 Favours [OROS MPH] Favours [Placebo]

Figure 39: ADHD hyperactivity symptoms investigator rated (ADHD-RS hyperactive subscale) at 6 weeks; 0-27, lower values are reported

	OROS me	thylphen	idate	Pla	acebo)		Mean Difference	Mean Difference
Study or Subgroup	Mean	SD	Total	Mean	SD	Total	Weight	IV, Fixed, 95% C	CI IV, Fixed, 95% CI
Newcorn 2008	-8.7	7	82	-3.8	5.5	27	100.0%	-4.90 [-7.47, -2.33]	3]
Total (95% CI)			82			27	100.0%	-4.90 [-7.47, -2.33]	•]
Heterogeneity: Not app Test for overall effect:		0.0002)							-100 -50 0 50 100 Favours OROS MPH Favours placebo

Figure 40: ADHD hyperactivity symptoms teacher rated (SNAP-IV hyperactivity subscale) at 4 weeks; 0-3; lower values are benficial

	OROS me	thylpheni	idate	Placebo				Mean Difference	Mean Difference
Study or Subgroup	Mean	SD	Total	Mean	SD	Total	Weight	IV, Fixed, 95% CI	IV, Fixed, 95% CI
Abikoff 2009	0.72	0.51	19	1.5	0.55	19	34.4%	-0.78 [-1.12, -0.44]	
Wolraich 2001	0.96	0.79	94	1.57	0.89	89	65.6%	-0.61 [-0.85, -0.37]	
Total (95% CI)			113			108	100.0%	-0.67 [-0.87, -0.47]	•
Heterogeneity: Chi ² = 0 Test for overall effect: 2								-	-2 -1 0 1 2 Favours [OROS MPH] Favours [placebo]

Figure 41: ADHD hyperactivity symptoms parent rated (SNAP-IV hyperactivity subscale) at 4 weeks; 0-3; lower values are beneficial

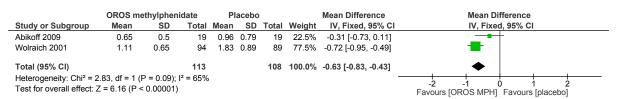


Figure 42: Clinical Global Impressions – Improvement (score of 1 or 2) at 4 to 7 weeks

	OROS metnyipne	nidate	Place	oo		RISK Ratio	RISK RATIO
Study or Subgroup	Events	Total	Events	Total	Weight	M-H, Fixed, 95% CI	I M-H, Fixed, 95% CI
Coghill 2013	57	107	13	106	45.9%	4.34 [2.53, 7.45]	
Wolraich 2001	44	94	15	89	54.1%	2.78 [1.67, 4.62]	
Total (95% CI)		201		195	100.0%	3.50 [2.42, 5.06]	•
Total events	101		28				
Heterogeneity: Chi ² =	1.41, df = 1 (P = 0.24); I ² = 29 ⁰	%				0.1 0.2 0.5 1 2 5 10
Test for overall effect:	Z = 6.64 (P < 0.0000	1)					0.1 0.2 0.5 1 2 5 10 Favours [placebo] Favours [OROS MPH]

Figure 43: Behavioural outcome at 7 weeks (WFIRS-P; high values are beneficial)

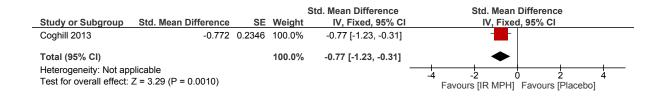


Figure 44: Academic achievement at 7 weeks (CHIP-CE academic achievement subscale); 0-100; high scores are beneficial

U					-								
	Methy	Iphenio	date	Р	lacebo			Mean Difference		Mean	Difference		
Study or Subgroup	Mean	SD	Total	Mean	SD	Total	Weight	IV, Fixed, 95% CI		IV, Fi	xed, 95% CI		
Coghill 2013	37.7	11.2	111	29.3	10.06	110	100.0%	8.40 [5.59, 11.21]					
Total (95% CI)			111			110	100.0%	8.40 [5.59, 11.21]			•		
Heterogeneity: Not appropriate Test for overall effect:		(P < 0.0	00001)						-100	-50 Favours [placeb	0 o] Favours [n	50 nethylpheni	100 date]

Figure 45: Discontinuation due to adverse events at 4 to 7 weeks

	OROS methylpher	nidate	Place	bo		Risk Ratio	Risk Ratio	
Study or Subgroup	Events	Total	Events	Total	Weight	M-H, Fixed, 95% C	CI M-H, Fixed, 95% CI	
Coghill 2013	2	112	4	111	66.1%	0.50 [0.09, 2.65]	→	
Findling 2008	2	91	1	85	17.0%	1.87 [0.17, 20.23]		٠
Wolraich 2001	1	94	1	89	16.9%	0.95 [0.06, 14.91]	i 	٠
Total (95% CI)		297		285	100.0%	0.81 [0.25, 2.62]		
Total events	5		6					
Heterogeneity: Chi ² = 0	0.81, df = 2 (P = 0.67)	; I ² = 0%)				104 00 05 4 0 5 46	ł
Test for overall effect:	Z = 0.36 (P = 0.72)						0.1 0.2 0.5 1 2 5 10 Favours OROS MPH Favours placebo	,

IR methylphenidate versus OROS methylphenidate

Figure 46: ADHD inattention symptoms teacher rated (SNAP-IV inattention subscale at 4 weeks; 0-3; lower values are beneficial)

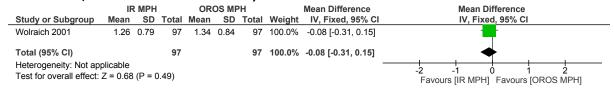


Figure 47: ADHD inattention symptoms parent rated (SNAP-IV inattention subscale at 4 weeks; 0-3; lower values are beneficial)

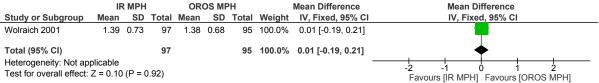


Figure 48: ADHD hyperactivity symptoms teacher rated (SNAP-IV hyperactivity subscale at 4 weeks; 0-3; lower values are beneficial)

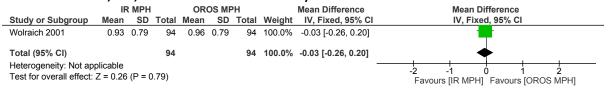


Figure 49: ADHD hyperactivity symptoms parent rated (SNAP-IV hyperactivity subscale at 4 weeks; 0-3; lower values are beneficial)

	IF	R MPH		OROS MPH				Mean Difference	Mean Difference					
Study or Subgroup	Mean	SD	Total	Mean	SD	Total	Weight	IV, Fixed, 95% CI			IV, Fixe	d, 95% C		
Wolraich 2001	1.1	0.69	94	1.11	0.65	94	100.0%	-0.01 [-0.20, 0.18]						
Total (95% CI)			94			94	100.0%	-0.01 [-0.20, 0.18]						
Heterogeneity: Not appreciate the Test for overall effect:			0.92)						-	2 - Favours	1 [IR MPH]	0 Favours	I I [OROS	2 MPH]

Figure 50: Clinical global impressions - improvement (score of 1 or 2) at 4 weeks

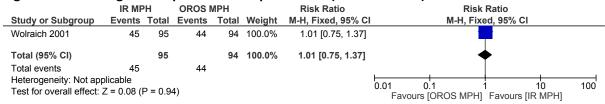


Figure 51: Discontinuation due to adverse events at 4 weeks



Lisdexamfetamine versus placebo

Figure 52: ADHD total symptoms investigator rated (ADHD-RS total scores; 0-54, low values are beneficial)

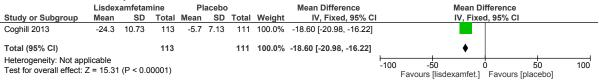


Figure 53: CGI-I scores of 1 or 2 at 7 weeks

	Lisdexamfeta	amine	Placel	bo		Risk Ratio		Risk	Ratio	
Study or Subgroup	Events	Total	Events	Total	Weight	M-H, Fixed, 95% CI		M-H, Fix	ed, 95% CI	
Coghill 2013	75	104	13	106	100.0%	5.88 [3.49, 9.92]			_	
Total (95% CI)		104		106	100.0%	5.88 [3.49, 9.92]			•	
Total events	75		13							
Heterogeneity: Not ap Test for overall effect:		.00001)					0.01	0.1 Favours [Placebo]	1 10 Favours [Lisdexamf	100 etamin]

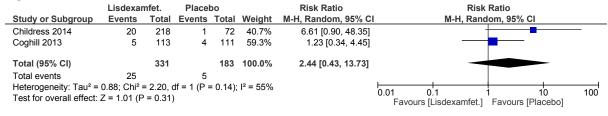
Figure 54: Academic achievement at 7 weeks (CHIP-CE academic achievement subscale); 0-100, high scores are beneficial

	Lisdex	amfetan	nine	Р	lacebo			Mean Difference		Mean	Difference		
Study or Subgroup	Mean	SD	Total	Mean	SD	Total	Weight	IV, Fixed, 95% CI		IV, Fi	xed, 95% CI		
Coghill 2013	40.3	10.54	111	29.3	10.06	110	100.0%	11.00 [8.28, 13.72]					
Total (95% CI)			111			110	100.0%	11.00 [8.28, 13.72]			•		
Heterogeneity: Not app Test for overall effect: 2		P < 0.00	001)						-100	-50 Favours [placeb	0 o] Favours [l	50 lisdexamfeta	100 min]

Figure 55: Behavioural outcomes at 7 weeks (WFIRS-P); 0-3; low values are benficial

	Lisdexamfetamine				lacebo			Mean Difference	Mean Difference					
Study or Subgroup	Mean	SD	Total	Mean	SD	Total	Weight	IV, Fixed, 95% CI			IV, Fixe	d, 95% CI		
Coghill 2013	0.71	0.45	111	1.04	0.467	110	100.0%	-0.33 [-0.45, -0.21]						
Total (95% CI)			111			110	100.0%	-0.33 [-0.45, -0.21]			♦			
Heterogeneity: Not app Test for overall effect:		P < 0.00	001)					-	-2 Favo	2 - ours [lisde	+ -1 examfet.]	0 Favours	1 [placebo]	2

Figure 56: Discontinuation due to adverse events at 4-7 weeks



Methylphenidate versus lisdexamfetamine

Figure 57: ADHD total symptoms investigator rated at 7 weeks (ADHD-RS total scores); 0-72; low values are beneficial

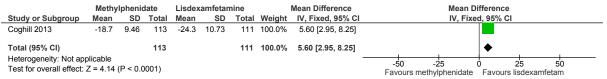


Figure 58: CGI-I scores of 1 or 2 at 7 weeks

	Methylphei	nidate	Lisdexamfe	tamine		Risk Ratio			Ris	k Ratio			
Study or Subgroup	Events	Total	Events	Total	Weight	M-H, Fixed, 95% CI			M-H, Fi	xed, 95% C	1		
Coghill 2013	57	107	75	104	100.0%	0.74 [0.60, 0.91]				-			
Total (95% CI)		107		104	100.0%	0.74 [0.60, 0.91]			•				
Total events	57		75										
Heterogeneity: Not ap Test for overall effect:	•	0.006)					0.1	0.2 Favours lis	0.5 dexamfetamine	1 Favours	2 s methylphenida	te	10

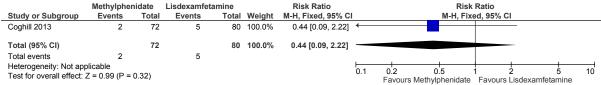
Figure 59: Behavioural outcomes at 7 weeks (WFIRS-P; 0-3; low values are beneficial)

	Meth	ylphenid	late	Lisdex	amfetan	nine		Mean Difference		Mea	n Difference		
Study or Subgroup	Mean	SD	Total	Mean	SD	Total	Weight	IV, Fixed, 95% CI		IV, F	ixed, 95% CI		
Coghill 2013	0.79	0.4441	111	0.71	0.45	111	100.0%	0.08 [-0.04, 0.20]					
Total (95% CI)			111			111	100.0%	0.08 [-0.04, 0.20]			•		
Heterogeneity: Not ap Test for overall effect:		(P = 0.18	3)						-2 Favours m	-1 nethylphenida	0 ate Favours	1 lisdexamfeta	2 amine

Figure 60: Academic achievement at 7 weeks (CHIP-CE academic achievement subscale); 0-100, final values reported; high scores are beneficial

	Methy	Iphenio	date	Lisdex	amfetar	nine		Mean Difference		Mear	Difference		
Study or Subgroup	Mean	SD	Total	Mean	SD	Total	Weight	IV, Fixed, 95% CI		IV, F	ixed, 95% CI		
Coghill 2013	37.7	11.2	111	40.3	10.54	111	100.0%	-2.60 [-5.46, 0.26]					
Total (95% CI)			111			111	100.0%	-2.60 [-5.46, 0.26]			•		
Heterogeneity: Not appropriate to the Test for overall effect:		(P = 0.0	07)						-100	-50 Favours lisdexamfetamir	0 ne Favours	50 methylphenidate	100

Figure 61: Discontinuation due to adverse events at 7 weeks



Atomoxetine versus placebo

Figure 62: Quality of Life at 8 to 10 weeks (CHQ and CHIP-CE; change scores reported; high values are beneficial)

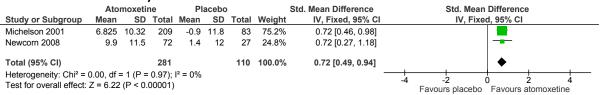


Figure 63: Quality of Life at 8 to 10 weeks (KINDL-R; 0-100; final values reported; high values are beneficial)

	Ato	moxetii	ne	Р	lacebo			Mean Difference		Mean I	Difference		
Study or Subgroup	Mean	SD	Total	Mean	SD	Total	Weight	IV, Fixed, 95% CI		IV, Fix	ed, 95% CI		
Wehmeier 2011b	68.8	11.87	121	60.9	13.72	59	100.0%	7.90 [3.81, 11.99]					
Total (95% CI)			121			59	100.0%	7.90 [3.81, 11.99]			•		
Heterogeneity: Not app Test for overall effect:		(P = 0.	0002)						-100	-50 Favours placebo	0 Favours a	50 tomoxetine	100

Figure 64: Treatment response at 6 to 12 weeks (defined as 25% reduction in ABC-H and CGI-I of 1 or 2 or a 25% reduction on ADHD-RS investigator rated total scores)

					_			•					
	Atomox	etine	Place	bo		Risk Ratio			Risk	Ratio			
Study or Subgroup	Events	Total	Events	Total	Weight	M-H, Random, 95% Cl			M-H, Rand	dom, 95	% CI		
Arnold 2006	9	16	4	16	42.0%	2.25 [0.87, 5.83]			-		-	_	
Geller 2007	54	64	10	69	58.0%	5.82 [3.25, 10.43]					_		→
Total (95% CI)		80		85	100.0%	3.91 [1.54, 9.89]				_			_
Total events	63		14										
Heterogeneity: Tau ² =	0.30; Chi ² :	= 2.84,	df = 1 (P =	= 0.09);	$I^2 = 65\%$		<u> </u>	-	0.5	<u> </u>			10
Test for overall effect:	Z = 2.87 (P	9 = 0.004	4)				0.1	Favo	urs placebo	Favou	z rs atomo	xetine	

Figure 65: ADHD total symptoms at 6 to 13 weeks (ADHD-RS and SNAP-IV total scores; investigator rated); low scores are beneficial, final values and change scores reported

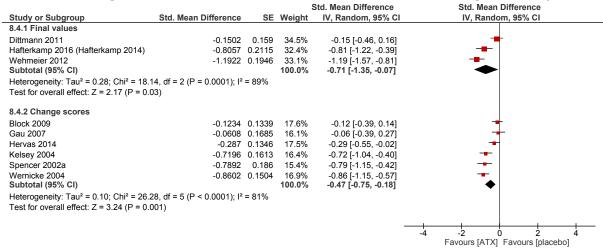


Figure 66: ADHD total symptoms teacher rated at 6 to 9 weeks (multiple scales including ADHD-RS and SNAP-IV total scores; low scores are beneficial)

	Ato	moxetir	1e	PI	acebo			Std. Mean Difference	Std. Mean Difference
Study or Subgroup	Mean	SD	Total	Mean	SD	Total	Weight	IV, Fixed, 95% CI	IV, Fixed, 95% CI
Dell'Agnello 2009	21.8	8.9	100	28.4	6.1	32	15.7%	-0.79 [-1.20, -0.38]	- - -
Gau 2007	-6.8	16.9	72	0.8	10.3	34	15.4%	-0.50 [-0.91, -0.09]	
Kratochvil 2011	-13.2	11.2	44	-5.8	8.4	49	14.8%	-0.75 [-1.17, -0.33]	
Takahashi 2009	-10.65	8.362	180	-8.1	7.1	61	30.9%	-0.32 [-0.61, -0.02]	-
Weiss 2005	-14.5	10	123	-7.2	9.7	51	23.3%	-0.73 [-1.07, -0.40]	-
Total (95% CI)			519			227	100.0%	-0.58 [-0.74, -0.42]	♦
Heterogeneity: Chi ² = Test for overall effect:				² = 30%					-4 -2 0 2 4 Favours atomoxetine Favours placebo

Figure 67: ADHD total symptoms teacher rated at 16 weeks (ADHD-RS total scores; 0-54, low scores are beneficial)

	Ato	omoxetine	Э	- 1	Placebo			Mean Difference		Mean D	ifference		
Study or Subgroup	Mean	SD	Total	Mean	SD	Total	Weight	IV, Fixed, 95% CI		IV, Fixe	ed, 95% CI		
Wietecha 2013	-8.26	10.3859	21	-3.6	10.3859	22	100.0%	-4.66 [-10.87, 1.55]		-	+		
Total (95% CI)			21			22	100.0%	-4.66 [-10.87, 1.55]		•	-		
Heterogeneity: Not ap Test for overall effect:		(P = 0.14))						-50	-25 Favours atomoxetine	0 Favours	25 olacebo	50

Figure 68: ADHD total symptoms parent rated at 4 to 12 weeks (multiple scales including ADHD-RS and CPRS total scores; low scores are beneficial; change scores reported)

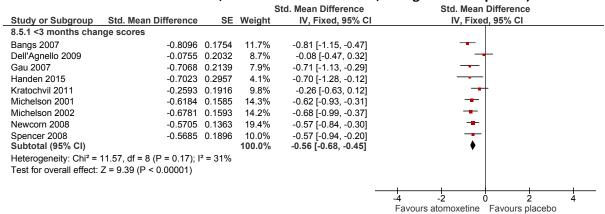


Figure 69: ADHD total symptoms parent rated at 4 weeks (ADHD-RS total scores; 0-54; low scores are beneficial; final values reported)

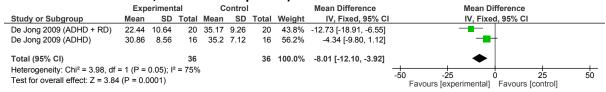


Figure 70: ADHD total symptoms parent rated at 12-18 weeks (ADHD-RS total scores; 0-54; low scores are beneficial)

	Ato	noxetir	ne .	P	lacebo			Mean Difference	Mean Difference
Study or Subgroup	Mean	SD	Total	Mean	SD	Total	Weight	IV, Fixed, 95% CI	IV, Fixed, 95% CI
Allen 2005	-10.9	10.9	74	-4.9	10.3	71	56.9%	-6.00 [-9.45, -2.55]	-
Montoya 2009	26.3	12.7	100	34.8	12.3	51	38.5%	-8.50 [-12.69, -4.31]	
Wietecha 2013	-18.07	41.15	62	-11.77	25.835	58	4.5%	-6.30 [-18.51, 5.91]	
Total (95% CI)			236			180	100.0%	-6.98 [-9.58, -4.37]	◆
Heterogeneity: Chi ² =		•	,.	² = 0%					-50 -25 0 25 50
Test for overall effect:	Z = 5.25	(P < 0.0	00001)						Favours [atomoxetine] Favours [placebo]

Figure 71: ADHD inattention symptoms at 6 to 9 weeks (ADHD-RS inattentive subscale Investigator rated; 0-27; low scores are beneficial; final values and change scores reported)

	Ato	moxetin	e	F	Placebo			Mean Difference	Mean Difference
Study or Subgroup	Mean	SD	Total	Mean	SD	Total	Weight	IV, Fixed, 95% CI	IV, Fixed, 95% CI
Arnold 2006	11.2	5.53	16	13.63	5.7	16	7.2%	-2.43 [-6.32, 1.46]	
Gau 2007	-8.7	6.1	69	-5.2	7.2	29	12.2%	-3.50 [-6.49, -0.51]	
Hafterkamp 2016 (Hafterkamp 2014)	17.2	4.4771	48	19.9	4.1778	49	36.7%	-2.70 [-4.42, -0.98]	-
Kelsey 2004	-8.3	8	126	-4.1	6.1	60	25.2%	-4.20 [-6.28, -2.12]	
Spencer 2002a	-7.5	7.2	64	-3	6.6	61	18.6%	-4.50 [-6.92, -2.08]	
Total (95% CI)			323			215	100.0%	-3.49 [-4.54, -2.45]	•
Heterogeneity: $Chi^2 = 2.21$, $df = 4$ (P = Test for overall effect: Z = 6.55 (P < 0.00)		= 0%						_	-20 -10 0 10 20 Favours atomoxetine Favours placebo

Figure 72: ADHD inattention symptoms at 6 to 16 weeks (ADHD-RS inattentive subscale teacher rated; 0-27; low scores are beneficial)

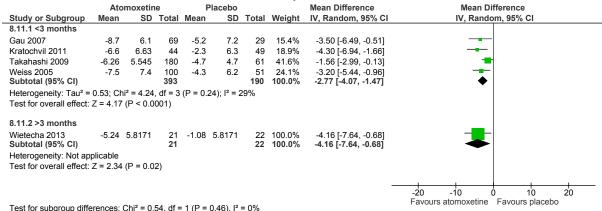


Figure 73: ADHD inattention symptoms at 4 to 12 weeks (ADHD-RS and SNAP-IV inattentive subscale; parent rated); low scores are beneficial; change scores reported

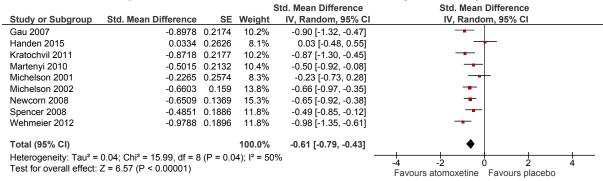


Figure 74: ADHD inattention symptoms at 4 weeks (ADHD-RS inattentive subscale; parent rated; 0-27 low scores are beneficial; final values reported)

		ATX		PI	acebo			Mean Difference	Mean Difference
Study or Subgroup	Mean	SD	Total	Mean	SD	Total	Weight	IV, Fixed, 95% CI	IV, Fixed, 95% CI
De Jong 2009 (ADHD + RD)	12.25	5.46	20	18.28	4.87	20	43.4%	-6.03 [-9.24, -2.82]	
De Jong 2009 (ADHD)	15.27	4.36	16	17.82	3.72	16	56.6%	-2.55 [-5.36, 0.26]	
Total (95% CI)			36			36	100.0%	-4.06 [-6.17, -1.95]	•
Heterogeneity: Chi ² = 2.56, df Test for overall effect: Z = 3.77			I ² = 61	%					-20 -10 0 10 20 Favours [ATX] Favours [Placebo]

Figure 75: ADHD inattention symptoms at 12 to 18 weeks (ADHD-RS inattentive subscale; parent rated; 0-27; low scores are beneficial)

	Favou	ırs [A	TX]	Pla	aceb	0		Mean Difference	Mean Difference
Study or Subgroup	Mean	SD	Total	Mean	SD	Total	Weight	IV, Fixed, 95% CI	IV, Fixed, 95% CI
Allen 2005	-5.7	6.7	74	-2.7	6.8	71	25.4%	-3.00 [-5.20, -0.80]	
Montoya 2009	14.5	6.5	100	19.6	5.9	51	28.9%	-5.10 [-7.16, -3.04]	
Wietecha 2013	-9.82	6.2	120	-6.83	5.8	89	45.7%	-2.99 [-4.63, -1.35]	=
Total (95% CI)			294			211	100.0%	-3.60 [-4.71, -2.49]	•
Heterogeneity: Chi ² = Test for overall effect:		,	,,		%				-20 -10 0 10 20 Favours [ATX] Favours [placebo]

Figure 76: ADHD hyperactivity symptoms at 6 to 9 weeks (ADHD-RS hyperactivity subscale, investigator rated); 0-27; low values are beneficial, change scores and final values reported

	Ato	moxetin	ie	F	Placebo			Mean Difference	Mean Difference
Study or Subgroup	Mean	SD	Total	Mean	SD	Total	Weight	IV, Fixed, 95% CI	IV, Fixed, 95% CI
Arnold 2006	10.4	6.88	16	14.5	7.39	16	4.8%	-4.10 [-9.05, 0.85]	
Gau 2007	-8.7	5.5	69	-4.1	6.9	29	14.6%	-4.60 [-7.43, -1.77]	
Hafterkamp 2016 (Hafterkamp 2014)	14.5	5.1658	48	18.4	4.8741	49	29.2%	-3.90 [-5.90, -1.90]	
Kelsey 2004	-8.5	7.5	126	-2.9	5.8	60	30.2%	-5.60 [-7.57, -3.63]	-
Spencer 2002a	-8	7.4	64	-2.5	5.9	61	21.3%	-5.50 [-7.84, -3.16]	
Total (95% CI)			323			215	100.0%	-4.87 [-5.95, -3.78]	•
Heterogeneity: $Chi^2 = 1.84$, $df = 4$ (P = Test for overall effect: Z = 8.83 (P < 0.0)		= 0%						_	-20 -10 0 10 20 Favours atomoxetine Favours placebo

Figure 77: ADHD hyperactivity symptoms teacher rated at 4 to 12 weeks (ADHD-RS hyperactivity subscale; 0-27; low values are beneficial)

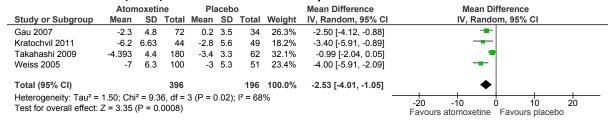


Figure 78: ADHD hyperactivity symptoms teacher rated at 18 weeks (ADHD-RS hyperactivity subscale; 0-27; low values are beneficial)

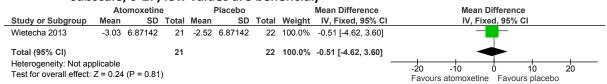


Figure 79: ADHD hyperactivity symptoms parent rated at 4 to 12 weeks (multiple scales including ADHD-RS and CPRS hyperactivity subscales; low values are beneficial; change scores reported)

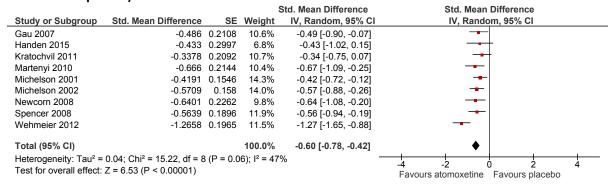


Figure 80: ADHD hyperactivity symptoms at 4 weeks (ADHD-RS hyperactivity subscale, parent rated; 0-27; low values are beneficial; final values reported)

ATX Placeb								Mean Difference	Mean Difference
Study or Subgroup	Mean	SD	Total	Mean	SD	Total	Weight	IV, Random, 95% CI	IV, Random, 95% CI
De Jong 2009 (ADHD + RD)	10.32	5.68	20	17.03	5.01	20	48.7%	-6.71 [-10.03, -3.39]	
De Jong 2009 (ADHD)	15.51	4.56	16	17.24	3.84	16	51.3%	-1.73 [-4.65, 1.19]	
Total (95% CI)			36			36	100.0%	-4.16 [-9.03, 0.72]	
Heterogeneity: Tau ² = 9.86; CI Test for overall effect: Z = 1.67	,	1 (P = 0	0.03); I²	= 79%	b			-20 -10 0 10 20 Favours [ATX] Favours [Placebo]	

Figure 81: ADHD hyperactivity symptoms at 12 to 18 weeks (ADHD-RS hyperactivity subscales, parent rated; 0-27; low values are beneficial)

Allen 2005 -5.2 5.3 74 -2.1 4.8 71 63.5% -3.10 [-4.74, -1.46] Montoya 2009 11.9 7.3 100 15.2 7.7 51 26.4% -3.30 [-5.85, -0.75] Wietecha 2013 -3.03 6.8714 21 -2.52 6.8714 22 10.2% -0.51 [-4.62, 3.60]		Ato	moxetin	ie	F	Placebo			Mean Difference	Mean Difference				
Montoya 2009 11.9 7.3 100 15.2 7.7 51 26.4% -3.30 [-5.85, -0.75] Wietecha 2013 -3.03 6.8714 21 -2.52 6.8714 22 10.2% -0.51 [-4.62, 3.60]	Study or Subgroup	Mean	SD	Total	Mean	SD	Total	Weight	IV, Fixed, 95% CI	IV, Fixed, 95% CI				
Wietecha 2013 -3.03 6.8714 21 -2.52 6.8714 22 10.2% -0.51 [-4.62, 3.60]	Allen 2005	-5.2	5.3	74	-2.1	4.8	71	63.5%	-3.10 [-4.74, -1.46]	-				
	Montoya 2009	11.9	7.3	100	15.2	7.7	51	26.4%	-3.30 [-5.85, -0.75]	-				
Total (95% CI) 195 144 100.0% -2.89 [.4.201.58]	Wietecha 2013	-3.03	6.8714	21	-2.52	6.8714	22	10.2%	-0.51 [-4.62, 3.60]					
10tal (30% oi)	Total (95% CI)			195			144	100.0%	-2.89 [-4.20, -1.58]	◆				

Figure 82: CGI-I score of 1 or 2 at 4 to 13 weeks

	Atomoxetine					Risk Ratio	Risk Ratio
Study or Subgroup	Events	Total	Events	Total	Weight	M-H, Fixed, 95% C	I M-H, Fixed, 95% CI
Arnold 2006	9	16	4	16	5.0%	2.25 [0.87, 5.83]	+
Bangs 2007	33	69	12	67	15.2%	2.67 [1.51, 4.72]	
Hafterkamp 2016 (Hafterkamp 2014)	9	48	4	49	5.0%	2.30 [0.76, 6.96]	
Huss 2014	63	112	49	111	61.6%	1.27 [0.98, 1.66]	
Kratochvil 2011	18	49	10	44	13.2%	1.62 [0.84, 3.12]	 •
Total (95% CI)		294		287	100.0%	1.63 [1.31, 2.03]	•
Total events	132		79				
Heterogeneity: Chi ² = 7.02, df = 4 (P =	0.13); $I^2 = 4$	43%					0.1 0.2 0.5 1 2 5 10
Test for overall effect: Z = 4.38 (P < 0.0	0001)						0.1 0.2 0.5 1 2 5 10 Favours placebo Favours atomoxetine

Figure 83: Behavioural measures at 6 to 12 weeks (multiple scales including ABC and childrens' social behaviour questionnaire; final values and change scores, low scores are beneficial)

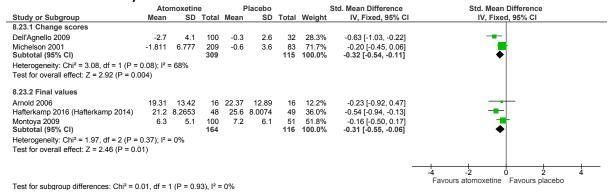


Figure 84: Academic achievement at 12 weeks (CHIP-PRF Achievement subscale; high scores are beneficial, range 0-30)

	Ato	Atomoxetine Placebo						Mean Difference	Mean Difference				
Study or Subgroup	Mean	SD	Total	Mean	SD	Total	Weight	IV, Fixed, 95% CI	IV, Fixed, 95% CI				
Montoya 2009	4.94	13.03	99	1.55	11.3	50	100.0%	3.39 [-0.66, 7.44]	+				
Total (95% CI)		99 50						3.39 [-0.66, 7.44]	•				
Heterogeneity: Not applicable Test for overall effect: Z = 1.64 (P = 0.10)									-20 -10 0 10 20 Favours placebo Favours atomoxetine				

Figure 85: Discontinuation due to adverse events at 3 to 10 weeks

•	Atomox	etine	Placebo Pe			Peto Odds Ratio		Peto Odds Ratio	
Study or Subgroup	Events	Total	Events	Total	Weight	Peto, Fixed, 95% CI		Peto, Fixed, 95% CI	
Arnold 2006	1	16	0	16	1.3%	7.39 [0.15, 372.38]	_		
Block 2009	3	195	2	93	5.6%	0.70 [0.11, 4.62]		•	
Dell'Agnello 2009	3	105	0	32	2.7%	3.76 [0.25, 55.62]		-	\longrightarrow
Dittmann 2011 (slow)	8	121	1	59	9.8%	2.80 [0.67, 11.63]		-	\longrightarrow
Gau 2007	1	72	0	34	1.1%	4.36 [0.07, 290.40]	←	•	\longrightarrow
Handen 2015	11	53	18	46	26.7%	0.42 [0.18, 0.99]			
Hervas 2014	5	112	2	111	8.8%	2.39 [0.53, 10.74]		-	\longrightarrow
Kelsey 2004	6	133	1	64	7.7%	2.35 [0.47, 11.74]			\longrightarrow
Kratochvil 2011	0	44	3	49	3.8%	0.14 [0.01, 1.42]	←-		
Michelson 2001	7	213	0	84	7.2%	4.15 [0.79, 21.87]		- 	$\overline{}$
Michelson 2002	2	85	1	86	3.8%	1.99 [0.20, 19.36]		-	—
Spencer 2008	2	61	1	56	3.8%	1.81 [0.18, 17.77]		-	\neg
Takahashi 2009	2	183	0	62	2.0%	3.84 [0.16, 93.56]	-	•	\rightarrow
Wehmeier 2011	3	63	2	62	6.3%	1.49 [0.25, 8.84]			—
Wehmeier 2012	1	63	1	62	2.6%	0.98 [0.06, 15.91]	\leftarrow	+	\neg
Weiss 2005	6	101	0	52	6.7%	4.79 [0.86, 26.69]		•	\rightarrow
Total (95% CI)		1620		968	100.0%	1.35 [0.87, 2.11]			
Total events	61		32						
Heterogeneity: Chi ² = 19	9.38. df = 1	15 (P = 0).20): I ² =	23%			<u> </u>		
Test for overall effect: Z	,	,	- ,, -	- /-				0.2 0.5 1 2 5 avours atomoxetine Favours placebo	10

Figure 86: Discontinuation due to adverse events at 12-18 weeks

	Atomox	etine	Placel	00		Risk Ratio	Risk Ratio
Study or Subgroup	Events	Total	Events	Total	Weight	M-H, Fixed, 95% CI	I M-H, Fixed, 95% CI
Allen 2005	2	76	1	72	51.0%	1.89 [0.18, 20.45]	
Geller 2007	1	87	1	89	49.0%	1.02 [0.07, 16.10]	+
Total (95% CI)		163		161	100.0%	1.47 [0.25, 8.71]	
Total events	3		2				
Heterogeneity: Chi ² = Test for overall effect:				%			0.1 0.2 0.5 1 2 5 1 Favours atomoxetine Favours placebo

Figure 87: Serious adverse events at 6 to 10 weeks

	Atomox	etine	Placel	bo		Risk Difference	Risk Difference
Study or Subgroup	Events	Total	Events	Total	Weight	M-H, Fixed, 95% CI	M-H, Fixed, 95% CI
Martenyi 2010	0	72	0	33	32.8%	0.00 [-0.04, 0.04]	+
Takahashi 2009	1	183	0	62	67.2%	0.01 [-0.02, 0.03]	•
Total (95% CI)		255		95	100.0%	0.00 [-0.02, 0.03]	♦
Total events	1		0				
Heterogeneity: Chi ² = Test for overall effect:	,		,,	1%			-1 -0.5 0 0.5 1 Favours atomoxetine Favours placebo

Atomoxetine versus methylphenidate

Figure 88: Quality of life (Child Health Questionnaire) at 6 weeks; 0-100, higher values are beneficial

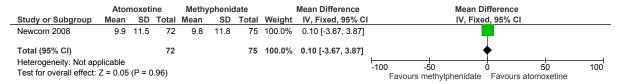


Figure 89: ADHD total symptoms parent rated (CPRS and ADHD-RS total scores) at 6-8 weeks; lower values are beneficial

	Ator	Atomoxetine Methyphenidate						Std. Mean Difference	Std. Mean Difference			
Study or Subgroup	Mean	SD	Total	Mean	SD	Total	Weight	IV, Fixed, 95% CI	IV, Fixed, 95% CI			
Newcorn 2008	-10.9	9.2	78	-13.5	8.2	76	31.8%	0.30 [-0.02, 0.61]				
Wang 2007	-21.1	10.3	162	-21.6	9.6	164	68.2%	0.05 [-0.17, 0.27]	•			
Total (95% CI)			240			240	100.0%	0.13 [-0.05, 0.31]	•			
Heterogeneity: Chi ² = Test for overall effect:				; I ² = 37 ⁹	%				-4 -2 0 2 4 Favours atomoxetine Favours methylphenidate			

Figure 90: ADHD inattention symptoms parent rated (CPRS and ADHD-RS inattentive subscale; at 6-8 weeks; lower values are beneficial)

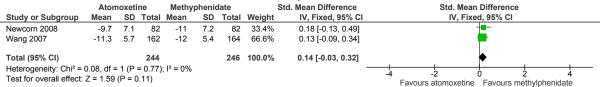


Figure 91: ADHD hyperactivity symptoms parent rated (CPRS and ADHD-RS hyperactive subscale) at 6-8 weeks; lower values are beneficial

	Aton	noxeti	ne	Methy	phenic	late		Std. Mean Difference	Std. Mean Difference			
Study or Subgroup	Mean	SD	Total	Mean	SD	Total	Weight	IV, Fixed, 95% CI	CI IV, Fixed, 95% CI			
Newcorn 2008	-8.2	7.2	82	-8.7	7	82	33.5%	0.07 [-0.24, 0.38]] 			
Wang 2007	-9.7 5.8 162 -9.5 5.5 164						66.5%	-0.04 [-0.25, 0.18]	j †			
Total (95% CI)			244			246	100.0%	-0.00 [-0.18, 0.18]	,			
Heterogeneity: Chi2 =	0.30, df =	1 (P	= 0.58)	$I^2 = 0\%$								
Test for overall effect:	Z = 0.00	(P = 1)	.00)						Favours atomoxetine Favours methylphenidate			

Figure 92: Behavioural outcomes (CPRS Oppositional subscale) at 8 weeks; 0-18; lower values are beneficial

	Atomoxetine					late		Mean Difference	Mean Difference				
Study or Subgroup	Mean	SD	Total	Mean	SD	Total	Weight	IV, Fixed, 95% CI	IV, Fixed, 95% CI				
Wang 2007	-3	3.9	162	-3.4	4.1	164	100.0%	0.40 [-0.47, 1.27]					
Total (95% CI)			162			164	100.0%	0.40 [-0.47, 1.27]	•				
Heterogeneity: Not ap Test for overall effect:	(P = 0).37)						-10 -5 0 5 10 Favours atomoxetine Favours methylphenidate					

Figure 93: Discontinuation due to adverse events at 8 weeks



Atomoxetine versus guanfacine ER

Figure 94: ADHD total symptoms investigator rated (ADHD-RS total scores) at 10 to 13 weeks; 0-54; lower values are beneficial

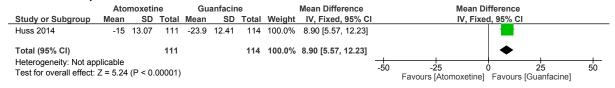


Figure 95: Clinical global impressions – improvement at 10 to 13 weeks; scores of 1 or 2

	Atomox	etine	Guanfa	cine		Risk Ratio		Risk Ratio				
Study or Subgroup	Events	Total	Events	Total	Weight	M-H, Fixed, 95% CI			M-H, Fixe	ed, 95% C	l	
Hervas 2014	63	112	76	114	100.0%	0.84 [0.68, 1.04]			-			
Total (95% CI)		112		114	100.0%	0.84 [0.68, 1.04]			•	1		
Total events	63		76									
Heterogeneity: Not app Test for overall effect: 2		P = 0.11))				0.1	0.2 Favours	0.5 [Guanfacine]	1 2 Favours	5 [Atomoxetine]	10

Figure 96: Discontinuation due to adverse events at 10 to 13 weeks

	Atomoxetine Guanfacine					Risk Ratio	Risk Ratio					
Study or Subgroup	Events	Total	Events	Total	Weight	M-H, Fixed, 95% CI		M-I	l, Fixed, 9	95% CI		
Hervas 2014	5	112	9	115	100.0%	0.57 [0.20, 1.65]						
Total (95% CI)		112		115	100.0%	0.57 [0.20, 1.65]				_		
Total events	5		9									
Heterogeneity: Not ap Test for overall effect:		9 = 0.30))				0.1 F	0.2 0.5 avours [Atomox	1 etine] Fa	2 vours [Guar	5 nfacine]	10

Guanfacine versus placebo

Figure 97: ADHD total symptoms investigator rated (ADHD-RS total scores) at 8 weeks; 0-54; low values are beneficial

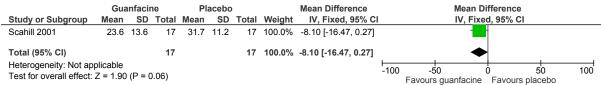


Figure 98: ADHD inattention symptoms investigator rated (ADHD-RS inattentive subscale) at 8 weeks; 0-27, low values are beneficial

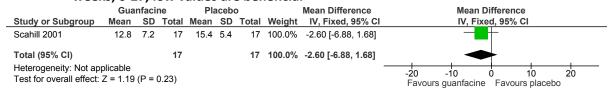


Figure 99: ADHD hyperactivity symptoms investigator rated (ADHD-RS hyperactive subscale) at 8 weeks; 0-27, low values are beneficial

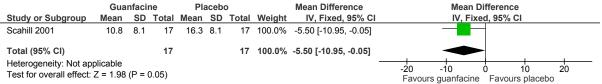


Figure 100: CGI-I score of 1 or 2 at 8 weeks

	Guanfa	cine	Place	bo		Peto Odds Ratio			Peto Oc	lds Ratio		
Study or Subgroup	Events	Total	Events	Total	Weight	Peto, Fixed, 95% CI			Peto, Fix	ed, 95% CI		
Scahill 2001	9	17	0	17	100.0%	14.01 [3.12, 62.88]						→
Total (95% CI)		17		17	100.0%	14.01 [3.12, 62.88]						
Total events	9		0									
Heterogeneity: Not ap Test for overall effect:		P = 0.00	06)				0.1	0.2 Favo	0.5 urs placebo	1 2 Favours g	5 uanfacine	10

Extended release guanfacine versus placebo

Figure 101: ADHD total symptoms investigator rated at 5 to 13 weeks (ADHD-RS total scores); 0-54; low values are beneficial

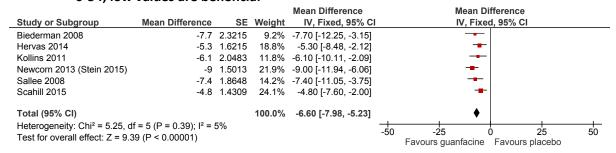


Figure 102: ADHD inattention symptoms investigator rated at 6 to 8 weeks (ADHD-RS inattentive subscale); 0-27; low values are beneficial

	ER	guanfacir	ne	F	Placebo			Mean Difference	Mean Difference
Study or Subgroup	Mean	SD	Total	Mean	SD	Total	Weight	IV, Random, 95% CI	IV, Random, 95% CI
Kollins 2011	-8.8	5.98	121	-5.5	7.23	57	29.2%	-3.30 [-5.46, -1.14]	
Newcorn 2013 (Stein 2015)	-9.9	7.12	215	-5.7	7.01	111	52.1%	-4.20 [-5.81, -2.59]	-
Scahill 2015	14.7	5.7578	30	19.5	5.4918	32	17.3%	-4.80 [-7.60, -2.00]	
Wilens 2015	-12.4	49.4295	157	-9.7	38.411	155	1.4%	-2.70 [-12.52, 7.12]	
Total (95% CI)			523			355	100.0%	-4.02 [-5.19, -2.85]	•
Heterogeneity: Tau ² = 0.00; C Test for overall effect: Z = 6.7			P = 0.8	4); l ² = (0%			•	-20 -10 0 10 20 Favours ER guanfacine Favours placebo

Figure 103: ADHD hyperactivity symptoms investigator rated at 6 to 8 weeks (ADHD-RS hyperactive/impulsive subscale; 0-27; low values are beneficial; change scores reported)

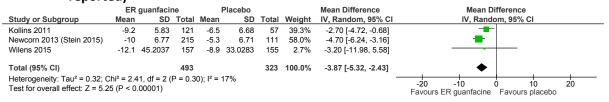


Figure 104: ADHD hyperactivity symptoms investigator rated (ABC hyperactive subscale at 8 weeks; 0-20, low values are beneficial; final values reported)

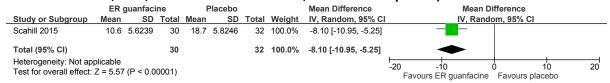


Figure 105:

Clinical Global Impressions

(improvement) score of 1 or 2 at 5-13 weeks

	ER Guant	acine	Place	bo		Risk Ratio			Risk	Ratio			
Study or Subgroup	Events	Total	Events	Total	Weight	M-H, Fixed, 95% C	I		M-H, Fixe	ed, 95% C			
Biederman 2008	140	259	22	86	23.1%	2.11 [1.45, 3.08]				—	_		
Huss 2014	76	114	49	111	34.7%	1.51 [1.18, 1.93]							
Kollins 2011	65	121	19	57	18.0%	1.61 [1.08, 2.41]					_		
Sallee 2008	139	258	20	66	22.2%	1.78 [1.21, 2.61]							
Scahill 2015	15	30	3	32	2.0%	5.33 [1.71, 16.59]				_			→
Total (95% CI)		782		352	100.0%	1.80 [1.52, 2.14]				•			
Total events	435		113										
Heterogeneity: Chi2 =	6.49, $df = 4$	P = 0.17	7); I ² = 38 ¹	%			0.1	00	0,5	+			10
Test for overall effect:	Z = 6.87 (P	< 0.0000	1)				0.1	0.2 Fav	0.5 ours placebo	Favours	ER guanf	-	

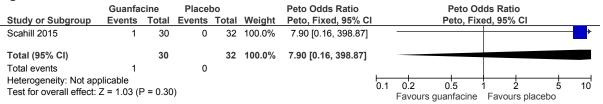
Figure 106: Academic achievement at 8 weeks (Weiss functional impairment rating scale academic performance, low scores are beneficial)

				Std. Mean Difference		Std. Mean	Difference	•	
Study or Subgroup	Std. Mean Difference	SE	Weight	IV, Fixed, 95% CI		IV, Fixe	d, 95% CI		
Newcorn 2013 (Stein 2015)	-0.34	0.102	100.0%	-0.34 [-0.54, -0.14]					
Total (95% CI)			100.0%	-0.34 [-0.54, -0.14]		•			
Heterogeneity: Not applicable Test for overall effect: Z = 3.33	(P = 0.0009)				-4 Favour	-2 s guanfacine	0 : Favours p	l 2 lacebo	4

Figure 107: Discontinuation due to adverse events at 5 to 13 weeks

•							
	ER guanf	acine	Placel	bo		Peto Odds Ratio	Peto Odds Ratio
Study or Subgroup	Events	Total	Events	Total	Weight	Peto, Fixed, 95% C	Peto, Fixed, 95% CI
Biederman 2008	42	259	1	86	29.8%	3.96 [1.89, 8.27]	
Connor 2010	14	138	1	79	13.7%	3.95 [1.33, 11.72]	
Huss 2014	9	115	1	111	10.1%	5.11 [1.44, 18.10]	
Kollins 2011	4	121	1	57	4.5%	1.76 [0.26, 11.77]	
Newcorn 2013 (Stein 2015)	16	221	0	112	14.4%	4.85 [1.68, 14.01]	
Sallee 2008	19	258	5	66	15.2%	0.97 [0.35, 2.72]	
Scahill 2015	2	30	0	32	2.1%	8.18 [0.50, 133.94]	
Wilens 2015	8	157	2	157	10.2%	3.44 [0.98, 12.10]	-
Total (95% CI)		1299		700	100.0%	3.26 [2.18, 4.87]	•
Total events	114		11				
Heterogeneity: Chi ² = 7.55, di	f = 7 (P = 0.3)	37); I ² = 7	7%				
Test for overall effect: Z = 5.7	5 (P < 0.000	001)					0.1 0.2 0.5 1 2 5 10 Favours ER quanfacine Favours placebo
							r avours Ert guarriaonic - r avours placebo

Figure 108: Serious adverse events at 8 weeks



Clonidine versus placebo

Figure 109: ADHD total symptoms parent rated at 16 weeks (Conners ASQ-P total score; 0-20 low values are beneficial)

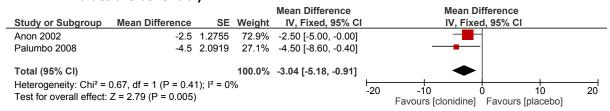


Figure 110: ADHD total symptoms teacher rated at 16 weeks (Conners ASQ-T total score; 0-20, low values are beneficial)

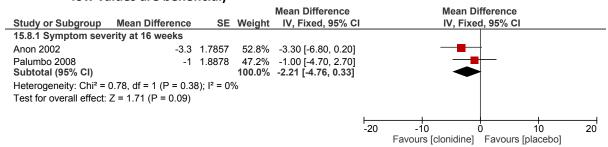


Figure 111: ADHD total symptoms investigator rated at 16 weeks (ADHD-RS total scores); 0-27 low values are beneficial

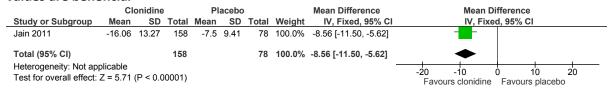


Figure 112: ADHD inattention symptoms investigator rated at 16 weeks (ADHD-RS inattention subscale); 0-27, low values are beneficial

	C	lonidine	9	PI	acebo)		Mean Difference	Mean Difference
Study or Subgroup	Mean	SD	Total	Mean	SD	Total	Weight	IV, Fixed, 95% CI	IV, Fixed, 95% CI
Jain 2011	-7.7	7.122	152	-3.4	6.58	76	100.0%	-4.30 [-6.16, -2.44]	-
Total (95% CI)			152			76	100.0%	-4.30 [-6.16, -2.44]	◆
Heterogeneity: Not app Test for overall effect:		! (P < 0.	00001)					-	-20 -10 0 10 20 Favours [clonidine] Favours [placebo]

Figure 113: ADHD hyperactivity symptoms investigator rated at 16 weeks (ADHD RS hyperactivity subscale); 0-27, lower values are beneficial

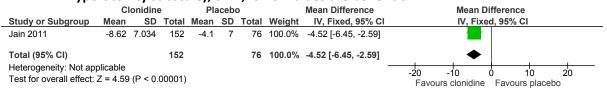


Figure 114: ADHD hyperactivity symptoms parent rated at 6 weeks (Mother/Teacher CBCL Hyperactivity subscale); 0-100, lower values are beneficial

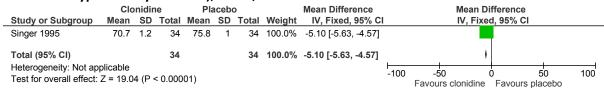


Figure 115: Behaviour outcome at 16 weeks (Children's Global Assessment Scale; 0-100, higher values are beneficial)

Study or Subgroup	Mean Difference	SE	Weight	Mean Difference IV, Fixed, 95% CI			an Differen Fixed, 95%		
Anon 2002	9	3.7246	44.2%	9.00 [1.70, 16.30]			-		
Palumbo 2008	12.2	3.3164	55.8%	12.20 [5.70, 18.70]			-		
Total (95% CI)			100.0%	10.78 [5.93, 15.64]			•		
Heterogeneity: Chi ² = Test for overall effect:	,	,,	%		-100	-50 Favours place	0 cebo Favo	50 urs clonidine	100

Figure 116: Discontinuation due to adverse events at 16 weeks

	Clonid	line	Place	bo		Peto Odds Ratio		Peto O	dds Ratio		
Study or Subgroup	Events	Total	Events	Total	Weight	Peto, Fixed, 95% CI		Peto, Fi	xed, 95% CI		
Jain 2011	20	154	1	35	91.9%	2.77 [0.87, 8.89]					
Palumbo 2008	1	31	0	30	8.1%	7.15 [0.14, 360.75]					
Total (95% CI)		185		65	100.0%	3.00 [0.98, 9.15]					
Total events	21		1								
Heterogeneity: Chi ² = Test for overall effect:	,	`	,,	0%			0.1	0.2 0.5 Favours clonidine	1 2 Favours p	5 lacebo	10

Figure 117: Serious adverse events at 16 weeks

	Clonidi	ne	Place	bo		Risk Difference	Risk Difference
Study or Subgroup	Events	Total	Events	Total	Weight	M-H, Fixed, 95% CI	M-H, Fixed, 95% CI
Jain 2011	0	158	0	78	100.0%	0.00 [-0.02, 0.02]	
Total (95% CI)		158		78	100.0%	0.00 [-0.02, 0.02]	♦
Total events	0		0				
Heterogeneity: Not ap Test for overall effect:	•	P = 1.00	0)				-1 -0.5 0 0.5 1 Favours [clonidine] Favours [placebo]

Clonidine versus methylphenidate

Figure 118: ADHD total symptoms teacher rated (Conners ASQ-T total score) at 16 weeks; 0-20, low values are beneficial

	Clo	onidin	е	Methy	Iphenio	date		Mean Difference			Mean Differer	ıce		
Study or Subgroup	Mean	SD	Total	Mean	SD	Total	Weight	IV, Fixed, 95% CI			IV, Fixed, 95%	6 CI		
Palumbo 2008	-3.35	5.78	31	-5.07	6.79	29	100.0%	1.72 [-1.48, 4.92]				_		
Total (95% CI)			31			29	100.0%	1.72 [-1.48, 4.92]				-		
Heterogeneity: Not appress for overall effect:		(P = 0	0.29)						-20	-10 Favours cl	onidine Favo	10 ours methy	0 /lphenidate	20

Figure 119: ADHD total symptoms parent rated (Conners ASQ-P total score) at 16 weeks; 0-20, low values are beneficial, change score reported

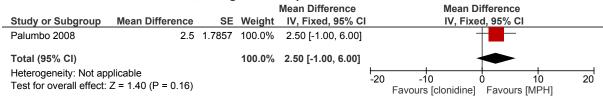


Figure 120: Behaviour (Children's Global Assessment Scale at 16 weeks; 0-100, high values are beneficial)

				Mean Difference		Me	ean Differer	nce	
Study or Subgroup	Mean Difference	SE	Weight	IV, Fixed, 95% CI		IV	, Fixed, 95%	6 CI	
Palumbo 2008	-3.6	2.7552	100.0%	-3.60 [-9.00, 1.80]					
Total (95% CI)			100.0%	-3.60 [-9.00, 1.80]			•		
Heterogeneity: Not app Test for overall effect:					-100	-50 Favours	0 MPH Favo	50 ours clonidine	100

Figure 121: Discontinuation due to adverse events at 16 weeks

	Clonid	line	Methylphei	nidate		Risk Ratio			Risk	Ratio			
Study or Subgroup	Events	Total	Events	Total	Weight	M-H, Fixed, 95% Cl			M-H, Fix	ed, 95% (CI		
Palumbo 2008	1	31	1	29	100.0%	0.94 [0.06, 14.27]	+						—
Total (95% CI)		31		29	100.0%	0.94 [0.06, 14.27]	_						
Total events	1		1										
Heterogeneity: Not approximately Test for overall effect:		P = 0.9	6)				0.1	0.2 Favo	0.5 ours clonidine	1 2 Favours	l 2 s methylphe	I 5 nidat	10 te

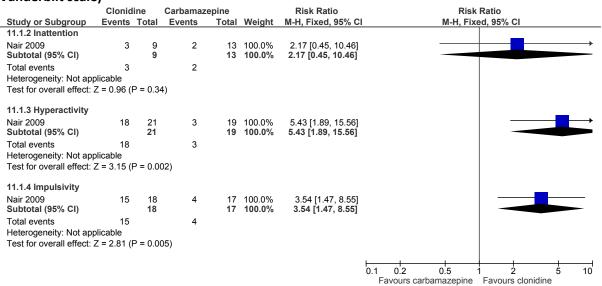
Clonidine versus desipramine

Figure 122: ADHD hyperactivity symptoms parent/teacher rated (Mother/Teacher CBCL Hyperactivity subscale) at 6 weeks; 0-100, high values are beneficial

	Clo	nidir	ne	Desi	prami	ne		Mean Difference	Mean Difference
Study or Subgroup	Mean	SD	Total	Mean	SD	Total	Weight	IV, Fixed, 95% CI	IV, Fixed, 95% CI
Singer 1995	70.7	1.2	34	68.6	1.4	34	100.0%	2.10 [1.48, 2.72]	
Total (95% CI)			34			34	100.0%	2.10 [1.48, 2.72]	
Heterogeneity: Not ap Test for overall effect:		· (P <	0.0000	11)					-100 -50 0 50 100 Favours desipramine Favours clonidine

Clonidine versus carbamazepine

Figure 123: Treatment response at 4 weeks investigator rated (25% improvement on the Vanderbilt scale)



Desipramine versus placebo

Figure 124: ADHD total symptoms investigator rated at 9 weeks (ADHD-RS total scores); 0-54, low values are beneficial

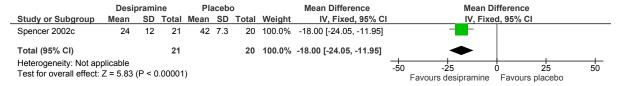
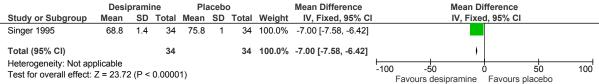
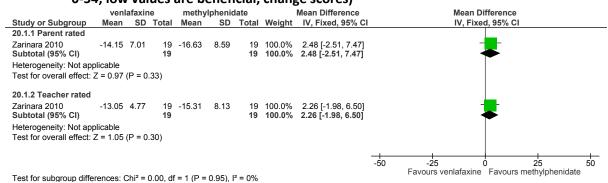


Figure 125: ADHD hyperactivity symptoms at 6 weeks parent/teacher rated (Mother/Teacher CBCL Hyperactivity subscale), 0-100, low values are beneficial



Venlafaxine versus methylphenidate

Figure 126: ADHD total symptoms parent and teacher rated at 6 weeks (ADHD-RS total score; 0-54; low values are beneficial, change scores)



Risperidone versus placebo

Figure 127: ADHD inattention symptoms (8 weeks PT; parent rated; CPRS inattention subscale; 0-3; low is beneficial)

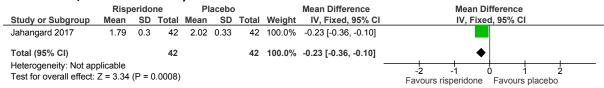


Figure 128: ADHD hyperactivity symptoms (8 weeks PT; parent rated; CPRS hyperactivity subscale; 0-3; low is beneficial)

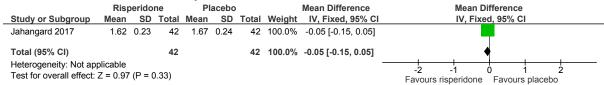


Figure 129: Behaviour outcomes at 8 to 10 weeks (Aberrant Behaviour Checklist and CPRS oppositional subscale; low values are beneficial)

	Favours	risperio	done	PI	acebo)	:	Std. Mean Difference	Std. Mean Difference
Study or Subgroup	Mean	SD	Total	Mean	SD	Total	Weight	IV, Fixed, 95% CI	IV, Fixed, 95% CI
Buitelaar 2001	15.8	8.6	19	19	7.5	19	32.2%	-0.39 [-1.03, 0.25]	
Jahangard 2017	1.71	0.29	42	1.92	0.27	42	67.8%	-0.74 [-1.19, -0.30]	-
Total (95% CI)			61			61	100.0%	-0.63 [-0.99, -0.26]	•
Heterogeneity: Chi ² = 0 Test for overall effect: 2		•	, .	%				-	-4 -2 0 2 4 Favours risperidone Favours placebo

Figure 130: Behaviour outcomes at 24 weeks (Children's Global Assessment Scale; 0-100; high values are beneficial)

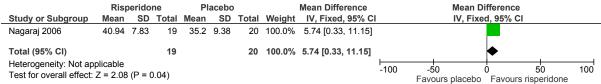
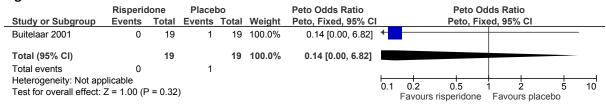
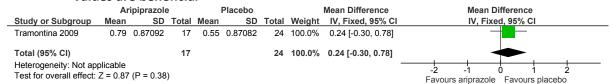


Figure 131: Serious adverse events at 6 weeks



Ariprazole versus placebo

Figure 132: ADHD total symptoms parent rated at 6 weeks (SNAP-IV total scores); 0-3; lower values are beneficial



Buspirone versus methylphenidate

Figure 133: Treatment response at 6 weeks (more than 30% reduction in ADHD-RS total scores)



Figure 134: ADHD total symptoms parent and teacher rated at 6 weeks (ADHD-RS total scores); 0-54; low values are beneficial

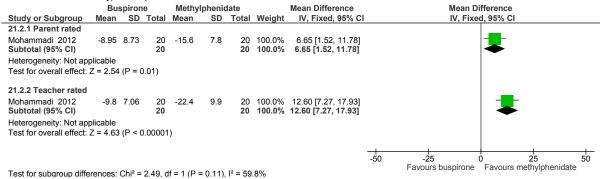


Figure 135: Discontinuation due to adverse events at 6 weeks

	Buspir	one	Methylphei	nidate		Peto Odds Ratio			Peto Oc	dds Ratio)		
Study or Subgroup	Events	Total	Events	Total	Weight	Peto, Fixed, 95% CI			Peto, Fix	ed, 95%	CI		
Davari-Ashtiani 2010	1	18	0	16	100.0%	6.61 [0.13, 335.50]	_						\rightarrow
Total (95% CI)		18		16	100.0%	6.61 [0.13, 335.50]							
Total events	1		0										
Heterogeneity: Not app Test for overall effect: 2		9 = 0.35	5)				0.1	0.2 Fav	0.5 ours buspirone	1 Favours	1 2 s methylphe	5 enidate	10

Figure 136: Serious adverse events at 6 weeks

_	Buspir	one	Methylphei	nidate		Risk Difference	Risk Difference
Study or Subgroup	Events	Total	Events	Total	Weight	M-H, Fixed, 95% CI	M-H, Fixed, 95% CI
Davari-Ashtiani 2010	0	18	0	16	100.0%	0.00 [-0.11, 0.11]	-
Total (95% CI)		18		16	100.0%	0.00 [-0.11, 0.11]	•
Total events Heterogeneity: Not app	0 olicable		0			-	
Test for overall effect:		P = 1.00))			-1	-0.5 0 0.5 1 Favours buspirone Favours methylphenidate

Bupropion versus placebo

Figure 137: ADHD total symptoms parent rated (CPTQ-P and Conners Abbreviated Parent Questionnaire) at 4 to 6 weeks; low values are beneficial, final values reported

	Bu	propio	n	PI	acebo			Std. Mean Difference	Std. Mean Difference
Study or Subgroup	Mean	SD	Total	Mean	SD	Total	Weight	IV, Fixed, 95% CI	IV, Fixed, 95% CI
Casat 1987	11.26	4.48	18	19.44	6.98	10	18.9%	-1.45 [-2.33, -0.58]	 _
Conners 1996	13.81	6.83	62	16.91	7.57	34	81.1%	-0.43 [-0.86, -0.01]	
Total (95% CI)			80			44	100.0%	-0.63 [-1.01, -0.25]	•
Heterogeneity: Chi ² = Test for overall effect:		,	,	; I ² = 76	%			-	-4 -2 0 2 4 Favours bupropion Favours placebo

Figure 138: ADHD total symptoms teacher rated (CPTQ-T and Conners Abbreviated Teacher Questionnaire) at 4 to 6 weeks; low values are beneficial

	Bu	propio	n	PI	acebo			Std. Mean Difference	Std. Mean Difference
Study or Subgroup	Mean	SD	Total	Mean	SD	Total	Weight	IV, Fixed, 95% CI	IV, Fixed, 95% CI
Casat 1987	14.57	6.57	18	20.17	6.79	10	25.6%	-0.82 [-1.62, -0.01]	
Conners 1996	14.67	6.97	54	19.11	6.15	27	74.4%	-0.66 [-1.13, -0.18]	
Total (95% CI)			72			37	100.0%	-0.70 [-1.11, -0.29]	•
Heterogeneity: Chi ² = Test for overall effect:		,	,		6				-4 -2 0 2 4 Favours bupropion Favours placebo

Figure 139: Discontinuation due to adverse events at 4 to 6 weeks

	Buprop	oion	Place	bo		Peto Odds Ratio	Peto Odds Ratio
Study or Subgroup	Events	Total	Events	Total	Weight	Peto, Fixed, 95% CI	Peto, Fixed, 95% CI
Casat 1987	1	20	0	10	20.3%	4.48 [0.07, 286.49]	<u> </u>
Conners 1996	4	72	0	37	79.7%	4.75 [0.58, 38.71]	
Total (95% CI)		92		47	100.0%	4.69 [0.72, 30.55]	
Total events	5		0				
Heterogeneity: Chi ² = 0	0.00, df =	1 (P = 0)	.98); I ² =	0%			0.01 0.1 1 10 100
Test for overall effect:	Z = 1.62 (I	P = 0.11	1)				Favours bupropion Favours placebo

Bupropion versus methylphenidate

Figure 140: ADHD total symptoms parent rated at 6 weeks PT (ADHD-RS total scores); 0-54; low values are beneficial; change scores reported

	Bup	propio	on	Methyl	phenio	date		Mean Difference		Mean Di	fference		
Study or Subgroup	Mean	SD	Total	Mean	SD	Total	Weight	IV, Fixed, 95% CI		IV, Fixe	d, 95% CI		
Jafarinia 2012	-24.8	7.3	20	-26.2	8.1	20	100.0%	1.40 [-3.38, 6.18]		-	-		
Total (95% CI)			20			20	100.0%	1.40 [-3.38, 6.18]		•			
Heterogeneity: Not appropriate the Test for overall effect:		(P =	0.57)						-50	-25 Favours bupropion	0 Favours n	25 nethylpheni	50 idate

Figure 141: ADHD total symptoms parent rated at 6 weeks crossover (IOWA conners rating scale; 0-30; low values are beneficial; final values reported)

	Bup	ropi	on	Methyl	phenic	date		Mean Difference	Mean Difference
Study or Subgroup	Mean	SD	Total	Mean	SD	Total	Weight	IV, Fixed, 95% CI	IV, Fixed, 95% CI
Barrickman 1995	12.7	5.1	15	9.7	5.4	15	100.0%	3.00 [-0.76, 6.76]	+
Total (95% CI)			15			15	100.0%	3.00 [-0.76, 6.76]	•
Heterogeneity: Not ap Test for overall effect:		(P =	0.12)					-	-20 -10 0 10 20 Favours bupropion Favours methylphenidate

Figure 142: ADHD total symptoms teacher rated at 6 weeks PT (ADHD-RS total scores); 0-54; low values are beneficial; change scores reported

	Bup	ropio	on	Methy	Iphenio	date		Mean Difference		Mean D	ifference		
Study or Subgroup	Mean	SD	Total	Mean	SD	Total	Weight	IV, Fixed, 95% CI		IV, Fixe	d, 95% CI		
Jafarinia 2012	-7.8	8.5	20	-7.3	10.5	20	100.0%	-0.50 [-6.42, 5.42]		_	-		
Total (95% CI)			20			20	100.0%	-0.50 [-6.42, 5.42]					
Heterogeneity: Not app Test for overall effect:		(P =	0.87)						-50	-25 Favours bupropion	0 Favours m	25 nethylpheni	50 idate

Figure 143: ADHD total symptoms teacher rated at 6 weeks crossover (IOWA conners rating scale; 0-30; low values are beneficial; final values reported)

	Bup	ropio	on	Methyl	phenio	date		Mean Difference	Mean Difference
Study or Subgroup	Mean	SD	Total	Mean	SD	Total	Weight	IV, Fixed, 95% CI	IV, Fixed, 95% CI
Barrickman 1995	10.6	6.4	15	7.6	5.8	15	100.0%	3.00 [-1.37, 7.37]	-
Total (95% CI)			15			15	100.0%	3.00 [-1.37, 7.37]	-
Heterogeneity: Not app Test for overall effect:		(P =	0.18)						-20 -10 0 10 20 Favours bupropion Favours methylphenidate

Figure 144: ADHD inattention symptoms parent rated at 6 weeks PT (ADHD-RS inattention subscale scores); 0-27; low values are beneficial, change scores reported

	Bup	oropi	on	Methyl	phenio	date		Mean Difference	_	Mea	n Differer	ice	
Study or Subgroup	Mean	SD	Total	Mean	SD	Total	Weight	IV, Fixed, 95% CI		IV,	Fixed, 95%	6 CI	
Jafarinia 2012	-11.4	3.8	20	-12.4	3.7	20	100.0%	1.00 [-1.32, 3.32]			-		
Total (95% CI)			20			20	100.0%	1.00 [-1.32, 3.32]			•		
Heterogeneity: Not ap Test for overall effect:		(P =	0.40)					-	-20 Fa	-10	0 nion Favo	10 ours methylp	20 henidate

Figure 145: ADHD inattention symptoms parent rated at 6 weeks crossover (IOWA conners rating scale inattention subscale; 0-15; low values are beneficial, final values reported)

	Bup	propio	on	Methyl	pheni	date		Mean Difference	Mean Difference
Study or Subgroup	Mean	SD	Total	Mean	SD	Total	Weight	IV, Fixed, 95% CI	IV, Fixed, 95% CI
Barrickman 1995	6.8	2.5	15	4.4	2.1	15	100.0%	2.40 [0.75, 4.05]	-
Total (95% CI)			15			15	100.0%	2.40 [0.75, 4.05]	•
Heterogeneity: Not ap Test for overall effect:		(P =	0.004)						-10 -5 0 5 10 Favours bupropion Favours methylphenidate

Figure 146: ADHD inattention symptoms at 6 weeks PT (ADHD-RS inattention subscale scores teacher rated); 0-27; low values are beneficial; change scores reported

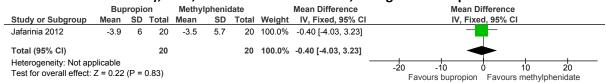


Figure 147: ADHD inattention symptoms teacher rated at 6 weeks crossover (IOWA conners rating scale; 0-15; low values are beneficial; final values reported)

	Bupropion Methylphenidate Mean SD Total Mean SD Total							Mean Difference	Mean Difference			
Study or Subgroup	Mean	SD	Total	Mean	SD	Total	Weight	IV, Fixed, 95% CI	IV, Fixed, 95% CI			
Barrickman 1995	7.4	3.9	15	5.5	3.5	15	100.0%	1.90 [-0.75, 4.55]	+			
Total (95% CI)			15			15	100.0%	1.90 [-0.75, 4.55]				
Heterogeneity: Not ap Test for overall effect:		(P =	0.16)					-	-10 -5 0 5 10 Favours bupropion Favours methylphenidate			

Figure 148: ADHD hyperactivity symptoms parent rated at 6 weeks (ADHD-RS hyperactivity subscale scores); 0-27; low values are beneficial

	Bupropion			Methylphenidate				Mean Difference		Mean	Difference		
Study or Subgroup	Mean	SD	Total	Mean	SD	Total	Weight	IV, Fixed, 95% CI		IV, Fiz	ced, 95% C	1	
Jafarinia 2012	-13.3	4.6	20	-13.9	5.6	20	100.0%	0.60 [-2.58, 3.78]			-		
Total (95% CI)			20			20	100.0%	0.60 [-2.58, 3.78]			*		
Heterogeneity: Not app Test for overall effect:	•	(P =	0.71)						-20 Favo	-10 ours bupropio	0 n Favours	10 s methylp	20 phenidate

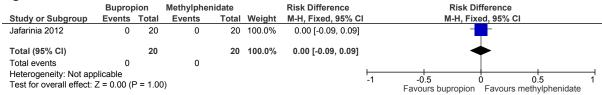
Figure 149: ADHD hyperactivity symptoms teacher rated at 6 weeks (ADHD-RS hyperactivity subscale scores); 0-27; low values are beneficial

	Bup				phenio	date		Mean Difference	Mean Difference
Study or Subgroup	Mean	SD	Total	Mean	SD	Total	Weight	IV, Fixed, 95% CI	IV, Fixed, 95% CI
Jafarinia 2012	-3.9	4.8	20	-3.8	5.1	20	100.0%	-0.10 [-3.17, 2.97]	-
Total (95% CI)			20			20	100.0%	-0.10 [-3.17, 2.97]	•
Heterogeneity: Not ap Test for overall effect:		(P =	0.95)					-	-20 -10 0 10 20 Favours bupropion Favours methylphenidate

Figure 150: Discontinuation due to adverse events at 6 weeks

	Buprop	oion	Methylphe	nidate		Risk Difference	Risk Difference				
Study or Subgroup	Events	Total	Events	Total	Weight	M-H, Fixed, 95% CI		M-H, F	ixed, 95%	% CI	
Jafarinia 2012	0	20	0	20	100.0%	0.00 [-0.09, 0.09]					
Total (95% CI)		20		20	100.0%	0.00 [-0.09, 0.09]			lack		
Total events	0		0								
Heterogeneity: Not ap Test for overall effect:	•	P = 1.00	0)				-1	-0.5 Favours bupropio	0 n Favoi	0.5 urs methylphenida	1 ate

Figure 151: Serious adverse events at 6 weeks



Modafinil versus placebo

Figure 152: ADHD total symptoms parent rated at 5 weeks (ADHD-RS total scores); 0-54; low values are beneficial

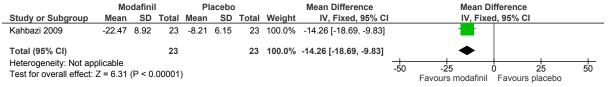


Figure 153: ADHD total symptoms teacher rated at 5-6 weeks (ADHD-RS total scores); 0-54, lower values are beneficial

	Mo	Modafinil Placebo						Mean Difference		Mean Difference			
Study or Subgroup	Mean	SD	Total	Mean	SD	Total	Weight	IV, Random, 95% CI		IV, Rando	m, 95% CI		
Kahbazi 2009	-23.26	8.15	23	-7.69	5.04	23	50.2%	-15.57 [-19.49, -11.65]		-			
Rugino 2003	14	6.7	11	14.7	3.2	11	49.8%	-0.70 [-5.09, 3.69]		-	-		
Total (95% CI)			34			34	100.0%	-8.17 [-22.74, 6.40]			_		
Heterogeneity: Tau ² = Test for overall effect:				df = 1 (F	P < 0.0	0001);	l² = 96%		-50	-25 (Favours modafinil	Favours pla		

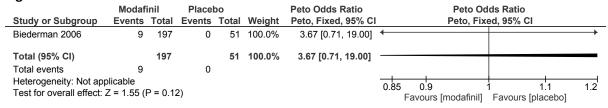
Figure 154: CGI score of 1 or 2 at 9 weeks

	Modafi	inil	Placel	bo		Risk Ratio			Risk	Ratio		
Study or Subgroup	Events	Total	Events	Total	Weight	M-H, Fixed, 95% C			M-H, Fixe	ed, 95% CI		
Biederman 2006	45	147	9	51	100.0%	1.73 [0.91, 3.29]			_		_	
Total (95% CI)		147		51	100.0%	1.73 [0.91, 3.29]			-		-	
Total events Heterogeneity: Not app	45		9									
Test for overall effect:		P = 0.0	9)				0.1	0.2 Favo	0.5 urs [placebo]	i Ż Favours [m	5 odafinil]	10

Figure 155: Serious adverse events at 9 weeks

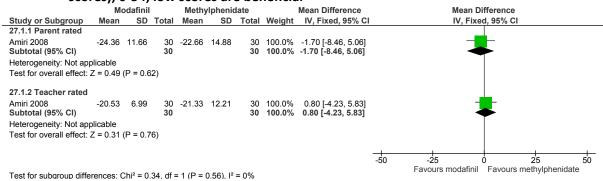
_	Modaf	inil	Place	bo		Risk Difference		Risk Difference	
Study or Subgroup	Events	Total	Events	Total	Weight	M-H, Fixed, 95% CI		M-H, Fixed, 95% CI	
Biederman 2006	0	197	0	51	100.0%	0.00 [-0.03, 0.03]		•	
Total (95% CI)		197		51	100.0%	0.00 [-0.03, 0.03]		\	
Total events	0		0						
Heterogeneity: Not app Test for overall effect:		P = 1.0	0)				-1	-0.5 0 0.5 Favours [modafinil] Favours [placebo]	1

Figure 156: Discontinuation due to adverse events at 9 weeks



Modafinil versus methylphenidate

Figure 157: ADHD total symptoms parent and teacher rated at 6 weeks (ADHD-RS total scores); 0-54; low scores are beneficial



Melatonin versus placebo

Figure 158: Quality of Life at 4 weeks (TNO-AZL Questionnaire for Children's Health-Related Quality of Life), 0-224; higher values are beneficial

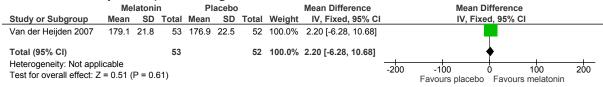


Figure 159: Behavioural outcomes at 4 weeks (Teachers Report Form); 0-100; lower values are beneficial

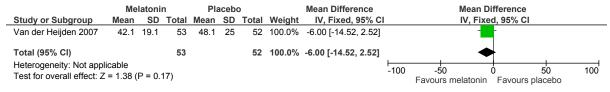
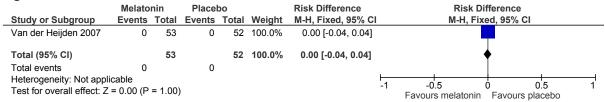


Figure 160: Discontinuation due to adverse events at 4 weeks



Amantadine versus methylphenidate

Figure 161: ADHD inattention symptoms at 6 weeks (ADHD-RS inattention subscale - Parent and teacher rated); 0-27, lower values are beneficial

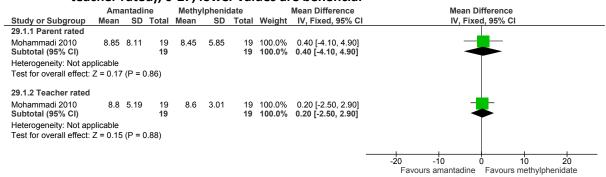
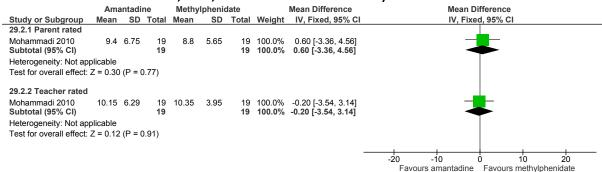


Figure 162: ADHD hyperactivity symptoms at 6 weeks (ADHD-RS hyperactivity subscale – Parent and teacher rated; 0-27, lower values are beneficial)



Methylphenidate and clonidine versus methylphenidate

Figure 163: ADHD total symptoms teacher rated at 16 weeks (Conners ASQ-T total scores; 0-20; low scores are beneficial)

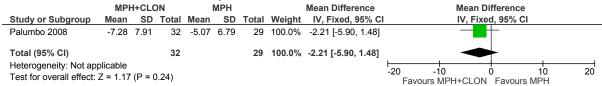


Figure 164: ADHD total symptoms parent rated at 16 weeks (Conners ASQ-P total scores; 0-20; low scores are beneficial)

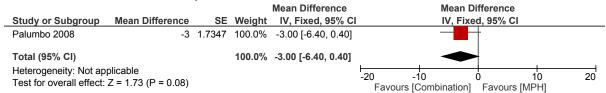
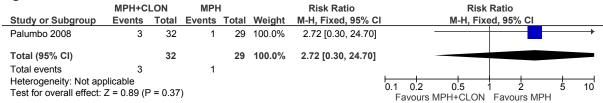


Figure 165: Behaviour at 16 weeks (Childrens global assessment scale; 0-100; high scores are beneficial)

				Mean Difference		Mean	Difference		
Study or Subgroup	Mean Difference	SE	Weight	IV, Fixed, 95% CI		IV, Fix	ed, 95% C	I	
Palumbo 2008	2.7	2.7041	100.0%	2.70 [-2.60, 8.00]					
Total (95% CI)			100.0%	2.70 [-2.60, 8.00]			•		
Heterogeneity: Not approperties and Test for overall effect:					-100	-50 Favours [MPH	0 I] Favours	50 [combinat	100 tion]

Figure 166: Discontinuation due to adverse events at 16 weeks



Methylphenidate and clonidine versus clonidine

Figure 167: ADHD total symptoms teacher rated at 16 weeks (Conners ASQ-T total scores; 0-20; low scores are beneficial)

	MPI	H+CL(ON	Clo	onidin	е		Mean Difference	Mean Difference
Study or Subgroup	Mean	SD	Total	Mean	SD	Total	Weight	IV, Fixed, 95% CI	IV, Fixed, 95% CI
Palumbo 2008	-7.28	7.91	32	-3.2	6.38	30	100.0%	-4.08 [-7.65, -0.51]	-
Total (95% CI)			32			30	100.0%	-4.08 [-7.65, -0.51]	•
Heterogeneity: Not ap Test for overall effect:			0.02)					-	-20 -10 0 10 20 Favours MPH+CLON Favours Clondine

Figure 168: Behaviour at 16 weeks (Childrens global assessment scale; 0-100; high scores are beneficial)

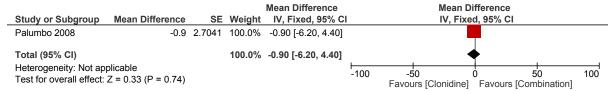


Figure 169: Discontinuation due to adverse events at 16 weeks

	MPH+C	LON	Clonid	ine		Peto Odds Ratio	Peto Odds Ratio	Peto Odds Ratio			
Study or Subgroup	Events	Total	Events	Total	Weight	Peto, Fixed, 95% CI	Peto, Fixed, 95% CI				
Palumbo 2008	3	32	0	30	100.0%	7.41 [0.74, 74.11]	+				
Total (95% CI)		32		30	100.0%	7.41 [0.74, 74.11]					
Total events	3		0								
Heterogeneity: Not app Test for overall effect: 2		P = 0.09)				0.85 0.9 1 1.1 Favours MPH+CLON Favours Clonidin	1.2 e			

Methylphenidate and clonidine versus placebo

Figure 170: ADHD total symptoms teacher rated at 16 weeks (Conners ASQ-T total scores; 0-20; low scores are beneficial)

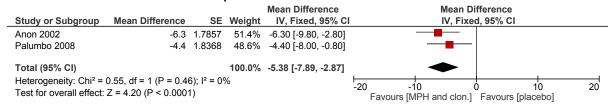


Figure 171: ADHD total symptoms parent rated at 16 weeks (Conners ASQ-P total scores; 0-20; low scores are beneficial)

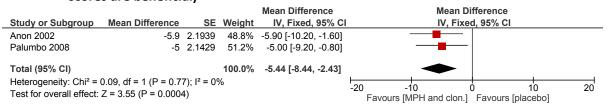
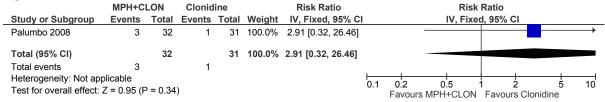


Figure 172: Behaviour at 16 weeks (Childrens global assessment scale; 0-100; high scores are beneficial)

				Mean Difference		Mean D	fference		
Study or Subgroup	Mean Difference	SE	Weight	IV, Fixed, 95% CI		IV, Fixe	d, 95% CI		
Anon 2002	14.5	3.7246		14.50 [7.20, 21.80]			+		
Palumbo 2008	11.3	3.3164		11.30 [4.80, 17.80]			-		
					-100	-50	0	50	100
						Favours placebo	Favours M	PH+CLON	

Figure 173: Discontinuation due to adverse events at 16 weeks



Amotoxetine and fluoxetine versus atomoxetine and placebo

Figure 174: ADHD total symptoms investigator rated (8 weeks; ADHD-RS total scores; 0-54; low scores are beneficial)

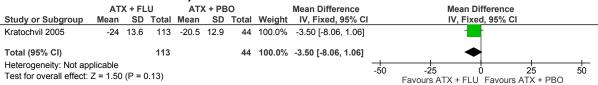


Figure 175: ADHD inattention symptoms investigator rated (8 weeks; ADHD-RS inattention subscale scores; 0-27; low scores are beneficial)

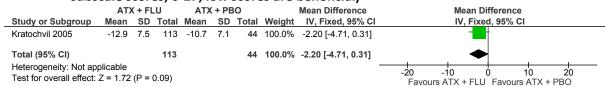


Figure 176: ADHD hyperactivity symptoms investigator rated (8 weeks; ADHD-RS hyperactivity subscale scores; 0-27; low scores are beneficial)

	AT)	(+ FL	_U	ATX	+ PE	0		Mean Difference	Mean Difference
Study or Subgroup	Mean	SD	Total	Mean	SD	Total	Weight	IV, Fixed, 95% CI	IV, Fixed, 95% CI
Kratochvil 2005	-11.1	7.2	113	-9.9	6.8	44	100.0%	-1.20 [-3.61, 1.21]	-
Total (95% CI)			113			44	100.0%	-1.20 [-3.61, 1.21]	•
Heterogeneity: Not ap Test for overall effect:	•	(P =	0.33)					-	-20 -10 0 10 20 Favours ATX + FLU Favours ATX + PBO

Figure 177: Discontinuation due to adverse events at 8 weeks

	ATX +	FLU	ATX +	PBO		Risk Ratio			Risk	Ratio		
Study or Subgroup	Events	Total	Events	Total	Weight	M-H, Fixed, 95% CI	I		M-H, Fixe	d, 95% CI		
Kratochvil 2005	3	127	1	46	100.0%	1.09 [0.12, 10.19]	_					→
Total (95% CI)		127		46	100.0%	1.09 [0.12, 10.19]						
Total events	3		1									
Heterogeneity: Not app Test for overall effect:		P = 0.94	4)				0.1	0.2 Favou	0.5 rs ATX + FLU	l 2 Favours AT	5 X + PBO	10

E.1.3 Adults

Immediate release methylphenidate versus placebo

Figure 178: Treatment response at 3-6 weeks (defined as CGI of 1 or 2 and 30% decrease on AISRS and a decrease of 2 points on CGI-S and 30% reduction on DSM-IV RS)

Study or Subgroup IR MPH Events Place** Total Vents Total For Overall effect: Z = 4.73 (P > 0.00) Place** Risk Ratio Risk Ratio M-H, Random, 95% CI M-H, Random, 95% CI													
Kooij 2004 17 45 3 45 28.6% 5.67 [1.78, 18.00] Spencer 2005 59 78 6 32 71.4% 4.03 [1.94, 8.39] Total (95% CI) 123 77 100.0% 4.45 [2.40, 8.25] Total events 76 9 Heterogeneity: Tau² = 0.00; Chi² = 0.24, df = 1 (P = 0.63); i² = 0% Total for everall effect; 7 = 4.73 (P < 0.00001)		IR MF	PH	Place	bo		Risk Ratio			Risk	Ratio		
Spencer 2005 59 78 6 32 71.4% 4.03 [1.94, 8.39] Total (95% CI) 123 77 100.0% 4.45 [2.40, 8.25] Total events 76 9 Heterogeneity: Tau² = 0.00; Chi² = 0.24, df = 1 (P = 0.63); I² = 0% Total coverall effect; 7 = 4.72 (P < 0.00001)	Study or Subgroup	Events	Total	Events	Total	Weight	M-H, Random, 95% C	l		M-H, Rand	om, 95%	CI	
Total (95% CI) 123 77 100.0% 4.45 [2.40, 8.25] Total events 76 9 Heterogeneity: Tau² = 0.00; Chi² = 0.24, df = 1 (P = 0.63); I² = 0% Total covers!! effect: 7 = 4.72 (P < 0.00001)	Kooij 2004	17	45	3	45	28.6%	5.67 [1.78, 18.00]				_		<u> </u>
Total events 76 9 Heterogeneity: Tau² = 0.00; Chi² = 0.24, df = 1 (P = 0.63); I² = 0% Total for everall effect; 7 = 4.73 (P < 0.00001) 0.1 0.2 0.5 1 2 5 10	Spencer 2005	59	78	6	32	71.4%	4.03 [1.94, 8.39]				_		
Heterogeneity: Tau² = 0.00; Chi² = 0.24, df = 1 (P = 0.63); l² = 0% Toot for everall effect: 7 = 4.73 (P < 0.00001) 0.1 0.2 0.5 1 2 5 10	Total (95% CI)		123		77	100.0%	4.45 [2.40, 8.25]						—
Test for everall effect: $7 = 4.73 (P < 0.00004)$	Total events	76		9									
	Heterogeneity: Tau ² =	0.00; Chi ²	= 0.24	, df = 1 (F	P = 0.63	$(3); I^2 = 0\%$		<u> </u>		0.5	<u> </u>		
	Test for overall effect:	Z = 4.73 (P < 0.0	0001)				0.1			Favours	methylphen	

Figure 179: ADHD total symptoms investigator rated (CAARS and Barkleys ADHD Rating Scale total scores at 3-4 weeks; final values reported; lower values are beneficial)

	IR	MPH	1	Pla	acebo)		Std. Mean Difference		Std. N	lean Diffe	rence	
Study or Subgroup	Mean	SD	Total	Mean	SD	Total	Weight	IV, Random, 95% CI		IV, R	andom, 9	5% CI	
Bouffard 2003	1	0.6	30	1.4	0.6	30	51.5%	-0.66 [-1.18, -0.14]		-	-		
Tenenbaum 2002	2.08	2.6	24	2.1	2.2	24	48.5%	-0.01 [-0.57, 0.56]			+		
Total (95% CI)			54			54	100.0%	-0.34 [-0.98, 0.29]			◆		
Heterogeneity: Tau ² = Test for overall effect:				= 1 (P :	= 0.10	O); I ² = 0	64%		-4	-2 Favours N	0 IPH Favo	2 ours place	4 bo

Figure 180: ADHD total symptoms investigator rated (ADHD-RS total scores at 7 weeks; 0-54, change scores reported; lower values are beneficial)

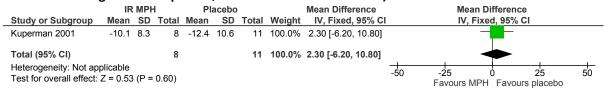


Figure 181: CGI-I score of 1 or 2 at 7 weeks

	IR MF	PH	Place	bo		Risk Ratio	Risk Ratio
Study or Subgroup	Events	Total	Events	Total	Weight	M-H, Fixed, 95% CI	M-H, Fixed, 95% CI
Kuperman 2001	4	8	3	11	71.6%	1.83 [0.56, 6.01]	- -
Spencer 1995	18	23	1	23	28.4%	18.00 [2.62, 123.88]	
Total (95% CI)		31		34	100.0%	6.42 [2.31, 17.85]	
Total events	22		4				
Heterogeneity: Chi ² = 5 Test for overall effect:	,	`	,,	81%			0.1 0.2 0.5 1 2 5 10 Favours placebo Favours IR MPH

Figure 182: Behaviour outcome at 2 to 4 weeks (Global assessment of functioning and Problem behaviour scale); final values reported; high values are beneficial)

	IF	R MPH		PI	acebo	,		Std. Mean Difference		Std. Mean	Difference	•	
Study or Subgroup	Mean	SD	Total	Mean	SD	Total	Weight	IV, Fixed, 95% CI		IV, Fixed	d, 95% CI		
Bouffard 2003	1.5	0.5	30	0.9	0.5	30	42.9%	1.18 [0.63, 1.74]					
Wender 1985	69.17	9.66	37	61.26	8.02	37	57.1%	0.88 [0.40, 1.36]			_		
Total (95% CI)			67			67	100.0%	1.01 [0.65, 1.37]			•		
Heterogeneity: Chi ² = Test for overall effect:					6			_	-4	-2 (Favours placebo	Favours n	1 2 nethylpheni	4 date

Figure 183: Discontinuation due to adverse events at 3-7 weeks

	IR MF	PH	Place	bo		Risk Difference	Risk Difference
Study or Subgroup	Events	Total	Events	Total	Weight	M-H, Random, 95% CI	M-H, Random, 95% CI
Kooij 2004	0	45	0	45	82.3%	0.00 [-0.04, 0.04]	
Kuperman 2001	2	8	1	11	1.2%	0.16 [-0.19, 0.50]	- •
Spencer 2005	9	104	3	42	16.4%	0.02 [-0.08, 0.11]	+
Total (95% CI)		157		98	100.0%	0.00 [-0.03, 0.04]	\
Total events	11		4				
Heterogeneity: Tau ² =	0.00; Chi ²	= 1.56	df = 2 (F)	P = 0.46	$I^2 = 0\%$		-1 -0.5 0 0.5 1
Test for overall effect:	Z = 0.23 (P = 0.83	2)				Favours MPH Favours placebo

OROS release methylphenidate versus placebo

Figure 184: Quality of life at 8 weeks (Q-LES-Q total sores; 0-80; high scores are beneficial)

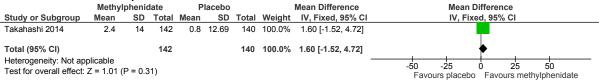


Figure 185: Treatment response (defined as CGI-I score of 1 or 2 and 30% reduction on AISRS and 30% reduction on WRAADDS) at 6-8 weeks

	Methylphen	idate	Place	bo		Risk Ratio		Risk Ratio
Study or Subgroup	Events	Total	Events	Total	Weight	M-H, Fixed, 95% CI		M-H, Fixed, 95% CI
Biederman 2006	44	67	23	74	28.6%	2.11 [1.44, 3.09]		
Biederman 2010	67	109	41	114	52.4%	1.71 [1.28, 2.28]		-
Retz 2012	42	84	14	78	19.0%	2.79 [1.66, 4.69]		
Total (95% CI)		260		266	100.0%	2.03 [1.64, 2.51]		•
Total events	153		78					
Heterogeneity: Chi2 = 1	2.85, df = 2 (P	= 0.24);	$I^2 = 30\%$					0.2 0.5 1 2 5 10
Test for overall effect:	Z = 6.55 (P < 0	0.00001)				0.1	0.2 0.5 1 2 5 10 Favours placebo Favours methylphenidate

Figure 186: ADHD total symptoms investigator rated (multiple scales including CAARS-O:SV and ADHD-RS total scores) at 5 to 13 weeks; low values are beneficial, final values and change scores reported)

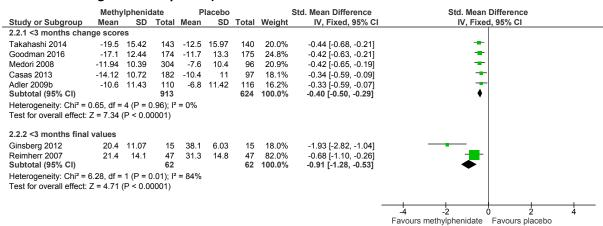


Figure 187: ADHD total symptoms self rated (CAARS-O:SV total scores and CAARS ADHD index) at 2 to 5 weeks; low values are beneficial, final values reported)

	Methy	ylphenio	date	Р	lacebo		:	Std. Mean Difference	Std. Mean Difference
Study or Subgroup	Mean	SD	Total	Mean	SD	Total	Weight	IV, Random, 95% CI	IV, Random, 95% CI
Chronis-Tusano 2008	54.44	12.82	9	60.27	18.07	11	48.9%	-0.35 [-1.24, 0.54]	
Ginsberg 2012	36.8	13.2	15	54.7	9.78	15	51.1%	-1.50 [-2.32, -0.68]	-
Total (95% CI)			24			26	100.0%	-0.94 [-2.06, 0.19]	
Heterogeneity: Tau ² = 0				(P = 0.0)	6); I ² = 7	71%		-	-4 -2 0 2 4
Test for overall effect: 2	z = 1.63 (P = 0.10))						Favours [IR MPH] Favours [placebo]

Figure 188: ADHD total symptoms self rated (CAARS total scores at 5 to 8 weeks; 0-71, low values are beneficial, change scores reported)

	Meth	nylphenida	ate	1	Placebo			Mean Difference	Mean Difference
Study or Subgroup	Mean	SD	Total	Mean	SD	Total	Weight	IV, Fixed, 95% CI	IV, Fixed, 95% CI
Goodman 2016	-18.7	16.6771	178	-12.7	16.4563	179	30.0%	-6.00 [-9.44, -2.56]	-
Medori 2008	-12.04	13.92	304	-5.8	11.4	96	46.3%	-6.24 [-9.01, -3.47]	■
Takahashi 2014	-18	16.45	141	-10.9	16.55	140	23.8%	-7.10 [-10.96, -3.24]	-
Total (95% CI)			623			415	100.0%	-6.37 [-8.25, -4.49]	◆
Heterogeneity: Chi ² =				0%					-50 -25 0 25 50
Test for overall effect:	Z = 6.64	(P < 0.000	101)						Favours [MPH] Favours [placebo]

Figure 189: ADHD total symptoms self rated (CAARS self report form total scores at 13 weeks; 0-54, low values are beneficial, change scores reported)

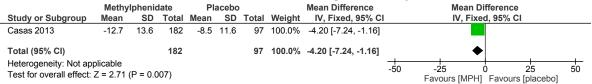


Figure 190: ADHD inattention symptoms self rated (CAARS inattention subscale at 8 weeks; 0-27, low values are beneficial)

	Methy	Iphenio	date	PI	acebo)		Mean Difference		Mean	Difference	е	
Study or Subgroup	Mean	SD	Total	Mean	SD	Total	Weight	IV, Fixed, 95% CI		IV, Fix	ed, 95% (CI	
Takahashi 2014	-6.5	6.35	141	-3.4	5.99	140	100.0%	-3.10 [-4.54, -1.66]					
Total (95% CI)			141			140	100.0%	-3.10 [-4.54, -1.66]		•			
Heterogeneity: Not ap Test for overall effect:		(P < 0.0	0001)					•	-20 Favours n	-10 nethylphenidate	0 Favou	10	20

Figure 191: ADHD inattention symptoms investigator rated (5 to 8 weeks; CAARS inattention subscale; 0-27, low values are beneficial, change scores reported)

	Methy	Iphenio	date	F	Placebo			Mean Difference	Mean Difference
Study or Subgroup	Mean	SD	Total	Mean	SD	Total	Weight	IV, Fixed, 95% CI	IV, Fixed, 95% CI
Medori 2008	-6.7	6.24	302	-3.7	5.1328	96	52.2%	-3.00 [-4.24, -1.76]	-
Takahashi 2014	-8	6.26	143	-2.9	4.84	140	47.8%	-5.10 [-6.40, -3.80]	-
Total (95% CI)			445			236	100.0%	-4.00 [-4.90, -3.10]	•
Heterogeneity: Chi ² = Test for overall effect:				2 = 81%				-	-20 -10 0 10 20 Favours methylphenidate Favours placebo

Figure 192: ADHD inattention symptoms investigator rated (CAARS and ADHD-RS inattention subscales at 3 to 8 weeks; low values are beneficial, final values reported)

	Methy	/lpheni	date	Р	lacebo			Std. Mean Difference	Std. Mean Difference
Study or Subgroup	Mean	SD	Total	Mean	SD	Total	Weight	IV, Fixed, 95% CI	IV, Fixed, 95% CI
Chronis-Tusano 2008	57.78	15.75	9	65.55	16.31	11	17.8%	-0.46 [-1.36, 0.43]	
Reimherr 2007	12	8.7	47	17.8	7.6	47	82.2%	-0.70 [-1.12, -0.29]	
Total (95% CI)			56			58	100.0%	-0.66 [-1.04, -0.28]	•
Heterogeneity: Chi ² = 0				= 0%				-	-4 -2 0 2
Test for overall effect: 2	= 3.43 (P = 0.00	JU6)						Favours methylphenidate Favours placebo

Figure 193: ADHD inattention symptoms investigator rated (CAARS inattention subscale scores at 13 weeks; 0-27, low values are beneficial, change scores reported)

	Methy	/lpheni	date	Pla	aceb	0		Mean Difference		Mean I	Differer	псе	
Study or Subgroup	Mean	SD	Total	Mean	SD	Total	Weight	IV, Fixed, 95% CI		IV, Fix	ed, 95%	6 CI	
Casas 2013	-7.96	6.325	182	-5.5	6.4	97	100.0%	-2.46 [-4.03, -0.89]					
Total (95% CI)			182			97	100.0%	-2.46 [-4.03, -0.89]		•	•		
Heterogeneity: Not ap Test for overall effect:		(P = 0.0	002)					,	-20 Favours n	-10 nethylphenidate	0 Favo	10 ours placebo	20

Figure 194: ADHD hyperactivity symptoms self rated (CAARS hyperactive subscale at 8 weeks; 0-27, low values are beneficial, change scores reported)

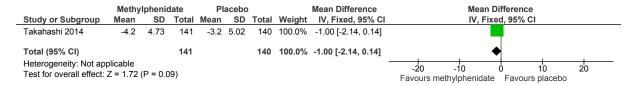


Figure 195: ADHD hyperactivity symptoms investigator rated (CAARS hyperactive subscale at 5 to 8 weeks; 0-27, low values are beneficial, change scores reported)

	Methy	/lphenio	date	F	Placebo			Mean Difference		ľ	lean Dif	ference	
Study or Subgroup	Mean	SD	Total	Mean	SD	Total	Weight	IV, Fixed, 95% CI			V, Fixed	, 95% CI	
Medori 2008	-5.2	5.778	304	-3.9	5.6757	96	46.0%	-1.30 [-2.61, 0.01]			-		
Takahashi 2014	-4.5	5.51	143	-2.9	4.84	140	54.0%	-1.60 [-2.81, -0.39]			-		
Total (95% CI)			447			236	100.0%	-1.46 [-2.35, -0.57]			•		
Heterogeneity: Chi ² = Test for overall effect:				2 = 0%					-20 Favours	-10 methylphe	nidate	10 Favours place	20 cebo

Figure 196: ADHD hyperactivity symptoms investigator rated (ADHD-RS and CAARS hyperactivity subscale) at 2 to 8 weeks; low values are beneficial, final values reported)

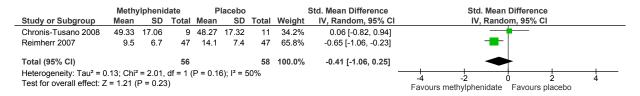


Figure 197: ADHD hyperactivity symptoms investigator rated (CAARS hyperactivity subscale) at 13 weeks; 0-27; low values are beneficial, change scores reported)

	Methy	Iphenio	date	Pla	aceb	0		Mean Difference	Mean Difference
Study or Subgroup	Mean	SD	Total	Mean	SD	Total	Weight	IV, Fixed, 95% CI	IV, Fixed, 95% CI
Casas 2013	-6.2	5.49	182	-4.9	5.8	97	100.0%	-1.30 [-2.70, 0.10]	•
Total (95% CI)			182			97	100.0%	-1.30 [-2.70, 0.10]	◆
Heterogeneity: Not ap Test for overall effect:		(P = 0.0)7)					-	-20 -10 0 10 20 Favours methylphenidate Favours placebo

Figure 198: CGI-I score of 1 or 2 at 7-13 weeks

U							
	Methylpher	nidate	Place	bo		Risk Ratio	Risk Ratio
Study or Subgroup	Events	Total	Events	Total	Weight	M-H, Fixed, 95% CI	M-H, Fixed, 95% CI
Adler 2009	38	103	24	115	44.1%	1.77 [1.14, 2.74]	_
Reimherr 2007	23	47	9	47	17.5%	2.56 [1.33, 4.92]	
Retz 2012	42	84	19	78	38.3%	2.05 [1.31, 3.21]	
Total (95% CI)		234		240	100.0%	2.02 [1.52, 2.67]	•
Total events	103		52				
Heterogeneity: Chi ² =	0.86, df = 2 (P	= 0.65);	$I^2 = 0\%$				0.1 0.2 0.5 1 2 5 10
Test for overall effect:	Z = 4.88 (P <	0.00001)				Favours placebo Favours OROS MPH

Figure 199: Behaviour outcome (Global Assessment of Functioning) at 5 weeks; 0-100; high values are beneficial

	Methy	Iphenio	date	PI	acebo			Mean Difference		Mean	Difference		
Study or Subgroup	Mean	SD	Total	Mean	SD	Total	Weight	IV, Fixed, 95% CI		IV, Fix	ced, 95% CI		
Ginsberg 2012	55.2	13.4	15	39.4	6.91	15	100.0%	15.80 [8.17, 23.43]			-		
Total (95% CI)			15			15	100.0%	15.80 [8.17, 23.43]			•		
Heterogeneity: Not ap Test for overall effect:		(P < 0.0	0001)						-100	-50 Favours placeb	0 D Favours r	50 methylphe	100 enidate

Figure 200: Emotional dysregulation (PT; CAARS-S:L Emotional lability scale) at 5 weeks; 0-12, low values are beneficial, final values reported

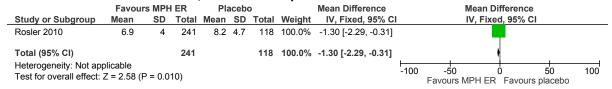


Figure 201: Emotional dysregulation at 4 weeks (Crossover trial; WRAADS emotional dysregulation score; 0-28; lower values are beneficial)

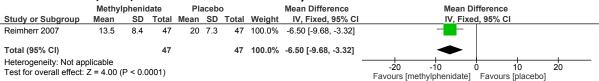


Figure 202: Discontinuation due to adverse events at 6 to 13 weeks

	Methylpher	nidate	Placel	00		Peto Odds Ratio	Peto Odds Ratio
Study or Subgroup	Events	Total	Events	Total	Weight	Peto, Fixed, 95% C	I Peto, Fixed, 95% CI
Adler 2009	16	113	6	115	18.3%	2.78 [1.15, 6.68]	
Biederman 2006	9	72	3	77	10.2%	3.17 [0.98, 10.29]	-
Biederman 2010	12	112	3	115	12.9%	3.70 [1.30, 10.51]	
Bron 2014	3	26	0	25	2.6%	7.72 [0.77, 77.75]	
Casas 2013	34	182	1	97	25.6%	4.97 [2.36, 10.44]	
Goodman 2016	8	178	5	179	11.5%	1.62 [0.54, 4.90]	
Medori 2008	13	305	1	96	9.0%	2.59 [0.74, 9.04]	-
Retz 2012	3	84	1	78	3.6%	2.57 [0.36, 18.63]	
Takahashi 2014	6	143	1	141	6.3%	4.24 [0.95, 18.97]	-
Total (95% CI)		1215		923	100.0%	3.33 [2.29, 4.85]	•
Total events	104		21				
Heterogeneity: Chi ² = 3	3.78, df = 8 (P	= 0.88);	$I^2 = 0\%$				
Test for overall effect:	Z = 6.28 (P <	0.00001)				0.1 0.2 0.5 1 2 5 10 Favours methylphenidate Favours placebo

Dexamfetamine versus placebo

Figure 203: ADHD total symptoms investigator rated at 2 weeks (DSM-IV RS total scores); 0-54, lower values are beneficial, final values reported

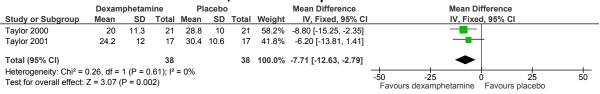


Figure 204: ADHD inattention symptoms investigator rated at 2 weeks (DSM-IV RS Inattentive subscale); 0-27, lower values are beneficial, final values reported

	Dexam	phetam	nine	Pla	acebo	0		Mean Difference		Mean I	Differen	ce	
Study or Subgroup	Mean	SD	Total	Mean	SD	Total	Weight	IV, Fixed, 95% CI		IV, Fix	ed, 95%	CI	
Taylor 2000	11	6.7	21	16.6	4.3	21	55.6%	-5.60 [-9.00, -2.20]					
Taylor 2001	14	6.1	17	17.2	5.2	17	44.4%	-3.20 [-7.01, 0.61]		_	†		
Total (95% CI)			38			38	100.0%	-4.53 [-7.07, -2.00]		•			
Heterogeneity: Chi ² = 0 Test for overall effect:	,	,	,.	= 0%					-20	-10	0_	10	20
rest for everall effect.	2 0.00 (1	0.00	,,,,						Favours d	examphetamine	Favo	urs placebo	

Figure 205: ADHD hyperactivity symptoms investigator rated (DSM-IV RS Hyperactive subscale) at 2 weeks; 0-27, lower values are beneficial, final values reported

	Dexam	phetam	nine	Pla	acebo	0		Mean Difference	Mean Difference
Study or Subgroup	Mean	SD	Total	Mean	SD	Total	Weight	IV, Fixed, 95% CI	IV, Fixed, 95% CI
Taylor 2000	9	5.4	21	12.2	6.8	21	57.3%	-3.20 [-6.91, 0.51]	
Taylor 2001	10.2	6.4	17	13.2	6.4	17	42.7%	-3.00 [-7.30, 1.30]	
Total (95% CI)			38			38	100.0%	-3.11 [-5.93, -0.30]	•
Heterogeneity: Chi ² = Test for overall effect:				= 0%					

Figure 206: Treatment response at 6 weeks (CGI-I score of 1 or 2)

	Dexampheta	amine	Placel	bo		Peto Odds Ratio			Peto Od	lds Ratio			
Study or Subgroup	Events	Total	Events	Total	Weight	Peto, Fixed, 95% CI			Peto, Fix	ed, 95% (CI		
Paterson 1999	14	24	0	21	100.0%	14.31 [4.10, 50.01]					_		
Total (95% CI)		24		21	100.0%	14.31 [4.10, 50.01]					_		
Total events	14		0										
Heterogeneity: Not ap Test for overall effect:		0.0001)					0.1	0.2	0.5 Favours placebo	1 2 Favours	l 2 s dexamphe	5 etami	10 ne

Lisdexamfetamine dimesylate versus placebo

Figure 207: Quality of life at 10 weeks (AAQoL), 0-100, high values are beneficial, change scores reported

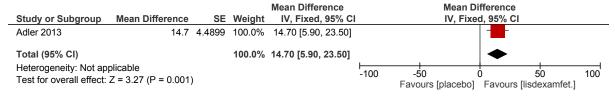


Figure 208: ADHD total symptoms investigator rated at 4 to 10 weeks (ADHD-RS total scores); 0-54, lower values are beneficial, change scores reported

	Lisdexa	mfetamin	e d.	P	lacebo			Mean Difference	Mean Difference	
Study or Subgroup	Mean	SD	Total	Mean	SD	Total	Weight	IV, Fixed, 95% CI	IV, Fixed, 95% CI	
Adler 2008	-17.62	11.44	358	-8.2	11.26	62	52.3%	-9.42 [-12.46, -6.38]	-	
Adler 2013	-21.4	12	79	-10.3	12.34	75	32.7%	-11.10 [-14.95, -7.25]		
Biederman 2012	-18.4	12.6	31	-5.4	9.9	30	15.0%	-13.00 [-18.68, -7.32]		
Total (95% CI)			468			167	100.0%	-10.51 [-12.71, -8.31]	•	
Heterogeneity: Chi ² = 1 Test for overall effect: 2				%					-50 -25 0 25 50 Favours lisdexamfetamine Favours placebo	

Figure 209: ADHD inattention symptoms investigator rated at 10 weeks (ADHD-RS inattention subscale); 0-27, lower values are beneficial, change scores reported

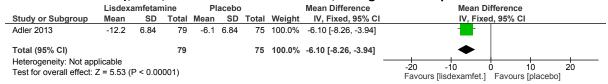


Figure 210: ADHD hyperactivity symptoms investigator rated at 10 weeks (ADHD-RS hyperactivity subscale); 0-27, lower values are beneficial, change scores reported

		,	•					, ,	•
	Lisdex	amfetan	nine	Р	lacebo			Mean Difference	Mean Difference
Study or Subgroup	Mean	SD	Total	Mean	SD	Total	Weight	IV, Fixed, 95% CI	IV, Fixed, 95% CI
Adler 2013	-9.2	5.688	79	-4.2	5.677	74	100.0%	-5.00 [-6.80, -3.20]	•
Total (95% CI)			79			74	100.0%	-5.00 [-6.80, -3.20]	•
Heterogeneity: Not ap Test for overall effect:		(P < 0.00	0001)					-	-20 -10 0 10 20 Favours [lisdexamfet.] Favours [placebo]

Figure 211: CGI score of 1 or 2 at 4 weeks

_	Lisdexamfetar	nine d.	Place	bo		Risk Ratio			Risk	Ratio			
Study or Subgroup	Events	Total	Events	Total	Weight	M-H, Fixed, 95% C	l		M-H, Fixe	ed, 95% C	l		
Adler 2008	207	358	18	62	100.0%	1.99 [1.34, 2.97]				_			
Total (95% CI)		358		62	100.0%	1.99 [1.34, 2.97]				4	-		
Total events	207		18										
Heterogeneity: Not ap							0.1	0.2	0.5	1 2	ļ		10
Test for overall effect:	Z = 3.38 (P = 0.0)	007)					0.1	0.2	Favours placebo	Favours	lisdexamfet	amir	

Figure 212: Behavioural outcomes at 6 weeks (Global assessment of functioning); 0-100, higher values are beneficial, final values reported

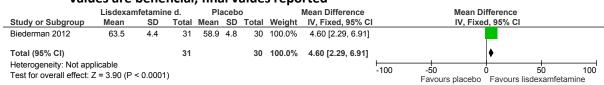
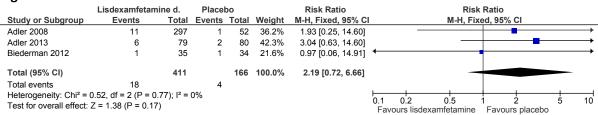


Figure 213: Discontinuation due to adverse events at 4-10 weeks



Atomoxetine versus placebo

Figure 214: Quality of Life at 10 to 12 weeks (AAQoL Total Scores); 0-100; high values are beneficial

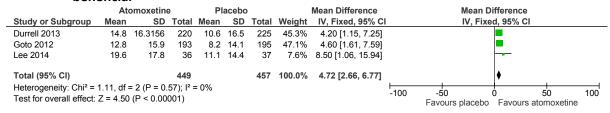


Figure 215: Quality of life at 16 to 24 weeks (AAQoL Total Scores); 0-100; high values are beneficial

	Atomoxetine			Placebo			Mean Difference			Mean Difference				
Study or Subgroup	Mean	SD	Total	Mean	SD	Total	Weight	IV, Fixed, 95% CI		IV, Fixed, 95% CI				
Adler 2009	14.9	17.1	224	11.1	15	218	69.4%	3.80 [0.80, 6.80]						
Adler 2009b	13.2	16.1	94	8.6	16.9	112	30.6%	4.60 [0.08, 9.12]		<u>*</u>				
Total (95% CI)			318			330	100.0%	4.04 [1.55, 6.54]		♦				
Heterogeneity: Chi ² = 0.08, df = 1 (P = 0.77); I^2 = 0% Test for overall effect: Z = 3.17 (P = 0.001)										-50 0 50 10 Favours placebo Favours atomoxetine)O			

Figure 216: ADHD total symptoms investigator rated at 8 to 12 weeks (multiple scales including AISRS and ADHD-RS total scores; change scores reported; low values are beneficial)

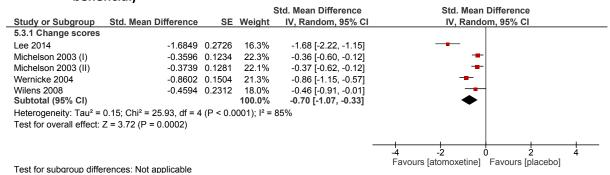


Figure 217: ADHD total symptoms investigator rated at 8 to 12 weeks (AISRS and CAARS total scores; 0-54; final values reported; low values are beneficial)

	Atomoxetine			Placebo			;	Std. Mean Difference	Std. Mean Difference				
Study or Subgroup	Mean	SD	Total	Mean	SD	Total	Weight	IV, Random, 95% CI		IV, Rar	idom, 95	% CI	
Durrell 2013	26.1	11.4	189	38.9	7.8	197	51.0%	-1.31 [-1.53, -1.09]		-			
Sutherland 2012	19	11.4	97	22.9	14.2	47	49.0%	-0.31 [-0.66, 0.04]		-	=		
Total (95% CI)			286			244	100.0%	-0.82 [-1.80, 0.16]		•			
Heterogeneity: Tau ² = Test for overall effect:				= 1 (P <	< 0.000	001); I²	= 96%	_	-4 Favours	-2 [Atomoxetin	0 e] Favo	2 ours [Placeb	4 o]

Figure 218: ADHD total symptoms investigator rated at 16 to 24 weeks (AISRS and CAARS total scores; change scores reported; low values are beneficial)

	Atomoxetine Placebo)	;	Std. Mean Difference	Std. Mean Difference				
Study or Subgroup	Mean	SD	Total	Mean	SD	Total	Weight	IV, Fixed, 95% CI	IV, Fixed, 95% CI			
Adler 2009	-8.7	10	224	-5.6	10.2	218	31.2%	-0.31 [-0.49, -0.12]	-			
Adler 2009b	-14.1	13.3	243	-10.5	12.7	248	34.7%	-0.28 [-0.45, -0.10]	=			
Young 2011 (Wietecha 2012)	-14.3	11.8	264	-8.3	11	232	34.1%	-0.52 [-0.70, -0.34]	=			
Total (95% CI)			731			698	100.0%	-0.37 [-0.47, -0.27]	•			
Heterogeneity: Chi ² = 4.34, df = Test for overall effect: $Z = 6.93$	•	,.	² = 54%	6					-4 -2 0 2 Favours [atomoxetine] Favours [placebo]	4		

Figure 219: ADHD total symptoms self rated at 10 to 12 weeks (CAARS total score); 0-84 change scores reported; low values are beneficial

	Atomoxetine Placebo					•		Mean Difference	Mean Difference
Study or Subgroup	Mean	SD	Total	Mean	SD	Total	Weight	IV, Fixed, 95% CI	IV, Fixed, 95% CI
Durrell 2013	-11.9	11.8659	220	-7.8	10.5	225	47.9%	-4.10 [-6.18, -2.02]	=
Goto 2012	-14.3	10.4	191	-8.8	9.6	195	52.1%	-5.50 [-7.50, -3.50]	•
Total (95% CI)			411			420	100.0%	-4.83 [-6.27, -3.39]	•
Heterogeneity: Chi ² = Test for overall effect:				= 0%				-	-50 -25 0 25 50 Favours [atomoxetine] Favours [placebo]

Figure 220: ADHD inattention symptoms self rated at 10 to 12 weeks (CAARS inattention subscale); 0-28; low values are beneficial; change scores reported

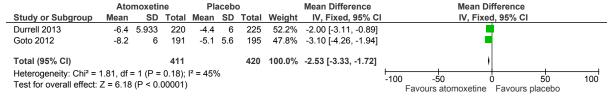


Figure 221: ADHD inattention symptoms investigator rated at 8 to 12 weeks (multiple scales including CAARS and ADHD-RS inattention subscales); low values are beneficial; change scores reported

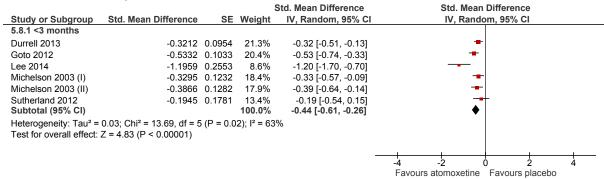


Figure 222: ADHD inattention symptoms investigator rated at 16 to 24 weeks (multiple scales including AISRS and CAARS inattention subscale scores; change scores reported; low values are beneficial)

	Aton				Std. Mean Difference	Std. Mean Difference			
Study or Subgroup	Mean	SD	Total	Mean	SD	Total	Weight	IV, Random, 95% CI	IV, Random, 95% CI
Adler 2009	-4.8	5.7	176	-3.6	6.2	166	34.2%	-0.20 [-0.41, 0.01]	-
Adler 2009b	-8	7.4	94	-5.7	6.9	112	28.4%	-0.32 [-0.60, -0.05]	-
Young 2011 (Wietecha 2012)	-8.1	6.9	264	-4.4	6.4	232	37.4%	-0.55 [-0.73, -0.37]	=
Total (95% CI)			534			510	100.0%	-0.37 [-0.60, -0.14]	•
Heterogeneity: Tau ² = 0.03; Ch Test for overall effect: Z = 3.16			(P = 0	.04); l² :	= 69%	6			-4 -2 0 2 4 Favours atomoxetine Favours placebo

Figure 223: ADHD hyperactivity symptoms investigator rated at 8 to 12 weeks(multiple scales including AISRS and CAARS hyperactivity/impulsivity subscale); low values are beneficial; change scores reported

			;	Std. Mean Difference	Std. Mean Difference
Study or Subgroup	Std. Mean Difference	SE	Weight	IV, Fixed, 95% CI	IV, Fixed, 95% CI
Durrell 2013	-0.3346	0.0955	28.9%	-0.33 [-0.52, -0.15]	*
Goto 2012	-0.4739	0.103	24.8%	-0.47 [-0.68, -0.27]	-
Lee 2014	-0.664	0.2408	4.5%	-0.66 [-1.14, -0.19]	
Michelson 2003 (I)	-0.3191	0.1232	17.4%	-0.32 [-0.56, -0.08]	-
Michelson 2003 (II)	-0.2985	0.1277	16.2%	-0.30 [-0.55, -0.05]	
Sutherland 2012	-0.431	0.1796	8.2%	-0.43 [-0.78, -0.08]	-
Total (95% CI)			100.0%	-0.38 [-0.48, -0.28]	♦
Heterogeneity: Chi ² = 1	3.18, df = 5 (P = 0.67); I ²	= 0%			-
0 ,	Z = 7.47 (P < 0.00001)				-4 -2 0 2 4 Favours atomoxetine Favours placebo

Figure 224: ADHD hyperactivity symptoms self rated at 10 to 12 weeks (CAARS hyperactivity subscales; 0-27; low values are beneficial; change scores reported)

	Atomoxetine					0		Mean Difference	Mean Difference
Study or Subgroup	Mean	SD	Total	Mean	SD	Total	Weight	IV, Fixed, 95% CI	IV, Fixed, 95% CI
Durrell 2013	-5.5	5.933	220	-3.4	0.4	225	62.3%	-2.10 [-2.89, -1.31]	
Goto 2012	-6.1	5.3	191	-3.7	4.8	195	37.7%	-2.40 [-3.41, -1.39]	=
Total (95% CI)			411			420	100.0%	-2.21 [-2.83, -1.59]	•
Heterogeneity: Chi ² =	,	,	, ,					_	-20 -10 0 10 20
Test for overall effect:	Z = 7.00	(P < 0.	00001)						Favours atomoxetine Favours placebo

Figure 225: ADHD hyperactivity symptoms at 16 to 24 weeks investigator rated (CAARS and AISRS hyperactivity subscales); 0-27; change scores reported; low values are beneficial

	Aton	tomoxetine Placeb			aceb	0		Std. Mean Difference	Std. Mean Difference
Study or Subgroup	Mean	SD	Total	Mean	SD	Total	Weight	IV, Fixed, 95% CI	IV, Fixed, 95% CI
Adler 2009	-3.9	5.3	176	-2	5.2	166	32.8%	-0.36 [-0.57, -0.15]	=
Adler 2009b	-6.1	6.9	94	-4.8	6.7	112	19.9%	-0.19 [-0.47, 0.08]	-= +
Young 2011 (Wietecha 2012)	-6.2	6	264	-3.9	5.8	232	47.3%	-0.39 [-0.57, -0.21]	•
Total (95% CI)			534			510	100.0%	-0.34 [-0.46, -0.22]	•
Heterogeneity: $Chi^2 = 1.46$, $df = Test$ for overall effect: $Z = 5.45$			2 = 0%						-4 -2 0 2 4 Favours atomoxetine Favours placebo

Figure 226: Behaviour outcome at 10 to 12 weeks (BRIEF-A self report total score); 0-100, low values are beneficial, change scores reported

	Ato	1e	Р	lacebo			Mean Difference		Mean Di	fference			
Study or Subgroup	Mean	SD	Total	Mean	SD	Total	Weight	IV, Fixed, 95% CI		IV, Fixe	d, 95% CI		
Durrell 2013	-19.78	25.59	161	-13.41	21.76	167	18.0%	-6.37 [-11.52, -1.22]					
Goto 2012	-10.7	13.6	193	-6.1	10.4	195	82.0%	-4.60 [-7.01, -2.19]					
Total (95% CI)			354			362	100.0%	-4.92 [-7.10, -2.73]		•			
Heterogeneity: Chi ² = Test for overall effect:	,		, .	2 = 0%					-100 Favo	-50 ours atomoxetine	l 0 Favours pl	50 acebo	100

Figure 227: Discontinuation due to adverse events at 8 to 12 weeks

	Atomoxe	etine	Place	bo		Peto Odds Ratio	Peto Odds Ratio
Study or Subgroup	Events	Total	Events	Total	Weight	Peto, Fixed, 95% CI	Peto, Fixed, 95% CI
Biederman 2012	0	0	0	0		Not estimable	
Durrell 2013	21	220	6	225	27.7%	3.33 [1.53, 7.26]	
Goto 2012	10	195	3	196	13.8%	3.05 [1.01, 9.21]	-
Lee 2014	0	36	1	37	1.1%	0.14 [0.00, 7.01]	· · · · · · · · · · · · · · · · · · ·
Michelson 2003 (I)	11	141	6	139	17.5%	1.84 [0.69, 4.89]	- •
Michelson 2003 (II)	12	129	3	127	15.5%	3.50 [1.24, 9.92]	
Sutherland 2012	11	97	7	47	15.2%	0.72 [0.25, 2.07]	
Wilens 2008	7	67	2	73	9.2%	3.57 [0.93, 13.73]	-
Total (95% CI)		885		844	100.0%	2.30 [1.53, 3.47]	•
Total events	72		28				
Heterogeneity: Chi ² = 8	3.99, df = 6	(P = 0.1)	17); $I^2 = 3$	3%			
Test for overall effect:	Z = 4.00 (P)	< 0.000	01)				0.1 0.2 0.5 1 2 5 10 Favours atomoxetine Favours placebo

Figure 228: Discontinuation due to adverse events at 24 weeks

	Atomoxe	etine	Place	bo		Risk Ratio	Risk Ratio
Study or Subgroup	Events	Total	Events	Total	Weight	M-H, Fixed, 95% CI	M-H, Fixed, 95% CI
Young 2011 (Wietecha 2012)	57	268	22	234	100.0%	2.26 [1.43, 3.58]	
Total (95% CI)		268		234	100.0%	2.26 [1.43, 3.58]	
Total events	57		22				
Heterogeneity: Not applicable Test for overall effect: Z = 3.48 (P = 0.0005	5)					0.1 0.2 0.5 1 2 5 10 Favours atomoxetine Favours placebo

Guanfacine versus placebo

Figure 229: ADHD total symptoms investigator rated (DSM-IV RS total scores); 0-54; low values are beneficial; 6 weeks

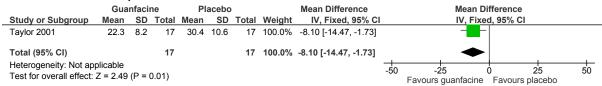


Figure 230: ADHD inattention symptoms investigator rated (DSM-IV RS inattentive subscale); 0-27; low values are beneficial; 6 weeks

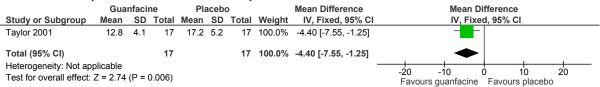
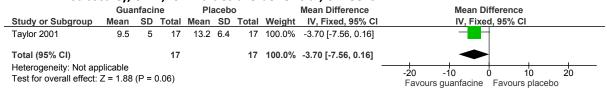


Figure 231: ADHD hyperactivity symptoms investigator rated (DSM-IV RS hyperactive subscale); 0-27; low values are beneficial; 6 weeks



Guanfacine versus dexmethamphetamine

Figure 232: ADHD total symptoms investigator rated (DSM-IV RS total scores); 0-54; low values are beneficial; 6 weeks

	Gua	nfaci	ne	Dexam	phetan	nine		Mean Difference	Mean Difference				
Study or Subgroup	Mean	SD	Total	Mean	SD	Total	Weight	IV, Fixed, 95% CI		IV, Fixe	d, 95% CI		
Taylor 2001	22.3	8.2	17	24.2	12	17	100.0%	-1.90 [-8.81, 5.01]		-	_		
Total (95% CI)			17			17	100.0%	-1.90 [-8.81, 5.01]		•	-		
Heterogeneity: Not ap Test for overall effect:		(P =	0.59)						-50	-25 Favours quanfacine	0 2 Favours dexa	5 50 mphetamine	

Figure 233: ADHD inattention symptoms investigator rated (DSM-IV RS inattentive subscale); 0-27; low values are beneficial; 6 weeks

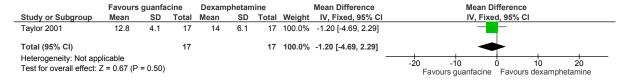
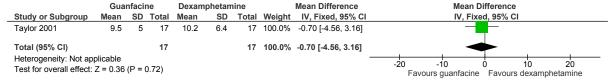


Figure 234: ADHD hyperactivity symptoms investigator rated (DSM-IV RS hyperactive subscale); 0-27; low values are beneficial; 6 weeks



Reboxetine versus placebo

Figure 235: ADHD total symptoms investigator rated (CAARS total scores); 0-54; low values are beneficial; 6 weeks

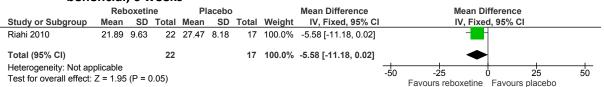


Figure 236: ADHD inattention symptoms investigator rated (CAARS inattentive subscale); 0-27; low values are beneficial; 6 weeks

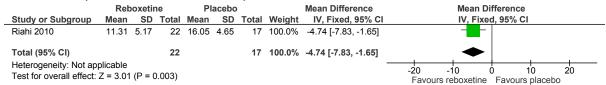


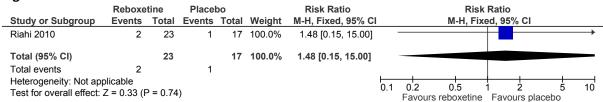
Figure 237: ADHD hyperactivity symptoms investigator rated (CAARS hyperactive subscale); 0-27; low values are beneficial; 6 weeks

	Reboxetine Placebo							Mean Difference	Mean Difference				
Study or Subgroup	Mean	Mean SD Total Mean SD Total					Weight	IV, Fixed, 95% CI	IV, Fixed, 95% CI				
Riahi 2010	10.54	4.89	22	11.47	5.14	17	100.0%	-0.93 [-4.12, 2.26]					
Total (95% CI)			22			17	100.0%	-0.93 [-4.12, 2.26]					
Heterogeneity: Not ap Test for overall effect:		(P = 0	0.57)						-20 Favo	-10 ours reboxet	0 ine Fav	10 rours place	20 bo

Figure 238: Behavioural outcomes (Global assessment of functioning); 0-100; high values are beneficial; 6 weeks

	Reboxetine Placebo				acebo)		Mean Difference	Mean Difference				
Study or Subgroup	Mean	SD	Total	Mean	SD	Total	Weight	IV, Fixed, 95% CI		IV, Fix	ed, 95% CI		
Riahi 2010	6.13	0.83	22	5.05	0.42	17	100.0%	1.08 [0.68, 1.48]					
Total (95% CI)			22			17	100.0%	1.08 [0.68, 1.48])		
Heterogeneity: Not ap Test for overall effect:) (P < 0	0.00001)					-100	-50 Favours placebo	0 Favours	50 reboxetine	100

Figure 239: Discontinuation due to adverse events at 6 weeks



Venlafaxine versus placebo

Figure 240: ADHD total symptoms self rated at 6 weeks (CAARS ADHD index); 0-27; low values are beneficial

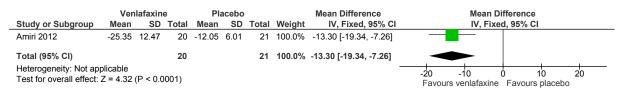


Figure 241: ADHD inattention symptoms self rated (CAARS inattentive subscale); 0-27; low values are beneficial; 6 weeks

	Venl	afaxir	ne .	PI	acebo			Mean Difference	Mean Difference
Study or Subgroup	Mean	SD	Total	Mean	SD	Total	Weight	IV, Fixed, 95% CI	IV, Fixed, 95% CI
Amiri 2012	-23.35	1.95	20	-14.65	12.72	21	100.0%	-8.70 [-14.21, -3.19]	— <mark>—</mark> —
Total (95% CI)			20			21	100.0%	-8.70 [-14.21, -3.19]	•
Heterogeneity: Not ap Test for overall effect:		(P = 0	.002)					-	-20 -10 0 10 20 Favours venlafaxine Favours placebo

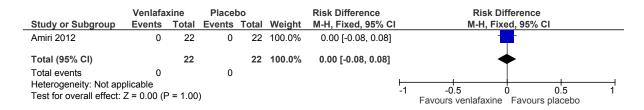
Figure 242: ADHD hyperactivity symptoms self rated at 6 weeks (CAARS hyperactive/impulsive subscale); 0-27; low values are beneficial

	Ver	nlafaxin	e	Р	acebo			Mean Difference	Mean Difference
Study or Subgroup	Mean	SD	Total	Mean	SD	Total	Weight	IV, Fixed, 95% CI	IV, Fixed, 95% CI
Amiri 2012	-26.6	10.78	20	-11.35	11.87	21	100.0%	-15.25 [-22.19, -8.31]	_ _
Total (95% CI)			20			21	100.0%	-15.25 [-22.19, -8.31]	
Heterogeneity: Not ap Test for overall effect:		(P < 0.	0001)					,	-20 -10 0 10 20 Favours venlafaxine Favours placebo

Figure 243: Discontinuation due to adverse events at 6 weeks

	Venlafa	xine	Place	bo		Peto Odds Ratio			Peto Oc	lds Rati	0		
Study or Subgroup	Events	Total	Events	Total	Weight	Peto, Fixed, 95% CI			Peto, Fix	ed, 95%	CI		
Amiri 2012	1	22	0	22	100.0%	7.39 [0.15, 372.38]							→
Total (95% CI)		22		22	100.0%	7.39 [0.15, 372.38]							
Total events	1		0										
Heterogeneity: Not ap Test for overall effect:		P = 0.32	·)				0.1	0.2 Favours	0.5 venlafaxine	1 2 Favour	2 s placeb	5	10

Figure 244: Serious adverse events at 6 weeks



Bupropion versus placebo

Figure 245: ADHD total symptoms investigator rated at 7 weeks (ADHD-RS total score); 0-54; low values are beneficial; change scores reported

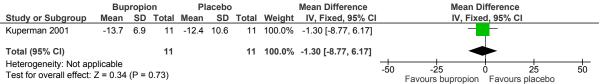


Figure 246: ADHD total symptoms investigator rated at 6 weeks (CAARStotal score); 0-54; low values are beneficial; final values reported

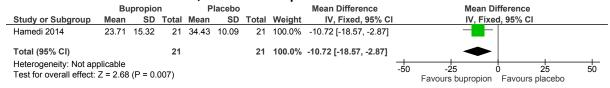


Figure 247: CGI-I score of 1 or 2 at 7 weeks

	Buprop	oion	Place	bo		Risk Ratio			Risk	Ratio			
Study or Subgroup	Events	Total	Events	Total	Weight	M-H, Fixed, 95% CI			M-H, Fixe	ed, 95% C	i .		
Kuperman 2001	7	11	3	11	100.0%	2.33 [0.81, 6.76]			_			_	
Total (95% CI)		11		11	100.0%	2.33 [0.81, 6.76]			_			_	
Total events	7		3										
Heterogeneity: Not ap Test for overall effect:		P = 0.12	2)				0.1	0.2 Favo	0.5 ours placebo	1 2 Favours	5 buproprio		10

Figure 248: Discontinuation due to adverse events at 7 weeks

	Buprop	oion	Place	bo		Peto Odds Ratio			Peto Od	lds Ratio	1		
Study or Subgroup	Events	Total	Events	Total	Weight	Peto, Fixed, 95% CI			Peto, Fix	ed, 95% (CI		
Kuperman 2001	0	11	1	11	100.0%	0.14 [0.00, 6.82]	+						
Total (95% CI)		11		11	100.0%	0.14 [0.00, 6.82]						_	
Total events	0		1										
Heterogeneity: Not app Test for overall effect:		P = 0.32	2)				0.1	0.2 Favour	0.5 s bupropion	1 2 Favours	placebo	5	10

Bupropion versus methylphenidate

Figure 249: ADHD total symptoms investigator rated at 7 weeks (ADHD-RS total score); 0-54, low values are beneficial

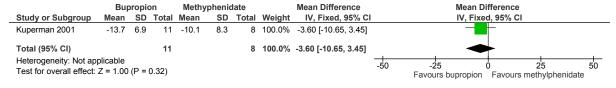


Figure 250: CGI-I score of 1 or 2 at 7 weeks



Figure 251: Discontinuation due to adverse events at 7 weeks

	Buprop	oion	Methypher	nidate		Peto Odds Ratio		Peto Oc	lds Ratio			
Study or Subgroup	Events	Total	Events	Total	Weight	Peto, Fixed, 95% CI		Peto, Fix	ed, 95% CI			
Kuperman 2001	0	11	2	8	100.0%	0.08 [0.00, 1.45]	+					
Total (95% CI)		11		8	100.0%	0.08 [0.00, 1.45]						
Total events	0		2									
Heterogeneity: Not appress for overall effect:		P = 0.0	9)				0.1 0.2 Favo	0.5 urs bupropion	1 2 Favours m	ethylpher	idate	10

Modafinil versus placebo

Figure 252: Quality of life at 9 weeks (Quality of life enjoyment and satisfaction questionnaire); 0-10, higher values are beneficial

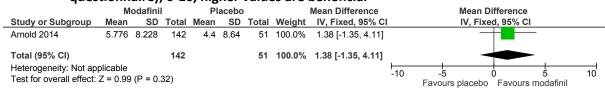


Figure 253: ADHD total symptoms self rated at 9 weeks (Adult ADHD Self report scores; 0-54, lower values are beneficial

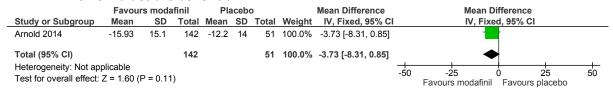


Figure 254: ADHD total symptoms investigator rated at 2 weeks (DSM-IV RS total scores); 0-54, lower values are beneficial

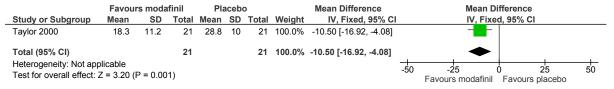


Figure 255: ADHD inattention symptoms investigator rated at 2 weeks (DSM-IV RS Inattentive subscale); 0-27 lower values are beneficial, final values reported

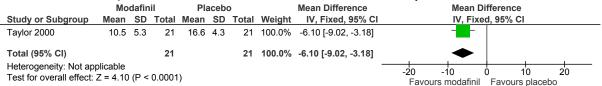


Figure 256: ADHD hyperactivity symptoms investigator rated at 2 weeks (DSM-IV RS Hyperactive subscale); 0-27, lower values are beneficial

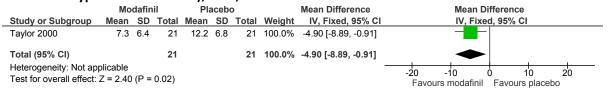
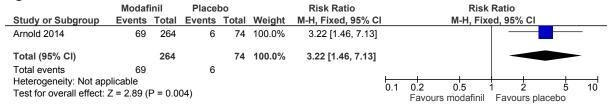


Figure 257: Behavioural outcomes at 9 weeks (BRIEF-A); 0-100, lower values are beneficial

	Me	odafinil		P	lacebo			Mean Difference		Mean D	ifference		
Study or Subgroup	Mean	SD	Total	Mean	SD	Total	Weight	IV, Fixed, 95% CI		IV, Fixe	d, 95% CI		
Arnold 2014	-11.21	13.75	141	-8.1	12.61	51	100.0%	-3.11 [-7.25, 1.03]					
Total (95% CI) Heterogeneity: Not ap	nlicablo		141			51	100.0%	-3.11 [-7.25, 1.03]		•			
Test for overall effect:		(P = 0.1	4)						-100	-50 Favours modafinil	Ö Favours -∣	50 placebo	100

Figure 258: Discontinuation due to adverse events at 7 weeks



Modafinil versus dexamfetamine

Figure 259: ADHD total symptoms investigator rated (DSM-IV RS total scores) at 2 weeks; 0-54; lower values are beneficial

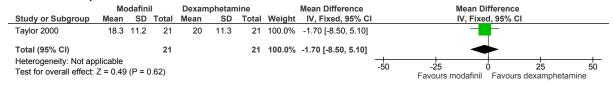


Figure 260: ADHD inattention symptoms investigator rated (DSM-IV RS Inattentive subscale) at 2 weeks; 0-27, lower values are beneficial

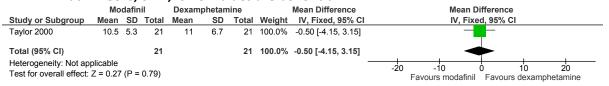


Figure 261: ADHD hyperactivity symptoms investigator rated (DSM-IV Hyperactive subscale) at 2 weeks; 0-27, lower values are beneficial

	Mo	dafin	il	Dexam	phetan	nine		Mean Difference		Mean	Differer	тсе	
Study or Subgroup	Mean	SD	Total	Mean	SD	Total	Weight	IV, Fixed, 95% CI		IV, Fi	xed, 95%	6 CI	
Taylor 2000	7.3	6.4	21	9	5.4	21	100.0%	-1.70 [-5.28, 1.88]		_			
Total (95% CI)			21			21	100.0%	-1.70 [-5.28, 1.88]		<			
Heterogeneity: Not ap Test for overall effect:		(P =	0.35)						-20	-10 Favours modafir	0 nil Favo	10 ours dexamp	20 ohetamine

Atomoxetine and buspirone versus placebo

Figure 262: ADHD total symptoms investigator rated at 8 weeks (AISRS total scores); 0-54; lower values are beneficial

				Mean Difference	Mean D	ifference		
Study or Subgroup	Mean Difference	SE	Weight	IV, Fixed, 95% CI	IV, Fixe	d, 95% CI		
Sutherland 2012	-4.8	1.5	100.0%	-4.80 [-7.74, -1.86]				
Total (95% CI)			100.0%	-4.80 [-7.74, -1.86]	•			
Heterogeneity: Not ap Test for overall effect:		١			 25 .TX and busp]	-	25 acebo]	50

Figure 263: ADHD inattention symptoms investigator rated at 8 weeks (AISRS inattention subscale); 0-27; lower values are beneficial

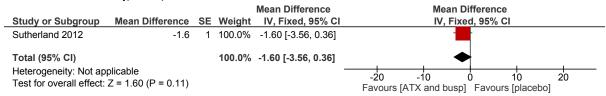


Figure 264: ADHD hyperactivity symptoms investigator rated at 8 weeks (AISRS hyperactivity subscale); 0-27; lower values are beneficial




Figure 265: Discontinuation due to adverse events at 8 weeks

	Atomoxetine and bus	spirone	Placel	bo		Risk Ratio	Risk Ratio
Study or Subgroup	Events	Total	Events	Total	Weight	M-H, Fixed, 95% CI	M-H, Fixed, 95% CI
Sutherland 2012	15	97	7	47	100.0%	1.04 [0.45, 2.37]	
Total (95% CI)		97		47	100.0%	1.04 [0.45, 2.37]	
Total events	15		7				
Heterogeneity: Not app Test for overall effect:							0.1 0.2 0.5 1 2 5 10 Favours [ATX and busp] Favours [placebo]

E.2 Pharmacological sequencing

Children

E.2.1 Methylphenidate versus placebo in children with ADHD not responding to atomoxetine

Figure 266: Discontinued treatment due to adverse events

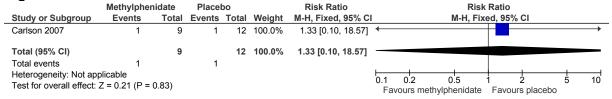


Figure 267: Adverse events leading to hospitalisation/death/disability

	Methylpher	nidate	Place	bo		Risk Difference	Risk Difference
Study or Subgroup	Events	Total	Events	Total	Weight	M-H, Fixed, 95% CI	CI M-H, Fixed, 95% CI
Carlson 2007	0	9	0	12	100.0%	0.00 [-0.17, 0.17]	J —
Total (95% CI)		9		12	100.0%	0.00 [-0.17, 0.17]	•
Total events	0		0				
Heterogeneity: Not ap Test for overall effect:		1.00)					-1 -0.5 0 0.5 1 Favours methylphenidate Favours placebo

E.2.2 Lisdexamfetamine dimesylate versus placebo in children with ADHD who had not responded to previous methylphenidate treatment

Figure 268: ADHD symptoms (Clinical response: >/= 30% reduction in ADHD-RS-IV total score AND CGI-I 1 or 2)

	Lisdexamfeta	mine	Placel	00		Risk Ratio	Risk Ratio
Study or Subgroup	Events	Total	Events	Total	Weight	M-H, Fixed, 95% CI	M-H, Fixed, 95% CI
Jain 2011	15	19	3	7	100.0%	1.84 [0.76, 4.47]	
Total (95% CI)		19		7	100.0%	1.84 [0.76, 4.47]	
Total events	15		3				
Heterogeneity: Not ap	plicable						0.1 0.2 0.5 1 2 5 10
Test for overall effect:	Z = 1.35 (P = 0.	18)					0.1 0.2 0.5 1 2 5 10 Favours placebo Favours lisdexamfetamine

Figure 269: Adverse events leading to hospitalisation/death/disability

	Lisdexamfetamine			bo		Risk Difference	Risk Difference
Study or Subgroup	Events	Total	Events	Total	Weight	M-H, Fixed, 95% CI	CI M-H, Fixed, 95% CI
Jain 2011	0	19	0	7	100.0%	0.00 [-0.18, 0.18]	
Total (95% CI)		19		7	100.0%	0.00 [-0.18, 0.18]	•
Total events	0		0				
Heterogeneity: Not ap							-1 -0.5 0 0.5 1
Test for overall effect:	Z = 0.00 (P = 1.	.00)					Favours lisdexamfetamine Favours placebo

E.2.3 Lisdexamfetamine dimesylate versus atomoxetine in children with ADHD who had an inadequate response to previous methylphenidate treatment

Figure 270: ADHD total symptoms (investigator rated ADHD-RS-IV, change score, 0-54, high is poor)

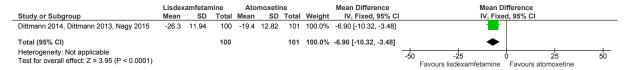


Figure 271: Hyperactivity/impulsivity (Investigator rated, ADHD-RS-IV, high is poor)

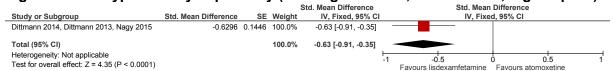


Figure 272: Inattention (Investigator rated, ADHD-RS-IV, high is poor)

				Std. Mean Difference	Std. Mean	Difference	
Study or Subgroup	Std. Mean Difference	SE	Weight	IV, Fixed, 95% CI	IV, Fixe	d, 95% CI	
Dittmann 2014, Dittmann 2013, Nagy 2015	-0.6244	0.1445	100.0%	-0.62 [-0.91, -0.34]			
Total (95% CI)			100.0%	-0.62 [-0.91, -0.34]			
Heterogeneity: Not applicable Test for overall effect: Z = 4.32 (P < 0.0001)				⊢ -1	-0.5	0 0.5	1

Figure 273: CGI-S improvement of at least one category

Lisdexamfeta	ımine	Atomox	etine		Risk Ratio			Risk	Ratio			
Events	Total	Events	Total	Weight	M-H, Fixed, 95% CI			M-H, Fixe	ed, 95% C	I		
90	95	84	97	100.0%	1.09 [1.00, 1.20]							
	95		97	100.0%	1.09 [1.00, 1.20]				*			
90		84										
						0.1			1 2	liedevamfel	5 tamine	10
	Events 90	90 95 95	Events Total Events 90 95 84 95 95	Events Total Events Total 90 95 84 97 95 97 97	Events Total Events Total Weight 90 95 84 97 100.0% 95 97 100.0%	Events Total Events Total Weight M-H, Fixed, 95% CI 90 95 84 97 100.0% 1.09 [1.00, 1.20] 95 97 100.0% 1.09 [1.00, 1.20]	Events Total Events Total Weight M-H, Fixed, 95% CI 90 95 84 97 100.0% 1.09 [1.00, 1.20] 95 97 100.0% 1.09 [1.00, 1.20] 90 84	Events Total Events Total Weight M-H, Fixed, 95% CI 90 95 84 97 100.0% 1.09 [1.00, 1.20] 95 97 100.0% 1.09 [1.00, 1.20] 90 84 0.1 0.2	Events Total Events Total Weight M-H, Fixed, 95% CI M-H, Fixed, 95% CI 90 95 84 97 100.0% 1.09 [1.00, 1.20] 95 97 100.0% 1.09 [1.00, 1.20] 90 84 0.1 0.2 0.5	Events Total Events Total Weight M-H, Fixed, 95% Cl M-H, Fixed, 95% Cl 90 95 84 97 100.0% 1.09 [1.00, 1.20] 95 97 100.0% 1.09 [1.00, 1.20] • 90 84 97 100.0% 1.09 [1.00, 1.20] •	Events Total Events Total veight M-H, Fixed, 95% CI M-H, Fixed, 95% CI 90 95 84 97 100.0% 1.09 [1.00, 1.20] 95 97 100.0% 1.09 [1.00, 1.20] 90 84	Events Total Events Total Weight M-H, Fixed, 95% Cl M-H, Fixed, 95% Cl 90 95 84 97 100.0% 1.09 [1.00, 1.20] 95 97 100.0% 1.09 [1.00, 1.20] 90 84

Figure 274: Discontinued treatment due to adverse event

	Lisdexamfetam	ine	Atomoxe	etine		Risk Ratio	Risk Ratio
Study or Subgroup	Events	Total	Events	Total	Weight	M-H, Fixed, 95% CI	M-H, Fixed, 95% CI
Dittmann 2014, Dittmann 2013, Nagy 2015	8	128	10	134	100.0%	0.84 [0.34, 2.05]	
Total (95% CI)		128		134	100.0%	0.84 [0.34, 2.05]	
Total events Heterogeneity: Not applicable Test for overall effect: Z = 0.39 (P = 0.70)	8		10			ŀ	1.1 0.2 0.5 1 2 5 10 Favours lisdexamfetamine Favours atomoxetine

Figure 275: Serious TEAE

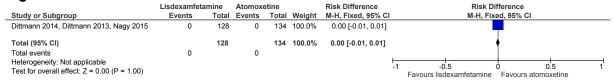
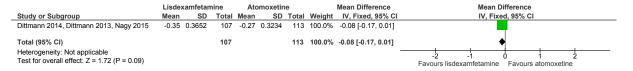


Figure 276: Function/behaviour (Parent rated, WFIRS-P, 0-3, high is poor)



E.2.4 Guanfacine AM versus placebo in children with ADHD are taking CNS stimulants but have a partial or suboptimal response

Figure 277: CGI-I minimally improved or much improved or very much improved

	Guanfacir	ne AM						Risk Ratio					
Study or Subgroup	Events	Total	Events	Total	Weight	M-H, Fixed, 95% C			M-H, Fixe	ed, 95%	CI		
Cutler 2014, Wilens 2012	110	148	88	152	100.0%	1.28 [1.09, 1.51]				-			
Total (95% CI)		148		152	100.0%	1.28 [1.09, 1.51]				•			
Total events	110		88										
Heterogeneity: Not applical Test for overall effect: Z = 2		03)					0.1	0.2 F	0.5 avours placebo	1 Favours	l 2 s guanfacir	5 ne AN	10

Figure 278: Early discontinuation of treatment due to adverse events

	Guanfacine	MA e	Place	bo		Risk Ratio		Risk	Ratio			
Study or Subgroup	Events	Total	Events	Total	Weight	M-H, Fixed, 95% CI		M-H, Fixe	ed, 95% (CI		
Cutler 2014, Wilens 2012	4	150	1	153	100.0%	4.08 [0.46, 36.08]						—
Total (95% CI)		150		153	100.0%	4.08 [0.46, 36.08]						
Total events	4		1									
Heterogeneity: Not applicabl Test for overall effect: Z = 1.)					 0.2 ours g	0.5 juanfacine AM	1 2 Favours	placebo	5	10

Figure 279: Adverse events leading to hospitalisation/death/disability (severe TEAEs)

-	Guanfacin	e AM	Place	bo		Risk Ratio			Risk	Ratio			
Study or Subgroup	Events	Total	Events	Total	Weight	M-H, Fixed, 95% CI			M-H, Fix	ed, 95%	CI		
Cutler 2014, Wilens 2012	3	150	1	153	100.0%	3.06 [0.32, 29.09]							→
Total (95% CI)		150		153	100.0%	3.06 [0.32, 29.09]							
Total events	3		1										
Heterogeneity: Not applicate Test for overall effect: Z = 0		3)					0.1	0.2 Favou	2 0.5 Irs guanfacine AM	1 Favour	l 2 s placeb	5	10

Figure 280: ADHD symptoms (ADHD-RS-IV inattention subscale)

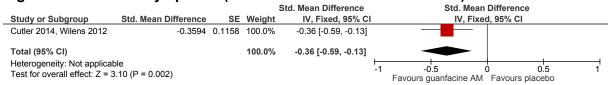


Figure 281: ADHD symptoms (ADHD-RS-IV)

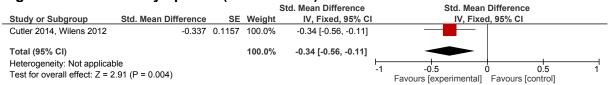
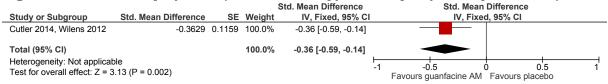


Figure 282: ADHD symptoms (ADHD-RS-IV hyperactivity/impulsivity subscale)



E.2.5 Guanfacine PM versus placebo in children with ADHD are taking CNS stimulants but have a partial or suboptimal response

Figure 283: CGI-I minimally improved or much improved or very much improved

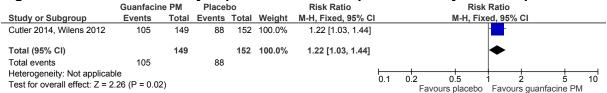


Figure 284: Early discontinuation of treatment due to adverse events



Figure 285: Adverse events leading to hospitalisation/death/disability (severe TEAEs)

,	Guanfacine	₽M				Risk Ratio	Risk Ratio
Study or Subgroup	Events	Total	Events	Total	Weight	M-H, Fixed, 95% CI	M-H, Fixed, 95% CI
Cutler 2014, Wilens 2012	10	152	1	153	100.0%	10.07 [1.30, 77.67]	
Total (95% CI)		152		153	100.0%	10.07 [1.30, 77.67]	
Total events	10		1				
Heterogeneity: Not applicate Test for overall effect: Z = 2)					0.1 0.2 0.5 1 2 5 10 Favours guanfacine PM Favours placebo

Figure 286: ADHD symptoms (ADHD-RS-IV inattention subscale)

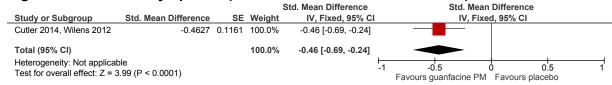


Figure 287: ADHD symptoms (ADHD-RS-IV)

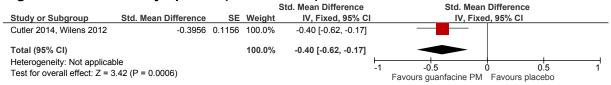
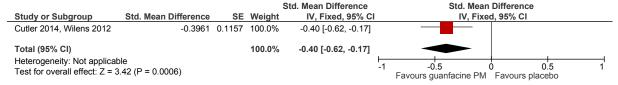


Figure 288: ADHD symptoms (ADHD-RS-IV hyperactivity/impulsivity subscale)



E.2.6 Clonidine versus placebo in children with ADHD and insufficient response to stimulant treatment

Figure 289: ADHD total symptoms (ADHD-RS-IV improvement, high is poor)

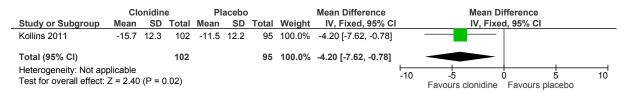


Figure 290: Inattention (ADHD-RS-IV, high is poor)

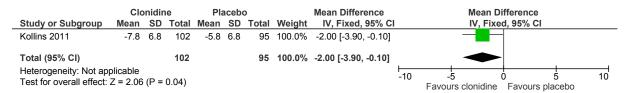


Figure 291: Hyperactivity/impulsivity (ADHD-RS-IV, high is poor)

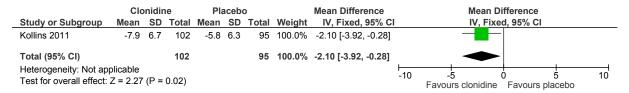
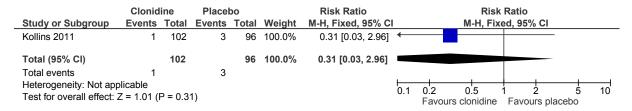


Figure 292: Discontinued treatment due to TEAE



E.2.7 Risperidone versus placebo in children with ADHD who do not show sufficient clinical response to methylphenidate

Figure 293: ADHD total symptoms (parent rated ADHD-SC4, Severity Score, 0-3, high is poor)

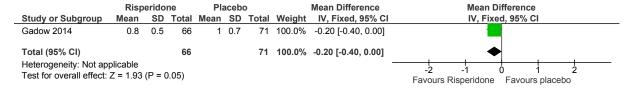


Figure 294: ADHD total symptoms (teacher rated ADHD-SC4, Severity Score, 0-3, high is poor)




Figure 295: Inattention (parent rated ADHD-SC4 Severity, 0-3, high is poor)

	Risperidone				aceb	0		Mean Difference	Mean Difference
Study or Subgroup	Mean	SD	Total	Mean	SD	Total	Weight	IV, Fixed, 95% CI	IV, Fixed, 95% CI
Gadow 2014	0.9	0.6	66	1.1	0.7	71	100.0%	-0.20 [-0.42, 0.02]	•
Total (95% CI)			66			71	100.0%	-0.20 [-0.42, 0.02]	•
Heterogeneity: Not ap Test for overall effect:	•	(P = 0	0.07)					-	-2 -1 0 1 2 Favours risperidone Favours placebo

Figure 296: Inattention (teacher rated ADHD-SC4 Severity, 0-3, high is poor)

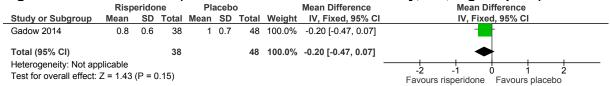


Figure 297: Hyperactivity (parent rated ADHD-SC4 Severity Subscore, 0-3, high is poor)

	Risperidone				acebo)		Mean Difference	Mean Difference
Study or Subgroup	Mean	SD	Total	Mean	SD	Total	Weight	IV, Fixed, 95% CI	IV, Fixed, 95% CI
Gadow 2014	0.6	0.6	66	8.0	8.0	71	100.0%	-0.20 [-0.44, 0.04]	•
Total (95% CI)			66			71	100.0%	-0.20 [-0.44, 0.04]	•
Heterogeneity: Not ap Test for overall effect:	•	(P = 0).10)					-	-2 -1 0 1 2 Favours risperidone Favours placebo

Figure 298: Hyperactivity (teacher rated ADHD-SC4 Severity Subscore, 0-3, high is poor)

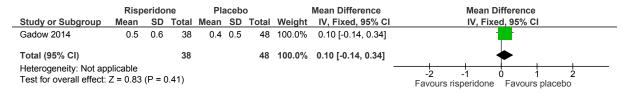


Figure 299: Impulsivity (parent rated ADHD-SC4 Severity Subscore, 0-3, high is poor)

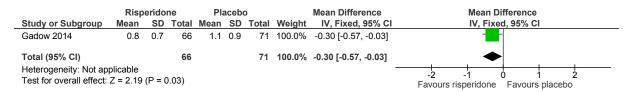


Figure 300: Impulsivity (teacher rated ADHD-SC4 Severity Subscore, 0-3, high is poor)

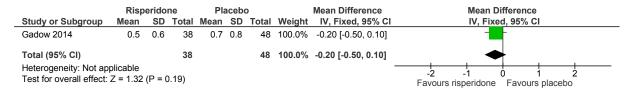


Figure 301: Function/behaviour (parent rated ODD DSM-IV, 0-3, high is poor)

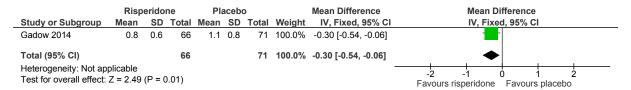


Figure 302: Function/behaviour (teacher rated ODD DSM-IV, 0-3, high is poor)

	Risp	erido	ne	Pla	aceb	0		Mean Difference	Mean Difference
Study or Subgroup	Mean	SD	Total	Mean	SD	Total	Weight	IV, Fixed, 95% CI	IV, Fixed, 95% CI
Gadow 2014	0.4	0.6	38	0.4	0.6	48	100.0%	0.00 [-0.26, 0.26]	#
Total (95% CI)			38			48	100.0%	0.00 [-0.26, 0.26]	*
Heterogeneity: Not ap Test for overall effect:		(P = 1	1.00)						

Figure 303: Function/behaviour (teacher rated Peer Conflict Scale, 0-3, high is poor)

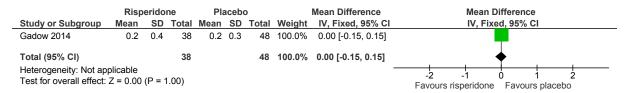


Figure 304: Function/behaviour (parent rated Peer Conflict Scale, 0-3, high is poor)

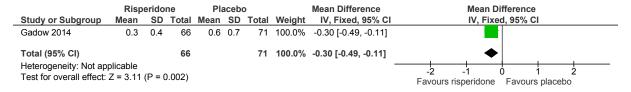


Figure 305: Function/behaviour (parent rated CD DSM-IV, 0-3, high is poor)


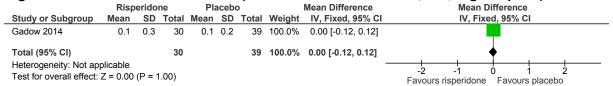


Figure 306: Function/behaviour (teacher rated CD DSM-IV, 0-3, high is poor)



Adults

E.2.8 Guanfacine versus placebo in adults with a sub-optimal response to CNS stimulants

Figure 307: ADHD total symptoms (ADHD-RS, 0-54, high is poor)

	Gua	ne	Pla	aceb	0		Mean Difference						
Study or Subgroup	Mean	SD	Total	Mean	SD	Total	Weight	IV, Fixed, 95% CI		IV, Fix	ed, 95% CI		
Butterfield 2016	11.85	7.62	13	10.92	8.9	13	100.0%	0.93 [-5.44, 7.30]		_	-		
Total (95% CI)			13			13	100.0%	0.93 [-5.44, 7.30]		-	•		
Heterogeneity: Not approper Test for overall effect:		(P = ().77)						-50	-25 Favours guanfacine	0 Favours	25 placebo	50

Figure 308: CGI-S (change score, 0-7, high scores are beneficial)

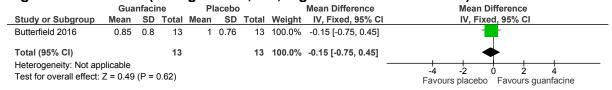
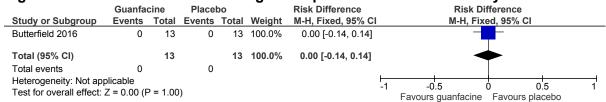


Figure 309: Adverse events leading to hospitalisation/death/disability



Appendix F: GRADE tables

F.1 Pharmacological efficacy

F.1.1 Pre-school children (under the age of 5)

Table 80: Clinical evidence profile: methylphenidate versus placebo

			Quality ass	essment			No of patients			Effect	Quality	Importance
No of studies	Design	Risk of bias	Inconsistency	Indirectness	Imprecision	Other considerations	Methylphenidate versus placebo (pre-school - to add to R/V)	Control	Relative (95% CI)	Absolute	Quanty	Importance
ADHD to	tal symptoms	(SNAP-I	V total scores, pa	rent-teacher ra	ted); 4 weeks	3						
	randomised trials		no serious inconsistency	no serious indirectness	Serious ²	none	13/53 (24.5%)	7/61 (11.5%)	RR 2.14 (0.92 to 4.96)	131 more per 1000 (from 9 fewer to 454 more)	LOW	CRITICAL
ADHD to	tal symptoms	parent ra	ated (CPRS DSM	-IV ADHD subsc	cale); 0-54, lo	wer values are be	eneficial; 4 weeks					
	randomised trials		no serious inconsistency	no serious indirectness	Serious ²	none	7	7	-	MD 8.92 lower (17.97 lower to 0.13 higher)	LOW	CRITICAL
Behaviou	ıral symptom	s (WFIRS	S-P scale) (Better	indicated by lov	wer values);	4 weeks						
	randomised trials		no serious inconsistency	no serious indirectness	Serious ²	none	7	7	-	MD 4.83 lower (11.13 lower to 1.47 higher)	LOW	IMPORTANT

¹ Downgraded by 1 increment if the majority of the evidence was at high risk of bias.

² Downgraded by 1 increment if the confidence interval crossed one MID.

Table 81: Clinical evidence profile: Risperidone versus methylphenidate

Table 6.	I. Cillical	CVIGCIIC	e prome: Rispe	iluone versu	3 metnyipi	icilidate						
			Quality asse	essment			No of patients			Effect	Quality	Importance
No of studies	Design	Risk of bias	Inconsistency	Indirectness	Imprecision	Other considerations	Risperidone versus methylphenidate	Control	Relative (95% CI)	Absolute		
ADHD-RS	Total score											
1	randomised trials	serious ¹	no serious inconsistency	no serious indirectness	very serious²	none	18	15	-	MD 1.34 higher (4.21 lower to 6.89 higher)	VERY LOW	CRITICAL
ADHD-RS	Inattentive s	ubscale (follow-up 6 week	s; Better indicat	ed by lower	values)						
1	randomised trials	serious ¹	no serious inconsistency	no serious indirectness	very serious²	none	18	15	-	MD 0.74 higher (2.04 lower to 3.52 higher)	VERY LOW	IMPORTANT
ADHD-RS	S Hyperactive	subscale	(follow-up mean	6 weeks; Better	indicated by	v lower values)						
1	randomised trials	serious ¹	no serious inconsistency	no serious indirectness	very serious²	none	18	15	-	MD 0.31 higher (3.18 lower to 3.80 higher)	VERY LOW	IMPORTANT
Discontin	nuation due to	side effe	ects (follow-up 6 v	veeks)								
1	randomised trials	serious ¹	no serious inconsistency	no serious indirectness	very serious²	none	2/20 (10%)	3/18 (16.7%)	RR 0.6 (0.11 to 3.19)	67 fewer per 1000 (from 148 fewer to 365 more)	VERY LOW	CRITICAL

Table 82: Clinical evidence profile: Methylphenidate and risperidone versus methylphenidate

•					
Qua	lity assessment	No of patients	Effect	Quality	Importance

¹ Downgraded by 1 increment if the majority of the evidence was at high risk of bias. ² Downgraded by 2 increments if the confidence interval crossed both MIDs.

© NICE

No of studies	Design	Risk of bias	Inconsistency	Indirectness	Imprecision	Other considerations	Risperidone	Standard Treatment	Relative (95% CI)	Absolute		
ADHD Sy	mptoms Tota	ıl (6 week	s PT; parent rated	; CPRS, high is	poor)		,					
1	randomised trials	very serious ¹	no serious inconsistency	no serious indirectness	serious ²	none	21	21	-	MD 3.33 lower (12.72 lower to 6.06 higher)	VERY LOW	CRITICAL
ADHD In	attention (6 w	eeks PT;	parent rated; CPR	RS; high is poor)								
1	randomised trials	very serious ¹	no serious inconsistency	no serious indirectness	very serious ³	none	21	21	-	MD 0.00 higher (2.35 lower to 2.35 higher)	VERY LOW	CRITICAL
ADHD Hy	peractivity sy	ymptoms	(6 weeks PT; pare	ent rated; CPRS;	; high is poor)							
1	randomised trials	very serious ¹	no serious inconsistency	no serious indirectness	very serious ³	none	21	21	-	MD 0.38 higher (1.95 lower to 2.71 higher)	VERY LOW	CRITICAL
CGI-I (6 v	veeks PT)											
1	randomised trials	very serious ¹	no serious inconsistency	no serious indirectness	serious ²	none	16/21 (76.2%)	13/21 (61.9%)	RR 1.23 (0.82 to 1.86)	142 more per 1000 (from 111 fewer to 532 more)	VERY LOW	CRITICAL
Behaviou	ır outcomes (6 weeks F	PT; parent rated; (CPRS; high is po	oor)					,		
1	randomised trials	very serious ¹	no serious inconsistency	no serious indirectness	serious ²	none	21	21	-	MD 1.52 lower (3.82 lower to 0.78 higher)	VERY LOW	IMPORTANT
Disconti	nued due to a	dverse ev	rents (6 weeks PT)								
1	randomised trials	very serious ¹	no serious inconsistency	no serious indirectness	no serious indirectness	none	5/21 (23.8%)	0/21 (0%)	RR 11.00 (0.65 to 187.17)	-	LOW	IMPORTANT

Downgraded by 2 increments if the majority of the evidence was at very high risk of bias.
 Downgraded by 1 increment if the confidence interval crossed one MID.
 Downgrade by 2 increments if the confidence interval crossed both MIDs.

Children and young people (aged 5 to 18)

Clinical evidence profile: IR methylphenidate versus placebo Table 83:

			Quality ass	essment			No of patients			Effect		
No of studies	Design	Risk of bias	Inconsistency	Indirectness	Imprecision	Other considerations	Immediate release methylphenidate versus placebo	Control	Relative (95% CI)	Absolute	Quality	Importance
ADHD to	tal symptom	s parent ra	ted (Abbreviated	parent rating	scale and Con	ners ADHD index	; lower values are benefi	cial); 4-7	weeks			
2	randomised trials	serious ¹	no serious inconsistency	no serious indirectness	no serious imprecision	none	31	31	-	SMD 0.53 lower (0.91 to 0.16 lower)	MODERATE	CRITICAL
ADHD to	tal symptom	s parent ra	ted (ASQ-P; 0-20	; low values ar	e beneficial; c	hange scores rep	oorted); 16 weeks					
2	randomised trials	serious ¹	no serious inconsistency	no serious indirectness	serious ¹	none	65	63	-	MD 3.71 lower (6.71 to 0.7 lower)	LOW	CRITICAL
ADHD to	tal symptom	s parent ra	ited, (Conners Al	OHD index; PT;	0-30; low valu	es are beneficial	; final values reported); 1	6 weeks				
1	randomised trials	serious ¹	no serious inconsistency	no serious indirectness	no serious imprecision	none	61	61	-	MD 3.3 lower (3.75 to 2.85 lower)	MODERATE	CRITICAL
ADHD to	tal symptom	s teacher r	ated (Conners A	DHD index and	abbreviated p	arent rating scale	e; lower values are benef	icial; fin	al values re	ported; crossove	r trials); 4-7 v	veeks
	randomised trials	serious ¹	no serious inconsistency	no serious indirectness	no serious imprecision	none	31	31	-	SMD 0.94 lower (1.33 to 0.55 lower)	MODERATE	CRITICAL
ADHD to	tal symptom	s teacher r	ated (ASQ-T; 0-2	0; low values a	re beneficial;	change scores re	ported); 16 weeks					
2	randomised trials	serious ¹	no serious inconsistency	no serious indirectness	serious ¹	none	65	63	-	MD 2.93 lower (5.51 to 0.36 lower)	LOW	CRITICAL
ADHD to	tal symptom	s teacher r	ated, (Conners A	ADHD index; 0-	30; lower value	es are beneficial;	final values reported); 16	weeks				
		serious ¹	no serious inconsistency	no serious indirectness	no serious imprecision	none	61	61	-	MD 4.1 lower (4.54 to 3.66 lower)	MODERATE	CRITICAL

© NICE 2018. All riahts reserved. Subject to Notice of riahts. 598

DHD h	yperactivity s	symptoms	parent rated; (S	NAP-IV and pa	rent symptom	questionnaire; 4	I-8 weeks	<u> </u>			 	
	randomised trials	serious ¹	no serious inconsistency	no serious indirectness	no serious imprecision	none	113	108	-	SMD 0.92 lower (1.2 to 0.64 lower)	MODERATE	CRITICAI
DHD h	yperactivity s	symptoms	parent rated; (C	onners Parent	ADHD Index H	yperactivity sub	scale), 0-15, lower value	es are bene	ficial; 16 we	eks		
	randomised trials	serious ¹	no serious inconsistency	no serious indirectness	serious ¹	none	61	61	-	MD 1.5 lower (3.44 lower to 0.44 higher)	LOW	CRITICAI
DHD h	yperactivity s	symptoms	teacher rated (S	NAP-IV hypera	ctivity subsca	le; 0-3, PT; lowe	r values are beneficial);	4 weeks				
	randomised trials	serious ¹	no serious inconsistency	no serious indirectness	serious ¹	none	94	89	-	MD 0.31 lower (0.55 to 0.07 lower)	LOW	CRITICAL
ADHD h	yperactivity s	ymptoms	teacher rated (C	onners Teache	er ADHD Index	(Hyperactivity;	0-15, lower values are b	eneficial); 1	6 weeks			
	randomised trials	serious ¹	no serious inconsistency	no serious indirectness	serious ¹	none	61	61	-	MD 2.6 lower (4.68 to 0.52 lower)	LOW	CRITICAL
ADHD i	nattention syr	nptoms te	acher rated; (SN	AP-IV inattenti	on subscale; 0)-3; lower values	are beneficial); 4 week	S				
	randomised trials	serious ¹	no serious inconsistency	no serious indirectness	no serious imprecision	none	94	89	-	MD 0.71 lower (0.94 to 0.48 lower)	MODERATE	CRITICA
ADHD i	nattention syr	nptoms pa	erent rated; (SNA	NP-IV inattentio	n subscale; 0-	3; lower values	are beneficial); 4 weeks			•	•	
	randomised trials	serious ¹	no serious inconsistency	no serious indirectness	no serious imprecision	none	94	89	-	MD 0.61 lower (0.83 to 0.39 lower)	MODERATE	CRITICAL
CGI sco	ore of 1 or 2; 3	3-9 weeks										
	randomised trials	serious ¹	no serious inconsistency	no serious indirectness	no serious imprecision	none	183/269 (68%)	98/263 (37.3%)	RR 1.85 (1.56 to 2.19)	317 more per 1000 (from 209 more to 443 more)	MODERATE	CRITICAI

2	randomised trials	serious ¹	no serious inconsistency	no serious indirectness	serious ¹	none	64	62	-	MD 9.15 higher (4.21 to 14.08 higher)	LOW	IMPORTANT			
Disconti	nued due to	adverse ev	ents at 3 weeks												
2		no serious risk of bias		no serious indirectness	very serious ¹	none	3/175 (1.7%)	0/177 (0%)	OR 7.3 (0.76 to 70.45)	ı	LOW	CRITICAL			
Disconti	Discontinued due to adverse events at 16 weeks														
2		no serious risk of bias		no serious indirectness	very serious ¹	none	6/90 (6.7%)	0/91 (0%)	OR 7.87 (1.55 to 39.86)	-	LOW	CRITICAL			
Serious	adverse ever	nts at 3 wee	eks												
1	randomised trials	serious ¹		no serious indirectness	no serious imprecision	none	0/155 (0%)	0/159 (0%)	See comment	-	MODERATE	CRITICAL			

Attention deficit hyperactivity disorder (update): FINAL Pharmacological treatment

Clinical evidence profile: OROS methylphenidate versus placebo Table 84:

- unic o			idence prome		7-10	TOTOGO PIGGOS	<u> </u>							
			Quality as:	sessment			No of patients			Effect				
No of studies	Design	Risk of bias	Inconsistency	Indirectness	Imprecision	Other considerations	OROS Methylphenidate versus placebo	Control	Relative (95% CI)	Absolute	Quality	Importance		
Quality o	uality of life (Child Health Questionnaire); 0-100, higher values are beneficial); 6 weeks													
	randomised trials			no serious indirectness	serious ¹	none	75	27	-	MD 8.4 higher (3.14 to 13.66 higher)	LOW	CRITICAL		
ADHD to	tal symptoms	s parent r	ated (Conners Pa	arent Rating Sca	ale; 0-54, lower	values are benef	icial, change scores); {	8 weeks						

 $^{^{\}rm 1}$ Downgraded by 1 increment if the majority of the evidence was at high risk of bias. $^{\rm 2}$ Downgraded by 1 increment if the confidence interval crossed one MID.

												1
1	randomised trials	serious ¹	no serious inconsistency	no serious indirectness	no serious imprecision	none ¹	82	27	-	MD 9.6 lower (13.67 to 5.53 lower)	MODERATE	CRITICAL
ADHD to	tal symptoms	s parent r	ated (SNAP-IV, 0	-3, lower values	s are beneficial	; final values); 6 v	veeks					
1	randomised trials	serious ¹	no serious inconsistency	no serious indirectness	no serious imprecision	none	19	19	-	MD 0.41 lower (0.79 to 0.03 lower)	MODERATE	CRITICAL
ADHD to	tal symptoms	s teacher	rated (SNAP-IV;	0-3, lower value	es are beneficia	al); 8 weeks						
1	randomised trials	serious¹	no serious inconsistency	no serious indirectness	no serious imprecision	none	19	19	-	MD 0.37 lower (0.69 to 0.05 lower)	MODERATE	CRITICAL
ADHD to	tal symptoms	s investig	ator rated (ADHE	O-RS total score	es); 0-54; lower	values are benefi	cial; 7 weeks					
1	randomised trials	serious ¹	no serious inconsistency	no serious indirectness	no serious imprecision	none	74	42	-	MD 13 lower (16.05 to 9.95 lower)	MODERATE	CRITICAL
ADHD in:	attention sym	nptoms ir	vestigator rated	(ADHD-RS Inat	tentive subsca	le); 0-27, lower va	lues are beneficial; 6 w	eeks				
1	randomised trials	serious ¹	no serious inconsistency	no serious indirectness	very serious ³	none	82	27	-	MD 5.8 lower (9 to 2.6 lower)	VERY LOW	CRITICAL
ADHD in:	attention sym	nptoms te	eacher rated (SNA	AP-IV Inattentiv	e subscale); 0-	3 Lower values ar	e beneficial; 4 weeks					
2	randomised trials	serious ¹	no serious inconsistency	no serious indirectness	Serious ²	none	113	108	-	MD 0.54 lower (0.74 to 0.34 lower)	LOW	CRITICAL
ADHD in:	attention sym	nptoms p	arent rated (SNA	P-IV Inattentive	subscale); 0-3	, lower values are	beneficial, change sco	res repo	orted; 4 wee	ks		
2	randomised trials	serious ¹	no serious inconsistency	no serious indirectness	no serious imprecision	none	113	108	-	MD 0.57 lower (0.75 to 0.38 lower)	MODERATE	CRITICAL
ADHD hy	peractivity s	ymptoms	investigator rate	ed (ADHD-RS H	yperactive sub	scale); 0-27, Lowe	er values are beneficial	, change	scores rep	orted; 6 weeks		
1	randomised trials	serious¹	no serious inconsistency	no serious indirectness	very serious ³	none	82	27	-	MD 4.9 lower (7.47 to 2.33 lower)	VERY LOW	CRITICAL
ADHD hy	peractivity s	ymptoms	teacher rated (S	NAP-IV hypera	ctivity subscale	e); 0-3 Lower valu	es are beneficial, chan	ge score	s reported;	4 weeks		
2	randomised	serious¹	no serious	no serious	no serious	none	113	108	-	MD 0.67 lower	MODERATE	CRITICAL

	trials		inconsistency	indirectness	imprecision					(0.87 to 0.47 lower)		
	1	,								,		
ADHD h	yperactivity s	ymptoms	parent rated (SI	NAP-IV hyperac	tivity subscale)	; 0-3 Lower value	s are beneficial, chang	e scores	reported;	4 weeks		
2	randomised trials		no serious inconsistency	no serious indirectness	no serious imprecision	none	113	108	-	MD 0.63 lower (0.83 to 0.43 lower)	MODERATE	CRITICAL
Clinical	global impres	sions – i	mprovement (sc	ore of 1 or 2); 4	7 weeks	<u>, </u>					,	
2	randomised trials		no serious inconsistency	no serious indirectness	no serious imprecision	none	101/201 (50.2%)	28/195 (14.4%)	RR 3.5 (2.42 to 5.06)	359 more per 1000 (from 204 more to 583 more)	MODERATE	CRITICAL
Behavio	ural outcome	s (WFIRS	-P total; 0-3, low	er values are be	eneficial); 7 wee	eks						
1	randomised trials		no serious inconsistency	no serious indirectness	Serious ²	none	111	111	-	SMD 0.77 lower (1.23 to 0.31 lower)	-	IMPORTANT
Academ	ic achieveme	nt (CHIP-	CE academic acl	nievement subs	cale; 0-100; hiç	jh scores are ben	eficial; 7 weeks)			•		
1		very serious ¹	no serious inconsistency	no serious indirectness	no serious imprecision	none	111	110	-	MD 8.4 higher (5.59 to 11.21 higher)	LOW	IMPORTANT
Disconti	nuation due t	o adverse	e events; 4-7 wee	eks								
3		very serious ¹	no serious inconsistency	no serious indirectness	no serious imprecision	none	5/297 (1.7%)	6/285 (2.1%)	RR 0.81 (0.25 to 2.62)	4 fewer per 1000 (from 16 fewer to 34 more)	LOW	CRITICAL

Downgraded by 1 increment if the majority of the evidence was at high risk of bias.
 Downgraded by 1 increment if the confidence interval crossed one MID.
 Downgrade by 2 increments if the confidence interval crossed both MIDs

Clinical evidence profile: IR methylphenidate versus OROS methylphenidate Table 85:

	Quality assessment						No of patients			Effect	Quality	Importance
No of	No of Design Risk of Inconsistency Indirectness Imprecision Other					Other	IR Methylphenidate	Control	Relative	Absolute		

studies		bias				considerations	versus OROS Methylphenidate		(95% CI)			
ADHD in	attention syn	nptoms tea	cher rated (SNA	P-IV inattention	subscale; 0-3	; lower values are	beneficial); 4 weeks					
1	randomised trials		no serious inconsistency	no serious indirectness	no serious imprecision	none	97	97	-	MD 0.08 lower (0.31 lower to 0.15 higher)	MODERATE	CRITICAL
ADHD in	attention syn	nptoms par	rent rated (SNAP	-IV inattention	subscale; 0-3;	lower values are l	beneficial); 4 weeks					
1	randomised trials	serious¹	no serious inconsistency	no serious indirectness	no serious imprecision	none	97	95	-	MD 0.01 higher (0.19 lower to 0.21 higher)	MODERATE	CRITICAL
ADHD h	yperactivity s	ymptoms t	eacher rated (SN	IAP-IV hyperac	tivity subscale	; 0-3; lower values	s are beneficial); 4 week	(S				
1	randomised trials		no serious inconsistency	no serious indirectness	no serious imprecision	none	94	94	-	MD 0.03 lower (0.26 lower to 0.2 higher)	MODERATE	CRITICAL
ADHD h	yperactivity s	ymptoms p	parent rated (SN	AP-IV hyperacti	vity subscale;	0-3; lower values	are beneficial); 4 weeks	3			•	
1	randomised trials		no serious inconsistency	no serious indirectness	no serious imprecision	none	94	94	-	MD 0.01 lower (0.2 lower to 0.18 higher)	MODERATE	CRITICAL
CGI-I sco	ore of 1 or 2;	4 weeks	!			-		'		, ,	'	
1		no serious risk of bias	no serious inconsistency	no serious indirectness	very serious ²	none	45/95 (47.4%)	44/94 (46.8%)	RR 1.01 (0.75 to 1.37)	10 more per 1000 (from 140 fewer to 150 more)		CRITICAL
Disconti	nuation due t	o adverse	events; 4 weeks									
1	randomised trials		no serious inconsistency	no serious indirectness	very serious ²	none	1/94 (1.1%)	1/89 (1.1%)	RR 0.95 (0.06 to 14.91)	1 fewer per 1000 (from 11 fewer to 156 more)	LOW	CRITICAL

 $^{^{\}rm 1}$ Downgraded by 1 increment if the majority of the evidence was at high risk of bias. $^{\rm 2}$ Downgrade by 2 increments if the confidence interval crossed both MIDs

© NICE

Table 86: Clinical evidence profile: lisdexamfetamine versus placebo

			Quality ass	essment			No of patients			Effect	Quality	Importance
No of studies	Design	Risk of bias	Inconsistency	Indirectness	Imprecision	Other considerations	Lisdexamfetamine versus placebo	Control	Relative (95% CI)	Absolute		
ADHD to	tal symptoms	investigat	or rated (ADHD-	RS total scores); 0-54; lower \	values are benefic	ial; change scores rep	orted; 7	weeks			
	randomised trials		no serious inconsistency		no serious imprecision	none	113	111	-	MD 18.6 lower (20.98 to 16.22 lower)	MODERATE	CRITICAL
Treatmer	nt Response	(CGI-I); 7 w	eeks									
	randomised trials		no serious inconsistency		no serious imprecision	none	75/104 (72.1%)	13/106 (12.3%)	RR 5.88 (3.49 to 9.92)	598 more per 1000 (from 305 more to 1000 more)		CRITICAL
CHIP-CE	academic ac	hievement	subscale (Better	indicated by lo	ower values); 7	' weeks						
	randomised trials		no serious inconsistency		no serious imprecision	none	111	110	-	MD 11 higher (8.28 to 13.72 higher)	MODERATE	IMPORTANT
Behaviou	ur outcomes	(WFIRS-P)	(Better indicated	by lower value	s); 7 weeks							
	randomised trials		no serious inconsistency	no serious indirectness	Serious ²	none	111	110	-	MD 0.33 lower (0.45 to 0.21 lower)	MODERATE	IMPORTANT
Disconti	nuation due t	o adverse e	events; 7 weeks									
		no serious risk of bias	Serious ³	no serious indirectness	Very serious ²	none	25/331 (7.6%)	5/183 (2.7%)	RR 2.69 (0.93 to 7.74)	46 more per 1000 (from 2 fewer to 184 more)	VERY LOW	CRITICAL

¹ Downgraded by 1 increment if the majority of the evidence was at high risk of bias. ² Downgraded by 1 increment if the confidence interval crossed one MID..

Table 87: Clinical evidence profile: methylphenidate versus lisdexamfetamine

			p		10.000	Поскаппска						
			Quality ass	essment			No of patients			Effect	Quality.	
No of studies	Design	Risk of bias	Inconsistency	Indirectness	Imprecision	Other considerations	Methylphenidate versus lisdexamfetamine	Control	Relative (95% CI)	Absolute	Quality	Importance
ADHD to	tal symptom	s investiga	tor rated (ADHD-	RS total scores	s); 0-54; lower	values are benefic	cial; change scores rep	orted; 7 v	weeks			
	randomised trials	serious ¹	no serious inconsistency	no serious indirectness	no serious imprecision	none	113	111	-	MD 5.6 higher (2.95 to 8.25 higher)	MODERATE	CRITICAL
Treatmer	nt Response	(CGI-I); 7 w	veeks									
	randomised trials	serious ¹	no serious inconsistency	no serious indirectness	no serious imprecision	Serious ²	57/107 (53.3%)	75/104 (72.1%)	RR 0.74 (0.6 to 0.91)	188 fewer per 1000 (from 65 fewer to 288 fewer)	LOW	CRITICAL
Behaviou	ur outcomes	(WFIRS-P)	(Better indicated	l by lower value	es); 7 weeks							
	randomised trials	serious ¹	no serious inconsistency	no serious indirectness	Serious ²	none	111	111	-	SMD 0.08 higher (0.04 lower to 0.20 higher)	LOW	IMPORTANT
CHIP-CE	academic ad	hievement	subscale (Bette	r indicated by le	ower values);	7 weeks						
	randomised trials	serious ¹	no serious inconsistency	no serious indirectness	Serious ²	none	111	111	-	MD 2.6 lower (5.46 lower to 0.26 higher)	LOW	IMPORTANT
Disconti	nuation due t	to adverse	events; 7 weeks									
	randomised trials	no serious risk of bias	no serious inconsistency	no serious indirectness	very serious ³	none	2/112 (1.8%)	5/113 (4.4%)	RR 0.4 (0.08 to 2.04)	27 fewer per 1000 (from 41 fewer to 46 more)	LOW	CRITICAL

Clinical evidence profile: atomoxetine versus placebo Table 88:

Table of	<u> </u>		chec prome. a		cious piace.							
			Quality ass	essment			No of patier	nts		Effect	Quality	Importance
No of studies	Design	Risk of bias	Inconsistency	Indirectness	Imprecision	Other considerations	Atomoxetine versus placebo	Control	Relative (95% CI)	Absolute		·
Quality of	f life (Child H	ealth Quest	ionnaire and Chi	ld Health and III	ness Profile – (Child edition); 0-10	00, higher values	are bene	ficial; chan	ge scores reported;	6-10 weeks	
	randomised trials	serious¹	no serious inconsistency	no serious indirectness	no serious imprecision	none	281	110	-	SMD 0.72 higher (0.49 to 0.94 higher)	MODERATE	CRITICAL
Quality of	f life (KINDL-	R); higher v	alues are benefic	ial; 0-100; final	values reporte	d; 9 weeks						
		very serious ¹	no serious inconsistency	no serious indirectness	no serious imprecision	none	121	59	-	MD 7.9 higher (3.81 to 11.99 higher)	LOW	CRITICAL
Treatmen	t response (defined as 2	25% reduction in	ABC-H and CGI	-I score of 1 or	2 and ≥25% decre	ase on ADHD-RS)	; 6-12 w	eeks			
2	randomised trials	serious ¹	Serious ²	no serious indirectness	no serious imprecision	none	63/80 (78.8%)	14/85 (16.5%)	RR 3.91 (1.54 to 9.89)	479 more per 1000 (from 89 more to 1000 more)	LOW	CRITICAL
ADHD tot	al symptoms	(ADHD-RS	, SNAP-IV and DS	6M-IV scale inve	estigator rated t	otal scores); lowe	r values are bene	ficial, ch	ange score	s reported; 6-9 week	s	
3	randomised trials	serious ¹	Serious ²	no serious indirectness	no serious imprecision	none	48	49	-	SMD 0.71 lower (1.35 to 0.07 lower)	LOW	CRITICAL
ADHD tot	al symptoms	(ADHD-RS	Investigator rate	d; SNAP-IV tota	l scores); lowe	r values are benef	icial, final values	reported	l; 6-13 week	s		
6	randomised	serious ¹	no serious	no serious	no serious	none	668	446	-	SMD 0.47 lower	MODERATE	CRITICAL

Downgraded by 1 increment if the majority of the evidence was at high risk of bias.
 Downgraded by 1 increment if the confidence interval crossed one MID.
 Downgrade by 2 increments if the confidence interval crossed both MIDs.

	trials		inconsistency	indirectness	imprecision					(0.75 to 0.18 lower)		
HD to	otal symptoms	s teacher rat	ted (multiple sca	les including A	DHD-RS, SNAP	-IV total scores; I	ower values are b	eneficial,	change sco	ores reported);6-9 we	eks	
	randomised trials	no serious risk of bias	no serious inconsistency	no serious indirectness	Serious ³	none	519	227	-	SMD 0.58 lower (0.74 to 0.42 lower)	MODERATE	CRITIC
HD to	otal symptoms	s teacher rat	ted (ADHD-RS to	otal scores; 0-54	, lower values a	are beneficial) (Be	etter indicated by	lower val	ues); 16 we	eks		
	randomised trials	no serious risk of bias	no serious inconsistency	no serious indirectness	very serious ¹	none	21	22	-	MD 4.66 lower (10.87 lower to 1.55 higher)	LOW	CRITIC
HD to	otal symptoms	s (ADHD-RS	total scores par	ent rated; CPR	S total scores);	lower values are	beneficial; chang	e scores;	4-12 weeks			
	randomised trials	no serious risk of bias	no serious inconsistency	no serious indirectness	no serious imprecision	none	1563	-	-	SMD 0.56 lower (0.68 to 0.45 lower)	HIGH	CRITIC
OHD to	otal symptoms	s (ADHD-RS	Parent rated tot	tal scores); 0-54	, lower values a	are beneficial; fin	al values; 8 weeks	S				
	randomised trials	serious ¹	no serious inconsistency	no serious indirectness	Serious ³	none	36	36	-	MD 8.01 lower (12.1 to 3.92 lower)	LOW	CRITIC
OHD to	otal symptoms	s (ADHD-RS	Parent rated tot	al scores); 0-54	, lower values a	are beneficial; 12-	18 weeks					
	randomised trials	serious ¹	no serious inconsistency	no serious indirectness	no serious imprecision	none	236	180	-	MD 6.98 lower (9.58 to 4.37 lower)	MODERATE	CRITIC
HD ir	nattentive sym	nptoms (ADI	HD-RS Inattentiv	e subscale Inve	stigator rated);	0-27, lower value	s are beneficial; (6-9 weeks				
	randomised trials	serious ¹	no serious inconsistency	no serious indirectness	Serious ³	none	323	215	-	MD 3.49 lower (4.54 to 2.45 lower)	LOW	CRITIC
)HD ir	nattentive sym	nptoms (ADI	HD-RS inattentiv	e subscale teac	her rated); 0-27	, Lower values a	e beneficial; 7-12	weeks				
	randomised trials	serious ¹	no serious inconsistency	no serious indirectness	Serious ³	none	393	190	-	MD 2.77 lower (4.07 to 1.47 lower)	LOW	CRITIC
OHD ir	nattentive sym	nptoms (ADI	HD-RS inattentiv	e subscale teac	her rated); 0-27	, Lower values a	e beneficial; 16 w	eeks				
		no serious	no serious	no serious	very serious ⁴	none	21	22	_	MD 4.16 lower (7.64	LOW	CRITIC

9	randomised trials	serious ¹	Serious ²	no serious indirectness	no serious imprecision	none	1563	-	-	SMD 0.61 lower (0.79 to 0.43 lower)	LOW	CRITICAL
ADHD in	attentive sym	ptoms pare	nt rated (ADHD-F	RS inattention s	ubscale; 0-27, l	ow values are ben	eficial, final value	s report	ed); 4 weeks	S		
2	randomised trials	very serious ¹	no serious inconsistency	no serious indirectness	no serious imprecision	none	36	36	-	MD 4.06 lower (6.17 to 1.95 lower)	LOW	CRITICAL
ADHD in	attention sym	nptoms (ADI	HD-RS Parent rat	ed inattention s	ubscale); 0-27,	lower values are I	peneficial; 12 – 18	weeks				
3	randomised trials	serious ¹	no serious inconsistency	no serious indirectness	no serious imprecision	none	294	211	-	MD 3.6 lower (4.71 to 2.49 lower)	MODERATE	CRITICAL
ADHD hy	peractivity s	ymptoms (A	DHD-RS hyperac	ctive subscale in	nvestigator rate	d); 0-27, lower val	ues are beneficial	; 6-9 we	eks			
5	randomised trials	serious ¹	no serious inconsistency	no serious indirectness	no serious imprecision	none	323	215	-	MD 4.87 lower (5.95 to 3.78 lower)	MODERATE	CRITICAL
ADHD hy	peractivity s	ymptoms (A	DHD-RS hyperac	tive subscale to	eacher rated); 0	-27, lower values	are beneficial; 4-1	2 weeks				
4	randomised trials	no serious risk of bias	Serious ²	no serious indirectness	no serious imprecision	none	396	196	-	MD 2.53 lower (4.01 to 1.05 lower)	MODERATE	CRITICAL
ADHD hy	peractivity s	ymptoms (A	DHD-RS hyperac	ctive subscale to	eacher rated); 0	-27, lower values	are beneficial; 16	weeks				
1	randomised trials	no serious risk of bias	no serious inconsistency	no serious indirectness	very serious ⁴	none	21	22	-	MD 0.51 lower (4.62 lower to 3.6 higher)	LOW	CRITICAL
ADHD hy	peractivity s	ymptoms (A	DHD-RS and CP	RS hyperactive	subscale paren	it rated; lower valu	ies are beneficial,	change	scores repo	orted); 4-12 weeks		
9	randomised trials	serious ¹	no serious inconsistency	no serious indirectness	no serious imprecision	none	1563	-	-	SMD 0.6 lower (0.78 to 0.42 lower)	MODERATE	CRITICAL
ADHD hy	peractivity s	ymptoms pa	arent rated (ADHI	D-RS hyperactiv	rity subscale; 0	-27, low values are	e beneficial, final v	/alues re	eported); 4 v	veeks		
2	randomised trials	very serious ¹	Serious ²	no serious indirectness	no serious imprecision	none ¹	36	36	-	MD 4.16 lower (9.03 to 0.72 lower)	VERY LOW	CRITICAL
ADHD hy	peractivity s	ymptoms (A	DHD-RS Parent i	rated hyperactiv	rity subscale); ()-27, lower values	are beneficial; 12-	-18 weel	(S			
3	randomised trials	serious ¹	no serious inconsistency	no serious indirectness	no serious imprecision	none	195	144	-	MD 2.89 lower (4.2 to 1.58 lower)	MODERATE	CRITICAL

Attention deficit hyperactivity disorder (update): FINAL Pharmacological treatment

CGI sco	re of 1 or 2; 4-	-13 weeks		T	T			T	T		ı	
5	randomised trials	serious ¹	no serious inconsistency	no serious indirectness	no serious imprecision	none	134/294 (45.6%)	78/287 (27.2%)	RR 1.68 (1.35 to 2.09)	185 more per 1000 (from 95 more to 296 more)	MODERATE	CRITICAL
Behavio	oural measures	s (ABC-H, C	PRS oppositiona	ıl subscale); low	ver values are b	eneficial, change	scores reported;	6-12 we	eks			
2	randomised trials	serious ¹	no serious inconsistency	no serious indirectness	Serious ³	none	309	115	-	SMD 0.32 lower (0.54 to 0.11 lower)	LOW	IMPORTANT
Behavio	oural measure	s (SNAP-IV	ODD subscale, C	PRS opposition	al subscale), lo	ower values are be	neficial, final valu	ies repo	rted; 6-12 we	eks		
3	randomised trials	serious ¹	no serious inconsistency	no serious indirectness	no serious imprecision	none	164	116	-	SMD 0.31 lower (0.55 to 0.06 lower)	MODERATE	IMPORTANT
CHIP-PI	RF Achieveme	nt subscale	; 0-30; high value	es are beneficia	l; 12 weeks							
1	randomised trials	serious ¹	no serious inconsistency	no serious indirectness	Serious ³	none	99	50	-	MD 3.39 higher (0.66 lower to 7.44 higher)	LOW	IMPORTANT
Discont	inuation due t	o adverse e	vents; 3-10 week	s						<u> </u>		
16	randomised trials	no serious risk of bias	no serious inconsistency	no serious indirectness	serious ¹	none	61/1620 (3.8%)	32/968 (3.3%)	OR 1.35 (0.87 to 2.11)	11 more per 1000 (from 4 fewer to 34 more)	MODERATE	CRITICAL
Discont	inuation due t	o adverse e	vents; 12-18 wee	ks		•						
2	randomised trials	no serious risk of bias	no serious inconsistency	no serious indirectness	very serious ¹	none	3/163 (1.8%)	2/161 (1.2%)	RR 1.47 (0.25 to 8.71)	6 more per 1000 (from 9 fewer to 84 more)	LOW	CRITICAL
Serious	adverse even	ts; 6-10 wee	eks									
2	randomised trials	no serious risk of bias	no serious inconsistency	no serious indirectness	very serious ¹	none	1/255 (0.39%)	0/95 (0%)	RD 0 (-0.02 to 0.03(0 more per 1000 (from 2 fewer to 3 more)	LOW	CRITICAL

Downgraded by 1 increment if the majority of the evidence was at high risk of bias.
 Downgraded due to heterogeneity, unexplained by subgroup analysis
 Downgraded by 1 increment if the confidence interval crossed one MID.
 Downgrade by 2 increments if the confidence interval crossed both MIDs.

Table 89: Clinical evidence profile: atomoxetine versus methylphenidate

Table 8	5. CII	ilicai ev	idence prome	. atomoxetiii	e versus me	inyipnenidate						
			Quality as	sessment			No of patients			Effect	Quality	Importance
No of studies	Design	Risk of bias	Inconsistency	Indirectness	Imprecision	Other considerations	Atomoxetine versus methylphenidate	Control	Relative (95% CI)	Absolute	·	
Quality o	f life (Child H	ealth Que	estionnaire); 0-10	00, higher value	s are beneficial	, final values rep	orted; 6 weeks					
1	randomised trials		no serious inconsistency	no serious indirectness	no serious imprecision	none	72	75	-	MD 0.1 higher (3.67 lower to 3.87 higher)	MODERATE	CRITICAL
ADHD tot	tal symptoms	parent r	ated (ADHD sym	ptoms – CRPS,	ADHD-RS); low	ver values are ber	neficial; 6-8 weeks				,	
2	randomised trials		no serious inconsistency	no serious indirectness	no serious imprecision	none	240	240	-	SMD 0.13 higher (0.05 lower to 0.31 higher)		CRITICAL
ADHD ina	attention sym	ptoms pa	arent rated (ADH	D-RS and CPRS	inattention su	bscales); 0-27, lo	wer values are benefici	al; 6-8 w	eeks			
2	randomised trials		no serious inconsistency	no serious indirectness	no serious imprecision	none	244	246	-	SMD 0.14 higher (0.03 lower to 0.32 higher)		CRITICAL
ADHD hy	peractivity s	ymptoms	parent rated (AD	HD-RS and CPI	RS hyperactivit	y subscale); 0-27	, lower values are bene	eficial; 6-	8 weeks			
2	randomised trials		no serious inconsistency	no serious indirectness	no serious imprecision	none	244	246	-	SMD 0 higher (0.18 lower to 0.18 higher)	MODERATE	CRITICAL
Behaviou	ıral outcome:	s (CPRS (Oppositional sub	scale); 0-18, lov	ver values are l	peneficial; 8 week	s					
1	randomised trials		no serious inconsistency	no serious indirectness	no serious imprecision	none	162	164	-	MD 0.4 higher (0.47 lower to 1.27 higher)	MODERATE	IMPORTANT
Discontin	nuation due t	o adverse	e events; 8 weeks	S								

1	randomised serious ¹	no serious inconsistency		no serious imprecision	none	18/164 (11%)	6/166 (3.6%)	RR 3.04 (1.24 to 7.46)	74 more per 1000 (from 9 more to 233 more)	MODERATE	CRITICAL
---	---------------------------------	-----------------------------	--	---------------------------	------	-----------------	-----------------	------------------------------	--	----------	----------

¹ Downgraded by 1 increment if the majority of the evidence was at high risk of bias.

Clinical evidence profile: atomoxetine versus guanfacine Table 90:

			Quality asses	ssment			No of patients	5		Effect	Quality	Importance
No of studies	Design	Risk of bias	Inconsistency	Indirectness	Imprecision	Other considerations	Atomoxetine versus Guanfacine ER	Control	Relative (95% CI)	Absolute		
ADHD tot	al symptoms	investigato	r rated (ADHD-RS	total scores); ()-54; lower v	alues are benefici	al, change scores rep	orted (E	Better indicated	d by lower values); 10-	13 wee	ks
1	randomised trials		no serious inconsistency	no serious indirectness	Serious ²	none	111	114	-	MD 8.9 higher (5.57 to 12.23 higher)	LOW	CRITICAL
Treatmen	it response (CGI-I score o	of 1 or 2); 10-13 w	eeks								
1	randomised trials		no serious inconsistency	no serious indirectness	Serious ²	none	63/112 (56.3%)	76/114 (66.7%)	RR 0.84 (0.68 to 1.04)	107 fewer per 1000 (from 213 fewer to 27 more)	LOW	CRITICAL
Discontin	nuation due to	o adverse ev	ents; 10-13 week	s								
1			no serious inconsistency		very serious ³	none	5/112 (4.5%)	9/115 (7.8%)	RR 0.57 (0.2 to 1.65)	34 fewer per 1000 (from 63 fewer to 51 more)	LOW	CRITICAL

Downgraded by 1 increment if the majority of the evidence was at high risk of bias.
 Downgraded by 1 increment if the confidence interval crossed one MID.
 Downgrade by 2 increments if the confidence interval crossed both MIDs.

Table 91: Clinical evidence profile: guanfacine versus placebo

Table 3.	L. CIII	incar evia	ence prome. g	damacine vei	Jus placebo							
			Quality ass	essment			No of patier	nts		Effect	Quality	l
No of studies	Design	Risk of bias	Inconsistency	Indirectness	Imprecision	Other considerations	Guanfacine versus placebo	Control	Relative (95% CI)	Absolute	Quality	Importance
ADHD tot	al symptoms	(investigate	or, ADHD-RS tota	I scores); 0-54,	lower values ar	e beneficial; 8 we	eks			'		
1		no serious risk of bias		no serious indirectness	serious ¹	none	17	17	-	MD 8.1 lower (16.47 lower to 0.27 higher)		CRITICAL
ADHD ina	ttention sym	ptoms (inve	estigator, ADHD-F	RS Inattentive su	ıbscale); 0-27, l	ower values are b	eneficial; 8 week	s				
1		no serious risk of bias		no serious indirectness	serious ¹	none	17	17	-	MD 2.6 lower (6.88 lower to 1.68 higher)		CRITICAL
ADHD tot	al symptoms	(investigate	or, ADHD-RS hyp	eractive subsca	le); 0-27, lower	values are benefi	cial; 8 weeks					
1		no serious risk of bias		no serious indirectness	serious ¹	none	17	17	-	MD 5.5 lower (10.95 to 0.05 lower)	MODERATE	CRITICAL
CGI-I at 8	weeks											
1			no serious inconsistency		no serious imprecision	none	9/17 (52.9%)	0/17 (0%)	OR 14.01 (3.12 to 62.88)	530 mre per 1000 (from 290 more to 770 more)	HIGH	CRITICAL

¹ Downgraded by 1 increment if the confidence interval crossed one MID.

Table 92: Clinical evidence profile: extended release guanfacine versus placebo

Quality assessment	No of patients	Effect	Quality	Importance

No of studies	Design	Risk of bias	Inconsistency	Indirectness	Imprecision	Other considerations	ER Guanfacine versus placebo	Control	Relative (95% CI)	Absolute		
ADHD sy	mptoms inve	stigator rat	ed (ADHD-RS); 0-	54, Lower value	es are beneficia	l; change scores	reported; 5-13 we	eks				
6	randomised trials	serious ¹	no serious inconsistency	no serious indirectness	serious ¹	none	0	-	-	MD 6.6 lower (7.98 to 5.23 lower)	LOW	CRITICAL
ADHD in:	attention sym	ptoms inve	stigator rated (AI	OHD-RS Inattent	tive subscale);	0-27, Lower value	s are beneficial, c	hange s	cores and fir	nal values reported;	6-8 weeks	
4	randomised trials	serious ¹	no serious inconsistency	no serious indirectness	serious ¹	none	523	355	-	MD 4.02 lower (5.19 to 2.85 lower)	LOW	CRITICAL
ADHD hy	peractivity sy	mptoms in	vestigator rated (ADHD-RS Hype	ractive/impulsi	ve subscale); 0-54	I, lower values are	e benefic	ial, change	scores reported; 6-8	3 weeks	
3		no serious risk of bias	no serious inconsistency	no serious indirectness	no serious imprecision	none	493	323	-	MD 3.87 lower (5.32 to 2.43 lower)	HIGH	CRITICAL
ADHD hy	peractivity sy	mptoms in	vestigator rated (Aberrant Behav	iour Checklist	– Hyperactivity); ()-100, Lower value	es are be	eneficial, fina	al values reported; 8	weeks	
1	randomised trials	serious ¹	no serious inconsistency	no serious indirectness	no serious imprecision ¹	none	30	32	-	MD 8.1 lower (10.95 to 5.25 lower)	MODERATE	CRITICAL
CGI-I at 5	5-13 weeks											
5	randomised trials	serious ¹	no serious inconsistency	no serious indirectness	no serious imprecision	none	435/782 (55.6%)	113/352 (32.1%)	RR 1.8 (1.52 to 2.14)	257 more per 1000 (from 167 more to 366 more)	MODERATE	CRITICAL
Academi	c outcome (W	leiss Funct	ional Impairment	Rating Scale Ad	cademic Perfor	mance subscale;	0-3; low scores a	e benefi	cial) (Better	indicated by lower v	/alues); 8 we	eks
1		no serious risk of bias	no serious inconsistency	no serious indirectness	no serious imprecision	none	333	-	-	SMD 0.34 lower (0.54 to 0.14 lower)	HIGH	BEHAVIOUR
Discontir	nuation due to	o adverse e	vents; 5-13 weeks	S								
8	randomised	no serious risk of bias	no serious inconsistency	no serious indirectness	no serious imprecision	none	114/1299 (8.8%)	11/700 (1.6%)	OR 3.26 (2.18 to 4.87)	34 more per 1000 (from 18 more to 56 more)	HIGH	CRITICAL
Serious a	adverse even	ts; 8 weeks										

randomised trials		no serious indirectness	very serious ¹	none	1/30 (3.3%)	0/32 (0%)	OR 7.9 (0.16 TO 398.8)	3 more per 1000 (from 50 fewer to 120 more)	VERY LOW	CRITICAL

Downgraded by 1 increment if the majority of the evidence was at high risk of bias.
 Downgraded by 1 increment if the confidence interval crossed one MID.
 Downgrade by 2 increments if the confidence interval crossed both MIDs.

Clinical evidence profile: Clonidine versus placebo Table 93:

			Quality ass	essment			No of patie	ents		Effect	Quality	Importance
No of studies	Design	Risk of bias	Inconsistency	Indirectness	Imprecision	Other considerations	Clonidine versus placebo	Control	Relative (95% CI)	Absolute	Quanty	importance
ADHD tot	DHD total symptoms parent rated (ASQ-P total scores; 0-20; lower values are beneficial); 16 weeks											
2	randomised trials			no serious indirectness	Serious ³	none	127	-	-	MD 3.04 lower (5.18 to 0.91 lower)	LOW	CRITICAL
ADHD tot	al symptoms	teacher rate	ed (ASQ-T total so	ores); 0-20;lowe	er values are be	nficial; 16 weeks						
2	randomised trials			no serious indirectness	Serious ³	none	126	-	-	MD 2.21 lower (4.76 lower to 0.33 higher)	LOW	CRITICAL
ADHD tot	al symptoms	investigator	rated (ADHD-RS	total scores); 0-	-54, lower value	s are beneficial; 1	6 weeks					
1	randomised trials			no serious indirectness	Serious ³	none	158	78	-	MD 8.56 lower (11.5 to 5.62 lower)	LOW	CRITICAL
ADHD ina	nttention sym	ptoms inves	tigator rated (ADI	HD-RS inattention	on subscale); 0-	27, lower values a	re beneficial, c	hange so	cores report	ed; 16 weeks		
1	randomised trials			no serious indirectness	Serious ³	none	152	76	-	MD 4.3 lower (6.16 to 2.44 lower)	LOW	CRITICAL

ADHD hyperactivity symptoms (Mother/Teacher CBCL Hyperactivity subscale); 0-100, lower values are beneficial; 6 weeks													
1	randomised trials		no serious inconsistency	no serious indirectness	no serious imprecision	none	34	34	-	MD 5.1 lower (5.63 to 4.57 lower)	HIGH	CRITICAL	
ADHD hy	peractivity sy	mptoms inv	restigator rated (A	ADHD-RS hypera	ctivity scores);	0-27, lower values	s are beneficial	, change	scores repo	orted; 16 weeks			
1	randomised trials	serious ¹	no serious inconsistency	no serious indirectness	Serious ³	none	152	76	-	MD 4.52 lower (6.45 to 2.59 lower)	LOW	CRITICAL	
Behavioural outcomes (Children's Global Assessment Scale) 0-100, higher values are beneficial; 16 weeks													
2		Very serious²	no serious inconsistency	no serious indirectness	Serious ³	none	126	-	-	MD 10.78 higher (5.93 to 15.64 higher)	VERY LOW	IMPORTANT	
Disconti	nued due to a	dverse even	ts; 16 weeks										
2	randomised trials		no serious inconsistency	no serious indirectness	serious ³	none	21/185 (11.4%)	1/65 (1.5%)	OR 3 (0.98 to 9.15)	29 more per 1000 (from 0 fewer to 110 more)	MODERATE	CRITICAL	
Serious a	adverse event	s; 16 weeks											
1	randomised trials		no serious inconsistency	no serious indirectness	serious ³	none	0/158 (0%)	0/78 (0%)	RD 0 (-0.02 to 0.02)	-	HIGH	CRITICAL	

¹ Downgraded by 1 increment if the majority of the evidence was at high risk of bias.

Table 94: Clinical evidence profile: Clonidine versus methylphenidate

			Quality as	sessment			No of patients	S		Effect	Quality	Importance
No of studies	Design	Risk of bias	Inconsistency	Indirectness	Imprecision	Other considerations	Clonidine versus methylphenidate	Control	Relative (95% CI)	Absolute		
ADHD tot	al symptoms	teacher i	rated (Conners A	SQ-T total scor	es); 0-20; lowe	r values are benef	ficial, change scores	reported	(Better indic	ated by lower valu	ıes); 16 week	(S

² Downgraded by 2 increments if the majority of evidence was at very high risk of bias ³ Downgraded by 1 increment if the confidence interval crossed one MID.

1	randomised trials		no serious inconsistency	no serious indirectness	very serious ²	none	31	29	-	MD 1.72 higher (1.48 lower to 4.92 higher)	VERY LOW	CRITICAL
ADHD to	tal symptoms	parent r	ated (Conners AS	SQ-P total score	es); 0-20; lower	values are benefi	cial, change scores re	ported (Better indica	ated by lower value	es); 16 weeks	5
1	randomised trials	serious ¹		no serious indirectness	very serious ²	none	31	29	-	MD 2.5 higher (1 lower to 6 higher)	VERY LOW	CRITICAL
Behavioural outcomes (Children's Global Assessment Scale) 0-100, higher values are beneficial (Better indicated by lower values); 16 weeks												
1	randomised trials				no serious imprecision	none	60	-	-	MD 3.6 lower (9 lower to 1.8 higher)		IMPORTANT
Discontir	nued due to a	dverse e	vents; 16 weeks									
1	randomised trials	serious ¹		no serious indirectness	very serious ²	none	1/31 (3.2%)	1/29 (3.4%)	RR 0.94 (0.06 to 14.27)	2 fewer per 1000 (from 32 fewer to 458 more)	VERY LOW	CRITICAL

Table 95: Clinical evidence profile: Clonidine versus desipramine

			Quality asse	essment		No of patient	s		Effect	Quality	Importance	
No of studies	Design	Risk of bias	Inconsistency	Indirectness	Imprecision	Other considerations	Clonidine versus desipramine	Control	Relative (95% CI)	Absolute	Quanty	importance
Mother/Te	acher CBCL I	Hyperactivity	subscale (Better in	ndicated by lower	r values); 6 weel	ks						
		no serious risk of bias			no serious imprecision	none	34	34	-	MD 2.1 higher (1.48 to 2.72 higher)	HIGH	CRITICAL

¹ Downgraded by 1 increment if the majority of the evidence was at high risk of bias. ² Downgrade by 2 increments if the confidence interval crossed both MIDs.

Table 96: Clinical evidence profile: Clonidine versus carbamazepine

			Quality as	sessment			No of patient:	S		Effect	Quality	Importance
No of studies	Design	Risk of bias	Inconsistency	Indirectness	Imprecision	Other considerations	Clonidine verses carbamazepine	Control	Relative (95% CI)	Absolute		
Treatmen	it response –	Inattentio										
1	randomised trials	serious ¹	no serious inconsistency	no serious indirectness	very serious ³	none	3/9 (33.3%)	2/13 (15.4%)	RR 2.17 (0.45 to 10.46)	180 more per 1000 (from 85 fewer to 1000 more)	VERY LOW	CRITICAL
Treatmen	it response –	Hyperact	ivity; 4 weeks					•				
1		very serious²	no serious inconsistency		no serious imprecision	none	18/21 (85.7%)	3/19 (15.8%)	RR 5.43 (1.89 to 15.56)	699 more per 1000 (from 141 more to 1000 more)	LOW	CRITICAL
Treatmen	ıt response –	Impulsivi	ty; 4 weeks									
1		very serious²	no serious inconsistency		no serious imprecision	none	15/18 (83.3%)	4/17 (23.5%)	RR 3.54 (1.47 to 8.55)	598 more per 1000 (from 111 more to 1000 more)	LOW	CRITICAL

Downgraded by 1 increment if the majority of the evidence was at high risk of bias.
 Downgraded by 2 increments if the majority of the evidence was at very high risk of bias.
 Downgrade by 2 increments if the confidence interval crossed both MIDs.

Clinical evidence profile: Desipramine versus placebo Table 97:

			Quality asse	essment	No of patient	ts		Effect	0!!			
No of studies	Design	Risk of bias	Inconsistency	Indirectness	Imprecision	Other considerations	Desipramine versus placebo	Contro	Relative (95% CI)	Absolute	Quanty	Importance

ADHD tota	ADHD total symptoms investigator rated (ADHD-RS total scores); 0-54, Lower values are beneficial; 6 weeks												
1					no serious imprecision	none	21	20	-	MD 18 lower (24.05 to 11.95 lower)	HIGH	CRITICAL	
Mother/Te	Mother/Teacher CBCL Hyperactivity subscale (Better indicated by lower values); 6 weeks												
1		no serious risk of bias			no serious imprecision	none	34	34	-	MD 7 lower (7.58 to 6.42 lower)	HIGH	CRITICAL	

Table 98: Clinical evidence profile: Venlafaxine versus methylphenidate

			Quality asses	ssment			No of patients			Effect	Quality	
No of studies	Design	Risk of bias	Inconsistency	Indirectness	Imprecision	Other considerations	Venlafaxine versus methylphenidate	Control	Relative (95% CI)	Absolute	Quality	Importance
ADHD tot	tal symptoms	(ADHD-RS	total scores parer	nt rated); 0-54, L	ower values	are beneficial; 6 w	veeks					
1			no serious inconsistency	no serious indirectness	serious ¹	none	19	19	-	MD 2.48 higher (2.51 lower to 7.47 higher)	MODERATE	CRITICAL
ADHD tot	tal symptoms	(ADHD-RS	total scores teach	er rated); 0-54,	Lower values	s are beneficial; 6	weeks					
1			no serious inconsistency	no serious indirectness	serious ¹	none	19	19	-	MD 2.26 higher (1.98 lower to 6.5 higher)	MODERATE	CRITICAL

¹ Downgraded by 1 increment if the confidence interval crossed one MID.

Table 99: Clinical evidence profile: Risperidone versus placebo

Quality assessment	No of patients	Effect	Quality	Importance
	•			•

	_	Ţ.			·							
No of studies	Design	Risk of bias	Inconsistency	Indirectness	Imprecision	Other considerations	Risperidone versus placebo	Control	Relative (95% CI)	Absolute		
ADHD ina	attention sym	ptoms (8 we	eeks PT; parent ra	ted; CPRS; 0-3;	high is poor							
1	randomised trials		no serious inconsistency	no serious indirectness	serious ¹	none	42	42	-	MD 0.23 lower (0.36 to 0.1 lower)	MODERATE	CRITICAL
ADHD hy	peractivity sy	mptoms (8	weeks PT; parent	rated; CPRS; 0-	3; high is po	or); 8 weeks						
1	randomised trials	no serious risk of bias	no serious inconsistency	no serious indirectness	serious ¹	none	42	42	ı	MD 0.05 lower (0.15 lower to 0.05 higher)	MODERATE	CRITICAL
Behaviou	ır outcomes (ABC and CF	PRS oppositional	subscale); 8-10	weeks							
2	randomised trials		no serious inconsistency	no serious indirectness	serious ¹	none	61	61	-	SMD 0.63 lower (0.99 to 0.26 lower)	MODERATE	IMPORTANT
Children'	s Global Asse	essment Sca	ale (0-100, higher	values are bene	ficial); 24 we	eks						
1	randomised trials		no serious inconsistency	no serious indirectness	serious ¹	none	19	20	ı	MD 5.74 higher (0.33 to 11.15 higher)	MODERATE	IMPORTANT
Serious a	dverse event	s; 6 weeks										
1	randomised trials	no serious risk of bias	no serious inconsistency	no serious indirectness	very serious ²	none	0/19 (0%)	1/19 (5.3%)	OR 0.14 (0 to 6.82)	45 fewer per 1000 (from 53 fewer to 222 more)	LOW	CRITICAL

 $^{^{\}rm 1}$ Downgraded by 1 increment if the confidence interval crossed one MID. $^{\rm 2}$ Downgrade by 2 increments if the confidence interval crossed both MIDs.

Table 100: Clinical evidence profile: Ariprazole versus placebo

Quality assessment	No of patients	Effect	QualityImportance
--------------------	----------------	--------	-------------------

No of studies	Design	Risk of bias	Inconsistency	Indirectness	Imprecision	Other considerations	Aripiprazole versus placebo	Control	Relative (95% CI)	Absolute				
ADHD tota	ADHD total symptoms parent rated (SNAP-IV); 0-3, lower values are beneficial													
	randomised trials			no serious indirectness	serious¹	none	17	24	-	MD 0.24 higher (0.3 lower to 0.78 higher)	LOW	CRITICAL		

Table 101: Clinical evidence profile: Buspirone versus methylphenidate

			Quality as	sessment			No of patients	5		Effect	Quality	Importance
No of studies	Design	Risk of bias	Inconsistency	Indirectness	Imprecision	Other considerations	Buspirone versus methylphenidate	Control	Relative (95% CI)	Absolute		
Treatmer	nt response (Defined a	s ≥30% reduction	in ADHD-RS);	6 weeks							,
1	randomised trials		no serious inconsistency	no serious indirectness	very serious ³	none	14/18 (77.8%)	14/16 (87.5%)	RR 0.89 (0.65 to 1.21)	96 fewer per 1000 (from 306 fewer to 184 more)	VERY LOW	CRITICAL
ADHD to	tal symptoms	(ADHD-F	RS Parent rated);	0-54, lower val	ues are benefic	ial; 6 weeks						
1	randomised trials		no serious inconsistency	no serious indirectness	Serious ²	none	20	20	-	MD 6.65 higher (1.52 to 11.78 higher)	LOW	CRITICAL
ADHD to	tal symptoms	s (ADHD-F	RS Parent rated);	0-54, lower val	ues are benefic	ial; 6 weeks						
1	randomised trials		no serious inconsistency	no serious indirectness	no serious imprecision	none	20	20	-	MD 12.6 higher (7.27 to 17.93 higher)	MODERATE	CRITICAL

 $^{^{\}rm 1}$ Downgraded by 1 increment if the majority of the evidence was at high risk of bias. $^{\rm 2}$ Downgraded by 1 increment if the confidence interval crossed one MID.

Discontir	Discontinuation due to adverse events; 6 weeks													
	randomised trials			no serious indirectness	very serious ³	none	1/18 (5.6%)	0/16 (0%)	OR 6.61 (0.13 to 335.5)	-	VERY LOW	CRITICAL		
Serious a	Serious adverse events; 6 weeks													
	randomised trials				no serious imprecision	none	0/18 (0%)		l i.	0 events in both arms	MODERATE	CRITICAL		

Downgraded by 1 increment if the majority of the evidence was at high risk of bias.
 Downgraded by 1 increment if the confidence interval crossed one MID.
 Downgrade by 2 increments if the confidence interval crossed both MIDs.

Table 102: Clinical evidence profile: Buproprion versus placebo

Table 1	<u> </u>	THE CTICE	nce prome. bu	propriori vers	as placeso							
			Quality ass	essment		No of patie	nts	E	Effect	Quality	Importance	
No of studies	Design	Risk of bias	Inconsistency	Indirectness	Imprecision	Other considerations	Bupropion versus placebo	Control	Relative (95% CI)	Absolute		·
ADHD tot	al symptoms	parent rated	(Conners Abbrev	viated Parent Qu	estionnaire and	I CPTQ-P); lower v	/alues are benefi	cial, fina	l values repo	rted); 4-6 weeks		
2	randomised trials		no serious inconsistency	no serious indirectness	no serious imprecision	none	80	44	-	SMD 0.63 lower (1.01 to 0.25 lower)	MODERATE	CRITICAL
ADHD tot	al symptoms	teacher rate	d (Conners Abbre	viated Teacher	Questionnaire a	and CPTQ-T); lowe	er values are ben	eficial, fi	nal values re	ported; 4-6 weeks	•	
2	randomised trials		no serious inconsistency	no serious indirectness	no serious imprecision	none	72	37	-	SMD 0.7 lower (1.11 to 0.29 lower)	MODERATE	CRITICAL
Discontir	nuation due to	adverse eve	ents; 4-6 weeks									
2			no serious inconsistency	no serious indirectness	very serious ²	none	5/92 (5.4%)	0/47 (0%)	OR 4.69 (0.72 to 30.55)	-	LOW	CRITICAL

Clinical evidence profile: Buproprion versus methylphenidate **Table 103:**

Table 1	. C.I.	mear evide	ince prome. De	ipropriori ver	sus meeny	ipiicinaate						
			Quality asses	ssment			No of patients			Effect	Quality	Importance
No of studies	Design	Risk of bias	Inconsistency	Indirectness	Imprecision	Other considerations	Bupropion versus methylphenidate	Control	Relative (95% CI)	Absolute		•
ADHD tot	al symptoms	(PT; ADHD-	RS Parent rated);	0-54, lower valu	ues are bene	ficial; 6 weeks						
1	randomised trials	serious ¹	no serious inconsistency	no serious indirectness	Serious ²	none	20	20	-	MD 1.4 higher (3.38 lower to 6.18 higher)	LOW	CRITICAL
ADHD tot	al symptoms	parent rated	d (Iowa Conners r	ating scale; cro	ssover trial;	0-30; lower values	are beneficial); 6 week	(S				
1	randomised trials	serious ¹	no serious inconsistency	no serious indirectness	Serious ²	none	15	15	-	MD 3 higher (0.76 lower to 6.76 higher)	LOW	CRITICAL
ADHD tot	al symptoms	(ADHD-RS	Teacher rated); 0-	54, lower values	are benefic	ial, change scores	PT; 6 weeks					
1	randomised trials	serious ¹	no serious inconsistency	no serious indirectness	Serious ²	none	20	20	-	MD 0.5 lower (6.42 lower to 5.42 higher)	LOW	CRITICAL
ADHD tot	al symptoms	teacher rate	ed (lowa Conners	rating scale; cro	ossover trial,	final values; 0-30	; lower values are bene	eficial); 6	weeks			
1	randomised trials	serious ¹	no serious inconsistency	no serious indirectness	Serious ²	none	15	15	-	MD 3 higher (1.37 lower to 7.37 higher)	LOW	CRITICAL
ADHD ina	attention sym	ptoms (ADH	D-RS Inattention	subscale - Pare	nt rated); 0-2	7, lower values ar	e beneficial; change sc	ore; 6 w	eeks			
1	randomised trials	serious ¹	no serious inconsistency	no serious indirectness	Serious ²	none	20	20	-	MD 1 higher (1.32 lower to 3.32 higher)	LOW	CRITICAL

 $^{^{\}rm 1}$ Downgraded by 1 increment if the majority of the evidence was at high risk of bias. $^{\rm 2}$ Downgrade by 2 increments if the confidence interval crossed both MIDs.

DHD ii	nattention sym	ptoms pare	nt rated (Iowa Co	nners rating sca	le inattentio	n subscale; crosso	over trial final values; 0-	-15; low	er values are	beneficial); 6 weeks	S	
	randomised trials	serious ¹	no serious inconsistency	no serious indirectness	Serious ²	none	15	15	-	MD 2.4 higher (0.75 to 4.05 higher)	LOW	CRITICAL
DHD ii	nattention sym	ptoms (ADH	ID-RS Inattention	subscale - Teac	her rated); 0	-27, lower values a	are beneficial, change s	cores; 6	6 weeks			
	randomised trials	serious ¹	no serious inconsistency	no serious indirectness	Serious ²	none	20	20	-	MD 0.4 lower (4.03 lower to 3.23 higher)	LOW	CRITICAL
DHD ii	nattention sym	ptoms teach	ner rated (Iowa Co	onners rating sc	ale inattentio	on subscale; cross	sover trial final values; ()-15; lov	ver values ar	e beneficial); 6 week	(S	
	randomised trials	serious ¹	no serious inconsistency	no serious indirectness	Serious ²	none	15	15	-	MD 1.9 higher (0.75 lower to 4.55 higher)	LOW	CRITICAL
DHD h	yperactivity sy	mptoms (Al	DHD-RS Hyperac	tivity subscale -	Parent rated); 0-27, lower valu	es are beneficial; 6 wee	ks				
	randomised trials	serious ¹	no serious inconsistency	no serious indirectness	very serious ³	none	20	20	-	MD 0.6 higher (2.58 lower to 3.78 higher)	VERY LOW	CRITICAL
DHD h	yperactivity sy	mptoms (Al	DHD-RS Hyperac	ivity subscale -	Teacher rate	ed); 0-27, lower val	ues are beneficial; 6 we	eks				
	randomised trials	no serious risk of bias	no serious inconsistency	no serious indirectness	very serious ³	none	20	20	-	MD 0.1 lower (3.17 lower to 2.97 higher)	LOW	CRITICAL
Discont	inuation due to	adverse ev	vents; 6 weeks				•		,			
	randomised trials	no serious risk of bias	no serious inconsistency	no serious indirectness	very serious³	none	0/20 (0%)	0/20 (0%)	RD 0.00 (- 0.09 to 0.09)	0 events in both arms	LOW	CRITICAL
Serious	adverse event	s; 6 weeks					1					
	randomised trials	no serious risk of bias	no serious inconsistency	no serious indirectness	very serious ³	none	0/20 (0%)	0/20 (0%)	RD 0.00 (- 0.09 to 0.09)	0 events in both arms	LOW	CRITICAL

Clinical evidence profile: Modafinil versus placebo **Table 104:**

Table 10	, <u> </u>		defice profile. It	riodamini vers	us piacebo							
			Quality as	sessment			No of patie	ents		Effect	Ovalita	I man a man a man
No of studies	Design	Risk of bias	Inconsistency	Indirectness	Imprecision	Other considerations	Modafinil versus placebo	Control	Relative (95% CI)	Absolute	Quality	Importance
ADHD tota	al symptoms	(ADHD-R	S Parent rated); 0-	54, lower values	orted; 5 weeks							
1	randomised trials	very serious	no serious inconsistency	no serious indirectness	no serious imprecision	none	23	23	-	MD 14.26 lower (18.69 to 9.83 lower)	LOW	CRITICAL
ADHD tota	al symptoms	(ADHD-R	S Teacher rated); ()-54, lower value	s are beneficial,	final values repor	ted; 5-6 weeks					
2	randomised trials	serious ¹	Serious ²	no serious indirectness	no serious imprecision	none	34	34	-	MD 8.17 lower (22.74 lower to 6.4 higher)	LOW	CRITICAL
CGI-I; 4 w	eeks											
1	randomised trials	serious ¹	no serious inconsistency	no serious indirectness	Serious ³	none	45/147 (30.6%)	9/51 (17.6%)	RR 1.73 (0.91 to 3.29)	129 more per 1000 (from 16 fewer to 404 more)	LOW	CRITICAL
Serious a	dverse events	s; 4 weeks	5									
1	randomised trials	serious ¹	no serious inconsistency	no serious indirectness	Serious ³	none	0/197 (0%)	0/51 (0%)	RD 0 (-0.03 to 0.03)	0 events in both arms	LOW	CRITICAL
Discontin	uation due to	adverse	events; 4 weeks									
1	randomised trials	serious ¹	no serious inconsistency	no serious indirectness	very serious ⁴	none	9/197 (4.6%)	0/51 (0%)	OR 3.67 (0.71 to 19)	-	VERY LOW	CRITICAL

¹ Downgraded by 1 increment if the majority of the evidence was at high risk of bias.

Downgraded by 1 increment if the majority of the evidence was at high risk of bias.
 Downgraded by 1 increment if the confidence interval crossed one MID.
 Downgrade by 2 increments if the confidence interval crossed both MIDs.

Clinical evidence profile: modafinil versus methylphenidate **Table 105:**

Table 10		icai c via	ence prome. m	oddiiiii versa	J IIICCIII J I PI							
			Quality asse	essment			No of patients			Effect		
No of studies	Design	Risk of bias	Inconsistency	Indirectness	Imprecision	Other considerations	Modafinil versus methylphenidate	Control	Relative (95% CI)	Absolute	Quality	Importance
ADHD tota	al symptoms (ADHD-RS	total scores Parer	nt rated); 0-54, lo	eks							
	randomised trials		no serious inconsistency	no serious indirectness	Serious ²	none	30	30	-	MD 1.7 lower (8.46 lower to 5.06 higher)	LOW	CRITICAL
ADHD tota	al symptoms (ADHD-RS	total scores Teac	her rated); 0-54, l	ower values	are beneficial; 6 w	eeks					
	randomised trials		no serious inconsistency	no serious indirectness	Serious ²	none	30	30	-	MD 0.8 higher (4.23 lower to 5.83 higher)	LOW	CRITICAL

¹ Downgraded by 1 increment if the majority of the evidence was at high risk of bias. ² Downgraded by 1 increment if the confidence interval crossed one MID.

Clinical evidence profile: melatonin versus placebo **Table 106:**

		Quality asse	essment			No of patie	ents		Effect	Quality	Importance		
No of studies	Design	Risk of bias	Inconsistency	Indirectness	Imprecision	Other considerations	Melatonin verses placebo	Control	Relative (95% CI)	Absolute			
TNO-AZL	No or studies Design bias Inconsistency Indirectness Imprecision Considerations verses placebo Control Relative (95% CI) Absolute TNO-AZL Questionnaire for Children's Health-Related Quality of Life (higher values are beneficial); 4 weeks												

Downgraded by 1 increment due to heterogeneity, unexplained by subgroup analysis
 Downgraded by 1 increment if the confidence interval crossed one MID.
 Downgrade by 2 increments if the confidence interval crossed both MIDs.

1			no serious inconsistency	no serious indirectness	no serious imprecision	none	53	52	-	MD 2.2 higher (6.28 lower to 10.68 higher)	HIGH	CRITICAL		
Behaviou	ral outcomes	(Teachers I	Report Form); 0-1	00, lower values	are beneficial,	final values repor	ted; 4 weeks							
1			no serious inconsistency	no serious indirectness	serious ¹	none	53	52	-	MD 6 lower (14.52 lower to 2.52 higher)		IMPORTANT		
Discontin	Discontinuation due to adverse effects; 4 weeks													
1			no serious inconsistency	no serious indirectness	serious ¹	none	0/53 (0%)	0/52 (0%)	RD 0 (-0.04 to 0.04)	0 events in both arms	MODERATE	CRITICAL		
¹ Downgra	l aded by 1 incre	ement if the c	confidence interval	crossed one MID										

Table 107: Clinical evidence profile: amantadine versus methylphenidate

			Quality asses	ssment			No of patients			Effect	.	
No of studies	Design	Risk of bias	Inconsistency	Indirectness	Imprecision	Other considerations	Amantadine versus methylphenidate	Control	Relative (95% CI)		Quality	Importance
ADHD ina	ittention symp	otoms (ADHE	0-RS Inattention si	ubscale - Parent	rated); 0-27,	lower values are b	peneficial; 6 weeks					
ADHD ina		no serious	no serious	no serious		none	peneficial; 6 weeks	19	-	MD 0.4 higher (4.1 lower to 4.9 higher)	LOW	CRITICAL
ı	randomised trials	no serious risk of bias	no serious inconsistency	no serious indirectness	very serious ¹	none	,	19	-	· ·	LOW	CRITICAL

	\sim
	_
	018.
	_
	All righ
	E
	reserved. Subject
	Subject
ത	Ö
627	Notice
	으
	rights
	NS.

1					very serious¹	none	19	19	-	MD 0.6 higher (3.36 lower to 4.56 higher)	LOW	CRITICAL
ADHD hy	peractivity sy	mptoms (AD	HD-RS Hyperactiv	ity subscale - Te	acher rated)	; 0-27, lower value	s are beneficial; 6 weeks					
1			no serious inconsistency		very serious¹	none ¹	19	19		MD 0.2 lower (3.54 lower to 3.14 higher)	LOW	CRITICAL

Clinical evidence profile: methylphenidate and clonidine versus methylphenidate **Table 108:**

			Quality ass	essment			No of patients			Effect	Quality	Importance
No of studies	Design	Risk of bias	Inconsistency	Indirectness	Imprecision	Other considerations	Methylphenidate and clonidine versus methylphenidate	Control	Relative (95% CI)	Absolute	Quanty	importance
ADHD to	tal symptom	s; teacher	rated (Conners A	ASQ-T total sco	res; 0-20; low	values are benefi	cial); 16 weeks					
1	randomised trials		no serious inconsistency	no serious indirectness	no serious imprecision	none	32	29	1	MD 2.21 lower (5.9 lower to 1.48 higher)	-	CRITICAL
ADHD to	tal symptom	s; parent ra	ated (Conners AS	SQ-P total scor	es; 0-20; low v	alues are benefic	ial); 16 weeks					
	randomised trials		no serious inconsistency	no serious indirectness	very serious ²	none	32	29	-	MD 3 lower (6.4 lower to 0.4 higher)	VERY LOW	CRITICAL
Behavio	ur (CGAS; 0-	100; higher	scores are bene	eficial); 16 week	(S							
	randomised trials	serious ¹	no serious inconsistency	no serious indirectness	very serious ²	none	61	-	-	MD 2.7 higher (2.6 lower to 8 higher)	VERY LOW	IMPORTANT
Disconti	nued due to a	adverse ev	ents; 16 weeks	•		•		·				
1	randomised	no serious	no serious	no serious	very serious²	none	3/32	1/29	RR 2.72	59 more per	LOW	CRITICAL

¹ Downgrade by 2 increments if the confidence interval crossed both MIDs.

trials	risk of bias inconsistency	indirectness	(9.4%)	(3.4%)	(0.3 to	1000 (from 24	
					24.7)	fewer to 817	
						more)	

 $^{^{\}rm 1}$ Downgraded by 1 increment if the majority of the evidence was at high risk of bias. $^{\rm 2}$ Downgrade by 2 increments if the confidence interval crossed both MIDs.

Table 109: Clinical evidence profile: methylphenidate and clonidine versus clonidine

Table 1			, , , , , , , , , , , , , , , , , , ,	,.p		iomanie versa						
			Quality ass	essment			No of patients		I	Effect	O. alife	
No of studies	Design	Risk of bias	Inconsistency	Indirectness	Imprecision	Other considerations	Methylphenidate and clonidine versus clonidine	Control	Relative (95% CI)	Absolute	Quality	Importance
ADHD to	tal symptoms	; teacher	rated (Conners A	SQ-T total score	es; 0-20; low	values are benefi	cial); 16 weeks					
1	randomised trials		no serious inconsistency	no serious indirectness	very serious¹	none	32	30	-	MD 4.08 lower (7.65 to 0.51 lower)	VERY LOW	CRITICAL
Behaviou	ıral outcome	(CGAS; 0	-100; higher score	es are beneficia	l); 16 weeks							
1	randomised trials		no serious inconsistency	no serious indirectness	very serious ¹	none	63	1	-	MD 0.9 lower (6.2 lower to 4.4 higher)	VERY LOW	IMPORTANT
Discontir	nued due to a	dverse ev	vents; 16 weeks									
1	randomised trials		no serious inconsistency	no serious indirectness	very serious¹	none	3/32 (9.4%)	0/30 (0%)	OR 7.41 (0.74 to 74.11)	-	VERY LOW	CRITICAL

 $^{^{\}rm 1}$ Downgraded by 1 increment if the majority of the evidence was at high risk of bias. $^{\rm 2}$ Downgrade by 2 increments if the confidence interval crossed both MIDs.

Clinical evidence profile: methylphenidate and clonidine versus placebo **Table 110:**

			Quality ass	essment			No of patients			Effect	Quality	Importance
No of studies	Design	Risk of bias	Inconsistency	Indirectness	Imprecision	Other considerations	Methyphenidate and clonidine versus placebo	Control	Relative (95% CI)	Absolute		
ADHD syı	mptoms; tead	her rated	(Conners ASQ-T	; 0-20; low value	es are benefi							
2	randomised trials		no serious inconsistency	no serious indirectness	serious¹	none	32	31	-	MD 5.38 lower (7.89 to 2.87 lower)	LOW	
ADHD syı	mptoms; pare	ent rated	(Conners ASQ-P;	0-20; low value	s are benefic	ial); 16 weeks						
2	randomised trials		no serious inconsistency	no serious indirectness	serious ¹	none	32	31	-	MD 5.44 lower (8.44 to 2.43 lower)	LOW	
Discontin	ued due to a	dverse ev	vents; 16 weeks									
1	randomised trials		no serious inconsistency		very serious ¹	none	3/32 (9.4%)	1/31 (3.2%)	RR 2.91 (0.32 to 26.46)	62 more per 1000 (from 22 fewer to 821 more)	VERY LOW	

Downgraded by 1 increment if the majority of the evidence was at high risk of bias.
 Downgraded by 1 increment if the confidence interval crossed one MID.
 Downgrade by 2 increments if the confidence interval crossed both MIDs.

Clinical evidence: atomoxetine and fluoxetine versus placebo **Table 111:**

TUDIC 1.	<u> </u>	ilicai c v	acrice: atomo	Actine and in	aoxetiiie v	ci sus piucebo						
			Quality asse	essment			No of patients			Effect	0 114	
No of studies	Design	Risk of bias	Inconsistency	Indirectness	Imprecision	Other considerations	Atomoxetine and fluoxetine versus atomoxetine and placebo	Control	Relative (95% CI)	Absolute	Quality	Importance
ADHD tot	al symptoms	s; investig	ator rated rated (ADHD-RS total	scores); 0-54	; low values are b	peneficial; 8 weeks					

1	randomised trials	serious ¹		no serious indirectness	very serious ²	none	113	44	-	MD 3.5 lower (8.06 lower to 1.06 higher)	VERY LOW	CRITICAL
ADHD in	attention sym	ptoms; ir	vestigator rated	rated (ADHD-RS	inattention	subscale); 0-27; l	ow values are beneficial; 8	weeks				
1	randomised trials	serious ¹		no serious indirectness	very serious ²	none	113	44	-	MD 2.2 lower (4.71 lower to 0.31 higher)	VERY LOW	CRITICAL
ADHD hy	peractivity sy	ymptoms	; investigator rate	ed rated (ADHD-	RS hyperact	ivity subscale); 0-	27; low values are beneficia	al; 8 wee	ks			
1	randomised trials	serious ¹		no serious indirectness	very serious ²	none	113	44	-	MD 1.2 lower (3.61 lower to 1.21 higher)	VERY LOW	CRITICAL
Disconti	nued due to a	dverse ev	vents; 8 weeks		•							
1	randomised trials	serious ¹		no serious indirectness	very serious²	none	3/127 (2.4%)	1/46 (2.2%)	RR 1.09 (0.12 to 10.19)	2 more per 1000 (from 19 fewer to 200 more)	VERY LOW	CRITICAL

 $^{^{\}rm 1}$ Downgraded by 1 increment if the majority of the evidence was at high risk of bias. $^{\rm 2}$ Downgrade by 2 increments if the confidence interval crossed both MIDs.

F.1.3 **Adults**

Table 112: Clinical evidence profile: Immediate release methylphenidate versus placebo

			e prome. mm				- p.a.co.a.c					
			Quality ass	essment			No of patients			Effect		
No of studies	Design	Risk of bias	Inconsistency	Indirectness	Imprecision	Other considerations	Immediate release methylphenidate versus placebo	Control	Relative (95% CI)	Absolute	Quality	Importance
Treatme	nt response ((follow-up	3-6 weeks)									
2	randomised trials				no serious imprecision	none	76/123	9/77	RR 4.45 (2.4 to 8.25)	403 more per 1000 (from 164 more to 847	MODERATE	CRITICAL

										more)		
ADHD sy	/mptoms - Fi	nal values	(follow-up 3-4 w	eeks; Better inc	licated by low	er values)						
2	randomised trials	serious ¹	Serious ³	no serious indirectness	no serious imprecision	none	54	54	-	SMD 0.34 higher (0.98 lower to 0.29 higher)	LOW	CRITICAL
ADHD sy	/mptoms - Cl	hange scor	es (follow-up 7 v	veeks; Better ir	ndicated by lov	ver values)						
1	randomised trials	serious ¹	no serious inconsistency	no serious indirectness	very serious ²	none	8	11	-	MD 2.3 higher (6.2 lower to 10.8 higher)	VERY LOW	CRITICAL
CGI scor	re of 1 or 2 (fe	ollow-up 7	weeks)									
1	randomised trials	serious ¹	no serious inconsistency	no serious indirectness	no serious imprecision	none	22/31	4/34	-	638 more per 1000 (from 154 fewer to 1000 more)	MODERATE	CRITICAL
Behavio	ural outcome	es (follow-u	p 2-4 weeks; Be	tter indicated b	y lower values	· ·)						
2	randomised trials	serious ¹	no serious inconsistency	no serious indirectness	no serious imprecision	none	67	67	-	SMD 1.01 higher (0.65 to 1.37 higher)	MODERATE	IMPORTANT
Disconti	nued due to	adverse ev	ents (follow-up 3	3-7 weeks)								
2	randomised trials		No serious inconsistency	no serious indirectness	no serious imprecision	none	2/53 (3.8%)	1/56 (1.8%)		73 more per 1000 (from 20 more to 130 more)	HIGH	CRITICAL

Table 113: Clinical evidence profile: OROS methylphenidate versus placebo

Quality assessment N	No of patients	Effect	Quality	Importance
----------------------	----------------	--------	---------	------------

 $^{^{\}rm 1}$ Downgraded by 1 increment if the majority of the evidence was at high risk of bias. $^{\rm 2}$ Downgrade by 2 increments if the confidence interval crossed both MIDs.

³Downgraded due to heterogeneity, unexplained by subgroup analysis

No of studies	Design	Risk of bias	Inconsistency	Indirectness	Imprecision	Other considerations	Controlled release methylphenidate versus placebo	Control	Relative (95% CI)	Absolute		
Quality o	of life (Q-LES	-Q, 0-80, hi	gh scores are go	ood)								
1	randomised trials			no serious indirectness	no serious imprecision	none	141	140	RR 2.03 (1.64 to 2.51)	MD 1.6 higher (from 1.52 lower to 4.72 higher)	HIGH	CRITICAL
Treatme	nt response (defined as	CGI-I of 1 or 2 a	nd 30% reduction	on on AISRS a	nd 30% reduction	n on WRAADDS); 6-8 wee	ks				
3	randomised trials	serious¹	no serious inconsistency	no serious indirectness	no serious imprecision	none	103/234	52/240	RR 2.2 (1.52 to 2.57)	302 more per 1000 (from 188 more to 443 more)	MODERATE	CRITICAL
ADHD to	tal symptom	s investiga	tor rated (CAARS	S-O:SV total sc	ores); 0-54, lov	wer values are be	neficial, change scores re	eported;	5-13 weeks	5		
5	randomised trials	serious ¹	no serious inconsistency	no serious indirectness	Serious ³	none	913	624	-	SMD 0.4 lower (0.5 to 0.29 lower)	LOW	CRITICAL
ADHD to	tal symptom	s(AISRS/AI	DHD-RS total sco	ores); lower val	ues are benefi	cial, final values	reported; 5-8 weeks					
2	randomised trials	no serious risk of bias		no serious indirectness	no serious imprecision	none	24	26		SMD 0.91 lower (1.28 to 0.53 lower)	MODERATE	CRITICAL
ADHD sy	/mptoms - Se	elf-rated (fo	ollow-up mean 2-	5 weeks; Better	· indicated by I	ower values); 2-5	i weeks	•				
2	randomised	no serious risk of bias	Serious ²	no serious indirectness	no serious imprecision	none	24	26	-	SMD 0.94 lower (2.06 to 0.19 lower)	MODERATE	CRITICAL
ADHD to	tal symptom	s self rated	I (CAARS-O:SV a	nd CAARS AD	HD index total	scores); lower va	alues are beneficial, chan	ge score	es reported	; 5-8 weeks		
3	randomised trials	serious ¹	no serious inconsistency	no serious indirectness	Serious ³	none	623	415	-	MD 6.37 lower (8.25 to 4.49 lower)	LOW	CRITICAL
ADHD to	tal symptom	s self rated	I (CAARS total so	cores); 0-54, lov	wer values are	beneficial, chang	ge scores reported; 13 we	eks				
1	randomised	serious	no serious	no serious	Serious³	none	182	97		MD 4.2 lower	LOW	CRITICAL

	trials		inconsistency	indirectness						(7.24 lower to 1.16 lower)		
DHD in	attention syn	nptoms sel	If-rated (CAARS	inattention sub	scale at 8 wee	ks; 0-27, low valu	es are beneficial)					
	randomised trials		no serious inconsistency	no serious indirectness	Serious ³	none	141	140	-	MD 3.1 lower (4.54 to 1.66 lower)	MODERATE	CRITICAL
DHD in	attention syn	nptoms inv	estigator rated	(CAARS Inatter	ntion subscale)	; lower values are	e beneficial, change so	ores repor	ted; 5-8 we	eks		
2	randomised trials		no serious inconsistency	no serious indirectness	Serious ³	none	445	236	-	MD 4 lower (4.9 to 3.1 lower)	LOW	CRITICAL
ADHD in	attention syn	nptoms inv	estigator rated	(CAARS Inatter	ntion subscale,	ADHD-RS inatter	ntion subscale); lower	values are	beneficial,	final values repo	ted; 3-8 weel	(S
2			no serious inconsistency	no serious indirectness	serious ⁴	none	56	58		SMD 0.66 (1.04 lower to 0.28 lower)	MODERATE	CRITICAL
ADHD in	attention syn	nptoms inv	estigator rated	(CAARS Inatter	ntion subscale)	; lower values are	e beneficial, change so	ores repor	ted; 13 wee	eks		
1	randomised trials	serious ¹	no serious inconsistency	no serious indirectness	Serious ³	none	304	96	-	MD 2.4 lower (4.03 lower to 0.01 higher)	LOW	CRITICAL
ADHD h	yperactivity s	ymptoms i	nvestigator rate	d (CAARS Hype	eractive subsc	ale); 0-27; lower \	values are beneficial, c	hange sco	res reporte	d; 5-8 weeks		
2	randomised trials	serious ¹	no serious inconsistency	no serious indirectness	Serious ³	none	447	236	-	MD 1.46 lower (2.35 lower to 0.57 higher)	LOW	CRITICAL
ADHD h	yperactivity s	ymptoms	self rated (CAAR	S hyperactivity	subscale at 8	weeks; 0-27, low	values are beneficial)					
I	randomised trials	serious ¹	no serious inconsistency	no serious indirectness	Serious ³	none	304	96	-	MD 1 lower (2.14 lower to 0.14 higher)	LOW	CRITICAL
ADHD h	yperactivity s	ymptoms i	investigator rate	d (CAARS and	ADHD-RS hype	eractivity subsca	es); lower values are l	peneficial,	change sco	res reported; 2-8	weeks	
2	randomised trials	No serious risk of bias		no serious indirectness	Serious ³	none	56	58		SMD 0.41 (1.06 lower to 0.25 higher)	LOW	CRITICAL
ADHD h	yperactivity s	ymptoms i	nvestigator rate	d (CAARS Hype	eractive subsc	ale); lower values	are beneficial, chang	e scores; 1	3 weeks	I manor)		

1	randomised trials	serious ¹	no serious inconsistency	no serious indirectness	Serious ³	none	182	97		MD 1.3 lower (2.7 lower to 0.1 higher)	LOW	CRITICAL
CGI sco	re of 1 or 2 (fe	ollow-up 8	weeks); 7-13 wee	eks								
3	randomised trials	no serious risk of bias	no serious inconsistency	no serious indirectness	no serious imprecision	none	103/234	52/240	RR 2.02 (1.52 to 2.67)	220 more per 1000 (from 140 more to 300 more)	HIGH	CRITICAL
Global A	Assessment o	f Function	ing (follow-up 5	weeks; Better i	ndicated by lov	wer values)						
1	randomised trials		no serious inconsistency	no serious indirectness	no serious imprecision	none	15	15	-	MD 15.8 higher (8.17 to 23.43 higher)	HIGH	IMPORTANT
CAARS-	S:L Emotiona	al Lability S	cale (follow-up	5 weeks; Better	indicated by I	ower values)						
1		very serious ¹	no serious inconsistency	no serious indirectness	Serious ³	none	241	118	-	MD 1.3 lower (2.29 TO 0.31 lower)	VERY LOW	IMPORTANT
WRAAD	DS Emotiona	l Dysregula	ation subscale (b	etter indicated	by lower value	es); 4 weeks						
1	randomised trials	No serious risk of bias	no serious inconsistency	no serious indirectness	Serious ³	none	47	47		MD 6.5 lower (9.68 lower to 3.32 lower)	MODERATE	IMPORTANT
Disconti	inued due to	adverse ev	ents at 6-13 wee	ks								
9	randomised trials		no serious inconsistency	no serious indirectness	no serious imprecision	none	104/1215	21/923	OR 3.33 (2.29 to 4.85)	72 more per 1000 (from 51 more to 101 more)	HIGH	CRITICAL

Table 114: Clinical evidence profile: Dexamfetamine versus placebo

Quality assessment	No of patients	Effect	Quality	Importance

¹ Downgraded by 1 increment if the majority of the evidence was at high risk of bias.
² Downgraded by 1 increment due to heterogeneity, unexplained by subgroup analysis.
³ Downgrade by 2 increments if the confidence interval crossed both MIDs.

No of studies	Design	Risk of bias	Inconsistency	Indirectness	Imprecision	Other considerations	Dexamfetamine versus placebo	Control	Relative (95% CI)	Absolute		
ADHD sy	mptoms (folio	ow-up 6-7 w	eeks; Better indic	cated by lower v	alues)							
_				no serious indirectness	serious ¹	none	38	38	-	MD 7.71 lower (12.63 to 2.79 lower)	MODERATE	CRITICAL
ADHD sy	mptoms inatt	tentive subs	cale (follow-up 6-	-7 weeks; Better	indicated by lo	ower values)						
				no serious indirectness	serious ¹	none	38	38	-	MD 4.53 lower (7.07 to 2 lower)	MODERATE	CRITICAL
ADHD sy	mptoms Hyp	eractive sub	scale (follow-up	6-7 weeks; Bette	er indicated by	lower values)						
_		no serious risk of bias	no serious inconsistency	no serious indirectness	serious ¹	none	38	38	-	MD 3.11 lower (5.93 to 0.3 lower)	MODERATE	CRITICAL
CGI-I sco	re of 1 or 2 (f	ollow-up 6 v	veeks)		•							
1	randomised trials		no serious inconsistency	no serious indirectness	no serious imprecision	none	14/24 (58.3%)	0/21 (0%)	OR 14.31 (4.1 to 50.01)	-	MODERATE	CRITICAL

Table 115: Clinical evidence profile: Lisdexamfetamine dimesylate versus placebo

			Quality ass	sessment			No of patients			Effect	Quality	I
No of studies	Design	Risk of bias	Inconsistency	Indirectness	Imprecision	Other considerations	Lisdexamfetamine dimesylate versus placebo	Control	Relative (95% CI)	Absolute	Quality	Importance

¹ Downgraded by 1 increment if the confidence interval crossed one MID. ² Downgraded by 1 increment if the majority of the evidence was at high risk of bias.

Quality o	of life (AAQoL	_); 0-100, l	higher values ar	e beneficial at 1	0 weeks							
1	randomised trials	very serious ²	no serious inconsistency	no serious indirectness	Serious ³	none	102	60	-	MD 14.70 higher (5.90 to 23.50 higher)	VERY LOW	IMPORTANT
ADHD to	tal symptom	s investig	ator rated (ADHI	D-RS total score	es); 0-54, lowe	er values are bene	ficial, change scores rep	orted; 4-	10 weeks			
3	randomised trials	serious ¹	no serious inconsistency	no serious indirectness	no serious imprecision	none	389	92	-	MD 10.51 lower (12.71 to 8.31 lower)	MODERATE	CRITICAL
ADHD in	attention syn	nptoms in	vestigator rated	;(ADHD-RS inat	ttention subsc	ale); 0-27, lower	values are beneficial; 10 v	veeks				
1	randomised trials	very serious ¹	no serious inconsistency	no serious indirectness	no serious imprecision	none	79	74		MD 6.1 lower (8.26 to 3.94 lower)	LOW	CRITICAL
ADHD hy	peractivity s	ymptoms	investigator rate	ed (ADHD-RS h	yperactivity su	ıbscale); 0-27, lov	wer values are beneficial;	10 week	(S			
1		very serious ¹	no serious inconsistency	no serious indirectness	no serious imprecision	none	79	74	-	MD 5 lower (6.8 to 3.2 lower)	LOW	CRITICAL
CGI scor	e of 1 or 2 (fo	ollow-up 4	l weeks)									
1	randomised trials	serious ¹	no serious inconsistency	no serious indirectness	no serious imprecision	none	207/358	18/62	RR 1.99 (1.34 to 2.97)	287 more per 1000 (from 99 more to 572 more)	MODERATE	CRITICAL
Behaviou	ural outcome	s (global	assessment of f	unctioning); 0-1	l00, high value	s are beneficial; 6	6 weeks					
1	randomised trials	serious ¹	no serious inconsistency	no serious indirectness	Serious ³	none	31	30	-	MD 4.6 higher (2.29 to 6.91 higher)	LOW	IMPORTANT
Disconti	nuation due t	o adverse	e events (follow-	up 4-6 weeks)								
3	randomised trials	Serious ¹	no serious inconsistency	no serious indirectness	serious ³	none	22/332 (6.6%)	4/190 (2.1%)	OR 2.55 (1.12 to 5.82)	31 more per 1000 (from 2 more to 90 more)	LOW	CRITICAL
				L								<u> </u>

Table 116: Clinical evidence profile: Atomoxetine versus placebo

			e prome. Atom		р.ш.сс							
			Quality as	sessment			No of patier	nts		Effect	Quality	Importance
No of studies	Design	Risk of bias	Inconsistency	Indirectness	Imprecision	Other considerations	Atomoxetine versus placebo	Control	Relative (95% CI)	Absolute		·
Quality o	f life (AAQoL)	; 0-100; h	igher values are l	peneficial 10-12	weeks							
3	randomised trials		no serious inconsistency	no serious indirectness	no serious imprecision	none	449	457	-	MD 4.72 higher (2.66 to 6.77 higher)	MODERATE	CRITICAL
Quality o	f life (AAQoL)	; 0-100; h	igher values are l	beneficial 16-24	weeks							
2		very serious ¹	no serious inconsistency	no serious indirectness	no serious imprecision	none	318	330	-	MD 4.04 higher (1.55 to 6.54 higher)	LOW	CRITICAL
ADHD to	ADHD total symptoms (multiple scales including AISRS and ADHD-RS total scores; Investigater rated); lower values are beneficial, change scores reported;									8-12 weeks		
5		very serious ¹	Serious ³	no serious indirectness	Serious⁴	none	-	-	-	SMD 0.7 lower (1.07 to 0.33 lower)	VERY LOW	CRITICAL
ADHD to	tal symptoms	(CAARS	and AISRS total s	cores; Investiga	ater rated); lowe	er values are bene	ficial, final values	reported	l; 8-12 weeks	3		
2	randomised trials	serious ¹	Serious ³	no serious indirectness	Serious ⁴	none	286	244	-	SMD (0.82 lower (1.8 to 0.16 lower)	VERY LOW	CRITICAL
ADHD to	tal symptoms	investiga	tor rated (CAARS	and AISRS tota	ıl score; Invest	igator rated); 0-54	, lower values are	benefici	al; 16-24 wee	eks		
3	randomised trials		no serious inconsistency	no serious indirectness	Serious ⁴	none	731	698	-	SMD 0.37 lower (0.47 to 0.27 lower)	LOW	CRITICAL
ADHD to	tal symptoms	(CAARS	total score - Self ı	rated); 0-84, low	er values are be	eneficial, change s	scores reported; 1	0-12 wee	eks			
2	randomised trials		no serious inconsistency	no serious indirectness	Serious ⁴	none	411	420	-	MD 4.83 lower (6.27 lower to 3.39 lower)	LOW	CRITICAL

¹ Downgraded by 1 increment if the majority of the evidence was at high risk of bias.

² Downgraded by 2 increment if the majority of the evidence was at very high risk of bias.

³ Downgraded by 1 increment if the confidence interval crossed one MID.

ADHD in	attention sym	ptoms (C	AARS Inattention	subscale - Self	rated); 0-27, lo	wer values are be	neficial, change so	cores rep	orted; 10-12	weeks		
2	randomised trials	serious ¹	no serious inconsistency	no serious indirectness	Serious ⁴	none	411	420	-	MD 2.53 lower (3.33 to 1.72)	LOW	CRITICAL
ADHD in	attention sym	ptoms (m	ultiple scales inc	luding CAARS i	nattention subs	cale - Investigator	r rated); 0-27; lowe	er values	are beneficia	al, change scores rep	oorted; 8-12	weeks
3		very serious²	Serious ³	no serious indirectness	Serious ⁴	none	1763		-	SMD 0.44 lower (0.61 to 0.26 lower)	VERY LOW	CRITICAL
ADHD in	attention sym	ptoms (C	AARS and AISRS	Inattention sub	scale - Investig	ator rated); 0-27,	lower values are b	eneficial	; 16-24 week	s		
3	randomised trials	serious ¹	no serious inconsistency	no serious indirectness	Serious ⁴	none	534	510	-	SMD 0.37 lower (0.6 to 0.14 lower)	LOW	CRITICAL
ADHD h	yperactivity sy	mptoms ((CAARS and AISF	RS Hyperactivity	/impulsivity sul	bscale - Investigat	tor rated); lower v	alues ar	e beneficial, (change scores repor	ted; 8-12 wee	eks
6	randomised trials	Very serious ²	no serious inconsistency	no serious indirectness	very serious ⁵	none	1763		-	SMD 0.38 lower (0.48 to 0.28 lower)	VERY LOW	CRITICAL
ADHD h	yperactivity sy	mptoms ((CAARS Hyperac	tivity/impulsivity	/ subscale - Sel	f rated); lower val	lues are beneficial	, change	scores repo	rted; 10-12 weeks		
2	randomised trials	serious ¹	no serious inconsistency	no serious	no serious imprecision	none	411	420	-	MD 2.21 lower	MODERATE	CRITICAL
	tilalo		inconsistency	indirectrices	Impredictor					(2.83 to 1.29 lower)		
ADHD h	yperactivity sy	mptoms	(AISRS and CAAF	RS Hyperactivity	/impulsivity sul	bscale - Investigat	tor rated); lower v	alues ar	e beneficial a	t 16 to 24 weeks; 16-	24 weeks	
3	randomised trials	very serious²	no serious inconsistency	no serious indirectness	Serious ⁵	none	534	510	-	SMD 0.34 lower (0.34 to 0.22 lower)	VERY LOW	CRITICAL
BRIEF-A	Self Report to	otal score	(Better indicated	by lower values	s); 10-12 weeks							
2	randomised trials	very serious ²	no serious inconsistency	no serious indirectness	no serious imprecision	none	354	362	-	MD 4.92 lower (7.1 to 2.73 lower)	LOW	IMPORTAN
Disconti	nuation due to	adverse	events (follow-up	o 8-14 weeks)								
7	randomised trials	Serious ¹	no serious inconsistency	no serious indirectness	no serious imprecision	none	72/885	28/844	OR 2.3 (1.53 to 3.47)	40 more per 1000 (from 17 more to 73 more)	MODERATE	CRITICAL
Disconti	nuation due to	adverse	events (follow-up	24 weeks)	l	1				-/		

1	randomised trials				no serious imprecision	none	47/268	22/234	RR 2.26 (1.43 to 3.58)	118 more per 1000 (from 40 more to 243 more)		CRITICAL	
---	----------------------	--	--	--	---------------------------	------	--------	--------	------------------------------	--	--	----------	--

Table 117: Clinical evidence profile: Guanfacine versus placebo

			Quality asses	sment			No of patier	nts		Effect	Quality	Importance
No of studies	Design	Risk of bias	Inconsistency	Indirectness	Imprecision	Other considerations	Guanfacine versus placebo	Control	Relative (95% CI)	Absolute	Quality	Importance
ADHD tot	al symptoms i	nvestigator r	ated (DSM-IV RS);	0-54; lower valu	ies are bene	ficial; 6 weeks						
1			no serious inconsistency	no serious indirectness	serious ¹	none	17	17	-	MD 8.1 lower (14.47 to 1.73 lower)	MODERATE	CRITICAL
ADHD ina	ttention symp	toms investi	gator rated (DSM-I	V RS Inattentive	subscale); 0	-27; lower values a	are beneficial; 6 w	eeks				
1			no serious inconsistency	no serious indirectness	serious ¹	none	17	17	-	MD 4.4 lower (7.55 to 1.25 lower)	MODERATE	CRITICAL
ADHD hy	peractivity syr	nptoms inves	stigator rated (DSN	/I-IV RS Hyperact	tive subscale	e); 0-27; lower valu	es are beneficial;	6 weeks				
1			no serious inconsistency	no serious indirectness	serious¹	none	17	17	-	MD 3.7 lower (7.56 lower to 0.16 higher)	MODERATE	CRITICAL

¹ Downgraded by 1 increment if the confidence interval crossed one MID.

Table 118: Clinical evidence profile: Guanfacine versus dexamfetamine

Quality assessment	No of patients	Effect	Quality	Importance

Downgraded by 1 increment if the majority of the evidence was at high risk of bias.
 Downgraded by 2 increment if the majority of the evidence was at very high risk of bias.
 Downgraded by 1 increment due to heterogeneity, unexplained by subgroup analysis.

⁴ Downgraded by 1 increment if the confidence interval crossed one MID.

⁵Downgraded by 2 increments if the confidence interval crossed two MIDs.

No of studies	Design	Risk of bias	Inconsistency	Indirectness	Imprecision	Other considerations	Guanfacine versus dexamfetamine	Control	Relative (95% CI)	Absolute		
ADHD tot	al symptoms	investigator	rated (DSM-IV RS	total scores); 0)-54; lower va	lues are beneficia	ıl; 6 weeks					
1				no serious indirectness	serious ¹	none	17	17	-	MD 1.9 lower (8.81 lower to 5.01 higher)	MODERATE	CRITICAL
ADHD ina	ttention sym _i	otoms inves	tigator rated (DSN	I-IV RS Inattenti	ve subscale)	; 0-27; lower value	es are beneficial; 6 wee	ks				
1			no serious inconsistency	no serious indirectness	serious ¹	none	17	17	-	MD 1.2 lower (4.69 lower to 2.29 higher)	MODERATE	CRITICAL
ADHD hy	ADHD hyperactivity symptoms investigator rated (DSM-IV RS Hyperactive subscale); 0-27; lower values are beneficial; 6 weeks											
1			no serious inconsistency	no serious indirectness	very serious ¹	none	17	17	-	MD 0.7 lower (4.56 lower to 3.16 higher)	LOW	CRITICAL

¹ Downgraded by 1 increment if the confidence interval crossed one MID. ² Downgraded by 2 icnrements if the confidence interval crossed two MIDs.

Table 119: Clinical evidence profile: Reboxetine versus placebo

			Quality asse	essment		No of patier	nts		Effect	Quality	Importance			
No of studies	Design	Risk of bias	Inconsistency	Indirectness	Imprecision	Other considerations	Reboxetine versus placebo	Control	Relative (95% CI)	Absolute				
ADHD tot	ADHD total symptoms investigator rated (CAARS total scores); 0-54, lower values are beneficial; 6 weeks													
	randomised trials			no serious indirectness	Serious ³	none	22	17	-	MD 5.58 lower (11.18 lower to 0.02 higher)	LOW	CRITICAL		
ADHD ina	ADHD inattention symptoms investigator rated (CAARS Inattentive subscale); 0-27; lower values are beneficial; 6 weeks													

1		very serious ²		no serious indirectness	Serious³	none	22	17	-	MD 4.74 lower (7.83 to 1.65 lower)	VERY LOW	CRITICAL			
ADHD hy	ADHD hyperactivity symptoms investigator rated (CAARS Hyperactivity subscale); 0-27; lower values are beneficial; 6 weeks														
1		very serious ²		no serious indirectness	Serious ³	none	22	17	-	MD 0.93 lower (4.12 lower to 2.26 higher)	VERY LOW	CRITICAL			
Behaviou	Behavioural outcomes (Global Assessment of Functioning); 0-100, higher values are beneficial; 6 weeks														
1		very serious ²			no serious imprecision	none	22	17	-	MD 1.08 lower (0.68 to 1.48 lower)	LOW	IMPORTANT			
Discontin	nuation due to	adverse ev	ents (follow-up 6	weeks)											
1		no serious risk of bias	no serious inconsistency	no serious indirectness	very serious ⁴	none	2/23 (8.7%)	1/17 (5.9%)	RR 1.48 (0.15 to 15)	28 more per 1000 (from 50 fewer to 824 more)	LOW	CRITICAL			

¹ Downgraded by 1 increment if the majority of the evidence was at high risk of bias.

² Downgraded by 2 increment if the majority of the evidence was at very high risk of bias.

³ Downgraded by 1 increment if the confidence interval crossed one MID.

Table 120: Clinical evidence profile: Venlafavine versus placeho

Table 14	ble 120: Clinical evidence profile: Venialaxine Versus placebo														
			Quality as	sessment			No of patier	nts		Effect	Quality	Importance			
No of studies	Design	Risk of bias	Inconsistency	Indirectness	Imprecision	Other considerations	Venlafaxine versus placebo	Control	Relative (95% CI)	Absolute					
ADHD tot	DHD total symptoms self rated (CAARS ADHD index); 0-27, lower values are beneficial; 6 weeks														
1	randomised trials	serious ¹	no serious inconsistency		no serious imprecision	none	20	21	-	MD 13.3 lower (19.34 to 7.26 lower)	-	IMPORTANT			
ADHD ina	ADHD inattention symptoms self rated (CAARS Inattentive subscale); 0-27, lower values are beneficial; 6 weeks														
1	randomised	serious ¹	no serious	no serious	serious ²	none	20	21	-	MD 8.7 lower (14.21	LOW	IMPORTANT			

⁴Downgraded by 2 increments if the confidence interval crossed two MIDs.

	trials		inconsistency	indirectness						to 3.19 lower)		
ADHD hy		mptoms	,		npulsive subsca	ale); 0-27, lower v	alues are benefic	ial; 6 we	eks			
1	randomised trials	serious ¹	no serious inconsistency	no serious indirectness	no serious imprecision	none	20	21	-	MD 15.25 lower (22.19 to 8.31 lower)	-	IMPORTANT
Discontin	discontinuation due to adverse events (follow-up 6 weeks)											
1	randomised trials	serious ¹	no serious inconsistency	no serious indirectness	very serious ³	none	1/22 (4.5%)	0/22 (0%)		44 more per 1000 (from 71 fewer to 163 more)	VERY LOW	CRITICAL
Serious a	adverse event	ts (follow-	up 6 weeks)									
1	randomised trials	serious ¹	no serious inconsistency	no serious indirectness	serious ²	none	0/22 (0%)	0/22 (0%)	RD 0.00 (- 0.08 to 0.08)	0 events in both arms	LOW	CRITICAL

Downgraded by 1 increment if the majority of the evidence was at high risk of bias.
 Downgraded by 1 increment if the confidence interval crossed one MID.
 Downgraded by 12 increments if the confidence interval crossed two MIDs.

Table 121: Clinical evidence profile: Bupropion versus placebo

	Quality assessment							nts		Effect	Quality	Importance		
No of studies	Design	Risk of bias	Inconsistency	Indirectness	Imprecision	Other considerations	SR Bupropion versus placebo	Control	Relative (95% CI)	Absolute				
ADHD tot	ADHD total symptoms investigator rated (ADHD-RS total scores); 0-54 lower values are beneficial at 7 weeks; change scores reported													
1	randomised trials		no serious inconsistency		very serious³	none	11	11	-	MD 1.3 lower (8.77 lower to 6.17 higher)	VERY LOW	CRITICAL		
ADHD total symptoms investigator rated (ADHD-RS total scores); 0-54 lower values are beneficial at 6 weeks; final values reported														
1			no serious inconsistency	no serious indirectness	serious ²	none	21	21	-	MD 10.72 lower (18.57 to 2.87 lower)	MODERATE	CRITICAL		
CGI score	CGI score of 1 or 2 (follow-up 7 weeks)													

	randomised trials			no serious indirectness	serious ²	none	7/11 (63.6%)	3/11 (27.3%)	RR 2.33 (0.81 to 6.76)	363 more per 1000 (from 52 fewer to 1000 more)	LOW	CRITICAL	
Discontinuation due to adverse events (follow-up 7 weeks)													
1	randomised trials			no serious indirectness	serious ²	none	0/11 (0%)	1/11 (9.1%)	OR 0.14 (0 to 6.82)	77 fewer per 1000 (from 91 fewer to 315 more)	LOW	CRITICAL	

Downgraded by 1 increment if the majority of the evidence was at high risk of bias.
 Downgraded by 1 increment if the confidence interval crossed one MID.
 Downgraded by 2 increments if the confidence interval crossed two MIDs.

Table 122: Clinical evidence profile: Bupropion versus methylphenidate

			Quality ass	essment			No of patients			Effect	Quality	Importance
No of studies	Design	Risk of bias	Inconsistency	Indirectness	Imprecision	Other considerations	SR Bupropion versus methylphenidate	Control	Relative (95% CI)	Absolute		
ADHD tot	al symptoms	investiga	ntor rated (ADHD-	RS total scores)	; 0-54 lower	values are benefi	cial at 7 weeks					
	randomised trials	serious ¹	no serious inconsistency	no serious indirectness	serious ²	none	11	8	1	MD 3.6 lower (10.65 lower to 3.45 higher)	LOW	CRITICAL
CGI score	e of 1 or 2 (fo	llow-up 7	weeks)									
1	randomised trials	serious ¹	no serious inconsistency		very serious³	none	7/11 (63.6%)	4/8 (50%)	RR 1.27 (0.56 to 2.9)	135 more per 1000 (from 220 fewer to 950 more)	VERY LOW	CRITICAL
Discontin	ued due to a	dverse ev	ents (follow-up 7	weeks)								
1	randomised trials	serious¹	no serious inconsistency	no serious indirectness	Serious ²	none	0/11 (0%)	2/8 (25%)	OR 0.08 (0 to 1.45)	224 fewer per 1000 (from 250 fewer to 76 more)	LOW	CRITICAL

Downgraded by 1 increment if the majority of the evidence was at high risk of bias.
 Downgraded by 1 increment if the confidence interval crossed one MID.
 Downgraded by 2 increments if the confidence interval crossed two MIDs.

Table 123: Clinical evidence profile: Modafinil versus placebo

Table 12	23: Clinical	eviaence į	profile: Modafi	nii versus pia	серо							
			Quality asse	essment			No of pation	ents		Effect	Quality	
No of studies	Design	Risk of bias	Inconsistency	Indirectness	Imprecision	Other considerations	Modafinil versus placebo	Control	Relative (95% CI)	Absolute	Quality	Importance
Quality of	Life (follow-	up 9 weeks;	Better indicated I	y lower values)	; 9 weeks							
1		very serious ¹	no serious inconsistency	no serious indirectness	no serious imprecision	none	142	51	-	MD 1.38 higher (1.35 lower to 4.11 higher)	LOW	CRITICAL
ADHD tot	al symptoms	(Adult ADH	D self-report scor	es); 0-54, lower	values are bene	eficial; 9 weeks						
1	randomised trials	very serious ¹	no serious inconsistency	no serious indirectness	no serious imprecision	none	142	51	-	MD 3.73 lower (8.31 to 0.85 lower)	LOW	CRITICAL
ADHD tot	al symptoms	investigato	r rated (DSM IV R	S total scores);)-54, lower valu	es are beneficial;	2 weeks			`		
1		no serious risk of bias	no serious inconsistency	no serious indirectness	serious ²	none	21	21	-	MD 10.5 lower (16.92 to 4.08 lower)	MODERATE	CRITICAL
ADHD ina	ttention sym	ptoms inves	stigator rated (DSI	M-IV RS Inattent	ive subscale);0	-27, lower values a	re beneficial;	2 weeks				
1		no serious risk of bias	no serious inconsistency	no serious indirectness	no serious imprecision	none	21	21	-	MD 6.1 lower (9.02 to 3.18 lower)	HIGH	CRITICAL
ADHD hy	peractivity sy	mptoms inv	estigator rated (D	SM IV RS Hyper	active subscale	e); 0-27, lower valu	ies are benefic	ial; 2 we	eks			
1		no serious risk of bias	no serious inconsistency	no serious indirectness	serious ²	none	21	21	-	MD 4.9 lower (8.89 to 0.91 lower)	MODERATE	CRITICAL
BRIEF-A	(follow-up 9 v	veeks; Bette	r indicated by low	ver values)		,						
		very serious¹	no serious inconsistency	no serious indirectness	no serious imprecision	none	141	51	-	MD 3.11 lower (7.25 to 1.03 higher)	LOW	CRITICAL
Discontin	uation due to	adverse ev	ents (follow-up 9	weeks)								
1	randomised	very	no serious	no serious	no serious	none	69/264	6/74	RR 3.22	180 more per 1000	LOW	CRITICAL

trials	serious ¹	inconsistency	indirectness	imprecision	(26.1%)	(1.46 to	(from 110 more to	
					, ,	7.13)	260 more)	

¹ Downgraded by 2 increment if the majority of the evidence was at very high risk of bias. ² Downgraded by 1 increment if the confidence interval crossed one MID.

Table 124: Clinical evidence profile: Modafinil versus dexamfetamine

			Quality asses	sment		No of patients			Effect	Quality		
No of studies	Design	Risk of bias	Inconsistency	Indirectness	Imprecision	Other considerations	Modafinil versus dexamfetamine		Relative (95% CI)	Absolute	Quality	Importance
ADHD total	al symptoms i	nvestigator r	ated (DSM-IV tota	l scores); 0-54, le	ower values a	are beneficial; 7 w	eeks					
1				no serious indirectness	serious¹	none	21	21	-	MD 1.7 lower (8.5 lower to 5.1 higher)	MODERATE	CRITICAL
ADHD ina	ttention symp	toms invest	igator rated (DSM	-IV Inattentive su	bscale); 0-27	, lower values are	beneficial, final values	s rep	orted; 7	weeks		
1			no serious inconsistency	no serious indirectness	very serious²	none	21	21	-	MD 0.5 lower (4.15 lower to 3.15 higher)	LOW	CRITICAL
ADHD hy	peractivity syr	nptoms inve	stigator rated (DS	M-IV Hyperactive	subscale); 0)-27, lower values	are beneficial, final va	lues	reported	7 weeks	<u>, </u>	
1			no serious inconsistency	no serious indirectness	serious¹	none	21	21	-	MD 1.7 lower (5.28 lower to 1.88 higher)	MODERATE	CRITICAL

¹ Downgraded by 1 increment if the confidence interval crossed one MID.

Table 125: Clinical evidence profile: Atomoxetine and buspirone versus placebo

Quality assessment	No of patients	Effect	Quality Importance

² Downgraded by 2 increments if the confidence interval crossed two MIDs.

© NICE

No of studies	Design	Risk of bias	Inconsistency	Indirectness	Imprecision	Other considerations	Modafinil versus dexamfetamine		Relative (95% CI)	Absolute		
ADHD tot	al symptoms	investigat	or rated (AISRS to	otal scores); 0-54	; lower value	s are beneficial; 8	weeks					1
	randomised trials	serious	no serious inconsistency	no serious indirectness	serious ¹	none	97	47	-	MD 4.8 lower (7.74 to 1.86 lower)	LOW	CRITICAI
ADHD ina	ttention symp	otoms inve	estigator rated ina	ttention subscal	e (AISRS); 0-	27; lower values be	eneficial; 8 weeks					
	randomised trials	serious ¹	no serious inconsistency	no serious indirectness	Serious ²	none	97	47	-	MD 1.6 lower (3.56 lower to 0.36 higher)	LOW	CRITICAL
ADHD hy	peractivity sy	mptoms ir	vestigator rated h	nyperactivity sub	scale (AISRS	;); 0-27; lower valu	es beneficial; 8 weeks	3	·			
	randomised trials	serious ¹	no serious inconsistency	no serious indirectness	Serious ²	none	97	47	-	MD 3.24 lower (5.63 to 0.85 lower)	LOW	CRITICAL
Discontin	ued due to ad	lverse eve	nts					,	•			
1	randomised trials	serious ¹	no serious inconsistency	no serious	Serious ²	none	97	47	RR 1.04 (0.45 to 2.37)	6 more per 1000 (from 82 fewer to 204 more)	LOW	CRITICAI

¹ Downgraded by 1 increment if the majority of the evidence was at high risk of bias. ² Downgraded by 1 increment if the confidence interval crossed one MID.

Pharmacological sequencing

F.2.1 Pre-school children (under the age of 5)

No clinical evidence.

Children and young people (aged 5 to 18) F.2.2

Table 126: Clinical evidence profile: Methylphenidate versus placebo for ADHD in children and young people

Quality assessment No of patients Effect Quality Importance

No of studies	Design	Risk of bias	Inconsistency	Indirectness	Imprecision	Other considerations	Methylphenidate versus placebo	Control	Relative (95% CI)	Absolute		
Discontinued treatment due to adverse events												
1		very serious ¹	no serious inconsistency	no serious indirectness	very serious ²	none	1/9 (11.1%)	8.3%	RR 1.33 (0.1 to 18.57)	27 more per 1000 (from 75 fewer to 1000 more)	VERY LOW	CRITICAL
Serious adverse events												
1		very serious ¹			no serious imprecision	none	0/9 (0%)	0%	not pooled	not pooled	LOW	CRITICAL

¹ Downgraded by 1 increment if the majority of the evidence was at high risk of bias, and downgraded by 2 increments if the majority of the evidence was at very high risk of bias ² Downgraded by 1 increment if the confidence interval crossed 1 MID or by 2 increments if the confidence interval crossed both MIDs.

Table 127: Clinical evidence profile: Guanfacine AM versus placebo for ADHD in children and young people

			Quality asses	sment		No of patients			Effect	Quality	Importance	
No of studies	Design	Risk of bias	Inconsistency	Indirectness	Imprecision	Other considerations	Guanfacine AM versus placebo	Control	Relative (95% CI)	Absolute		
CGI-I impi	CGI-I improved or much improved or very much improved											
	randomised trials	serious ¹	no serious inconsistency	serious ²	serious ³	none	110/148 (74.3%)	57.9%	RR 1.28 (1.09 to 1.51)	162 more per 1000 (from 52 more to 295 more)	VERY LOW	CRITICAL
Early disc	Early discontinuation of treatment due to adverse events											
	randomised trials	serious ¹	no serious inconsistency	serious ²	serious³	none	4/150 (2.7%)	0.7%	RR 4.08 (0.46 to 36.08)	22 more per 1000 (from 4 fewer to 246 more)	VERY LOW	CRITICAL
Severe TE	AEs		·									
1	randomised	serious ¹	no serious	serious ²	very	none	3/150	0.7%	RR 3.06 (0.32	14 more per 1000 (from	VERY	CRITICAL

	trials		inconsistency		serious ³		(2%)		to 29.09)	5 fewer to 197 more)	LOW	
ADHD-RS-IV inattention subscale: placebo adjusted LS mean reduction - New Subgroup (Better indicated by lower values)												
1	randomised trials	serious ¹	no serious inconsistency	serious ²	serious ³	none	150	153	-	SMD 0.36 lower (0.59 to 0.13 lower)	VERY LOW	CRITICAL
ADHD-RS-IV: placebo adjusted LS mean reduction (Better indicated by lower values)												
1	randomised trials	serious ¹	no serious inconsistency	serious ²	serious ³	none	150	153	-	SMD 0.337 lower (0.56 to 0.11 lower)	VERY LOW	CRITICAL
ADHD-RS	ADHD-RS-IV hyperactivity/impulsivity subscale: placebo adjusted LS mean reduction - New Subgroup (Better indicated by lower values)											
1	randomised trials	serious ¹	no serious inconsistency	serious ²	serious ³	none	150	153	-	SMD 0.36 lower (0.59 to 0.14 lower)	VERY LOW	CRITICAL

¹ Downgraded by 1 increment if the majority of the evidence was at high risk of bias, and downgraded by 2 increments if the majority of the evidence was at very high risk of bias ² The majority of the evidence included an indirect population (downgrade by one increment) or a very indirect population (downgrade by two increments) ³ Downgraded by 1 increment if the confidence interval crossed 1 MID or by 2 increments if the confidence interval crossed both MIDs.

Table 128: Clinical evidence profile: Guanfacine PM versus placebo for ADHD in children and young people

			Quality asses	sment		No of patients			Quality	Importance		
No of studies	Design	Risk of bias	Inconsistency	Indirectness	Imprecision	Other considerations	Guanfacine PM versus placebo	Control	Relative (95% CI)	Absolute		
CGI-I imp	CGI-I improved or much improved or very much improved											
1	randomised trials		no serious inconsistency	serious ²	serious³	none	105/149 (70.5%)	57.9%	RR 1.22 (1.03 to 1.44)	127 more per 1000 (from 17 more to 255 more)	VERY LOW	CRITICAL
Early disc	Early discontinuation of treatment due to adverse events											
1	randomised trials		no serious inconsistency	serious ²	serious ³	none	6/152 (3.9%)	0.7%	RR 6.04 (0.74 to 49.57)	35 more per 1000 (from 2 fewer to 340 more)	VERY LOW	CRITICAL
Severe TE	Severe TEAEs											
1	randomised	serious ¹	no serious	serious ²	serious ³	none	10/152	0.7%	RR 10.07 (1.3	63 more per 1000 (from	VERY	CRITICAL

	trials		inconsistency				(6.6%)		to 77.67)	2 more to 537 more)	LOW		
ADHD-RS	ADHD-RS-IV inattention subscale: placebo adjusted LS mean reduction - New Subgroup (Better indicated by lower values)												
1	randomised trials	serious ¹	no serious inconsistency	serious ²	serious ³	none	152	153	-	SMD 0.46 lower (0.69 to 0.24 lower)	VERY LOW	CRITICAL	
ADHD-RS	S-IV: placebo a	ndjusted L	.S mean reduction	- New Subgr	oup (Better i	ndicated by lower	values)						
1	randomised trials	serious ¹	no serious inconsistency	serious ²	serious ³	none	152	153	-	SMD 0.40 lower (0.62 to 0.17 lower)	VERY LOW	CRITICAL	
ADHD-RS	S-IV hyperactiv	/ity/impuls	sivity subscale: pl	acebo adjusto	ed LS mean	reduction - New St	ubgroup (Better indi	cated by	lower values			'	
1	randomised trials	serious ¹	no serious inconsistency	serious ²	serious ³	none	152	153	-	SMD 0.40 lower (0.62 to 0.17 lower)	VERY LOW	CRITICAL	

¹ Downgraded by 1 increment if the majority of the evidence was at high risk of bias, and downgraded by 2 increments if the majority of the evidence was at very high risk of bias ² The majority of the evidence included an indirect population (downgrade by one increment) or a very indirect population (downgrade by two increments) ³ Downgraded by 1 increment if the confidence interval crossed 1 MID or by 2 increments if the confidence interval crossed both MIDs

Table 129: Clinical evidence profile: Risperidone versus placebo for ADHD in children and young people

	Quality assessment							ıts		Effect	Quality	
No of studies	Design	Risk of bias	Inconsistency	Indirectness	Imprecision	Other considerations	Risperidone versus placebo	Control	Relative (95% CI)	Absolute	Quality	Importance
ADHD tot	al symptoms	(parent rated	I ADHD-SC4, Seve	erity Score, 0-3, I	nigh is poor) (Be	etter indicated by	lower values)					
1				no serious indirectness	serious ¹	none	66	71	-	MD 0.20 lower (0.4 lower to 0 higher)	⊕⊕⊕O MODERATE	CRITICAL
ADHD tot	al symptoms	(teacher rate	d ADHD-SC4, Sev	erity Score, 0-3,	high is poor) (E	Better indicated by	/ lower values)					
1 randomised trials serious ² no serious no serious indirectness serious ¹ none 38 48 - MD 0.20 lower (0.43 $\oplus \oplus OO$ CF LOW									CRITICAL			
Inattentio	n (parent rate	ed ADHD-SC4	Severity, 0-3, hig	h is poor) (Bette	r indicated by l	ower values)		•				

			•							
1	randomised trials	no serious risk of bias	no serious inconsistency	no serious indirectness	serious ¹	none	66	71	-	MD 0.20 lower (0.42 ⊕⊕⊕O CRITICAL lower to 0.02 higher) MODERATE
Inattenti	on (teacher ra	ted ADHD-S	C4 Severity, 0-3, I	nigh is poor) (Bet	ter indicated by	lower values)				
1	randomised trials	serious ²	no serious inconsistency	no serious indirectness	serious ¹	none	38	48	-	MD 0.20 lower (0.47 lower to 0.07 higher)
Hyperac	tivity (parent r	ated ADHD-	SC4 Severity Sub	score, 0-3, high i	s poor) (Better i	ndicated by lower	values)			
1	randomised trials	no serious risk of bias	no serious inconsistency	no serious indirectness	serious ²	none	66	71	-	MD 0.20 lower (0.44 ⊕⊕⊕⊖ CRITICAL lower to 0.04 higher) MODERATE
Hyperac	tivity (teacher	rated ADHD	-SC4 Severity Su	bscore, 0-3, high	is poor) (Better	indicated by lowe	r values)			
1	randomised trials	serious ²	no serious inconsistency	no serious indirectness	serious ¹	none	38	48	-	MD 0.10 higher (0.14 lower to 0.34 higher) ⊕⊕OO CRITICAL
Impulsiv	rity (parent rate	ed ADHD-SC	4 Severity Subsc	ore, 0-3, high is _l	ooor) (Better inc	licated by lower va	alues)			
1	randomised trials	no serious risk of bias	no serious inconsistency	no serious indirectness	serious ¹	none	66	71	-	MD 0.30 lower (0.57 ⊕⊕⊕⊖ CRITICAL to 0.03 lower) MODERATE
Impulsiv	rity (teacher ra	ted ADHD-S	C4 Severity Subs	core, 0-3, high is	poor) (Better in	dicated by lower v	ralues)			
1	randomised trials	serious ²	no serious inconsistency	no serious indirectness	serious ¹	none	38	48	-	MD 0.20 lower (0.5 lower to 0.1 higher)
Function	n/behaviour (p	arent rated C	DDD DSM-IV, 0-3,	high is poor) (Be	tter indicated b	y lower values)				
1	randomised trials	no serious risk of bias	no serious inconsistency	no serious indirectness	serious ¹	none	66	71	-	MD 0.30 lower (0.54 ⊕⊕⊕O CRITICAL to 0.06 lower) MODERATE
Function	n/behaviour (te	eacher rated	ODD DSM-IV, 0-3	, high is poor) (B	etter indicated I	oy lower values)				
1	randomised trials	serious ²	no serious inconsistency	no serious indirectness	no serious imprecision	none	38	48	-	SMD 0 higher (0.26 ⊕⊕⊕O CRITICAL lower to 0.26 higher) MODERATE
Function	n/behaviour (p	arent rated F	Peer Conflict Scal	e, 0-3, high is po	or) (Better indic	ated by lower valu	es)			
1	randomised trials	no serious risk of bias	no serious inconsistency	no serious indirectness	serious ¹	none	66	71	-	MD 0.30 lower (0.49 ⊕⊕⊕⊖ CRITICAL to 0.11 lower) MODERATE

Attention deficit hyperactivity disorder (update): FINAL Pharmacological treatment

Function	/behaviour (te	acher rated	Peer Conflict Sca	le, 0-3, high is po	oor) (Better indi	cated by lower val	ues)					
1	randomised trials		no serious inconsistency		no serious imprecision	none	38	48	-	MD 0 higher (0.15 lower to 0.15 higher)	⊕⊕⊕O MODERATE	CRITICAL
Function	unction/behaviour (parent rated CD DSM-IV, 0-3, high is poor) (Better indicated by lower values)											
1			no serious inconsistency	no serious indirectness	serious ¹	none	73	77	-	MD 0.10 lower (0.16 to 0.04 lower)	⊕⊕⊕O MODERATE	CRITICAL
Function	n/behaviour (te	acher rated	CD DSM-IV, 0-3, h	igh is poor) (Bet	ter indicated by	/ lower values)						
1	randomised trials		no serious inconsistency	no serious indirectness	very serious ¹	none	30	39	-	MD 0 higher (0.12 lower to 0.12 higher)	⊕000 VERY LOW	CRITICAL

Table 130: Clinical evidence profile: Lisdexamfetamine dimesylate versus placebo for ADHD in children and young people

			Quality as	sessment			No of patients Effect				Quality	Importance
No of studies	Design	Risk of bias	Inconsistency	Indirectness	Imprecision	Other considerations	Lisdexamfetamine dimesylate versus placebo	Control	Relative (95% CI)	Absolute	Quanty	importance
Clinical r	esponse: >/=	30% red	uction in ADHD-l	RS-IV total scor	e and CGI-I of	1 or 2						
1	randomised trials	serious ¹		no serious indirectness	very serious ²	none	15/19 (78.9%)	42.9%	RR 1.84 (0.76 to 4.47)	360 more per 1000 (from 103 fewer to 1000 more)	VERY LOW	CRITICAL
Adverse	events leadir	ng to hos	pitalisation/deatl	n/disability								
1	randomised trials	serious ¹			no serious imprecision	none	0/19 (0%)	0%	not pooled	not pooled	MODERATE	CRITICAL

¹ Downgraded by 1 increment if the majority of the evidence was at high risk of bias, and downgraded by 2 increments if the majority of the evidence was at very high risk of bias ² Downgraded by 1 increment if the confidence interval crossed 1 MID or by 2 increments if the confidence interval crossed both MIDs

¹ Downgraded by 1 increment if the confidence interval crossed 1 MID or by 2 increments if the confidence interval crossed both MIDs ² Downgraded by 1 increment if the majority of the evidence was at high risk of bias, and downgraded by 2 increments if the majority of the evidence was at very high risk of bias

Clinical evidence profile: Clonidine versus placeho for ADHD in children and young people Table 131.

Table 1	31: CIII	nical ev	idence profil	e: Clonidine	versus p	lacebo for AL	HD in childr	en an	d young p	eople		
			Quality asso	essment			No of patie	nts		Effect	Quality	Importance
No of studies	Design	Risk of bias	Inconsistency	Indirectness	Imprecision	Other considerations	Clonidine versus placebo	Control	Relative (95% CI)	Absolute		
ADHD tota	al symptoms (ADHD-RS	6-IV improvement,	high is poor) (Be	etter indicated	d by lower values)						
	randomised trials	very serious ¹	no serious inconsistency	no serious indirectness	serious ²	none	102	95	-	MD 4.20 lower (7.62 to 0.78 lower)	⊕OOO VERY LOW	CRITICAL
Inattentio	n (ADHD-RS-I	V, high is	poor) (Better indic	ated by lower va	ılues)							
		very serious ¹	no serious inconsistency	no serious indirectness	serious ²	none	102	95	-	MD 2.00 lower (3.9 to 0.1 lower)	⊕000 VERY LOW	CRITICAL
Hyperactiv	vity/impulsivit	ty (ADHD-	RS-IV, high is poo	r) (Better indicat	ed by lower v	/alues)						
	randomised trials	very serious ¹	no serious inconsistency	no serious indirectness	serious ²	none	102	95	-	MD 2.10 lower (3.92 to 0.28 lower)	⊕000 VERY LOW	CRITICAL
CGI-I (Bet	ter indicated I	by lower v	ralues)									
	randomised trials	very serious ¹	no serious inconsistency	no serious indirectness	serious ²	none	102	95	-	MD 0.50 lower (0.84 to 0.16 lower)	⊕000 VERY LOW	CRITICAL
Discontin	ued treatment	due to Ti	EAE									
	randomised trials	very serious ¹	no serious inconsistency	no serious indirectness	serious ²	none	1/102 (0.98%)	(3.1%)	RR 0.31 (0.03 to 2.96)	22 fewer per 1000 (from 30 fewer to 61 more)	⊕000 VERY LOW	CRITICAL

¹ Downgraded by 1 increment if the majority of the evidence was at high risk of bias, and downgraded by 2 increments if the majority of the evidence was at very high risk of bias ² Downgraded by 1 increment if the confidence interval crossed 1 MID or by 2 increments if the confidence interval crossed both MIDs

Table '	132: C	linical e	vidence prof	file: Lisdex	amfetami	ne dimesvlat	te versus atomoxet	ine for	· ADHD i	n children an	d youna i	people
			Quality asse				No of patients			Effect	Quality	
No of studies	Design	Risk of bias	Inconsistency	Indirectness	Imprecision	Other considerations	Lisdexamfetamine dimesylate versus atomoxetine	Control	Relative (95% CI) Absolute		Quanty	Importance
ADHD to	tal symptoms	s (investiga	ator rated ADHD-	RS-IV, change	score, 0-54, I	nigh is poor) (Bet	ter indicated by lower valu	ies)				
1		no serious risk of bias	no serious inconsistency	no serious indirectness	serious ¹	none	100	101	-	MD 6.90 lower (10.32 to 3.48 lower)	⊕⊕⊕O MODERATE	CRITICAL
Hyperact	ivity/impulsi	vity (Invest	igator rated, ADI	HD-RS-IV, high	is poor) (Bet	ter indicated by l	ower values)					
1		no serious risk of bias	no serious inconsistency	no serious indirectness	serious ¹	none	100	101	-	SMD 0.63 lower (0.91 to 0.35 lower)	⊕⊕⊕O MODERATE	CRITICAL
Inattentic	on (Investiga	tor rated, A	ADHD-RS-IV, high	n is poor) (Bette	er indicated b	y lower values)						
1	randomised trials	no serious risk of bias	no serious inconsistency	no serious indirectness	serious ¹	none	100	101	-	SMD 0.62 lower (0.91 to 0.34 lower)	⊕⊕⊕O MODERATE	CRITICAL
CGI impr	ovement of a	at least one	category									
1	randomised trials	no serious risk of bias	no serious inconsistency	no serious indirectness	serious ¹	none	90/95 (94.7%)	(86.6%)	(78 more per 1000 (from 0 more to 173 more)	⊕⊕⊕O MODERATE	CRITICAL
Discontir	nued treatme	nt due to a	dverse event									
1		no serious risk of bias	no serious inconsistency	no serious indirectness	very serious ¹	none	8/128 (6.3%)	(7.5%)	RR 0.84 (0.34 to 2.05)	12 fewer per 1000 (from 49 fewer to 78 more)	⊕⊕OO LOW	CRITICAL
Serious 1	ГЕАЕ											
1	randomised trials	no serious risk of bias	no serious inconsistency	no serious indirectness	very serious ¹	none	0/128 (0%)	(0%)	not pooled	not pooled	⊕⊕OO LOW	CRITICAL

Functio	Function/behaviour (Parent rated, WFIRS-P, 0-3, high is poor) (Better indicated by lower values)												
1	randomised trials		no serious inconsistency	no serious indirectness	serious ¹	none	107	113	-	MD 0.08 lower (0.17 lower to 0.01 higher)	⊕⊕⊕O MODERATE	CRITICAL	

¹ Downgraded by 1 increment if the confidence interval crossed 1 MID or by 2 increments if the confidence interval crossed both MIDs

F.2.3 Adults

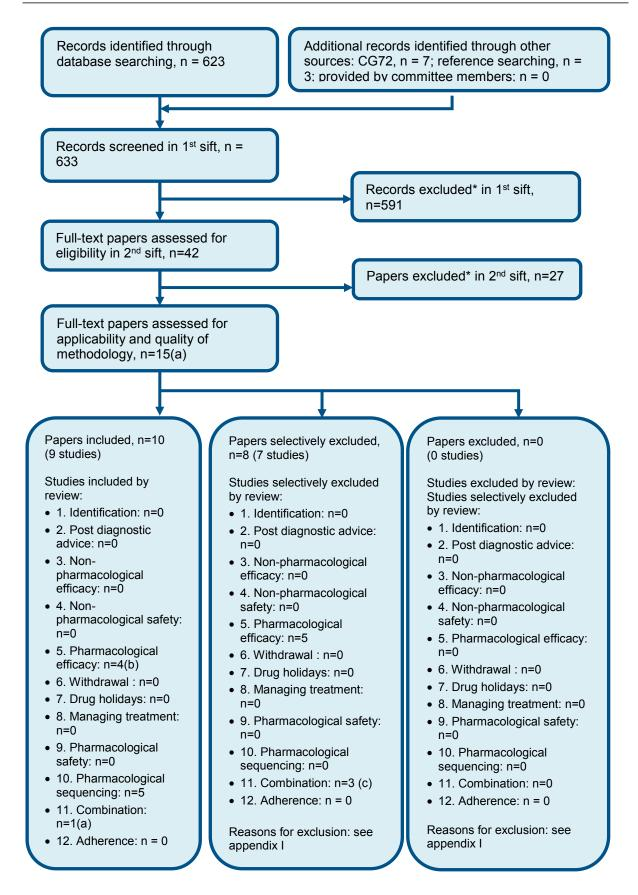
Table 133: Clinical evidence profile: Guanfacine versus placebo in adults with a sub-optimal response to CNS stimulants

	Quality assessment							lo of patients		Effect	Ou alife.	
No of studies	Design	Risk of bias	Inconsistency	Indirectness	Imprecision	Other considerations	Guanfacine	Placebo (while taking amphetamine treatment))	Relative (95% CI)	Absolute	Quality	Importance
ADHD tot	tal symptoms	(ADHD-R	S, 0-54, high is p	oor) (measured	with: Participa	nts returned to stu	udy site for e	valuation of ADHD sym	ptoms; B	etter indicated by h	nigher va	lues)
1	randomised trials	very serious ¹	no serious inconsistency	no serious indirectness ²	very serious ³	none	13	13	-	MD 0.93 higher (5.44 lower to 7.3 higher)	⊕OOO VERY LOW	CRITICAL
CGI-S (ch	nange score,	0-7) (meas	sured with: Partic	ipants returned	to study site fo	or evaluation of A	DHD sympto	ms; Better indicated by	higher va	lues)		
1	randomised trials	very serious ¹		no serious indirectness ²	very serious ³	none	13	13	-	MD 0.15 lower (0.75 lower to 0.45 higher)	⊕OOO VERY LOW	CRITICAL
Adverse	events leadin	g to hosp	italisation/death/	disability								
1			no serious inconsistency		no serious imprecision	none	0/13 (0%)	0/13 (0%)	not pooled	not pooled	⊕⊕OO LOW	CRITICAL

¹ Downgraded by 1 increment if the majority of the evidence was at high risk of bias, and downgraded by 2 increments if the majority of the evidence was at very high risk of bias ² Downgraded by 1 increment if the confidence interval crossed 1 MID or by 2 increments if the confidence interval crossed both MIDs.

² Absolute effect calculated from risk difference

Appendix G: Health economic evidence selection



^{*} Non-relevant population, intervention, comparison, design or setting; non-English language
(a) note that there were 2 original models from the previous guideline (either included or excluded) which is why the numbers add to more

than 15.

(b) Two articles identified were applicable to Q5 and Q10, for the purposes of this diagram it has been included under Q5 only.

this flowchart

Appendix H: Health economic evidence tables

H.1 Pharmacological efficacy

but 3 llines of treatment was found to be cost effective so only these atrategies are the focus of the base case. Patients begin in titration on the first line treatment lasting 1 month. Patients only experience side effects and withdraw in the titration period, and move to the next treatment if they fail to respond during this period. Patients tolerating treatment will continue if they respond. Responders are assumed responsive for the rest of the year.

Perspective: UK NHS Time horizon/Followup: 1 year

up. 1 yeai Troatmont

Treatment effect duration:(a) 1 year

Discounting: Costs: NA

; Outcomes: NA

10. ATX – DEX – IR-MPH – NT

11. ATX – DEX – ER-MPH8 – NT

12. ATX – DEX – ER-MPH12 – NT

13. DEX – IR-MPH – ATX – NT

14. DEX – ER-MPH8 – ATX – NT

15. DEX – ER-MPH12 – ATX – NT

16. DEX – ATX – IR-MPH – NT

17. DEX- ATX - ER-MPH8 - NT

18. DEX- ATX - ER-MPH12 - NT

19. No Treatment

Cost components incorporated:

- Drug costs
- Resource use associated with responders (psychiatrist, paediatrician, and GP consultations, and a blood test).
- Resource use associated non responders (psychiatrist, paediatrician, and GP consultations, blood test, ECG, EEG, allergy test)

different utilities (with ATX being the highest), and a non responder utility to no medication was used for the non responders. The most cost effective intervention below the £20,000 threshold being intervention 10 (£15,448), but intervention 11 has an ICER just above the threshold of £20,173

<u>Co-morbid conditions sensitivity</u> <u>analysis:</u>

Included additional healthcare resource use associated with comorbid conditions of CD and ODD. Strategy 13 remained dominant. If DEX is not suitable as a first line therapy then strategy 7 becomes optimal.

Time horizon sensitivity analysis:

An extrapolation of the base case analysis extends the time horizon to when the cohort reaches age 18. A probability of remission is used over time (13% per year) for patients in all health states. Strategy 7 is the most cost effective.

Resource use sensitivity analysis:

An alternative assumption is used that responders use more resource use than non-responders. Strategy 13 is optimal. Strategy 7 is optimal if DEX is not a suitable first line alternative.

Sensitivity to structural assumption

regarding MPH:

The base case assumed that if a patient failed IR-MPH they would not receive another formulation of MPH. This sensitivity analysis considers a cohort of patients for whom a midday dose of mediciation is included unsuitable, including patients who failed IR-MPH or DEX because of non-response. Compares ER-MPH8, ER-MPH12, and ATX, and no treatment. ER-MPH12 is the most cost effective.

Sensitivity to estimated response rates:

- Using all clinician rated response (CGI-S) strategy 13 is optimal. If DEX is not used first line then strategy 7 is optimal.
- Parent rated response synthesising all response rates (response rates estimated in extended MTC model: response defined on CGI-I, CGI-S, ADHD-RS or SNAP-IV) strategy 13 is optimal. If DEX is not used first line then strategy 7 is optimal

Data sources

Health outcomes: The measure of clinical effectiveness is response rate to treatment, studies using the Clinical Global Impression Improvement subscale (CGI-I) are used in the base case analysis. 6 trials were included that met this criteria, and a mixed treatment comparison was used to bring this data together. 3 of these excluded subjects who were known non-responders to stimulant therapy. (This is contrary to the guideline effectiveness review where studies were excluded that specifically included only known responders or excluded known non responders. However this was not the case for all the studies used for the effectiveness of the King model and therefore as it is a mixed population it has been included). An important assumption in the model is that the treatment effects are independent of the treatments previously received.

Adverse events data: data was inlcuded from 10 trials that measured withdrawal rates. The withdrawal rates were calculated to include all reported wirhdrawal rates regardless of reason, which may overestimate the number of withdrawals from adverse events and sometimes lead to some double counting of non-responders. Withdrawal was also an outcome the mixed treatment comparison was used for.

Quality-of-life weights: In the base case analysis utility values used were from a poster presentation by Coghill 2004. EQ-5D. A mean of 0.837 for

responders, and 0.773 for non responders.

Cost sources: Resource use data was that used in a submission to this Health Technology Assessment (HTA) by Janssen-Cilag, who in turn got their data from a UK study on the management of ADHD in UK children. This data was updated with more up to date costs from NHS reference costs (2003). The average dose for each active medication was taken from the trials used in calculating response rates. Drug prices were obtained from published UK pricing lists (BNF), ER-MPH8 wasn't priced in the UK at the time and the price in the manufacturers' submission to the HTA was used.

Comments

Source of funding: HTA program

Limitations: Based on limited clinical data. Assumed independence of treatments in the sequence. Based on doses from the trials which may not represent doses in practice.

Other: Discounting in secondary extrapolation analysis was 6% for costs and 1.5% for benefits.

Overall applicability: partially applicable(b) Overall quality: potentially serious(c)

Abbreviations: 95% CI: 95% confidence interval; CUA: cost-utility analysis; da: deterministic analysis; EQ-5D: Euroqol 5 dimensions (scale: 0.0 [death] to 1.0 [full health], negative values mean worse than death); ICER: incremental cost-effectiveness ratio; ATX: Atomoxetine; IR-MPH: immediate release methylphenidate; ER-MPH8: extended release methylphenidate with duration of action of 8 hours; ER-MPH12: extended release methylphenidate with duration of action of 12 hours; DEX: dexamfetamine; NT: No treatment; NR: not reported; pa: probabilistic analysis; QALYs: quality-adjusted life years; CD: Conduct disorder; ODD: Oppositional defiant disorder; MTC: Mixed Treatment Comparison; CGI-S: Clinical Global Impression Severity subscale; ADAD-RS: ADHD Rating Scale; SNAP-IV: Swanson, Nolan, and Pelham, Version IV Scale for ADHD.

(a) It is not stated how long the trials were from that the model is based on, however the study says 'it was deemed inappropriate to extend the time horizon beyond the time

- (a) It is not stated how long the trials were from that the model is based on, however the study says 'it was deemed inappropriate to extend the time horizon beyond the time frame covered by the available clinical data'. For studies where the time horizon is longer than the treatment duration, an assumption needs to be made about the continuation of the study effect. For example, does a difference in utility between groups during treatment continue beyond the end of treatment and if so for how long.
- (b) Directly applicable/Partially applicable/Not applicable
- (c) Minor limitations/Potentially serious limitations / Very serious limitations

Study	[Cottrell 2008 ¹⁸⁸]			
Study details	Population & interventions	Costs	Health outcomes	Cost-effectiveness
Economic analysis: CUA (health outcome: QALY) Study design: Probabilistic decision analytic model	Population: Children with ADHD Subgroup 1: Stimulant naïve patients with no history of pharmacotherapy use and no contraindications to stimulants.	Total costs (mean per patient): Subgroup 1 (a): Strategy 1: £125.76 Strategy 2: £534.09 Incremental (2-1): £408.34 (95% CI: NR; p=NR)	QALYs (mean per patient): Subgroup 1 (a): Strategy 1: 0.9040 Strategy 2: 0.9308 Incremental (2-1): 0.0268	ICER (Intervention 2 versus Intervention 1): Subgroup 1 (a): £15,224 per QALY gained (pa) 95% CI: NR Probability strategy 2 cost-effective (£20K/30K threshold): NR
Approach to analysis: Markov model of 1 year	Subgroup 2: stimulant- contraindicated patients	Subgroup 1 (b):	(95% CI: NR; p=NR)	Subgroup 1 (b): £13,241 per QALY gained (pa)

with monthly cycles. Compares treatment algorithms that include atomoxetine with current treatment algorithms. Consists of 18 states: 4 per treatment for the active treatments based on the combinations of whether a patient responds and if they have adverse events. and 2 states for no treatment based only on response or not. Treatment effects for response, adverse events, and relapse derived from various trials and pooled data. 5 subgroups were analysed but 2 met the criteria for this question of no previous medication.

Perspective: UK NHS

Time horizon/Followup: 1 year

Treatment effect duration:(a) 1 year

Discounting: Costs: NA : Outcomes: NA

(naïve) with no history of pharmacotherapy use but are precluded from using stimulants for because of pre-existing conditions.

Cohort settings:

Start age: NR Male: NR

Subgroup 1 (a):

Strategy 1: IR-MPH →IR-DEX→no treatment

Strategy 2:

Atomoxetine →IR-MPH→IR-DEX →no treatment

Subgroup 1 (b): Strategy 1:

XR-MPH→IR-DEX→no treatment

Strategy 2:

Atomoxetine→XR-MPH→ IR-DEX→no treatment

No treatment

Strategy 2:

Atomoxetine → no

Strategy 1: £334.07 Strategy 2: £599.78 Incremental (2-1): £265.71

(95% CI: NR; p=NR)

Subgroup 2:

Strategy 1: £0 Strategy 2: £480.94 Incremental (2-1): £480.94

(95% CI: NR; p=NR)

Currency & cost year:

2004 UK pounds

Cost components incorporated:

Only study drug costs are included.

Subgroup 1 (b):

Strategy 1: 0.9140 Strategy 2: 0.9341 Incremental (2-1): 0.0201

(95% CI: NR; p=NR)

Subgroup 2:

Strategy 1: 0.8800 Strategy 2: 0.9217 Incremental (2-1):

0.0417

(95% CI: NR; p=NR)

95% CI: NR

Probability strategy 2 cost-effective (£20K/30K threshold): NR

Subgroup 2:

£11,523 per QALY gained (pa)

95% CI: NR

Probability strategy 2 cost-effective (£20K/30K threshold): NR

Analysis of uncertainty:

Probabilistic sensitivity analysis stated as being done with 20,000 simulations. However it is unclear if the base case results are probabilistic.

A range of sensitivity analyses were performed (results not reported in paper and assumed these are deterministic) which showed that the utility values are important determinants of the cost effectiveness of atomoxetine. Additional sensitivity analyses on utilities were explored to see how the results of the model are affected when the differences between utility values of the different treatment for each health state were reduced. This was explored in stimulant naïve patients (subgroup 1).

- When differences in the utility values between corresponding health states were reduced to 75% of the value given in the base case, the range of the ICER increased.
- When the difference was decreased to

Subgroup 2: Strategy 1:

treatment

 \bigcirc

25%, the ICER reached a range of £42.000-£62.000.

Data sources

Health outcomes: Treatment effects from the stimulant naïve group are based on a meta-regression of response data from randomised active comparator trials of atomoxetine and methylphenidate (some of these are open label or have been excluded from the clinical review because participants had previously received medication). It is not clear how response has been defined in this analysis. Assumption of parity between stimulants is assumed based on head to head trials of IR-MPH and XR-MPH. Relapse data derived from relapse prevention studies (for all subgroups).

Treatment effects for the stimulant contraindicated (naive) group are based on responder rates from a randomised placebo-controlled trial of atomoxetine in patients with tics or Tourette's syndrome.

Adverse events data: the probability of 'one or more medication related adverse events' were pooled from the safety data of six randomised placebo controlled trials. Assumed parity between all treatments. It is assumed that 'the probability that a medication related adverse event is insomnia' is zero for atomoxetine. Probabilities of discontinuation are assumed the same regardless of treatment. (either from adverse events or lack of efficacy).

Quality-of-life weights: Utility values were from a study that surveyed 83 parents of children with ADHD in the UK using health state descriptions and standard gamble methodology. Et had states describing children treated with stimulants and non-stimulants, and also distinguished between immediate release and extended release methylphenidate. The health state corresponding to 'responder without side effects' for atomoxetine was assigned the highest utility (0.959). Health states corresponding to 'responder without side effects' for XR-MPH and IR-MPH had utility value of 0.930 and 0.913 respectively. Other states in the model that used utilities from the paper are 'responder with side effects', 'non-responder without side effects', for the 3 treatments. For IR-DEX, parity with IR-MPH has been assumed. For the 'no medication' states, the utility from the child's own health state for the unmedicated patients (0.88) was used.

Cost sources: MIMS was used as the source of drug cost (June 2004). Calculation of the daily costs of the stimulants is based on average daily doses taken by patients (source cannot be found online – potentially data from a trial by Eli Lilly)

Comments

Source of funding: Financial support provided by Eli Lilly. Four of the eight authors work for the sponsor.

Limitations: Population quite vague. Does not use EQ-5D and valuations of the states are based on parents not the general public.

Methods sometimes unclear; including if results are probabilistic, if transition probabilities from trials have been extrapolated. Assumptions made about parity where there is no data. No adverse event costs or other resource use costs included. Potential conflict of interest

Other:

Overall applicability: partially applicable(b) Overall quality: potentially serious(c)

Abbreviations: 95% CI: 95% confidence interval; CUA: cost-utility analysis; da: deterministic analysis; EQ-5D: Euroqol 5 dimensions (scale: 0.0 [death] to 1.0 [full health], negative values mean worse than death); ICER: incremental cost-effectiveness ratio; IR-MPH: immediate release methylphenidate, EX-MPH: extended release methylphenidate, IR-DEX: immediate release dexamfetamine NR: not reported; pa: probabilistic analysis; QALYs: quality-adjusted life years

- (d) It is not stated how long the trials were from that the model is based on, however the study says 'it was deemed inappropriate to extend the time horizon beyond the time frame covered by the available clinical data'. For studies where the time horizon is longer than the treatment duration, an assumption needs to be made about the continuation of the study effect. For example, does a difference in utility between groups during treatment continue beyond the end of treatment and if so for how long.
- (e) Directly applicable/Partially applicable/Not applicable
- (f) Minor limitations/Potentially serious limitations / Very serious limitations

Study	[Hong 2009 ³³²]			
Study details	Population & interventions	Costs	Health outcomes	Cost-effectiveness
Economic analysis: CUA (health outcome: QALY) Study design: Probabilistic decision analytic model Approach to analysis: 1 year markov model with monthly cycles. 3 subgroup populations were included, but only 2 had no history of pharmacotherapy use and are included in this question. The model has 14 health states for the stimulant naïve group and 6 health states for the stimulant contraindicated group. For the stimulant naïve subgroup, an algorithm of atomoxetine first line followed by methylphenidate then no treatment is compared to methylphenidate first then atomoxetine then		Total costs (mean per patient): Subgroup 1 (a): Strategy 1: £331 Strategy 2: £946 Incremental (2–1): £615 (95% CI: NR; p=NR) Subgroup 1 (b): Strategy 1: £815 Strategy 2: £1,092 Incremental (2–1): £277 (95% CI: NR; p=NR) Subgroup 2: Strategy 1: £0 Strategy 2: £876 Incremental (2–1): £876 (95% CI: NR; p=NR) Currency & cost year: [2008 Spanish Euros reported here as 2008 UK pounds ^(b))] Cost components incorporated:	QALYs (mean per patient): Subgroup 1 (a): Strategy 1: 0.910 Strategy 2: 0.930 Incremental (2-1): 0.02 (95% CI: NR; p=NR) Subgroup 1 (b): Strategy 1: 0.920 Strategy 2: 0.933 Incremental (2-1): 0.013 (95% CI: NR; p=NR) Subgroup 2: Strategy 1: 0.880 Strategy 2: 0.922 Incremental (2-1): 0.042 (95% CI: NR; p=NR)	ICER (Intervention 2 versus Intervention 1): Subgroup 1 (a): £31,007 per QALY gained (pa) 95% CI: NR Probability strategy 2 cost-effective (£20K/30K threshold): NR Subgroup 1 (b): £21,971 per QALY gained (pa) 95% CI: NR Probability strategy 2 cost-effective (£20K/30K threshold): NR Subgroup 2: £21,079 per QALY gained (pa) 95% CI: NR Probability strategy 2 cost-effective (£20K/30K threshold): NR Probability strategy 2 cost-effective (£20K/30K threshold): NR Analysis of uncertainty: Probabilistic sensitivity analysis stated as being done with 20,000 simulations. However it is unclear if the base case results are probabilistic.
no treatment. For the contraindicated group	Strategy 2:	Only the pharmaceutical cost of treatment was		A range of sensitivity analyses were performed (results not reported in paper

there are no stimulants in the algorithm. Atomoxetine→IR-MPH→no treatment Atomoxetine→IR-MPH→no treatment Subgroup 1 (b) Strategy 1: XR-MPH→Atomoxetine→no treatment effect duration: (a) 1 year Discounting: Costs: NA; Outcomes: NA Atomoxetine→IR-MPH→no treatment Subgroup 1 (b) Strategy 1: XR-MPH→Atomoxetine→no treatment effect duration: (a) 1 year Discounting: Costs: NA; Outcomes: NA Atomoxetine→IR-MPH→no treatment Subgroup 2: Strategy 1: No treatment

Health outcomes: The transition probabilities reflecting the treatment effects of the model were the same as those from the Cottrell paper. It is not clear how response has been defined in this analysis. The adverse events were also from the same sources as the Cottrell paper. Parity sometimes assumed between IR-MPH and XR-MPH.

Quality-of-life weights: The utilities are also the same as those used in the Cottrell paper. 562

Cost sources: unit costs of the drugs were derived from the General Spanish Council of Pharmacists. Resource use on the average dose a day of stimulants was from 'market research'.

Comments

Source of funding: the study was sponsored by Eli Lilly

Limitations: Population guite vague. Does not use EQ-5D and valuations of the states are based on parents not the general public.

Potential conflict of interest. Methods sometimes unclear; including if results are probabilistic, if transition probabilities from trials have been extrapolated. Assumptions made about parity where there is no data. No adverse event costs or other resource use costs included. Could the assumed independence of drugs regardless of line of therapy alter the results?

Other: The model in this paper is an update of the model from the Cottrell paper. However the interventions are not the same (switching medications and not just atomoxetine vs sequence with no atomoxetine), there are less subgroups being considered also, therefore it was more appropriate to report it as a separate study.

Overall applicability: Partially applicable(c) Overall quality: potentially serious(d) Abbreviations: 95% CI: 95% confidence interval; CUA: cost-utility analysis; da: deterministic analysis; EQ-5D: Euroqol 5 dimensions (scale: 0.0 [death] to 1.0 [full health], negative values mean worse than death); ICER: incremental cost-effectiveness ratio; IR-MPH: immediate release methylphenidate, EX-MPH: extended release methylphenidate, IR-DEX: immediate release dexamfetamine NR: not reported; pa: probabilistic analysis; QALYs: quality-adjusted life years

- a) It is not stated how long the trials were from that the model is based on, however the study says 'it was deemed inappropriate to extend the time horizon beyond the time frame covered by the available clinical data'. For studies where the time horizon is longer than the treatment duration, an assumption needs to be made about the continuation of the study effect. For example, does a difference in utility between groups during treatment continue beyond the end of treatment and if so for how long.
- b) Converted using 2008 purchasing power parities⁴⁸⁷. The cost year is not mentioned in the paper and so 2008 was assumed based on when the paper was submitted for publication.
- c) Directly applicable / Partially applicable / Not applicable
- d) Minor limitations / Potentially serious limitations / Very serious limitations

Study	[Zimovetz 2016 ⁷¹⁵]				
Study details	Population & interventions	Costs	Health outcomes	Cost-effectiveness	
Economic analysis: CUA (health outcome: QALYs) Study design: Decision analytic model Approach to analysis: Decision tree model with a 1 year time horizon comparing lisdexamfetamine with ER methylphenidate and atomoxetine in adults. People can either tolerate or not tolerate the drug and then those who tolerate are responders or non- responders. An NMA	Population: Adults with ADHD Cohort settings: Start age: NR Male: NR Intervention 1: Methylphenidate ER (MPH-ER) Intervention 2: Atomoxetine (ATX) Intervention 3: Lisdexamfetamine (LDX) (average doses not specified and taken from a weighted average of the NMA informing the	Total costs (mean per patient): Intervention 1: £3387 Intervention 2: £3573 Intervention 3: £3378* Incremental (3-1): - £9 (95% CI: NR; p=NR) Incremental (3-2): - £195 (95% CI: NR; p=NR) Currency & cost year: 2015 UK pounds Cost components incorporated: Drug costs, other healthcare resource use such as; appointments with clinicians	QALYs (mean per patient): Intervention 1: 0.718 Intervention 2: 0.714 Intervention 3: 0.724* Incremental (3–1): 0.005 (95% CI: NR; p=NR) Incremental (3–2): 0.009 (95% CI: NR; p=NR)	ICER (Intervention 3 versus Intervention 1): Intervention 3 dominant (pa) 95% CI: NR Probability Intervention 3 cost-effective (£20K): 61% ICER (Intervention 3 versus Intervention 2): Intervention 3 dominant (pa) 95% CI: NR Probability Intervention 3 cost-effective (£20K): 80% Analysis of uncertainty: For the PSA 5000 simulations were performed. Additional sensitivity analyses were conducted on the following parameters; Efficacy; taking the upper and lower intervals of the relative risks of effect. Discontinuation rates; upper and lower bounds based on +/- 1 SD. Utilities; a different source was used which	

informs treatment
effect and
discontinuation risks
Costs also include
resource use
associated with
response and non-
response.
Perspective: UK
NHS
Time
horizon/Follow-up:
1 year
Treatment effect

duration:(a) 1 year

Discounting: Costs:

NA; Outcomes: NA

treatment effect)

(psychiatrists, psychologists, nurses, GP's), measuring blood pressure and weight and having ECG, EEG and allergy test.

*Note that these are the probabilistic results, and as LDX vs MPH-ER and LDX vs ATX was run as two separate analyses the cost and QALY for LDX is the average of the LDX arm in each analysis.

- had a higher response utility but the same non-response utility.
- Resource use; cost of responders increased by one more visit to a GP and psychiatrist.
- Time horizon; extended to 5 years with all assumptions the same
- Drug costing; applied drug costs to 'real world drug utilisation' from IMS.
- Length of titration period; length of titration for ATX extended to 84 days

In the MPH-ER comparison, results were sensitive to the discontinuation rates (when these were at the lower bound LDX had an ICER of £43,525). LDX was also sensitive to resource use and drug costs assumptions but was still cost effective. LDX was still dominant vs ATX in all sensitivity analyses.

Scenario analyses;

 Time horizon extended to 5 years and nonresponder annual resource adjusted to reflect lower frequency of follow up expected in the longer term based on possible decline over time of ADHD symptoms (decreased by one visit to psychologist and GP). This was once with base case utilities and once with SA utilities.

This scenario with the base case utilities meant LDX was no longer dominant against MPH-ER (ICER: £477), similar for when the SA utilities were used. LDX vs ATX was still dominant.

 Patients who discontinue are assumed to have same utility during titration period as responders and then the same as nonresponders.

Results were very similar to the base case.

 An analysis comparing LDX to MPH-IR, assuming same efficacy and titration dose as MPH-ER but different cost and maintenance dose.

ICER of LDX vs MPH-IR: £19,362.

Data sources

Health outcomes: Treatment effect derived from an NMA. This included studies that had outcomes of CGI-I, ADHD-RS IV, and discontinuation. ADHD-RS-IV scores were imputed onto CGI-I using quadratic regression for ATX studies as these had n CGI-I outcomes. Overall 21 studies were included in the NMA. Not clear which ones for which outcomes (as some are just used in sensitivity analyses), but 10 of the 21 are included in the guideline pharmacological effectiveness review, and therefore if not all are used in the core analysis then it is likely a higher proportion are also included in the guideline review. Relative risks reported from the NMA are 2.14 for LDX, 1.65 for ATX, and 1.84 for MPH-ER. Relative risks for discontinuation are 3.21 for LDX, 2.67 for ATX, and 2.76 for MPH-ER. The average mean final dose calculated in LDX arms ranged from 51.38 mg/day to 51.50 mg/day. The average dose for ATX ranged from 80.00 mg/day to 87.67 mg/day. The average dose for MPH-ER ranged from 36.88 mg/day to 58.95 mg/day. These average doses were consistent with the recommended doses of these drugs for adults.

Patients begin titration which lasts 28 days. Patients who experience intolerable side effects discontinue treatment in the middle of the titration period and remain on no treatment for the rest of the model. For these patients utilities and costs during the titration period are represented by a 50/50 mix of the responder and non-responder utility values and non-drug costs. Non responder costs and utilities are applied for the rest of the model. (The paper states that 'those who discontinue, the same as non-responders are assumed to receive behavioural therapy' – this isn't actually something that is in the model). At the end of the titration period, non-responding patients discontinue treatment and are assigned the costs and utilities of a non-responder for the titration period and the whole model time horizon. Patients who respond to treatment at the end of the titration period remain on treatment and responding for the rest of the model.

Quality-of-life weights: EQ-5D UK tariff, collected using a web based survey by Mitsi 2010. Utilities of 0.76 for responders and 0.68 for non-responders. **Cost sources:** Resource use of healthcare resources for responders and non-responders is derived from a survey the authors undertook with 60 psychiatrists (survey reported in supplementary material). However it is not clear how the answers to these questions are being translated into the resource use reported in table 3 in the paper. Non-drug costs translated to £115.84 per month for a responder and £337.82 for each non-responder. Cost sources are the PSSRU 2015 (and 2013 for psychologist but inflated to 2015 in the paper), NHS reference costs 2014-15, and the BNF.

Comments

Source of funding: Funded by Shire (manufacturer of Elvanse – a brand of LDX) **Limitations:** Are interventions appropriate for an adult population compared in the same line of treatment? Potential conflict of interest. No additional treatment assumed following non response/discontinuation. NMA methods a combination of dichotomous outcomes and continuous transformed to dichotomous. Some studies in their NMA we haven't included in our review. Methods sometimes unclear; resource use estimates. No adverse event costs included. The fact that there is a potential conflict of interest and the authors undertook both their own NMA as well and because particularly the results of the MPH and LDX comparators are so close together then it is likely that small changes could change the results, and so for that reason the study has been rated as having very serious limitations. **Other:**

Overall applicability: Directly applicable^(b) Overall quality: Potentially serious limitations^(c)

Abbreviations: 95% CI: 95% confidence interval; CUA: cost-utility analysis; EQ-5D: Euroqol 5 dimensions (scale: 0.0 [death] to 1.0 [full health], negative values mean worse than death); ICER: incremental cost-effectiveness ratio; NR: not reported; QALYs: quality-adjusted life years

- a) For studies where the time horizon is longer than the treatment duration, an assumption needs to be made about the continuation of the study effect. For example, does a difference in utility between groups during treatment continue beyond the end of treatment and if so for how long.
- b) Directly applicable / Partially applicable / Not applicable
- c) Minor limitations / Potentially serious limitations / Very serious limitations

H.2 Pharmacological sequencing

Study	[Cottrell 2008 ¹⁸⁸]				
Study details	Population & interventions	Costs	Health outcomes	Cost-effectiveness	
Economic analysis: CUA (health outcome: QALY) Study design: Probabilistic decision analytic model Approach to analysis: Markov model of 1 year with monthly cycles. Compares treatment algorithms that include atomoxetine with current treatment algorithms. Consists of 18 states; 4 per treatment for the active treatments based on the combinations of whether a patient responds and if they have adverse events, and 2 states for no treatment based only on response or not. Treatment effects for response, adverse	Population: Children with ADHD Subgroup 1: Stimulant failed patients; previously used methylphenidate but it was intolerable or ineffective. Subgroup 2: stimulant- averse (exposed) patients; have responded successfully to stimulants but would like to stop if other medication was available. Subgroup 3: stimulant contraindicated (exposed) patients; have previously been treated with stimulants but are now precluded from using them. Cohort settings: Start age: NR Male: NR	Total costs (mean per patient): Subgroup 1: Intervention 1: £39.48 Intervention 2: £488.26 Incremental (2-1): £448.78 (95% CI: NR; p=NR) Subgroup 2 (a): Intervention 1: £119.27 Intervention 2: £493.05 Incremental (2-1): £373.79 (95% CI: NR; p=NR) Subgroup 2 (b): Intervention 1: £312.23 Intervention 2: £568.96 Incremental (2-1): £256.3 (95% CI: NR; p=NR) Subgroup 3: Intervention 1: £0	QALYs (mean per patient): Subgroup 1: Intervention 1: 0.8967 Intervention 2: 0.9268 Incremental (2-1): 0.03 (95% CI: NR; p=NR) Subgroup 2 (a): Intervention 1: 0.9028 Intervention 2: 0.9263 Incremental (2-1): 0.0235 (95% CI: NR; p=NR) Subgroup 2 (b): Intervention 1: 0.9120 Intervention 2: 0.9301 Incremental (2-1): 0.0181 (95% CI: NR; p=NR) Subgroup 3: Intervention 1: 0.88 Intervention 2: 0.9120	ICER (Intervention 2 versus Intervention 1): Subgroup 1: £14,945 per QALY gained (pa) 95% CI: NR Probability Intervention 2 cost-effective (£20K/30K threshold): NR Subgroup 2 (a): £15,878 per QALY gained (pa) 95% CI: NR Probability Intervention 2 cost-effective (£20K/30K threshold): NR Subgroup 2 (b): £14,169 per QALY gained (pa) 95% CI: NR Probability Intervention 2 cost-effective (£20K/30K threshold): NR Subgroup 3: £12,370 per QALY gained (pa) 95% CI: NR Probability Intervention 2 cost-effective (£20K/30K threshold): NR	

Study	[Cottrell 2008 ¹⁸⁸]			
events, and relapse derived from various trials and pooled data. 5 subgroups were analysed but 3 met the criteria for this question of failing, being averse, or contraindicated to certain medications. Perspective: UK NHS Time horizon/Follow-up: 1 year Treatment effect duration:(a) 1 year Discounting: Costs: NA; Outcomes: NA	Subgroup 1: Intervention 1: IR-DEX→no treatment Intervention 2: Atomoxetine →IR-DEX →no treatment Subgroup 2 (a): Intervention 1: IR-MPH→IR-DEX→no treatment Intervention 2: Atomoxetine→IR-MPH→ IR-DEX→no treatment Subgroup 2 (b): Intervention 1: XR-MPH→IR-DEX→no treatment Intervention 2: Atomoxetine→XR-MPH→ IR-DEX→no treatment Subgroup 3: Intervention 1: No treatment Intervention 2: Atomoxetine→ xR-MPH→ IR-DEX→no treatment Subgroup 3: Intervention 1: No treatment Intervention 2: Atomoxetine→ no treatment	Intervention 2: £395.98 Incremental (2-1): £395.98 (95% CI: NR; p=NR) Currency & cost year: 2004 UK pounds Cost components incorporated: Only study drug costs are included.	Incremental (2–1): 0.0320 (95% CI: NR; p=NR)	Analysis of uncertainty: Probabilistic sensitivity analysis stated as being done with 20,000 simulations. However it is unclear if the base case results are probabilistic. A range of sensitivity analyses were performed (results not reported in paper and assumed these are deterministic) which showed that the utility values are important determinants of the cost effectiveness of atomoxetine.

Data sources

Health outcomes: Treatment effects from the stimulant failed group (not contraindicated i.e. Subgroup 1 above) are based on responder rates in a crossover trial of IR-MPH and IR-DEX (Efron 1997) (It is assumed that this response probability being used would be that of proportion of people who

Study [Cottrell 2008¹⁸⁸]

failed on MPH but then responded to DEX). Parity is assumed for atomoxetine and DEX for those who failed MPH. Probability of response for no medication is derived from factoring down the rate of DEX responders in MPH failed patients by applying the relative risk of response for placebo vs ATX for stimulant naïve patients derived from the meta-regression analysis (that was used for the treatment effect in the stimulant naïve patients – which was a subgroup of this paper presented in the general pharmacological effectiveness review).

Treatment effect for the stimulant averse (exposed) patients were based on a meta-regression analysis. The meta-regression analysis sub-grouped patients by patient stimulant history so the response rates for the stimulant exposed group is used here. Assumptions of parity are used between MPH types. Parity is also assumed for ATX and DEX as above. No medication response is the same as for the above subgroup. Treatment effects for the stimulant contraindicated (exposed) group are based on responder rates from a randomised placebo-controlled trial of atomoxetine in patients with tics or Tourette's syndrome.

Adverse events data: the probability of 'one or more medication related adverse events' were pooled from the safety data of six randomised placebo controlled trials. Assumed parity between all treatments. It is assumed that 'the probability that a medication related adverse event is insomnia' is zero for atomoxetine. Probabilities of discontinuation are assumed the same regardless of treatment. (either from adverse events or lack of efficacy).

Quality-of-life weights: Utility values were from a study that surveyed 83 parents of children with ADHD in the UK using health state descriptions and standard gamble methodology⁵⁶². It had states describing children treated with stimulants and non-stimulants, and also distinguished between immediate release and extended release methylphenidate. The health state corresponding to 'responder without side effects' for atomoxetine was assigned the highest utility (0.959). Health states corresponding to 'responder without side effects' for XR-MPH and IR-MPH had utility value of 0.930 and 0.913 respectively. Other states in the model that used utilities from the paper are 'responder with side effects', 'non-responder without side effects', for the 3 treatments. For IR-DEX, parity with IR-MPH has been assumed. For the 'no medication' states, the utility from the child's own health state for the unmedicated patients (0.88) was used.

Cost sources: MIMS was used as the source of drug cost (June 2004). Calculation of the daily costs of the stimulants is based on average daily doses taken by patients (source cannot be found online – potentially data from a trial by Eli Lilly)

Comments

Source of funding: Financial support provided by Eli Lilly. Four of the eight authors work for the sponsor. **Limitations:** Population quite vague. Does not use EQ-5D and valuations of the states are based on parents not the general public.

Methods sometimes unclear; including if results are probabilistic, if transition probabilities from trials have been extrapolated. Assumptions made about parity where there is no data. No adverse event costs or other resource use costs included. Potential conflict of interest. **Other:**

Overall applicability: partially applicable^(b) Overall quality: potentially serious limitations^(c)

Abbreviations: 95% CI: 95% confidence interval; CUA: cost-utility analysis; da: deterministic analysis; EQ-5D: Euroqol 5 dimensions (scale: 0.0 [death] to 1.0 [full health], negative values mean worse than death); ICER: incremental cost-effectiveness ratio; IR-MPH: immediate release methylphenidate, EX-MPH: extended release methylphenidate, IR-DEX: immediate release dexamfetamine NR: not reported; pa: probabilistic analysis; QALYs; quality-adjusted life years

- (g) It is not stated how long the trials were from that the model is based on, however the study says 'it was deemed inappropriate to extend the time horizon beyond the time frame covered by the available clinical data'. For studies where the time horizon is longer than the treatment duration, an assumption needs to be made about the continuation of the study effect. For example, does a difference in utility between groups during treatment continue beyond the end of treatment and if so for how long.
- (h) Directly applicable / Partially applicable / Not applicable
- $(i) \quad \textit{Minor limitations / Potentially serious limitations / Very serious limitations}$

Study	[Hong 2009 ³³²]			
Study details	Population & interventions	Costs	Health outcomes	Cost-effectiveness
Economic analysis: CUA (health outcome: QALY) Study design: Probabilistic decision analytic model Approach to analysis: 1 year markov model with monthly cycles. 3 subgroup populations were included, but only 1 had previously tried stimulant and is included in this question. The model has 6 health states for the stimulant failed group. Perspective: Spanish national health service Time horizon/Follow- up: 1 year Treatment effect duration:(a) 1 year Discounting: Costs: NA ; Outcomes: NA	Population: Children with ADHD The study has 3 subgroups but only one fits into this question as having a population that have previously tried stimulants and failed due to lack of efficacy or intolerable side effects (the other 2 have been included in the other pharmacological effectiveness review). Cohort settings: Start age: NR Male: NR Intervention 1: No treatment Intervention 2: Atomoxetine	Total costs (mean per patient): Intervention 1: £0 Intervention 2: £831 Incremental (2-1): £831 (95% CI: NR; p=NR) Currency & cost year: [2008 Spanish Euros reported here as 2008 UK pounds(b))] Cost components incorporated: Only the pharmaceutical cost of treatment was included	QALYs (mean per patient): Intervention 1: 0.880 Intervention 2: 0.919 Incremental (2-1): 0.039 (95% CI: NR; p=NR)	ICER (Intervention 2 versus Intervention 1): £21,528 per QALY gained (pa) 95% CI: NR Probability Intervention 2 cost-effective (£20K/30K threshold): NR Analysis of uncertainty: Probabilistic sensitivity analysis stated as being done with 20,000 simulations. However it is unclear if the base case results are probabilistic. A range of sensitivity analyses were performed (results not reported in paper and assumed these are deterministic) which showed that the utility values are important determinants of the cost effectiveness of atomoxetine.

Data sources

Health outcomes: The transition probabilities reflecting the treatment effects for the stimulant failed group were derived from responder rates in patients treated with ATX after a failure of an initial 6 week treatment with XR-MPH in a randomised crossover study of MPH and ATX (Newcorn 2008⁴⁷⁶). A probability of response on no medication in this population was derived by applying the relative risk of response for placebo versus ATX drawn from a meta-regression analysis (Bae 2004).

Study [Hong 2009³³²]

Quality-of-life weights: The utilities are also the same as those used in the Cottrell paper.

Cost sources: unit costs of the drugs were derived from the General Spanish Council of Pharmacists. Resource use on the average dose a day of stimulants was from 'market research'.

Comments

Source of funding: the study was sponsored by Eli Lilly. **Limitations:** non UK. Population quite vague. Does not use EQ-5D and valuations of the states are based on parents not the general public. Potential conflict of interest. Methods sometimes unclear; including if results are probabilistic, if transition probabilities from trials have been extrapolated. Assumptions made about parity where there is no data. No adverse event costs or other resource use costs included. Treatment effect source not included in clinical review – was excluded because it excluded patients who had previously not responded to the treatments. This may lead to an overestimation of the treatment effect of patients recruited in a trial if they have a history of responding, but there were also drug naïve patients included in the trial and as it was not the entire trial population that were previous responders a judgement was made to include this economic evaluation. **Other:** The model in this paper is an update of the model from the Cottrell paper. However the interventions are not the same (switching medications and not just atomoxetine vs sequence with no atomoxetine), there are less subgroups being considered also, therefore it was more appropriate to report it as a separate study.

Overall applicability: Partially applicable^(c) Overall quality: potentially serious limitations^(d)

Abbreviations: 95% CI: 95% confidence interval; CUA: cost-utility analysis; da: deterministic analysis; EQ-5D: Euroqol 5 dimensions (scale: 0.0 [death] to 1.0 [full health], negative values mean worse than death); ICER: incremental cost-effectiveness ratio; IR-MPH: immediate release methylphenidate, EX-MPH: extended release methylphenidate, IR-DEX: immediate release dexamfetamine NR: not reported; pa: probabilistic analysis; QALYs: quality-adjusted life years

- e) It is not stated how long the trials were from that the model is based on, however the study says 'it was deemed inappropriate to extend the time horizon beyond the time frame covered by the available clinical data'. For studies where the time horizon is longer than the treatment duration, an assumption needs to be made about the continuation of the study effect. For example, does a difference in utility between groups during treatment continue beyond the end of treatment and if so for how long.
- f) Converted using 2008 purchasing power parities.⁴⁸⁷ The cost year is not mentioned in the paper and so 2008 was assumed based on when the paper was submitted for publication.
- g) Directly applicable / Partially applicable / Not applicable
- h) Minor limitations / Potentially serious limitations / Very serious limitations

Study	[Faber 2008 ²²¹]			
Study details	Population & interventions	Costs	Health outcomes	Cost-effectiveness
Economic analysis: CUA (health outcome: QALYs) Study design: deterministic decision analytic model Approach to analysis:	Population: In primary phase: Children and young people who show sub optimal symptom control with IR MPH (assumed 42% of youths starting	Total costs (mean per patient): Intervention 1: £7,095 Intervention 2: £8,416 Incremental (2-1): £1,321	QALYs (mean per patient): Intervention 1: 7.66 Intervention 2: 7.79 Incremental (2-1): 0.13 (95% CI: NR; p=NR)	ICER (Intervention 2 versus Intervention 1): £10,161 per QALY gained (pa) 95% CI: NR Probability Intervention 2 cost-effective (£20K/30K threshold): NR

Study

Markov model with a 10 vear time horizon and cycles of one day. The markov model is preceded by a 2 month primary phase. Patients going into the primary phase are youths with sub optimal symptom control from methylphenidate immediate release, but from this group only those who are responding to immediate release methylphenidate but the treatment is suboptimal due to inefficient exposure because of the multiple daily administration required go into the markov phase. Staying on IR MPH is then compared to optimal response with OROS MPH. There are 4 states in each arm (not the same for both arms).

Perspective: Dutch Societal perspective Time horizon: 10 years

Treatment effect duration: (a) 10 years Discounting: Costs: 4%;

Outcomes: 4%

Data sources

[Faber 2008²²¹]

treatment with IR MPH)
Markov phase: children
and young people
responding sub optimally
to IR MPH because of
inappropriate intake.
(assumed 83% of the
42% above)

Cohort settings:

Start age: age of 8 Male: NR

Intervention 1:

Immediate release methylphenidate (IR MPH)

Intervention 2:

Osmotic release methylphenidate (OROS MPH) (95% CI: NR; p=NR)

Currency & cost year:

[2005 Dutch Euros (presented here as 2005 UK pounds^(b))]

Cost components incorporated:

Medication costs
Consultation costs (with GP's, specialists, and crisis contact)
Other intervention costs (e.g. psycho education, parent training, behaviour therapy, teacher training. Special education is also included here but these costs have been subtracted from the cost effectiveness in this table.

Special education costs were subtracted from the total costs shown in this table.

Analysis of uncertainty:

A series of univariate sensitivity analyses were performed on most of the model parameters. This involved varying base case values +/-25%. In addition a 'worst case scenario' ICER was derived combining all variation of the base case ICER. A best case ICER was also derived. The parameters that affected the ICER the most were resource use in the optimal and suboptimal states, and the probability of stopping treatment. the cost of OROS methylphenidate also had a big impact on the ICER.

A worst case ICER was around £30,000, and the best case scenario was the OROS pathway being dominant.

0

Study

[Faber 2008²²¹]

Health outcomes: the 4 health states for the IR MPH pathway include; suboptimal response, optimal response, treatment stopped, and functional remission. The OROS pathway included 4 health states of; optimal response, non-compliance, treatment stopped, and functional remission. An expert panel of 5 clinicians (3 paediatricians and 2 child psychiatrists) were used to derive information on resource use, proportions of people responding/not responding, mean doses, frequency of consultations.

The expert panel estimated that 19.3% of youths in the suboptimal response state might become optimal responders in the first year of treatment (or 0.053% per day) it was assumed that this would decline linearly to 0% after 10 years follow up. The probability of youths using OROS MPH being non-compliant for 1 day was derived from a RCT (at the end of 8 weeks 56% missed at least one dose with a total number of missed doses of 1.9, so based on these figures a probability of non-compliance to OROS of 0.019 per day was derived. Duration of stimulant use was estimated from the pharmacy dispensing database which includes most patients' records; duration of stimulant use was estimated for all users aged 5-9 in 2000-2002 for those who had not received a prescription for stimulants for more than 180 days, using Kaplan Meier survival estimates. A discontinuation hazard was found of 0.0003 per day for the first 180 days followed by a hazard of 0.0002 per day (this was the same for IR and OROS in the base case). The probability of functional remission of ADHD per day was derived from a study (Biederman 2000) which found functional remission (loss of partial diagnostic status plus functional recovery) was 10% in the oldest age group and so 10% functional remissions over 12 years was assumed which implies a probability of 0.00002 per day. This was assumed to be constant over time.

Quality-of-life weights: utilities were from a UK study by Secnick 2005⁵⁶², using parents of children with ADHD using the standard gamble method to elicit preferences. Health states differentiated between types of stimulants like immediate or modified release. Utilities included were as follows; IR MPH responder (0.913), OROS MPH responder (0.93), non-responder on no medication (0.899), suboptimal state (0.901), remission (1), non-compliance (0.899).

Cost sources: note that medication costs during the primary phase were recorded in the model. Mean daily doses assumed for ages 8 and 18 by the panel of experts, and this was increased linearly over the 10 year period. The OROS dose was assumed as being 20% higher than the IR MPH as stated in the prescribing info. For youths in the optimal response state a pharmacy fee of €6.10 per 3 months was included. For suboptimal response states the pharmacy is assumed to be every 4 months. No medication costs were incurred in non-compliance, treatment stopped, and remission states. Assumed costs of non-pharmacological interventions were incurred in years 1 and 6 of treatments. Medication costs were from the health care insurance board. Most other intervention costs (such as non-pharmacological therapies, special education, outpatient treatment) were from other national sources. Estimates of other resource use such as number of consultations per year were from the panel of experts. The treatment stopped state had the highest number of consultations.

The cost components of the total cost are presented separately, so the special education costs can be subtracted as these will not be healthcare costs.

Comments

Source of funding: Janssen Cilag (makers of Concerta). **Limitations:** Non UK, uses different but similar discount rates, does not use EQ-5D and utilities not from the public. Potential conflict of interest. A lot of assumptions/inputs from a panel of experts and limited data. **Other:** the ICER has been calculated by the health economist as the special education costs were subtracted, then the currency converted. So the difference has been calculated post currency conversion and divided by the incremental QALY gain.

Overall applicability: partially applicable^(c) Overall quality: potentially serious limitations^(d)

Abbreviations: CCA: cost-consequence analysis; CEA: cost-effectiveness analysis; 95% CI: 95% confidence interval; CUA: cost-utility analysis; da: deterministic analysis; ICER: incremental cost-effectiveness ratio; NR: not reported; pa: probabilistic analysis; QALYs: quality-adjusted life years; IR MPH: immediate release methylphenidate, OROS MPH: osmotic controlled release methylphenidate

- (a) For studies where the time horizon is longer than the treatment duration, an assumption needs to be made about the continuation of the study effect. For example, does a difference in utility between groups during treatment continue beyond the end of treatment and if so for how long.
- (b) Converted using 2005 purchasing power parities⁴⁸⁷
- (c) Directly applicable / Partially applicable / Not applicable
- (d) Minor limitations / Potentially serious limitations / Very serious limitations

Pink highlighted text in the next two evidence tables indicate how those studies differ from the Faber study, which they are an adaptation of.

Study	[Van der Schans 2015 ⁶⁴⁴]				
Study details	Population & interventions	Costs	Health outcomes	Cost-effectiveness	
Economic analysis: CUA (health outcome: QALYs) Study design: probabilistic decision model Approach to analysis: Markov model with a 10 year time horizon and cycles of one day. The markov model is preceded by a 2 month primary phase. This 2 month phase was considered the time interval that a patient was identified as a true non-responder or as a potential suboptimal responder but with compliance being the problem. This group of potential responders then went on to be in the markov. Staying on IR MPH	Population: In primary phase: Children and young people who show sub optimal symptom control with IR MPH (assumed 42% of youths starting treatment with IR MPH) Markov phase: children and young people responding sub optimally to IR MPH because of inappropriate intake. (assumed 83% of the 42% above) Cohort settings: Start age: age of 8 Male: NR Intervention 1: Immediate release	Total costs (mean per patient): Intervention 1: £8,862 Intervention 2: £9,459 Intervention 3: £8,413 Incremental (2-1): £597 (95% CI: NA; p=NA) Incremental (3-1): -£449 (95% CI: NA; p=NA) Currency & cost year: [2013 Dutch Euros (presented here as 2013 UK pounds(b))] Cost components incorporated: Medication costs Consultation costs (with GP's, specialists, and	QALYs (mean per patient): Intervention 1: 6.855 Intervention 2: 7.173 Intervention 3: 7.173 Incremental (2-1): 0.318 (95% CI: 0.053, 1.285; p=NR) Incremental (3-1): 0.318 (95% CI: 0.061, 1.313; p=NR)	ICER (Intervention 2 versus Intervention 1): £1,879.37 per QALY gained (da) 95% CI: NA Probability Intervention 2 cost-effective (£20K/30K threshold): NA ICER (Intervention 3 versus Intervention 1): Intervention 3 is dominant 95% CI: NA Probability Intervention 3 cost-effective (£20K/30K threshold): NA (note that the probabilities of being cost effective and confidence intervals around the ICERS are not applicable here because the ICER reported in the paper is not the one reported here as some non-health costs have been deducted here)	

0

Study

is then compared to switching to modified release versions; OROS MPH, or Medikinet CR/Equasym XL (these two interventions were grouped together). There are 4 states in each arm (the same for both arms).

Perspective: Dutch Societal perspective Time horizon: 10 years Treatment effect duration: (a) 10 years Discounting: Costs: 4%;

[Van der Schans 2015⁶⁴⁴]

methylphenidate (IR MPH)

Intervention 2: Extended release methylphenidate: Osmotic release methylphenidate

Intervention 3: Extended release methylphenidate: Medikinet CR/Equasym XL

(OROS MPH)

crisis contact)

Other intervention costs (e.g. psycho education, parent training, behaviour therapy, teacher training. Indirect costs; direct healthcare costs of mother and productivity losses.

Special education costs and indirect costs have been subtracted from the cost effectiveness in this table. (had indirect costs been reported separately as costs to the mother and productivity losses, then only productivity losses would have been excluded)

Analysis of uncertainty:

A series of univariate sensitivity analyses were performed on most of the model parameters. This involved varying base case values +/-25%. In addition a multivariate sensitivity analysis was performed where the worst case parameter values were analysed.

The parameter most likely to alter the results was the percentage of patients benefitting from switching from IR MPH to one of the extended release versions.

Data sources

Outcomes: 1.5%

Health outcomes: The 4 health states were; suboptimal responder, optimal responder, discontinuing treatment, and natural remission. An expert panel of 5 clinicians (3 paediatricians and 2 child psychiatrists) were used to derive information on resource use, proportions of people responding/not responding, mean doses, frequency of consultations. It was assumed by switching to a modified release version, 83.6% would become an optimal responder (Gau et al). In the Faber model 100% were assumed to become optimal responders. There was no transition from optimal to suboptimal response in the IR MPH arm. A new addition in this model is the probability of restarting treatment (defined as a gap of 6 months or more between prescriptions). The restarting rate was assumed at 11% the first year after stopping, 4% in the second, in the third and fourth an increase of 3% was modelled until a max of 18% was reached. There was no likelihood of restarting in the last six years of the model. All other transition probabilities were the same as Faber.

Quality-of-life weights: utility weights were from a study that derived utilities from the general population using the Time Trade-Off method. Utilities applied were; sub-optimally treated (0.70), optimally treated (0.82), treatment stopped (0.65), remission (1). 415

Cost sources: direct costs (consultation, intervention, and special education costs) were derived from the Faber paper with an inflation adjustment applied to convert the costs to 2013 prices. Medication costs were from the health care insurance board. Average daily doses were calculated using prescription data. Indirect costs (direct medical costs of the mother and reduced costs due to absenteeism and reduced efficiency at work) were added based on a study (Le et al) that looked at the indirect costs of people with and without ADHD. Indirect costs were attributed to the health states by weights

NICE

Study [Van der Schans 2015⁶⁴⁴]

based on the ratio of direct costs of the different health states. Patients discontinuing were attributed 100% of indirect costs (€2,517), optimal responders; 21.7% (€546), suboptimal responders; 42.9% (€1,081).

Comments

Source of funding: A Netherlands organisation for health research and development grant. **Limitations:** Non UK, uses different discount rates. Potential conflict of interest as some authors have received grants from companies that make some of the products. A lot of assumptions/inputs from a panel of experts and limited data. **Other:** the ICER has been calculated by the health economist as the special education costs and indirect costs were subtracted, then the currency converted. So the difference has been calculated post currency conversion and divided by the incremental QALY gain. Not clear if base case results are probabilistic or not. The probabilities for the two modified release methylphenidate arms are the same so the main difference is drug costs.

Overall applicability: partially applicable^(c) Overall quality: potentially serious limitations^(d)

Abbreviations: CCA: cost-consequence analysis; CEA: cost-effectiveness analysis; 95% CI: 95% confidence interval; CUA: cost-utility analysis; da: deterministic analysis; ICER: incremental cost-effectiveness ratio; NR: not reported; pa: probabilistic analysis; QALYs: quality-adjusted life years; IR MPH: immediate release methylphenidate, OROS MPH: osmotic controlled release methylphenidate

- (a) For studies where the time horizon is longer than the treatment duration, an assumption needs to be made about the continuation of the study effect. For example, does a difference in utility between groups during treatment continue beyond the end of treatment and if so for how long.
- (b) Converted using 2013 purchasing power parities⁴⁸⁷
- (c) Directly applicable / Partially applicable / Not applicable
- (d) Minor limitations / Potentially serious limitations / Very serious limitations

Study	[Schawo 2015 ⁵⁵⁷]			
Study details	Population & interventions	Costs	Health outcomes	Cost-effectiveness
Economic analysis: CUA (health outcome: QALYs)	Population: Patients who had responded sub-optimally	Total costs (mean per patient): Intervention 1: NR	QALYs (mean per patient): Intervention 1: NR	ICER (Intervention 2 versus Intervention 1): Intervention 2 is dominant.
Study design: probabilistic decision model	to IR MPH because of incorrect intake of medication.	Intervention 2: NR Incremental (2-1): -	Intervention 2: NR Incremental (2-1): 0.15	95% CI: NA Probability Intervention 2 cost-effective (£20K/30K threshold): NA
Approach to analysis: Markov model with a 12 year time horizon and cycles of one day. Staying on IR MPH is then compared to switching to	Cohort settings: Start age: age of 6 Male: NR Intervention 1:	£4,231 (95% CI: NA; p=NA) Currency & cost year: [2014 Dutch Euros (presented here as 2014	(95% CI: NR; p=NR) The incremental QALY for the sensitivity analysis that excluded caregiver utility is	Analysis of uncertainty: 1000 monte carlo simulations. Four scenarios were tested as

Study

OROS MPH. There are 4 states in each arm (the same for both arms).

Perspective: Dutch Societal perspective Time horizon: 12 years Treatment effect duration: (a) 12 years Discounting: Costs: 4%; Outcomes: 1.5%

[Schawo 2015⁵⁵⁷]

Immediate release methylphenidate (IR MPH)

Intervention 2:

Extended release methylphenidate: Osmotic release methylphenidate (OROS MPH) UK pounds(b))]

Cost components incorporated:

Medication costs
Consultation costs (with
GP's, specialists, and
crisis contact)
Other intervention costs
(e.g. psycho education,
parent training, behaviour
therapy, teacher training.
Indirect costs; direct
healthcare costs of
mother and productivity
losses.

The incremental cost from one of the sensitivity analyses is being reported here as the base case cost because it excludes medical costs and production loss costs of the caregiver. Had these been reported separately then only the production loss costs would have been excluded. Therefore still also includes special education costs.

reported here, as the addition of utility to the patient because of the resultant impact on the parent's utility was only assumed and not derived from actual preference data, therefore this has been excluded in this base case result.

sensitivity analyses;

- assuming transition rates are equal for the two interventions.
- Including an augmented daily dose of exposure to medication (to account for noncompliance in the dose data used in the base case; which was based on real data).
- excluding medical costs and production losses of the caregiver (incremental costs of this analysis assumed as the base case here)
- excluding the utility of caregivers (incremental QALYs of this analysis assumed as the base case here).

All analyses resulted in cost savings and increased QALYs for MPH OROS, except for when transition rates of OROS were assumed equal to IR MPH. This analysis also resulted in zero incremental QALYs.

Data sources

Health outcomes: The 4 health states were; suboptimal responder, optimal responder, treatment stopped, and natural remission (although transitions to remission were assumed to be zero by the experts so this state is redundant). A panel of 4 experts estimated all the transition probabilities using Delphi surveys, and these were applied throughout the 12 year time horizon. A mean of 3 doses per day of IR MPH and 1 per day of OROS was assumed.

Study [Schawo 2015⁵⁵⁷]

Quality-of-life weights: quality of life was from a study (Van der kolk et al 2014⁶⁴⁰) that used parent proxy ratings using the EQ-5D. Quality of life for the compliant patients from this study were used for the 'optimal' state, and the utilities for the non-compliant group for the 'sub-optimal' state. Patient who stopped treatment were assumed to have the same utility as for the sub-optimal state.

Indirect utility: Also included spillover effects on the utility of the parent; they included 48% of caregiver utility in the model (this seems to be applied on top of the patients utility as if the patients quality of life improves then this is also assumed to improve the quality of life of the carer). This is based on evidence suggested for meningitis and not quality of life elicitation for the carers.

Cost sources: cost categories were consistent with the Faber model; medication costs, consultation costs, costs of medical and non-medical interventions, costs of special education. In remission assumed no costs associated with ADHD. Assumed all costs except drug costs to be dependent on the state and not on the treatment. Assumptions about resource use in different states for the different age groups (below and above 12) were taken from the Faber paper. Unit prices were from the Dutch manual for costing. Costs of special education were updated as reported by the Dutch Ministry of Education and costs adjusted to 2014 values. Costs in 2014 Euros. Cost of medication was based on Dutch price list. Justice costs were looked for but not included. Indirect costs: Spillover costs onto the caregiver were included from Hakkart van Roijen et al which found healthcare costs of mothers of children with ADHD were higher than those without and stated that 25% of mothers noted their use of healthcare services was related to behavioural problems of the child, so 25% of the difference in costs found in the study of annual medical costs of the mother were included in the model (€165.96) in the suboptimal and treatment stopped states (no additional costs in the optimal state). Mean annual production losses for the mother were also included in the suboptimal and treatment stopped state of (€453.64).

Comments

Source of funding: Janssen-Cilag. **Limitations:** Non UK, uses different discount rates. Potential conflict of interest. A lot of assumptions/inputs from a panel of experts and limited data. **Other:** what is different in this model compared to the Faber paper is updated utility estimates, a probabilistic model, changes in; health states, start age in model, time horizon, transition probability estimates, caregiver costs.

Overall applicability: partially applicable^(c) Overall quality: Very serious limitations^(d)

Abbreviations: CCA: cost-consequence analysis; CEA: cost-effectiveness analysis; 95% CI: 95% confidence interval; CUA: cost-utility analysis; EQ-5D: Euroqol 5 dimensions (scale: 0.0 [death] to 1.0 [full health], negative values mean worse than death); da: deterministic analysis; ICER: incremental cost-effectiveness ratio; NR: not reported; pa: probabilistic analysis; QALYs: quality-adjusted life years; IR MPH: immediate release methylphenidate, OROS MPH: osmotic controlled release methylphenidate

- (a) For studies where the time horizon is longer than the treatment duration, an assumption needs to be made about the continuation of the study effect. For example, does a difference in utility between groups during treatment continue beyond the end of treatment and if so for how long.
- (b) Converted using 2014 purchasing power parities⁴⁸⁷
- (c) Directly applicable / Partially applicable / Not applicable
- (d) Minor limitations / Potentially serious limitations / Very serious limitations

Study	[Lachaine 2016 ³⁹⁵]			
Study details	Population & interventions	Costs	Health outcomes	Cost effectiveness

 \bigcirc

NICE

Economic analysis:

CEA/CUA (health outcome: QALYs, patient weeks with a response)

Study design:

Probabilistic decision model

Approach to analysis:

Two stage markov model with a 1 year time horizon and weekly cycles. Four health states based on the CGI-S. Looks at a population of children who are partial responders to long acting stimulants and compares staying on long acting stimulants versus adding Guanfacine as an adjunct.

Perspective: Canadian Ministry of Health

Time horizon/Followup: 1 year

Treatment effect duration:(a) 1 year

Discounting: Costs: NA; Outcomes: NA

Population:

Children aged 6-12 with ADHD with a sub-optimal response to stimulants.

Cohort settings:

Start age: NR

Male: 71.6% (based on trial used for effect)
Proportion starting in each state: Normal:0.00 %.

Mild; 3.52 %, Moderate; 90.55 %, Severe; 5.93 %

Intervention 1:

Long-acting stimulant monotherapy

Intervention 2:

Guanfacine extended release (GXR) + longacting stimulant

(doses not reported as dose use for costs are doses used in practice using real data, but effectiveness of interventions is based on doses in the trial the model is based on).

Total costs (mean per patient):

Intervention 1: £530 Intervention 2: £902 Incremental (2-1): £373 (95% CI: NR; p=NR)

Currency & cost year:

2013 Canadian dollars (presented here as 2013 UK pounds^(b))

Cost components incorporated:

Medication costs, primary care visits, mental health visits, pharmacy fills, emergency department visits and hospitalizations

QALYs (mean per patient):

Intervention 1: 0.627 Intervention 2: 0.655 Incremental (2-1): 0.028 (95% CI: NR; p=NR)

Patient weeks with a response:

Intervention 1: 12.46 Intervention 2: 19.03 Incremental (2-1): 6.57 (95% CI: NR; p=NR)

ICER (Intervention 2 versus Intervention 1):

£13,321 per QALY gained (pa) 95% CI: NR

Probability Intervention 2 cost effective: 95% (read off a graph at a point of \$CA36,000 which would be around

£20,000)

Analysis of uncertainty:

Probabilistic sensitivity analysis with 10,000 simulations.

Several one-way sensitivity analyses were performed by varying a single variable individually within lower and upper bounds of all key parameters.

More specifically, sensitivity analysis on;

- transition probabilities were performed using the observed transitions between the health states during the first 8 weeks and assuming that health states were stabilized without further transitions in the second stage of the model.
- In the base-case model, ordered logit models were used to estimate the transition probabilities. A last observation carried forward (LOCF) technique was used in sensitivity analysis to obtain transition probabilities.
- In Canada it may be harder to access long-acting stimulants so to take this into account, a sensitivity analysis comparing GXR adjunctive therapy to short/intermediate- acting stimulants with placebo plus short/intermediate- acting

stimulants was performed by varying only the stimulant drug costs.

The parameters with the greatest impact on base-case ICERs from the MoH perspective were (i) the calculation of transition probabilities based on trial data for the first 8 weeks and then LOCF for the remainder of the study period and (ii) the initial health state distribution assuming 100 % of patients started in the severe state.

In a sensitivity analysis where patients were maintained on treatment and could transition between heath states during the weeks 9-52 period the ICER increased to \$47,909 (almost £27,000) from a MoH perspective.

Data sources

Health outcomes: Treatment effect was based on a single trial where GXR or placebo was co-administered to a long-acting stimulant in patients who had a suboptimal response to stimulants alone 691. Suboptimal response was defined as; ≥4 weeks of a stable dose of treatment with an extended-release stimulant with improvement but continued mild to moderate symptoms of ADHD: ADHD-RS-IV total score of ≥24 and a CGI-S ≥3: and investigator assessment of inadequate response to current stimulant. To represent the Canadian situation, only long-acting stimulants available in Canada were considered in the base-case model. A methylphenidate-based stimulant available in Canada but not in the US was not assessed in the effectiveness study and so a similar efficacy for that and other methylphenidates included in the pivotal study was assumed. The model structure was a two stage markov model over a 1 year time horizon with weekly cycles. Health states were based on the clinician reported CGI-S; severe (CGI-S score of "Severely ill" or "Among the most extremely ill subjects"), moderate (CGI-S score of "Moderately ill" or "Markedly ill"), mild (CGI-S score of "Borderline ill" or "Mildly ill") and normal (CGI-S score of "Normal"). Patients' starting health state was based on the distribution of starting CGI-S scores in the trial across the treatment arms. Consistent with the trial period, the first stage of the model was assumed to span from week 0 to week 8, and the second stage extended from week 9 to week 52. All patients remained on treatment during the first stage of the model. Thereafter, patients in the moderate or severe states at week 8 were considered to be non-responsive and therefore permanently discontinued their treatments. As most of the patients included in the trial had moderate or severe disease at baseline, remaining with a moderate or severe disease after 8 weeks would indicate a lack of response to treatment. Similarly, patients who transitioned into the moderate or severe state during the second stage of the simulation (weeks 9-52) discontinued treatment and remained in the last observed health state for the rest of the model period. In a sensitivity analysis, patients were maintained on treatment and could transition between heath states during the weeks 9–52 period. The transition probabilities between health states were taken from the patient-level data from the effectiveness study. Following the trial definition of endpoint, the efficacy data from the first 8 weeks were used. Patients were assigned each week to one of the four

health states from week 0 to week 8 based on the observed weekly CGI-S values. In the base-case model, ordered logit models were used to estimate the transition probabilities, where the dependent variable was the current health state and the independent variable was the health state in the previous week. Transition probabilities were estimated for the placebo plus stimulants arm and the combined GXR plus psychostimulants arm. The estimated transition probabilities were applied throughout the model period for patients remaining on treatment. the population in the trial was actually children aged 6-17 but because the product label for GXR is for those aged 6-12, an age of 6-12 was used in this model assuming the effect would be the same as that of the trial. Adverse events were also included – not much info on how these were applied but incidences and methods were probably same as US economic evaluation this model was adaptation of ⁵⁷².

Quality-of-life weights: Lloyd 2011⁴¹⁵; used time trade-off to elicit quality of life based on descriptive health states (matching the CGI-S) from 100 members of the UK public. Utilities used for each health state were; Normal; 0.839, Mild; 0.787, Moderate; 0.578, Severe; 0.444.

Disutilities were also applied to adverse events. The incidence of adverse events for each intervention and the disutility associated with each was reported in the US economic evaluation that this Canadian economic evaluation is an adaptation of ⁵⁷². AEs were assumed to result in a utility decrement lasting for 4 weeks.

Cost sources: A weighted average of the costs and type of long acting stimulants used in Canada was used to derive the cost of stimulants. The unit cost of GXR for each available dose was taken from the Quebec's Medication List, while the daily cost of each long-acting stimulant was based on daily dose and number of pills according to Canadian data from IMS Brogan for children aged 0-12 years. The unit cost of each dose of long-acting stimulant was taken from the Ontario Drug Benefit Formulary. Costs associated with health care resources used in the management of ADHD were based on a study by Guevara et al. In this study, resource utilization of specific categories of health care services including primary care visits, mental health visits, pharmacy fills, emergency department visits and hospitalizations were estimated for children with and without ADHD. Unit costs from Canadian sources were applied to the additional resource use estimates associated with ADHD (resource use for children with ADHD – resource use for children without ADHD) to obtain the cost associated with each category of health care service. The mean cost of a script in Canada was obtained from IMS Health Canada and was a weighted average of the mean cost per script of brand and generic products. The same number of non-ADHD pharmacy fills was applied to all patients. Medical costs derived from the study by Guevara et al. were allocated according to disease severity. More specifically, the annual medical costs for patients in the "normal" health state were assumed to be the same as the median medical costs for non-ADHD patients (\$CA245). The cost of the "mild" subgroup has been estimated as follows: the median cost for a patient with ADHD is \$CA322 and the minimal cost for an ADHD patient is \$CA245 (cost without ADHD). Assuming a linear distribution, the annual cost of the 3.52th patient (the initial proportion of patients in the "mild" state was 3.52 %) was estimated at \$CA250. Thus, the average cost for the "mild" subgroup was \$CA248 (mean of \$CA245 and \$CA250). To properly represent the skewness of the data, the costs incurred by the "severe" patients were assumed to be two times the mean cost estimated from Guevara et al. (\$CA738). Therefore, the annual cost in the "severe" group was estimated at \$CA1,476. The average annual cost in the "moderate" subgroup was then calculated using the cost estimates of the "mild" and "severe" states and to retrieve the original mean cost estimated from Guevara et al. according to the initial distribution of patients. Therefore the mean annual cost incurred by the "moderate" state was estimated at \$CA709. A societal perspective was also used with productivity losses included, but as these results were reported separately and this is not a perspective relevant to the NHS this result has not been reported.

Comments

Source of funding: Shire. **Limitations:** Canadian cost perspective. Uses utilities based on TTO direct elicitation. Potential conflict of interest. Assumptions about extrapolation of effect. Effectiveness based only on one trial which is only 9 weeks. **Other:**

Overall applicability: Partially applicable^(c) Overall quality: Potentially serious limitations^(d)

Abbreviations: CEA: cost-effectiveness analysis; 95% CI: 95% confidence interval; CUA: cost-utility analysis; ICER: incremental cost-effectiveness ratio; NR: not reported; pa: probabilistic analysis; QALYs: quality-adjusted life years; CGI-S: Clinical Global Impression-Severity; MoH: Ministry of Health

- (a) For studies where the time horizon is longer than the treatment duration, an assumption needs to be made about the continuation of the study effect. For example, does a difference in utility between groups during treatment continue beyond the end of treatment and if so for how long.
- (b) Converted using 2013 purchasing power parities⁴⁸⁷
- (c) Directly applicable / Partially applicable / Not applicable
- (d) Minor limitations / Potentially serious limitations / Very serious limitations

Study	[Zimovetz 2016 ⁷¹⁶]				
Study details	Population & interventions	Costs	Health outcomes	Cost-effectiveness	
Economic analysis: CUA (health outcome: QALYs) Study design: Probabilistic decision analytic model Approach to analysis: Decision tree model with 1 year time horizon comparing lisdexamfetamine (LDX) to atomoxetine (ATX) in children who had an inadequate response to methylphenidate (MPH). People can either tolerate or not tolerate the treatment, and then those who tolerate can either respond or not respond. Treatment effect based on a single head to head 9 week	Population: Children and adolescents with ADHD in whom a response to methylphenidate was considered clinically inadequate. Cohort settings: Start age: NR Male: NR Intervention 1: Atomoxetine Intervention 2: Lisdexamfetamine (doses NR as were based on the doses from the single trial the model is based on).	Total costs (mean per patient) ^(b) : Intervention 1: £2,332 Intervention 2: £2,352 Incremental (2–1): £20 (95% CI: NR; p=NR) Currency & cost year: 2012 UK pounds Cost components incorporated: - Drug costs - Other resource use; consultations with psychiatrists/ paediatricians/GP/nurs e, blood tests, ECG's.	QALYs (mean per patient) (b): Intervention 1: 0.8092 Intervention 2: 0.8202 Incremental (2-1): 0.011 (95% CI: NR; p=NR)	ICER (Intervention 2 versus Intervention 1): £1,586 per QALY gained (pa) 95% CI: NR Probability Intervention 2 cost-effective (£20K threshold): 86% Analysis of uncertainty: PSA with 1000 simulations. Two alternative scenarios were also performed probabilistically using the base case inputs; one using efficacies from the MTC and one using utility weights from the direct trial. One way sensitivity analyses varied; Response rates: Using the ADHD-RS cut off of reduction of >=25%, using a non-response imputation method. This is more of a conservative approach than the base case because also the LDX response rate decreased whilst the ATX rate stayed similar. Using response rates from an MTC conducted using ADHD trials in a broader	

trial of the two drugs. Includes healthcare resource use of responders and nonresponders.

Perspective: UK NHS Time horizon/Follow-

up: 1 year

Treatment effect duration:^(a) 1 year Discounting: Costs: NA : Outcomes: NA group (not just second line studies).
Utility values:

- Using utilities from Lloyd 2011⁴¹⁵, which used a time trade-off method to elicit utilities based on CGI-S health states and mapped these to CGI-I health states for responders and non-responders.
- Using utilities directly from the head to head trial, using the HUI2 measure.

Resource use estimates:

- The resource use estimates in the base case were replaced by those from the King HTA model.
- Additional sensitivity analyses varying the percentage of visits that were assumed to be consultations with junior doctors instead of psychiatrists/paediatricians.

Drug costing method:

 Doses were used using real world data from Canada and Brail where LDX was already used.

For the additional two PSA scenarios; LDX was dominant using the MTC estimate, and had an ICER of £4,968 when using the head to head trial utilities.

LDX remained cost effective in all sensitivity analyses and was dominant in two of them; assumptions about drug costs, and using MTC effectiveness.

Data sources

Health outcomes: Patients begin the drug when they enter the model. Titration period lasts 28 days. Patients who experience intolerable side effects discontinue treatment in the middle of the titration period (after 14 days). Patients who discontinue during the titration period are applied the utilities and healthcare (non-drug) costs of a 50%/50% of responders and non-responders. These people do not initiate additional treatment and are applied the same costs and utilities as non-responders for the remaining time horizon. Patients who respond continue to receive treatment and remain responders. At the end of titration, non-responders discontinue all drug treatments and remain non-responders for the remaining time horizon. It was assumed that patients

NICE

from the trial who responded with treatment remained adherent over the time horizon of the model. Efficacy and safety data both come from a 9 week trial comparing LDX and ATX in children who were inadequate responders to MPH, Dittmann 2013 ²⁰⁷ where 81.7%of children responded to LDX at week 9 on the CGI-I compared to 63.6% in the ATX arm, using the last observation carried forward method. These values were used in the model base case. Tolerability in the model was based on the rates of withdrawal because of adverse events (6.3% for LDX and 7.5% for ATX). **Quality-of-life weights:** Utilities were from Coghill 2004¹⁶⁸, using EQ-5D, based on responders or not to drug treatment. 0.773 for non-responders, and 0.837 for responders. **Cost sources:** Drug costs from the BNF 2012. Healthcare resource use associated with response and non-response was from a survey of UK clinicians (21 specialists). The items of healthcare resource use were based on those reported by the King HTA³⁷² in their model. Total average resource use cost per year used in the model was £1,297 for responders and £2,473 for non-responders. Drug doses were the mean doses for the titration and maintenance period reported in the Dittmann trial. Drug costs; LDX: £83.02 during titration and £72.28 per 28 days post titration, ATX: £82.43 during titration and £63.03 per 28 days post titration.

Comments

Source of funding: Funded by Shire (manufacturer of Elvanse – a brand of LDX. **Limitations:** UK perspective. EQ-5D. Limitations include: Potential conflict of interest because of funders. Some structural components that may not reflect reality. Assumptions about extrapolation of effect. Effectiveness based only on one trial which is only 9 weeks and could be argued that effect of comparator may be underestimated. SA uses MTC data but this is again data funded by the manufacturer of the intervention. **Other:** the paper states that individual adverse events data were not used from the trial because these were similar between the two groups. The MTC used for the response rates in a sensitivity analysis was also funded by Shire and was looking at comparing LDX to other drugs, so still a conflict of interest there to favour LDX.

Overall applicability: Directly applicable^(c) Overall quality: Potentially serious limitations^(d)

Abbreviations: 95% CI: 95% confidence interval; CUA: cost-utility analysis; da: deterministic analysis; EQ-5D: Euroqol 5 dimensions (scale: 0.0 [death] to 1.0 [full health], negative values mean worse than death); ICER: incremental cost-effectiveness ratio; NR: not reported; pa: probabilistic analysis; QALYs: quality-adjusted life years; HUI2: Health Utilities Index mark 2, a preference based generic utility measure, like the EQ-5D this is on a 0 to 1 scale; TTO: time trade-off – a method of directly eliciting preferences to find utilities that involves asking people questions about trading off different health states against each other until the person is indifferent to the alternatives offered which then generates the utility value; MTC: mixed treatment comparison.

- (a) For studies where the time horizon is longer than the treatment duration, an assumption needs to be made about the continuation of the study effect. For example, does a difference in utility between groups during treatment continue beyond the end of treatment and if so for how long.
- (b) Note that the total costs and QALYs reported are deterministic because only the ICER was reported probabilistically, not the individual costs and QALYs.
- (c) Directly applicable / Partially applicable / Not applicable
- (d) Minor limitations / Potentially serious limitations / Very serious limitations

Appendix I: excluded studies

I.1 Excluded clinical studies

Table 134: Studies excluded from the clinical review

dies excluded from the clinical review
Exclusion reason
Incorrect interventions
Less than minimum duration
Inappropriate design
No usable outcomes
Open label
Wrong population
No relevant outcomes
Incorrect interventions
Open label
No relevant outcomes
Incorrect interventions
Incorrect population
Less than minimum duration
Less than minimum duration
Incorrect study design
Incorrect interventions
Incorrect study design
Inappropriate comparison
No control group
Incorrect population
Incorrect interventions
Incorrect population
Incorrect study design
Less than minimum duration
Not article
Incorrect interventions
Incorrect study design
Incorrect study design
Not article
Not in English
Incorrect intervention
Inappropriate comparison
Incorrect population
Incorrect duration
Incorrect intervention
Open label
Incorrect population
Wrong intervention (combination)
Systematic review: study designs inappropriate

Study	Exclusion reason
Ashkenasi 2011 ⁵²	Open label
Babcock 2012 ⁵³	Wrong population
Babinski 2014 ⁵⁴	Incorrect interventions
Babinski 2014 ⁵⁶	No relevant outcomes
Babinski 2016 ⁵⁵	
	Incorrect population
Bahcivan saydam 2015 ⁵⁷	No intervention
Bain 2012 ⁵⁸	Incorrect interventions
Bain 2013 ⁵⁹	Incorrect interventions
Banaschewski 2014 ⁶⁰	Incorrect population
Bangs 2008 ⁶³	Abstract
Barbaresi 2014 ⁶⁴	Incorrect study design
Barkley 2007 ⁶⁵	Incorrect interventions
Barnard 2002 ⁶⁶	Review: references checked
Barry 2006 ⁶⁸	Incorrect study design. Commentary
Bart 2010 ⁶⁹	No relevant outcomes
Barton 2006 ⁷⁰	Incorrect study design
Becker 2013 ⁷²	Background info
Becker 2016 ⁷¹	Incorrect study design
Bedard 2008 ⁷⁴	Incorrect duration
Bedard 2015 ⁷³	No relevant outcomes
Bendz 2010 ⁷⁵	Incorrect study design
Bental 2008 ⁷⁶	Incorrect duration
Benvenuto 2013 ⁷⁷	Incorrect study design
Berlin 2012 ⁷⁸	Incorrect interventions
Beyer von morgenstern 2014 ⁷⁹	Incorrect study design
Biederman 1989 82	Incorrect population
Biederman 1989 81	Incorrect population
Biederman 1993 80	Incorrect population
Biederman 200286	Subgroup analysis
Biederman 2005 96	Incorrect population
Biederman 2007 ⁹⁴	Meta-analysis: references checked
Biederman 2007 ⁹²	No relevant outcomes
Biederman 200783	No relevant outcomes
Biederman 2008 ⁹³	Meta-analysis of individual studies included in review
Biederman 200888	Open label
Biederman 2012 ⁸⁴	No relevant outcomes
Bilder 2016 ⁹⁷	No relevant outcomes
Blader 2009 ⁹⁹	Incorrect interventions
Blader 2013 ⁹⁸	Inappropriate comparison
Blum 2011 ¹⁰¹	No relevant outcomes
Blumer 2009 ¹⁰²	Incorrect interventions
Boellner 2010 ¹⁰³	Inappropriate comparison
Bögels 2008 ¹⁰⁴	Incorrect interventions
Bohnstedt 2005 ¹⁰⁵	Insufficient information on full trial
Boisjoli 2007 ¹⁰⁶	Incorrect interventions

Boonstra 2007**07	Study	Exclusion reason
Borsting 2008 ¹⁹⁸ Conference abstract Botteller 2014 ¹⁹⁹ Protocol Brams 2008 ¹¹³ Incorrect duration Brams 2010 ¹¹² Review: references checked Brams 2012 ¹¹⁴ Erratum Brams 2012 ¹¹⁵ Incorrect duration Brams 2012 ¹¹⁶ No washout following open label lead in phase Brown 2010 ¹²⁰ Open label Brown 2010 ¹²² Meta-analysis of included studies Brown 2010 ¹²² Meta-analysis of included studies Buchnik 2015 ¹²³ No relevant outcomes Buchnann 2007 ¹²⁴ Inappropriate comparison Buitelaar 1996 ¹²⁵ Incorrect interventions Buitelaar 1996 ¹²⁶ No usable outcomes Buitelaar 2009 ¹²⁷ Open label Buitelaar 2009 ¹²⁸ Incorrect interventions Buitelaar 2012 ¹²⁸ Open label Butter 1983 ¹³² Less than minimum duration Butter 1984 ¹³³ Less than minimum duration Camporeale 2013 ¹³⁵ Incorrect population Cardocal 2013 ¹³⁸ Open label Castellanos-ryan 2013 ¹⁴³ Incorrect interventions	-	No relevant outcomes
Botteller 2014 ¹⁰⁹ Protocol Brams 2008 ¹¹³ Incorrect duration Brams 2010 ¹¹² Review: references checked Brams 2011 ¹¹⁴ Cyen label Brams 2012 ¹¹⁴ Erratum Brams 2012 ¹¹⁹ Incorrect duration Brown 1989 ¹¹⁹ No relevant outcomes Brown 2010 ¹²⁰ Open label Brown 2010 ¹²² Meta-analysis of included studies Bubhik 2015 ¹²³ No relevant outcomes Buchmann 2007 ¹²⁴ Inappropriate comparison Buitelaar 1996 ¹²⁵ Incorrect study design Buitelaar 1996 ¹²⁶ No usable outcomes Buitelaar 2007 ¹²⁸ Incorrect study design Buitelaar 2009 ¹²⁷ Open label Burton 2015 ¹³¹ Incorrect interventions Butter 1984 ¹³² Less than minimum duration Butter 1984 ¹³³ Less than minimum duration Cambiliana 2012 ¹³⁷ Incorrect population Cardo 2013 ¹³⁶ Open label Castellanos-ryan 2013 ¹⁴³ Incorrect population Castellanos-ryan 2013 ¹⁴⁵ Incorrect population Chang 2012 ¹⁴⁸ <td></td> <td>Conference abstract</td>		Conference abstract
Brams 2011 ¹¹² Review: references checked Brams 2011 ¹¹⁴ Erratum Brams 2012 ¹¹⁸ Incorrect duration Brams 2012 ¹¹⁹ No washout following open label lead in phase Brown 1989 ¹¹⁹ No relevant outcomes Brown 2010 ¹²⁰ Open label Brown 2010 ¹²² Meta-analysis of included studies Bubnik 2015 ¹²³ No relevant outcomes Buchmann 2007 ¹²⁴ Inappropriate comparison Buitelaar 1996 ¹²⁵ Incorrect study design Buitelaar 1996 ¹³⁰ No usable outcomes Buitelaar 2007 ¹²⁸ Incorrect interventions Buitelaar 2009 ¹²⁷ Open label Buitelaar 2012 ¹²⁸ Open label Buitel 1983 ¹³² Less than minimum duration Butter 1984 ¹³³ Less than minimum duration Camporeale 2013 ¹³⁶ Incorrect population Cardo 2013 ¹³⁸ Lose rect population Cardo 2013 ¹³⁸ Open label Castellanos-ryan 2013 ¹⁴³ Incorrect population Castella 2011 ¹⁴⁴ Systematic review: checked for references Cetin 2015 ¹⁴⁵ Open label </td <td>-</td> <td>Protocol</td>	-	Protocol
Brams 2011 ¹¹² Review: references checked Brams 2011 ¹¹⁴ Erratum Brams 2012 ¹¹⁸ Incorrect duration Brams 2012 ¹¹⁹ No washout following open label lead in phase Brown 1989 ¹¹⁹ No relevant outcomes Brown 2010 ¹²⁰ Open label Brown 2010 ¹²² Meta-analysis of included studies Bubnik 2015 ¹²³ No relevant outcomes Buchmann 2007 ¹²⁴ Inappropriate comparison Buitelaar 1996 ¹²⁵ Incorrect study design Buitelaar 1996 ¹³⁰ No usable outcomes Buitelaar 2007 ¹²⁸ Incorrect interventions Buitelaar 2009 ¹²⁷ Open label Buitelaar 2012 ¹²⁸ Open label Buitel 1983 ¹³² Less than minimum duration Butter 1984 ¹³³ Less than minimum duration Camporeale 2013 ¹³⁶ Incorrect population Cardo 2013 ¹³⁸ Lose rect population Cardo 2013 ¹³⁸ Open label Castellanos-ryan 2013 ¹⁴³ Incorrect population Castella 2011 ¹⁴⁴ Systematic review: checked for references Cetin 2015 ¹⁴⁵ Open label </td <td>Brams 2008¹¹³</td> <td>Incorrect duration</td>	Brams 2008 ¹¹³	Incorrect duration
Brams 2011***11 Open label Brams 2012***14 Erratum Brams 2012***15 Incorrect duration Brams 2012***16 No washout following open label lead in phase Brown 2010**120 Open label Brown 2010**122 Morelevant outcomes Brown 2010**122 Meta-analysis of included studies Bubnik 2015**123 No relevant outcomes Bubnik 2015**124 No relevant outcomes Buchmann 2007**124 Inappropriate comparison Buitelaar 1996**125 Incorrect study design Buitelaar 1996**130 No usable outcomes Buitelaar 2009**127 Open label Buitelaar 2009**127 Open label Buitelaar 2001**21 Open label Butter 1984**133 Less than minimum duration Butter 1984**133 Less than minimum duration Camporeale 2013 **136 Incorrect population Cantilena 2012**137 Incorrect population Castells 2011**44 Systematic review: checked for references Cetin 2015**45 Open label Chang 2012**48 No relevant outcomes Chantilu		
Brams 2012¹¹⁴ Erratum Brams 2012¹¹⁵ Incorrect duration Brams 2012¹¹¹⁵ No washout following open label lead in phase Brown 1989¹¹¹¹ No relevant outcomes Brown 2010¹²²² Meta-analysis of included studies Bubnik 2015¹³³ No relevant outcomes Bubnik 2015¹³³ No relevant outcomes Buthann 2007¹²⁴ Inappropriate comparison Buitelaar 1996¹³³ No usable outcomes Buitelaar 1996¹³³ No usable outcomes Buitelaar 2007¹²³ Incorrect interventions Buitelaar 2009¹²³ Open label Buitelaar 2001²¹³ Incorrect interventions Butter 1983¹³² Less than minimum duration Butter 1983¹³³ Less than minimum duration Camporeale 2013 ¹³³ Incorrect population Cardo 2013¹³³ Open label Castella 201¹⁴⁴ Systematic review: checked for references Cetin 2015¹⁴³ Open label Chang 2009¹⁴7 Open label Chang 2012¹⁴³ No relevant outcomes Chantiluke 2015¹⁴³ No usable outcomes Chantiluke 2015¹⁴³		
Brams 2012¹¹⁵ Incorrect duration Brams 2012¹¹¹⁵ No washout following open label lead in phase Brown 1989¹¹¹¹ No relevant outcomes Brown 2010¹²²² Open label Brown 2010¹²²² Meta-analysis of included studies Bubnik 2015¹²²³ No relevant outcomes Buchmann 2007¹²⁴ Inappropriate comparison Buitelaar 1996¹²⁵ Incorrect study design Buitelaar 1996¹³² No usable outcomes Buitelaar 2007¹²⁵ Incorrect interventions Buitelaar 2007¹²⁵ Incorrect interventions Buitelaar 2012¹²⁵ Open label Butter 1983¹³² Less than minimum duration Butter 1984¹³³ Less than minimum duration Camporeale 2013 ¹³⁵ Incorrect population Cantilena 2012¹³³ Incorrect population Castellas 201¹¹⁴³ Open label Castellas 201¹¹⁴³ Open label Chang 200³¹⁴³ Open label Chang 200¹¹⁴³ Open label Chang 201¹¹⁴³ No relevant outcomes Chantiluke 2015¹⁴³ No usable outcomes Chantiluke 2015¹⁴³ R		•
Brams 2012 ¹¹⁶ No washout following open label lead in phase Brown 1989 ¹¹⁹ No relevant outcomes Brown 2010 ¹²⁰ Open label Brown 2010 ¹²² Meta-analysis of included studies Bubnik 2015 ¹²³ No relevant outcomes Buchmann 2007 ¹²⁴ Inappropriate comparison Buitelaar 1996 ¹²⁵ Incorrect study design Buitelaar 1996 ¹²⁶ No usable outcomes Buitelaar 2007 ¹²⁸ Incorrect interventions Buitelaar 2009 ¹²⁷ Open label Buitelaar 2012 ¹²⁸ Open label Burton 2015 ¹³¹ Incorrect interventions Butter 1983 ¹³² Less than minimum duration Butter 1984 ¹³³ Less than minimum duration Camporeale 2013 ¹³⁵ Incorrect population Cardo 2013 ¹³⁸ Open label Castellanos-ryan 2013 ¹⁴³ Incorrect interventions Castella 2011 ¹⁴⁴ Systematic review: checked for references Cetin 2015 ¹⁴⁵ Open label Chang 2009 ¹⁴⁷ Open label Chang 2009 ¹⁴⁸ No relevant outcomes Chantiluke 2015 ¹⁵⁰ Incorrect study design Chavez 2006 ¹⁵¹ Review: references checked Chen 2014 ¹⁵² No relevant outcomes Chantiluke 2015 ¹⁵⁰ Incorrect study design Chavez 2006 ¹⁵¹ Review: references checked Chen 2014 ¹⁵² No usable outcomes Chantiluke 2015 ¹⁵⁰ Incorrect population Chidress 2019 ¹⁵⁴ Open label Chidress 2009 ¹⁵⁸ Inappropriate intervention Childress 2019 ¹⁵⁴ Open label Childress 2019 ¹⁵⁴ Open label Childress 2019 ¹⁵⁴ Open label Childress 2019 ¹⁵⁶ Incorrect population Childress 2019 ¹⁵⁸ Inappropriate intervention Childress 2019 ¹⁵⁹ Systematic review checked for references Cho 2011 ¹⁶⁰ Open label Chou 2017 ¹⁶¹ Non randomised study Classen 2013 ¹⁶³ Systematic review: study designs inappropriate		
Brown 2010120 Open label Brown 2010122 Meta-analysis of included studies Brown 2010122 No relevant outcomes Bubnik 2015123 No relevant outcomes Buchmann 2007124 Inappropriate comparison Buitelaar 1996125 Incorrect study design Buitelaar 1996130 No usable outcomes Buitelaar 2007126 Incorrect interventions Buitelaar 2007127 Open label Buitelaar 2012128 Open label Buitelaar 2015131 Incorrect interventions Butter 1983132 Less than minimum duration Butter 1984133 Less than minimum duration Camporeale 2013 135 Incorrect population Cardo 2013138 Open label Castellanos-ryan 2013143 Incorrect interventions Castellanos-ryan 2013144 Systematic review: checked for references Cetin 2015145 Open label Chang 2009147 Open label Chang 2009147 No relevant outcomes Chantiluke 2015150 Incorrect study design Chavez 2006151 Review: references checked Chen 2014152 Incorrect population Cheng-shannon 2004153 Review: references checked Chen 2014152 Incorrect population Childress 2012154 Open label Childress 2012154 Open label Childress 2012154 Open label Childress 2012155 Inappropriate intervention Childress 2012159 Systematic review: checked for references Cho 2011160 Open label Childress 2012159 Systematic review: checked Childress 2012159 Incorrect population Childress 2012159 Systematic review: checked for references Cho 2011160 Open label Chou 2017161 Non randomised study Classen 2013183 Systematic review: study designs inappropriate		No washout following open label lead in phase
Brown 2010 ¹²⁰ Meta-analysis of included studies Brown 2010 ¹²² Meta-analysis of included studies Bubnik 2015 ¹²³ No relevant outcomes Buchmann 2007 ¹²⁴ Inappropriate comparison Buitelaar 1996 ¹²⁵ Incorrect study design Buitelaar 1996 ¹³⁰ No usable outcomes Buitelaar 2007 ¹²⁸ Incorrect interventions Buitelaar 2009 ¹²⁷ Open label Buitelaar 2012 ¹²⁸ Open label Burton 2015 ¹³¹ Incorrect interventions Butter 1983 ¹³² Less than minimum duration Butter 1984 ¹³³ Less than minimum duration Camporeale 2013 ¹³⁵ Incorrect population Cardo 2013 ¹³⁸ Open label Castellanos-ryan 2013 ¹⁴³ Incorrect population Cardo 2013 ¹³⁸ Open label Castellanos-ryan 2013 ¹⁴³ Incorrect interventions Catella 2011 ¹⁴⁴ Systematic review: checked for references Cetin 2015 ¹⁴⁵ Open label Chang 2009 ¹⁴⁷ Open label Chang 2009 ¹⁴⁷ Open label Chang 2012 ¹⁴⁸ No relevant outcomes Chantiluke 2015 ¹⁴⁹ No usable outcomes Chantiluke 2015 ¹⁴⁹ No usable outcomes Chantiluke 2015 ¹⁵⁰ Incorrect study design Cheve 2006 ¹⁵¹ Review: references checked Chen 2014 ¹⁵² Incorrect population Cheng-shannon 2004 ¹⁵³ Review: references checked Childress 2001 ¹⁵⁴ Open label Childress 2012 ¹⁵⁵ Incorrect population Childress 2012 ¹⁵⁶ Open label Childress 2012 ¹⁵⁷ Incorrect population Childress 2012 ¹⁵⁸ Open label Childress 2012 ¹⁵⁹ Systematic review checked for references Cho 2011 ¹⁶⁰ Open label Chou 2017 ¹⁶¹ Non randomised study Classen 2013 ¹⁶³ Systematic review: study designs inappropriate	Brown 1989 ¹¹⁹	
Brown 2010 ¹²² Meta-analysis of included studies Bubnik 2015 ¹²³ No relevant outcomes Buchmann 2007 ¹²⁴ Inappropriate companison Buitelaar 1996 ¹²⁵ Incorrect study design Buitelaar 1996 ¹³⁰ No usable outcomes Buitelaar 2007 ¹²⁶ Incorrect interventions Buitelaar 2009 ¹²⁷ Open label Buitelaar 2012 ¹²⁸ Open label Burton 2015 ¹³¹ Incorrect interventions Butter 1983 ¹³² Less than minimum duration Butter 1983 ¹³² Less than minimum duration Butter 1984 ¹³³ Less than minimum duration Camporeale 2013 ¹³⁵ Incorrect population Cardo 2013 ¹³⁶ Incorrect population Cardo 2013 ¹³⁸ Open label Castellanos-ryan 2013 ¹⁴³ Incorrect interventions Castells 2011 ¹⁴⁴ Systematic review: checked for references Cetin 2015 ¹⁴⁵ Open label Chang 2009 ¹⁴⁷ Open label Chang 2009 ¹⁴⁸ No relevant outcomes Chantiluke 2015 ¹⁴⁹ No usable outcomes Chantiluke 2015 ¹⁴⁹ No usable outcomes Chantiluke 2015 ¹⁴⁹ No usable outcomes Chantiluke 2015 ¹⁴⁹ Review: references checked Chen 2014 ¹⁵² Incorrect study design Chavez 2006 ¹⁵¹ Review: references checked Chen 2014 ¹⁵² Incorrect population Chidress 2009 ¹⁵⁸ Inappropriate intervention Childress 2012 ¹⁵⁴ Open label Childress 2012 ¹⁵⁵ Incorrect population Childress 2012 ¹⁵⁶ Open label Childress 2012 ¹⁵⁷ Open label Childress 2012 ¹⁵⁸ Open label Childress 2012 ¹⁵⁹ Systematic review checked for references Cho 2011 ¹⁶⁰ Open label Chou 2017 ¹⁶¹ Non randomised study Classen 2013 ¹⁶³ Systematic review: study designs inappropriate		
Bubnik 2015 ¹²³ No relevant outcomes Buchmann 2007 ¹²⁴ Inappropriate comparison Buitelaar 1996 ¹²⁵ Incorrect study design Buitelaar 1996 ¹³⁰ No usable outcomes Buitelaar 2009 ¹²⁷ Open label Buitelaar 2012 ¹²⁸ Open label Burton 2015 ¹³¹ Incorrect interventions Butter 1983 ¹³² Less than minimum duration Butter 1984 ¹³³ Less than minimum duration Camporeale 2013 ¹³⁵ Incorrect population Cantilena 2012 ¹³⁷ Incorrect population Cardo 2013 ¹³⁸ Open label Castellanos-ryan 2013 ¹⁴³ Incorrect interventions Castells 2011 ¹⁴⁴ Systematic review: checked for references Cetin 2015 ¹⁴⁵ Open label Chang 2009 ¹⁴⁷ Open label Chang 2019 ¹⁴⁸ No relevant outcomes Chantiluke 2015 ¹⁴⁹ No usable outcomes Chantiluke 2015 ¹⁵⁰ Incorrect study design Chavez 2006 ¹⁵¹ Review: references checked Chen 2014 ¹⁵² Incorrect population Cheng-shannon 2004 ¹⁵³ Review: references checked Childress 2012 ¹⁵⁴⁴ Open label Childress 2012 ¹⁵⁴⁵ Open label Childress 2012 ¹⁵⁶⁴ Open label Childress 2012 ¹⁵⁶⁵ Incorrect population Childress 2012 ¹⁵⁶⁶ Inappropriate intervention Childress 2014 ¹⁵⁷ Incorrect population Childress 2014 ¹⁵⁷ Open label Childress 2014 ¹⁵⁷ Open label Childress 2014 ¹⁵⁷ Non randomised study Classen 2013 ¹⁶³ Systematic review: study designs inappropriate		·
Buchmann 2007 ¹²⁴ Inappropriate comparison Buitelaar 1996 ¹²⁵ Incorrect study design Buitelaar 2007 ¹²⁶ Incorrect interventions Buitelaar 2007 ¹²⁷ Open label Buitelaar 2009 ¹²⁷ Open label Burton 2015 ¹³¹ Incorrect interventions Butter 1983 ¹³² Less than minimum duration Butter 1984 ¹³³ Less than minimum duration Butter 1984 ¹³³ Less than minimum duration Camporeale 2013 ¹³⁵ Incorrect population Cantilena 2012 ¹³⁷ Incorrect population Cardo 2013 ¹³⁸ Open label Castellanos-ryan 2013 ¹⁴³ Incorrect interventions Castells 2011 ¹⁴⁴ Systematic review: checked for references Cetin 2015 ¹⁴⁵ Open label Chang 2009 ¹⁴⁷ Open label Chang 2001 ¹⁴⁸ No relevant outcomes Chantiluke 2015 ¹⁵⁰ Incorrect study design Chavez 2006 ¹⁵¹ Review: references checked Chen 2014 ¹⁵² Incorrect population Cheng-shannon 2004 ¹⁵³ Review: references checked Childress 2009 ¹⁵⁸ Inappropriate intervention Childress 2012 ¹⁵⁴ Open label Childress 2012 ¹⁵⁴ Open label Childress 2012 ¹⁵⁵ Incorrect population Childress 2014 ¹⁵⁷ Incorrect population Childress 2012 ¹⁵⁸ Inappropriate intervention Childress 2012 ¹⁵⁹ Systematic review: checked for references Cho 2011 ¹⁶⁰ Open label Chou 2017 ¹⁶¹ Non randomised study Classen 2013 ¹⁶³ Systematic review: study designs inappropriate		
Buitelaar 1996¹³²⁵ Incorrect study design Buitelaar 2007¹²⁵ No usable outcomes Buitelaar 2009¹²² Open label Buitelaar 2012¹³⁵ Open label Burton 2015¹³¹ Incorrect interventions Butter 1983¹³² Less than minimum duration Butter 1984¹³³ Less than minimum duration Camporeale 2013 ¹³⁵ Incorrect population Cantilena 2012¹³ Incorrect population Cardo 2013¹³³ Open label Castellanos-ryan 2013¹⁴³ Incorrect interventions Castells 2011¹⁴⁴ Systematic review: checked for references Cetin 2015¹⁴⁵ Open label Chang 2009¹⁴² Open label Chang 2012¹⁴³ No relevant outcomes Chantiluke 2015¹⁵¹ No usable outcomes Chantiluke 2015¹⁵¹ Incorrect study design Chavez 2006¹⁵¹ Review: references checked Chen 2014¹⁵² Incorrect population Cheng-shannon 2004¹⁵³ Review: references checked Childress 2015¹⁵³ Inappropriate intervention Childress 2015¹⁵³ Inappropriate intervention Child		
Buitelaar 1996 ¹³⁰ No usable outcomes Buitelaar 2007 ¹²⁶ Incorrect interventions Buitelaar 2009 ¹²⁷ Open label Buitelaar 2012 ¹²⁸ Open label Burton 2015 ¹³¹ Incorrect interventions Butter 1983 ¹³² Less than minimum duration Butter 1984 ¹³³ Less than minimum duration Camporeale 2013 ¹³⁵ Incorrect population Cantilena 2012 ¹³⁷ Incorrect population Cardo 2013 ¹³⁸ Open label Castellanos-ryan 2013 ¹⁴³ Incorrect interventions Castells 2011 ¹⁴⁴ Systematic review: checked for references Cetin 2015 ¹⁴⁵ Open label Chang 2009 ¹⁴⁷ Open label Chang 2009 ¹⁴⁷ Open label Chang 2012 ¹⁴⁸ No relevant outcomes Chantiluke 2015 ¹⁴⁹ No usable outcomes Chantiluke 2015 ¹⁴⁹ No usable outcomes Chantiluke 2015 ¹⁵⁰ Incorrect study design Chavez 2006 ¹⁵¹ Review: references checked Chen 2014 ¹⁵² Incorrect population Cheng-shannon 2004 ¹⁵³ Review: references checked Childress 2009 ¹⁵⁸ Inappropriate intervention Childress 2012 ¹⁵⁴ Open label Childress 2015 ¹⁵⁶ Incorrect population Childress 2015 ¹⁵⁶ Inappropriate intervention Childress 2015 ¹⁵⁶ Systematic review checked for references Cho 2011 ¹⁶⁰ Open label Chou 2017 ¹⁶¹ Non randomised study Classen 2013 ¹⁶³ Systematic review: study designs inappropriate		• • • • • •
Buitelaar 2007 128		•
Buitelaar 2009¹27 Open label Buitelaar 2012¹28 Open label Burton 2015¹3¹ Incorrect interventions Butter 1983¹3² Less than minimum duration Butter 1984¹3³ Less than minimum duration Camporeale 2013 ¹35 Incorrect population Cantilena 2012¹37 Incorrect population Cardo 2013¹38 Open label Castellanos-ryan 2013¹4³ Incorrect interventions Castells 2011¹44 Systematic review: checked for references Cetin 2015¹45 Open label Chang 2009¹47 Open label Chang 2009¹47 Open label Chang 2012¹48 No relevant outcomes Chantiluke 2015¹49 No usable outcomes Chantiluke 2015¹49 No usable outcomes Chantiluke 2015¹50 Incorrect study design Chavez 2006¹51 Review: references checked Chen 2014¹52 Incorrect population Cheng-shannon 2004¹53 Review: references checked Childress 2009 ¹58 Inappropriate intervention Childress 2012¹54 Open label Childress 2012¹54 Open label Childress 2015¹56 Inappropriate intervention Childress 2015¹56 Inappropriate intervention Ching 2012¹59 Systematic review checked for references Cho 2011¹60 Open label Chou 2017¹61 Non randomised study Classen 2013¹63 Systematic review: study designs inappropriate		
Buitelaar 2012 ¹²⁸ Open label Burton 2015 ¹³¹ Incorrect interventions Butter 1983 ¹³² Less than minimum duration Butter 1984 ¹³³ Less than minimum duration Camporeale 2013 ¹³⁵ Incorrect population Cantilena 2012 ¹³⁷ Incorrect population Cardo 2013 ¹³⁸ Open label Castellanos-ryan 2013 ¹⁴³ Incorrect interventions Castells 2011 ¹⁴⁴ Systematic review: checked for references Cetin 2015 ¹⁴⁵ Open label Chang 2009 ¹⁴⁷ Open label Chang 2012 ¹⁴⁸ No relevant outcomes Chantiluke 2015 ¹⁴⁹ No usable outcomes Chantiluke 2015 ¹⁵⁰ Incorrect study design Chavez 2006 ¹⁵¹ Review: references checked Chen 2014 ¹⁵² Incorrect population Cheng-shannon 2004 ¹⁵³ Review: references checked Childress 2009 ¹⁵⁸ Inappropriate intervention Childress 2012 ¹⁵⁴ Open label Childress 2015 ¹⁵⁶ Incorrect population Childress 2015 ¹⁵⁶ Inappropriate intervention Childress 2015 ¹⁵⁶ Inappropriate intervention Ching 2012 ¹⁵⁹ Systematic review checked for references Cho 2011 ¹⁶⁰ Open label Chou 2017 ¹⁶¹ Non randomised study Classen 2013 ¹⁶³ Systematic review: study designs inappropriate		
Burton 2015 ¹³¹ Incorrect interventions Butter 1983 ¹³² Less than minimum duration Butter 1984 ¹³³ Less than minimum duration Camporeale 2013 ¹³⁵ Incorrect population Cantilena 2012 ¹³⁷ Incorrect population Cardo 2013 ¹³⁸ Open label Castellanos-ryan 2013 ¹⁴³ Incorrect interventions Castells 2011 ¹⁴⁴ Systematic review: checked for references Cetin 2015 ¹⁴⁵ Open label Chang 2009 ¹⁴⁷ Open label Chang 2012 ¹⁴⁸ No relevant outcomes Chantiluke 2015 ¹⁴⁹ No usable outcomes Chantiluke 2015 ¹⁵⁰ Incorrect study design Chavez 2006 ¹⁵¹ Review: references checked Chen 2014 ¹⁵² Incorrect population Cheng-shannon 2004 ¹⁵³ Review: references checked Childress 2009 ¹⁵⁸ Inappropriate intervention Childress 2012 ¹⁵⁴ Open label Childress 2015 ¹⁵⁶ Incorrect population Childress 2015 ¹⁵⁶ Incorrect population Childress 2015 ¹⁵⁶ Inpapropriate intervention Childress 2015 ¹⁵⁶ Inappropriate intervention Ching 2012 ¹⁵⁹ Systematic review checked for references Chou 2011 ¹⁶⁰ Open label Chou 2017 ¹⁶¹ Non randomised study Classen 2013 ¹⁶³ Systematic review: study designs inappropriate		·
Butter 1983 ¹³² Less than minimum duration Butter 1984 ¹³³ Less than minimum duration Camporeale 2013 ¹³⁵ Incorrect population Cantilena 2012 ¹³⁷ Incorrect population Cardo 2013 ¹³⁸ Open label Castellanos-ryan 2013 ¹⁴³ Incorrect interventions Castells 2011 ¹⁴⁴ Systematic review: checked for references Cetin 2015 ¹⁴⁵ Open label Chang 2009 ¹⁴⁷ Open label Chang 2012 ¹⁴⁸ No relevant outcomes Chantiluke 2015 ¹⁵⁰ Incorrect study design Chavez 2006 ¹⁵¹ Review: references checked Chen 2014 ¹⁵² Incorrect population Cheng-shannon 2004 ¹⁵³ Review: references checked Childress 2009 ¹⁵⁸ Inappropriate intervention Childress 2012 ¹⁵⁴ Open label Childress 2015 ¹⁵⁶ Incorrect population Childress 2015 ¹⁵⁶ Inappropriate intervention Childress 2015 ¹⁵⁶ Inappropriate intervention Childress 2015 ¹⁵⁶ Inappropriate intervention Childress 2015 ¹⁵⁶ Systematic review checked for references Cho 2011 ¹⁶⁰ Open label Chou 2017 ¹⁶¹ Non randomised study Classen 2013 ¹⁶³ Systematic review: study designs inappropriate		·
Butter 1984¹³³ Less than minimum duration Camporeale 2013 ¹³5 Incorrect population Cardilena 2012¹³7 Incorrect population Cardo 2013¹³8 Open label Castellanos-ryan 2013¹⁴³ Incorrect interventions Castells 2011¹⁴⁴ Systematic review: checked for references Cetin 2015¹⁴⁵ Open label Chang 2009¹⁴7 Open label Chang 2012¹⁴8 No relevant outcomes Chantiluke 2015¹⁴9 No usable outcomes Chantiluke 2015¹⁵0 Incorrect study design Chavez 2006¹⁵¹ Review: references checked Chen 2014¹⁵2 Incorrect population Cheng-shannon 2004¹⁵3 Review: references checked Childress 2009 ¹⁵8 Inappropriate intervention Childress 2012¹⁵4 Open label Childress 2014¹⁵7 Incorrect population Childress 2014¹⁵7 Incorrect population Childress 2015¹⁵6 Inappropriate intervention Childress 2015¹⁵6 Inappropriate intervention Childress 2015¹⁵6 Inappropriate intervention Childress 2015¹⁵6 Systematic review checked for references Cho 2011¹⁶0 Open label Chou 2017¹⁶¹ Non randomised study Classen 2013¹⁶³ Systematic review: study designs inappropriate		
Camporeale 2013 ¹³⁵ Incorrect population Cartilena 2012 ¹³⁷ Incorrect population Cardo 2013 ¹³⁸ Open label Castellanos-ryan 2013 ¹⁴³ Incorrect interventions Castells 2011 ¹⁴⁴ Systematic review: checked for references Cetin 2015 ¹⁴⁵ Open label Chang 2009 ¹⁴⁷ Open label Chang 2012 ¹⁴⁸ No relevant outcomes Chantiluke 2015 ¹⁴⁹ No usable outcomes Chantiluke 2015 ¹⁵⁰ Incorrect study design Chavez 2006 ¹⁵¹ Review: references checked Chen 2014 ¹⁵² Incorrect population Cheng-shannon 2004 ¹⁵³ Review: references checked Childress 2009 ¹⁵⁸ Inappropriate intervention Childress 2012 ¹⁵⁴ Open label Childress 2014 ¹⁵⁷ Incorrect population Childress 2015 ¹⁵⁶ Inappropriate intervention Childress 2012 ¹⁵⁹ Systematic review checked for references Cho 2011 ¹⁶⁰ Open label Chou 2017 ¹⁶¹ Non randomised study Classen 2013 ¹⁶³ Systematic review: study designs inappropriate		
Cantilena 2012 ¹³⁷ Incorrect population Cardo 2013 ¹³⁸ Open label Castellanos-ryan 2013 ¹⁴³ Incorrect interventions Castells 2011 ¹⁴⁴ Systematic review: checked for references Cetin 2015 ¹⁴⁵ Open label Chang 2009 ¹⁴⁷ Open label Chang 2012 ¹⁴⁸ No relevant outcomes Chantiluke 2015 ¹⁴⁹ No usable outcomes Chantiluke 2015 ¹⁵⁰ Incorrect study design Chavez 2006 ¹⁵¹ Review: references checked Chen 2014 ¹⁵² Incorrect population Cheng-shannon 2004 ¹⁵³ Review: references checked Childress 2009 ¹⁵⁸ Inappropriate intervention Childress 2012 ¹⁵⁴ Open label Childress 2014 ¹⁵⁷ Incorrect population Childress 2015 ¹⁵⁶ Inappropriate intervention Childress 2015 ¹⁵⁶ Inappropriate intervention Childress 2011 ¹⁵⁹ Systematic review checked for references Cho 2011 ¹⁶⁰ Open label Chou 2017 ¹⁶¹ Non randomised study Classen 2013 ¹⁶³ Systematic review: study designs inappropriate	Camporeale 2013 135	Incorrect population
Cardo 2013 ¹³⁸ Open label Castellanos-ryan 2013 ¹⁴³ Incorrect interventions Castells 2011 ¹⁴⁴ Systematic review: checked for references Cetin 2015 ¹⁴⁵ Open label Chang 2009 ¹⁴⁷ Open label Chang 2012 ¹⁴⁸ No relevant outcomes Chantiluke 2015 ¹⁴⁹ No usable outcomes Chantiluke 2015 ¹⁵⁰ Incorrect study design Chavez 2006 ¹⁵¹ Review: references checked Chen 2014 ¹⁵² Incorrect population Cheng-shannon 2004 ¹⁵³ Review: references checked Childress 2009 ¹⁵⁸ Inappropriate intervention Childress 2012 ¹⁵⁴ Open label Childress 2014 ¹⁵⁷ Incorrect population Childress 2015 ¹⁵⁶ Inappropriate intervention Childress 2015 ¹⁵⁶ Inappropriate intervention Childress 2015 ¹⁵⁶ Systematic review checked for references Cho 2011 ¹⁶⁰ Open label Chou 2017 ¹⁶¹ Non randomised study Classen 2013 ¹⁶³ Systematic review: study designs inappropriate	•	
Castellanos-ryan 2013 ¹⁴³ Incorrect interventions Castells 2011 ¹⁴⁴ Systematic review: checked for references Cetin 2015 ¹⁴⁵ Open label Chang 2009 ¹⁴⁷ Open label Chang 2012 ¹⁴⁸ No relevant outcomes Chantiluke 2015 ¹⁴⁹ No usable outcomes Chantiluke 2015 ¹⁵⁰ Incorrect study design Chavez 2006 ¹⁵¹ Review: references checked Chen 2014 ¹⁵² Incorrect population Cheng-shannon 2004 ¹⁵³ Review: references checked Childress 2009 ¹⁵⁸ Inappropriate intervention Childress 2012 ¹⁵⁴ Open label Childress 2014 ¹⁵⁷ Incorrect population Childress 2015 ¹⁵⁶ Inappropriate intervention Childress 2015 ¹⁵⁶ Inappropriate intervention Childress 2011 ¹⁵⁹ Systematic review checked for references Cho 2011 ¹⁸⁰ Open label Chou 2017 ¹⁶¹ Non randomised study Classen 2013 ¹⁶³ Systematic review: study designs inappropriate	Cardo 2013 ¹³⁸	
Castells 2011 ¹⁴⁴ Systematic review: checked for references Cetin 2015 ¹⁴⁵ Open label Chang 2009 ¹⁴⁷ Open label Chang 2012 ¹⁴⁸ No relevant outcomes Chantiluke 2015 ¹⁴⁹ No usable outcomes Chantiluke 2015 ¹⁵⁰ Incorrect study design Chavez 2006 ¹⁵¹ Review: references checked Chen 2014 ¹⁵² Incorrect population Cheng-shannon 2004 ¹⁵³ Review: references checked Childress 2009 ¹⁵⁸ Inappropriate intervention Childress 2012 ¹⁵⁴ Open label Childress 2014 ¹⁵⁷ Incorrect population Childress 2015 ¹⁵⁶ Inappropriate intervention Ching 2012 ¹⁵⁹ Systematic review checked for references Cho 2011 ¹⁶⁰ Open label Chou 2017 ¹⁶¹ Non randomised study Classen 2013 ¹⁶³ Systematic review: study designs inappropriate	Castellanos-ryan 2013 ¹⁴³	•
Cetin 2015 ¹⁴⁵ Open label Chang 2009 ¹⁴⁷ Open label Chang 2012 ¹⁴⁸ No relevant outcomes Chantiluke 2015 ¹⁴⁹ No usable outcomes Chantiluke 2015 ¹⁵⁰ Incorrect study design Chavez 2006 ¹⁵¹ Review: references checked Chen 2014 ¹⁵² Incorrect population Cheng-shannon 2004 ¹⁵³ Review: references checked Childress 2009 ¹⁵⁸ Inappropriate intervention Childress 2012 ¹⁵⁴ Open label Childress 2014 ¹⁵⁷ Incorrect population Childress 2015 ¹⁵⁶ Inappropriate intervention Childress 2015 ¹⁵⁶ Inappropriate intervention Ching 2012 ¹⁵⁹ Systematic review checked for references Cho 2011 ¹⁶⁰ Open label Chou 2017 ¹⁶¹ Non randomised study Classen 2013 ¹⁶³ Systematic review: study designs inappropriate	·	Systematic review: checked for references
Chang 2012 ¹⁴⁸ No relevant outcomes Chantiluke 2015 ¹⁴⁹ No usable outcomes Chantiluke 2015 ¹⁵⁰ Incorrect study design Chavez 2006 ¹⁵¹ Review: references checked Chen 2014 ¹⁵² Incorrect population Cheng-shannon 2004 ¹⁵³ Review: references checked Childress 2009 ¹⁵⁸ Inappropriate intervention Childress 2012 ¹⁵⁴ Open label Childress 2014 ¹⁵⁷ Incorrect population Childress 2015 ¹⁵⁶ Inappropriate intervention Childress 2012 ¹⁵⁹ Systematic review checked for references Cho 2011 ¹⁶⁰ Open label Chou 2017 ¹⁶¹ Non randomised study Classen 2013 ¹⁶³ Systematic review: study designs inappropriate	Cetin 2015 ¹⁴⁵	•
Chang 2012 ¹⁴⁸ No relevant outcomes Chantiluke 2015 ¹⁴⁹ No usable outcomes Chantiluke 2015 ¹⁵⁰ Incorrect study design Chavez 2006 ¹⁵¹ Review: references checked Chen 2014 ¹⁵² Incorrect population Cheng-shannon 2004 ¹⁵³ Review: references checked Childress 2009 ¹⁵⁸ Inappropriate intervention Childress 2012 ¹⁵⁴ Open label Childress 2014 ¹⁵⁷ Incorrect population Childress 2015 ¹⁵⁶ Inappropriate intervention Childress 2012 ¹⁵⁹ Systematic review checked for references Cho 2011 ¹⁶⁰ Open label Chou 2017 ¹⁶¹ Non randomised study Classen 2013 ¹⁶³ Systematic review: study designs inappropriate	Chang 2009 ¹⁴⁷	Open label
Chantiluke 2015 ¹⁴⁹ No usable outcomes Chantiluke 2015 ¹⁵⁰ Incorrect study design Chavez 2006 ¹⁵¹ Review: references checked Chen 2014 ¹⁵² Incorrect population Cheng-shannon 2004 ¹⁵³ Review: references checked Childress 2009 ¹⁵⁸ Inappropriate intervention Childress 2012 ¹⁵⁴ Open label Childress 2014 ¹⁵⁷ Incorrect population Childress 2015 ¹⁵⁶ Inappropriate intervention Childress 2015 ¹⁵⁶ Inappropriate intervention Ching 2012 ¹⁵⁹ Systematic review checked for references Cho 2011 ¹⁶⁰ Open label Chou 2017 ¹⁶¹ Non randomised study Classen 2013 ¹⁶³ Systematic review: study designs inappropriate		·
Chavez 2006 ¹⁵¹ Review: references checked Chen 2014 ¹⁵² Incorrect population Cheng-shannon 2004 ¹⁵³ Review: references checked Childress 2009 ¹⁵⁸ Inappropriate intervention Childress 2012 ¹⁵⁴ Open label Childress 2014 ¹⁵⁷ Incorrect population Childress 2015 ¹⁵⁶ Inappropriate intervention Ching 2012 ¹⁵⁹ Systematic review checked for references Cho 2011 ¹⁶⁰ Open label Chou 2017 ¹⁶¹ Non randomised study Classen 2013 ¹⁶³ Systematic review: study designs inappropriate		No usable outcomes
Chen 2014 ¹⁵² Incorrect population Cheng-shannon 2004 ¹⁵³ Review: references checked Childress 2009 ¹⁵⁸ Inappropriate intervention Childress 2012 ¹⁵⁴ Open label Childress 2014 ¹⁵⁷ Incorrect population Childress 2015 ¹⁵⁶ Inappropriate intervention Ching 2012 ¹⁵⁹ Systematic review checked for references Cho 2011 ¹⁶⁰ Open label Chou 2017 ¹⁶¹ Non randomised study Classen 2013 ¹⁶³ Systematic review: study designs inappropriate	Chantiluke 2015 ¹⁵⁰	Incorrect study design
Cheng-shannon 2004 ¹⁵³ Review: references checked Childress 2009 ¹⁵⁸ Inappropriate intervention Childress 2012 ¹⁵⁴ Open label Childress 2014 ¹⁵⁷ Incorrect population Childress 2015 ¹⁵⁶ Inappropriate intervention Ching 2012 ¹⁵⁹ Systematic review checked for references Cho 2011 ¹⁶⁰ Open label Chou 2017 ¹⁶¹ Non randomised study Classen 2013 ¹⁶³ Systematic review: study designs inappropriate	Chavez 2006 ¹⁵¹	Review: references checked
Childress 2009 ¹⁵⁸ Inappropriate intervention Childress 2012 ¹⁵⁴ Open label Childress 2014 ¹⁵⁷ Incorrect population Childress 2015 ¹⁵⁶ Inappropriate intervention Ching 2012 ¹⁵⁹ Systematic review checked for references Cho 2011 ¹⁶⁰ Open label Chou 2017 ¹⁶¹ Non randomised study Classen 2013 ¹⁶³ Systematic review: study designs inappropriate	Chen 2014 ¹⁵²	Incorrect population
Childress 2012 ¹⁵⁴ Open label Childress 2014 ¹⁵⁷ Incorrect population Childress 2015 ¹⁵⁶ Inappropriate intervention Ching 2012 ¹⁵⁹ Systematic review checked for references Cho 2011 ¹⁶⁰ Open label Chou 2017 ¹⁶¹ Non randomised study Classen 2013 ¹⁶³ Systematic review: study designs inappropriate	Cheng-shannon 2004 ¹⁵³	Review: references checked
Childress 2014 ¹⁵⁷ Incorrect population Childress 2015 ¹⁵⁶ Inappropriate intervention Ching 2012 ¹⁵⁹ Systematic review checked for references Cho 2011 ¹⁶⁰ Open label Chou 2017 ¹⁶¹ Non randomised study Classen 2013 ¹⁶³ Systematic review: study designs inappropriate	Childress 2009 158	Inappropriate intervention
Childress 2015 ¹⁵⁶ Inappropriate intervention Ching 2012 ¹⁵⁹ Systematic review checked for references Cho 2011 ¹⁶⁰ Open label Chou 2017 ¹⁶¹ Non randomised study Classen 2013 ¹⁶³ Systematic review: study designs inappropriate	Childress 2012 ¹⁵⁴	Open label
Ching 2012 ¹⁵⁹ Systematic review checked for references Cho 2011 ¹⁶⁰ Open label Chou 2017 ¹⁶¹ Non randomised study Classen 2013 ¹⁶³ Systematic review: study designs inappropriate	Childress 2014 ¹⁵⁷	Incorrect population
Cho 2011 ¹⁶⁰ Open label Chou 2017 ¹⁶¹ Non randomised study Classen 2013 ¹⁶³ Systematic review: study designs inappropriate	Childress 2015 ¹⁵⁶	Inappropriate intervention
Chou 2017 ¹⁶¹ Non randomised study Classen 2013 ¹⁶³ Systematic review: study designs inappropriate	Ching 2012 ¹⁵⁹	Systematic review checked for references
Classen 2013 ¹⁶³ Systematic review: study designs inappropriate	Cho 2011 ¹⁶⁰	Open label
, , , , , , , , , , , , , , , , , , , ,	Chou 2017 ¹⁶¹	Non randomised study
Classen 2013 ¹⁶⁴ Incorrect study design	Classen 2013 ¹⁶³	Systematic review: study designs inappropriate
-	Classen 2013 ¹⁶⁴	Incorrect study design
Classen 2013 ¹⁶⁵ Incorrect study design	Classen 2013 ¹⁶⁵	Incorrect study design

Study	Exclusion reason
Coghill 2010 ¹⁶⁶	Systematic review checked for references
Coghill 2014 ¹⁶⁹	Systematic review: study designs inappropriate. open label
Cohen-yavin 2009 ¹⁷³	Open label
Collins 2013 ¹⁷⁴	Not article
Comer 2013 ¹⁷⁵	Incorrect interventions
Connor 1994 ¹⁷⁹	Incorrect study design
Connor 2013 ¹⁸²	Incorrect study design
Connor 2014 ¹⁸⁰	References checked
Corkum 2008 ¹⁸³	Incorrect duration
Cornforth 2010 ¹⁸⁴	Review: references checked
Correia Filho 2005 ¹⁸⁵	Incorrect method of diagnosis
Cortese 2012 ¹⁸⁶	No outcomes of interest
Costa 2013 ¹⁸⁷	Incorrect duration
Cottrell 2008 ¹⁸⁸	Included in the economic review
Covey 2010 ¹⁹¹	Inappropriate comparison
Covey 2011 ¹⁸⁹	No relevant outcomes
Covey 2015 ¹⁹⁰	No useable outcomes
Cox 2008 ¹⁹³	No relevant outcomes
Cox 2012 ¹⁹²	Open label
Cubillo 2014 ¹⁹⁴	Incorrect duration
Cubillo 2014 ¹⁹⁵	Incorrect duration
Cutler 2010 ¹⁹⁶	Conference abstract
Dean 2011 ²⁰¹	Incorrect population
Deputy 2002 ²⁰³	Not article
Devito 2009 ²⁰⁴	Incorrect study design
Dinca 2005 ²⁰⁵	Review: references checked
Dittmann 2009 ²⁰⁹	Open label
Doig 2008 ²¹⁰	Incorrect study design
Donnelly 1986 ²¹²	Incorrect population (diagnosis)
Dopfner 2011 ²¹³	Less than minimum duration
Dupaul 2012 ²¹⁴	Incorrect duration
Durell 2014 ²¹⁷	Erratum
Epstein 2011 ²¹⁹	Incorrect duration
Fabiano 2007 ²²²	Incorrect interventions
Fabiano 2010 ^{223, 230}	Incorrect interventions
Farah 2009 ²²⁴	Incorrect population
Farah 2009 ²²⁵	No relevant outcomes
Faraone 2007 ²³⁰	Incorrect intervention
Faraone 2009 ²²⁶	Review: references checked
Faraone 2009 ²²⁸	No usable outcomes
Faraone 2010 ²²⁷	Review: references checked
Faraone 2012 ²²⁹	Incorrect duration
Farmer 2015 ²³¹	Incorrect interventions
Farmer 2016 ²³²	No useable outcomes
Fernandez-jaen 2013 ²³³	Incorrect study design
J	,

Study	Exclusion reason
Findling 2006 ²⁴²	Incorrect population
Findling 2007 ²⁴³	Incorrect duration
Findling 2008 ²³⁶	Not article
Findling 2008 ²³⁸	Open label
Findling 2009 ²⁴⁵	Open label
Findling 2010 ²³⁴	Open label
Findling 2010 ²⁴⁰	Open label
Findling 2010 ²⁴⁴	Incorrect intervention
Findling 2011 ²³⁷	Incorrect population
Findling 2013 ²³⁹	Incorrect interventions
Findling 2014 ²⁴¹	Incorrect population
Fitzpatrick 1990 ²⁴⁶	Incorrect study design
Flapper 2008 ²⁴⁷	Open label
Fortier 2013 ²⁴⁹	Inappropriate comparison
Foster 2007 ²⁵⁰	Incorrect interventions
Fox 2014 ²⁵¹	No relevant outcomes
Fredriksen 2014 ²⁵²	Open label
Froehlich 2011 ²⁵⁴	No usable outcomes
Froehlich 2014 ²⁵³	Incorrect duration
Fuentes 2013 ²⁵⁵	Open label
Fung 2016 ²⁵⁶	Review: references checked
Gadow 2011 ²⁵⁹	Incorrect study design
Gadow 2016 ²⁵⁸	Incorrect population
Gallucci 2006 ²⁶³	Incorrect study design
Garfinkel 1983 ²⁶⁴	Incorrect duration
Garg 2014 ²⁶⁵	Open label
Garg 2015 ²⁶⁶	Open label
Gau 2010 ²⁶⁸	Open label
Gawrilow 2016 ²⁶⁹	Incorrect interventions
Gehricke 2009 ²⁷⁰	Incorrect study design
Gehricke 2011 ²⁷¹	Incorrect study design
Geller 2007 ²⁷²	Inappropriate washout prior to study
Ghanizadeh 2012 ²⁷³	Incorrect intervention
Ghanizadeh 2013 ²⁷⁴	Incorrect interventions
Ghuman 2007 ²⁷⁶	Incorrect duration
Giblin 2011 ²⁷⁷	Less than minimum duration
Ginsberg 2011 ²⁷⁹	Open label
Ginsberg 2012 ²⁸¹	Open label
Ginsberg 2014 ²⁸⁰	Open label
Gittelman-klein 1976 ²⁸³	Inappropriate method of diagnosis
Goez 2012 ²⁸⁴	Incorrect duration
Gonzalez-Carpio Hernandez 2016 ²⁸⁵	Incorrect study design
Gonzalez-heydrich 2010 ²⁸⁶	Incorrect duration
Grant 2015 ²⁸⁹	Conference abstract
Green 2011 ²⁹⁰	Incorrect duration

Study	Exclusion reason
Greenhill 2003 ²⁹⁵	Incorrect interventions
Greenhill 2006 ²⁹²	Wrong population
Greenhill 2006 ²⁹⁴	Wrong population
Grizenko 2010 ²⁹⁷	Incorrect duration
Grizenko 2012 ²⁹⁸	Incorrect duration
Grizenko 2013 ²⁹⁶	Incorrect duration
Groom 2013 ²⁹⁹	Incorrect duration
Guardiola 1999 ³⁰⁰	Not in English
Gunther 2010 ³⁰¹	No useable outcomes
Guo 2013 ³⁰²	Conference abstract
Gustafsson 2010 ³⁰³	Incorrect interventions
Haas 2008 ³⁰⁴	Open label
Haghighat 2014 ³⁰⁵	Not article
Hammerness 2009 ³⁰⁸	Review: references checked
Hammerness 2013 ³⁰⁷	Open label
Handen 2000 ³¹⁰	Incorrect duration
Handen 2008 ³¹¹	Incorrect duration
Handen 2011 ³¹²	Incorrect study design
Hardan 2005 ³¹³	Incorrect study design
Harfterkamp 2013 ³¹⁴	Open label
Harfterkamp 2015 ³¹⁷	Post hoc. open label.
Hazell 2003 ³²⁰	Combination intervention
Hazell 2006 ³¹⁹	Incorrect study design
Hazell 2009 ³¹⁸	Incorrect study design
Heffner 2013 ³²¹	No relevant outcomes
Hellwig-brida 2011 ³²²	Incorrect study design
Helseth 2015 ³²³	Incorrect study design
Heriot 2008 ³²⁴	Incorrect study design
Herring 2012 ³²⁵	Incorrect interventions
Hervas 2014 ³²⁶	Inappropriate method of diagnosis
Hester 2010 ³²⁷	Incorrect population
Hilton 2013 ³²⁸	Incorrect population
Hirata 2014 ³²⁹	Open label
Hoebert 2009 ³³⁰	Incorrect study design
Holden 2013 ³³¹	Not guideline condition
Hong 2009 ³³²	Inappropriate comparison
Hong 2014 ³³³	Incorrect study design
Hosenbocus 2009 ³³⁴	Review: references checked
Howard 2015 ³³⁵	Incorrect interventions
Huizink 2009 ³³⁶	Incorrect interventions
Hurt 2011 ³³⁷	Incorrect population
Hurwitz 2012 ³³⁸	Systematic review: study designs inappropriate
Huss 2014 ³³⁹	Post hoc analysis
Huss 2014 ³⁴⁰	Incorrect population
lalongo 1994 ³⁴²	Incorrect study design
-	,

Study	Exclusion reason
Ironside 2010 ³⁴³	No relevant outcomes
Ishii-takahashi 2015 ³⁴⁴	Correction
Jacobi-polishook 2009345	No relevant outcomes
Jahromi 2009 ³⁴⁸	Incorrect duration
Jain 2007 ³⁵²	Incorrect interventions
Jain 2013 ³⁵⁰	Systematic review: study designs inappropriate
Jans 2012 ³⁵³	Inappropriate intervention
Jaselskis 1992 ³⁵⁴	Incorrect population
Jasinski 2008 ³⁵⁵	No usable outcomes
Jasinski 2009 ³⁵⁶	No usable outcomes
Jin 2013 ³⁵⁸	Open label
Johnston 2014 ³⁵⁹	Incorrect interventions
Jordan 2012 ³⁶⁰	Incorrect study design
Jucaite 2014 ³⁶¹	Incorrect interventions
Kandemir 2014 ³⁶³	Background information
Kaplan 2004 ³⁶⁴	Subgroup analysis
Kay 2009 ³⁶⁵	Incorrect population
Keating 2011 ³⁶⁶	Not article
Kent 2013 ³⁶⁸	Open label
Keulers 2007 ³⁶⁹	Open label
Khodadust 2012 ³⁷⁰	Incorrect interventions
Kim 2009 ³⁷¹	Open label
King 2009 ³⁷³	Less than minimum duration
Koblan 2015 ³⁷⁴	Incorrect interventions
Kollins 2006 ³⁷⁵	Protocol only
Kollins 2009 ³⁷⁶	Incorrect duration
Kollins 2013 ³⁸⁰	Incorrect duration
Kollins 2014 ³⁷⁷	Incorrect comparison
Konstenius 2010 ³⁸²	Incorrect population
Konstenius 2013 ³⁸³	No useable outcomes
Konstenius 2013 ³⁸⁵	No useable outcomes
Konstenius 2014 ³⁸⁴	Incorrect interventions
Krakowski 1965388	Inappropriate method of diagnosis
Kratochvil 2007389	Incorrect population
Kubas 2012 ³⁹²	No useable outcomes
Kupietz 1988 ³⁹⁴	Incorrect population
Lamberti 2016 ³⁹⁶	Open label
Law 1999 ³⁹⁷	No usable outcomes
Leblanc 2005 ³⁹⁸	Incorrect interventions
Leddy 2009 ³⁹⁹	No relevant outcomes
Lee 2013 ⁴⁰⁰	–Open label design
Lerer 1977 ⁴⁰³	No usable outcomes
Lerer 1979 ⁴⁰²	No usable outcomes
Leuchter 2014 ⁴⁰⁴	No relevant outcomes
Levin 2007 ⁴⁰⁵	Incorrect interventions

Study	Exclusion reason
Levin 2015 ⁴⁰⁶	Incorrect interventions
Li 2010 ⁴⁰⁹	Incorrect interventions
Li 2011 ⁴⁰⁷	Incorrect interventions
Li 2013 ⁴⁰⁸	Incorrect interventions
Lin 2014 ⁴¹⁰	Incorrect interventions
Lin 2016 ⁴¹¹	
Lin 2017 ⁴¹²	No useable outcomes No usable outcomes
Lion-francois 2014 ⁴¹³	
Liu 2011 ⁴¹⁴	Incorrect population
	Commentary
Logemann 2013 ⁴¹⁶	Incorrect duration
Loo 2016 ⁴¹⁷	No useable outcomes
Lufi 2007 ⁴¹⁹	No useable outcomes
Luman 2015 ⁴²⁰	Incorrect duration
Lyon 2010 ⁴²¹	Incorrect study design
Lyon 2011 ⁴²²	Incorrect interventions
Malone 2009 ⁴²³	Incorrect study design
Manor 2013 ⁴²⁴	Incorrect interventions
Manor 2014 ⁴²⁵	Incorrect interventions
Manos 2009 ⁴²⁶	Inappropriate comparison
Marchant 2010 ⁴²⁷	Open label
Marchant 2011428	Open label
Marchant 2011 ⁴²⁹	Incorrect interventions
Martin 2007 ⁴³¹	Incorrect duration
Martin 2014 ⁴³²	Incorrect duration
Martins 2004 ⁴³³	Inappropriate comparison
Mattes 1984 ⁴³⁴	Incorrect population
Mattingly 2012 ⁴³⁵	Open label
Mattos 2013 ⁴³⁸	Open label
Mattos 2014 ⁴³⁷	References checked
Matza 2004 ⁴⁴⁰	Incorrect study design
Matza 2007 ⁴³⁹	Incorrect study design
McCracken 2016441	Incorrect study design
Mcgough 2006 ⁴⁴²	Incorrect duration
Mcgough 2012 ⁴⁴³	Incorrect study design
Mcinnes 2007444	Less than minimum duration
Mcrae-clark 2010 ⁴⁴⁵	Incorrect interventions
Meisel 2013 ⁴⁴⁷	Incorrect interventions
Michelson 2002448	Conference abstract
Michelson 2004 ⁴⁵¹	Incorrect interventions
Mikami 2009 ⁴⁵³	No usable outcomes
Mikkelsen 1982454	Incorrect study design
Miller 2007 ⁴⁵⁵	Incorrect duration
Mohammadi 2012 ⁴⁵⁹	Incorrect interventions (combination)
Mohammadi 2015 ⁴⁵⁸	Incorrect interventions
Monuteaux 2007 ⁴⁶¹	Incorrect interventions

Study	Exclusion reason
Moorthy 2015 ⁴⁶²	Incorrect interventions
Morash-Conway 2016 ⁴⁶³	Incorrect study design
Moriyama 2013 ⁴⁶⁴	Review: references checked
Moshe 2012 ⁴⁶⁵	Less than minimum duration
Muir 2010 ⁴⁶⁶	No primary research
Muniz 2008 ⁴⁶⁷	Incorrect duration
Murray 2011 ⁴⁶⁸	Incorrect population
Nandam 2011 ⁴⁷²	Incorrect population
Newcorn 2006 ⁴⁷⁷	Abstract
Newcorn 2010 ⁴⁸⁰	Open label
Newcorn 2016 ⁴⁷⁵	Incorrect population
Ni 2013 ⁴⁸²	No relevant outcomes
Ni 2016 ⁴⁸¹	Incorrect study design
Niederhofer 2012 ⁴⁸³	Incorrect interventions
Nunes 2013 ⁴⁸⁴	Incorrect interventions
Ogrim 2013 ⁴⁸⁵	Inappropriate comparison
Olsen 2012 ⁴⁸⁶	Incorrect interventions
Overtoom 2009 ⁴⁸⁸	Incorrect duration
Owen 2009 ⁴⁸⁹	Incorrect population (not ADHD)
Owens 2016 ⁴⁹⁰	Incorrect study design
Parker 2013 ⁴⁹²	Review: references checked
Pataki 1993 ⁴⁹³	Inappropriate washout period
Pearson 2013 ⁴⁹⁵	Incorrect duration
Pelham 2011 ⁴⁹⁷	Less than minimum duration
Pelham 2014 ⁴⁹⁶	Open label dose comparison no washout
Perez-alvarez 2009 ⁴⁹⁸	Incorrect interventions
Peterson 2008 ⁴⁹⁹	Review: references checked
Philipsen 2014 ⁵⁰⁰	Protocol only
Philipsen 2015 ⁵⁰¹	Incorrect interventions
Pierce 2010 ⁵⁰²	Open label
Pollak 2010 ⁵⁰⁴	Less than minimum duration.
Posey 2007 ⁵⁰⁵	Inappropriate washout period
Potter 2008 ⁵⁰⁷	Incorrect duration
Potter 2014 ⁵⁰⁶	Incorrect intervention
Prada 2015 ⁵⁰⁸	Incorrect study design
Prasad 2007 ⁵¹⁰	Open label
Prasad 2009 ⁵⁰⁹	Incorrect study design
Prince 2000 ⁵¹¹	Open label design
Pringsheim 2011 ⁵¹²	SR checked for references
Punja 2012 ⁵¹³	Protocol
Ramtvedt 2013 ⁵¹⁵	Incorrect study design
Ramtvedt 2014 ⁵¹⁴	Incorrect study design
Ramtvedt 2014 ⁵¹⁶	Incorrect study design
Rapoport 1974 ⁵¹⁷	Inappropriate method of diagnosis
Rapport 2008 ⁵¹⁸	Inappropriate washout period

ion reason deline condition ol r: references checked ct duration
ol r: references checked
r: references checked
ct duration
ct study design
ct population
ct study design
ct interventions
an minimum duration
ct population
vant outcomes
ct study design
ct duration
vant outcomes
ct study design
ct study design
ct interventions
ct duration
(not systematic)
ct study design
priate comparison
vant outcomes
ct study design
ct study design
ct interventions
an minimum duration
ct population
an minimum duration.
priate comparison
ct interventions
ct interventions
abel
ct study design
ct study design
ct study design
ct population (not ADHD)
ct study design
an minimum duration
nces checked
an minimum duration
an minimum duration
priate comparison
able outcomes
ct duration

Study	Exclusion reason
Snyder 2002 ⁵⁸⁰	Incorrect interventions
So 2008 ⁵⁸¹	Incorrect interventions
Sobanski 2008 ⁵⁸³	Open label
Sobanski 2012 ⁵⁸²	Open label
Solanto 2009 ⁵⁸⁴	Crossover no washout. Inappropriate washout period
Sonuga-barke 2007 ⁵⁸⁶	Incorrect duration
Sonuga-barke 2008 ⁵⁸⁸	No usable outcomes
Sonuga-barke 2009 ⁵⁸⁵	Crossover with no washout
Sonuga-barke 2009 ⁵⁸⁷	Incorrect duration
Spencer 2007 ⁵⁹⁴	Incorrect interventions
Spencer 2008 ⁵⁹⁵	Incorrect interventions
Spencer 2008 ⁵⁹⁶	Incorrect intervention
Spencer 2009 ⁵⁸⁹	Incorrect duration
Spencer 2011 ⁵⁹⁷	Incorrect population
Stein 2011 ⁶⁰⁰	Less than minimum duration
Steiner 2014 ⁶⁰¹	Incorrect interventions
Stocks 2012 ⁶⁰²	Open label
Strand 2012 ⁶⁰³	No relevant outcomes
Stray 2009 ⁶⁰⁴	No relevant outcomes
Su 2016 ⁶⁰⁵	Incorrect study design
Sung 2010 ⁶⁰⁶	Review: references checked
Surman 2010 ⁶⁰⁷	Incorrect interventions
Svanborg 2009 ⁶¹⁰	Incorrect intervention (combination)
Svanborg 2009 ⁶⁰⁹	Incorrect intervention (combination)
Swanson 2006 ⁶¹²	Incorrect population
Swanson 2006 ⁶¹¹	No relevant outcomes
Swearingen 2007 ⁶¹³	Incorrect population
Szobot 2008 ⁶¹⁴	No useable outcomes
Takahashi 2014 ⁶¹⁵	Wrong population
Tamm 2007 ⁶¹⁸	No relevant outcomes
Tamm 2012 ⁶¹⁷	Inappropriate comparison
Taragin 2013 ⁶¹⁹	Incorrect study design
Tebartz van Elst 2016622	Incorrect study design
Tehrani-doost 2008 ⁶²³	Inappropriate comparison. Less than minimum duration. Open label
Tellechea 1991624	Incorrect population
Ter-stepanian 2010626	Incorrect duration
The MTA Cooperative Group 1999 ¹	Inappropriate interventions
Thomson 2009627	Systematic review checked for references
Thomson 2009 ⁶²⁸	Systematic review is not relevant to review question or unclear PICO
Thurstone 2010 ⁶²⁹	Incorrect interventions (combination)
Torrioli 2008 ⁶³⁰	Incorrect interventions
Trzepacz 2011 ⁶³⁴	No relevant outcomes
Tucha 2011 ⁶³⁵	No relevant outcomes

Study	Exclusion reason
Upadhyaya 2013 ⁶³⁶	Incorrect population
Upadhyaya 2015 ⁶³⁷	No relevant outcomes
Van der donk 2013 ⁶³⁸	Incorrect interventions
Van der kolk 2014 ⁶⁴⁰	Incorrect study design
Van der meer 2013 ⁶⁴¹	Open label
Van der oord 2007 ⁶⁴³	Incorrect interventions
Van der oord 2008 ⁶⁴²	Review: references checked
Verster 2008 ⁶⁴⁵	No usable outcomes
Verster 2010 ⁶⁴⁶	-Incorrect population
Warden 2012 ⁶⁴⁸	Combination. No relevant outcomes
Waxmonsky 2008 ⁶⁴⁹	Incorrect duration
Waxmonsky 2011 ⁶⁵⁰	Dose comparison
Waxmonsky 2014 ⁶⁵¹	Incorrect population
Weber 2008 ⁶⁵²	Incorrect interventions
Wehmeier 2007 ⁶⁵⁴	Single arm open label
Weisler 2009 ⁶⁵⁹	No usable outcomes
Weisler 2012 ⁶⁶⁰	Incorrect interventions
Weiss 2004 ⁶⁶⁴	Incorrect interventions
Weiss 2006 ⁶⁶¹	Incorrect interventions
Weiss 2012 ⁶⁶²	Incorrect interventions
Wender 2011 ⁶⁶⁵	Open label
Werry 1980 ⁶⁶⁸	Inappropriate method of diagnosis
Westover 2013 ⁶⁶⁹	No relevant outcomes
Wigal 2004 ⁶⁷³	Inappropriate intervention
Wigal 2005 ⁶⁸⁰	Inappropriate intervention
Wigal 2006 ⁶⁸⁷	No results reported
Wigal 2010 ⁶⁷⁴	Conference abstract
Wigal 2010 ⁶⁷⁸	Open label
Wigal 2010 ⁶⁷⁹	No usable outcomes
Wigal 2010 ⁶⁸⁶	Less than minimum duration
Wigal 2011 ⁶⁸³	Less than minimum duration
Wigal 2011 ⁶⁷⁷	Less than minimum duration
Wigal 2011 ⁶⁸⁵	Less than minimum duration
Wigal 2012 ⁶⁸⁴	Less than minimum duration. Inappropriate comparison
Wigal 2013 ⁶⁷⁵	Less than minimum duration
Wigal 2014 ⁶⁷⁶	Incorrect population
Wigal 2015 ⁶⁸¹	Less than minimum duration
Wigal 2016 ⁶⁸²	Less than minimum duration
Wilens 2006 ⁶⁹⁴	Incorrect population
Wilens 2008 ⁶⁹⁰	Incorrect intervention (wrong drugs)
Wilens 2008 ⁶⁹³	Inappropriate intervention
Wilens 2010 ⁶⁹²	Incorrect interventions
Wilens 2011 ⁶⁸⁸	No relevant outcomes
Williams 2010 ⁶⁹⁶	Incorrect study design
Williamson 2014 ⁶⁹⁷	Incorrect study design
vviiiai113011 ZU 17	moon ou study design

Study	Exclusion reason
Winhusen 2010 ⁷⁰⁰	Inappropriate comparison
Winhusen 2010 ⁶⁹⁹	Inappropriate comparison
Winhusen 2011 ⁶⁹⁸	No outcomes of interest reported
Witt 2008 ⁷⁰¹	Open label
Wolraich 2001 ⁷⁰²	Wrong population
Wong 2012 ⁷⁰³	No usable outcomes
Yang 2012 ⁷⁰⁴	Open label
Yang 2015 ⁷⁰⁵	Incorrect interventions
Yellin am 1978 ⁷⁰⁶	Inappropriate method of diagnosis
Yepes 1977 ⁷⁰⁷	Inappropriate method of diagnosis
Yildiz 2011 ⁷⁰⁸	Open label
Yilmaz 2013 ⁷⁰⁹	No relevant outcomes
Young 2014 ⁷¹⁰	No useable outcomes
Zeni 2009 ⁷¹³	Incorrect design
Zheng 2015 ⁷¹⁴	Incorrect design

I.2 Excluded health economic studies

I.2.1 Pharmacological efficacy

Table 135: Studies excluded from the health economic review

Reference	Reason for exclusion
Donnelly 2004 ²¹¹	This study was assessed as not applicable, because the cost year (2000) is prior to a 15 year cut-off that the guideline employs for economic evaluations. It is also not using QALYs and there is other evidence that is therefore more applicable.
Gilmore & Milne 2001 ²⁷⁸	This study was assessed as not applicable because the cost year is 1997 and it is therefore before the guideline date cut-off. The measure used to generate QALY's (IHRQL) is also not a measure commonly used by NICE.
The MTA Co-operative study Jensen et al., 2005 Foster et al., 2007 ²⁵⁰	This study was assessed as not applicable because it is a US study and there may be more applicable evidence. The date of costs is also before the guideline date cut-off (2001). The outcomes are also not in QALYs (cost per 'normalised' child, and cost per change on CIS-ES).
Narayan & Hay 2004 ⁴⁷³	This study was assessed as not applicable because it is a US study and there may be more applicable evidence. The measure used to generate QALY's (IHRQL) is also not a measure commonly used by NICE.
Zupancic 1998 ⁷¹⁸	This study was assessed as not applicable because of the perspective (Canadian third party payer). The cost year was also before the guideline date cut-off (1997). The outcome is also not

Reference	Reason for exclusion
	QALYs (Change in Conners' teacher rating scale)

I.2.2 Pharmacological sequencing

None

Appendix J: Research recommendations

J.1 Medication choice in people with co-existing conditions

Research question: What is the clinical and cost effectiveness of ADHD medications in people with ADHD and tic disorders, a history of psychosis or mania, or emotional dysregulation?

Why this is important:

This guideline did not identify any evidence to justify different medication choices in the groups with ADHD and tic disorders, a history of psychosis or mania, or emotional dysregulation. These groups are often excluded from trials. There are reasons (for example, mechanism of action of medication options, previous reports of adverse events) to suspect that these groups may respond differently to different drugs but a lack of trials to confirm this. Primarily there are some concerns that stimulant medication may worsen the symptoms of any of these co-existing conditions and therefore non-stimulant medication should be preferred.

Criteria for selecting high-priority research recommendations:

PICO question Population: Children, young people and adults with ADHD and tic disorders Children, young people and adults with ADHD and history of psychosis/mania Children, young people and adults with ADHD and emotional dysregulation Intervention(s): stimulant medication (methylphenidate, lisdexamfetamine, dexamfetamine) Comparison: non-stimulant medication (atomoxetine, guanfacine), placebo Outcome(s): quality of life, ADHD symptoms (total, inattention, hyperactivity) assessed by neutral observer and reported as continuous and dichotomous responder outcomes, medication use, behavioural measures, co-existing condition specific outcomes (e.g. emotional dysregulation, tics, psychotic episodes), discontinuations, serious adverse events Potential to improve care of people with ADHD and these co-morbidities (reduce unnecessary adverse events, allow for most efficient prescribing) Relevance to NICE guidance Relevance to the NHS National priorities Current evidence base NICE ADHD guideline Very little evidence in any of these specific subgroups and if any available, principally comparing one medication with placebo as opposed to head to head comparisons There is a lack of evidence measuring the long term effects of treatments for ADHD. As a chronic lifelong condition it is imperative trials have longer follow up measuring the benefits and risks of treatments. Research would reduce inequality in people with co-existing conditions receiving inappropriate care Study design RCT N/A	Criteria for selecting i	nign-priority research recommendations:
Children, young people and adults with ADHD and history of psychosis/mania Children, young people and adults with ADHD and emotional dysregulation Intervention(s): stimulant medication (methylphenidate, lisdexamfetamine, dexamfetamine) Comparison: non-stimulant medication (atomoxetine, guanfacine), placebo Outcome(s): quality of life, ADHD symptoms (total, inattention, hyperactivity) assessed by neutral observer and reported as continuous and dichotomous responder outcomes, medication use, behavioural measures, co-existing condition specific outcomes (e.g. emotional dysregulation, tics, psychotic episodes), discontinuations, serious adverse events Importance to patients or the population Relevance to NICE guidance Relevance to the NHS Current evidence base NICE ADHD guideline Very little evidence in any of these specific subgroups and if any available, principally comparing one medication with placebo as opposed to head to head comparisons There is a lack of evidence measuring the long term effects of treatments for ADHD. As a chronic lifelong condition it is imperative trials have longer follow up measuring the benefits and risks of treatments. Equality Research would reduce inequality in people with co-existing conditions receiving inappropriate care	PICO question	Population:
psychosis/mania Children, young people and adults with ADHD and emotional dysregulation Intervention(s): stimulant medication (methylphenidate, lisdexamfetamine, dexamfetamine) Comparison: non-stimulant medication (atomoxetine, guanfacine), placebo Outcome(s): quality of life, ADHD symptoms (total, inattention, hyperactivity) assessed by neutral observer and reported as continuous and dichotomous responder outcomes, medication use, behavioural measures, co-existing condition specific outcomes (e.g. emotional dysregulation, tics, psychotic episodes), discontinuations, serious adverse events Importance to patients or the population Relevance to NICE guidance Relevance to the NHS National priorities Current evidence base NICE ADHD guideline Current evidence base NICE ADHD guideline Current evidence base NICE ADHD guideline Current evidence base Requality Research would reduce inequality in people with co-existing conditions Research would reduce inequality in people with co-existing conditions Research would reduce inequality in people with co-existing conditions		Children, young people and adults with ADHD and tic disorders
dysregulation Intervention(s): stimulant medication (methylphenidate, lisdexamfetamine, dexamfetamine) Comparison: non-stimulant medication (atomoxetine, guanfacine), placebo Outcome(s): quality of life, ADHD symptoms (total, inattention, hyperactivity) assessed by neutral observer and reported as continuous and dichotomous responder outcomes, medication use, behavioural measures, co-existing condition specific outcomes (e.g. emotional dysregulation, tics, psychotic episodes), discontinuations, serious adverse events Importance to patients or the population Relevance to NICE guidance Relevance to the NHS National priorities Current evidence base Allow for update and changes to recommendations on prescribing) NICE ADHD guideline Very little evidence in any of these specific subgroups and if any available, principally comparing one medication with placebo as opposed to head to head comparisons There is a lack of evidence measuring the long term effects of treatments for ADHD. As a chronic lifelong condition it is imperative trials have longer follow up measuring the benefits and risks of treatments. Research would reduce inequality in people with co-existing conditions receiving inappropriate care Study design		
dexamfetamine) Comparison: non-stimulant medication (atomoxetine, guanfacine), placebo Outcome(s): quality of life, ADHD symptoms (total, inattention, hyperactivity) assessed by neutral observer and reported as continuous and dichotomous responder outcomes, medication use, behavioural measures, co-existing condition specific outcomes (e.g. emotional dysregulation, tics, psychotic episodes), discontinuations, serious adverse events Importance to patients or the population Relevance to NICE guidance Relevance to NICE guidance Relevance to the NHS National priorities Ourrent evidence base Very little evidence in any of these specific subgroups and if any available, principally comparing one medication with placebo as opposed to head to head comparisons There is a lack of evidence measuring the long term effects of treatments for ADHD. As a chronic lifelong condition it is imperative trials have longer follow up measuring the benefits and risks of treatments. Equality Research would reduce inequality in people with co-existing conditions RCT		
placebo Outcome(s): quality of life, ADHD symptoms (total, inattention, hyperactivity) assessed by neutral observer and reported as continuous and dichotomous responder outcomes, medication use, behavioural measures, co-existing condition specific outcomes (e.g. emotional dysregulation, tics, psychotic episodes), discontinuations, serious adverse events Importance to patients or the population Relevance to NICE guidance Relevance to the NHS National priorities Current evidence base Determine ADHD guideline Very little evidence in any of these specific subgroups and if any available, principally comparing one medication with placebo as opposed to head to head comparisons There is a lack of evidence measuring the long term effects of treatments for ADHD. As a chronic lifelong condition it is imperative trials have longer follow up measuring the benefits and risks of treatments. Equality Research would reduce inequality in people with co-existing conditions receiving inappropriate care Study design		
hyperactivity) assessed by neutral observer and reported as continuous and dichotomous responder outcomes, medication use, behavioural measures, co-existing condition specific outcomes (e.g. emotional dysregulation, tics, psychotic episodes), discontinuations, serious adverse events Importance to patients or the population Relevance to NICE guidance Relevance to the NHS Allow for update and changes to recommendations on prescribing for people with ADHD and these co-morbidities (reduce unnecessary adverse events, allow for most efficient prescribing) National priorities Current evidence base NICE ADHD guideline Very little evidence in any of these specific subgroups and if any available, principally comparing one medication with placebo as opposed to head to head comparisons There is a lack of evidence measuring the long term effects of treatments for ADHD. As a chronic lifelong condition it is imperative trials have longer follow up measuring the benefits and risks of treatments. Equality Research would reduce inequality in people with co-existing conditions receiving inappropriate care Study design		· · · · · · · · · · · · · · · · · · ·
(reduce unnecessary adverse events, allow for most efficient prescribing) Relevance to NICE guidance Relevance to the NHS Potential to improve care of people with ADHD and these co-morbidities (reduce unnecessary adverse events, allow for most efficient prescribing) National priorities Current evidence base Very little evidence in any of these specific subgroups and if any available, principally comparing one medication with placebo as opposed to head to head comparisons There is a lack of evidence measuring the long term effects of treatments for ADHD. As a chronic lifelong condition it is imperative trials have longer follow up measuring the benefits and risks of treatments. Research would reduce inequality in people with co-existing conditions receiving inappropriate care Study design		hyperactivity) assessed by neutral observer and reported as continuous and dichotomous responder outcomes, medication use, behavioural measures, co-existing condition specific outcomes (e.g. emotional dysregulation, tics, psychotic episodes), discontinuations, serious adverse
guidancepeople with ADHD and co-existing conditionsRelevance to the NHSPotential to improve care of people with ADHD and these co-morbidities (reduce unnecessary adverse events, allow for most efficient prescribing)National prioritiesNICE ADHD guidelineCurrent evidence baseVery little evidence in any of these specific subgroups and if any available, principally comparing one medication with placebo as opposed to head to head comparisons There is a lack of evidence measuring the long term effects of treatments for ADHD. As a chronic lifelong condition it is imperative trials have longer follow up measuring the benefits and risks of treatments.EqualityResearch would reduce inequality in people with co-existing conditions receiving inappropriate careStudy designRCT	patients or the	
National priorities NICE ADHD guideline Current evidence base Very little evidence in any of these specific subgroups and if any available, principally comparing one medication with placebo as opposed to head to head comparisons There is a lack of evidence measuring the long term effects of treatments for ADHD. As a chronic lifelong condition it is imperative trials have longer follow up measuring the benefits and risks of treatments. Equality Research would reduce inequality in people with co-existing conditions receiving inappropriate care Study design RCT		
Current evidence base Very little evidence in any of these specific subgroups and if any available, principally comparing one medication with placebo as opposed to head to head comparisons There is a lack of evidence measuring the long term effects of treatments for ADHD. As a chronic lifelong condition it is imperative trials have longer follow up measuring the benefits and risks of treatments. Equality Research would reduce inequality in people with co-existing conditions receiving inappropriate care Study design RCT		
principally comparing one medication with placebo as opposed to head to head comparisons There is a lack of evidence measuring the long term effects of treatments for ADHD. As a chronic lifelong condition it is imperative trials have longer follow up measuring the benefits and risks of treatments. Research would reduce inequality in people with co-existing conditions receiving inappropriate care Study design RCT	National priorities	NICE ADHD guideline
Research would reduce inequality in people with co-existing conditions receiving inappropriate care Study design RCT		principally comparing one medication with placebo as opposed to head to head comparisons There is a lack of evidence measuring the long term effects of treatments for ADHD. As a chronic lifelong condition it is imperative trials have longer
receiving inappropriate care Study design RCT		,
, ,	Equality	
Feasibility N/A	Study design	RCT
	Feasibility	N/A

Other comments	Currently there are no trials that have selected ADHD patients for high levels of emotional dysregulation or comorbidity with other mental health disorders in which chronic symptoms of emotional dysregulation are prominent. There is an ongoing trial funded by EME (NIHR/MRC) that is investigating the effects of oros-methylphenidate in young adult offenders aged 16-25 in which ADHD is the primary outcome, and there is no selection for high levels of emotional dysregulation at baseline.
Importance	 High: the research is essential to inform future updates of key recommendations in the guideline.

J.2 Medication choice in people with no previous medication for ADHD

Research question: What is the clinical and cost effectiveness of ADHD medications in people with ADHD with no previous medication for the condition?

Why this is important:

This guideline makes recommendations for the medication choices for people with ADHD, but most of the evidence to support these recommendations comes from studies in people who have previously received medication. Therefore, these studies often include a population not representative of the people with newly diagnosed ADHD. There may be differing levels of efficacy of the various treatment options in this population.

Criteria for selecting high-priority research recommendations:

oritoria for oblocaring	ingit-priority research recommendations.
PICO question	Population: children, young people and adults with ADHD who have never previously used ADHD medication Intervention(s): methylphenidate, lisdexamfetamine, dexamfetamine, atomoxetine, guanfacine Comparison: placebo and each other
	Outcome(s): quality of life, ADHD symptoms (total, inattention, hyperactivity) assessed by neutral observer and reported as continuous and dichotomous responder outcomes, medication use, behavioural measures, discontinuations, serious adverse events
Importance to patients or the population	Potential to improve care of people with ADHD by optimising medication choices
Relevance to NICE guidance	Allow for update and changes to recommendations on prescribing for people with ADHD
Relevance to the NHS	Potential to improve care of people with ADHD by optimising medication choices
National priorities	NICE ADHD guideline
Current evidence base	Little evidence available in the truly medication naïve. There is a lack of evidence measuring the long term effects of treatments for ADHD. As a chronic lifelong condition it is imperative trials have longer follow up measuring the benefits and risks of treatments.
Equality	N/A
Study design	RCT
Feasibility	N/A
Other comments	N/A
Importance	 High: the research is essential to inform future updates of key recommendations in the guideline.

J.3 Prescribing beyond monotherapy

Research question: What is the clinical and cost effectiveness of various ADHD prescribing strategies when monotherapy has failed?

Why this is important:

This guideline makes recommendations for the medication choices for people with ADHD up to the point at which common monotherapies are exhausted. There is very little evidence to guide healthcare professionals beyond this point, particularly with regards to whether there is a benefit of prescribing stimulant and non-stimulant medication together.

Criteria for selecting high-priority research recommendations:

	iigh-phonty research recommendations.
PICO question	Population: children, young people and adults with ADHD whose symptoms persist despite trials of at least one stimulant (e.g. methylphenidate, lisdexamfetamine, dexamfetamine) and one non stimulant (e.g. guanfacine, atomoxetine) Intervention(s): stimulant + non-stimulant (e.g. methylphenidate + atomoxetine), stimulant/non-stimulant + placebo Comparison: each other Outcome(s): quality of life, ADHD symptoms (total, inattention, hyperactivity) assessed by neutral observer and reported as continuous and dichotomous responder outcomes, medication use, behavioural measures, discontinuations, serious adverse events
Importance to patients or the population	Combination treatment (methylphenidate and atomoxetine) is frequently used in patients who failed to response to monotherapy. However, there is no evidence to support such practice
Relevance to NICE guidance	Allow for update and changes to recommendations on prescribing for people with ADHD
Relevance to the NHS	Patients with severe uncontrolled ADHD symptoms usually require frequent medical consultation and care. If dual therapy is proven to be appropriate, it is likely to reduce consultation and ADHD-related injury of this high-risk group. On the other hand, dual therapy is likely to cause more adverse effects; hence this trial will also provide evidence to measure and manage such adverse events
National priorities	NICE ADHD guideline
Current evidence base	Currently there is no evidence to support the efficacy, safety, acceptance and cost effectiveness of combination treatments There is a lack of evidence measuring the long term effects of treatments for ADHD. As a chronic lifelong condition it is imperative trials have longer follow up measuring the benefits and risks of treatments.
Equality	N/A
Study design	RCT, minimum follow-up 12 months, some measures will be needed to confirm that people are non-responsive to previous medication (e.g. titration/run-in period)
Feasibility	N/A
Other comments	N/A
Importance	 High: the research is essential to inform future updates of key recommendations in the guideline.