National Institute for Health and Care Excellence

Draft for consultation

Depression in adults

[G] Psychotic depression

NICE guideline CG90 (update)

Evidence review underpinning recommendations 1.12.1 to 1.12.6 and research recommendations in the NICE guideline November 2021

Draft for consultation

This evidence review was developed by the National Guideline Alliance which is a part of the Royal College of Obstetricians and Gynaecologists



Disclaimer

The recommendations in this guideline represent the view of NICE, arrived at after careful consideration of the evidence available. When exercising their judgement, professionals are expected to take this guideline fully into account, alongside the individual needs, preferences and values of their patients or service users. The recommendations in this guideline are not mandatory and the guideline does not override the responsibility of healthcare professionals to make decisions appropriate to the circumstances of the individual patient, in consultation with the patient and/or their carer or guardian.

Local commissioners and/or providers have a responsibility to enable the guideline to be applied when individual health professionals and their patients or service users wish to use it. They should do so in the context of local and national priorities for funding and developing services, and in light of their duties to have due regard to the need to eliminate unlawful discrimination, to advance equality of opportunity and to reduce health inequalities. Nothing in this guideline should be interpreted in a way that would be inconsistent with compliance with those duties.

NICE guidelines cover health and care in England. Decisions on how they apply in other UK countries are made by ministers in the <u>Welsh Government</u>, <u>Scottish Government</u>, and <u>Northern Ireland Executive</u>. All NICE guidance is subject to regular review and may be updated or withdrawn.

Copyright

© NICE 2021. All rights reserved. Subject to Notice of Rights

ISBN:

Contents

Contents	4
Psychotic depression	6
Review question	6
Introduction	6
Summary of the protocol	6
Methods and process	7
Clinical evidence	7
Summary of studies included in the evidence review	8
Quality assessment of studies included in the evidence review	13
Economic evidence	13
Economic model	13
Evidence statements	13
The committee's discussion of the evidence	17
Recommendations supported by this evidence review	19
References	19
Appendices	21
Appendix A – Review protocol	21
Review protocol for review question: For adults with psychotic depression what are the relative benefits and harms of psychological, psychosocial, pharmacological and physical interventions alone or in combination (as first-line treatment or relapse prevention)?	21
Appendix B – Literature search strategies	28
Literature search strategies for review question: For adults with psychotic depression what are the relative benefits and harms of psychological, psychosocial, pharmacological and physical interventions alone or in combination (as first-line treatment or relapse prevention)?	
Appendix C – Clinical evidence study selection	35
Study selection for review question: For adults with psychotic depression what are the relative benefits and harms of psychological, psychosocial, pharmacological and physical interventions alone or in combination (as first-line treatment or relapse prevention)?	
Appendix D – Clinical evidence tables	
Evidence tables for review question: For adults with psychotic depression what are the relative benefits and harms of psychological, psychosocial, pharmacological and physical interventions alone or in combination (as first-line treatment or relapse prevention)?	
Appendix E – Forest plots	37
Forest plots for review question: For adults with psychotic depression what are the relative benefits and harms of psychological, psychosocial, pharmacological and physical interventions alone or in combination (as first-line treatment or relapse prevention)?	
Appendix F – GRADE tables	

GRAD	E tables for review question: For adults with psychotic depression what are the relative benefits and harms of psychological, psychosocial, pharmacological and physical interventions alone or in combination (as first-line treatment or relapse prevention)?	45
Appendix G	 Economic evidence study selection 	52
	mic evidence study selection for review question: For adults with psychotic depression what are the relative benefits and harms of psychological, psychosocial, pharmacological and physical interventions alone or in combination (as first-line treatment or relapse prevention)?	
Appendix H -	- Economic evidence tables	53
Econor	mic evidence tables for review question: For adults with psychotic depression what are the relative benefits and harms of psychological, psychosocial, pharmacological and physical interventions alone or in combination (as first-line treatment or relapse prevention)?	53
Appendix I –	Economic evidence profiles	54
Econor	mic evidence profiles for review question: For adults with psychotic depression what are the relative benefits and harms of psychological, psychosocial, pharmacological and physical interventions alone or in combination (as first-line treatment or relapse prevention)?	54
Appendix J -	- Economic analysis	55
Econor	mic evidence analysis for review question: For adults with psychotic depression what are the relative benefits and harms of psychological, psychosocial, pharmacological and physical interventions alone or in combination (as first-line treatment or relapse prevention)?	55
Appendix K -	– Excluded studies	56
Exclud	ed studies for review question: For adults with psychotic depression what are the relative benefits and harms of psychological, psychosocial, pharmacological and physical interventions alone or in combination (as first-line treatment or relapse prevention)?	56
Appendix L -	- Research recommendations	57
Resea	rch recommendations for review question: For adults with psychotic depression what are the relative benefits and harms of psychological, psychosocial, pharmacological and physical interventions alone or in combination (as first-line treatment or relapse prevention)?	57

Psychotic depression

2 Review question

3 For adults with psychotic depression what are the relative benefits and harms of

- 4 psychological, psychosocial, pharmacological and physical interventions alone or in
- 5 combination (as first-line treatment or relapse prevention)?

6 Introduction

7 Psychosis in depression commonly manifests as nihilistic delusions, delusions of guilt, inadequacy and disease, or derogatory auditory hallucinations. People with psychotic 8 depression also demonstrate more severe psychomotor disturbance and greater 9 10 psychosocial impairment than those without psychosis. Psychotic symptoms are more common in samples of older patients than in younger patients and people with psychotic 11 12 depression are more likely to require inpatient treatment and to die from suicide or medical causes in the years following their admission. There is also some evidence that people with 13 14 major depression with psychotic features exhibit more frequent relapses or recurrences than 15 patients with non-psychotic depression. Psychotic depression is often not diagnosed accurately, even in specialist settings, because the psychosis may be subtle, intermittent or 16 concealed, and consequently, it is often inadequately treated. 17

The majority of international treatment guidelines on pharmacological approaches to
psychotic depression advocate the combination of an antidepressant and antipsychotic
medication. However, antipsychotic use is associated with weight gain and metabolic effects
and the use of antidepressant-antipsychotic combinations increases the risks of arrhythmia
and cardiac arrest.

23 In reviewing the evidence for further-line treatment (see Evidence rereview D), the committee 24 agreed that it was not meaningful to separate out subgroups with psychotic depression, 25 coexisting personality disorders, and chronic depression. Therefore, a single category was formed 'further-line treatment' which combined all these groups where participants are 26 27 randomised at the point of non-response and treatment strategies include increasing dose, 28 augmenting or switching. However, the committee were also aware that there are people 29 with psychotic depression who have not received treatment for the current episode, or who 30 have recovered following initial treatment, and that it was not appropriate to combine these groups with those who have shown an inadequate response to initial treatment. The 31 32 committee therefore agreed to review the evidence for first-line treatment and relapse prevention of psychotic depression in the current evidence report, and the evidence for 33 further-line treatment of psychotic depression is considered in the context of a broader 34 evidence base in Evidence review D. 35

- 36 The aim of this review is to identify the most effective first-line treatment or relapse
- 37 prevention strategy for adults with psychotic depression.

38 Summary of the protocol

39 See Table 1 for a summary of the Population, Intervention, Comparison and Outcome40 (PICO) characteristics of this review.

41 Table 1: Summary of the protocol (PICO table)

PopulationAdults with psychotic depression (a depressive episode with
psychotic features, i.e. delusions and/or hallucinations in the context
of a major depressive disorder)

Intervention	 Psychological interventions (including behavioural therapies, cognitive and cognitive behavioural therapies, counselling, family interventions/couples therapy, interpersonal psychotherapy (IPT), psychodynamic psychotherapies, psychoeducational interventions, self-help [with or without support], art therapy, music therapy, eye movement desensitization and reprocessing [EMDR, for depression, not PTSD]) Psychosocial interventions (including peer support, mindfulness, meditation or relaxation [including mindfulness-based stress reduction, MBSR]) Pharmacological interventions (including SSRIs, TCAs, SNRIs,
	antipsychotics, lithium, omega-3 fatty acids)
	 Physical interventions (including acupuncture, ECT, exercise, yoga, light therapy [for depression, not SAD])
Comparison	Treatment as usual
	Waitlist
	No treatment
	Placebo
	Any other active comparison
0	
Outcome	Critical:
	Depression symptomatology
	Response
	Remission
	• Relapse
	 Discontinuation due to any reason
	 Discontinuation due to side effects (for pharmacological trials)
	Important:
	Quality of life
	 Personal, social, and occupational functioning

EMDR: eye movement desensitization and reprocessing; ECT: electroconvulsive therapy; IPT: interpersonal

1 2 3 therapy; MBSR: mindfulness-based stress reduction; PTSD: post-traumatic stress disorder; SAD: seasonal

- affective disorder; SNRI: serotonin-noradrenaline reuptake inhibitor; SSRI: selective serotonin reuptake inhibitor; 4 TCA: tricyclic antidepressant
- 5 For further details, see the review protocol in appendix A.

6 Methods and process

- 7 This evidence review was developed using the methods and process described in
- Developing NICE guidelines: the manual. Methods specific to this review question are 8
- described in the review protocol in appendix A. 9
- 10 Declarations of interest were recorded according to NICE's 2014 conflicts of interest policy
- until 31 March 2018. From 1 April 2018, declarations of interest were recorded according to 11
- NICE's 2018 conflicts of interest policy. Those interests declared until April 2018 were 12
- reclassified according to NICE's 2018 conflicts of interest policy (see Register of Interests). 13

14 Clinical evidence

15 Included studies

Eight randomised controlled trials (RCTs) were included in this review. 16

- Four RCTs (Kunzel 2009, Mulsant 2001, Spiker 1985 and Wijkstra 2010) compared 1
- 2 antipsychotic augmentation of antidepressants versus antidepressants alone (or with placebo) for the treatment of depression. 3
- Two RCTs (Flint 2019, Meyers 2001) compared antipsychotic augmentation of 4 antidepressants versus antidepressants (plus placebo) for the prevention of relapse. 5
- Two RCTS (Meyers 2009, Spiker 1985) compared antidepressant augmentation of 6 antipsychotics versus antipsychotics (plus placebo) for the treatment of depression. 7
- One RCT (Spiker 1985) compared perphenazine (plus placebo) versus amitriptyline (plus 8 placebo) for the treatment of depression. 9
- One RCT (Wijkstra 2010) compared venlafaxine versus imipramine for the treatment of 10 11 depression.
- 12 One RCT (Navarro 2008) compared continuation electroconvulsive therapy (ECT) plus
- nortriptyline versus nortriptyline plus treatment as usual for the prevention of relapse. 13
- 14 The included studies are summarised in Table 2.
- 15 See the literature search strategy in appendix B and study selection flow chart in appendix C.

16 Excluded studies

17 Studies not included in this review are listed, and reasons for their exclusion are provided in 18 appendix K.

19 Summary of studies included in the evidence review

20 Summaries of the studies that were included in this review are presented in Table 2 to Table 21 7.

22 Table 2: Summary of included studies for Comparison 1. Antipsychotic plus

23 24

antidepressant versus antidepressant (alone or plus placebo) for the ant of donrocoio

treatment	treatment of depression				
Study	Population	Intervention	Comparison	Comments	
Kunzel 2009 RCT Austria, Germany and Switzerland	N=94 Baseline severity: More severe Mean age (range): 51.1 years (range NR) Sex (% female): 60 Ethnicity (% BME): NR Setting: Secondary care	Haloperidol + amitriptyline (target daily dose of 7.5mg of haloperidol + 200mg amitriptyline; mean final dose 6.3mg of haloperidol [SD=2] and 185mg of amitriptyline [SD=24])	Trimipramine (target daily dose of 400mg; mean final dose 356mg [SD=61])	Treatment duration: 6 weeks Outcomes: • Depression symptomatolo gy • Response • Remission (of depression) • Discontinuatio n due to any reason • Discontinuatio n due to side effects	
Mulsant 2001 RCT	N=36	Perphenazine + nortriptyline (maximum dose of 24mg/day of	Nortriptyline + placebo (target blood level 100ng/ml for	Treatment duration: 2-16 weeks	

Study	Population	Intervention	Comparison	Comments
US	Baseline severity: More severe Mean age (range): 72.4 years (≥50 – NR) Sex (% female): 73 Ethnicity (% BME): 3 Setting: Secondary care	perphenazine + target blood level 100ng/ml for nortriptyline [range 50- 150ng/ml]; mean final dose 19mg perphenazine [SD=5] + 63mg of nortriptyline [SD=45])	nortriptyline [range 50- 150ng/ml]; mean final dose 76mg of nortriptyline [SD=35] + 19mg placebo [SD=5])	 Outcomes: Depression symptomatolo gy Remission (of depression) Remission (of depression and psychotic symptoms) Discontinuatio n due to any reason Discontinuatio n due to side effects
Spiker 1985 RCT US	 N=58 Baseline severity: More severe Mean age (range):44.1 (range NR) Sex (% female): 62 Ethnicity (% BME): 7 Setting: Secondary care 	Perphenazine + amitriptyline (target daily dose of 64mg of perphenazine + 200mg of amitriptyline; mean daily dose of 54mg of perphenazine [SD=17] + 170mg of amitriptyline [SD=46])	Amitriptyline (target blood level of 200ng/mL; mean daily dose 218mg [SD=47])	Treatment duration: 5 weeks Outcomes: • Remission (of depression and psychotic symptoms) • Discontinuatio n due to any reason • Discontinuatio n due to side effects
Wijkstra 2010 RCT Netherlands	N=122 Baseline severity: More severe Mean age (range): 50.6 years (range NR) Sex (% female): 51 Ethnicity (% BME): NR Setting: Secondary care	Quetiapine + venlafaxine (target daily dose of 600mg of quetiapine + 375mg of venlafaxine; mean maximum dose quetiapine 599mg/day [SD=15] and venlafaxine 373mg/day [SD=11])	Venlafaxine (target daily dose 375mg; mean maximum dose 372mg/day [SD=14])	Treatment duration: 7 weeks Outcomes: • Depression symptomatolo gy • Response • Remission (of depression) • Discontinuatio n due to any reason • Discontinuatio n due to side effects

1 BME: black, minority, ethnic; N: number; NR: not reported; RCT: randomised controlled trial; SD: standard deviation

1 2

Table 3: Summary of included studies for Comparison 2. Antipsychotic plus antidepressant versus antidepressant plus placebo, for relapse prevention

antidepre	essant versus anti	depressant plus p	lacebo, for relaps	e prevention
				Treatment
Study	Population	Intervention	Comparison	duration
Flint 2019 RCT	N=126 Baseline severity: less severe	Olanzapine (target daily dose of 15-20mg) + sertraline (target	Sertraline (target daily dose of 150- 200mg) + placebo	Treatment duration: 36 weeks
Canada, US	Mean age (range): 55.3 years Sex (% female): 62 Ethnicity (% BME): 18 Setting: Secondary care	daily dose of 150- 200mg)		Outcome: • Relapse (of depression or psychotic symptoms)
Meyers 2001 RCT US	N=29 Baseline severity: Less severe Mean age (range): 72.2 years (range 50- 84) Sex (% female): 68 Ethnicity (% BME): NR Setting: Secondary care	Perphenazine + nortriptyline (or sertraline). Nortriptyline was the primary study antidepressant, but sertraline was allowed if this medication was contraindicated or for those who had failed a nortriptyline trial before receiving ECT (1 participant in this group [6%] received sertraline). Target dose of 12- 16mg/day of perphenazine and target blood level 50-150ng/ml for nortriptyline (or target dose 50- 100mg/day of sertraline); Mean daily dose 10mg of perphenazine (SD=3) + 54mg of nortriptyline (SD=16)	Nortriptyline (or sertraline) + placebo (2 participants in this group [15%] received sertraline). Target blood level 50-150ng/ml for nortriptyline (or target dose 50- 100mg/day of sertraline) + target dose of 12- 16mg/day of placebo; Mean daily dose 70mg of nortriptyline (SD=13) + 11mg of placebo perphenazine (SD=2)	Treatment duration: 26 weeks Outcome: • Relapse (of depression or psychotic symptoms)

3 BME: black, minority, ethnic; ECT: electroconvulsive therapy; N: number; NR: not reported; RCT: randomised 4 controlled trial; SD: standard deviation

Table 4:Summary of included studies for Comparison 3. Antidepressant plus
antipsychotic versus antipsychotic plus placebo for the treatment of
depression

uepiessi	511			
Study	Population	Intervention	Comparison	Treatment duration
Meyers 2009 RCT US and Canada	N=259 Baseline severity: More severe Mean age (range): 58 years (range 18-93) Sex (% female): 64 Ethnicity (% BME): 15 Setting: Secondary care	Sertraline + olanzapine (target [minimum] daily dose of 150mg of sertraline + 15mg of olanzapine; mean final dose 169mg of sertraline [SD=44] + 14mg of olanzapine [SD=5])	Olanzapine + placebo (target [minimum] daily dose of 15mg of olanzapine + 150mg of placebo; mean final dose 15mg of olanzapine [SD=5] + 170mg of placebo [SD=35])	Treatment duration: 12 weeks Outcomes: • Remission (of depression and psychotic symptoms) • Discontinuati on due to any reason • Discontinuati on due to side effects
Spiker 1985 RCT US	N=58 Baseline severity: More severe Mean age (range): 44.1 years (range NR) Sex (% female): 62 Ethnicity (% BME): 7 Setting: Secondary care	Amitriptyline + perphenazine (target daily dose of 200mg of amitriptyline + 64mg of perphenazine; mean daily dose of 170mg of amitriptyline [SD=46] + 54mg of perphenazine [SD=17])	Perphenazine + placebo (target daily dose of 64mg; mean daily dose 50mg [SD=15])	Treatment duration: 5 weeks Outcomes: • Depression symptomatol ogy • Remission (of depression and psychotic symptoms) • Discontinuati on due to any reason • Discontinuati on due to side effects

4 BME: black, minority, ethnic; N: number; NR: not reported; RCT: randomised controlled trial; SD: standard 5 deviation

6

7

8

Table 5: Summary of included studies for Comparison 4. Perphenazine (plus placebo) versus amitriptyline (plus placebo) for the treatment of depression

Study	Population	Intervention	Comparison	Treatment duration
Spiker 1985	N=58	Perphenazine + placebo (target	Amitriptyline + placebo (target	Treatment duration: 5
RCT	Baseline severity: More severe	daily dose of 64mg; mean daily	blood level of 200ng/mL; mean	weeks
US		dose 50mg [SD=15])	daily dose 218mg [SD=47])	Outcomes:

Study	Population	Intervention	Comparison	Treatment duration
	Mean age (range): 44.1 years (range NR) Sex (% female): 62			 Depression symptomatol ogy Remission (of depression and psychotic symptoms)
	Ethnicity (% BME): 7			 Discontinuati on due to any reason
	Setting: Secondary care			• Discontinuati on due to side effects

- 1 BME: black, minority, ethnic; N: number; NR: not reported; RCT: randomised controlled trial; SD: standard
- 2 deviation

3 Table 6: Summary of included studies for Comparison 5. Venlafaxine versus 4 imipramine for the treatment of depression

Study	Population	Intervention	Comparison	Treatment duration
Wijkstra 2010	N=122	Venlafaxine (target daily dose	Imipramine (target blood level of 200-	Treatment duration: 7
RCT	Baseline severity: More severe	375mg; mean maximum dose	300 µg∕ml; mean daily dose 254mg	weeks
Netherlands		372mg/day	[SD=101]; mean	Outcomes:
	Mean age 294µg	[SD=14])	plasma level 294µg/ml [SD=75])	 Depression symptomatol ogy Response
	Sex (% female):			Remission
	51			Discontinuati on due to any
	Ethnicity (% BME): NR			 Discontinuati on due to
	Setting: Secondary care			side effects

5 6 BME: black, minority, ethnic; N: number; NR: not reported; RCT: randomised controlled trial; SD: standard deviation

7 8

9

Table 7: Summary of included studies for Comparison 6. Continuation ECT plus nortriptyline versus nortriptyline plus treatment as usual, for relapse prevention

proventio				
Study	Population	Intervention	Comparison	Treatment duration
Navarro 2008	N=33	ECT + nortriptyline (16	Nortriptyline (target blood level	Treatment duration: 104
RCT	Baseline severity: Less severe	ECT sessions + target blood level of 80-120ng/mL	of 80-120ng/mL [maximum dose 100mg/day]) +	weeks
Spain		[maximum dose	TAU. The non- ECT subgroup	Outcome: • Relapse

Study	Population	Intervention	Comparison	Treatment duration
	Mean age (range): 70.5 (range ≥60-NR) Sex (% female): 64 Ethnicity (% BME): NR Setting: Secondary care	100mg/day] for nortriptyline)	received combined treatment with risperidone in a dose of up to 2mg/day for 6weeks, which was then withdrawn by tapering the dose over a 4-week period.	

- 1 BME: black, minority, ethnic; ECT: electroconvulsive therapy; N: number; NR: not reported; RCT: randomised controlled trial; SD: standard deviation
- 3 See the full evidence tables in appendix D and the forest plots in appendix E.

4 Quality assessment of studies included in the evidence review

5 See the evidence profiles in appendix F.

6 Economic evidence

7 Included studies

- 8 A single economic search was undertaken for all topics included in the scope of this
- 9 guideline but no economic studies were identified which were applicable to this review
- 10 question. See the literature search strategy in appendix B and economic study selection flow
- 11 chart in appendix G.

12 Excluded studies

- 13 A list of excluded economic and utility studies, with reasons for exclusion, is provided in
- 14 supplement 3 Economic evidence included & excluded studies.

15 Economic model

16 No economic modelling was undertaken for this review because the committee agreed that 17 other topics were higher priorities for economic evaluation.

18 Evidence statements

19 Clinical evidence statements

Comparison 1. Antipsychotic plus antidepressant versus antidepressant (alone or plus placebo) for the treatment of depression

22 Critical outcomes

23 **Depression symptomatology**

• Very low quality evidence from 3 RCTs (N=167) shows neither a clinically important nor statistically significant difference between combined antipsychotic and antidepressant treatment and antidepressant treatment only on depression symptomatology change from
 baseline to endpoint, for adults with psychotic depression.

3 Response

Very low quality evidence from 2 RCTs (N=174) shows neither a clinically important nor statistically significant difference between combined antipsychotic and antidepressant treatment and antidepressant treatment only on the rate of response, for adults with psychotic depression.

8 **Remission (of depression)**

Very low quality evidence from 3 RCTs (N=210) shows neither a clinically important nor statistically significant difference between combined antipsychotic and antidepressant treatment and antidepressant treatment only on the rate of remission (of depression), for adults with psychotic depression.

13 **Remission (of depression and psychotic symptoms)**

Very low quality evidence from 2 RCTs (N=77) shows a clinically important but not statistically significant benefit of combined antipsychotic and antidepressant treatment, relative to antidepressant treatment only, on the rate of remission of depression and psychotic symptoms, for adults with psychotic depression.

18 Discontinuation due to any reason

 Very low quality evidence from 4 RCTs (N=251) shows a higher rate of discontinuation due to any reason associated with combined antipsychotic and antidepressant treatment, relative to antidepressant treatment only for adults with psychotic depression, however this effect is not statistically significant.

23 Discontinuation due to side effects

- Very low quality evidence from 4 RCTs (N=251) shows a higher rate of discontinuation due to side effects associated with combined antipsychotic and antidepressant treatment relative to antidepressant treatment only for adults with psychotic depression, however
- 27 this effect is not statistically significant.

28 Important outcomes

No evidence was identified for quality of life or functioning outcomes for this comparison.

Comparison 2. Antipsychotic plus antidepressant versus antidepressant plus placebo, for relapse prevention

33 Critical outcomes

34 Relapse

Very low quality evidence from 2 RCTs (N=155) shows neither a clinically important nor statistically significant difference between combined antipsychotic and antidepressant treatment and antidepressant treatment (with placebo) on the rate of relapse of depression or psychotic symptoms, for adults with remitted psychotic depression.

40 Important outcomes

41 No evidence was identified for quality of life or functioning outcomes for this comparison.

1

2 Comparison 3. Antidepressant plus antipsychotic versus antipsychotic plus placebo for the treatment of depression 3

4 Critical outcomes

5 Depression symptomatology

- 6 Very low quality evidence from 1 RCT (N=34) shows a clinically important and statistically significant benefit of combined antidepressant and antipsychotic treatment, relative to 7 antipsychotic treatment (with placebo), on depression symptomatology for adults with 8
- 9 psychotic depression.

10 Remission (of depression and psychotic symptoms)

• Very low quality evidence from 2 RCTs (N=298) shows a clinically important and 11 statistically significant benefit of combined antidepressant and antipsychotic treatment, 12 relative to antipsychotic treatment (with placebo), on the rate of remission of depression 13 14 and psychotic symptoms for adults with psychotic depression.

Discontinuation due to any reason 15

• Very low quality evidence from 2 RCTs (N=298) shows neither a clinically important nor 16 statistically significant difference between combined antidepressant and antipsychotic 17 treatment and antipsychotic treatment (with placebo), on discontinuation due to any 18 19 reason for adults with psychotic depression.

20 Discontinuation due to side effects

- 21 • Very low quality evidence from 2 RCTs (N=298) shows a lower rate of discontinuation due 22 to side effects associated with combined antidepressant and antipsychotic treatment relative to antipsychotic treatment (with placebo) for adults with psychotic depression, 23
- however this effect is not statistically significant. 24

25 Important outcomes

No evidence was identified for quality of life or functioning outcomes for this comparison. 26 27

28 Comparison 4. Perphenazine (plus placebo) versus amitriptyline (plus placebo) for the treatment of depression 29

30 Critical outcomes

31 Depression symptomatology

- 32 • Very low quality evidence from 1 RCT (N=33) shows neither a clinically important nor statistically significant difference between perphenazine and amitriptyline on depression 33 34
- symptomatology for adults with psychotic depression.

35 Remission (of depression and psychotic symptoms)

36 Very low quality evidence from 1 RCT (N=36) shows a higher rate of remission of

37 depression and psychotic symptoms associated with amitriptyline relative to perphenazine for adults with psychotic depression, however this effect is not statistically significant. 38

1 Discontinuation due to any reason

- 2 • Very low quality evidence from 1 RCT (N=36) shows a higher rate of discontinuation due 3 to any reason associated with amitriptyline relative to perphenazine for adults with 4
 - psychotic depression, however this effect is not statistically significant.

5 Discontinuation due to side effects

- 6 • Very low quality evidence from 1 RCT (N=36) shows a higher rate of discontinuation due
- 7 to side effects associated with perphenazine relative to amitriptyline for adults with
- psychotic depression, however this effect is not statistically significant. 8

Important outcomes 9

No evidence was identified for quality of life or functioning outcomes for this comparison. 10

Comparison 5. Venlafaxine versus impramine for the treatment of depression 11

12 Critical outcomes

13 Depression symptomatology

14 • Very low quality evidence from 1 RCT (N=81) shows neither a clinically important nor statistically significant difference between venlafaxine and impramine on depression 15 16 symptomatology change from baseline to endpoint, for adults with psychotic depression.

17 Response

18 • Very low quality evidence from 1 RCT (N=81) shows a higher rate of response associated 19 with imipramine relative to venlafaxine for adults with psychotic depression, however this 20 effect is not statistically significant.

21 **Remission (of depression)**

22 Very low guality evidence from 1 RCT (N=81) shows a higher rate of remission of depression associated with venlafaxine relative to imipramine for adults with psychotic 23 24 depression, however this effect is not statistically significant.

25 Discontinuation due to any reason

26 Very low quality evidence from 1 RCT (N=81) shows neither a clinically important nor 27 statistically significant difference between venlafaxine and imipramine on discontinuation due to any reason for adults with psychotic depression. 28

29 Discontinuation due to side effects

30 Very low quality evidence from 1 RCT (N=81) shows a higher rate of discontinuation due • 31 to side effects associated with imipramine relative to venlafaxine for adults with psychotic depression, however this effect is not statistically significant. 32

33 Important outcomes

34 No evidence was identified for quality of life or functioning outcomes for this comparison.

1 Comparison 6. Continuation ECT plus nortriptyline versus nortriptyline plus treatment as 2 usual, for relapse prevention

3 Critical outcomes

4 Relapse

- Very low quality evidence from 1 RCT (N=33) shows a clinically important and statistically significant benefit of continuation ECT plus nortriptyline compared to nortriptyline plus
- 7 treatment as usual, on preventing relapse for adults with psychotic depression.

8 Important outcomes

- 9 No evidence was identified for quality of life or functioning outcomes for this comparison.
- 10

11 Economic evidence statements

12 No economic evidence was identified which was applicable to this review question.

13 The committee's discussion of the evidence

14 Interpreting the evidence

15 The outcomes that matter most

16 The aim of this review was to determine which treatments are effective at treating psychotic 17 depression so the committee identified depression symptomatology, response and remission as critical outcomes that would measure whether and to what extent symptoms had 18 improved. An episode of psychotic depression can be frightening and leave people anxious 19 20 about recurrence, so it is important to people that it does not recur, and therefore relapse 21 was also prioritised by the committee as a critical outcome for comparisons that included a population of people who had remitted from depression. Discontinuation for any reason was 22 23 used by the committee as a marker of acceptability of the treatment and for pharmacological treatments discontinuation due to side effects was prioritised as an indicator of the tolerability 24 25 of the treatment. As discontinuation can lead to a poor treatment response these outcomes 26 were both prioritised as critical outcomes.

- 27 Quality of life and functioning were prioritised as important outcomes. The committee were 28 aware that these outcomes are very important to people with depression, but that there was 29. We have a solution of the second s
- 29 likely to be less evidence for these outcomes so they would not be as useful to the
- 30 committee's decision-making process.

31 The quality of the evidence

- The quality of evidence for outcomes was assessed using GRADE and ranged frommoderate to very low.
- The evidence identified covered a range of pharmacological interventions, but was generally from single RCTs with a small sample size, and was of very low quality. The quality of the
- 36 evidence was most frequently downgraded due to a high or unclear risk of bias or due to
- 37 imprecision.

38 Benefits and harms

- 39 As with other treatment recommendations in the guideline, the committee agreed that
- 40 treatment options should be discussed with people who have psychotic depression in order
- 41 to involve them in making shared treatment decisions. However, they recognised that people
- 42 with psychotic depression may lack capacity to make treatment decisions.

1 The committee also discussed whether people with psychotic depression could be safely and 2 effectively cared for within primary care services and agreed, based on their expertise and 3 experience, that due to their complex symptoms their needs could be better met by specialist mental health services, and so recommended referral to specialist mental health services. 4 5 The committee specifically discussed whether GPs would be confident commencing 6 prescriptions for antipsychotics to augment antidepressant treatment. The committee agreed, 7 based on their knowledge and experience, that this would often not be the case. 8 Consequently, they recommended that the treatment in specialist mental health services 9 should include a risk assessment, a programme of coordinated multi-professional care and 10 access to psychological interventions after improvement of psychotic symptoms, so that the complex needs of those with psychotic depression could be treated effectively. 11 12 The committee considered the evidence for combined treatment with antipsychotics and antidepressants. Evidence from the comparison of an antipsychotic plus antidepressant 13 compared to an antidepressant alone was inconsistent. However, there was some evidence 14 15 for clinical benefits (on the rate of response) associated with quetiapine for acute treatment and olanzapine for relapse prevention. The committee therefore recommended that 16 17 combination treatment with both an antidepressant and an antipsychotic should be considered for people with psychotic depression, and the specific antipsychotics that showed 18 clearer benefits were given as examples. The committee also knew that quetiapine has 19 20 antidepressant effects as well as antipsychotic effects so it was theoretically a good choice, and is often used for psychotic depression. However, the committee discussed that not 21 everyone with psychotic depression may want to take antipsychotic medication. They also 22 23 considered the evidence from the comparison of an antidepressant plus antipsychotic 24 relative to an antipsychotic (plus placebo) that showed clinical benefits associated with the 25 antidepressant treatment (on depression symptomatology, and remission of depression and psychotic symptoms), and therefore recommended that in such cases antidepressant 26

27 treatment alone should be offered.

The committee agreed that the combination of an antidepressant and an antipsychotic may lead to increased side effects and that it was therefore important to monitor the combination for side effects and discontinue the antipsychotic as soon as possible. The committee discussed the cessation of the antipsychotic and agreed, based on their expertise and experience, that GPs may not be confident to make the decision to discontinue the prescription, and that the decision would be better made in conjunction with or by specialist mental health services and so they made this recommendation.

There was evidence from single studies comparing an antipsychotic to an antidepressant or different types of antidepressants. However, based on the absence of any clinically important and statistically significant differences between individual drugs, the committee agreed not to recommend any specific class or individual antidepressant over another.

The committee thought that it was important to emphasise that there was more information on how to prescribe and monitor antipsychotics available in the NICE guideline on psychosis and schizophrenia in adults, and therefore signposted the recommendations on prescribing and monitoring antipsychotics in that guideline.

The committee discussed the evidence for ECT in the treatment of psychotic depression. There was no evidence for ECT in the acute treatment of psychotic depression, although the committee were aware of data that suggests a higher remission rate in psychotic depression compared with non-psychotic depression. There was evidence from a small single study of the benefit of ECT in relapse prevention that was considered too limited to form the basis of a treatment recommendation.

- The committee discussed that no evidence on psychological interventions for people with
 psychotic depression had been identified. Based on their knowledge and experience of the
 use of psychological interventions in the treatment of psychosis, the committee agreed that
- 52 psychological interventions delivered by practitioners with experience and specialist training

in working with people with psychosis and depression may also be effective for psychotic
 depression. As there was no evidence for psychological or psychosocial interventions and
 such limited evidence for pharmacological treatment and ECT the committee made a

3 such limited evidence for pharmacological treatment and ECT the committee made a

4 research recommendation.

5 Longer-term follow-up

6 The committee noted that none of the studies on psychotic depression reported any follow-7 up data. The committee agreed that this created uncertainty about the sustainability of 8 clinical benefits. This was consistent with broader uncertainty associated with the limited 9 evidence base and contributed to the committee agreement that they were only able to

10 recommend that combination antidepressant and antipsychotic medication be 'considered'.

11 Quality of life and functioning outcomes

12 The committee also noted that none of the studies on psychotic depression reported any 13 quality of life or functioning outcomes. As with the absence of follow-up data, the committee 14 agreed that the lack of quality of life and functioning outcomes contributed to the limitations 15 of the evidence base, and consequently the committee could only recommend that 16 combination antidepressant and antipsychotic medication be 'considered'.

17 Cost effectiveness and resource use

18 No evidence on the cost-effectiveness of interventions for adults with depression with psychotic symptoms was identified and no further economic analysis was undertaken. The 19 committee considered the costs associated with the treatment of people with depression with 20 psychotic symptoms, including costs of inpatient care in psychiatric wards and, potentially, of 21 Accident and Emergency visits. The committee acknowledged that referring people with 22 23 depression with psychotic symptoms to specialist mental health services was likely to incur additional costs compared with no referral; however, they agreed that specialist services can 24 25 deal more effectively with the complex needs of this population, including conducting a risk 26 assessment, providing coordinated multi-professional care, and having expertise in initiation of antipsychotics to augment antidepressant treatment so as to deal with psychotic 27 28 symptoms prior to initiation of psychological therapy. They agreed that specialist care is likely to lead to better outcomes (improvement in both psychotic and depressive symptoms) and 29 also cost-savings resulting from better treatment effects and thus a reduction in the need to 30 31 change treatments (which comes at a cost) as well as in the need for costly inpatient 32 psychiatric care. Therefore, they expressed the opinion that referral costs were likely to be at least partially offset by cost-savings and improved outcomes in this population. The 33 34 committee discussed the costs of antipsychotics, and given that a wide range of antipsychotics are currently available in a generic form, they estimated that augmentation of 35 36 the current treatment plan with antipsychotic medicine was likely to lead to small resource 37 implications.

38 Recommendations supported by this evidence review

This evidence review supports recommendations 1.12.1 to 1.12.6 and research recommendations in the NICE guideline.

41

42

- 43 References
- 44 Flint 2019

- 1 Flint AJ, Meyers BS, Rothschild AJ, Whyte EM, Alexopoulos GS, Rudorfer MV et al. Stop-Pd
- 2 Ii Study Grp. Effect of Continuing Olanzapine vs Placebo on Relapse Among Patients With
- 3 Psychotic Depression in Remission The STOP-PD II Randomized Clinical Trial. Jama-
- 4 Journal of the American Medical Association. 2019. 322(7): 622-631.

5 Kunzel 2009

- 6 Künzel HE, Ackl N, Hatzinger M, Held K, Holsboer-Trachsler E, Ising M, Kaschka W, Kasper
- 7 S, Konstantinidis A, Sonntag A, Uhr M. Outcome in delusional depression comparing
- 8 trimipramine monotherapy with a combination of amitriptyline and haloperidol–a double-blind
- 9 multicenter trial. Journal of Psychiatric Research. 2009 Apr 1;43(7):702-10.

10 Meyers 2001

- 11 Meyers BS, Klimstra SA, Gabriele M, Hamilton M, Kakuma T, Tirumalasetti F, Alexopoulos 12 GS. Continuation treatment of delusional depression in older adults. The American Journal of
- 13 Geriatric Psychiatry. 2001 Sep 1;9(4):415-22.

14 Meyers 2009

- 15 Meyers BS, Flint AJ, Rothschild AJ, Mulsant BH, Whyte EM, Peasley-Miklus C,
- 16 Papademetriou E, Leon AC, Heo M. A double-blind randomized controlled trial of olanzapine
- 17 plus sertraline vs olanzapine plus placebo for psychotic depression: the study of
- 18 pharmacotherapy of psychotic depression (STOP-PD). Archives of General Psychiatry. 2009
- 19 Aug 1;66(8):838-47.

20 Mulsant 2001

- 21 Mulsant BH, Sweet RA, Rosen J, Pollock BG, Zubenko GS, Flynn T, Begley AE, Mazumdar
- 22 S. A double-blind randomized comparison of nortriptyline plus perphenazine versus
- nortriptyline plus placebo in the treatment of psychotic depression in late life. The Journal of
 Clinical Psychiatry. 2001 Aug;62(8):597-604.

25 Navarro 2008

Navarro V, Gastó C, Torres X, Masana G, Penadés R, Guarch J, Vazquez M, Serra M, Pujol
N, Pintor L, Catalan R. Continuation/maintenance treatment with nortriptyline versus
combined nortriptyline and ECT in late-life psychotic depression: a two-year randomized
study. The American Journal of Geriatric Psychiatry. 2008 Jun 1;16(6):498-505.

30 Spiker 1985

Spiker DG, Weiss JC, Dealy RS, Griffin SJ, Hanin I, Neil JF, Perel JM, Rossi AJ, Soloff PH.
 The pharmacological treatment of delusional depression. Am J Psychiatry. 1985 Apr
 4:142(4):420.6

33 4;142(4):430-6.

34 Wijkstra 2010

Wijkstra J, Burger H, Van den Broek WW, Birkenhäger TK, Janzing JG, Boks MP, Bruijn JA,
 Van Der Loos ML, Breteler LM, Ramaekers GM, Verkes RJ. Treatment of unipolar psychotic
 depression: a randomized, double-blind study comparing imipramine, venlafaxine, and

venlafaxine plus quetiapine. Acta Psychiatrica Scandinavica. 2010 Mar;121(3):190-200.

39

1 Appendices

2 Appendix A – Review protocol

3 Review protocol for review question: For adults with psychotic depression what are the relative benefits and harms of

4 psychological, psychosocial, pharmacological and physical interventions alone or in combination (as first-line treatment

5 or relapse prevention)?

6 Table 8: Review protocol for psychotic depression

Field (based on PRISMA-P)	Content	
Review question	For adults with psychotic depression what are the relative benefits and harms of psychological, psychosocial, pharmacological and physical interventions alone or in combination (as first-line treatment or relapse prevention)?	
Type of review question	Intervention review	
Objective of the review	To identify the most effective first-line treatment or relapse prevention strategy for adults with psychotic depression	
Population	Adults with psychotic depression (a depressive episode with psychotic features, i.e. delusions and/or hallucinations in the context of a major depressive disorder)	
Exclude	 Trials of women with postnatal depression Trials of people under 18 years Trials of people with learning disabilities Trials of people with bipolar disorder Trials of adults in contact with the criminal justice system (not solely as a result of being a witness or victim) Trials that specifically recruit participants with a particular physical health condition in addition to depression (e.g. depression in people with diabetes) Depression occurring in a primary psychotic illness, such as schizophrenia or dementia Trials of further-line treatment following no/inadequate/limited response 	
Intervention	Interventions listed below are examples of interventions which may be included either alone or in combination. Psychological interventions Behavioural therapies (including behavioural activation, behavioural therapy [Lewinsohn 1976], coping with depression group)	

Field (based on PRISMA-P)	Content
	 Cognitive and cognitive behavioural therapies (including CBT individual or group, problem solving, rational emotive behaviour therapy [REBT] and third-wave cognitive therapies)
	 Counselling (including emotion-focused therapy [EFT], non-directive/supportive/ person-centred counselling and relational client-centred therapy)
	 Family interventions/couples therapy
	Interpersonal psychotherapy
	 Psychodynamic psychotherapies (including short-term psychodynamic psychotherapy, long-term psychodynamic psychotherapy and psychodynamic counselling)
	 Psychoeducational interventions (including psychoeducational group programmes)
	 Self-help with or without support (including cognitive bibliotherapy with or without support, computerised CBT [CCBT] with or without support, computerised psychodynamic therapy with or without support)
	Art therapy
	Music therapy
	• Eye movement desensitization and reprocessing (EMDR) (for depression, not PTSD)
	Psychosocial interventions
	 Peer support (including befriending, mentoring, and community navigators)
	 Mindfulness, meditation or relaxation (including mindfulness-based stress reduction [MBSR])
	Pharmacological interventions:
	Selective serotonin reuptake inhibitors
	Tricyclic antidepressants
	Serotonin-norepinephrine reuptake inhibitors
	Antipsychotics
	• Lithium
	Omega-3 fatty acids
	Physical interventions:
	Acupuncture
	• ECT
	• Exercise
	• Yoga
	 Light therapy (for depression, not SAD)

Field (based on PRISMA-P)	Content
Comparison	 Treatment as usual Waitlist No treatment Placebo Any other active comparison
Outcomes	Critical outcomes: • Depression symptomatology (mean endpoint score or change in depression score from baseline) • Response (usually defined as at least 50% improvement from the baseline score on a depression scale) • Remission (usually defined as a score below clinical threshold on a depression scale) • Relapse (number of people who returned to a depressive episode whilst in remission) The following depression scales will be included in the following hierarchy: • MADRS • HAMD • QIDS • PHQ • CGI (for dichotomous outcomes only) • CES-D • BDI • HADS-(depression subscale) • HADS (full scale) • Discontinuation due to any reason (including side effects) • Discontinuation due to side effects (for pharmacological trials) Important outcomes: • Quality of life: • Quality of life: • Quality of life: • Quality of life: • Quality of life (as assessed with a validated scale, including the 12-item/36-item Short-Form Survey [SF-12/SF-36], 26-item short version of the World Health Organization Quality of Life assessment [WHQQL-BRIEF], EuroQoL [EQ5D], Quality of Life Depression Scale [QLDS], Quality of Life Enjoyment and Satisfaction Questionnaire [Q-LES-Q], Quality of Life Inventory [QoLI], and World Health Organization 5-item Well-Being Index [WHO-5]

Field (based on PRISMA-P)	Content
	 Global functioning (as assessed with a validated scale, including Global Assessment of Functioning [GAF], Global Assessment Scale [GAS], and Social and Occupational Functioning Assessment Scale [SOFAS])
	 Functional impairment (as assessed with a validated scale, including Sheehan Disability Scale [SDS], Social Adjustment Scale [SAS], and Work and Social Adjustment Scale [WSAS])
	 Sleeping difficulties (as assessed with a validated scale, including Insomnia Severity Index [ISI] and Pittsburgh Sleep Quality Index [PSQI])
	 Employment (for instance, % unemployed)
	 Interpersonal problems (as assessed with a validated scale, including Inventory of Interpersonal Problems [IIP])
	Outcomes will be assessed at endpoint and follow-up (data for all available follow-up periods of at least 1- month post-intervention will be extracted and will be grouped into categories for analysis, for instance, 1-3 months, 4-6 months, 7-9 months, 10-12 months, 13-18 months, 19-24 months, and >2 years).
Study design	RCTs Systematic reviews of RCTs
Include unpublished data?	Conference abstracts, dissertations and unpublished data will not be included unless the data can be extracted from elsewhere (for instance, from the previous guideline)
Restriction by date?	All relevant studies from existing reviews from the 2009 guideline and from previous searches (pre-2016) will be carried forward. Studies published between 2016 and the date the searches are run will be sought.
Minimum sample size	N = 10 in each arm
	Studies with <50% completion data (drop out of >50%) will be excluded.
Study setting	Primary, secondary, tertiary and social care settings.
	Non-English-language papers will be excluded (unless data can be obtained from an existing review).
The review strategy	Data Extraction (selection and coding)
	Citations from each search will be downloaded into EndNote and duplicates removed. Titles and abstracts of identified studies will be screened by two reviewers for inclusion against criteria, until a good inter-rater reliability has been observed (percentage agreement =>90%). Initially 10% of references will be double-screened. If inter-rater agreement is good then the remaining references will be screened by one reviewer. All primary-level studies included after the first scan of citations will be acquired in full and re-evaluated for eligibility at the time they are being entered into a study database (standardised template created in Microsoft Excel). At least 10% of data extraction will be double-coded. Discrepancies or difficulties with coding will be
	identified studies will be screened by two reviewers for inclusion against criteria, until a good inter- reliability has been observed (percentage agreement =>90%). Initially 10% of references will be do screened. If inter-rater agreement is good then the remaining references will be screened by one r primary-level studies included after the first scan of citations will be acquired in full and re-evaluate eligibility at the time they are being entered into a study database (standardised template created

Field (based on PRISMA-P)	Content
	Data Analysis
	A meta-analysis using a random-effects model will be conducted to combine results from similar studies.
	An intention to treat (ITT) approach will be taken where possible.
	Risk of bias will be assessed at the study level using the Cochrane risk of bias tool. This assessment includes: adequacy of randomisation (sufficient description of randomisation method, allocation concealment and any baseline difference between groups); blinding (of participants, intervention administrators and outcome assessors); attrition ('at risk of attrition bias' defined as a dropout of more than 20% and completer analysis used, or a difference of >20% between the groups); selective reporting bias (is the protocol registered, are all outcomes reported); other bias (for instance, conflict of interest in funding).
	Risk of bias will also be assessed at the outcome level using GRADE. For heterogeneity, outcomes will be downgraded once if I2>50%, twice if I2 >80%. For imprecision, outcomes will be downgraded using rules of thumb. If the 95% CI is imprecise i.e. crosses the line of no effect and the threshold for clinical benefit/harm, 0.8 or 1.25 (dichotomous) or -0.5 or 0.5 SMD (for continuous), the outcome will be downgraded. Outcomes will be downgraded one or two levels depending on how many lines it crosses. If the 95% CI is not imprecise, we will consider whether the criterion for Optimal Information Size is met (for dichotomous outcomes, 300 events; for continuous outcomes, 400 participants), if not we will downgrade one level.
Heterogeneity (sensitivity analysis and subgroups)	No sub-analyses are planned
Data management (software)	Endnote was used to sift through the references identified by the search. Data was extracted into a standardised template created in Microsoft Excel. Pairwise meta-analyses and production of forest plots was done using Cochrane Review Manager (RevMan5). 'GRADEpro' was used to assess the quality of evidence for each outcome.
Information sources – databases and dates	Database(s): Embase 1974 to Present, Ovid MEDLINE(R) In-Process & Other Non-Indexed Citations and Ovid MEDLINE(R) 1946 to Present; Cochrane Library; WEB OF SCIENCE
Identify if an update	Update of CG90 (2009)
Author contacts	For details please see the guideline in development web site.
Highlight if amendment to previous protocol	For details please see section 4.5 of Developing NICE guidelines: the manual 2014
Search strategy – for one database	For details please see appendix B.
Data collection process – forms/duplicate	A standardised evidence table format will be used, and published as appendix D (clinical evidence tables) or H (economic evidence tables).

Field (based on PRISMA-P)	Content
Data items – define all variables to be collected	For details please see evidence tables in appendix D (clinical evidence tables) or H (economic evidence tables).
Methods for assessing bias at outcome/study level	Standard study checklists were used to critically appraise individual studies. For details please see section 6.2 of Developing NICE guidelines: the manual 2014.
	The risk of bias across all available evidence was evaluated for each outcome using an adaptation of the 'Grading of Recommendations Assessment, Development and Evaluation (GRADE) toolbox' developed by the international GRADE working group http://www.gradeworkinggroup.org/.
Criteria for quantitative synthesis	For details please see section 6.4 of Developing NICE guidelines: the manual 2014
Methods for quantitative analysis – combining studies and exploring (in)consistency	For details please see the methods chapter.
Meta-bias assessment – publication bias, selective reporting bias	For details please see section 6.2 of Developing NICE guidelines: the manual 2014.
Confidence in cumulative evidence	For details please see sections 6.4 and 9.1 of Developing NICE guidelines: the manual 2014
Rationale/context – what is known	For details please see the introduction to the evidence review.
Describe contributions of authors and guarantor	A multidisciplinary committee developed the evidence review. The committee was convened by the National Guideline Alliance (NGA) and chaired by Dr Navneet Kapur in line with section 3 of Developing NICE guidelines: the manual 2014.
	Staff from the NGA undertook systematic literature searches, appraised the evidence, conducted meta- analysis and cost effectiveness analysis where appropriate, and drafted the guideline in collaboration with the committee. For details please see the methods chapter.
Sources of funding/support	The NGA is funded by NICE and hosted by the Royal College of Obstetricians and Gynaecologists.
Name of sponsor	The NGA is funded by NICE and hosted by the Royal College of Obstetricians and Gynaecologists.
Roles of sponsor	NICE funds NGA to develop guidelines for those working in the NHS, public health and social care in England
PROSPERO registration number	Not applicable

BDI: beck depression inventory; CBASP: cognitive behavioural analysis system of psychotherapy; CBT: cognitive behavioural therapy; CDSR: Cochrane Database of Systematic Reviews; CENTRAL: Cochrane Central Register of Controlled Trials; CES-D: Centre of epidemiology studies – depression; CG: clinical guideline; CGI: clinical global impressions; CI: confidence interval; DARE: Database of Abstracts of Reviews of Effects; DSM: diagnostic and statistical manual of mental disorder; ECT: electroconvulsive therapy; EFT: emotion-focused therapy; EMDR: eye movement desensitization and reprocessing; EQ-5D: European quality of life-5 dimensions; GAF: global assessment of functioning; GAS: global assessment scale; GRADE: Grading of Recommendations Assessment, Development and Evaluation; HAMD: Hamilton depression rating scale; ICD: international classification of diseases; IIP: inventory of interpersonal problems; IPT: interpersonal therapy; ISI: insomnia severity index; ITT: intention to treat; MADRS: Montgomery–åsberg depression rating scale MAOI: monoamine oxidase inhibitor; MBCT: mindfulness-based cognitive therapy; MBSR: mindfulness-based stress reduction; MDD: major depressive disorder; MID: minimally important difference; NGA: National Guideline Alliance; NHS: National health service; NICE: National Institute for Health and Care Excellence; PHQ: patient health questionnaire; PSQI: Pittsburgh sleep quality index; PTSD: post-traumatic stress disorder; QIDS: quick inventory of depression symptomatology; QLDS: quality of life depression scale; Q-LES-Q: quality of life enjoyment and satisfaction questionnaire; SOI: Quality of life inventory; RCT: randomised controlled trial; REBT: rational, emotive behaviour therapy; ROB: risk of bias; SAD: seasonal affective disorder; SAS: social adjustment scale; SD: standard deviation; SDS: sheehan disability scale; SF12/36: 12-/36-item short form health survey ; SMD: standardised mean difference; SNRI: serotonin noradrenaline reuptake

inhibitor; SOFAS: Social and occupational functioning assessment scale; SSRI: selective serotonin reuptake inhibitor; TCA: tricyclic antidepressant; TeCA: tetracyclic

antidepressant; WHOQOL-BRIEF: world health organization quality of life assessment (brief); WHO-5: world health organization 5-item wellbeing index; WSAS: work and social adjustment scale

1 Appendix B – Literature search strategies

2 Literature search strategies for review question: For adults with psychotic

- 3 depression what are the relative benefits and harms of psychological,
- 4 psychosocial, pharmacological and physical interventions alone or in
- 5 combination (as first-line treatment or relapse prevention)?

6 Clinical search

- 7 Database(s): Embase 1974 to 2019 Week 12, Emcare 1995 to present, Ovid MEDLINE(R)
- 8 and Epub Ahead of Print, In-Process & Other Non-Indexed Citations and Daily 1946 to
- 9 March 26, 2019, PsycINFO 1806 to March Week 3 2019

10 Date of Search: 27/03/2019

11 Search updated: 04/03/2021

#	Searches
1	(depression/ or agitated depression/ or atypical depression/ or depressive psychosis/ or dysthymia/ or endogenous depression/ or involutional depression/ or late life depression/ or major depression/ or masked depression/ or melancholia/ or "mixed anxiety and depression"/ or reactive depression/ or recurrent brief depression/ or treatment resistant depression/) use oemezd,emcr
2	(Depression/ or Depressive Disorder/ or Depressive Disorder, Major/ or Depressive Disorder, Treatment-Resistant/ or Disorders, Psychotic/ or Dysthymic Disorder/) use ppez
3	("depression (emotion)"/ or exp major depression/ or affective disorders/ or atypical depression/) use psyh
4	(depress* or dysthym* or melanchol* or ((affective or mood) adj disorder*)).tw.
5	((severe or serious or persistent or major or critical or clinical or acute) adj2 (anxiety or (mental adj2 (disorder* or illness* or ill-health)) or (obsessive adj2 disorder*) or OCD or panic attack* or panic disorder* or phobi* or personality disorder* or psychiatric disorder* or psychiatric illness* or psychiatric disorder* or psychiatric illness* or psychiatric
6	or/1-5
7	(depressive psychosis/ or affective psychosis/ or exp delusion/ or exp hallucination/) use oemezd,emcr
8	(Affective Disorder, Psychotic/ or Psychotic Disorders/ or Delusions/ or Hallucinations/) use ppez
9	(Affective Psychosis/ or Acute Psychosis/ or Chronic Psychosis/ or Delusions/ or Hallucinosis/ or Psychosis/ or Reactive Psychosis/) use psyh
10	(psychotic* or psychosis or psychoses or delusion* or hallucinat*).tw.
11	or/7-10
12	6 and 11
13	(exp psychotherapy/ or exp counseling/ or problem solving/ or self help/) use oemezd,emcr
14	(exp Psychotherapy/ or exp Counseling/ or Problem Solving/ or Self Care/ or Self Efficacy/ or Self-Help Groups/) use ppez
15	(exp psychotherapy/ or behavioral activation system/ or cognitive therapy/ or exp counseling/ or exp problem solving/ or exp self-help techniques/) use psyh
16	peer group/ use oemezd,emcr,ppez
17	peer relations/ use psyh
18	friendship/ use oemezd,emcr,psyh
19	Friends/ use ppez
20	mindfulness/
21	(psychotherap* or psycho-therap*).tw.
22	((behavi* or cognitive or couple* or family or families or interpersonal or psychiatr* or psychoanaly* or psycho-analy* or psychodynamic* or psycho-dynamic* or psycholog* or psychosocial or psycho-social) adj2 (intervention* or psychotherap* or therap* or treatment*)).tw.
23	(counsel* or mindfulness or problem solving or self-help or solution focus* or talking therap* or talking treatment*).tw.
24	(befriend* or friend* or mentor* or peer support or (communit* adj (navigat* or support*))).tw.
25	((non pharmacologic* or nonpharmacologic*) adj (intervention* or therap* or treatment*)).tw.
26	drug therapy.fs.
27	drug therapy/
28	exp neuroleptic agent/ use oemezd,emcr
29	exp tricyclic antidepressant agent/
30	exp neuroleptic drugs/ use psyh
31	exp tricyclic antidepressant drugs/ use psyh
32	exp Antipsychotic Agents/ use ppez
33	(antipsychotic* or anti-psychotic*).tw.
34	exp serotonin noradrenalin reuptake inhibitor/ use oemezd,emcr
35	exp "Serotonin and Noradrenaline Reuptake Inhibitors"/ use ppez
36	serotonin norepinephrine reuptake inhibitors/ use psyh
37	exp serotonin uptake inhibitor/ use oemezd,emcr
38	exp Serotonin Uptake Inhibitors/ use ppez

#	Searches
39	exp serotonin reuptake inhibitors/ use psyh
40	(SNRI* or SSRI* or (serotonin adj2 inhibitor*)).tw.
41	(agomelatine or allegron or amitriptyline or anafranil or brintellix or cipralex or cipramil or citalopram or clomipramine or cymbalta or depefex or dosulepin or doxepin or duloxetine or edronax or efexor or escitalopram or faverin or fluoxetine or fluvoxamine or foraven or imipramine or isocarboxazid or lofepramine or lomont or lustral or manerix or mianserin or mirtazapine or moclobemide or molipaxin or nardil or nortriptyline or oxactin or parnate or paroxetine or phenelzine or politid or prothiaden or prozac or prozep or reboxetine or seroxat or sertraline or sinepin or sunveniz or surmontil or tofranil or tonpular or tranylcypromine or trazodone or trimipramine or triptafen or valdoxan or venadex or venaxx or venlafaxine or venlalic or viepax or vortioxetine or zispin).tw.
42	(abilify or amisulpride or anquil or aripiprazole or asenapine or atrolak or benperidol or biquelle or chlorpromazine or clopixol or clozapine or clozaril or denzapine or depixol or dolmatil or dozic or ebesque or fentazin or fluanxol or flupenthixol or flupentixol or fluphenazine decanoate or haldol or haloperidol or invega or largactil or latuda or levomepromazine or lurasidone or modecate or neulactil or nozinan or olanzapine or orap or paliperidone or pericyazine or perphenazine or pimozide or piportil or pipotiazine palmitate or prochlorperazine or promazine or quetiapine or risperdal or risperidone or serenace or seroquel or solian or stelazine or stemetil or sulpiride or sulpor or sycrest or tenprolide or trevicta or trifluoperazine or xeplion or zaluron or zuclopentixol or zypadhera or zyprexa).tw.
43	lithium/ use cemezd,emcr,ppez
44	lithium derivative/ use oemezd,emcr
45	exp Lithium Compounds/ use ppez
46	exp lithium/ use psyh
47	(lithium or camcolit or liskonum or priadel or lithonate or litarex or li-liquid).tw.
48	omega 3 fatty acid/ use oemezd,emcr
49	exp Fatty Acids, Omega-3/ use ppez
50	fatty acids/ use psyh
51	(omega adj ("fatty acid*" or "polyunsaturated fatty acid*" or PUFA*)).tw.
52	(docosahex* or DHA or eicosa* or EPA or linoleic or linolenic or (oil and (cod liver or fish or flax* or linseed or nut or nuts or rapeseed or seed or seeds or shellfish or sunflower or vegetable))).tw.
53	acupuncture/
54	acupuncture.tw.
55	electroconvulsive therapy/ use oemezd,emcr,ppez
56 57	electroconvulsive shock therapy/ use psyh (ECT or ((electroconvulsive or electro-convulsive) adj2 (therap* or treatment*)) or electroshock or (shock adj (therapy or treatment)) by
58	or treatment))).tw. exp exercise/
59	(exp Exercise) (exp Exercise Therapy/ or Physical Exertion/ or exp Physical Fitness/ or Bicycling/ or exp Running/ or Swimming/ or Walking/) use ppez
60	(exp kinesiotherapy/ or exp physical activity/ or fitness/ or exp sport/) use oemezd,emcr
61	(exp physical fitness/ or exp sports/) use psyh
62	yoga/
63 64	(exercis* or yoga or cycling or bicycling or jogging or running or sport* or swimming or walking).tw. or/13-63
65	12 and 64
66	limit 65 to english language
67	Letter/ use ppez
68	letter.pt. or letter/ use oemezd, emcr
69	note.pt.
70	editorial.pt.
71	Editorial/ use ppez
72	News/ use ppez
73	exp Historical Article/ use ppez
74	Anecdotes as Topic/ use ppez
75	Comment/ use ppez
76	Case Report/
77	case study/ use oemezd, emcr
78 79	(letter or comment*).ti. or/67-78
79 80	randomized controlled trial/
81	random*.ti,ab.
82	80 or 81
83	79 not 82
84	(animals/ not humans/) use ppez
85	(animal/ not human/) use oemezd, emcr
86	nonhuman/ use oemezd,emcr
87	exp animals/ use psyh
88	"primates (nonhuman)"/ use psyh
89	exp Animals, Laboratory/ use ppez
90	exp Animal Experimentation/ use ppez
91	exp animal experiment/ use oemezd, emcr
92 93	exp experimental animal/ use oemezd, emcr exp Models, Animal/ use ppez
93 94	animal model/ use oemezd. emcr

94 animal model/ use oemezd, emcr

DRAFT FOR CONSULTATION Psychotic depression

ŧ	Searches
95	animal models/ use psyh
96	animal research/ use psyh
97	exp Rodentia/ use ppez
98	exp rodent/ use oemezd, emcr
99	exp rodents/ use psyh
00	(rat or rats or mouse or mice).ti.
101	or/83-100
102	66 not 101
103	clinical Trials as topic.sh. or (controlled clinical trial or pragmatic clinical trial or randomized controlled trial).pt. or
100	(placebo or randomi?ed or randomly).ab. or trial.ti.
104	103 use ppez
105	(controlled clinical trial or pragmatic clinical trial or randomized controlled trial).pt. or drug therapy.fs. or (groups or placebo or randomi?ed or randomly or trial).ab.
106	105 use ppez
100	crossover procedure/ or double blind procedure/ or randomized controlled trial/ or single blind procedure/ or (assign*
107	or allocat* or crossover* or cross over* or ((doubl* or singl*) adj blind*) or factorial* or placebo* or random* or volunteer*).ti,ab.
108	107 use oemezd, emcr
109	clinical trials/ or (placebo or randomi?ed or randomly).ab. or trial.ti.
110	109 use psyh
111	104 or 106
112	108 or 110 or 111
113	Meta-Analysis/
114	exp Meta-Analysis as Topic/
115	systematic review/
16	meta-analysis/
117	(meta analy* or metanaly* or metaanaly*).ti,ab.
118	((systematic or evidence) adj2 (review* or overview*)).ti,ab.
119	((systematic* or evidence*) adj2 (review* or overview*)).ti,ab.
120	(reference list* or bibliograph* or hand search* or manual search* or relevant journals).ab.
121	(search strategy or search criteria or systematic search or study selection or data extraction).ab.
122	(search* adj4 literature).ab.
123	(medline or pubmed or cochrane or embase or psychlit or psyclit or psychinfo or psycinfo or cinahl or science citation index or bids or cancerlit) ab.
124	cochrane.jw.
125	((pool* or combined) adj2 (data or trials or studies or results)).ab.
126	(or/113-115,117,119-124) use ppez
127	(or/115-118,120-125) use oemezd, emcr
128	(or/113,117,119-124) use psyh
129	or/126-128
130	112 or 129
131	102 and 130
32	limit 131 to dc=20160601-20190327 use oemezd,emcr [Limit not valid in PsycINFO; records were retained]
33	limit 131 to ed=20160601-20190327 use ppez [Limit not valid in Embase,Ovid Emcare,PsycINFO; records were retained]
134	limit 131 to dt=20160601-20190327 use prem [Limit not valid in Embase,Ovid Emcare,PsycINFO; records were retained]
135	limit 131 to up=20160601-20190327 use psyh
36	132 or 133 or 135
137	remove duplicates from 136

The Cochrane Library: Cochrane Database of Systematic Reviews, Issue 3 of 12, March 2019; Cochrane Central Register of Controlled Trials, Issue 3 of 12, March 2019

3 Date of search: 27/03/2019

4 Search updated: 04/03/2021

ID	Search
#1	MeSH descriptor: [Depression] this term only
#2	MeSH descriptor: [Depressive Disorder] this term only
#3	MeSH descriptor: [Depressive Disorder, Major] explode all trees
#4	MeSH descriptor: [Depressive Disorder, Treatment-Resistant] this term only
#5	MeSH descriptor: [Dysthymic Disorder] this term only
#6	(depress* or dysphori* or dysthym* or melanchol* or ((affective or mood) next disorder*)):ti,ab
#7	((sever* or serious* or resistant or persist* or major or endur* or chronic or clinical) next/2 (mental next/2 (disorder* or illness* or ill-health)) or (obsessive next/2 disorder*)):ti,ab
#8	((sever* or serious or persist* or major or endur* or chronic or clinical) next/2 (anxiety or OCD or "panic attack*" or "panic disorder*" or phobi* or "personality disorder*" or "psychiatric disorder*" or "psychiatric illness*" or "psychiatric illness*
#9	{or #1-#8}

ID	Search
#10	MeSH descriptor: [Affective Disorders, Psychotic] this term only
#11	MeSH descriptor: [Psychotic Disorders] this term only
#12	MeSH descriptor: [Delusions] this term only
#13	MeSH descriptor: [Hallucinations] this term only
#14	(psychotic* or psychosis or psychoses or delusion* or hallucinat*):ti,ab
#15	{or #10-#14}
#16	#9 and #15 with Cochrane Library publication date Between Jun 2016 and Mar 2019

1 Health Economics search

- 2 Database(s): Embase 1974 to 2019 Week 08, Ovid MEDLINE(R) and Epub Ahead of Print,
- 3 In-Process & Other Non-Indexed Citations and Daily 1946 to February 26, 2019, PsycINFO
- 4 1806 to February Week 1 2019
- 5 Date of search: 27/02/12019
- 6 Search updated: 02/03/2021

#	Searches
1	(depression/ or agitated depression/ or atypical depression/ or depressive psychosis/ or dysphoria/ or dysthymia/ or endogenous depression/ or involutional depression/ or late life depression/ or major depression/ or masked depression/ or melancholia/ or "mixed anxiety and depression"/ or "mixed depression and dementia"/ or premenstrual dysphoric disorder/ or reactive depression/ or recurrent brief depression/ or seasonal affective depression/ or seasonal affective
2	disorder/ or treatment resistant depression/) use oemezd ((Depression/ or exp Depressive Disorder/ or Adjustment Disorders/ or Affective Disorders, Psychotic/ or Factitious Disorders/ or Premenstrual Dysphoric Disorder/) use ppez
3	("depression (emotion)"/ or exp major depression/ or affective disorders/ or atypical depression/ or premenstrual dysphoric disorder/ or seasonal affective disorder/) use psyh
4	(depress* or dysphori* or dysthym* or melanchol* or seasonal affective disorder* or ((affective or mood) adj disorder*)).tw.
5	or/1-4
6	Letter/ use ppez
7	letter.pt. or letter/ use oemezd
8	note.pt.
9	editorial.pt.
10	Editorial/ use ppez
11	News/ use ppez
12	exp Historical Article/ use ppez
13	Anecdotes as Topic/ use ppez
14	Comment/ use ppez
15	Case Report/
16	case study/ use oemezd
17	(letter or comment*).ti.
18	or/6-17
19	randomized controlled trial/
20	random*.ti,ab.
21	19 or 20
22	18 not 21
23	(animals/ not humans/) use ppez
24	(animal/ not human/) use oemezd
25	nonhuman/ use oemezd
26	exp animals/ use psyh
27	"primates (nonhuman)"/ use psyh
28	exp Animals, Laboratory/ use ppez
29	exp Animal Experimentation/ use ppez
30	exp animal experiment/ use oemezd
31	exp experimental animal/ use oemezd
32	exp Models, Animal/ use ppez
33	animal model/ use oemezd
34	animal models/ use psyh
35	animal research/ use psyh
36	exp Rodentia/ use ppez
37	exp rodent/ use oemezd
38	exp rodents/ use psyh
39	(rat or rats or mouse or mice).ti.
40 41	or/22-39
	5 not 40
42 43	Economics/ Value of life/
43	
44	exp "Costs and Cost Analysis"/

DRAFT FOR CONSULTATION Psychotic depression

#	Searches		
45	exp Economics, Hospital/		
46	exp Economics, Medical/		
47	Economics, Nursing/		
48	Economics, Pharmaceutical/		
49	exp "Fees and Charges"/		
50	exp Budgets/		
51	(or/42-50) use ppez		
52	health economics/		
53	exp economic evaluation/		
54 55	exp health care cost/ exp fee/		
56	budget/		
57	funding/		
58	(or/52-57) use oemezd		
59	exp economics/		
60	exp "costs and cost analysis"/		
61	cost containment/		
62	money/		
63	resource allocation/		
64	(or/59-63) use psyh		
65	budget*.ti,ab.		
66	cost*.ti.		
67	(economic* or pharmaco?economic*).ti.		
68	(price* or pricing*).ti,ab.		
69 70	(cost* adj2 (effective* or utilit* or benefit* or minimi* or unit* or estimat* or variable*)).ab. (financ* or fee or fees).ti,ab.		
70	(value adj2 (money or monetary)).ti,ab.		
72	or/65-70		
73	51 or 58 or 64 or 72		
74	Quality-Adjusted Life Years/ use ppez		
75	Sickness Impact Profile/		
76	quality adjusted life year/ use oemezd		
77	"quality of life index"/ use oemezd		
78	(quality adjusted or quality adjusted life year*).tw.		
79	(qaly* or qal or qald* or qale* or qtime* or qwb* or daly).tw.		
80	(illness state* or health state*).tw.		
81	(hui or hui2 or hui3).tw.		
82	(multiattibute* or multi attribute*).tw.		
83	(utilit* adj3 (score*1 or valu* or health* or cost* or measur* or disease* or mean or gain or gains or index*)).tw.		
84 85	utilities.tw. (eq-5d* or eq5d* or eq-5* or eq5* or euroqual* or euro qual* or euroqual 5d* or euro qual 5d* or euro qol* or		
00	euroqual or euroqual or euroqual or euroqual or euroqual or euroqual or euroqual ou euroqual ou euroqual or euroqual o		
86	(euro* adj3 (5 d* or 5d* or 5 dimension* or 5 dimension* or 5 domain* or 5 domain*)).tw.		
87	(sf36 or sf 36 or sf thirty six or sf thirtysix).tw.		
88	(time trade off*1 or time tradeoff*1 or tto or timetradeoff*1).tw.		
89	Quality of Life/ and ((quality of life or qol) adj (score*1 or measure*1)).tw.		
90	Quality of Life/ and ec.fs.		
91	Quality of Life/ and (health adj3 status).tw.		
92	(quality of life or qol).tw. and Cost-Benefit Analysis/ use ppez		
93	(quality of life or qol).tw. and cost benefit analysis/ use oemezd		
94 95	(quality of life or qol).tw. and "costs and cost analysis"/ use psyh ((qol or hrqol or quality of life).tw. or *quality of life/) and ((qol or hrqol* or quality of life) adj2 (increas* or decreas* or		
90	improv* or declin* or reduc* or high* or low* or effect or effects or worse or score or scores or change*1 or impact*1 or impacted or deteriorat*)).ab.		
96	Cost-Benefit Analysis/ use ppez and cost-effectiveness ratio*.tw. and (cost-effectiveness ratio* and (perspective* or life expectanc*)).tw.		
97	cost benefit analysis/ use oemezd and cost-effectiveness ratio*.tw. and (cost-effectiveness ratio* and (perspective* or life expectanc*)).tw.		
98	"costs and cost analysis"/ use psyh and cost-effectiveness ratio*.tw. and (cost-effectiveness ratio* and (perspective* or life expectanc*)).tw.		
99	*quality of life/ and (quality of life or qol).ti.		
100	quality of life/ and ((quality of life or qol) adj3 (improv* or chang*)).tw.		
101 102	quality of life/ and health-related quality of life.tw.		
102	Models, Economic/ use ppez economic model/ use oemezd		
103			
104	or/74-101		
104 105	or/74-101 73 or 104		

1 Database(s): NIHR Centre for Reviews and Dissemination: Health Technology Assessment

2 Database (HTA)

3 Date of search: 26/02/2019

Searches

- #1 MESH DESCRIPTOR: depressive disorder EXPLODE ALL TREES
- #2 ((depres* or dysphori* or dysthymi* or melancholi* or seasonal affective disorder* or affective disorder* or mood disorder*))
- #3 #1 or #2 IN HTA FROM 2016 TO 2019
- 4 Database(s): CINAHL Plus (Cumulative Index to Nursing and Allied Health Literature) 1937-
- 5 current, EBSCO Host

6 Date of search: 26/02/2019

7 Search updated: 02/03/2021

#	Query	Limiters/Expanders
S31	S4 AND S30	Limiters - Publication Year: 2016-2019; Exclude MEDLINE records; Language: English
		Search modes - Boolean/Phrase
S30	S10 OR S29	Search modes - Boolean/Phrase
S29	S11 OR S12 OR S13 OR S14 OR S15 OR S16 OR S17 OR S18 OR	Limiters - Exclude MEDLINE records;
	S19 OR S20 OR S21 OR S22 OR S23 OR S24 OR S25 OR S26 OR	Language: English
S28	S27 OR S28 (MH "Quality of Life") AND TX (health-related quality of life)	Search modes - Boolean/Phrase Search modes - Boolean/Phrase
S26	(MH "Quality of Life") AND TX (nearth-related quality of life) (MH "Quality of Life") AND TI (quality of life or gol)	Search modes - Boolean/Phrase
S26	AB ((qol or hrqol or quality of life) AND ((qol or hrqol* or quality of life) N2	Search modes - Boolean/Phrase
020	(increas* or decreas* or improv* or declin* or reduc* or high* or low* or effect or effects or worse or score or scores or change*1 or impact*1 or impacted or deteriorat*)))	
S25	(MH "Cost Benefit Analysis") AND TX ((quality of life or qol) or (cost- effectiveness ratio* and (perspective* or life expectanc*))	Search modes - Boolean/Phrase
S24	(MH "Quality of Life") TX (health N3 status)	Search modes - Boolean/Phrase
S23	(MH "Quality of Life") AND TX ((quality of life or qol) N (score*1 or measure*1))	Search modes - Boolean/Phrase
S22	TX (time trade off*1 or time tradeoff*1 or tto or timetradeoff*1)	Search modes - Boolean/Phrase
S21	TX (sf36 or sf 36 or sf thirty six or sf thirtysix)	Search modes - Boolean/Phrase
S20	TX (euro* N3 (5 d* or 5d* or 5 dimension* or 5 dimension* or 5 domain* or 5 domain*))	Search modes - Boolean/Phrase
S19	TX (eq-5d* or eq5d* or eq-5* or eq5* or euroqual* or euro qual* or euroqual 5d* or euro qual 5d* or euro qol* or euroqol*or euro quol* or euroquol* or euro quol5d* or euroquol5d* or eur qol* or eurqol* or eur qol5d* or eurqol5d* or eur?qul* or eur?qul5d* or euro* quality of life or european qol)	Search modes - Boolean/Phrase
S18	TI utilities	Search modes - Boolean/Phrase
S17	TX (utilit* N3 (score*1 or valu* or health* or cost* or measur* or disease* or mean or gain or gains or index*))	Search modes - Boolean/Phrase
S16	TX (multiattibute* or multi attribute*)	Search modes - Boolean/Phrase
S15	TX (hui or hui2 or hui3)	Search modes - Boolean/Phrase
S14	TX (illness state* or health state*)	Search modes - Boolean/Phrase
S13	TX (quality adjusted or quality adjusted life year*or qaly* or qal or qald* or qale* or qtime* or qwb* or daly)	Search modes - Boolean/Phrase
S12	(MH "Sickness Impact Profile")	Search modes - Boolean/Phrase
S11	(MH "Quality-Adjusted Life Years")	Search modes - Boolean/Phrase
S10	S5 OR S6 OR S7 OR S8 OR S9	Limiters - Exclude MEDLINE records; Language: English Search modes - Boolean/Phrase
S9	TX (value N2 (money or monetary))	Search modes - Boolean/Phrase
S8	TX (cost* N2 (effective* or utilit* or benefit* or minimi* or unit* or estimat* or variable*))	Search modes - Boolean/Phrase
S7	TI cost* or economic* or pharmaco?economic*	Search modes - Boolean/Phrase
S6	TX budget* or fee or fees or finance* or price* or pricing	Search modes - Boolean/Phrase
S5	(MH "Fees and Charges+") OR (MH "Costs and Cost Analysis+") OR (MH "Economics") OR (MH "Economic Value of Life") OR (MH "Economics, Pharmaceutical") OR (MH "Economic Aspects of Illness") OR (MH "Resource Allocation+")	Search modes - Boolean/Phrase
S4	S1 OR S2 OR S3	Limiters - Exclude MEDLINE records; Language: English Search modes - Boolean/Phrase
S3	TX (depress* or dysphori* or dysthym* or melanchol* or seasonal	Search modes - Boolean/Phrase Search modes - Boolean/Phrase
00	affective disorder)	

#	Query	Limiters/Expanders
S2	(MH "Adjustment Disorders+") OR (MH "Factitious Disorders") OR (MH "Affective Disorders, Psychotic")	Search modes - Boolean/Phrase
S1	(MH "Depression+") OR (MH "Premenstrual Dysphoric Disorder") OR (MH "Seasonal Affective Disorder")	Search modes - Boolean/Phrase

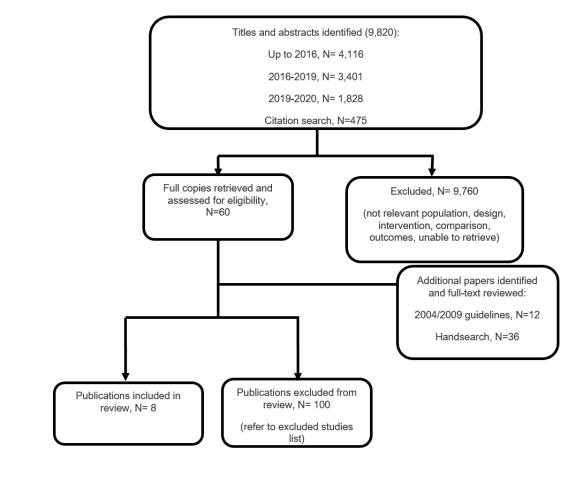
1

2

1 Appendix C – Clinical evidence study selection

2 Study selection for review question: For adults with psychotic depression what

- 3 are the relative benefits and harms of psychological, psychosocial,
- 4 pharmacological and physical interventions alone or in combination (as first-
- 5 line treatment or relapse prevention)?
- 6 Figure 1: Study selection flow chart
- 7



1 Appendix D – Clinical evidence tables

2 Evidence tables for review question: For adults with psychotic depression what are the relative benefits and harms of

- 3 psychological, psychosocial, pharmacological and physical interventions alone or in combination (as first-line treatment
- 4 or relapse prevention)?
- 5 Please refer to the clinical evidence tables in supplement G Clinical evidence tables for Evidence Review G Psychotic depression

6

7 Appendix E – Forest plots

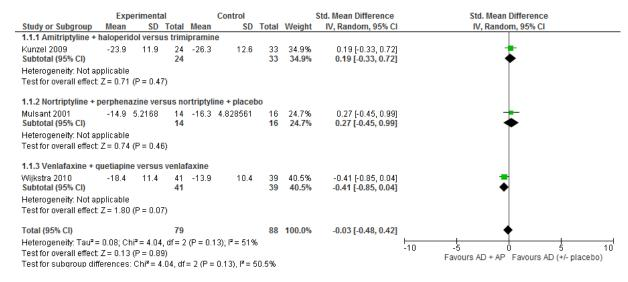
8 Forest plots for review question: For adults with psychotic depression what are
 9 the relative benefits and harms of psychological, psychosocial,

9 the relative benefits and names of psychological, psychological, 10 pharmacological and physical interventions along or in combination (a

10 pharmacological and physical interventions alone or in combination (as first-

- 11 line treatment or relapse prevention)?
- 12 Comparison 1. Antipsychotic plus antidepressant versus antidepressant (alone or
- 13 plus placebo) for acute treatment of psychotic depression in adults

14 Figure 2: Depression symptomatology (HAMD change score)



15 16 17

AD: antidepressant; AP: antipsychotic; HAMD: Hamilton Depression Rating Scale

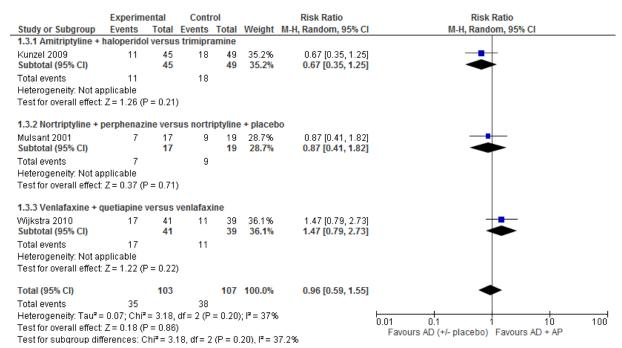
Figure 3: Response (number of participants improving by at least 50% from baseline on HAMD)

	Experim	ental	Contr	ol		Risk Ratio	Risk Ratio
Study or Subgroup	Events				Weight	M-H, Random, 95% Cl	M-H, Random, 95% Cl
1.2.1 Amitriptyline +					Weight	in-ng rundong 55% of	
Kunzel 2009 Subtotal (95% CI)	17	45 45	28	49 49	50.5% <mark>50.5%</mark>	0.66 [0.42, 1.03] 0.66 [0.42, 1.03]	-
Total events Heterogeneity: Not aj	17 pplicable		28				
Test for overall effect	:Z=1.82 (P = 0.07)				
1.2.2 Venlafaxine + o	quetiapine	versus	venlafax	ine			
Wijkstra 2010 Subtotal (95% CI)	27	41 41	13	39 39	49.5% 49.5%	1.98 [1.20, 3.24] 1.98 [1.20, 3.24]	
Total events	27		13				
Heterogeneity: Not a Test for overall effect		P = 0.00	7)				
Total (95% CI)		86		88	100.0%	1.14 [0.39, 3.32]	
Total events	44		41				
Heterogeneity: Tau ² =	= 0.54; Chi ^a	² = 10.36	5, df = 1 (l	P = 0.0	01); I ² = 9	0%	
Test for overall effect	: Z = 0.23 (F	^o = 0.82)				0.01 0.1 1 10 100 Favours AD-only Favours AD + AP
Test for subgroup dif	ferences: (Chi² = 10	0.35, df=	1 (P =	0.001), I ^z :	= 90.3%	Tavouis AD-only Favouis AD + AF

21 AD: antidepressant; AP: antipsychotic; HAMD: Hamilton Depression Rating Scale

22

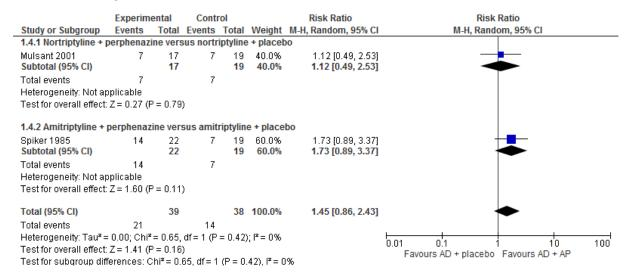
23 Figure 4: Remission of depression (number of participants scoring HAMD<8/9/11)





AD: antidepressant; AP: antipsychotic; HAMD: Hamilton Depression Rating Scale

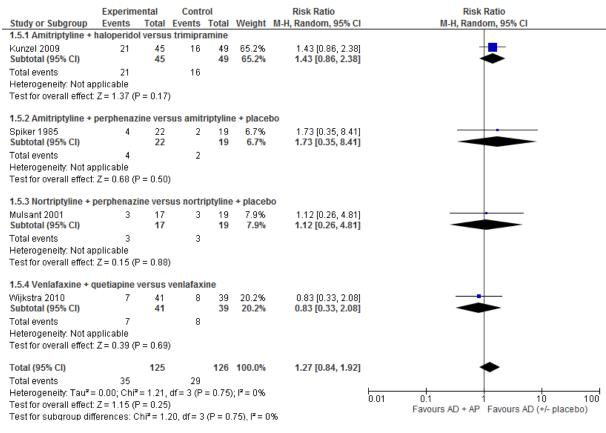
Figure 5: Remission of depression and psychotic symptoms (HAMD<11/7 and absence of psychosis [scores of 1-2 for BPRS items 11, 12 & 15/SADS delusional rating score=1])



30 31 32

AD: antidepressant; AP: antipsychotic; HAMD: Hamilton Depression Rating Scale

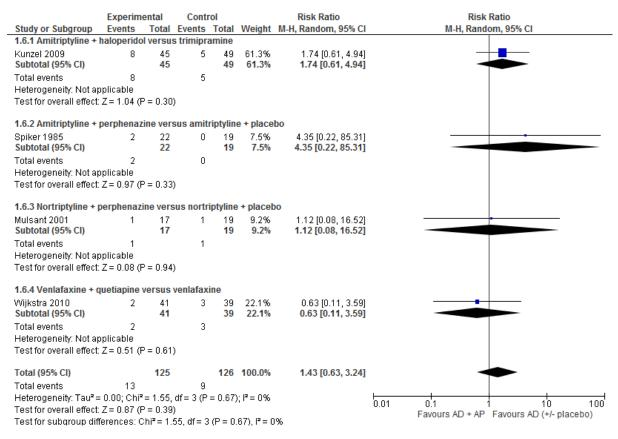
33 Figure 6: Discontinuation due to any reason



34 35 36

AD: antidepressant; AP: antipsychotic

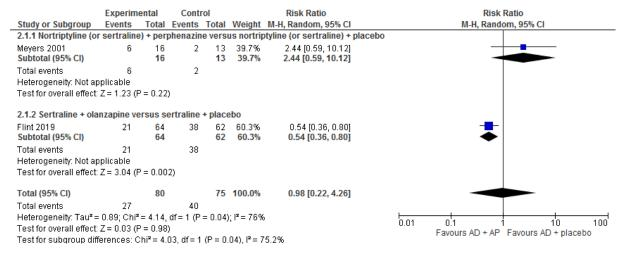
37 Figure 7: Discontinuation due to side effects



40 AD: antidepressant; AP: antipsychotic

Comparison 2. Antipsychotic plus antidepressant versus antidepressant plus placebo for relapse prevention in adults with psychotic depression

43 **Figure 8: Relapse of depression or psychotic symptoms**



44 45 46

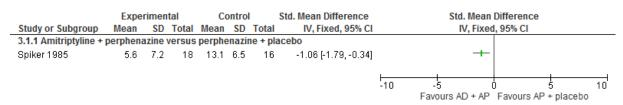
50 51

AD: antidepressant; AP: antipsychotic; ECT: electroconvulsive therapy

47 Comparison 3. Antidepressant plus antipsychotic versus antipsychotic plus placebo

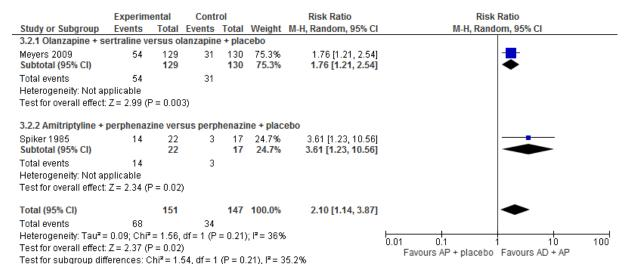
48 for the treatment of psychotic depression in adults

49 Figure 9: Depression symptomatology (HAMD)



AD: antidepressant; AP: antipsychotic; HAMD: Hamilton Depression Rating Scale

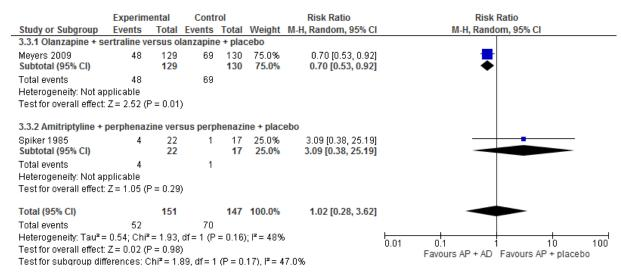
52 Figure 10: Remission of depression and psychotic symptoms (HAMD<7/11 and 53 absence of delusions [SADS delusional item score of 1])



54 55 56

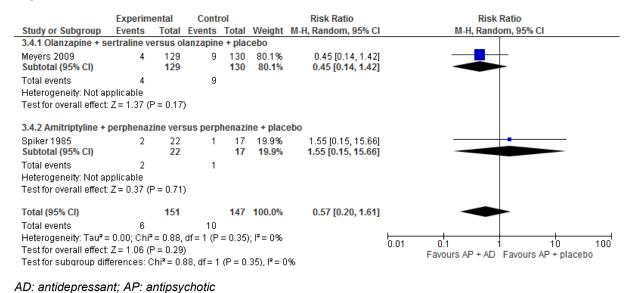
AD: antidepressant; AP: antipsychotic; HAMD: Hamilton Depression Rating Scale

57 Figure 11: Discontinuation due to any reason



AD: antidepressant; AP: antipsychotic

61 Figure 12: Discontinuation due to side effects



62 63 64

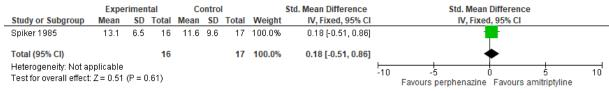
58 59

60

65

66 Comparison 4. Perphenazine (plus placebo) versus amitriptyline (plus placebo) for the 67 treatment of psychotic depression in adults

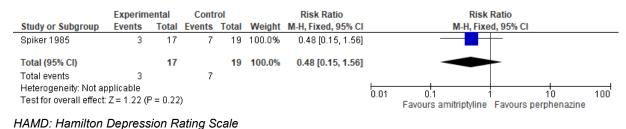
68 Figure 13: Depression symptomatology (HAMD)





71

Figure 14: Remission of depression and psychotic symptoms (HAMD<7 and no longer delusional [SADS delusional rating score=1])



76

74 75

77 Figure 15: Discontinuation due to any reason

	Experime	ental	Contr	ol		Risk Ratio	Risk Ratio
Study or Subgroup	Events	Total	Events	Total	Weight	M-H, Fixed, 95% Cl	M-H, Fixed, 95% Cl
Spiker 1985	1	17	2	19	100.0%	0.56 [0.06, 5.63]	
Total (95% CI)		17		19	100.0%	0.56 [0.06, 5.63]	
Total events	1		2				
Heterogeneity: Not ap	oplicable						
Test for overall effect:	Z = 0.49 (F	9 = 0.62)				Favours perphenazine Favours amitriptyline

78

79

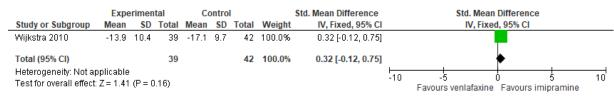
80 Figure 16: Discontinuation due to side effects

	Experim	ental	Contr	rol		Risk Ratio	Risk Ratio
Study or Subgroup	Events	Total	Events	Total	Weight	M-H, Fixed, 95% Cl	M-H, Fixed, 95% Cl
Spiker 1985	1	17	0	19	100.0%	3.33 [0.14, 76.75]	
Total (95% CI)		17		19	100.0%	3.33 [0.14, 76.75]	
Total events	1		0				
Heterogeneity: Not ap Test for overall effect:	•	° = 0.45)				0.01 0.1 1 10 100 Favours perphenazine Favours amitriptyline

81

Comparison 5. Venlafaxine versus imipramine for the treatment of psychotic depression in adults

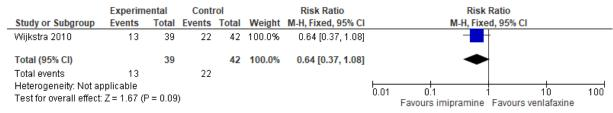
84 Figure 17: Depression symptomatology (HAMD change score)



85 86

HAMD: Hamilton Depression Rating Scale

Figure 18: Response (at least 50% improvement from baseline on HAMD and a final HAMD score <15)



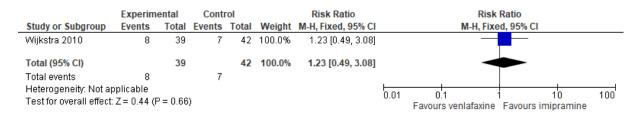
89 90 HAMD: Hamilton Depression Rating Scale

91 Figure 19: Remission (HAMD<8)



93 HAMD: Hamilton Depression Rating Scale

94 Figure 20: Discontinuation due to any reason



95

92

96 Figure 21: Discontinuation due to side effects

	Experim	ental	Contr	ol		Risk Ratio	Risk Ratio
Study or Subgroup	Events	Total	Events	Total	Weight	M-H, Fixed, 95% Cl	M-H, Fixed, 95% Cl
Wijkstra 2010	3	39	6	42	100.0%	0.54 [0.14, 2.01]	
Total (95% CI)		39		42	100.0%	0.54 [0.14, 2.01]	
Total events	3		6				
Heterogeneity: Not ap Test for overall effect:	•	P = 0.36)				0.01 0.1 1 10 100 Favours venlafaxine Favours imipramine

97

Comparison 6. Continuation ECT plus nortriptyline versus nortriptyline plus treatment as usual for relapse prevention

100Figure 22:Relapse (met DSM-IV criteria for major depression and HAMD score≥16101in 2 consecutive visits)

	Experim	ental	Cont	rol		Risk Ratio	Risk Ratio
Study or Subgroup	Events	Total	Events	Total	Weight	M-H, Fixed, 95% Cl	M-H, Fixed, 95% CI
Navarro 2008	5	16	12	17	100.0%	0.44 [0.20, 0.97]	
Total (95% CI)		16		17	100.0%	0.44 [0.20, 0.97]	-
Total events	5		12				
Heterogeneity: Not a Test for overall effect		P = 0.04)				0.02 0.1 1 10 50 Favours ECT + nortrip Favours nortrip + TAU



ECT: electroconvulsive therapy; HAMD: Hamilton Depression Rating Scale

104

1 Appendix F – GRADE tables

2 GRADE tables for review question: For adults with psychotic depression what are the relative benefits and harms of

- 3 psychological, psychosocial, pharmacological and physical interventions alone or in combination (as first-line treatment
- 4 or relapse prevention)?
- 5 Table 9: Clinical evidence profile for comparison 1. Antipsychotic plus antidepressant versus antidepressant (alone or plus placebo) 6 for acute treatment of psychotic depression in adults

Quality assess	nent						No of patients		Effect			
No of studies	Design	Risk of bias	Inconsistenc y	Indirectnes s	Imprecisio n	Other consideratio ns	Antipsychotic + antidepressant versus antidepressant (alone or + placebo) for acute treatment	Control	Relative (95% Cl)	Absolute	Quality	Importance
Depression syn	ptomatolog	y (HAMD	change score) (Better indicate	d by lower val	ues)						
3 (Kunzel 2009, Mulsant 2001, Wijkstra 2010)	randomis ed trials	seriou s ¹	serious ²	no serious indirectness	no serious imprecision	reporting bias ³	79	88	-	SMD 0.03 lower (0.48 lower to 0.42 higher)	VERY LOW	CRITICAL
Response (num	ber of partic	ipants im	proving by at le	ast 50% from b	oaseline on HA	MD)						
2 (Kunzel 2009, Wijkstra 2010)	randomis ed trials	seriou s ¹	very serious ⁴	no serious indirectness	very serious⁵	reporting bias ⁶	44/86 (51.2%)	41/88 (46.6%)	RR 1.14 (0.39 to 3.32)	65 more per 1000 (from 284 fewer to 1000 more)	VERY LOW	CRITICAL
Remission of de	epression (n	umber of	participants sco	oring HAMD<8/	9/11)							
3 (Kunzel 2009, Mulsant 2001, Wijkstra 2010)	randomis ed trials	seriou s ¹	no serious inconsistency	no serious indirectness	very serious⁵	reporting bias ³	35/103 (34%)	38/107 (35.5%)	RR 0.96 (0.59 to 1.55)	14 fewer per 1000 (from 146 fewer to 195 more)	VERY LOW	CRITICAL
Remission of de	epression an	d psycho	otic symptoms (I	HAMD<11/7 and	d absence of p	sychosis [score	s of 1-2 for BPRS i	items 11,12 & 1	5/SADS del	usional rating s	score=1])	
2 (Mulsant 2001, Spiker 1985)	randomis ed trials	very seriou s ⁷	no serious inconsistency	no serious indirectness	serious ⁸	reporting bias ⁹	21/39 (53.8%)	14/38 (36.8%)	RR 1.45 (0.86 to 2.43)	166 more per 1000 (from 52	VERY LOW	CRITICAL

Quality assess	nent						No of patients		Effect			
No of studies	Design	Risk of bias	Inconsistenc y	Indirectnes s	Imprecisio n	Other consideratio ns	Antipsychotic + antidepressant versus antidepressant (alone or + placebo) for acute treatment	Control	Relative (95% Cl)	Absolute	Quality	Importance
										fewer to 527 more)		
Discontinuation	n due to any	reason										
4 (Kunzel 2009, Spiker 1985, Mulsant 2001, Wijkstra 2010)	randomis ed trials	very seriou s ⁷	no serious inconsistency	no serious indirectness	serious ⁸	reporting bias ³	35/125 (28%)	29/126 (23%)	RR 1.27 (0.84 to 1.92)	62 more per 1000 (from 37 fewer to 212 more)	VERY LOW	CRITICAL
Discontinuation	n due to side	effects										
4 (Kunzel 2009, Spiker 1985, Mulsant 2001, Wijkstra 2010)	randomis ed trials	very seriou s ⁷	no serious inconsistency	no serious indirectness	very serious⁵	reporting bias ³	13/125 (10.4%)	9/126 (7.1%)	RR 1.43 (0.63 to 3.24)	31 more per 1000 (from 26 fewer to 160 more)	VERY LOW	CRITICAL

1 CI: Confidence interval; HAMD: Hamilton Depression Rating Scale; RR: Risk ratio; SMD: Standardised mean difference

¹ Risk of bias is unclear across multiple domains

2 3 4 ² I²>50%

³ Two studies were funded by pharmaceutical company and in 1 study authors have financial interests in pharmaceutical companies

5 ⁴ 12 >80% 6

⁵ 95% CI crosses line of no effect and both clinical decision thresholds

7 ⁶ Funded by pharmaceutical company

8

 ⁷ Risk of bias unclear or high across multiple domains
 ⁸ 95% CI crosses line of no effect and one clinical decision threshold 9

10 ⁹ Authors have financial interests in pharmaceutical companies

11

12

1 Table 10: Clinical evidence profile for comparison 2. Antipsychotic plus antidepressant versus antidepressant plus placebo for 2 relapse prevention in adults with psychotic depressions

Quality as	Quality assessment						No of patients		Effect			
No of studies	Design	Risk of bias	Inconsiste ncy	Indirectnes s	Imprecisi on	Other consideration s	Antipsychotic + antidepressant versus antidepressant + placebo for relapse prevention	Control	Relative (95% CI)	Absolut e	Quality	Importance
Relapse of	f depression	or psycho	otic symptoms	;								
2 (Flint 2019, Meyers 2001)	randomis ed trials	very seriou s ¹	serious ²	no serious indirectness	very serious ³	reporting bias⁴	27/80 (33.8%)	40/75 (53.3%)	RR 0.98 (0.22 to 4.26)	11 fewer per 1000 (from 416 fewer to 1000 more)	VERY LOW	CRITICAL

3 CI: Confidence interval; RR: Risk ratio

¹ Risk of bias unclear or high across multiple domains

4 ¹ Risk of *l* 5 ² *l*²>50% 6 ³ 95% Cl

7

³ 95% CI crosses line of no effect and both clinical decision thresholds

⁴ In 1 study drop-out is not reported and in another study authors have financial interests in pharmaceutical companies

8 Table 11: Clinical evidence profile for comparison 3. Antidepressant plus antipsychotic versus antipsychotic plus placebo for the 9 treatment of psychotic depression in adults

Quality ass	sessment						No of patients		Effect			
No of studies	Design	Risk of bias	Inconsistenc y	Indirectnes s	Imprecisi on	Other consideration s	Antidepressant + antipsychotic versus antipsychotic + placebo	Contr ol	Relative (95% CI)	Absolut e	Quality	Importance
Depression	n symptomato	ology (HA	MD)									
1 (Spiker 1985)	randomise d trials	very seriou s ¹	no serious inconsistency	no serious indirectness	serious ²	none	18	16	-	SMD 1.06 lower (1.79 to 0.34 lower)	VERY LOW	CRITICAL

Depression in adults: Evidence review G DRAFT (November 2021)

Quality ass	ossmont						No of patients		Effect			
No of studies	Design	Risk of bias	Inconsistenc y	Indirectnes s	Imprecisi on	Other consideration s	Antidepressant + antipsychotic versus antipsychotic + placebo	Contr ol	Relative (95% CI)	Absolut e	Quality	Importance
2 (Meyers 2009, Spiker 1985)	randomise d trials	very seriou s ³	no serious inconsistency	no serious indirectness	serious ²	reporting bias⁴	68/151 (45%)	34/147 (23.1 %)	RR 2.1 (1.14 to 3.87)	254 more per 1000 (from 32 more to 664 more)	VERY LOW	CRITICAL
Discontinua	ation due to a	iny reaso	n									
2 (Meyers 2009, Spiker 1985)	randomise d trials	very seriou s ³	no serious inconsistency	no serious indirectness	very serious⁵	reporting bias4	52/151 (34.4%)	70/147 (47.6 %)	RR 1.02 (0.28 to 3.62)	10 more per 1000 (from 343 fewer to 1000 more)	VERY LOW	CRITICAL
Discontinua	ation due to s	ide effec	ts									
2 (Meyers 2009, Spiker 1985)	randomise d trials	very seriou s ³	no serious inconsistency	no serious indirectness	very serious ⁵	reporting bias4	6/151 (4%)	10/147 (6.8%)	RR 0.57 (0.2 to 1.61)	29 fewer per 1000 (from 54 fewer to 41 more)	VERY LOW	CRITICAL

CI: Confidence interval; HAMD: Hamilton Depression Rating Scale; RR: Risk ratio; SADS: Delusion Severity Item of the Schedule for Affective Disorders and Schizophrenia;

2 SMD: Standardised mean difference

1

3 4

5

6

7

¹ High risk of bias associated with allocation method and unclear risk of bias associated with selective reporting ² 95% CI crosses one clinical decision threshold

³ Risk of bias unclear or high across multiple domains

⁴ In one study drop-out is not reported and also during the last 18 months of recruitment, the age eligibility criterion was reduced to 50 to increase the pool of potential subjects

⁵ 95% CI crosses line of no effect and both clinical decision thresholds

Table 12: Clinical evidence profile for comparison 4. Perphenazine (plus placebo) versus amitriptyline (plus placebo) for the treatment 1 of psychotic depression in adults 2

			-									
Quality a	ssessment						No of patients		Effect			
No of studie s	Design	Risk of bias	Inconsistency	Indirectness	Imprecisi on	Other consideration s	Perphenazine (+ placebo) versus amitriptyline (+ placebo)	Cont rol	Relative (95% CI)	Absolute	Quality	Importance
Depressi	ion symptom	atology (HAMD) (Better inc	licated by lower	values)							
1 (Spiker 1985)	randomise d trials	very seriou s ¹	no serious inconsistency	no serious indirectness	very serious ²	none	16	17	-	SMD 0.18 higher (0.51 lower to 0.86 higher)	VERY LOW	CRITICAL
Remissio	on of depress	sion and p	osychotic sympto	ms (HAMD<7 ar	nd no longer	delusional [SADS	6 delusional rating score=1])				
1 (Spiker 1985)	randomise d trials	very seriou s ¹	no serious inconsistency	no serious indirectness	very serious ²	none	3/17 (17.6%)	7/19 (36.8 %)	RR 0.48 (0.15 to 1.56)	192 fewer per 1000 (from 313 fewer to 206 more)	VERY LOW	CRITICAL
Disconti	nuation due t	o any rea	ison									
1 (Spiker 1985)	randomise d trials	very seriou s ¹	no serious inconsistency	no serious indirectness	very serious ²	none	1/17 (5.9%)	2/19 (10.5 %)	RR 0.56 (0.06 to 5.63)	46 fewer per 1000 (from 99 fewer to 487 more)	VERY LOW	CRITICAL
Disconti	nuation due t	o side eff	fects									
1 (Spiker 1985)	randomise d trials	very seriou s ¹	no serious inconsistency	no serious indirectness	very serious ²	none	1/17 (5.9%)	0/19 (0%)	RR 3.33 (0.14 to 76.75)	-	VERY LOW	CRITICAL

CI: Confidence interval; HAMD: Hamilton Depression Rating Scale; RR: Risk ratio; SADS: Delusion Severity Item of the Schedule for Affective Disorders and Schizophrenia;

4 SMD: Standardised mean difference

3

¹ High risk of bias associated with allocation method and unclear risk of bias associated with selective reporting ² 95% CI crosses line of no effect and both clinical decision thresholds 5

Table 13: Clinical evidence profile for comparison 5. Venlafaxine versus imipramine for the treatment of psychotic depression in 1 2 adults

Quality as	sessment						No of patients		Effect			
No of studies	Design	Risk of bias	Inconsistency	Indirectness	Imprecisi on	Other consideration s	Venlafaxine versus imipramine	Cont rol	Relative (95% Cl)	Absolute	Quality	Importance
Depressio	on symptomat	ology (HA	MD change score	(Better indicate	d by lower v	alues)						
1 (Wijkstra 2010)	randomise d trials	seriou s ¹	no serious inconsistency	no serious indirectness	very serious ²	reporting bias ³	39	42	-	SMD 0.32 higher (0.12 lower to 0.75 higher)	VERY LOW	CRITICAL
Response	at least 50%	improven	nent from baseline	on HAMD and a	final HAMD	score <15)						
1 (Wijkstra 2010)	randomise d trials	seriou s¹	no serious inconsistency	no serious indirectness	serious ⁴	reporting bias ³	13/39 (33.3%)	22/4 2 (52.4 %)	RR 0.64 (0.37 to 1.08)	189 fewer per 1000 (from 330 fewer to 42 more)	VERY LOW	CRITICAL
Remission	n (HAMD <8)											
1 (Wijkstra 2010)	randomise d trials	seriou s ¹	no serious inconsistency	no serious indirectness	very serious ²	reporting bias ³	11/39 (28.2%)	9/42 (21.4 %)	RR 1.32 (0.61 to 2.83)	69 more per 1000 (from 84 fewer to 392 more)	VERY LOW	CRITICAL
Discontin	uation due to	any reaso	n									
1 (Wijkstra 2010)	randomise d trials	seriou s ¹	no serious inconsistency	no serious indirectness	very serious ⁴	reporting bias ³	8/39 (20.5%)	7/42 (16.7 %)	RR 1.23 (0.49 to 3.08)	38 more per 1000 (from 85 fewer to 347 more)	VERY LOW	CRITICAL
Discontinu	uation due to	side effec	ts									
1 (Wijkstra 2010)	randomise d trials	seriou s¹	no serious inconsistency	no serious indirectness	very serious ⁴	reporting bias ³	3/39 (7.7%)	6/42 (14.3 %)	RR 0.54 (0.14 to 2.01)	66 fewer per 1000 (from 123 fewer to 144 more)	VERY LOW	CRITICAL

CI: Confidence interval; HAMD: Hamilton Depression Rating Scale; RR: Risk ratio; SMD: Standardised mean difference ¹ Unclear risk of bias concerning detection 3 4 5

² 95% CI crosses line of no effect and both clinical decision thresholds

6 7 ³ Funding from pharmaceutical company
 ⁴ 95% CI crosses line of no effect and one clinical decision threshold

Table 14: Clinical evidence profile for comparison 6. Continuation ECT plus nortriptyline versus nortriptyline plus treatment as usual 1 for relapse prevention 2

Quality assessment						No of patients Effe		Effect	Effect			
No of studies	Design	Risk of bias	Inconsistenc y or major depressi	Indirectnes s	Imprecisi on	Other consideration s	Continuation ECT + nortriptyline versus nortriptyline + TAU for relapse prevention	Control	Relative (95% CI)	Absolut e	Quality	Importance
1 (Navarr o 2008)	randomise d trials	very seriou s ¹	no serious inconsistency	no serious indirectness	serious ²	none	5/16 (31.3%)	12/17 (70.6%)	RR 0.44 (0.2 to 0.97)	395 fewer per 1000 (from 21 fewer to 565 fewer)	VERY LOW	CRITICAL

CI: Confidence interval; DSM: Diagnostic and Statistical Manual of Mental Disorders; HAMD: Hamilton Depression Rating Scale; ECT: electroconvulsive therapy; RR: Risk ratio ¹ High risk of bias associated with performance and unclear risk of bias associated with allocation concealment ² 95% CI crosses one clinical decision threshold 3 4

5

1 Appendix G – Economic evidence study selection

2 Economic evidence study selection for review question: For adults with

- 3 psychotic depression what are the relative benefits and harms of
- 4 psychological, psychosocial, pharmacological and physical interventions
- 5 alone or in combination (as first-line treatment or relapse prevention)?
- 6 A global health economics search was undertaken for all areas covered in the guideline.
- 7 Figure 23 shows the flow diagram of the selection process for economic evaluations of
- 8 interventions and strategies for adults with depression and studies reporting depression-
- 9 related health state utility data.

10 Figure 23. Flow diagram of selection process for economic evaluations of

- interventions and strategies for adults with depression and studies reporting depression-related health state utility data
 - Titles and abstracts identified between January 2002 - March 2021, N = 63,034 Full copies retrieved Publications excluded from and assessed for title and/or abstract eligibility, N = 254 N = 62,780 Publications included, N = 61 Publications excluded, N = 193 47 economic studies in N= 56 because of inappropriate population, design, publications [3 also including utility outcomes, costs, utility data N = 82 datal because of hierarchy criteria applied in economic 4 utility studies in N = 5 publications evaluations regarding countries N = 106 because of hierarchy criteria applied in utility data regarding methodology for their elicitation N = 5
- 13

1 Appendix H – Economic evidence tables

2 Economic evidence tables for review question: For adults with psychotic depression what are the relative benefits and

- 3 harms of psychological, psychosocial, pharmacological and physical interventions alone or in combination (as first-line
- 4 treatment or relapse prevention)?
- 5 No economic evidence was identified which was applicable to this review question.

1 Appendix I – Economic evidence profiles

2 Economic evidence profiles for review question: For adults with psychotic depression what are the relative benefits and

- 3 harms of psychological, psychosocial, pharmacological and physical interventions alone or in combination (as first-line
- 4 treatment or relapse prevention)?
- 5 No economic evidence was identified which was applicable to this review question.
- 6
- _
- 7
- 8
- 0
- 9
- 10
- 11
- ••
- 12

1 Appendix J – Economic analysis

2 Economic evidence analysis for review question: For adults with psychotic

- 3 depression what are the relative benefits and harms of psychological,
- 4 psychosocial, pharmacological and physical interventions alone or in
- 5 combination (as first-line treatment or relapse prevention)?
- 6 No economic analysis was conducted for this review question.
- 7

1 Appendix K – Excluded studies

2 Excluded studies for review question: For adults with psychotic depression what

- 3 are the relative benefits and harms of psychological, psychosocial,
- 4 pharmacological and physical interventions alone or in combination (as first-
- 5 line treatment or relapse prevention)?

6 Clinical studies

- 7 Please refer to the excluded studies in supplement G Clinical evidence tables for Evidence
- 8 Review G Psychotic depression

9 Economic studies

10 Please refer to supplement 3 - Economic evidence included & excluded studies.

1 Appendix L – Research recommendations

2 Research recommendations for review question: For adults with psychotic

- 3 depression what are the relative benefits and harms of psychological,
- 4 psychosocial, pharmacological and physical interventions alone or in
- 5 combination (as first-line treatment or relapse prevention)?

6 Research question

- 7 What are the most effective and cost effective interventions for the treatment and
- 8 management of psychotic depression (including consideration of pharmacological,
- 9 psychological, psychosocial interventions and ECT)?

10 Why this is important

- 11 There is limited evidence on the most effective interventions for the treatment of psychotic
- 12 depression. All identified evidence examined different pharmacological strategies, with no
- 13 evidence identified for psychological or psychosocial interventions. Additionally, the current
- 14 evidence for pharmacological interventions consisted primarily of small, low quality RCTs.
- 15 The lack of evidence for psychological or psychosocial interventions alone or in combination
- 16 with pharmacological is a further limitation. There is also very little data on the long-term
- 17 outcomes for people with psychotic depression.

18 **Table 15: Research recommendation rationale**

Research question	What are the most effective and cost effective interventions for the treatment and management of psychotic depression (including consideration of pharmacological, psychological and psychosocial interventions)?
Importance to 'patients' or the population	Evidence of effectiveness and cost-effectiveness of treatments for psychotic depression may lead to the availability of a wider range of treatment options.
Relevance to NICE guidance	There is currently no guidance to help advise which psychological or psychosocial interventions are effective in psychotic depression.
Relevance to the NHS	Use of cost-effective options may lead to reduced costs for treating people with psychotic depression.
National priorities	The NHS Five Year Forward plan makes access to mental health services a key national priority
Current evidence base	No available evidence for psychological or psychosocial interventions alone, or in combination with pharmacological interventions
Equality	People with depression and comorbidities such as psychosis should have equal access to treatment of depression
Feasibility	This study would probably require a coordinated recruitment strategy across several treatment settings and services in order to achieve adequate statistical power.

19 Table 16: Research recommendation modified PICO table

Criterion	Explanation
Population	Adults (18 years or older) with psychotic depression
Intervention	Novel pharmacological interventionsPsychological or psychosocial interventions

Criterion	Explanation
	 Combination of psychological or psychosocial interventions with pharmacological interventions ECT
Comparator	 Antidepressant treatment augmented with antipsychotic medication Placebo Treatment as usual Wait-list
Outcomes	 Depression symptomatology Response Remission Relapse Discontinuation due to any reason Discontinuation due to side effects (for pharmacological trials) Quality of life Cost-effectiveness
Study design	Randomised controlled trial
Timeframe	Follow-up to 24 months