National Institute for Health and Care Excellence

Draft for consultation

End of life care for adults: service delivery

[B] Evidence review: Timing of referral to palliative care services

NICE guideline Evidence review April 2019

Draft for consultation

This evidence review was developed by the National Guideline Centre



Disclaimer

The recommendations in this guideline represent the view of NICE, arrived at after careful consideration of the evidence available. When exercising their judgement, professionals are expected to take this guideline fully into account, alongside the individual needs, preferences and values of their patients or service users. The recommendations in this guideline are not mandatory and the guideline does not override the responsibility of healthcare professionals to make decisions appropriate to the circumstances of the individual patient, in consultation with the patient and, where appropriate, their careful or guardian.

Local commissioners and providers have a responsibility to enable the guideline to be applied when individual health professionals and their patients or service users wish to use it. They should do so in the context of local and national priorities for funding and developing services, and in light of their duties to have due regard to the need to eliminate unlawful discrimination, to advance equality of opportunity and to reduce health inequalities. Nothing in this guideline should be interpreted in a way that would be inconsistent with compliance with those duties.

NICE guidelines cover health and care in England. Decisions on how they apply in other UK countries are made by ministers in the <u>Welsh Government</u>, <u>Scottish Government</u>, and <u>Northern Ireland Executive</u>. All NICE guidance is subject to regular review and may be updated or withdrawn.

Copyright

© NICE 2017. All rights reserved. Subject to Notice of rights.

Contents

1	Earl	y versu	s late referral to (or provision of) palliative care services	5
	1.1		w question: What is the best timing of referral to (or provision of) ve care services in people thought to be entering their last year of life?	5
	1.2	Introdu	uction	5
	1.3	PICO	table	5
	1.4	Clinica	al evidence	6
		1.4.1	Included studies	6
		1.4.2	Summary of clinical studies included in the evidence review	7
		1.4.3	Quality assessment of clinical studies included in the evidence review	. 10
	1.5	Econo	mic evidence	. 16
		1.5.1	Included studies	. 16
		1.5.2	Excluded studies	. 16
		1.5.3	Unit costs	. 17
	1.6	Resou	Irce costs	. 18
	1.7	Evider	nce statements	. 18
		1.7.1	Clinical evidence statements	. 18
		1.7.2	Health economic evidence statements	. 19
	1.8	Recon	nmendations	. 19
		1.8.1	Research recommendations	. 19
	1.9	Ratior	ale and impact	. 20
		1.9.1	Why the committee made the recommendations	. 20
		1.9.2	Impact of the recommendations on practice	. 20
		1.9.3	The committee's discussion of the evidence	. 20
		1.9.4	Interpreting the evidence	. 20
		1.9.5	Cost effectiveness and resource use	. 22
Ap	pendi	ces		. 31
- 1-	•	endix A:		
	•••	endix B:	· · · · · · · · · · · · · · · · · · ·	
	• •	endix C		
	••	endix D:		
	• •	endix E:		
	•••	endix F:	•	
	••	endix G		. 85
	• •	endix H		. 88

2

3

4

5

6

7

8 9

10

11 12

13 14

1 Early versus late referral to (or provision of) palliative care services

1.1 Review question: What is the best timing of referral to (or provision of) palliative care services in people thought to be entering their last year of life?

1.2 Introduction

Potential benefits from earlier referral to palliative care have been described, at least for people with metastatic cancer, and include better symptom management and longer survival. However, the specification of supportive and palliative care services varies widely, and the elements of care provided to intervention and control groups in studies are not described. The definition of early or late referral also varies. Some people are referred whilst still receiving disease-modifying treatment, others when a decision has been taken to discontinue such treatment. The time period for people to be referred may be between the last 6 months to a year of life, to only a few weeks.

For diseases or conditions with trajectories that are hard to predict, for example heart failure and COPD, or conditions where recovery from treatment is unlikely but still possible, it is difficult to define the criteria for early or late referral and to compare the effect of one timing against the other. Some conditions, such as some neurological diseases including dementia, may deprive a person of the ability to express their wishes regarding palliative care and, for them, it may be prudent to initiate discussions earlier after diagnosis.

21 **1.3 PICO table**

22 For full details see the review protocol in Appendix A.

23

Table 1: PICO characteristics of review question

Population	Adults (aged over 18 or over) with progressive life-limiting conditions thought to be entering the last year of life.
Intervention	 Early referral to (or provision of) palliative care services
	 Late referral to (or provision of) palliative care services
Comparison	'Early' and 'late' as defined by studies
Outcomes	CRITICAL
	Quality of life (Continuous)
	 Preferred and actual place of death (Dichotomous)
	 Preferred and actual place of care (Dichotomous)
	IMPORTANT
	 Length of survival (Continuous)
	 Length of stay (Continuous)
	 Hospitalisation (Dichotomous)
	 Number of hospital visits (Dichotomous)
	 Number of visits to accident and emergency (Dichotomous)
	 Number of unscheduled admissions (Dichotomous)
	 Use of community services (Dichotomous)
	 Avoidable/inappropriate admissions to ICU (Dichotomous)
	 Inappropriate attempts at cardiopulmonary resuscitation (Dichotomous)

	 Staff satisfaction (Continuous) Patient/carer reported outcomes (satisfaction) (Continuous)
Study design	Systematic reviews
	• RCTs
	 Non-randomised comparative studies, including before and after studies and interrupted-time-series.

1 **1.4 Clinical evidence**

2 1.4.1 Included studies

A search was conducted for randomised trials and non-randomised comparative studies on the effect of timing of referral to (or provision of) palliative care services in people thought to be entering their last year of life.

6 Five studies were included in the review;^{3,7,35,64,68} these are summarised below.

Final Structure
Evidence from these studies is summarised in the clinical evidence summary below (Table
4). See also the study selection flow chart in Appendix B, study evidence tables in
Appendix D, forest plots in Appendix E, GRADE tables in Appendix F and excluded studies
list in Appendix G.

11

3

1.4.2 Summary of clinical studies included in the evidence review

Table 2: Summary of studies included in the evidence review

Study	Intervention and comparison	Population	Outcomes	Comment
Amano 2015 ³	The palliative care team provided consultation services in both outpatients and inpatients suffering from cancer on the basis of referral from primary responsible physicians. The palliative care team consisted of two palliative physicians and 3 certified palliative care nurses. All patients were followed at least once per week, and the palliative care physician prescribed or gave written recommendations of medication. All patients were monitored continuously until death or transfer to another institution. Early (>3 months before death); Delayed (<3 months before death)	Adults and patients who died from cancer or cause related to cancer during the study. Follow up: 1 year N=265 Japan	Number of unscheduled admissions (inpatient hospice utilisation); Preferred and actual place of death (Hospital death); Number of visits to accident and emergency (People with ≥2 emergency department visits); Number of unscheduled admissions (People with ≥2 hospital admissions); Hospitalisation (People with >14 days of hospitalisation); Avoidable/inappropriate admissions to ICU (People with ICU admission)	Hospital use reported
Bakitas 2015 ⁷	ENABLE - includes initial in-person, standardised outpatient palliative care (PC) consultation by a board certified PC clinician and six structured weekly telephone coaching sessions by an advanced practice nurse using manualised curriculum (Charting Your Course). Session one to three focus on problem solving, symptom management, self-care, identification and coordination of local resources, communication, decision making, and advance care planning. Session four to six focused on outlook, a life review	Adults with advanced stage solid tumour or hematologic malignancy, oncologist-determined prognosis of 6- 24 months, and able to complete baseline questionnaire. Aged >18 years Follow up: 1 year N=207 USA	Quality of life (FACIT-PAL) (Functional Assessment of Chronic Illness Therapy - Palliative Care); Length of survival; Preferred and actual place of death (Deaths at home)	Hospital use reported as decedents' rate. Insufficient information to extract.

Study	Intervention and comparison	Population	Outcomes	Comment
	approach that encourages participants to frame advance illness challenges as personal growth opportunities. After the six sessions, monthly follow up calls reinforced prior content and identified new challenges or care coordination issues. Sessions generally lasted 30-45 minutes. Nurse coach training included self-study, review of treatment manuals and scripts, and role play with feedback. Received within 30 days of being informed of an advance cancer diagnosis, or after 3 months. Early (within 30 days of diagnosis); Delayed (> 3 months of diagnosis)			
Hui 2014 ³⁵	Referral to palliative care. The Supportive Care Centre operated 5 days per week and saw approximately 25 patients per day. It was staffed by 2 palliative care specialists who were supported by an interdisciplinary team of nurses and a social worker. Patients referred to the palliative care mobile team in the inpatient setting were managed similarly by the same team of palliative care specialists following common clinical pathways. 3-month cut-off Early referral (> 3 months between first palliative care consultation and death); Late referral (< 3 months between first palliative care consultation and death)	All adult patients in the Houston area who died of advanced cancer between 9/1/2009 and 2/28/2010, who had received a palliative care referral, and had contact with the cancer centre within the last 3 months of life. Follow up: 1 year N=732 USA	Number of unscheduled admissions (People with any number of hospital admission); Number of visits to accident and emergency (People with ≥2 emergency room visits); Number of unscheduled admissions (People with any hospital admissions); Number of hospital visits (People with ≥2 hospital admissions); Hospitalisation (People with >14 days of hospitalisation); Preferred and actual place of death (Hospital death); Preferred and actual place of death (ICU death); Avoidable/inappropriate admissions to ICU (People with ICU admission)	

Study	Intervention and comparison	Population	Outcomes	Comment
Nieder 2016 ⁶⁴	 6-month cut-off Early referral (> 6 months between first palliative care consultation and death); Late referral (< 6 months between first palliative care consultation and death) Early referral to (or provision of) palliative care services. Palliative care team involved 3 months before death 	All patients who died from non-small cell lung cancer NSCLC in the uptake area of the Nordland Hospital Trust.	Hospitalisation (hospitalised in last 3 months); Preferred and actual place of death (hospital death);	
	or earlier. Late referral to (or provision of) palliative care services. Palliative Care Team involved only during the last phase of the incurable disease, < 3 months	N=286 Norway.	Length of survival (median survival)	
Poulose 2013 ⁶⁸	Early referral to (or provision of) palliative care services. Palliative care referral ≥30 days before death. Late referral to (or provision of) palliative care services. Palliative care referral <30 days before death.	Decedents who were referred to and seen by the palliative care specialists. N=842 Singapore	Preferred and actual place of death (death at home) Preferred and actual place of death (inpatient hospice death)	Number of patients referred early or late not provided. Male/female data was reported separately. Death in hospital was not reported

1.4.3 Quality assessment of clinical studies included in the evidence review

Table 3: Early versus Late Referral: data unsuitable for meta-analysis

Study	Outcome	Intervention results	Interventio n group (n)	Comparison results	Compariso n group (n)	Risk of bias
Bakitas 2015	Median survival (months)	18.3	50	11.8	59	High
Nieder 2016	Median survival (months)	14	22	6.7	77	Very high

Table 4: Clinical evidence summary: Early (> 3 months between first palliative care consultation and death) versus late (< 3 months between first palliative care consultation and death) referral to palliative care services</th>

	No of			Anticipated absolute effects		
Outcomes	Participan ts (studies) Follow up	Quality of the evidence (GRADE)	Relativ e effect (95% CI)	Risk with <3 months	Risk difference with >3 months (95% CI)	
Number of unscheduled admissions (Inpatient hospice utilisation)	265	$\oplus \oplus \ominus \ominus$	RR 1.58			
	(1 study) 1 years	LOW ^a	(1.28 to 1.95)	469 per 1000	272 more per 1000 (from 131 more to 446 more)	
Preferred and actual place of death (Hospital death)	730 (3 studies) 1 years	⊕⊖⊖⊖ VERY LOW ^{a,b,c} due to indirectness, imprecision	RR 0.81 (0.71 to 0.93)			
				609 per 1000	116 fewer per 1000 (from 43 fewer to 176 fewer)	
Number of visits to accident and emergency (People with ≥ 2 emergency	631	$\oplus \Theta \Theta \Theta$	RR 0.62			
room visits)			(0.62 to 1)	147 per 1000	56 fewer per 1000 (from 56 fewer to 0 more)	
Number of unscheduled admissions (People with ≥ 2 hospital admissions)	631	$\oplus \Theta \Theta \Theta$	RR 0.46			
	(2 studies) 1 years	VERY LOW ^{a,b,c} due to indirectness, imprecision	(0.27 to 0.8)	155 per 1000	84 fewer per 1000 (from 31 fewer to 113 fewer)	
Hospitalisation (People with >14 days of hospitalisation)	631	$\oplus \Theta \Theta \Theta$	RR 0.77			

	No of			Anticipated absolute effects		
Outcomes	Participan ts (studies) Follow up	Quality of the evidence (GRADE)	Relativ e effect (95% CI)	Risk with <3 months	Risk difference with >3 months (95% CI)	
	(2 studies) 1 years	VERY LOW ^{a,c} due to imprecision	(0.60 to 0.99)	398 per 1000	92 fewer per 1000 (from 4 fewer to 159 fewer)	
Avoidable/inappropriate admissions to ICU (People with any ICU admission)	631 (2 studies) 1 years	⊕⊖⊖ VERY LOW ^{a,b,c} due to indirectness, imprecision	RR 0.53 (0.27 to 1.02)	107 per 1000	50 fewer per 1000 (from 78 fewer to 2 more)	
Number of visits to accident and emergency (People with any number of	366 (1 study) 1 years	$\oplus \oplus \ominus \ominus$	RR 0.57 (0.45 to 0.73)			
emergency room visits)		LOW ^a		683 per 1000	294 fewer per 1000 (from 184 fewer to 376 fewer)	
Number of unscheduled admissions (People with any hospital admission)	366 (1 study) 1 years	⊕⊖⊖⊖ VERY LOW ^{a,b} due to indirectness	RR 0.59 (0.49 to 0.72)			
				813 per 1000	333 fewer per 1000 (from 228 fewer to 415 fewer)	
Preferred and actual place of death (ICU death)	366	$\oplus \Theta \Theta \Theta$	RR 0.62 (0.17 to 2.19)			
	(1 study) 1 years	VERY LOW ^{a,b,c} due to indirectness, imprecision		41 per 1000	15 fewer per 1000 (from 34 fewer to 48 more)	
Hospitalised in last 3 months of life	99	$\oplus \Theta \Theta \Theta$	RR 0.75			
	(1 study)	VERY LOW ^{a,c} due to risk of bias, imprecision	(0.58 to 0.97)	974 per 1000	244 fewer per 1000 (from 29 fewer to 409 fewer)	

End of Life Care for adults service delivery: DRAFT FOR CO Early versus late referral to (or provision of) palliative care services

FOR CONSULTATION

^a Downgraded by 2 increments if the majority of the evidence was from studies with observational/non-randomised study design
 ^b Downgraded by 1 increment because the majority of the evidence had indirect outcomes
 ^c Downgraded by 1 increment if the confidence interval crossed one MID or by 2 increments if the confidence interval crossed both MIDs

Table 5: Clinical evidence summary: Early (< 30 days between diagnosis and referral) versus late (> 3 months between diagnosis and referral) referral to palliative care services

No of				Anticipated absolute effects	
Outcomes	Participant s (studies) Follow up	Quality of the evidence (GRADE)	Relative effect (95% CI)	Risk with Late	Risk difference with Early (95% CI)
Quality of life (FACIT- PAL) Scale from: 0 to 184.	155 (1 study) 3 months	⊕⊕⊖⊖ LOW ^{a,b} due to risk of bias, imprecision	-	The mean quality of life (FACIT-PAL) in the control groups was 127.2	The mean quality of life (facet-pal) in the intervention groups was 2.7 higher (1.76 lower to 7.16 higher)
Quality of life (FACIT- PAL) Scale from: 0 to 184.	155 (1 study) 6 months	⊕⊕⊖⊖ LOW ^{a,b} due to risk of bias, imprecision	-	The mean quality of life (FACIT-PAL) in the control groups was 127.2	The mean quality of life (facet-pal) in the intervention groups was 2.7 higher (1.76 lower to 7.16 higher)
Quality of life (FACIT- PAL) Scale from: 0 to 184.	155 (1 study) 12 months	⊕⊕⊖⊖ LOW ^{a,b} due to risk of bias, imprecision	-	The mean quality of life (FACIT-PAL) in the control groups was 129.1	The mean quality of life (facet-pal) in the intervention groups was 0.8 higher (3.86 lower to 5.46 higher)
Preferred and actual place of death	110 (1 study)	⊕⊕⊝⊖ LOW ^{b,c}	RR 1.16 (0.80 to		
(participants who died at home)	until death	due to indirectness, imprecision	1.68)	467 per 1000	75 more per 1000 (from 93 fewer to 317 more)

^a Downgraded by 1 increment if the majority of the evidence was at high risk of bias, and downgraded by 2 increments if the majority of the evidence was at very high risk of bias

^b Downgraded by 1 increment if the confidence interval crossed one MID or by 2 increments if the confidence interval crossed both MIDs

^c Downgraded by 1 increment because the majority of the evidence had indirect outcomes

 Table 6: Clinical evidence summary: Early (> 6 months between first palliative care consultation and death) versus late (< 6months between first palliative care consultation and death) referral to palliative care services</th>

Outcomes	No of	Quality of the	Relative	Anticipated absolute effects
	·			

	Participant s (studies) Follow up	evidence (GRADE)	effect (95% CI)	Risk with Late	Risk difference with Early (95% Cl)
Number of visits to accident and emergency (People with any number of emergency room visits) (>6 months versus <6 months)	366 (1 study) 1 years	⊕⊖⊖⊖ VERY LOW ^{a,b} due to imprecision	RR 0.66 (0.49 to 0.88)	628 per 1000	213 fewer per 1000 (from 75 fewer to 320 fewer)
Number of visits to accident and emergency (People with ≥2 emergency room visits) (>6 months versus <6 months)	366 (1 study) 1 years	⊕⊖⊖⊖ VERY LOW ^{a,b} due to imprecision	RR 0.42 (0.19 to 0.92)	211 per 1000	123 fewer per 1000 (from 17 fewer to 171 fewer)
Number of unscheduled admissions (People with any hospital admission) (>6 months versus <6 months)	366 (1 study) 1 years	$\bigoplus \ominus \ominus \ominus$ VERY LOW ^{a,b,c} due to indirectness, imprecision	RR 0.69 (0.54 to 0.87)	748 per 1000	232 fewer per 1000 (from 97 fewer to 344 fewer)
Number of unscheduled admissions (People with ≥2 hospital admissions) (>6 months versus <6 months)	366 (1 study) 1 years	$\bigoplus \ominus \ominus \ominus$ VERY LOW ^{a,b,c} due to indirectness, imprecision	RR 0.72 (0.37 to 1.38)	185 per 1000	52 fewer per 1000 (from 116 fewer to 70 more)
Hospitalisation (People with >14 days of hospitalisation) (>6 months versus <6 months)	366 (1 study) 1 years	⊕⊖⊖⊖ VERY LOW ^{a,b} due to imprecision	RR 0.65 (0.31 to 1.38)	158 per 1000	55 fewer per 1000 (from 109 fewer to 60 more)
Preferred and actual place of death (Hospital death) (>6 months versus <6 months)	366 (1 study) 1 years	$\bigoplus \ominus \ominus \ominus$ VERY LOW ^{a,b,c} due to indirectness, imprecision	RR 0.62 (0.36 to 1.07)	285 per 1000	108 fewer per 1000 (from 183 fewer to 20 more)
Preferred and actual place of death (ICU death) (>6 months versus	366	$\oplus \Theta \Theta \Theta$	RR 0.8		

	No of			Anticipated absolute effects	
Outcomes	Participant s (studies) Follow up	Quality of the evidence (GRADE)	Relative effect (95% CI)	Risk with Late	Risk difference with Early (95% Cl)
<6 months)	(1 study) 1 years	VERY LOW ^{a,b,c} due to indirectness, imprecision	(0.18 to 3.51)	37 per 1000	7 fewer per 1000 (from 30 fewer to 93 more)
Avoidable/inappropriate admissions to ICU (People with any ICU	366	$\oplus \Theta \Theta \Theta$	RR 0.73		
admission) (>6 months versus <6 months)	(1 study) 1 years	VERY LOW ^{a,b,c} due to indirectness, imprecision	(0.29 to 1.81)	101 per 1000	27 fewer per 1000 (from 71 fewer to 82 more)

^a Downgraded by 2 increments if the majority of the evidence was from studies with observational/non-randomised study design. ^b Downgraded by 1 increment if the confidence interval crossed one MID or by 2 increments if the confidence interval crossed both MIDs ^c Downgraded by 1 increment because the majority of the evidence had indirect outcomes

Table 7: Clinical evidence summary: Early (palliative care provided >30 days before death) versus late (palliative care provided <30 days before death)

Outcomes	No of Participants (studies) Follow up	Quality of the evidence (GRADE)	Relative effect (95% Cl)
Place of death (males who died at home) (>30 days versus <30 days)	842 (1 study)	⊕⊖⊖⊖ VERY LOW ^{a,b} due to indirectness	OR 2.21 (1.34 to 3.65)
Place of death (females who died at home) (>30 days versus <30 days)	842 (1 study)	⊕⊖⊝⊖ VERY LOW ^{a,b} due to indirectness	OR 3.33 (2.07 to 5.36)
Place of death (males who died at inpatient hospice) (>30 days versus <30 days)	842 (1 study)	⊕⊖⊝⊖ VERY LOW ^{a,b,c} due to indirectness, imprecision	OR 2.02 (1.13 to 3.61)
Place of death (females who died at inpatient hospice)	842	$\oplus \Theta \Theta \Theta$	OR 2.69

Outcomes	No of Participants (studies) Follow up	Quality of the evidence (GRADE)	Relative effect (95% Cl)
(>30 days versus <30 days)	(1 study)	VERY LOW ^{a,b} due to indirectness	(1.55 to 4.67)

^a Downgraded by 2 increments if the majority of the evidence was from studies with observational/non-randomised study design
 ^b Downgraded by 1 increment because the majority of the evidence had indirect outcomes
 ^c Downgraded by 1 increment if the confidence interval crossed one MID or by 2 increments if the confidence interval crossed both MIDs

See Appendix F for full GRADE tables.

1 **1.5 Economic evidence**

2 1.5.1 Included studies

3 No relevant health economic studies were identified.

4 **1.5.2 Excluded studies**

8

- 5 No health economic studies that were relevant to this question were excluded due to 6 assessment of limited applicability or methodological limitations.
- 7 See also the health economic study selection flow chart in Appendix C.

© NICE 2017. All rights reserved. Subject to Notice of rights.

1.5.3 Unit costs

Table 8 and Table 9 provide some unit costs for specialist and generalist palliative that were presented to the guideline committee to help them consider the cost effectiveness of early versus later referral to palliative care services. Table 8 provides national average unit costs of specialist palliative care services in hospital and in the community where unit costs were available. Table 9 provides the unit costs of staff time for people who might provide general palliative care in a hospital and in a community setting. The cost of patient contact as opposed to per working hour has been reported where available. Once a person has been referred to receive palliative care services, the frequency of the services they receive will be very specific to the individual and their circumstances; therefore it was not possible to determine the cost of generalist or specialist palliative care over a specified time interval, for example one week or one month.

Service description	Code	Currency Description	National Average Unit Cost
Specialist Palliative	e Care Services	in Hospital	'
Day case and Regular Day/Night	SD02A	Inpatient Specialist Palliative Care, Same Day, 19 years and over	£108
Inpatient	SD01A	Inpatient Specialist Palliative Care, 19 years and over	£396
Inpatient	SD03A	Hospital Specialist Palliative Care Support, 19 years and over	£100
Outpatient	SD04A	Medical Specialist Palliative Care Attendance, 19 years and over	£136
Outpatient	SD05A	Non-Medical Specialist Palliative Care Attendance, 19 years and over	£94
Specialist Palliative	e Care Services	in the Community	
Nursing	N21AF	Specialist Nursing, Palliative/Respite Care, Adult, Face to face	£92
Nursing	N21AN	Specialist Nursing, Palliative/Respite Care, Adult, Non face to face	£39

Table 8: Unit costs for NHS Specialist Palliative Care Services

Source: NHS reference costs (2015-16)²⁰

Table 9: Unit costs for Generalist Palliative Care Services

Staff Member	Unit Cost of Staff Time ^(a)			
Generalist Palliative Care Services in Hospital				
Hospital-based scientific and professional staff	£24-£77 per working hour (Band 2 – Band 8b)			
Hospital-based nurses	£86-£130 per hour of patient contact (Band $5 - 7$)			
Hospital-based doctors	£29-£106 (FY1 – Consultant)			
Generalist Palliative Care Services in the Community				
General practitioner	£199 per hour of patient contact			
Community-based scientific and professional Staff	£23-£74 per working hour (Band 2 – Band 8b)			
Community nurse	£22-£73 per working hour (Band 2 – Band 8b)			

© NICE 2017. All rights reserved. Subject to Notice of rights.

End of Life Care for adults service delivery: DRAFT FOR CONSULTATION Early versus late referral to (or provision of) palliative care services

Staff Member	Unit Cost of Staff Time ^(a)
Nurse (GP practice)	£36 per working hour
Social Worker (adult services)	£55 per hour of client-related work
Home care worker	 £24 per hour of face-to-face contact (weekday) £27 per hour of face-to-face contact (day-time weekend) £25 per hour of face-to-face contact (nigh-time weekday) £27 per hour of face-to-face contact (night-time weekend)
Family support worker	£52 per hour of client related work

Source: Curtis (2016)¹⁹

(a) Staff costs without qualifications have been reported.

1.6 Resource costs

1

2 3

4

5

6

8

9

10 11 Recommendations made based on this review (see section 1.8) are not expected to have a substantial impact on resources.

7 **1.7 Evidence statements**

1.7.1 Clinical evidence statements

Early (> 3 months between first palliative care consultation and death) versus late (< 3 months between first palliative care consultation and death) referral to palliative care services

12 Three studies compared referral to palliative care services at > 3 months versus < 3 months between first palliative care consultation and death. One study found no evidence of clinical 13 14 difference in number of unscheduled admissions (inpatient hospice utilisation), preferred and actual place of death (hospital death) and hospitalisation (people with >14 days of 15 16 hospitalisation) (n=265; very low quality). There was evidence of clinically important benefit of early referral, with fewer people having 2 or more hospital admissions and people with any 17 18 number of ICU admissions (n=265, very low quality). However there was also evidence of clinically important benefit of late referral in terms of number of people with 2 or more 19 emergency room visits (n=265; very low quality). 20

- A second study reported a clinically important benefit of early referral was observed for the outcomes of number of visits to accident and emergency, unscheduled admissions to hospital, hospitalisation (people with >14 days of hospitalisation), preferred and actual place of death (hospital death and ICU death) and avoidable/inappropriate admissions to ICU (n=366; very low quality).
- Another study found a clinically important benefit of early referral was observed for the
 outcomes of hospitalised in last 3 months of life, death in hospital and median survival (n=99;
 very low quality).

Early (< 30 days between diagnosis and referral) versus late (> 3 months between diagnosis and referral) referral to palliative care services

31One study compared referral to palliative care services at < 30 days versus > 3 months32between diagnosis and referral. There was no evidence of clinically important difference33between groups for quality of life (measured with FACIT-PAL scale) at any time point (n=155;

low quality). There was also no clinically important difference in terms of people dying at
 home between the two groups (n=110; low quality).

Early (> 6 months between first palliative care consultation and death) versus late (< 6 months between first palliative care consultation and death) referral to palliative care services

6 One study compared referral to palliative care services at >6 months versus <6 months 7 between first palliative care consultation and death. Clinically important benefit of early 8 referral was observed for the outcomes of number of visits to accident and emergency, 9 unscheduled admissions to hospital, hospitalisation (people with >14 days of hospitalisation), 10 preferred and actual place of death (hospital death) and avoidable/inappropriate admissions 11 to ICU (n=366; very low quality). There was no clinically important difference between groups 12 for the outcome of preferred and actual place of death (ICU death) (n=366; very low quality).

13Early (>30 days between first palliative care consultation and death) versus late (<30</th>14days between first palliative care consultation and death) referral to palliative care15services

16 One study compared referral to palliative care services at > 30 days versus < 30 days 17 between first palliative care consultation and death. Clinically important benefit of early 18 referral was observed for the outcomes of death occurring at home or inpatient hospice with 19 early referral (n=842; very low quality).

20 **1.7.2 Health economic evidence statements**

No relevant economic evaluations were identified.

1.8 Recommendations

21 22

24

25

26

27

28

29

30

- B1. If it is thought an adult is approaching the end of their life, carry out an initial holistic needs assessment to enable the right support to be provided when it is needed.
 - B2. Health and social care practitioners caring for adults approaching the end of their life should have the skills to sensitively carry out holistic needs assessments.
 - B3. Be aware of the local systems to offer a carer's needs assessment in line with the Care Act 2014 and a young carer's needs assessment in line with the Children and Families Act 2014.

31 **1.8.1 Research recommendations**

32 The Committee considered the following topic for research in this area:

33RR1. Early review of service provision and referral to additional specialist palliative34care services

35Does early review of service provision and referral to additional specialist palliative care36services improve outcomes for adults with progressive non-cancer disease thought to be37entering their last year of life?

38 Why this is important

There is a body of research into the optimal timing of referral to specialist palliative care (SPC) in cancer patients, which generally points to earlier referral leading to better patientreported outcomes. The committee noted that similar evidence does not exist for patients with a non-cancer diagnosis, for example in patients with progressive organ failure, such as advanced heart failure or dementia. Such patients are typically referred very late to SPC, if at all. There is a need for further research in the latter group, which would compare outcomes from the combination of early identification and specialist palliative care input, versus usual care.

5 Please see Appendix H.1 for further details.

6 **1.9 Rationale and impact**

1 2

3 4

7 **1.9.1** Why the committee made the recommendations

8 The evidence reviewed showed that early assessment was beneficial. However, the studies 9 used different definitions for early and late assessment in various settings and so the 10 evidence wasn't clear enough to recommend an optimal timing for an initial assessment. The 11 committee agreed that an assessment should be carried out to enable the right support to be 12 provided when it is needed.

The evidence showed that carers' quality of life was improved and the burden of care reduced when carers are supported. The committee agreed that assessment of carers' needs is important to ensure they are supported to help care for the person approaching the end of their life. However, these assessments are often overlooked so the recommendation reminds health and social care practitioners that carers should be offered an assessment in line with legislation.

19 **1.9.2** Impact of the recommendations on practice

20 The recommendations reflect current good practice available in some services, but there is 21 some variation, for example in ensuring access to carers' needs assessments.

The assessment of a person's needs will result in appropriate care being delivered. This may reduce some resource use when unnecessary interventions are stopped, but may increase the use of other resources if interventions for end of life care, such as symptom management or aids for living, are needed.

The number of carers being assessed may increase, but this should result in better support
to help the person stay in their preferred place of care, and may reduce the number of
attendances and admissions to hospitals.

Full details of the evidence and the committee's discussion are in evidence review C: barriers to accessing end of life care services and evidence review H: carer support services in the project documents.

32 **1.9.3 The committee's discussion of the evidence**

33 **1.9.4 Interpreting the evidence**

34 **1.9.4.1** The outcomes that matter most

The Committee identified quality of life, and preferred and actual place of care and death, as 35 the critical outcomes to measure the impact of early or late referral to the provision of 36 37 palliative care services. These critical outcomes were identified as outcomes that would reflect a direct benefit to the patient as they are about maintaining or improving their quality 38 of life and upholding their choices in the last year of life. The following outcomes were 39 identified as important for decision making and focus on the impact and use of health 40 resources as well as the impact on the patient; length of hospital stay, length of survival, 41 hospitalisation, number of hospital visits, number of visits to accident and emergency, 42

number of unscheduled admissions, use of community services, avoidable/inappropriate admissions to ICU, inappropriate attempts at cardiopulmonary resuscitation and staff, patient and carer satisfaction.

- 4 See tables 7 and 8 in the Methods chapter for a detailed explanation of why the committee 5 selected these outcomes.
- Five studies reported actual place of death, which was used as an indirect outcome for actual
 place of death compared to preferred place of death. None of the studies reported actual and
 preferred place of care.

For the important outcomes, one study reported the number of hospital visits. Two studies reported the outcome length of survival. Two studies reported the number of visits to accident and emergency. Three studies reported the outcome of hospitalisation but none reported whether these were unscheduled or avoidable. Two studies reported number of admissions to hospital and admission to ICU, although there were no details on these being unscheduled, inappropriate or avoidable. No studies reported the use of community services, length of stay, satisfaction of patient or family, inappropriate resuscitation or staff satisfaction.

17 **1.9.4.2** The quality of the evidence

18 The quality of the evidence ranged from very low to low. This was due to study design, 19 selection and performance bias, resulting in a high risk of bias rating, as well as the 20 imprecise nature of the results extracted and analysed in this review. Indirectness in some 21 outcomes (for example: actual and final place of death; hospitalisation) further contributed to 22 the final GRADE rating.

23 **1.9.4.3 Benefits and harms**

1 2

3

6

24 Over 30 days and under 30 days

Clinical benefit was identified for early compared to late referral for place of death (at home or inpatient hospice (> 30 days versus < 30 days). No clinical differences were identified for early (< 30 days) compared to late referral (> 3 months). There were clinical benefits for early (> 3 months) versus late referral (< 3 month), with fewer hospital and ICU admissions, higher survival and death occurring more in hospital or the ICU.

30 Over 6 months and under 6 months

There was a clinical benefit of early referral (> 6 months versus late (< 6 months) for number of visits to accident and emergency, unscheduled admissions to hospital, people with >14 days of hospitalisation, hospital death and avoidable/inappropriate admissions to ICU. No clinically important differences were found between the groups for preferred and actual place of death (ICU death). The results were conflicting across the studies for an increase or reduction in emergency room visits.

- 37Overall there were more benefits for early referral than late but the committee agreed the38evidence was too limited to make a recommendation for a particular time point to have early39referral.
- The definition of early and late referral varied across the studies and it was not always clear why the time points where chosen. Two studies had the cut-off of 3 months (with more than 3 months before death considered early and after 3 months delayed), however it is unknown why this cut-off was chosen. One study included the cut-off of 3 months (with more than 3 months before death considered early and after 3 months delayed) and 6 months (with more than 6 months before death considered early and after 6 months delayed). In another study

'early' and 'late' referral was defined as < 30 days or > 3 months from diagnosis, but no
 information was reported on the time to death.

The committee commented that the difference in time of referral was only a few months in the studies and this could explain the absence of evidence for any clinically important differences between the two groups for the majority of the outcomes. One study used 30 days as the cut-off point (with earlier than 30 days considered early and after this considered late). Again this was considered to be a very short time-scale in which to make any clear conclusions of when an appropriate time for referral would be.

- 9 The committee agreed that some of the studies were conducted in different healthcare systems than the UK and this made it difficult to generalise the results to the NHS. Two of 10 11 the studies were conducted in the US where there are marked differences in the organisation 12 of end of life care and the provision compared to the UK. In addition one study centre was located in a specialist centre making it harder to extrapolate any conclusions from this 13 setting. The other studies were conducted in Norway, Japan and Singapore which have 14 15 different healthcare systems to the UK. Furthermore, all studies included cancer patients further limiting the generalisability to other populations. 16
- 17 Overall, the Committee commented that the time between referral to palliative care services and death observed in the studies included in the review was guite short, however, this could 18 be explained at least in part by the challenge of identifying people in the last year of life who 19 would benefit from a referral to palliative care services. The Committee also commented that 20 21 people who consented to receive early palliative care could be inherently different in severity 22 of illness or in social or cultural factors influencing the make-up of the study populations. The 23 Committee was aware of other studies of early referral to palliative services, however in these studies the comparison was standard care, rather than late referral. The protocol 24 specified including studies which defined 'early' and 'late' in order to make useful 25 26 recommendations.
- 27 The Committee concluded there were no negative consequences of early referral to palliative 28 care services but no substantial evidence of benefit either. The Committee concluded that 29 the evidence on benefit of early referral (or provision of) palliative care services for people in 30 the last year of life was not sufficient to formulate a recommendation. However, the Committee agreed to formulate a recommendation to offer initial holistic needs assessment 31 32 soon after identification of being in the last year of life and for it to be carried out by someone knowledgeable who would be able to identify when and how to carry it out. This was 33 34 extended to include a recommendation about carer's needs assessment. The Committee agreed it was important to assess the Carers needs as well. Neglecting the carers needs 35 inevitably impacts on the care the person in the last year of life receives (also see evidence 36 37 review H on carers support services).

38 **1.9.5 Cost effectiveness and resource use**

3

4 5

6 7

- 39 No economic evidence was identified for this question.
- 40 Referral for early palliative care would cost more in terms of resources spent on palliative care services as people would receive the services for a longer period of time. However the 41 committee acknowledged that receiving palliative care earlier could lead to some people 42 deciding to withdraw from disease modifying or life prolonging treatments earlier. Providing 43 early palliative care could be an efficient use of resources if the costs of providing the 44 45 services for longer were lower than the costs saved from people withdrawing from 46 (sometimes not cost effective, highly expensive with limited clinical effectiveness) treatments 47 earlier.
- 48 Regardless of this view, the committee felt there were a number of sizeable issues with
 49 comparing 'early' palliative care to 'late' palliative care. A main issue being the inability to
 50 define what is meant by the term 'early'. The significant challenge that exists in identifying

2

3

4 5

- when a person is in their last year of life, and even if identified, estimating their life expectancy with accuracy, makes knowing when to begin offering 'early' palliative care options extremely problematic. The committee noted that some conditions do not have predictable progression trajectories. It is extremely difficult to estimate the life expectancy of a person who has a condition where it is common for peaks and troughs in symptom severity to occur for example COPD or Heart Failure, or a condition where recovery from treatment may be unlikely but still possible.
- 8 Potential cost savings of early palliative care is dependent on the health care teams having 9 access to resources which are not currently standardised within the NHS. Including these 10 costs may suggest that a saving is not achievable in the short term as significant investment 11 is required in improving resources. Estimating the costs that could be saved from people 12 withdrawing from treatment earlier is even more challenging. Deciding to withdraw from 13 treatment is a personal decision that will vary by condition, by individual circumstance and 14 individual choice.
- Without a clear definition of 'early' palliative care and without evidence on the effect that early palliative care has on treatment withdrawal in the entire end of life population, the committee were not able to estimate this effect. The committee were therefore unable to determine the cost effectiveness of early palliative care and did not feel they had enough information to be able to formulate a recommendation on the timing of an assessment.
- The committee agreed that as soon as the health system identifies someone as a carer there should be a system in place that triggers an immediate referral for a carer's needs assessment to occur as soon after the identification as possible. Early referral for a carer's assessment will ensure that the carer is supported by and can benefit from the local carer support services available as early as possible.

References

- 1. Adams CE, Bader J, Horn KV. Timing of hospice referral: assessing satisfaction while the patient receives hospice services. Home Health Care Management & Practice. 2009; 21(2):109-116
- 2. Alsirafy SA, Sroor MY, Al-Shahri MZ. Referral timing of in-hospital cancer deaths to palliative care in a Saudi tertiary care hospital. Progress in Palliative Care. 2010; 18(2):85-88
- 3. Amano K, Morita T, Tatara R, Katayama H, Uno T, Takagi I. Association between early palliative care referrals, inpatient hospice utilization, and aggressiveness of care at the end of life. Journal of Palliative Medicine. 2015; 18(3):270-273
 - 4. Ansell P, Howell D, Garry A, Kite S, Munro J, Roman E et al. What determines referral of UK patients with haematological malignancies to palliative care services? An exploratory study using hospital records. Palliative Medicine. 2007; 21(6):487-492
 - 5. Baek YJ, Shin DW, Choi JY, Kang J, Mo HN, Kim YH et al. Late referral to palliative care services in Korea. Journal of Pain and Symptom Management. 2011; 41(4):692-699
- Bajwah S, Ross JR, Wells AU, Mohammed K, Oyebode C, Birring SS et al. Palliative care for patients with advanced fibrotic lung disease: A randomised controlled phase II and feasibility trial of a community case conference intervention. Thorax. 2015; 70(9):830-839
 - 7. Bakitas MA, Tosteson TD, Li Z, Lyons KD, Hull JG, Li Z et al. Early versus delayed initiation of concurrent palliative oncology care: Patient outcomes in the ENABLE III randomized controlled trial. Journal of Clinical Oncology. 2015; 33(13):1438-1445
 - 8. Bennett MI, Ziegler L, Allsop M, Daniel S, Hurlow A. What determines duration of palliative care before death for patients with advanced disease? A retrospective cohort study of community and hospital palliative care provision in a large UK city. BMJ Open. 2016; 6(12):e012576
 - 9. Blackhall LJ, Read P, Stukenborg G, Dillon P, Barclay J, Romano A et al. CARE track for advanced cancer: Impact and timing of an outpatient palliative care clinic. Journal of Palliative Medicine. 2016; 19(1):57-63
 - 10. Broom A, Kirby E, Good P, Wootton J, Adams J. Specialists' experiences and perspectives on the timing of referral to palliative care: A qualitative study. Journal of Palliative Medicine. 2012; 15(11):1248-1253
- 11. Bruera E, Yennurajalingam S. Palliative care in advanced cancer patients: How and when? Oncologist. 2012; 17(2):267-273
 - 12. Buchman S, Wright F, MacKinnon M, Walton T, Arthurs E, Rajmohan Y et al. Early integration of palliative care in ontario: integrate quality improvement project. Journal of Pain and Symptom Management. 2016; 52(6):e101-e102
 - 13. Caissie A, Kevork N, Hannon B, Le LW, Zimmermann C. Timing of code status documentation and end-of-life outcomes in patients admitted to an oncology ward. Supportive Care in Cancer. 2014; 22(2):375-381
- 42 14. Campbell ML, Guzman JA. A proactive approach to improve end-of-life care in a
 43 medical intensive care unit for patients with terminal dementia. Critical Care Medicine.
 44 2004; 32(9):1839-1843

1 15. Carpenter JG, McDarby M, Smith D, Johnson M, Thorpe J, Ersek M. Associations 2 between timing of palliative care consults and family evaluation of care for veterans who die in a hospice/palliative care unit. Journal of Palliative Medicine. 2017; 3 4 20(7):745-751 5 Charalambous H, Pallis A, Hasan B, O'Brien M. Attitudes and referral patterns of lung 16. cancer specialists in Europe to Specialized Palliative Care (SPC) and the practice of 6 Early Palliative Care (EPC). BMC Palliative Care. 2014; 13(1):59 7 8 17. Christakis NA. Timing of referral of terminally ill patients to an outpatient hospice. Journal of General Internal Medicine. 1994; 9(6):314-320 9 10 18. Costantini M, Toscani F, Gallucci M, Brunelli C, Miccinesi G, Tamburini M et al. Terminal cancer patients and timing of referral to palliative care: A Multicenter 11 prospective cohort study. Journal of Pain and Symptom Management. 1999; 12 13 18(4):243-252 14 19. Curtis L, Burns A. Unit costs of health & social care 2016. Canterbury. University of 15 Kent Personal Social Services Research Unit, 2016. 20. Department of Health. NHS reference costs 2015-16. 2016. Available from: 16 https://www.gov.uk/government/publications/nhs-reference-costs-collection-guidance-17 18 for-2015-to-2016 Last accessed: 25/08/2017. 19 21. Devi PS. A timely referral to palliative care team improves quality of life. Indian 20 Journal of Palliative Care. 2011; 17(Suppl):S14-16 21 22. Diamond EL, Russell D, Kryza-Lacombe M, Bowles KH, Applebaum AJ, Dennis J et al. Rates and risks for late referral to hospice in patients with primary malignant brain 22 23 tumors. Neuro-Oncology. 2016; 18(1):78-86 24 23. Drieskens K, Bilsen J, Van Den Block L, Deschepper R, Bauwens S, Distelmans W et 25 al. Characteristics of referral to a multidisciplinary palliative home care team. Journal 26 of Palliative Care. 2008; 24(3):162-166 27 Fink RM. Review of a study on late referral to a palliative care consultation service: 24. 28 length of stay and in-hospital mortality outcomes. Journal of the Advanced 29 Practitioner in Oncology. 2015; 6(6):597-601 30 25. Fukui S, Fujita J, Tsujimura M, Sumikawa Y, Hayashi Y, Fukui N. Late referrals to home palliative care service affecting death at home in advanced cancer patients in 31 Japan: A nationwide survey. Annals of Oncology. 2011; 22(9):2113-2120 32 33 26. Ghazali N, Kanatas A, Langley DJ, Scott B, Lowe D, Rogers SN. Treatment referral before and after the introduction of the Liverpool Patients Concerns Inventory (PCI) 34 35 into routine head and neck oncology outpatient clinics. Supportive Care in Cancer. 36 2011; 19(11):1879-1886 Glare PA. Early implementation of palliative care can improve patient outcomes. 37 27. Journal of the National Comprehensive Cancer Network. 2013; 11 Suppl 1:S3-9 38 39 28. Greer JA, Pirl WF, Jackson VA, Muzikansky A, Lennes IT, Heist RS et al. Effect of 40 early palliative care on chemotherapy use and end-of-life care in patients with 41 metastatic non-small-cell lung cancer. Journal of Clinical Oncology. 2012; 30(4):394-42 400 43 29. Groenvold M, Petersen MA, Damkier A, Neergaard MA, Nielsen JB, Pedersen L et al. Randomised clinical trial of early specialist palliative care plus standard care versus 44 standard care alone in patients with advanced cancer: The Danish Palliative Care 45 46 Trial. Palliative Medicine. 2017:269216317705100

- 30. Gu X, Cheng W, Chen M, Liu M, Zhang Z. Timing of referral to inpatient palliative care services for advanced cancer patients and earlier referral predictors in mainland China. Palliative & Supportive Care. 2016; 14(5):503-509
- 31. Gunatilake S, Brims FJ, Fogg C, Lawrie I, Maskell N, Forbes K et al. A multicentre non-blinded randomised controlled trial to assess the impact of regular early specialist symptom control treatment on quality of life in malignant mesothelioma (RESPECT-MESO): study protocol for a randomised controlled trial. Trials. 2014; 15:367
- 32. Haun MW, Estel S, Rucker G, Friederich HC, Villalobos M, Thomas M et al. Early palliative care for adults with advanced cancer. Cochrane Database of Systematic Reviews 2017, Issue 6. Art. No.: CD011129. DOI: https://dx.doi.org/10.1002/14651858.CD011129.pub2.
 - 33. Hermans K, De Almeida Mello J, Spruytte N, Cohen J, Van Audenhove C, Declercq A. Does using the interRAI Palliative Care instrument reduce the needs and symptoms of nursing home residents receiving palliative care? Palliative & Supportive Care. 2017; Epublication
 - 34. Higginson IJ, Hart S, Burman R, Silber E, Saleem T, Edmonds P. Randomised controlled trial of a new palliative care service: Compliance, recruitment and completeness of follow-up. BMC Palliative Care. 2008; 7:7
 - 35. Hui D, Kim SH, Roquemore J, Dev R, Chisholm G, Bruera E. Impact of timing and setting of palliative care referral on quality of end-of-life care in cancer patients. Cancer. 2014; 120(11):1743-1749
 - 36. Hui D, Meng YC, Bruera S, Geng Y, Hutchins R, Mori M et al. Referral criteria for outpatient palliative cancer care: A systematic review. Oncologist. 2016; 21(7):895-
 - 37. Humphreys J, Harman S. Late referral to palliative care consultation service: Length of stay and in-hospital mortality outcomes. Journal of Community and Supportive Oncology. 2014; 12(4):129-136
 - 38. Jacobsen J, Jackson V, Dahlin C, Greer J, Perez-Cruz P, Billings JA et al. Components of early outpatient palliative care consultation in patients with metastatic nonsmall cell lung cancer. Journal of Palliative Medicine. 2011; 14(4):459-464
 - 39. Johnsen AT, Damkier A, Vejlgaard TB, Lindschou J, Sjogren P, Gluud C et al. A randomised, multicentre clinical trial of specialised palliative care plus standard treatment versus standard treatment alone for cancer patients with palliative care needs: The Danish palliative care trial (DanPaCT) protocol. BMC Palliative Care. 2013; 12:37
 - 40. Johnson MJ, Gadoud A. Palliative care for people with chronic heart failure: When is it time? Journal of Palliative Care. 2011; 27(1):37-42
 - 41. King JD, Eickhoff J, Traynor A, Campbell TC. Integrated onco-palliative care associated with prolonged survival compared to standard care for patients with advanced lung cancer: A retrospective review. Journal of Pain and Symptom Management. 2016; 51(6):1027-1032
- 42. Kozlov E, Carpenter BD, Thorsten M, Heiland M, Agarwal A. Timing of palliative care consultations and recommendations: understanding the variability. American Journal of Hospice & Palliative Medicine. 2015; 32(7):772-775

1 43. Lamba S, Nagurka R, Zielinski A, Scott SR. Palliative care provision in the 2 emergency department: Barriers reported by emergency physicians. Journal of Palliative Medicine. 2013; 16(2):143-147 3 Lamont EB, Christakis NA. Physician factors in the timing of cancer patient referral to 4 44. hospice palliative care. Cancer. 2002; 94(10):2733-2737 5 6 45. Le BH, Mileshkin L, Doan K, Saward D, Spruyt O, Yoong J et al. Acceptability of early integration of palliative care in patients with incurable lung cancer. Journal of 7 8 Palliative Medicine. 2014; 17(5):553-558 9 46. Le BH, Watt JN. Care of the dying in Australia's busiest hospital: benefits of palliative care consultation and methods to enhance access. Journal of Palliative Medicine. 10 2010; 13(7):855-860 11 LeBlanc TW, El-Jawahri A. When and why should patients with hematologic 12 47. 13 malignancies see a palliative care specialist? Hematology. 2015; 2015(1):471-478 14 48. Ledoux M, Rhondali W, Lafumas V, Berthiller J, Teissere M, Piegay C et al. Palliative 15 care referral and associated outcomes among patients with cancer in the last 2 weeks of life. BMJ Supportive & Palliative Care. 2015; Epublication 16 17 49. Lee YJ, Yang JH, Lee JW, Yoon J, Nah JR, Choi WS et al. Association between the duration of palliative care service and survival in terminal cancer patients. Supportive 18 Care in Cancer. 2015; 23(4):1057-1062 19 Lowery WJ, Lowery AW, Barnett JC, Lopez-Acevedo M, Lee PS, Secord AA et al. 20 50. 21 Cost-effectiveness of early palliative care intervention in recurrent platinum-resistant 22 ovarian cancer. Gynecologic Oncology. 2013; 130(3):426-430 23 51. Madden JR, apG Vaughn EA, Northouse B, Suhong T, Dorneman LA, Foreman NK et al. Benefits of using an early palliative care intervention in pediatric oncology. 24 25 Journal of Hospice and Palliative Nursing. 2015; 17(4):319-324 Maltoni M, Scarpi E, Dall'Agata M, Schiavon S, Biasini C, Codeca C et al. Systematic 26 52. 27 versus on-demand early palliative care: a randomised clinical trial assessing quality of 28 care and treatment aggressiveness near the end of life. European Journal of Cancer. 29 2017; 69:110-118 30 53. Maltoni M, Scarpi E, Dall'Agata M, Zagonel V, Berte R, Ferrari D et al. Systematic 31 versus on-demand early palliative care: results from a multicentre, randomised 32 clinical trial. European Journal of Cancer. 2016; 65:61-68 33 54. May P, Garrido MM, Cassel JB, Kelley AS, Meier DE, Normand C et al. Cost analysis of a prospective multi-site cohort study of palliative care consultation teams for adults 34 35 with advanced cancer: Where do cost-savings come from? Palliative Medicine. 2017; 36 31(4):378-386 37 55. McDonald J, Swami N, Hannon B, Lo C, Pope A, Oza A et al. Impact of early 38 palliative care on caregivers of patients with advanced cancer: Cluster randomised trial. Annals of Oncology. 2017; 28(1):163-168 39 McDonald J, Swami N, Hannon B, Pope A, Oza A, Leighl N et al. Early palliative care 40 56. 41 for patients with advanced cancer: caregiver results from a cluster-randomised controlled trial. Palliative Medicine. 2016; 30(6):NP10-NP11 42 43 57. McNamara BA, Rosenwax LK, Murray K, Currow DC. Early admission to communitybased palliative care reduces use of emergency departments in the ninety days 44 45 before death. Journal of Palliative Medicine. 2013; 16(7):774-779

- 58. Meffert C, Gaertner J, Seibel K, Jors K, Bardenheuer H, Buchheidt D et al. Early Palliative Care-Health services research and implementation of sustainable changes: The study protocol of the EVI project. BMC Cancer. 2015; 15 443
- 59. Miller SC, Lima JC, Intrator O, Martin E, Bull J, Hanson LC. Palliative care consultations in nursing homes and reductions in acute care use and potentially burdensome end-of-life transitions. Journal of the American Geriatrics Society. 2016; 64(11):2280-2287
- 60. Morita T, Akechi T, Ikenaga M, Kizawa Y, Kohara H, Mukaiyama T et al. Late referrals to specialized palliative care service in Japan. Journal of Clinical Oncology. 2005; 23(12):2637-2644
 - 61. Morita T, Miyashita M, Tsuneto S, Sato K, Shima Y. Late referrals to palliative care units in Japan: Nationwide follow-up survey and effects of palliative care team involvement after the Cancer Control Act. Journal of Pain and Symptom Management. 2009; 38(2):191-196
 - 62. Nakajima N, Abe Y. Concurrent Specialized Palliative Care Upon Initiation of First-Line Chemotherapy for Cancer Progression: Is It Early Enough? American Journal of Hospice & Palliative Medicine. 2016; 33(4):340-345
 - 63. National Institute for Health and Care Excellence. Developing NICE guidelines: the manual. London. National Institute for Health and Care Excellence, 2014. Available from: http://www.nice.org.uk/article/PMG20/chapter/1%20Introduction%20and%20overview
 - 64. Nieder C, Tollali T, Haukland E, Reigstad A, Flatoy LR, Engljahringer K. Impact of early palliative interventions on the outcomes of care for patients with non-small cell lung cancer. Supportive Care in Cancer. 2016; 24(10):4385-4391
 - 65. Nipp RD, Greer JA, El-Jawahri A, Traeger L, Gallagher ER, Park ER et al. Age and gender moderate the impact of early palliative care in metastatic non-small cell lung cancer. Oncologist. 2016; 21(1):119-126
 - 66. Norton SA, Hogan LA, Holloway RG, Temkin-Greener H, Buckley MJ, Quill TE. Proactive palliative care in the medical intensive care unit: effects on length of stay for selected high-risk patients. Critical Care Medicine. 2007; 35(6):1530-1535
 - 67. O'Leary MJ, O'Brien AC, Murphy M, Crowley CM, Leahy HM, McCarthy JM et al. Place of care: from referral to specialist palliative care until death. BMJ Supportive & Palliative Care. 2017; 7:53-59
 - 68. Poulose JV, Do YK, Neo PS. Association between referral-to-death interval and location of death of patients referred to a hospital-based specialist palliative care service. Journal of Pain and Symptom Management. 2013; 46(2):173-181
 - 69. Reyes-Ortiz CA, Williams C, Westphal C. Comparison of early versus late palliative care consultation in end-of-life care for the hospitalized frail elderly patients. American Journal of Hospice & Palliative Medicine. 2015; 32(5):516-520
- 70. Rickerson E, Harrold J, Kapo J, Carroll JT, Casarett D. Timing of hospice referral and families' perceptions of services: Are earlier hospice referrals better? Journal of the American Geriatrics Society. 2005; 53(5):819-823
- 71. Riedel RF, Slusser K, Power S, Jones CA, LeBlanc TW, Kamal AH et al.
 Improvements in patient and health system outcomes using an integrated oncology and palliative medicine approach on a solid tumor inpatient service. Journal of Oncology Practice. 2017; 13(9):e738-e748

- 72. Romano AM, Gade KE, Nielsen G, Havard R, Harrison JH, Jr., Barclay J et al. Early palliative care reduces end-of-life intensive care unit (ICU) use but not ICU course in patients with advanced cancer. Oncologist. 2017; 22(3):318-323
- 73. Salins N, Ramanjulu R, Patra L, Deodhar J, Muckaden MA. Integration of early specialist palliative care in cancer care and patient related outcomes: A critical review of evidence. Indian Journal of Palliative Care. 2016; 22(3):252-257
- 74. Schockett ER, Teno JM, Miller SC, Stuart B. Late referral to hospice and bereaved family member perception of quality of end-of-life care. Journal of Pain and Symptom Management. 2005; 30(5):400-407
 - 75. Seow H, Barbera L, Howell D, Dy SM. Using more end-of-life homecare services is associated with using fewer acute care services: a population-based cohort study. Medical Care. 2010; 48(2):118-124
 - 76. Temel JS, Billings JA, Jackson VA, Reid C, Dahlin CM, Kornblith AB et al. Early palliative care (PC) in advanced non-small cell lung cancer (NSCLC) is feasible. Journal of Clinical Oncology. 2005; 23(16_Suppl):8070
- 77. Temel JS, Greer JA, El-Jawahri A, Pirl WF, Park ER, Jackson VA et al. Effects of early integrated palliative care in patients with lung and GI Cancer: A randomized clinical trial. Journal of Clinical Oncology. 2017; 35(8):834-841
 - 78. Temel JS, Greer JA, Muzikansky A, Gallagher ER, Admane S, Jackson VA et al. Early palliative care for patients with metastatic non-small-cell lung cancer. The New England journal of medicine. 2010; 363(8):733-742
 - 79. Teno JM, Shu JE, Casarett D, Spence C, Rhodes R, Connor S. Timing of referral to hospice and quality of care: Length of stay and bereaved family members' perceptions of the timing of hospice referral. Journal of Pain and Symptom Management. 2007; 34(2):120-125
 - 80. Thoonsen B, Groot M, Engels Y, Prins J, Verhagen S, Galesloot C et al. Early identification of and proactive palliative care for patients in general practice, incentive and methods of a randomized controlled trial. BMC Family Practice. 2011; 12:123
 - 81. Vanbutsele G, Van Belle S, De Laat M, Surmont V, Geboes K, Eecloo K et al. The systematic early integration of palliative care into multidisciplinary oncology care in the hospital setting (IPAC), a randomized controlled trial: The study protocol. BMC Health Services Research. 2015; 15:554
 - 82. von Gunten CF, Lutz S, Ferris FD. Why oncologists should refer patients earlier for hospice care. Oncology. 2011; 25(13):1278-1280, 1282-1285
 - 83. Weber C, Stirnemann J, Herrmann FR, Pautex S, Janssens JP. Can early introduction of specialized palliative care limit intensive care, emergency and hospital admissions in patients with severe and very severe COPD? a randomized study. BMC Palliative Care. 2016; 13:47
- 84. Yamagishi A, Morita T, Kawagoe S, Shimizu M, Ozawa T, An E et al. Length of home hospice care, family-perceived timing of referrals, perceived quality of care, and quality of death and dying in terminally ill cancer patients who died at home. Supportive Care in Cancer. 2015; 23(2):491-499
- 4385.Zagonel V, Torta R, Franciosi V, Brunello A, Biasco G, Cattaneo D et al. Early44integration of palliative care in oncology practice: results of the Italian Association of45Medical Oncology (AIOM) survey. Journal of Cancer. 2016; 7(14):1968-1978

- 86. Zambrano SC, Fliedner MC, Eychmuller S. The impact of early palliative care on the quality of care during the last days of life: What does the evidence say? Current Opinion in Supportive & Palliative Care. 2016; 10(4):310-315
- 87. Zimmermann C, Swami N, Krzyzanowska M, Hannon B, Leighl N, Oza A et al. Early palliative care for patients with advanced cancer: A cluster-randomised controlled trial. Lancet. 2014; 383(9930):1721-1730
- 88. Zimmermann C, Swami N, Krzyzanowska M, Leighl N, Rydall A, Rodin G et al.
 Perceptions of palliative care among patients with advanced cancer and their
 caregivers. CMAJ Canadian Medical Association Journal. 2016; 188(10):E217-227
- 10 11

2

3

4

5

6

© NICE 2017. All rights reserved. Subject to Notice of rights.

Appendices

Appendix A: Review protocols

- 3 Table 10: Review protocol: Early versus late referral to palliative care services
- 4 Question number: 6

Relevant section of Scope: Service delivery models for end of life care, including both acute, community and third sector settings covering:

- types of services (supportive and palliative care) provided by generalists and specialists during the course of the last year of life,
- 9 who delivers the services and how, multidisciplinary team composition,
- 10 timing and review of service provision,
- 11 Location of services, for example, place of care,
- 12 out of hours, weekend and 24/7 availability of services
- 13

1

2

5

6

ID	Field	Content
	Review question	What is the best timing of referral to (or provision of) palliative care services in people thought to be entering their last year of life?
II	Type of review question	Intervention review. A review of health economic evidence related to the same review question was conducted in parallel with this review. For details see the health economic review protocol for this NICE guideline.
III	Objective of the review	To identify the best timing of referral to (or provision of) palliative care services in people thought to be entering their last year of life
IV	Eligibility criteria – population / disease / condition / issue / domain	Adults (aged over 18 or over) with progressive life-limiting conditions thought to be entering the last year of life.
V	Eligibility criteria – intervention(s) / exposure(s) / prognostic factor(s)	 Early referral to (or provision of) palliative care services 'Early' as defined by studies
VI	Eligibility criteria – comparator(s) / control or reference (gold) standard	 Late referral to (or provision of) palliative care services 'Late' as defined by studies
VII	Outcomes and prioritisation	 CRITICAL Quality of life (Continuous) Preferred and actual place of death (Dichotomous) Preferred and actual place of care (Dichotomous) IMPORTANT Length of stay (Continuous) Length of survival (Dichotomous) Hospitalisation (Dichotomous) Number of hospital visits (Dichotomous)

		 Number of visits to accident and emergency (Dichotomous) Number of unscheduled admissions (Dichotomous) Use of community services (Dichotomous) Avoidable/inappropriate admissions to ICU (Dichotomous) Inappropriate resuscitation (Dichotomous) Staff satisfaction (Continuous) Patient/carer reported outcomes (satisfaction) (Continuous)
VIII	Eligibility criteria – study design	 Systematic reviews RCTs Non-randomised comparative studies, including before and after studies.
IX	Other inclusion exclusion criteria	 Children and young people (17 years or younger) in their last year of life Studies will only be included if they reported one of more of the outcomes listed above Descriptive (non-comparative) studies will be excluded
X	Proposed sensitivity / subgroup analysis, or meta-regression	 Subgroup analyses if there is heterogeneity: Younger adults (aged 18-25) Frail elderly People with dementia People with hearing loss People with advanced heart and lung disease People in prisons Socioeconomic inequalities (people from lower income brackets) Homeless people/vulnerably housed Travellers People with disabilities People with disabilities People with mental health problems Migrant workers LGBT People in whom life-prolonging therapies are still an active option
XI	Selection process – duplicate screening / selection / analysis	 Quality assurance will be undertaken by a senior research fellow prior to completion. Review strategy/other analysis: Information on identification tools used as part of a service will be extracted. Due to the expected complexity of the service models implemented in the studies, studies will be reported separately if necessary. In such case, studies on the populations included in the subgroup list will be highlighted to the Committee and will be considered when making the recommendations
XII	Data management (software)	 Pairwise meta-analyses were performed using Cochrane Review Manager (RevMan5). GRADEpro was used to assess the quality of evidence for each outcome. Endnote was used for: Bibliography, citations, sifting and reference management

End of Life Care for adults service delivery: DRAFT FOR CONSULTATION Early versus late referral to (or provision of) palliative care services

		 Evibase was used for Data extraction and quality assessment / critical appraisal
XIII	Information sources – databases and dates	Clinical search databases to be used: Medline, Embase, Cochrane Library, Current Nursing and Allied Health Literature (CINAHL), PsycINFO, Healthcare Management Information Consortium (HMIC), Social Policy and Practice (SSP), Applied Social Sciences Index and Abstracts (ASSIA) Date: All years Health economics search databases to be used: Medline, Embase, NHSEED, HTA Date: Medline, Embase from 2014 NHSEED, HTA – All years
		Language: Restrict to English only
XIV	Identify if an update	Not applicable.
XV	Author contacts	https://www.nice.org.uk/guidance/indevelopment/gid-cgwave0799
XVI	Highlight if amendment to previous protocol	For details please see section 4.5 of Developing NICE guidelines: the manual.
XVII	Search strategy – for one database	For details please see Appendix B
XVIII	Data collection process – forms / duplicate	A standardised evidence table format will be used, and published as Appendix A of the evidence report.
XIX	Data items – define all variables to be collected	For details please see evidence tables in Appendix D (clinical evidence tables) or health economic evidence tables where applicable.
XX	Methods for assessing bias at outcome / study level	Standard study checklists were used to critically appraise individual studies. For details please see section 6.2 of Developing NICE guidelines: the manual The risk of bias across all available evidence was evaluated for
		each outcome using an adaptation of the 'Grading of Recommendations Assessment, Development and Evaluation (GRADE) toolbox' developed by the international GRADE working group http://www.gradeworkinggroup.org/
		[Please document any deviations/alternative approach when GRADE isn't used or if a modified GRADE approach has been used for non-intervention or non-comparative studies.]
XXI	Criteria for quantitative synthesis	For details please see section 6.4 of Developing NICE guidelines: the manual.
XXII	Methods for quantitative analysis – combining studies and exploring (in)consistency	For details please see the separate Methods report for this guideline.
XXIII	Meta-bias assessment – publication bias, selective reporting bias	For details please see section 6.2 of Developing NICE guidelines: the manual. [Consider exploring publication bias for review questions where it may be more common, such as pharmacological questions, certain disease areas Describe any steps taken to mitigate against publication bias, such as examining trial registries.]
XXIV	Confidence in cumulative evidence	For details please see sections 6.4 and 9.1 of Developing NICE guidelines: the manual.

© NICE 2017. All rights reserved. Subject to Notice of rights.

End of Life Care for adults service delivery: DRAFT FOR CONSULTATION Early versus late referral to (or provision of) palliative care services

XXV	Rationale / context – what is known	For details please see the introduction to the evidence review.
XXVI	Describe contributions of authors and guarantor	A multidisciplinary committee [https://www.nice.org.uk/guidance/indevelopment/gid- cgwave0799] developed the evidence review. The committee was convened by the National Guideline Centre (NGC) and chaired by Mark Thomas in line with section 3 of Developing NICE guidelines: the manual. Staff from NGC undertook systematic literature searches, appraised the evidence, conducted meta-analysis and cost- effectiveness analysis where appropriate, and drafted the evidence review in collaboration with the committee. For details please see Developing NICE guidelines: the manual.
XXVII	Sources of funding / support	NGC is funded by NICE and hosted by the Royal College of Physicians.
XXVIII	Name of sponsor	NGC is funded by NICE and hosted by the Royal College of Physicians.
XXIX	Roles of sponsor	NICE funds NGC to develop guidelines for those working in the NHS, public health and social care in England.
XXX	PROSPERO registration number	Not registered

Table 11: Health economic review protocol

Review question	All questions – health economic evidence
Objective s	To identify health economic studies relevant to any of the review questions.
Search criteria	 Populations, interventions and comparators must be as specified in the clinical review protocol above.
	• Studies must be of a relevant health economic study design (cost–utility analysis, cost-effectiveness analysis, cost–benefit analysis, cost–consequences analysis, comparative cost analysis).
	• Studies must not be a letter, editorial or commentary, or a review of health economic evaluations. (Recent reviews will be ordered although not reviewed. The bibliographies will be checked for relevant studies, which will then be ordered.)
	 Unpublished reports will not be considered unless submitted as part of a call for evidence.
	Studies must be in English.
Search strategy	A health economic study search will be undertaken using population-specific terms and a health economic study filter – see Appendix G [in the Full guideline]
Review strategy	Studies not meeting any of the search criteria above will be excluded. Studies published before 2007, abstract-only studies and studies from non-OECD countries or the USA will also be excluded.
	Each remaining study will be assessed for applicability and methodological limitations using the NICE economic evaluation checklist which can be found in Appendix H of Developing NICE guidelines: the manual (2014). ⁶³
	Inclusion and exclusion criteria
	• If a study is rated as both 'Directly applicable' and with 'Minor limitations' then it will be included in the guideline. A health economic evidence table will be completed and it will be included in the health economic evidence profile.
	• If a study is rated as either 'Not applicable' or with 'Very serious limitations' then it will usually be excluded from the guideline. If it is excluded then a health economic evidence table will not be completed and it will not be included in the health

economic evidence profile.

• If a study is rated as 'Partially applicable', with 'Potentially serious limitations' or both then there is discretion over whether it should be included.

Where there is discretion

The health economist will make a decision based on the relative applicability and quality of the available evidence for that question, in discussion with the guideline committee if required. The ultimate aim is to include health economic studies that are helpful for decision-making in the context of the guideline and the current NHS setting. If several studies are considered of sufficiently high applicability and methodological quality that they could all be included, then the health economist, in discussion with the committee if required, may decide to include only the most applicable studies and to selectively exclude the remaining studies. All studies excluded on the basis of applicability or methodological limitations will be listed with explanation as excluded health economic studies in Appendix M.

The health economist will be guided by the following hierarchies. *Setting:*

- UK NHS (most applicable).
- OECD countries with predominantly public health insurance systems (for example, France, Germany, Sweden).
- OECD countries with predominantly private health insurance systems (for example, Switzerland).
- Studies set in non-OECD countries or in the USA will be excluded before being assessed for applicability and methodological limitations.

Health economic study type:

- Cost-utility analysis (most applicable).
- Other type of full economic evaluation (cost-benefit analysis, cost-effectiveness analysis, cost-consequences analysis).
- Comparative cost analysis.
- Non-comparative cost analyses including cost-of-illness studies will be excluded before being assessed for applicability and methodological limitations.
 Year of analysis:
- The more recent the study, the more applicable it will be.
- Studies published in 2007 or later but that depend on unit costs and resource data entirely or predominantly from before 2007 will be rated as 'Not applicable'.
- Studies published before 2007 will be excluded before being assessed for applicability and methodological limitations.

Quality and relevance of effectiveness data used in the health economic analysis:

• The more closely the clinical effectiveness data used in the health economic analysis match with the outcomes of the studies included in the clinical review the more useful the analysis will be for decision-making in the guideline.

4

5

6

7

Appendix B: Literature search strategies

The literature searches for this review are detailed below and complied with the methodology outlined in Developing NICE guidelines: the manual 2014, updated 2017 https://www.nice.org.uk/guidance/pmg20/resources/developing-nice-guidelines-the-manual-pdf-72286708700869

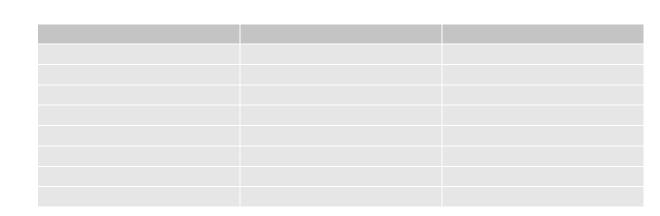
For more detailed information, please see the Methodology Review.

B.1 Clinical search literature search strategy

Searches for were constructed using a PICO framework where population (P) terms were combined with Intervention (I) and in some cases Comparison (C) terms. Outcomes (O) are rarely used in search strategies for interventions as these concepts may not be well described in title, abstract or indexes and therefore difficult to retrieve. Search filters were applied to the search where appropriate.

Database	Dates searched	Search filter used
Medline (Ovid)	1946 – 04 January 2019	Exclusions
Embase (Ovid)	1974 – 04 January 2019	Exclusions
The Cochrane Library (Wiley)	Cochrane Reviews to Issue 1 of 12, January 2019 CENTRAL to Issue 1 of 12, January 2019 DARE, and NHSEED to Issue 2 of 4 2015 HTA to Issue 4 of 4 2016	None
CINAHL, Current Nursing and Allied Health Literature (EBSCO)	Inception – 04 January 2019	Limiters - English Language; Exclude MEDLINE records; Publication Type: Clinical Trial, Journal Article, Meta Analysis, Randomized Controlled Trial, Systematic Review: Age Groups: All Adult; Language: English
PsycINFO (ProQuest)	Inception - 04 January 2019	Study type
HMIC. Healthcare Management Information Consortium (Ovid)	1979 – 04 January 2019	Exclusions
SPP, Social Policy and Practice	1981 – 04 January 2019	Study types
ASSIA, Applied Social Sciences Index and Abstracts (ProQuest)	1987 – 04 January 2019	None

Table 12: Database date parameters and filters used



Medline (Ovid) search terms

1.	Palliative care/
2.	Terminal care/
3.	Hospice care/
4.	palliat*.ti,ab.
5.	((terminal* or long term or longterm) adj2 (care* or caring)).ti,ab.
6.	Nursing Homes/
7.	((care or nursing) adj2 (home or homes)).ti,ab.
8.	Respite Care/
9.	((respite or day) adj2 (care or caring)).ti,ab.
10.	Hospices/
11.	hospice*.ti,ab.
12.	exp Advance Care Planning/
13.	(advance* adj2 (plan* or decision* or directive*)).ti,ab.
14.	living will*.ti,ab.
15.	*Patient care planning/
16.	*"Continuity of Patient Care"/
17.	((advance* or patient*) adj3 (care or caring) adj3 (continu* or plan*)).ti,ab.
18.	*Physician-Patient Relations/
19.	*Long-Term Care/
20.	*"Delivery of Health Care"/
21.	((dying or death) adj2 (care or caring)).ti,ab.
22.	or/1-21
23.	Terminally III/
24.	((terminal* or long term or longterm) adj2 ill*).ti,ab.
25.	((dying or terminal) adj (phase* or stage*)).ti,ab.
26.	life limit*.ti,ab.
27.	*Attitude to Death/
28.	(attitude* adj3 (death* or dying*)).ti,ab.
29.	(end adj2 life).ti,ab.
30.	EOLC.ti,ab.
31.	((last or final) adj2 (year or month*) adj2 life).ti,ab.
32.	((dying or death) adj2 (patient* or person* or people)).ti,ab.
33.	or/23-32
34.	22 and 33
35.	letter/
36.	editorial/
37.	news/
38.	exp historical article/
39.	Anecdotes as Topic/
40.	comment/
41.	case report/
42.	(letter or comment*).ti.
43.	or/35-43
44.	randomized controlled trial/ or random*.ti,ab.
45.	43 not 44

or exp
* or r policy or
nag* or or
ntment* or or ward* or MDT or
or v

 83. (co-ordinator* or coordinate* or co-ordinate*).ti,ab. 84. Or/74-83 85. interdisciplinary communication/ 86. exp Communicatio Barriers/ 87. (communicati or discuss* or speak* or talk* or convers* or contact).ti,ab. 88. ((handover or hand over or share or shared or sharing or transfer*) adj3 information*).ti,ab. 89. (followup or follow up).ti,ab. 90. (palilativ* adj2 (care or caring)).ti,ab. 91. Or/85-90 92. 56 and 84 and 91 93. Social Welfare/ec, ed, es, eh, ma, st, sn, td [Conomics, Education, Ethics, Ethnology, Manpower, Matods, Organization & Administration, Standards, Statistics & Numerical Data, Trends] 94. Charities/ec, ed, es, ma, mt, og, st, sn, sd, td, ut [Economics, Education, Ethics, Manpower, Methods, Organization & Administration, Standards, Statistics & Numerical Data, Supply & Distribution, Trends, Utilization] 95. Home Care Services/ec, ed, es, ma, mt, og, st, sn, sd, td, ut [Economics, Education, Ethics, Manpower, Methods, Organization & Administration, Standards, Statistics & Numerical Data, Supply & Distribution, Trends, Utilization] 96. Community Health Nursing/ec, ed, es, ma, mt, og, st, sn, sd, td, ut [Economics, Education, Ethics, Manpower, Methods, Organization & Administration, Standards, Statistics & Numerical Data, Supply & Distribution, Trends, Utilization] 97. Telemedicine/ec, es, ma, mt, og, st, sn, dt, UE [Conomics, Ethics, Manpower, Methods, Organization & Administration, Standards, Statistics & Numerical Data, Trends, Utilization] 98. exp remote consultation/ 99. *telemedicine/ec, es, ma, mt, og, st, sn, dt, UE [Conomics, Ethics, Manpower, Methods, Organization & Administration, Standards, Statistics & Numerical Data, Trends, Utilization] 99. *telemedicine/ec or telepathology/ or *telerabilitation/ 99. *telemedicine/ec e.gs, ma, mt,		
 interdisciplinary communication/ exp Communication Barriers/ (communication Barriers/ (communication Barriers/ (communication Barriers/ (communication Barriers/ (communication Barriers/ (followup or follow up).ti.ab. (followup or follow up).ti.ab. (palliativ* adj2 (care or caring)).ti.ab. (palliativ* adj2 (care or caring)).ti.ab. Or/85-90 Social Welfare/ec, ed, es, eh, ma, st, sn, td [Economics, Education, Ethics, Ethnology, Manpower, Standards, Statistics & Numerical Data, Trends] Charities/ec, ed, es, ma, mt, og, st, sn, sd, td, ut [Economics, Education, Ethics, Manpower, Methods, Organization & Administration, Standards, Statistics & Numerical Data, Supply & Distribution, Trends, Utilization] Home Care Services/ec, ed, es, ma, mt, og, st, sn, sd, td, ut [Economics, Education, Ethics, Manpower, Methods, Organization & Administration, Standards, Statistics & Numerical Data, Supply & Distribution, Trends, Utilization] Community Health Nursing/ec, ed, es, ma, mt, og, st, sn, sd, td, ut [Economics, Education, Ethics, Manpower, Methods, Organization & Administration, Standards, Statistics & Numerical Data, Supply & Distribution, Trends, Utilization] Community Health Nursing/ec, ed, es, ma, mt, og, st, sn, sd, td, ut [Economics, Education, Ethics, Manpower, Methods, Organization & Administration, Standards, Statistics & Numerical Data, Supply & Distribution, Trends, Utilization] telemedicine/ or "telepathology/ or "teleradiology/ or "teleradiology or teleradiology or telereadiology or	83.	(co-ordinator* or coordinator* or coordinate* or co-ordinate*).ti,ab.
 exp Communication Barriers/ (communicati' or discuss' or speak'' or talk' or convers' or contact),ti,ab. ((handover or hand over or share or shared or sharing or transfer') adj3 information'),ti,ab. (followup or follow up),ti,ab. (palliativ' adj2 (care or caring)),ti,ab. Or/85-90 Social Welfare/ec, ed, es, eh, ma, st, sn, td [Economics, Education, Ethics, Ethnology, Manpower, Standards, Statistics & Numerical Data, Trends) Social Welfare/ec, ed, es, ma, mt, og, st, sn, sd, td, ut [Economics, Education, Ethics, Manpower, Methods, Organization & Administration, Standards, Statistics & Numerical Data, Supply & Distribution, Trends, Utilization] Home Care Services/ec, ed, es, ma, mt, og, st, sn, sd, td, ut [Economics, Education, Ethics, Manpower, Methods, Organization & Administration, Standards, Statistics & Numerical Data, Supply & Distribution, Trends, Utilization] Community Health Nursing/ec, ed, es, ma, mt, og, st, sn, sd, td, ut [Economics, Education, Ethics, Manpower, Methods, Organization & Administration, Standards, Statistics & Numerical Data, Supply & Distribution, Trends, Utilization] Community Health Nursing/ec, ed, es, ma, mt, og, st, sn, sd, td, ut [Economics, Education, Ethics, Manpower, Methods, Organization & Administration, Standards, Statistics & Numerical Data, Supply & Distribution, Trends, Utilization] Telemedicine/ or telepathology/ or "teleradiology/ or "telerehabilitation/ (telemedicine or tele medicine or telehealth or tele haalth or virtual hospital' or helpline" or neole adj2 consult'),ti,ab. (telemedicine or tele medicine or telehealth or telepathology or teleradiology or telerehabilitatio,ti,ab. (mobile Health Units/ec, es, ma, og, st, sn, sd, td, ut [Economics, Ethics, Manpower, Organization & Administration, Standards, Statistics & Numerical Data, Supply & Distribution, Trends, Utilization] (mobile adj2 (health or care) adj2 unit'),ti,ab.<td>84.</td><td>Or/74-83</td>	84.	Or/74-83
 87. (communicat* or discuss* or speak* or talk* or convers* or contact) ti, ab. 88. ((handover or hand over or share or shared or sharing or transfer*) adj3 information*) ti, ab. 89. ((followup or follow up).ti, ab. 90. (palliativ* adj2 (care or caring)).ti, ab. 91. Or/85-90 92. 56 and 84 and 91 93. Social Welfare/ec, ed, es, eh, ma, st, sn, td [Economics, Education, Ethics, Ethnology, Manpower, Standards, Statistics & Numerical Data, Trends] 94. Charities/ec, ed, es, ma, mt, og, st, sn, sd, td, ut [Economics, Education, Ethics, Manpower, Methods, Organization & Administration, Standards, Statistics & Numerical Data, Supply & Distribution, Trends, Utilization] 95. Home Care Services/ec, ed, es, ma, mt, og, st, sn, sd, td, ut [Economics, Education, Ethics, Manpower, Methods, Organization & Administration, Standards, Statistics & Numerical Data, Supply & Distribution, Trends, Utilization] 96. Community Health Nursing/ec, ed, es, ma, mt, og, st, sn, sd, td, ut [Economics, Education, Ethics, Manpower, Methods, Organization & Administration, Standards, Statistics & Numerical Data, Supply & Distribution, Trends, Utilization] 97. Telemedicine/ec, es, ma, mt, og, st, sn, td, ut [Economics, Ethics, Manpower, Methods, Organization & Administration, Standards, Statistics & Numerical Data, Supply & Distribution, Trends, Utilization] 97. Telemedicine/ec es, ma, mt, og, st, sn, td, ut [Economics, Ethics, Manpower, Methods, Organization & Administration, Standards, Statistics & Numerical Data, Supply & Distribution, Trends, Utilization] 98. exp remote consultation/ 99. *telemedicine/ or telepathology/ or *telepathology or telerabiolitation/ 100. (telemedicine/ or telemedicine or telehealth or tele health or virtual hospital* or helpline* or hop ine* or rapid response team* or telepathology or telerabiology or telerabiology or telerabiolitation/ 101. ((tele* or remote) adj2 consult*).t	85.	interdisciplinary communication/
 88. ((handover or hand over or share or shared or sharing or transfer*) adj3 information*).ti.ab. 99. ((followup or follow up).ti.ab. 90. (palliativ* adj2 (care or caring)).ti.ab. 91. Or/85-90 92. 56 and 84 and 91 93. Social Welfare/ec, ed, es, eh, ma, st, sn, td [Economics, Education, Ethics, Ethnology, Manpower, Standards, Statistics & Numerical Data, Trends] 94. Charities/ec, ed, es, ma, mt, og, st, sn, sd, td, ut [Economics, Education, Ethics, Manpower, Methods, Organization & Administration, Standards, Statistics & Numerical Data, Supply & Distribution, Trends, Utilization] 95. Home Care Services/ec, ed, es, ma, mt, og, st, sn, sd, td, ut [Economics, Education, Ethics, Manpower, Methods, Organization & Administration, Standards, Statistics & Numerical Data, Supply & Distribution, Trends, Utilization] 96. Community Health Nursing/ec, ed, es, ma, mt, og, st, sn, sd, td, ut [Economics, Education, Ethics, Manpower, Methods, Organization & Administration, Standards, Statistics & Numerical Data, Supply & Distribution, Trends, Utilization] 97. Telemedicine/ec, es, ma, mt, og, st, sn, sd, td, ut [Economics, Education, Ethics, Manpower, Methods, Organization & Administration, Standards, Statistics & Numerical Data, Supply & Distribution, Trends, Utilization] 97. Telemedicine/or * teleptology or *teleradiology/ or *telerabilitation/ 108. exp remote consultation/ 99. *telemedicine/ or *telepathology or teleradiology or telerabilitation/ 100. (ttelemedicine or tele medicine or telehealth or tele health or virtual hospital* or helpline* or help line* or rapid response team* or telepathology or telerabilitation/ 108. (mobile Health Units/ec, es, ma, og, st, sn, sd, td, ut [Economics, Ethics, Manpower, Organization & Administration, Standards, Statistics & Numerical Data, Supply & Distribution, Trends, Utilization] 108. (nospital adj3 (domicil* or home), ti, ab. 109. (nu	86.	exp Communication Barriers/
 information*).ti,ab. (followup or follow up).ti,ab. (palliativ* adj2 (care or caring)).ti,ab. Or/85-90 Social Welfare/ec, ed, es, eh, ma, st, sn, td [Economics, Education, Ethics, Ethnology, Manpower, Standards, Statistics & Numerical Data, Trends] Charities/ec, ed, es, ma, mt, og, st, sn, sd, td, ut [Economics, Education, Ethics, Manpower, Methods, Organization & Administration, Standards, Statistics & Numerical Data, Supply & Distribution, Trends, Utilization] Home Care Services/ec, ed, es, ma, mt, og, st, sn, sd, td, ut [Economics, Education, Ethics, Manpower, Methods, Organization & Administration, Standards, Statistics & Numerical Data, Supply & Distribution, Trends, Utilization] Community Health Nursing/ec, ed, es, ma, mt, og, st, sn, sd, td, ut [Economics, Education, Ethics, Manpower, Methods, Organization & Administration, Standards, Statistics & Numerical Data, Supply & Distribution, Trends, Utilization] Community Health Nursing/ec, ed, es, ma, mt, og, st, sn, sd, td, ut [Economics, Education, Ethics, Manpower, Methods, Organization & Administration, Standards, Statistics & Numerical Data, Supply & Distribution, Trends, Utilization] Telemedicine/cc, es, ma, mt, og, st, sn, td, ut [Economics, Ethics, Manpower, Methods, Organization & Administration, Standards, Statistics & Numerical Data, Trends, Utilization] exp remote consultation/ telemedicine or tele medicine or telehealth or tele health or vitual hospital* or helpine* or help line* or rapid response team* or telepathology or teleradiology or teleradiology or telerabilitation/ (telemedicine or tele medicine or angle response team* or telepathology or teleradiology or telerabilitation.ti, ab. (mobile Health Intis/ec, es, ma, og, st, sn, sd, td, ut [Economics, Ethics, Manpower, Organization & Administration, Standards, Statistics & Numerical Data, Supply & Distribution, Trends, Utilization] (mobile daj2 (health care or	87.	(communicat* or discuss* or speak* or talk* or convers* or contact).ti,ab.
 90. (palliativ* adj2 (care or caring)).ti,ab. 91. Or/85-90 92. 56 and 84 and 91 93. Social Welfare/ec, ed, es, eh, ma, st, sn, td [Economics, Education, Ethics, Ethnology, Manpower, Standards, Statistics & Numerical Data, Trends] 94. Chartiles/ec, ed, es, ma, mt, og, st, sn, sd, td, ut [Economics, Education, Ethics, Manpower, Methods, Organization & Administration, Standards, Statistics & Numerical Data, Supply & Distribution, Trends, Utilization] 95. Home Care Services/ec, ed, es, ma, mt, og, st, sn, sd, td, ut [Economics, Education, Ethics, Manpower, Methods, Organization & Administration, Standards, Statistics & Numerical Data, Supply & Distribution, Trends, Utilization] 96. Community Health Nursing/ec, ed, es, ma, mt, og, st, sn, sd, td, ut [Economics, Education, Ethics, Manpower, Methods, Organization & Administration, Standards, Statistics & Numerical Data, Supply & Distribution, Trends, Utilization] 97. Telemedicine/ec, es, ma, mt, og, st, sn, td, ut [Economics, Ethics, Manpower, Methods, Organization & Administration, Standards, Statistics & Numerical Data, Supply & Distribution, Trends, Utilization] 98. exp remote consultation/ 99. *telemedicine or telepathology/ or *teleradiology or *telerabilitation/ 100. (telemedicine or relepathology/ or *telerabilitation/ 101. ((tele* or remote) adj2 consult*).ti,ab. 102. Mobile Health Units/ec, es, ma, og, st, sn, sd, td, ut [Economics, Ethics, Manpower, Organization & Administration, Standards, Statistics & Numerical Data, Supply & Distribution, 102. 103. (mobile adj2 (health or care) adj2 unit*).ti,ab. 104. (hospital-based home care or HBHC or hospital-based hospice care or acute hospital care).ti,ab. 105. (hospital adj3 (domicit* or home).ti,ab. 106. home hospital*ation.ti,ab. 107. exp Home Care Agencies/ 108. (social adj (welfare or care)).ti,ab. 110. ((district* or communit* or hom	88.	
91. Or/85-90 92. 56 and 84 and 91 93. Social Welfare/ec, ed, es, eh, ma, st, sn, td [Economics, Education, Ethics, Ethnology, Manpower, Standards, Statistics & Numerical Data, Trends] 94. Charities/ec, ed, es, ma, mt, og, st, sn, sd, td, ut [Economics, Education, Ethics, Manpower, Methods, Organization & Administration, Standards, Statistics & Numerical Data, Supply & Distribution, Trends, Utilization] 95. Home Care Services/ec, ed, es, ma, mt, og, st, sn, sd, td, ut [Economics, Education, Ethics, Manpower, Methods, Organization & Administration, Standards, Statistics & Numerical Data, Supply & Distribution, Trends, Utilization] 96. Community Health Nursing/ec, ed, es, ma, mt, og, st, sn, sd, td, ut [Economics, Education, Ethics, Manpower, Methods, Organization & Administration, Standards, Statistics & Numerical Data, Supply & Distribution, Trends, Utilization] 97. Telemedicine/ce, es, ma, mt, og, st, sn, td, ut [Economics, Ethics, Manpower, Methods, Organization & Administration, Standards, Statistics & Numerical Data, Trends, Utilization] 98. exp remote consultation/ 99. *telemedicine/ or "telepathology/ or "telerahabilitation/ 100. (telemedicine or tele medicine or telehealth or tele health or virtual hospital* or helpline* or rapid response team* or telepathology or teleradology or telerahabilitation, it, ab. 101. ((tele* or remote) adj2 consult*).ti, ab. 102. Mobile Health Units/ec, es, ma, og,	89.	(followup or follow up).ti,ab.
 56 and 84 and 91 Social Welfare/ec, ed, es, eh, ma, st, sn, td [Economics, Education, Ethics, Ethnology, Manpower, Standards, Statistics & Numerical Data, Trends] Charities/ec, ed, es, ma, mt, og, st, sn, sd, td, ut [Economics, Education, Ethics, Manpower, Methods, Organization & Administration, Standards, Statistics & Numerical Data, Supply & Distribution, Trends, Utilization] Home Care Services/ec, ed, es, ma, mt, og, st, sn, sd, td, ut [Economics, Education, Ethics, Manpower, Methods, Organization & Administration, Standards, Statistics & Numerical Data, Supply & Distribution, Trends, Utilization] Community Health Nursing/ec, ed, es, ma, mt, og, st, sn, sd, td, ut [Economics, Education, Ethics, Manpower, Methods, Organization & Administration, Standards, Statistics & Numerical Data, Supply & Distribution, Trends, Utilization] Telemedicine/ec, es, ma, mt, og, st, sn, td, ut [Economics, Ethics, Manpower, Methods, Organization & Administration, Standards, Statistics & Numerical Data, Trends, Utilization] exp remote consultation/ ttelemedicine or tele medicine or telehealth or tele health or virtual hospital* or helpline* or help line* or rapid response team* or telepathology or teleradiology or telerehabilitation.ti, ab. (tele* or remote) adj2 consult*).ti, ab. (tele* or remote) adj2 consult*).ti, ab. (mobile adj2 (health or care) adj2 unit*).ti, ab. (hospital-based home care or HBHC or hospital-based hospice care or acute hospital care).ti, ab. (hospital-based home care or HBHC or home-based or home based)).ti, ab. (hospital adj3 (domicil* or home visit* or home-based or home based)).ti, ab. (hospital adj3 (domicil* or home visit* or home-based or home based)).ti, ab. ((district* or communit* or home or visit*) adj nurs*).ti, ab. ((community adj2 (health care or healthcare or nursing or nurse*	90.	(palliativ* adj2 (care or caring)).ti,ab.
 Social Welfare/ec, ed, es, eh, ma, st, sn, td [Economics, Education, Ethics, Ethnology, Manpower, Standards, Statistics & Numerical Data, Trends] Charities/ec, ed, es, ma, mt, og, st, sn, sd, td, ut [Economics, Education, Ethics, Manpower, Methods, Organization & Administration, Standards, Statistics & Numerical Data, Supply & Distribution, Trends, Utilization] Home Care Services/ec, ed, es, ma, mt, og, st, sn, sd, td, ut [Economics, Education, Ethics, Manpower, Methods, Organization & Administration, Standards, Statistics & Numerical Data, Supply & Distribution, Trends, Utilization] Community Health Nursing/ec, ed, es, ma, mt, og, st, sn, sd, td, ut [Economics, Ethics, Manpower, Methods, Organization & Administration, Standards, Statistics & Numerical Data, Supply & Distribution, Trends, Utilization] Telemedicine/ec, es, ma, mt, og, st, sn, td, ut [Economics, Ethics, Manpower, Methods, Organization & Administration, Standards, Statistics & Numerical Data, Supply & Distribution, Trends, Utilization] telemedicine/ec, es, ma, mt, og, st, sn, td, ut [Economics, Ethics, Manpower, Methods, Organization & Administration, Standards, Statistics & Numerical Data, Trends, Utilization] telemedicine or telepathology/ or "teleradiology/ or "telerehabilitation/ (telemedicine or tele medicine or telehealth or tele health or virtual hospital* or helpline* or help line* or rapid response team* or telepathology or teleradiology or telerehabilitatio.!.ti, ab. (theospital-based home care or HBHC or hospital-based hospice care or acute hospital care), theose, Utilization] (mobile adj2 (health or care) adj2 uni*).ti, ab. (hospital adj3 (domicil* or home visit* or home-based or home based)).ti, ab. (district* or communit* or home visit* or home-based or home based)).ti, ab. ((district* or communit* or home visit* or home-based or home based)).ti, ab. ((district* or communit* or home visit* or home-based or hom	91.	Or/85-90
Manpower, Standards, Statistics & Numerical Data, Trends] 94. Charities/ec, ed, es, ma, mt, og, st, sn, sd, td, ut [Economics, Education, Ethics, Manpower, Methods, Organization & Administration, Standards, Statistics & Numerical Data, Supply & Distribution, Trends, Utilization] 95. Home Care Services/ec, ed, es, ma, mt, og, st, sn, sd, td, ut [Economics, Education, Ethics, Manpower, Methods, Organization & Administration, Standards, Statistics & Numerical Data, Supply & Distribution, Trends, Utilization] 96. Community Health Nursing/ec, ed, es, ma, mt, og, st, sn, sd, td, ut [Economics, Education, Ethics, Manpower, Methods, Organization & Administration, Standards, Statistics & Numerical Data, Supply & Distribution, Trends, Utilization] 97. Telemedicine/cc, es, ma, mt, og, st, sn, td, ut [Economics, Ethics, Manpower, Methods, Organization & Administration, Standards, Statistics & Numerical Data, Trends, Utilization] 98. exp remote consultation/ 99. *telemedicine or telepathology/ or "teleradiology/ or "telerabilitation/ 100. (telemedicine or tele medicine or telehealth or tele health or virtual hospital* or helpline* or rapid response team* or telepathology or teleradiology of teleradiology or teleradis. Supply & Distribution, Trends, Utilization]	92.	56 and 84 and 91
Manpower, Methods, Organization & Administration, Standards, Statistics & Numerical Data, Supply & Distribution, Trends, Utilization] 95. Home Care Services/ec, ed, es, ma, mt, og, st, sn, sd, td, ut [Economics, Education, Ethics, Manpower, Methods, Organization & Administration, Standards, Statistics & Numerical Data, Supply & Distribution, Trends, Utilization] 96. Community Health Nursing/ec, ed, es, ma, mt, og, st, sn, sd, td, ut [Economics, Education, Ethics, Manpower, Methods, Organization & Administration, Standards, Statistics & Numerical Data, Supply & Distribution, Trends, Utilization] 97. Telemedicine/ec, es, ma, mt, og, st, sn, td, ut [Economics, Ethics, Manpower, Methods, Organization & Administration, Standards, Statistics & Numerical Data, Trends, Utilization] 98. exp remote consultation/ 99. *telemedicine/ or *telepathology/ or *teleradiology/ or *telerehabilitation/ 100. (telemedicine or tele medicine or telehealth or tele health or virtual hospital* or helpline* or help line* or rapid response team* or telepathology or teleradiology or telerehabilitatio).tt,ab. 101. ((tele* or remote) adj2 consult*).ti,ab. 102. Mobile Health Units/ec, es, ma, og, st, sn, sd, td, ut [Economics, Ethics, Manpower, Organization & Administration, Standards, Statistics & Numerical Data, Supply & Distribution, Trends, Utilization] 103. (mobile adj2 (health or care) adj2 unit*).ti,ab. 104. (hospital adj3 (domicif* or home)).ti,ab. 105.	93.	
Ethics, Manpower, Methods, Organization & Administration, Standards, Statistics & Numerical Data, Supply & Distribution, Trends, Utilization] 96. Community Health Nursing/ec, ed, es, ma, mt, og, st, sn, sd, td, ut [Economics, Education, Ethics, Manpower, Methods, Organization & Administration, Standards, Statistics & Numerical Data, Supply & Distribution, Trends, Utilization] 97. Telemedicine/ec, es, ma, mt, og, st, sn, td, ut [Economics, Ethics, Manpower, Methods, Organization & Administration, Standards, Statistics & Numerical Data, Trends, Utilization] 98. exp remote consultation/ 99. *telemedicine/ or "telepathology/ or "teleradiology/ or "telerehabilitation/ 100. (telemedicine or tele medicine or telehealth or tele health or virtual hospital* or helpline* or help line* or rapid response team* or telepathology or teleradiology or telerehabilitatio).ti,ab. 101. ((tele* or remote) adj2 consult*).ti,ab. 102. Mobile Health Units/ec, es, ma, og, st, sn, sd, td, ut [Economics, Ethics, Manpower, Organization & Administration, Standards, Statistics & Numerical Data, Supply & Distribution, Trends, Utilization] 103. (mobile adj2 (health or care) adj2 unit*).ti,ab. 104. (hospital-based home care or HBHC or hospital-based hospice care or acute hospital care).ti,ab. 105. (hospital adj3 (domici* or home)).ti,ab. 106. home hospital*ation.ti,ab. 107. exp Home Care Agencies/ <td>94.</td> <td>Manpower, Methods, Organization & Administration, Standards, Statistics & Numerical</td>	94.	Manpower, Methods, Organization & Administration, Standards, Statistics & Numerical
Education, Ethics, Manpower, Methods, Organization & Administration, Standards, Statistics & Numerical Data, Supply & Distribution, Trends, Utilization] 97. Telemedicine/ec, es, ma, mt, og, st, sn, td, ut [Economics, Ethics, Manpower, Methods, Organization & Administration, Standards, Statistics & Numerical Data, Trends, Utilization] 98. exp remote consultation/ 99. *telemedicine/ or *telepathology/ or *teleradiology/ or *telerehabilitation/ 100. (telemedicine or tele medicine or telehealth or tele health or virtual hospital* or helpline* or napid response team* or telepathology or teleradiology or telerabilitatio).ti, ab. 101. ((tele* or remote) adj2 consult*).ti, ab. 102. Mobile Health Units/ec, es, ma, og, st, sn, sd, td, ut [Economics, Ethics, Manpower, Organization & Administration] 103. (mobile adj2 (health or care) adj2 unit*).ti, ab. 104. (hospital-based home care or HBHC or hospital-based hospice care or acute hospital care).ti, ab. 105. (hospital-adj3 (domicil* or home)).ti, ab. 106. home hospitali* ation.ti, ab. 107. exp Home Care Agencies/ 108. (social adj (welfare or care)).ti, ab. 109. (nurs* adj4 (home-visit* or home visit* or home-based or home based)).ti, ab. 110. ((district* or communit* or home or visit*) adj nurs*).ti, ab. 111. (community a	95.	Ethics, Manpower, Methods, Organization & Administration, Standards, Statistics &
Organization & Administration, Standards, Statistics & Numerical Data, Trends, Utilization] 98. exp remote consultation/ 99. *telemedicine/ or *telepathology/ or *teleradiology/ or *telerehabilitation/ 100. (telemedicine or tele medicine or telehealth or tele health or virtual hospital* or helpline* or help line* or rapid response team* or telepathology or teleradiology or telerabilitatio).ti, ab. 101. ((tele* or remote) adj2 consult*).ti, ab. 102. Mobile Health Units/ec, es, ma, og, st, sn, sd, td, ut [Economics, Ethics, Manpower, Organization & Administration, Standards, Statistics & Numerical Data, Supply & Distribution, Trends, Utilization] 103. (mobile adj2 (health or care) adj2 unit*).ti, ab. 104. (hospital-based home care or HBHC or hospital-based hospice care or acute hospital care).ti, ab. 105. (hospital adj3 (domicil* or home)).ti, ab. 106. home hospitali*ation.ti, ab. 107. exp Home Care Agencies/ 108. (social adj (welfare or care)).ti, ab. 109. (nurs* adj4 (home-visit* or home visit* or home-based or home based)).ti, ab. 110. ((district* or communit* or home or visit*) adj nurs*).ti, ab. 111. (community adj2 (health care or healthcare or nursing or nurse*)).ti, ab. 112. ((hospitali*ation* or admiss	96.	Education, Ethics, Manpower, Methods, Organization & Administration, Standards,
99. *telemedicine/ or *telepathology/ or *teleradiology/ or *telerehabilitation/ 100. (telemedicine or tele medicine or telehealth or tele health or virtual hospital* or helpline* or rapid response team* or telepathology or teleradiology or telerehabilitatio).ti,ab. 101. ((tele* or remote) adj2 consult*).ti,ab. 102. Mobile Health Units/ec, es, ma, og, st, sn, sd, td, ut [Economics, Ethics, Manpower, Organization & Administration, Standards, Statistics & Numerical Data, Supply & Distribution, Trends, Utilization] 103. (mobile adj2 (health or care) adj2 unit*).ti,ab. 104. (hospital-based home care or HBHC or hospital-based hospice care or acute hospital care).ti,ab. 105. (hospital adj3 (domicil* or home)).ti,ab. 106. home hospitali*ation.ti,ab. 107. exp Home Care Agencies/ 108. (social adj (welfare or care)).ti,ab. 109. (nurs* adj4 (home-visit* or home visit* or home-based or home based)).ti,ab. 110. ((district* or communit* or home or visit*) adj nurs*).ti,ab. 111. (community adj2 (health care or healthcare or nursing or nurse*)).ti,ab. 112. ((hospitali*ation* or admission* or readmission* or admit*) adj3 (reduc* or avoid* or prevent* or inappropiate or increase* or risk*)).ti,ab. 113. Or/93-112 114. **Continuity of Patient Care"/	97.	Organization & Administration, Standards, Statistics & Numerical Data, Trends,
 100. (telemedicine or tele medicine or telehealth or virtual hospital* or helpline* or help line* or rapid response team* or telepathology or teleradiology or telerehabilitatio).ti,ab. 101. ((tele* or remote) adj2 consult*).ti,ab. 102. Mobile Health Units/ec, es, ma, og, st, sn, sd, td, ut [Economics, Ethics, Manpower, Organization & Administration, Standards, Statistics & Numerical Data, Supply & Distribution, Trends, Utilization] 103. (mobile adj2 (health or care) adj2 unit*).ti,ab. 104. (hospital-based home care or HBHC or hospital-based hospice care or acute hospital care).ti,ab. 105. (hospital adj3 (domicil* or home)).ti,ab. 106. home hospitali*ation.ti,ab. 107. exp Home Care Agencies/ 108. (social adj (welfare or care)).ti,ab. 110. ((district* or communit* or home visit* or home-based or home based)).ti,ab. 111. (community adj2 (health care or healthcare or nursing or nurse*)).ti,ab. 112. ((hospital*ation* or admission* or readmission* or admit*) adj3 (reduc* or avoid* or prevent* or inappropiate or increase* or risk*)).ti,ab. 113. Or/93-112 114. *"Continuity of Patient Care"/ 	98.	exp remote consultation/
helpline* or help line* or rapid response team* or telepathology or teleradiology or telerehabilitatio).ti,ab.101.((tele* or remote) adj2 consult*).ti,ab.102.Mobile Health Units/ec, es, ma, og, st, sn, sd, td, ut [Economics, Ethics, Manpower, Organization & Administration, Standards, Statistics & Numerical Data, Supply & Distribution, Trends, Utilization]103.(mobile adj2 (health or care) adj2 unit*).ti,ab.104.(hospital-based home care or HBHC or hospital-based hospice care or acute hospital care).ti,ab.105.(hospital adj3 (domicil* or home)).ti,ab.106.home hospitali*ation.ti,ab.107.exp Home Care Agencies/108.(social adj (welfare or care)).ti,ab.109.(nurs* adj4 (home-visit* or home or visit* or home-based or home based)).ti,ab.110.((district* or communit* or home or visit*) adj nurs*).ti,ab.111.(community adj2 (health care or healthcare or nursing or nurse*)).ti,ab.113.Or/93-112114.*"Continuity of Patient Care"/115.*Aftercare/ or *Patient discharge/ or *Patient handoff/ or *Patient transfer/ or	99.	*telemedicine/ or *telepathology/ or *teleradiology/ or *telerehabilitation/
102. Mobile Health Units/ec, es, ma, og, st, sn, sd, td, ut [Economics, Ethics, Manpower, Organization & Administration, Standards, Statistics & Numerical Data, Supply & Distribution, Trends, Utilization] 103. (mobile adj2 (health or care) adj2 unit*).ti,ab. 104. (hospital-based home care or HBHC or hospital-based hospice care or acute hospital care).ti,ab. 105. (hospital adj3 (domicil* or home)).ti,ab. 106. home hospitali*ation.ti,ab. 107. exp Home Care Agencies/ 108. (social adj (welfare or care)).ti,ab. 109. (nurs* adj4 (home-visit* or home visit* or home-based or home based)).ti,ab. 110. ((district* or communit* or home or visit*) adj nurs*).ti,ab. 112. ((hospitali*ation* or admission* or readmission* or admit*) adj3 (reduc* or avoid* or prevent* or inappropiate or increase* or risk*)).ti,ab. 113. Or/93-112 114. *"Continuity of Patient Care"/ 115. *Aftercare/ or *Patient discharge/ or *Patient handoff/ or *Patient transfer/ or	100.	helpline* or help line* or rapid response team* or telepathology or teleradiology or
Organization & Administration, Standards, Statistics & Numerical Data, Supply & Distribution, Trends, Utilization]103.(mobile adj2 (health or care) adj2 unit*).ti,ab.104.(hospital-based home care or HBHC or hospital-based hospice care or acute hospital care).ti,ab.105.(hospital adj3 (domicil* or home)).ti,ab.106.home hospitali*ation.ti,ab.107.exp Home Care Agencies/108.(social adj (welfare or care)).ti,ab.109.(nurs* adj4 (home-visit* or home visit* or home-based or home based)).ti,ab.110.((district* or communit* or home or visit*) adj nurs*).ti,ab.111.(community adj2 (health care or healthcare or nursing or nurse*)).ti,ab.112.((hospitali*ation* or admission* or readmission* or admit*) adj3 (reduc* or avoid* or prevent* or inappropiate or increase* or risk*)).ti,ab.113.Or/93-112114.*"Continuity of Patient Care"/115.*Aftercare/ or *Patient discharge/ or *Patient handoff/ or *Patient transfer/ or	101.	((tele* or remote) adj2 consult*).ti,ab.
104.(hospital-based home care or HBHC or hospital-based hospice care or acute hospital care).ti,ab.105.(hospital adj3 (domicil* or home)).ti,ab.106.home hospitali*ation.ti,ab.107.exp Home Care Agencies/108.(social adj (welfare or care)).ti,ab.109.(nurs* adj4 (home-visit* or home visit* or home-based or home based)).ti,ab.110.((district* or communit* or home or visit*) adj nurs*).ti,ab.111.(community adj2 (health care or healthcare or nursing or nurse*)).ti,ab.112.((hospitali*ation* or admission* or readmission* or admit*) adj3 (reduc* or avoid* or prevent* or inappropiate or increase* or risk*)).ti,ab.113.Or/93-112114.*"Continuity of Patient Care"/115.*Aftercare/ or *Patient discharge/ or *Patient handoff/ or *Patient transfer/ or	102.	Organization & Administration, Standards, Statistics & Numerical Data, Supply &
care).ti,ab.105.(hospital adj3 (domicil* or home)).ti,ab.106.home hospitali*ation.ti,ab.107.exp Home Care Agencies/108.(social adj (welfare or care)).ti,ab.109.(nurs* adj4 (home-visit* or home visit* or home-based or home based)).ti,ab.110.((district* or communit* or home or visit*) adj nurs*).ti,ab.111.(community adj2 (health care or healthcare or nursing or nurse*)).ti,ab.112.((hospitali*ation* or admission* or readmission* or admit*) adj3 (reduc* or avoid* or prevent* or inappropiate or increase* or risk*)).ti,ab.113.Or/93-112114.*"Continuity of Patient Care"/115.*Aftercare/ or *Patient discharge/ or *Patient handoff/ or *Patient transfer/ or	103.	(mobile adj2 (health or care) adj2 unit*).ti,ab.
106.home hospitali*ation.ti,ab.107.exp Home Care Agencies/108.(social adj (welfare or care)).ti,ab.109.(nurs* adj4 (home-visit* or home visit* or home-based or home based)).ti,ab.110.((district* or communit* or home or visit*) adj nurs*).ti,ab.111.(community adj2 (health care or healthcare or nursing or nurse*)).ti,ab.112.((hospitali*ation* or admission* or readmission* or admit*) adj3 (reduc* or avoid* or prevent* or inappropiate or increase* or risk*)).ti,ab.113.Or/93-112114.*"Continuity of Patient Care"/115.*Aftercare/ or *Patient discharge/ or *Patient handoff/ or *Patient transfer/ or	104.	
107. exp Home Care Agencies/ 108. (social adj (welfare or care)).ti,ab. 109. (nurs* adj4 (home-visit* or home visit* or home-based or home based)).ti,ab. 110. ((district* or communit* or home or visit*) adj nurs*).ti,ab. 111. (community adj2 (health care or healthcare or nursing or nurse*)).ti,ab. 112. ((hospitali*ation* or admission* or readmission* or admit*) adj3 (reduc* or avoid* or prevent* or inappropiate or increase* or risk*)).ti,ab. 113. Or/93-112 114. *"Continuity of Patient Care"/ 115. *Aftercare/ or *Patient discharge/ or *Patient handoff/ or *Patient transfer/ or	105.	(hospital adj3 (domicil* or home)).ti,ab.
108.(social adj (welfare or care)).ti,ab.109.(nurs* adj4 (home-visit* or home visit* or home-based or home based)).ti,ab.110.((district* or communit* or home or visit*) adj nurs*).ti,ab.111.(community adj2 (health care or healthcare or nursing or nurse*)).ti,ab.112.((hospitali*ation* or admission* or readmission* or admit*) adj3 (reduc* or avoid* or prevent* or inappropiate or increase* or risk*)).ti,ab.113.Or/93-112114.*"Continuity of Patient Care"/115.*Aftercare/ or *Patient discharge/ or *Patient handoff/ or *Patient transfer/ or	106.	home hospitali*ation.ti,ab.
109. (nurs* adj4 (home-visit* or home visit* or home-based or home based)).ti,ab. 110. ((district* or communit* or home or visit*) adj nurs*).ti,ab. 111. (community adj2 (health care or healthcare or nursing or nurse*)).ti,ab. 112. ((hospitali*ation* or admission* or readmission* or admit*) adj3 (reduc* or avoid* or prevent* or inappropiate or increase* or risk*)).ti,ab. 113. Or/93-112 114. *"Continuity of Patient Care"/ 115. *Aftercare/ or *Patient discharge/ or *Patient handoff/ or *Patient transfer/ or	107.	exp Home Care Agencies/
 110. ((district* or communit* or home or visit*) adj nurs*).ti,ab. 111. (community adj2 (health care or healthcare or nursing or nurse*)).ti,ab. 112. ((hospitali*ation* or admission* or readmission* or admit*) adj3 (reduc* or avoid* or prevent* or inappropiate or increase* or risk*)).ti,ab. 113. Or/93-112 114. *"Continuity of Patient Care"/ 115. *Aftercare/ or *Patient discharge/ or *Patient handoff/ or *Patient transfer/ or 	108.	(social adj (welfare or care)).ti,ab.
111. (community adj2 (health care or healthcare or nursing or nurse*)).ti,ab. 112. ((hospitali*ation* or admission* or readmission* or admit*) adj3 (reduc* or avoid* or prevent* or inappropiate or increase* or risk*)).ti,ab. 113. Or/93-112 114. *"Continuity of Patient Care"/ 115. *Aftercare/ or *Patient discharge/ or *Patient handoff/ or *Patient transfer/ or	109.	(nurs* adj4 (home-visit* or home visit* or home-based or home based)).ti,ab.
112. ((hospitali*ation* or admission* or readmission* or admit*) adj3 (reduc* or avoid* or prevent* or inappropiate or increase* or risk*)).ti,ab. 113. Or/93-112 114. *"Continuity of Patient Care"/ 115. *Aftercare/ or *Patient discharge/ or *Patient handoff/ or *Patient transfer/ or	110.	((district* or communit* or home or visit*) adj nurs*).ti,ab.
prevent* or inappropiate or increase* or risk*)).ti,ab. 113. Or/93-112 114. *"Continuity of Patient Care"/ 115. *Aftercare/ or *Patient discharge/ or *Patient handoff/ or *Patient transfer/ or	111.	(community adj2 (health care or healthcare or nursing or nurse*)).ti,ab.
 114. *"Continuity of Patient Care"/ 115. *Aftercare/ or *Patient discharge/ or *Patient handoff/ or *Patient transfer/ or 	112.	
115. *Aftercare/ or *Patient discharge/ or *Patient handoff/ or *Patient transfer/ or	113.	
	114.	*"Continuity of Patient Care"/
	115.	

116.	Patient Discharge Summaries/
117.	((patient* or person* or people or nursing* or clinic*) adj (discharg* or handover* or hand* over* or handoff* or hand off* or signout* or sign* out* or signover* or sign* over*)).ti,ab.
118.	((care or caring or serv*) adj2 (continu* or change* or transition* or transfer*)).ti,ab.
119.	(discharg* adj2 (facilitat* or rapid* or pathway* or path way* or plan* or program*)).ti,ab.
120.	Or/114-119
121.	(advance* adj2 (plan* or decision* or directive*)).ti,ab.
122.	living will*.ti,ab.
123.	Or/121-122
124.	*Caregiver/
125.	*Spouse/
126.	*Family/
127.	(spouse* or wife or wives or husband* or carer* or caregiver* or care giver* or significant other* or friend* or partner* or family or families or individual* or sibling* or brother* or sister* or relative or relatives or mothers* or daughters* or father* or son or sons or uncle* or aunt* or grand mother* or grandmother* or grandfather* or grand father* or aunt* or uncle* or cousin* or niece* or nephew*).ti,ab.
128.	Or/124-127
129.	((replacement or break* or holiday* or respite) adj3 (care* or service*)).ti,ab.
130.	((communit* or support* or psychosocial* or psycholog*) adj3 (service* or group* or system*)).ti,ab.
131.	((group* or support* or psychosocial* or psycholog*) adj3 (selfhelp or self help or therap*)).ti,ab.
132.	((psychosocial* or psycholog*) adj2 support*).ti,ab.
133.	*Self-Help/
134.	*Social support/
135.	*Counseling/
136.	(counseling or counselling*).ti,ab.
137.	(buddy* or buddies).ti,ab.
138.	((health* or medical*) adj2 check*).ti,ab.
139.	((spouse* or wife or wives or husband* or carer* or caregiver* or care giver* or significant other* or friend* or partner* or family or families or individual* or sibling* or brother* or sister* or relative or relatives or mothers* or daughters* or father* or son or sons or uncle* or aunt* or grand mother* or grandmother* or grandfather* or grand father* or aunt* or uncle* or cousin* or niece* or nephew*) adj3 (education or educate or educating or information or literature or leaflet* or booklet* or pamphlet* or website* or knowledge)).ti,ab.
140.	Or/129-139
141.	56 and 128 and 140
142.	56 and (60 or 84 or 113 or 120 or 123)
143.	73 or 92 or 141 or 142

Embase (Ovid) search terms

1

1.	*Palliative therapy/
2.	*Terminal care/
3.	*Hospice care/
4.	palliat*.ti,ab.
5.	((terminal* or long term or longterm) adj2 (care* or caring)).ti,ab.

6.	*Nursing home/
7.	((care or nursing) adj2 (home or homes)).ti,ab.
8.	*Respite Care/
9.	((respite or day) adj2 (care or caring)).ti,ab.
10.	*Hospice/
11.	hospice*.ti,ab.
12.	*Patient care planning/
13.	(advance* adj2 (plan* or decision* or directive*)).ti,ab.
14.	living will*.ti,ab.
15.	*Patient care/
16.	((advance* or patient*) adj3 (care or caring) adj3 (continu* or plan*)).ti,ab.
17.	*Attitude to Death/
18.	(attitude* adj3 (death* or dying*)).ti,ab.
19.	*Doctor patient relation/
20.	*Long term care/
21.	*Health care delivery/
22.	or/1-21
23.	*Terminally ill patient/
24.	((terminal* or long term or longterm) adj2 ill*).ti,ab.
25.	((dying or terminal) adj (phase* or stage*)).ti,ab.
26.	life limit*.ti,ab.
27.	*Attitude to Death/
28.	(attitude* adj3 (death* or dying*)).ti,ab.
29.	(end adj2 life).ti,ab.
30.	EOLC.ti,ab.
31.	((last or final) adj2 (year or month*) adj2 life).ti,ab.
32.	((dying or death) adj2 (patient* or person* or people)).ti,ab.
33.	or/23-32
34.	22 and 33
35.	letter.pt. or letter/
36.	note.pt.
37.	editorial.pt.
38.	case report/ or case study/
39.	(letter or comment*).ti.
40.	or/35-39
41.	randomized controlled trial/ or random*.ti,ab.
42.	40 not 41
43.	animal/ not human/
44.	nonhuman/
45.	exp Animal Experiment/
46.	exp Experimental Animal/
47.	animal model/
48.	exp Rodent/
49.	(rat or rats or mouse or mice).ti.
50.	or/42-49

End of Life Care for adults service delivery: DRAFT FOR CONSULTATION Early versus late referral to (or provision of) palliative care services

	-
51.	34 not 50
52.	(exp child/ or exp pediatrics/ or exp infant/) not (exp adolescent/ or exp adult/ or exp middle age/ or exp aged/)
53.	51 not 52
54.	limit 53 to English language
55.	exp patient referral/
56.	(referral* or referred or referring or refer or refers or consult*).ti,ab.
57.	(recommend* or direct*).ti,ab.
58.	or/55-57
59.	54 and 58
60.	(commission* adj2 (support* or service* or model*)).ti,ab.
61.	((service* or program* or co-ordinat* or co ordinat* or coordinat*) adj2 (model* or deliver* or strateg* or support* or access* or method* or system* or policies or policy or availab*)).ti,ab.
62.	*Clinical Pathway/
63.	((critical or clinic* or service* or care) adj2 path*).ti,ab.
64.	*Care Bundle/
65.	(care adj2 (bundle* or service* or package* or standard*)).ti,ab.
66.	or/60-65
67.	(assess* or criteria* or predict* or recogni* or identif* or refer*).ti,ab.
68.	54 and 66 and 67
69.	gold standard*.ti,ab.
70.	54 and 69
71.	(amber adj2 bundle).ti,ab.
72.	68 or 70 or 71
73.	interdisciplinary communication/
74.	patient care team*.ti,ab.
75.	(((interdisciplin* or inter-disciplin* or interprofession* or inter-profession* or multidisciplin* or multi-disciplin* or multi-profession* or multiprofession* or transprofession* or trans-profession*) adj2 (team* or staff* or meeting* or manag* or appointment* or system* or program* or practic* or advic* or advis* or caring or intervention* or ward* or round* or panel* or forum* or fora or communicat* or collaborat* or relat*)) or MDT or IDT).ti,ab.
76.	(((integrat* or network*) adj2 (team* or staff* or meeting* or manag* or appointment* or system* or program* or practic* or advic* or advis* or caring or intervention* or ward* or round* or panel* or forum* or fora or communicat* or collaborat* or relat*)) or MDT or IDT).ti,ab.
77.	(key adj2 work*).ti,ab.
78.	((healthcare or care) adj2 (lead or leader or leads or facilitat*)).ti,ab.
79.	((healthcare or care) adj1 profession*).ti,ab.
80.	*Case Management/
81.	(case adj2 manage*).ti,ab.
82.	(co-ordinator* or coordinator* or coordinate* or co-ordinate*).ti,ab.
83.	Or/73-82
84.	interdisciplinary communication/
85.	(communicat* or discuss* or speak* or talk* or convers* or contact).ti,ab.
86.	((handover or hand over or share or shared or sharing or transfer*) adj3 information*).ti,ab.

87.	(followup or follow up).ti,ab.
88.	(palliativ* adj2 (care or caring)).ti,ab.
89.	Or/84-88
90.	54 and 83 and 89
91.	*social welfare/
92.	*community health nursing/ or *community care/
92. 93.	*senior center/
93. 94.	*telemedicine/ or *telehealth/
94. 95.	*teleconsultation/
96.	(telehealth or tele health or virtual hospital* or helpline* or help line* or rapid response team* or mobile health unit*).ti,ab.
97.	*home care/ or *home health agency/ or *home monitoring/ or *home oxygen therapy/ or *home physiotherapy/ or *home rehabilitation/ or *home respiratory care/ or *respite care/ or *visiting nursing service/
98.	*health care personnel/ or *health auxiliary/ or *nursing home personnel/
99.	(telemedicine or tele medicine or telehealth or tele health or virtual hospital* or helpline* or help line* or rapid response team* or telepathology or teleradiology or teleradiology or teleradiology.telerehabilitatio).ti,ab.
100.	((tele* or remote) adj2 consult*).ti,ab.
101.	(mobile adj2 (health or care) adj2 unit*).ti,ab.
102.	(hospital-based home care or HBHC or hospital-based hospice care or acute hospital care).ti,ab.
103.	(hospital adj3 (domicil* or home)).ti,ab.
104.	home hospitali*ation.ti,ab.
105.	(social adj (welfare or care)).ti,ab.
106.	(nurs* adj4 (home-visit* or home visit* or home-based or home based)).ti,ab.
107.	((district* or communit* or home or visit*) adj nurs*).ti,ab.
108.	(community adj2 (health care or healthcare or nursing or nurse*)).ti,ab.
109.	((hospitali*ation* or admission* or readmission* or admit*) adj3 (reduc* or avoid* or prevent* or inappropiate or increase* or risk*)).ti,ab.
110.	Or/91-109
111.	*patient care/ or *case management/ or *patient care planning/ or *rapid response team/
112.	*aftercare/
113.	*hospital discharge/
114.	*clinical handover/
115.	*transitional care/
116.	*patient care planning/
117.	*medical record/
118.	((patient* or person* or people or nursing* or clinic*) adj (discharg* or handover* or hand* over* or handoff* or hand off* or signout* or sign* out* or signover* or sign* over*)).ti,ab.
119.	((care or caring or serv*) adj2 (continu* or change* or transition* or transfer*)).ti,ab.
120.	(discharg* adj2 (facilitat* or rapid* or pathway* or path way* or plan* or program*)).ti,ab.
121.	Or/111-120
122.	(advance* adj2 (plan* or decision* or directive*)).ti,ab.
123.	living will*.ti,ab.

124.	Or/122-123
125.	*Caregiver/
126.	*Spouse/
127.	*Family/
128.	(spouse* or wife or wives or husband* or carer* or caregiver* or care giver* or significant other* or friend* or partner* or family or families or individual* or sibling* or brother* or sister* or relative or relatives or mothers* or daughters* or father* or son or sons or uncle* or aunt* or grand mother* or grandmother* or grandfather* or grand father* or aunt* or uncle* or cousin* or niece* or nephew*).ti,ab.
129.	Or/125-128
130.	((replacement or break* or holiday* or respite) adj3 (care* or service*)).ti,ab.
131.	((communit* or support* or psychosocial* or psycholog*) adj3 (service* or group* or system*)).ti,ab.
132.	((group* or support* or psychosocial* or psycholog*) adj3 (selfhelp or self help or therap*)).ti,ab.
133.	((psychosocial* or psycholog*) adj2 support*).ti,ab.
134.	*Self-Help/
135.	*Social support/
136.	*Counseling/
137.	(counseling or counselling*).ti,ab.
138.	(buddy* or buddies).ti,ab.
139.	((health* or medical*) adj2 check*).ti,ab.
140.	((spouse* or wife or wives or husband* or carer* or caregiver* or care giver* or significant other* or friend* or partner* or family or families or individual* or sibling* or brother* or sister* or relative or relatives or mothers* or daughters* or father* or son or sons or uncle* or aunt* or grand mother* or grandmother* or grandfather* or grand father* or aunt* or uncle* or cousin* or niece* or nephew*) adj3 (education or educate or educating or information or literature or leaflet* or booklet* or pamphlet* or website* or knowledge)).ti,ab.
141.	or/130-140
142.	54 and 129 and 141
143.	54 and (83 or 110 or 121 or 124)
144.	59 or 72 or 90 or 142 or 143

Cochrane Library (Wiley) search terms

#1.	MeSH descriptor: [Palliative Care] this term only
#2.	MeSH descriptor: [Terminal Care] this term only
#3.	MeSH descriptor: [Hospice Care] this term only
#4.	palliat*:ti,ab
#5.	((terminal* or long term or longterm) near/2 (care* or caring)):ti,ab
#6.	MeSH descriptor: [Nursing Homes] explode all trees
#7.	((care or nursing) near/2 (home or homes)):ti,ab
#8.	MeSH descriptor: [Respite Care] this term only
#9.	((respite or day) near/2 (care or caring)):ti,ab
#10.	MeSH descriptor: [Hospices] this term only
#11.	hospice*:ti,ab
#12.	MeSH descriptor: [Advance Care Planning] explode all trees
#13.	(advance* near/2 (plan* or decision* or directive*)):ti,ab
#14.	living will*:ti,ab

#15.	MeSH descriptor: [Patient Care Planning] this term only
#16.	MeSH descriptor: [Continuity of Patient Care] this term only
#17.	((advance* or patient*) near/3 (care or caring) near/3 (continu* or plan*)):ti,ab
#18.	MeSH descriptor: [Physician-Patient Relations] this term only
#19.	MeSH descriptor: [Long-Term Care] this term only
#20.	MeSH descriptor: [Delivery of Health Care] this term only
#21.	((dying or death) near/2 (care or caring)):ti,ab
#22.	(or #1-#21)
#23.	MeSH descriptor: [Terminally III] explode all trees
#24.	((terminal* or long term or longterm) near/2 ill*):ti,ab
#25.	((dying or terminal) near (phase* or stage*)):ti,ab
#26.	life limit*:ti,ab
#27.	MeSH descriptor: [Attitude to Death] this term only
#28.	(attitude* near/3 (death* or dying*)):ti,ab
#29.	(end near/2 life):ti,ab
#30.	EOLC:ti,ab
#31.	((last or final) near/2 (year or month*) near/2 life):ti,ab
#32.	((dying or death) near/2 (patient* or person* or people)):ti,ab
#33.	(or #24-#32)
#34.	#22 and #33
#35.	MeSH descriptor: [Referral and Consultation] explode all trees
#36.	(referral* or referred or referring or refer or refers or consult*):ti,ab
#37.	(recommend* or direct*):ti,ab
#38.	(or #34-#36)
#39.	#34 and #38
#40.	(commission* near/2 (support* or service* or model*)):ti,ab
#41.	((service* or program* or co-ordinat* or co ordinat* or coordinat*) near/2 (model* or deliver* or strateg* or support* or access* or method* or system* or policies or policy or availab*)):ti,ab
#42.	MeSH descriptor: [Critical Pathways] explode all trees
#43.	((critical or clinic* or service* or care) near/2 path*):ti,ab
#44.	MeSH descriptor: [Patient Care Bundles] explode all trees
#45.	(care near/2 (bundle* or service* or package* or standard*)):ti,ab
#46.	(or #40-#45)
#47.	(assess* or criteria* or predict* or recogni* or identif* or refer*):ti,ab
#48.	#34 and #46 and #47
#49.	gold standard*:ti,ab
#50.	#34 and #49
#51.	(amber near/2 bundle):ti,ab
#52.	#48 or #50 or #51
#53.	MeSH descriptor: [Patient Care Team] explode all trees
#54.	MeSH descriptor: [Interdisciplinary Communication] explode all trees
#55.	(((interdisciplin* or inter-disciplin* or interprofession* or inter-profession* or multidisciplin* or multi-disciplin* or multi-profession* or multiprofession* or transprofession* or trans-profession*) near/2 (team* or staff* or meeting* or manag* or appointment* or system* or program* or practic* or advic* or advis* or caring or intervention* or ward* or round* or panel* or forum* or fora or communicat* or

	collaborat* or relat*)) or MDT or IDT):ti,ab
#56.	 ((integrat* or network*) near/2 (team* or staff* or meeting* or manag* or appointment* or system* or program* or practic* or advic* or advis* or caring or intervention* or ward* or round* or panel* or forum* or fora or communicat* or collaborat* or relat*)):ti,ab
#57.	(key near/2 work*):ti,ab
#58.	((healthcare or care) near/2 (lead or leader or leads or facilitat*)):ti,ab
#59.	((healthcare or care) near/1 profession*):ti,ab
#60.	MeSH descriptor: [Case Management] this term only
#61.	(case near/2 manage*):ti,ab
#62.	(co-ordinator* or coordinator* or coordinate* or co-ordinate*):ti,ab
#63.	(or #53-#62)
#64.	MeSH descriptor: [Interdisciplinary Communication] explode all trees
#65.	MeSH descriptor: [Communication Barriers] explode all trees
#66.	(communicat* or discuss* or speak* or talk* or convers* or contact):ti,ab
#67.	((handover or hand over or share or shared or sharing or transfer*) near/3 information*):ti,ab
#68.	(followup or follow up):ti,ab
#69.	(palliativ* near/2 (care or caring)):ti,ab
#70.	(or #64-#69)
#71.	34 and 63 and 69
#72.	MeSH descriptor: [Social Welfare] explode all trees
#73.	MeSH descriptor: [Charities] explode all trees
#74.	MeSH descriptor: [Adult Day Care Centers] explode all trees
#75.	MeSH descriptor: [Community Health Nursing] explode all trees
#76.	MeSH descriptor: [Home Care Services] explode all trees
#77.	MeSH descriptor: [Senior Centers] explode all trees
#78.	MeSH descriptor: [Telemedicine] this term only
#79.	MeSH descriptor: [Remote Consultation] explode all trees
#80.	(telehealth or tele health or virtual hospital* or helpline* or help line* or rapid response team*):ti,ab
#81.	MeSH descriptor: [Mobile Health Units] explode all trees
#82.	((community based or community dwelling home or rural) near/3 (care or health care or healthcare)):ti,ab
#83.	(hospital-based home care or HBHC or hospital-based hospice care or acute hospital care):ti,ab
#84.	((hospitali*ation* or admission* or readmission* or admit*) near/3 (reduc* or avoid* or prevent* or inappropiate or increase* or risk*)):ti,ab
#85.	(home based versus hospital based):ti,ab
#86.	(hospital near/3 (domicil* or home)):ti,ab
#87.	(home hospitali*ation):ti,ab
#88.	MeSH descriptor: [Home Care Services, Hospital-Based] explode all trees
#89.	MeSH descriptor: [Home Health Nursing] explode all trees
#90.	MeSH descriptor: [Homemaker Services] explode all trees
#91.	MeSH descriptor: [Home Care Agencies] explode all trees
#92.	MeSH descriptor: [Home Health Aides] explode all trees
#93.	(social care):ti,ab
#94.	MeSH descriptor: [Nurses, Community Health] explode all trees

#95.	(nurs* near/4 (home-visit* or home visit* or home-based or home based)):ti,ab		
#96.	((district* or communit* or home or visit*) near nurs*):ti,ab		
#97.	(Or #72-#96)		
#98.	MeSH descriptor: [Continuity of Patient Care] this term only		
#99.	MeSH descriptor: [Aftercare] this term only		
#100.	MeSH descriptor: [Patient Discharge] this term only		
#101.	MeSH descriptor: [Patient Handoff] this term only		
#102.	MeSH descriptor: [Patient Transfer] this term only		
#103.	MeSH descriptor: [Transitional Care] this term only		
#104.	MeSH descriptor: [Patient Discharge Summaries] this term only		
#105.	((patient* or person* or people or nursing* or clinic*) near (discharg* or handover* or hand* over* or handoff* or hand off* or signout* or sign* out* or signover* or sign* over*)):ti,ab		
#106.	((care or caring or serv*) near/2 (continu* or change* or transition* or transfer*)):ti,ab		
#107.	(discharg* near/2 (facilitat* or rapid* or pathway* or path way* or plan* or program*)):ti,ab		
#108.	(or #98-#107)		
#109.	MeSH descriptor: [Advance Care Planning] explode all trees		
#110.	(advance* near/2 (plan* or decision* or directive*)):ti,ab		
#111.	living will*:ti,ab		
#112.	(or #109-#111)		
#113.	MeSH descriptor: [Caregivers] this term only		
#114.	MeSH descriptor: [Spouses] this term only		
#115.	MeSH descriptor: [Family] this term only		
#116.	(spouse* or wife or wives or husband* or carer* or caregiver* or care giver* or significant other* or friend* or partner* or family or families or individual* or sibling* or brother* or sister* or relative or relatives or mothers* or daughters* or father* or son or sons or uncle* or aunt* or grand mother* or grandmother* or grandfather* or grand father* or aunt* or uncle* or cousin* or niece* or nephew*):ti,ab		
#117.	(or #113-#116)		
#118.	((replacement or break* or holiday* or respite) near/3 (care* or service*)):ti,ab		
#119.	((communit* or support* or psychosocial* or psycholog*) near/3 (service* or group* or system*)):ti,ab		
#120.	((group* or support* or psychosocial* or psycholog*) near/3 (selfhelp or self help or therap*)):ti,ab		
#121.	((psychosocial* or psycholog*) near/2 support*):ti,ab		
#122.	MeSH descriptor: [Self-Help Groups] this term only		
#123.	MeSH descriptor: [Social Support] explode all trees		
#124.	MeSH descriptor: [Counseling] this term only		
#125.	(counseling or counselling*):ti,ab		
#126.	(buddy* or buddies):ti,ab		
#127.	(health or medical*) near/3 check*:ti,ab		
#128.			

End of Life Care for adults service delivery: DRAFT FOR CONSULTATION Early versus late referral to (or provision of) palliative care services

#129.	(or #118-#128)	
#130.	#34 and #117 and #129	
#131.	#34 and (#63 or #97 or #108 or #112)	
#132.	#39 or #52 or #71 or #130 or #131	

CINAHL (EBSCO) search terms

1

C1			
S1.	MH Palliative care		
S2.	MH Terminal care		
S3.	MH Hospice care		
S4.	TI palliat* OR AB palliat*		
S5.	MW Terminally ill		
S6.	TI (terminal* or long term or longterm) AND TI (care* or caring)		
S7.	AB (terminal* or long term or longterm) AND AB (care* or caring)		
S8.	TI (dying or terminal) AND TI (phase* or stage*)		
S9.	AB (dying or terminal) AND AB (phase* or stage*)		
S10.	TI life limit* OR AB life limit*		
S11.	MH Nursing homes		
S12.	TI (care or nursing) AND TI (home or homes)		
S13.	AB (care or nursing) AND AB (home or homes)		
S14.	MH Respite care		
S15.	TI (respite or day) AND TI (care or caring)		
S16.	AB (respite or day) AND AB (care or caring)		
S17.	MH Hospices		
S18.	TI Hospice* OR AB Hospice*		
S19.	(MH "Patient Care Plans")		
S20.	(MH "Continuity of Patient Care")		
S21.	TI (advance* or patient*) AND TI (care or caring) AND TI (continu* or plan*)		
S22.	AB (advance* or patient*) AND AB (care or caring) AND AB (continu* or plan*)		
S23.	MH Attitude to Death		
S24.	TI attitude* AND TI (death* or dying)		
S25.	AB attitude* AND AB (death* or dying)		
S26.	MH Physician-Patient Relations		
S27.	(MH "Long Term Care")		
S28.	(MH "Health Care Delivery")		
S29.	TI end AND TI life OR AB end AND AB life		
S30.	TI EOLC OR AB EOLC		
S31.	TI (last or final) AND TI (year or month) AND TI life		
S32.	AB (last or final) AND AB (year or month) AND AB life		
S33.	TI (dying or death) AND TI (patient* or person* or people)		
S34.	AB (dying or death) AND AB (patient* or person* or people)		
S35.	TI (terminal* or long term or longterm) AND TI (ill*)		
S36.	AB (terminal* or long term or longterm) AND AB (ill*)		
S37.	TI (dying or death) AND TI (care or caring)		
S38.	AB (dying or death) AND AB (care or caring)		
S39.	S1 OR S2 OR S3 OR S4 OR S6 OR S7 OR S11 OR S12 OR S13 OR S14 OR S15 OR S16 OR S17 OR S18 OR S19 OR S20 OR S21 OR S22 OR S26 OR S27 OR S28 OR		

	S37 OR S38		
S40.	S5 OR S8 OR S9 OR S10 OR S23 OR S24 OR S25 OR S29 OR S30 OR S31 OR S32 OR S33 OR S34 OR S35 OR S36		
S41.	S39 AND S40		
S42.	(MH "Referral and Consultation+")		
S43.	TI (referral* or referred or referring or refer or refers or consult*) OR AB (referral* or referred or referring or refer or refers or consult*)		
S44.	TI (recommend* or direct*) OR AB (recommend* or direct*)		
S45.	S42 OR S43 OR S44		
S46.	S41 AND S45		
S47.	TI commission* AND TI ((support* or service* or model*))		
S48.	AB commission* AND AB ((support* or service* or model*))		
S49.	TI (service* or program* or co-ordinat* or co ordinat* or coordinat*) AND TI (model* or deliver* or strateg* or support* or access* or method* or system* or policies or policy or availab*)		
S50.	AB (service* or program* or co-ordinat* or co ordinat* or coordinat*) AND AB (model* or deliver* or strateg* or support* or access* or method* or system* or policies or policy or availab*)		
S51.	TI (critical or clinic* or service* or care) AND TI path*		
S52.	AB (critical or clinic* or service* or care) AND AB path*		
S53.	TI care AND TI (bundle* or service* or package* or standard*)		
S54.	AB care AND AB (bundle* or service* or package* or standard*)		
S55.	S47 OR S48 OR 49 OR S50 OR S51 OR S52 OR S53 OR S54		
S56.	TI (assess* or criteria* or predict* or recogni* or identif* or refer*) OR AB (assess* or criteria* or predict* or recogni* or identif* or refer*)		
S57.	S41 AND S55 AND S56		
S58.	TI gold standard* OR AB gold standard*		
S59.	S41 AND S58		
S60.	TI amber AND TI bundle		
S61.	AB amber AND AB bundle		
S62.	S60 OR S61		
S63.	S57 OR S59 OR 62		
S64.	(MH "Multidisciplinary Care Team+")		
S65.	MDT OR IDT		
S66.	((interdisciplin* or inter-disciplin* or interprofession* or inter-profession* or multidisciplin* or multi-disciplin* or multi-profession* or multiprofession* or transprofession* or trans-profession*) n2 (team* or staff* or meeting* or manag* or appointment* or system* or program* or practic* or advic* or advis* or caring or intervention* or ward* or round* or panel* or forum* or fora or communicat* or collaborat* or relat*))		
S67.	((integrat* or network*) n2 (team* or staff* or meeting* or manag* or appointment* or system* or program* or practic* or advic* or advis* or caring or intervention* or ward* or round* or panel* or forum* or fora or communicat* or collaborat* or relat*))		
S68.	TI (key n2 work*) OR AB (key n2 work*)		
S69.	TI (((healthcare or care) n2 (lead or leader or leads or facilitat*))) OR AB (((healthcare or care) n2 (lead or leader or leads or facilitat*)))		
S70.	TI (((healthcare or care) n1 profession*)) OR AB (((healthcare or care) n1 profession*))		
S71.	MH Case Management		
S72.	TI (case n2 manage*) OR AB (case n2 manage*)		

S73.	TI ((co-ordinator* or coordinator* or coordinate* or co-ordinate*)*)) OR AB ((co- ordinator* or coordinator* or coordinate* or co-ordinate*))	
S74.	S64 OR S65 OR S66 OR S67 OR S68 OR S69 OR S70 OR S71 OR S72 OR S73	
S75.	MeSH descriptor: [Interdisciplinary Communication] explode all trees	
S76.	MeSH descriptor: [Communication Barriers] explode all trees	
S77.	(communicat* or discuss* or speak* or talk* or convers* or contact):ti,ab	
S78.	((handover or hand over or share or shared or sharing or transfer*) near/3 information*):ti,ab	
S79.	(followup or follow up):ti,ab	
S80.	(palliativ* near/2 (care or caring)):ti,ab	
S81.	S75 OR S76 OR S77 OR S78 OR S79 OR S80	
S82.	S41 AND S74 AND S81	
S83.	(MM "Social Welfare")	
S84.	(MH "Charities")	
S85.	(MM "Adult Day Center (Saba CCC)") OR (MM "Housing for the Elderly") OR (MM "Older Adult Care (Saba CCC)")	
S86.	(MH "Community Health Nursing+") OR (MM "Community Health Centers")	
S87.	(MH "Home Health Care+") OR (MM "Home Health Aides") OR (MM "Home Health Care Information Systems") OR (MM "Home Health Aide Service (Saba CCC)")	
S88.	(MM "Housing for the Elderly") OR (MM "Rural Health Centers") OR (MM "Community Health Centers")	
S89.	(MH "Telemedicine+") OR (MH "Telehealth+")	
S90.	(MM "Remote Consultation") OR (MM "Telephone Consultation (Iowa NIC)") OR (MM "Services for Australian Rural and Remote Allied Health")	
S91.	telehealth or tele health or virtual hospital* or helpline* or help line* or rapid response team* or senior center*	
S92.	(MM "Rural Health Personnel") OR (MM "Mobile Health Units")	
S93.	remote consultation	
S94.	((community based or community dwelling home or rural) n3 (care or health care or healthcare))	
S95.	hospital-based home care or HBHC or hospital-based hospice care or acute hospital care	
S96.	((hospitali?ation* or admission* or readmission* or admit*) n3 (reduc* or avoid* or prevent* or inappropriate or increase* or risk*))	
S97.	home based versus hospital based	
S98.	(hospital n3 (domicil* or home))	
S99.	home hospitali?ation	
S100.	home care service*	
S101.	(MM "Home Health Agencies") OR (MM "Nursing Home Personnel")	
S102.	(MM "Homemaker Services") OR (MM "Health Services for the Aged")	
S103.	(MH "Home Health Care+") OR (MM "Home Care Equipment and Supplies") OR (MH "Nursing Homes") OR (MM "National Association for Home Care & Hospice") OR (MM "Nursing Home Patients")	
S104.	social care	
S105.	(MM "Hospitals, Community")	
S106.	(MM "Home Nursing") OR (MM "Home Nursing, Professional")	
S107.	(nurs* n4 (home-visit* or home visit* or home-based or home based))	
S108.	((district* or communit* or home or visit*) n nurs*)	
S109.	S83 OR S84 OR S85 OR S86 OR S87 OR S88 OR S89 OR S90 OR S91 OR S92 OR	

S93 OR S94 OR S95 OR S96 OR S97 OR S98 OR S99 OR S100 OR S101 OR S102 OR S103 OR S104 OR S105 OR S106 OR S107 OR S108	
MH Continuity of Patient Care OR MH Aftercare OR MH Patient discharge OR MH Patient handoff OR MH Patient transfer OR MH Transitional care	
(MM "Discharge Planning") OR (MM "Patient Discharge Summaries")	
TI (((patient* or person* or people or nursing* or clinic*)) AND TX ((discharg* or handover* or hand* over* or handoff* or hand off* or signout* or sign* out* or signover* or sign* over*))	
AB (((patient* or person* or people or nursing* or clinic*)) AND AB ((discharg* or handover* or hand* over* or handoff* or hand off* or signout* or sign* out* or signover* or sign* over*))	
AB ((care or caring or serv*)) AND AB ((continu* or change* or transition* or transfer*))	
TI ((care or caring or serv*)) AND TI ((continu* or change* or transition* or transfer*))	
TI discharg* AND TI (facilitat* or rapid* or pathway* or path way* or plan* or program*)	
AB discharg* AND AB (facilitat* or rapid* or pathway* or path way* or plan* or program*))	
S110 OR S111 OR S112 OR S113 OR S114 OR S115 OR S116 OR S117	
TI advance* AND TI (plan* or decision* or directive*)	
AB advance* AND AB (plan* or decision* or directive*)	
S119 OR S120	
S41 AND (S74 OR S109 OR S118 OR S121)	
S46 OR S63 OR S82 OR S122	

PsycINFO (ProQuest) search terms

1

2

1.	(ti,ab(commission* NEAR/2 (support* OR service* OR model*)) OR ((service* OR program* OR co-ordinat* OR coordinat*) NEAR/2 (model* OR deliver* OR strateg* OR support* OR access* OR method* OR system* OR policies OR policy OR availab*))) AND (SU.EXACT("Palliative Care") OR SU.EXACT("Terminally III Patients") OR SU.EXACT("Hospice") OR ti,ab(palliat*) OR ti,ab((terminal* OR long-term OR longterm) NEAR/2 (care* OR caring OR ill*)) OR ti,ab((dying OR terminal) NEAR/1 (phase* OR stage*)) OR ti,ab(life-limit*) OR SU.EXACT("Nursing Homes") OR ti,ab((care OR nursing) NEAR/2 (home OR homes)) OR SU.EXACT("Respite Care") OR ti,ab((respite OR day) NEAR/2 (care OR caring)) OR ti,ab(hospice*) OR MJSUB.EXACT("Treatment Planning") OR MJSUB.EXACT("Continuum of Care") OR ti,ab((advance* OR patient*) NEAR/3 (care OR caring) NEAR/3 (continu* OR plan*))) OR MJSUB.EXACT("Long Term Care") OR ti,ab((last OR final) NEAR/2 (ife) OR ti,ab(EOLC) OR ti,ab((last OR final) NEAR/2 (year OR month*) NEAR/2 life) OR ti,ab((dying OR death) NEAR/2 (patient* OR person* OR people OR care OR caring)))	
2.	Adolescence (13-17 Yrs), Adulthood (18 Yrs & Older), Aged (65 Yrs & Older), Middle Age (40-64 Yrs), Thirties (30-39 Yrs), Very Old (85 Yrs & Older), Young Adulthood (18-29 Yrs)	
3.	1 and 2	
4.	Conference Proceedings, Journal Article, Peer Reviewed Journal	
5.	3 and 4	

HMIC (Ovid) search terms

1.	exp End of life care/
2.	(terminal* adj ill*).ti,ab.
3.	((dying or terminal) adj (phase* or stage*)).ti,ab.
4.	life limit*.ti,ab.

End of Life Care for adults service delivery: DRAFT FOR CONSULTATION Early versus late referral to (or provision of) palliative care services

(end adj2 life).ti,ab.		
EOLC.ti,ab.		
((last or final) adj2 (year or month*) adj2 life).ti,ab.		
((dying or death) adj2 (patient* or person* or people or care or caring)).ti,ab.		
or/2-8		
(exp child/ or exp Paediatrics/ or exp infant/) not (exp adolescent/ or exp adult/ or exp middle age/ or exp older people/)		
9 not 10		
limit 11 to English		
limit 12 to (audiovis or book or chapter dh helmis or circular or microfiche dh helmis or multimedias or website)		
limit 12 to (audiocass or books or cdrom or chapter or dept pubs or diskettes or folio pamp or "map" or marc or microfiche or multimedia or pamphlet or parly or press or press rel or thesis or trustdoc or video or videos or website)		
13 or 14		
12 not 15		
euthanasia/		
euthanasia.ti,ab.		
17 or 18		
16 not 19		

SPP (Ovid) search terms

1

2

1.	palliat*.ti,ab.		
2.	((dying or terminal) adj (phase* or stage*)).ti,ab.		
3.	life limit*.ti,ab.		
4.	hospice*.ti,ab.		
5.	(advance* adj2 (plan* or decision* or directive*)).ti,ab.		
6.	living will*.ti,ab.		
7.	((advance* or patient*) adj3 (care or caring) adj3 (continu* or plan*)).ti,ab.		
8.	(attitude* adj3 (death* or dying*)).ti,ab.		
9.	(end adj2 life).ti,ab.		
10.	EOLC.ti,ab.		
11.	((last or final) adj2 (year or month*) adj2 life).ti,ab.		
12.	((dying or death) adj2 (patient* or person* or people or care or caring)).ti,ab.		
13.	(nursing adj2 (home or homes)).ti,ab.		
14.	(terminal* adj2 ill*).ti,ab.		
15.	(respite adj2 (care or caring)).ti,ab.		
16.	or/1-15		
17.	(child* or infant*).ti,ab.		
18.	(adult* or adolescent*).ti,ab.		
19.	17 not 18		
20.	16 not 19		
21.	limit 20 to (journal or journal article or online resource or online report or report)		

ASSIA (ProQuest) search terms

1.	palliat*.ti,ab. ((ti,ab(commission* N/2 (support* or service* or model*)) OR			
	ti,ab((service* or program* or co-ordinat* or coordinat*) N/2 (model* or deliver* or			
	strateg* or support* or access* or method* or system* or policies or policy or availab*)))			

AND ((SU.EXACT("Care" OR "Clinical nursing" OR "Community homes" OR "Community nursery nursing" OR "Community nursing" OR "Compassionate care" OR "Continuing care" OR "District nursing" OR "Family centred care" OR "Geriatric wards" OR "Group care" OR "Health visiting" OR "Home care" OR "Home from home care" OR "Home health aides" OR "Home helps" OR "Hospices" OR "Hostel wards" OR "Informal care" OR "Integrated care pathways" OR "Intentional care" OR "Intermediate care" OR "Intermediate care centres" OR "Lack of care" OR "Learning disability nursing" OR "Length of stay" OR "Liaison nursing" OR "Long stay wards" OR "Long term care" OR "Long term home care" OR "Long term residential care" OR "Nurse led care" OR "Nursing" OR "Occupational health nursing" OR "Ontological care" OR "Out of home care" OR "Outreach nursing" OR "Palliative care" OR "Paranursing" OR "Pastoral care" OR "Patient care" OR "Primary nursing" OR "Private residential care" OR "Process centred care" OR "Quality of care" OR "Radical health visiting" OR "Residential care" OR "Residential group care" OR "Respite care" OR "Shared care" OR "Social care" "Temporary care" OR "Terminal care" OR "Wards") OR (SU.EXACT("Terminally ill elderly people") OR SU.EXACT("Terminally ill fathers") OR SU.EXACT("Terminally ill elderly men") OR SU.EXACT("Terminally ill elderly women") OR SU.EXACT("Terminally ill young adults") OR SU.EXACT("Terminally ill parents") OR SU.EXACT("Terminally ill women") OR SU.EXACT("Terminally ill widowed sisters") OR SU.EXACT("Terminally ill colleagues") OR SU.EXACT("Terminally ill young girls") OR SU.EXACT("Terminally ill people") OR SU.EXACT("Terminally ill men")) OR SU.EXACT("Advance directives" OR "Do not resuscitate orders" OR "Durable power of attorney for health care" OR "Living wills" OR "Treatment preferences" OR "Treatment needs")) OR (ti,ab((advance* or patient*) N/3 (care or caring) N/3 (continu* or plan*)) or ti,ab(attitude* N/3 (death* or dying*)) or ti,ab(end N/2 life) or ti,ab(EOLC) or ti,ab((last or final) N/2 (year or month*) N/2 life) or ti,ab((dying or death) N/2 (patient* or person* or people or care or caring))))) OR SU.EXACT("End of life decisions")

1

3

4

5

6

7 8

2 B.2 Health Economics literature search strategy

Health economic evidence was identified by conducting a broad search relating to end of life care in NHS Economic Evaluation Database (NHS EED – this ceased to be updated after March 2015) and the Health Technology Assessment database (HTA) with no date restrictions. NHS EED and HTA databases are hosted by the Centre for Research and Dissemination (CRD). Additional searches were run on Medline and Embase for health economics, economic modelling and quality of life studies.

	-
ι	
	-
•	-

Table 13: Database date parameters and filters used

Database	Dates searched	Search filter used
Medline	2014 – 04 January 2019	Exclusions Health economics studies Health economics modelling studies Quality of life studies
Embase	2014 – 04 January 2019	Exclusions Health economics studies Health economics modelling studies Quality of life studies
Centre for Research and Dissemination (CRD)	HTA - Inception – 04 January 2019 NHSEED - Inception to March 2015	None

Medline (Ovid) search terms

1

1.	Palliative care/
2.	Terminal care/
3.	Hospice care/
4.	palliat*.ti,ab.
5.	Terminally III/
6.	((terminal* or long term or longterm) adj2 (care* or caring or ill*)).ti,ab.
7.	((dying or terminal) adj (phase* or stage*)).ti,ab.
8.	life limit*.ti,ab.
9.	Nursing Homes/
10.	((care or nursing) adj2 (home or homes)).ti,ab.
10.	Respite Care/
11.	((respite or day) adj2 (care or caring)).ti,ab.
12.	Hospices/
14.	hospice*.ti,ab.
15.	exp Advance Care Planning/
16.	(advance* adj2 (plan* or decision* or directive*)).ti,ab.
17.	living will*.ti,ab.
18.	*Patient care planning/
19.	*"Continuity of Patient Care"/
20.	((advance* or patient*) adj3 (care or caring) adj3 (continu* or plan*)).ti,ab.
21.	*Attitude to Death/
22.	(attitude* adj3 (death* or dying*)).ti,ab.
23.	*Physician-Patient Relations/
24.	*Long-Term Care/
25.	*"Delivery of Health Care"/
26.	(end adj2 life).ti,ab.
27.	EOLC.ti,ab.
28.	((last or final) adj2 (year or month*) adj2 life).ti,ab.
29.	((dying or death) adj2 (patient* or person* or people or care or caring)).ti,ab.
30.	or/1-29
31.	letter/
32.	editorial/
33.	news/
34.	exp historical article/
35.	Anecdotes as Topic/
36.	comment/
37.	case report/
38.	(letter or comment*).ti.
39.	or/31-38
40.	randomized controlled trial/ or random*.ti,ab.
41.	39 not 40
42.	animals/ not humans/
43.	exp Animals, Laboratory/

44.	exp Animal Experimentation/
45.	exp Models, Animal/
46.	exp Rodentia/
47.	(rat or rats or mouse or mice).ti.
48.	or/41-47
49.	30 not 48
50.	limit 49 to English language
51.	(exp child/ or exp pediatrics/ or exp infant/) not (exp adolescent/ or exp adult/ or exp middle age/ or exp aged/)
52.	50 not 51
53.	economics/
54.	value of life/
55.	exp "costs and cost analysis"/
56.	exp Economics, Hospital/
57.	exp Economics, medical/
58.	Economics, nursing/
59.	economics, pharmaceutical/
60.	exp "Fees and Charges"/
61.	exp budgets/
62.	budget*.ti,ab.
63.	cost*.ti.
64.	(economic* or pharmaco?economic*).ti.
65.	(price* or pricing*).ti,ab.
66.	(cost* adj2 (effectiv* or utilit* or benefit* or minimi* or unit* or estimat* or variable*)).ab.
67.	(financ* or fee or fees).ti,ab.
68.	(value adj2 (money or monetary)).ti,ab.
69.	or/53-68
70.	exp models, economic/
71.	*Models, Theoretical/
72.	*Models, Organizational/
73.	markov chains/
74.	monte carlo method/
75.	exp Decision Theory/
76.	(markov* or monte carlo).ti,ab.
77.	econom* model*.ti,ab.
78.	(decision* adj2 (tree* or analy* or model*)).ti,ab.
79.	or/70-78
80.	quality-adjusted life years/
81.	sickness impact profile/
82.	(quality adj2 (wellbeing or well being)).ti,ab.
83.	sickness impact profile.ti,ab.
84.	disability adjusted life.ti,ab.
85.	(qal* or qtime* or qwb* or daly*).ti,ab.
86.	(euroqol* or eq5d* or eq 5*).ti,ab.
87.	(qol* or hql* or hqol* or h qol* or hrqol* or hr qol*).ti,ab.
L	

88.	(health utility* or utility score* or disutilit* or utility value*).ti,ab.
89.	(hui or hui1 or hui2 or hui3).ti,ab.
90.	(health* year* equivalent* or hye or hyes).ti,ab.
91.	discrete choice*.ti,ab.
92.	rosser.ti,ab.
93.	(willingness to pay or time tradeoff or time trade off or tto or standard gamble*).ti,ab.
94.	(sf36* or sf 36* or short form 36* or shortform 36* or shortform36*).ti,ab.
95.	(sf20 or sf 20 or short form 20 or shortform 20 or shortform20).ti,ab.
96.	(sf12* or sf 12* or short form 12* or shortform 12* or shortform12*).ti,ab.
97.	(sf8* or sf 8* or short form 8* or shortform 8* or shortform8*).ti,ab.
98.	(sf6* or sf 6* or short form 6* or shortform 6* or shortform6*).ti,ab.
99.	or/80-98
100.	52 and (69 or 79 or 99)

Embase (Ovid) search terms

1

1.	*Palliative therapy/
2.	*Terminal care/
3.	*Hospice care/
4.	palliat*.ti,ab.
5.	*Terminally ill patient/
6.	((terminal* or long term or longterm) adj2 (care* or caring or ill*)).ti,ab.
7.	((dying or terminal) adj (phase* or stage*)).ti,ab.
8.	life limit*.ti,ab.
9.	*Nursing home/
10.	((care or nursing) adj2 (home or homes)).ti,ab.
11.	*Respite Care/
12.	((respite or day) adj2 (care or caring)).ti,ab.
13.	*Hospice/
14.	hospice*.ti,ab.
15.	*Patient care planning/
16.	(advance* adj2 (plan* or decision* or directive*)).ti,ab.
17.	living will*.ti,ab.
18.	*Patient care/
19.	((advance* or patient*) adj3 (care or caring) adj3 (continu* or plan*)).ti,ab.
20.	*Attitude to Death/
21.	(attitude* adj3 (death* or dying*)).ti,ab.
22.	*Doctor patient relation/
23.	*Long term care/
24.	*Health care delivery/
25.	(end adj2 life).ti,ab.
26.	EOLC.ti,ab.
27.	((last or final) adj2 (year or month*) adj2 life).ti,ab.

29. or/1-28 30. letter.pt. or letter/ 31. note.pt. 32. editorial.pt. 33. case report/ or case study/ 34. (letter or comment*).ti. 35. or/30-34 36. randomized controlled trial/ or random*.ti,ab. 37. 35 not 36 38. animal/ not human/ 40. exp Animal Experiment/ 41. exp Experimental Animal/ 42. animal model/ 43. exp Rodent/ 44. (rat or rats or mouse or mice).ti. 45. or/37-44 46. 29 not 45 47. limit 46 to English language 48. (exp child/ or exp pediatrics/ or exp infant/) not (exp adolescent/ or exp adult/ or exp middle age/ or exp aged/) 49. 47 not 48 50. health economics/ 51. exp economic evaluation/ 52. exp healt care cost/ 53. exp fee/ 54. budget/ 55. funding/ 56. budget/ 57.		
30. letter.pt. or letter/ 31. note.pt. 32. editorial.pt. 33. case report/ or case study/ 34. (letter or comment*).ti. 35. or/30-34 36. randomized controlled trial/ or random*.ti,ab. 37. 35 not 36 38. animal/ not human/ 39. nonhuman/ 40. exp Animal Experiment/ 41. exp Experimental Animal/ 42. animal model/ 43. exp Rodent/ 44. (rat or rats or mouse or mice).ti. 45. or/37-44 46. 29 not 45 47. limit 46 to English language 48. (exp child/ or exp aged/) 49. 47 not 48 50. health economics/ 51. exp fee/ 53. exp fee/ 54. budget/ 55. funding/ 56. budget/ 57. cost*.ti. 58. (econo	28.	((dying or death) adj2 (patient* or person* or people or care or caring)).ti,ab.
31. note.pt. 32. editorial.pt. 33. case report/ or case study/ 34. (letter or comment*).ti. 35. or/30-34 36. randomized controlled trial/ or random*.ti,ab. 37. 35 not 36 38. animal/ not human/ 39. nonhuman/ 40. exp Animal Experiment/ 41. exp Experimental Animal/ 42. animal model/ 43. exp Rodent/ 44. (rat or rats or mouse or mice).ti. 45. or/37-44 46. 29 not 45 47. limit 46 to English language 48. (exp child/ or exp pediatrics/ or exp infant/) not (exp adolescent/ or exp adult/ or exp middle age/ or exp aged/) 49. 47 not 48 50. health economics/ 51. exp economic evaluation/ 52. exp health care cost/ 53. exp fee/ 54. budget/ 55. funding/ 56. budget/.ti,ab.	29.	or/1-28
32. editorial.pt. 33. case report/ or case study/ 34. (letter or comment*).ti. 35. or/30-34 36. randomized controlled trial/ or random*.ti,ab. 37. 35 not 36 38. animal/ not human/ 39. nonhuman/ 40. exp Experimental Animal/ 41. exp Experimental Animal/ 42. animal model/ 43. exp Rodent/ 44. (rat or rats or mouse or mice).ti. 45. or/37-44 46. 29 not 45 47. limit 46 to English language 48. (exp child/ or exp pediatrics/ or exp infant/) not (exp adolescent/ or exp adult/ or exp middle age/ or exp aged/) 49. 47 not 48 50. health economics/ 51. exp economic evaluation/ 52. exp fee/ 53. exp fee/ 54. budget/ 55. funding/ 56. budget*.ti,ab. 57. cost*.ti.	30.	letter.pt. or letter/
33. case report/ or case study/ 34. (letter or comment*).ti. 35. or/30-34 36. randomized controlled trial/ or random*.ti,ab. 37. 35 not 36 38. animal/ not human/ 39. nonhuman/ 40. exp Animal Experiment/ 41. exp Experimental Animal/ 42. animal model/ 43. exp Rodent/ 44. (rat or rats or mouse or mice).ti. 45. or/37-44 46. 29 not 45 47. limit 46 to English language 48. (exp child/ or exp pediatrics/ or exp infant/) not (exp adolescent/ or exp adult/ or exp middle age/ or exp aged/) 49. 47 not 48 50. health conomics/ 51. exp economic evaluation/ 52. exp health care cost/ 53. exp fee/ 54. budget/ 55. funding/ 56. budget*.ti,ab. 57. cost*.ti. 58. (economic* or pharmaco?economic*).ti. 59. (price* or pricing*).ti,ab.	31.	note.pt.
34. (letter or comment*).ti. 35. or/30-34 36. randomized controlled trial/ or random*.ti,ab. 37. 35 not 36 38. animal/ not human/ 39. nonhuman/ 40. exp Animal Experiment/ 41. exp Experimental Animal/ 42. animal model/ 43. exp Rodent/ 44. (rat or rats or mouse or mice).ti. 45. or/37-44 46. 29 not 45 47. limit 46 to English language 48. (exp child/ or exp pediatrics/ or exp infant/) not (exp adolescent/ or exp adult/ or exp middle age/ or exp aged/) 49. 47 not 48 50. health economics/ 51. exp fee/ 52. exp health care cost/ 53. exp fee/ 54. budget/ 55. funding/ 56. budget*.ti,ab. 57. cost*.ti. 58. (economic* or pharmaco?economic*).ti. 59. (price* or pricing*).ti,ab.	32.	editorial.pt.
35. or/30-34 36. randomized controlled trial/ or random*.ti,ab. 37. 35 not 36 38. animal/ not human/ 39. nonhuman/ 40. exp Animal Experiment/ 41. exp Experimental Animal/ 42. animal model/ 43. exp Rodent/ 44. (rat or rats or mouse or mice).ti. 45. or/37-44 46. 29 not 45 47. limit 46 to English language 48. (exp child/ or exp pediatrics/ or exp infant/) not (exp adolescent/ or exp adult/ or exp middle age/ or exp aged/) 49. 47 not 48 50. health economics/ 51. exp fee/ 52. exp health care cost/ 53. exp fee/ 54. budget/ 55. funding/ 56. budget*.ti,ab. 57. cost*.ti. 58. (economic* or pharmaco?economic*).ti. 59. (price* or pricing*).ti,ab. 60. (cost* adj2 (effectiv* or utilit*	33.	case report/ or case study/
Image: state of the s	34.	(letter or comment*).ti.
37. 35 not 36 38. animal/ not human/ 39. nonhuman/ 40. exp Animal Experiment/ 41. exp Experimental Animal/ 42. animal model/ 43. exp Rodent/ 44. (rat or rats or mouse or mice).ti. 45. or/37-44 46. 29 not 45 47. limit 46 to English language 48. (exp child/ or exp pediatrics/ or exp infant/) not (exp adolescent/ or exp adult/ or exp middle age/ or exp aged/) 49. 47 not 48 50. health economics/ 51. exp economic evaluation/ 52. exp health care cost/ 53. exp fee/ 54. budget/ 55. funding/ 56. budget*.ti,ab. 57. cost*.ti. 58. (economic* or pharmaco?economic*).ti. 59. (price* or pricing*).ti,ab. 60. (cost* adj2 (effectiv* or utilit* or benefit* or minimi* or unit* or estimat* or variable*)).ab. 61. (financ* or fee or fees).ti,ab.	35.	or/30-34
38. animal/ not human/ 39. nonhuman/ 40. exp Animal Experiment/ 41. exp Experimental Animal/ 42. animal model/ 43. exp Rodent/ 44. (rat or rats or mouse or mice).ti. 45. or/37-44 46. 29 not 45 47. limit 46 to English language 48. (exp child/ or exp pediatrics/ or exp infant/) not (exp adolescent/ or exp adult/ or exp middle age/ or exp aged/) 49. 47 not 48 50. health economics/ 51. exp economic evaluation/ 52. exp health care cost/ 53. exp fee/ 54. budget/ 55. funding/ 56. budget*.ti,ab. 57. cost*.ti. 58. (economic* or pharmaco?economic*).ti. 59. (price* or pricing*).ti,ab. 60. (cost* adj2 (effectiv* or utilit* or benefit* or minimi* or unit* or estimat* or variable*)).ab. 61. (financ* or fee or fees).ti,ab.	36.	randomized controlled trial/ or random*.ti,ab.
39. nonhuman/ 40. exp Animal Experiment/ 41. exp Experimental Animal/ 42. animal model/ 43. exp Rodent/ 44. (rat or rats or mouse or mice).ti. 45. or/37-44 46. 29 not 45 47. limit 46 to English language 48. (exp child/ or exp pediatrics/ or exp infant/) not (exp adolescent/ or exp adult/ or exp middle age/ or exp aged/) 49. 47 not 48 50. health economics/ 51. exp economic evaluation/ 52. exp fee/ 53. exp fee/ 54. budget/ 55. funding/ 56. budget*.ti,ab. 57. cost*.ti. 58. (economic* or pharmaco?economic*).ti. 59. (price* or pricing*).ti,ab. 60. (cost* adj2 (effectiv* or utilit* or benefit* or minimi* or unit* or estimat* or variable*)).ab. 61. (financ* or fee or fees).ti,ab.	37.	35 not 36
40. exp Animal Experiment/ 41. exp Experimental Animal/ 42. animal model/ 43. exp Rodent/ 44. (rat or rats or mouse or mice).ti. 45. or/37-44 46. 29 not 45 47. limit 46 to English language 48. (exp child/ or exp pediatrics/ or exp infant/) not (exp adolescent/ or exp adult/ or exp middle age/ or exp aged/) 49. 47 not 48 50. health economics/ 51. exp economic evaluation/ 52. exp health care cost/ 53. exp fee/ 54. budget/ 55. funding/ 56. budget/ 57. cost*.ti. 58. (economic* or pharmaco?economic*).ti. 59. (price* or pricing*).ti,ab. 60. (cost* adj2 (effectiv* or utilit* or benefit* or minimi* or unit* or estimat* or variable*)).ab. 61. (financ* or fee or fees).ti,ab.	38.	animal/ not human/
41. exp Experimental Animal/ 42. animal model/ 43. exp Rodent/ 44. (rat or rats or mouse or mice).ti. 45. or/37-44 46. 29 not 45 47. limit 46 to English language 48. (exp child/ or exp pediatrics/ or exp infant/) not (exp adolescent/ or exp adult/ or exp middle age/ or exp aged/) 49. 47 not 48 50. health economics/ 51. exp economic evaluation/ 52. exp health care cost/ 53. exp fee/ 54. budget/ 55. funding/ 56. budget/.ti,ab. 57. cost*.ti. 58. (economic* or pharmaco?economic*).ti. 59. (price* or pricing*).ti,ab. 60. (cost* adj2 (effectiv* or utilit* or benefit* or minimi* or unit* or estimat* or variable*)).ab. 61. (financ* or fee or fees).ti,ab.	39.	nonhuman/
42. animal model/ 43. exp Rodent/ 44. (rat or rats or mouse or mice).ti. 45. or/37-44 46. 29 not 45 47. limit 46 to English language 48. (exp child/ or exp pediatrics/ or exp infant/) not (exp adolescent/ or exp adult/ or exp middle age/ or exp aged/) 49. 47 not 48 50. health economics/ 51. exp economic evaluation/ 52. exp health care cost/ 53. exp fee/ 54. budget/ 55. funding/ 56. budget/ 57. cost*.ti. 58. (economic* or pharmaco?economic*).ti. 59. (price* or pricing*).ti,ab. 60. (cost* adj2 (effectiv* or utilit* or benefit* or minimi* or unit* or estimat* or variable*)).ab. 61. (financ* or fee or fees).ti,ab.	40.	exp Animal Experiment/
43. exp Rodent/ 44. (rat or rats or mouse or mice).ti. 45. or/37-44 46. 29 not 45 47. limit 46 to English language 48. (exp child/ or exp pediatrics/ or exp infant/) not (exp adolescent/ or exp adult/ or exp middle age/ or exp aged/) 49. 47 not 48 50. health economics/ 51. exp economic evaluation/ 52. exp health care cost/ 53. exp fee/ 54. budget/ 55. funding/ 56. budget/.ti,ab. 57. cost*.ti. 58. (economic* or pharmaco?economic*).ti. 59. (price* or pricing*).ti,ab. 60. (cost* adj2 (effectiv* or utilit* or benefit* or minimi* or unit* or estimat* or variable*)).ab. 61. (financ* or fee or fees).ti,ab.	41.	exp Experimental Animal/
44. (rat or rats or mouse or mice).ti. 45. or/37-44 46. 29 not 45 47. limit 46 to English language 48. (exp child/ or exp pediatrics/ or exp infant/) not (exp adolescent/ or exp adult/ or exp middle age/ or exp aged/) 49. 47 not 48 50. health economics/ 51. exp economic evaluation/ 52. exp health care cost/ 53. exp fee/ 54. budget/ 55. funding/ 56. budget*.ti,ab. 57. cost*.ti. 58. (economic* or pharmaco?economic*).ti. 59. (price* or pricing*).ti,ab. 60. (cost* adj2 (effectiv* or utilit* or benefit* or minimi* or unit* or estimat* or variable*)).ab. 61. (financ* or fee or fees).ti,ab.	42.	animal model/
45. or/37-44 46. 29 not 45 47. limit 46 to English language 48. (exp child/ or exp pediatrics/ or exp infant/) not (exp adolescent/ or exp adult/ or exp middle age/ or exp aged/) 49. 47 not 48 50. health economics/ 51. exp economic evaluation/ 52. exp health care cost/ 53. exp fee/ 54. budget/ 55. funding/ 56. budget*.ti,ab. 57. cost*.ti. 58. (economic* or pharmaco?economic*).ti. 59. (price* or pricing*).ti,ab. 60. (cost* adj2 (effectiv* or utilit* or benefit* or minimi* or unit* or estimat* or variable*)).ab. 61. (financ* or fee or fees).ti,ab.	43.	exp Rodent/
46. 29 not 45 47. limit 46 to English language 48. (exp child/ or exp pediatrics/ or exp infant/) not (exp adolescent/ or exp adult/ or exp middle age/ or exp aged/) 49. 47 not 48 50. health economics/ 51. exp economic evaluation/ 52. exp health care cost/ 53. exp fee/ 54. budget/ 55. funding/ 56. budget*.ti,ab. 57. cost*.ti. 58. (economic* or pharmaco?economic*).ti. 59. (price* or pricing*).ti,ab. 60. (cost* adj2 (effectiv* or utilit* or benefit* or minimi* or unit* or estimat* or variable*)).ab. 61. (financ* or fee or fees).ti,ab.	44.	(rat or rats or mouse or mice).ti.
47. limit 46 to English language 48. (exp child/ or exp pediatrics/ or exp infant/) not (exp adolescent/ or exp adult/ or exp middle age/ or exp aged/) 49. 47 not 48 50. health economics/ 51. exp economic evaluation/ 52. exp health care cost/ 53. exp fee/ 54. budget/ 55. funding/ 56. budget*.ti,ab. 57. cost*.ti. 58. (economic* or pharmaco?economic*).ti. 59. (price* or pricing*).ti,ab. 60. (cost* adj2 (effectiv* or utilit* or benefit* or minimi* or unit* or estimat* or variable*)).ab.	45.	or/37-44
 48. (exp child/ or exp pediatrics/ or exp infant/) not (exp adolescent/ or exp adult/ or exp middle age/ or exp aged/) 49. 47 not 48 50. health economics/ 51. exp economic evaluation/ 52. exp health care cost/ 53. exp fee/ 54. budget/ 55. funding/ 56. budget*.ti,ab. 57. cost*.ti. 58. (economic* or pharmaco?economic*).ti. 59. (price* or pricing*).ti,ab. 60. (cost* adj2 (effectiv* or utilit* or benefit* or minimi* or unit* or estimat* or variable*)).ab. 61. (financ* or fee or fees).ti,ab. 	46.	29 not 45
middle age/ or exp aged/)49.47 not 4850.health economics/51.exp economic evaluation/52.exp health care cost/53.exp fee/54.budget/55.funding/56.budget*.ti,ab.57.cost*.ti.58.(economic* or pharmaco?economic*).ti.59.(price* or pricing*).ti,ab.60.(cost* adj2 (effectiv* or utilit* or benefit* or minimi* or unit* or estimat* or variable*)).ab.61.(financ* or fee or fees).ti,ab.	47.	limit 46 to English language
50. health economics/ 51. exp economic evaluation/ 52. exp health care cost/ 53. exp fee/ 54. budget/ 55. funding/ 56. budget*.ti,ab. 57. cost*.ti. 58. (economic* or pharmaco?economic*).ti. 59. (price* or pricing*).ti,ab. 60. (cost* adj2 (effectiv* or utilit* or benefit* or minimi* or unit* or estimat* or variable*)).ab. 61. (financ* or fee or fees).ti,ab.	48.	
51.exp economic evaluation/52.exp health care cost/53.exp fee/54.budget/55.funding/56.budget*.ti,ab.57.cost*.ti.58.(economic* or pharmaco?economic*).ti.59.(price* or pricing*).ti,ab.60.(cost* adj2 (effectiv* or utilit* or benefit* or minimi* or unit* or estimat* or variable*)).ab.61.(financ* or fee or fees).ti,ab.	49.	47 not 48
52. exp health care cost/ 53. exp fee/ 54. budget/ 55. funding/ 56. budget*.ti,ab. 57. cost*.ti. 58. (economic* or pharmaco?economic*).ti. 59. (price* or pricing*).ti,ab. 60. (cost* adj2 (effectiv* or utilit* or benefit* or minimi* or unit* or estimat* or variable*)).ab. 61. (financ* or fee or fees).ti,ab.	50.	health economics/
53.exp fee/54.budget/55.funding/56.budget*.ti,ab.57.cost*.ti.58.(economic* or pharmaco?economic*).ti.59.(price* or pricing*).ti,ab.60.(cost* adj2 (effectiv* or utilit* or benefit* or minimi* or unit* or estimat* or variable*)).ab.61.(financ* or fee or fees).ti,ab.	51.	exp economic evaluation/
54.budget/55.funding/56.budget*.ti,ab.57.cost*.ti.58.(economic* or pharmaco?economic*).ti.59.(price* or pricing*).ti,ab.60.(cost* adj2 (effectiv* or utilit* or benefit* or minimi* or unit* or estimat* or variable*)).ab.61.(financ* or fee or fees).ti,ab.	52.	exp health care cost/
55. funding/ 56. budget*.ti,ab. 57. cost*.ti. 58. (economic* or pharmaco?economic*).ti. 59. (price* or pricing*).ti,ab. 60. (cost* adj2 (effectiv* or utilit* or benefit* or minimi* or unit* or estimat* or variable*)).ab. 61. (financ* or fee or fees).ti,ab.	53.	exp fee/
56. budget*.ti,ab. 57. cost*.ti. 58. (economic* or pharmaco?economic*).ti. 59. (price* or pricing*).ti,ab. 60. (cost* adj2 (effectiv* or utilit* or benefit* or minimi* or unit* or estimat* or variable*)).ab. 61. (financ* or fee or fees).ti,ab.	54.	budget/
57. cost*.ti. 58. (economic* or pharmaco?economic*).ti. 59. (price* or pricing*).ti,ab. 60. (cost* adj2 (effectiv* or utilit* or benefit* or minimi* or unit* or estimat* or variable*)).ab. 61. (financ* or fee or fees).ti,ab.	55.	funding/
58. (economic* or pharmaco?economic*).ti. 59. (price* or pricing*).ti,ab. 60. (cost* adj2 (effectiv* or utilit* or benefit* or minimi* or unit* or estimat* or variable*)).ab. 61. (financ* or fee or fees).ti,ab.	56.	budget*.ti,ab.
 59. (price* or pricing*).ti,ab. 60. (cost* adj2 (effectiv* or utilit* or benefit* or minimi* or unit* or estimat* or variable*)).ab. 61. (financ* or fee or fees).ti,ab. 	57.	cost*.ti.
60.(cost* adj2 (effectiv* or utilit* or benefit* or minimi* or unit* or estimat* or variable*)).ab.61.(financ* or fee or fees).ti,ab.	58.	(economic* or pharmaco?economic*).ti.
61. (financ* or fee or fees).ti,ab.	59.	(price* or pricing*).ti,ab.
	60.	(cost* adj2 (effectiv* or utilit* or benefit* or minimi* or unit* or estimat* or variable*)).ab.
C2 (volue adi2 (menov er meneter))) ti ab	61.	(financ* or fee or fees).ti,ab.
bz. (value adjz (money of monetary)).ti,ab.	62.	(value adj2 (money or monetary)).ti,ab.
63. or/50-62	63.	or/50-62
64. statistical model/	64.	statistical model/
65. exp economic aspect/	65.	exp economic aspect/
66. 64 and 65	66.	64 and 65
67. *theoretical model/	67.	*theoretical model/

68.	*nonbiological model/
69.	stochastic model/
70.	decision theory/
71.	decision tree/
72.	monte carlo method/
73.	(markov* or monte carlo).ti,ab.
74.	econom* model*.ti,ab.
75.	(decision* adj2 (tree* or analy* or model*)).ti,ab.
76.	or/66-75
77.	quality-adjusted life years/
78.	"quality of life index"/
79.	short form 12/ or short form 20/ or short form 36/ or short form 8/
80.	sickness impact profile/
81.	(quality adj2 (wellbeing or well being)).ti,ab.
82.	sickness impact profile.ti,ab.
83.	disability adjusted life.ti,ab.
84.	(qal* or qtime* or qwb* or daly*).ti,ab.
85.	(euroqol* or eq5d* or eq 5*).ti,ab.
86.	(qol* or hql* or hqol* or h qol* or hrqol* or hr qol*).ti,ab.
87.	(health utility* or utility score* or disutilit* or utility value*).ti,ab.
88.	(hui or hui1 or hui2 or hui3).ti,ab.
89.	(health* year* equivalent* or hye or hyes).ti,ab.
90.	discrete choice*.ti,ab.
91.	rosser.ti,ab.
92.	(willingness to pay or time tradeoff or time trade off or tto or standard gamble*).ti,ab.
93.	(sf36* or sf 36* or short form 36* or shortform 36* or shortform36*).ti,ab.
94.	(sf20 or sf 20 or short form 20 or shortform 20 or shortform20).ti,ab.
95.	(sf12* or sf 12* or short form 12* or shortform 12* or shortform12*).ti,ab.
96.	(sf8* or sf 8* or short form 8* or shortform 8* or shortform8*).ti,ab.
97.	(sf6* or sf 6* or short form 6* or shortform 6* or shortform6*).ti,ab.
98.	or/77-97
	49 and (63 or 76 or 98)

NHS EED and HTA (CRD) search terms

1

#1.	MeSH DESCRIPTOR Palliative Care IN NHSEED, HTA
#2.	MeSH DESCRIPTOR Terminal Care IN NHSEED, HTA
#3.	MeSH DESCRIPTOR Hospice Care IN NHSEED, HTA
#4.	(palliat*) IN NHSEED, HTA
#5.	MeSH DESCRIPTOR Terminally III IN NHSEED, HTA
#6.	(((terminal* or long term or longterm) adj2 (care* or caring or ill*))) IN NHSEED, HTA
#7.	(((dying or terminal) adj (phase* or stage*))) IN NHSEED, HTA
#8.	(life limit*) IN NHSEED, HTA

#9.	MeSH DESCRIPTOR Nursing Homes IN NHSEED, HTA
#10.	(((care or nursing) adj2 (home or homes))) IN NHSEED, HTA
#11.	MeSH DESCRIPTOR Respite Care IN NHSEED, HTA
#12.	(((respite or day) adj2 (care or caring))) IN NHSEED, HTA
#13.	MeSH DESCRIPTOR Hospices IN NHSEED, HTA
#14.	(hospice*) IN NHSEED, HTA
#15.	MeSH DESCRIPTOR Advance Care Planning EXPLODE ALL TREES IN NHSEED, HTA
#16.	((advance* adj2 (plan* or decision* or directive*))) IN NHSEED, HTA
#17.	(living will*) IN NHSEED, HTA
#18.	MeSH DESCRIPTOR Patient Care Planning IN NHSEED, HTA
#19.	MeSH DESCRIPTOR Continuity of Patient Care IN NHSEED, HTA
#20.	(((advance* or patient*) adj3 (care or caring) adj3 (continu* or plan*))) IN NHSEED, HTA
#21.	MeSH DESCRIPTOR Attitude to Death IN NHSEED, HTA
#22.	((attitude* adj3 (death* or dying*))) IN NHSEED, HTA
#23.	MeSH DESCRIPTOR Physician-Patient Relations IN NHSEED, HTA
#24.	MeSH DESCRIPTOR Long-Term Care IN NHSEED, HTA
#25.	MeSH DESCRIPTOR Delivery of Health Care IN NHSEED, HTA
#26.	((end adj2 life)) IN NHSEED, HTA
#27.	(EOLC) IN NHSEED, HTA
#28.	(((last or final) adj2 (year or month*) adj2 life)) IN NHSEED, HTA
#29.	(((dying or death) adj2 (patient* or person* or people or care or caring))) IN NHSEED, HTA
#30.	#1 OR #2 OR #3 OR #4 OR #5 OR #6 OR #7 OR #8 OR #9 OR #10 OR #11 OR #12 OR #13 OR #14 OR #15 OR #16 OR #17 OR #18 OR #19 OR #20 OR #21 OR #22 OR #23 OR #24 OR #25 OR #26 OR #27 OR #28 OR #29
#31.	(#30) IN NHSEED
#32.	(#30) IN HTA

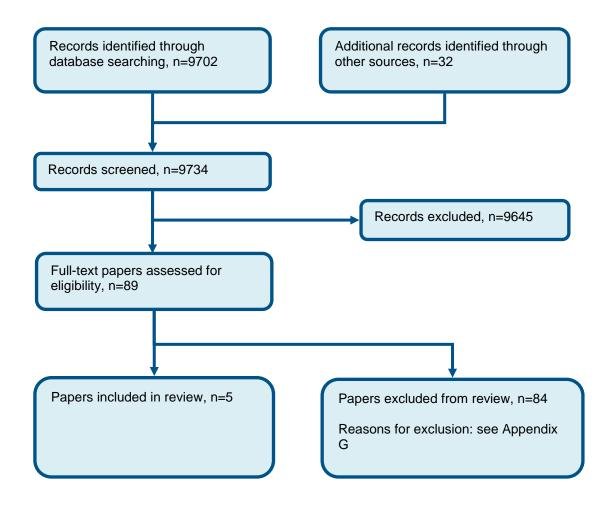
1 2

.

1

Appendix C: Clinical evidence selection

Figure 1: Flow chart of clinical study selection for the review of information sharing



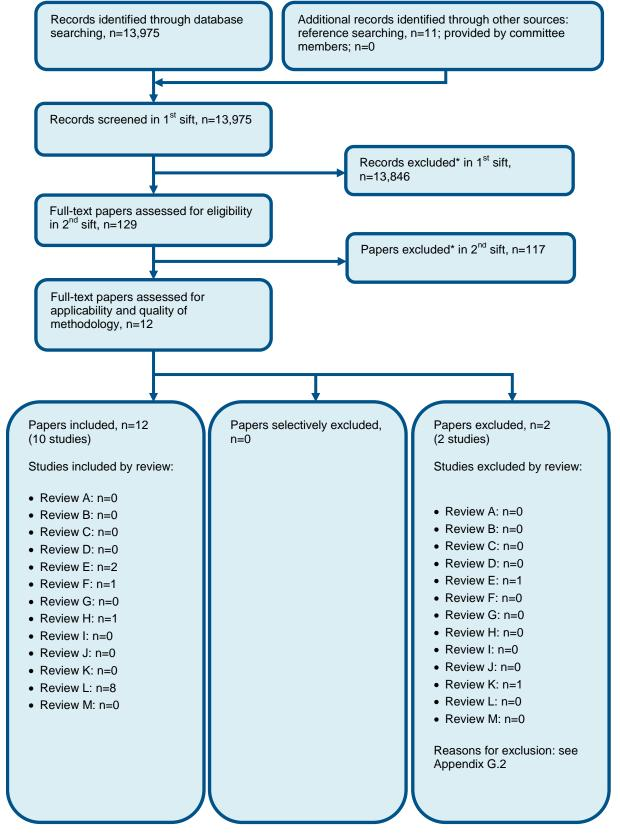


Figure 2: Flow chart of health economic study selection for the guideline

* Non-relevant population, intervention, comparison, design or setting; non-English language

1

Appendix D: Clinical evidence tables

Study	Amano 2015 ³
Study type	Non-randomised comparative study
Number of studies (number of participants)	1 (n=265)
Countries and setting	Conducted in Japan; Setting: Cancer-designated hospital in Japan
Line of therapy	Not applicable
Duration of study	Intervention + follow up: 1 year (2013/2014)
Method of assessment of guideline condition	Adequate method of assessment/diagnosis
Stratum	Adults (aged 18 years or over)
Subgroup analysis within study	Not applicable
Inclusion criteria	Adults and patients who died from cancer or cause related to cancer during the study
Exclusion criteria	One patient who had been treated with high dose betamethasone for rheumatoid arthritis and died from infection was excluded
Recruitment/selection of patients	Consecutive cancer decedents
Age, gender and ethnicity	Age - Mean (SD): intervention group 65(15), control group 69(11). Gender (M:F): 159/106. Ethnicity: not stated
Further population details	1. Any specific population: Not applicable
Extra comments	Most common type of cancer was lung followed by gastric in both groups
Indirectness of population	No indirectness
Interventions	(n=54) Intervention 1: Early referral to (or provision of) palliative care services. Early palliative care referral (> 3 months before death). The palliative care team provided consultation services in both outpatients and inpatients suffering from cancer on the basis of referral from primary responsible physicians. The palliative care team consisted of two palliative physicians and 3 certified palliative care nurses. All patients were followed at least once per week, and the palliative care physician prescribed or gave written recommendations of medication. All patients were monitored continuously until death or transfer to another institution. Duration > 3 months. Concurrent medication/care: Not stated. (n=211) Intervention 2: Late referral to (or provision of) palliative care services. Late referral to palliative care

Study	Amano 2015 ³
	services (< 3 months). The palliative care team provided consultation services in both outpatients and inpatients suffering from cancer on the basis of referral from primary responsible physicians. The palliative care team consisted of two palliative physicians and 3 certified palliative care nurses. All patients were followed at least once per week, and the palliative care physician prescribed or gave written recommendations of medication. All patients were monitored continuously until death or transfer to another institution. Duration < 3 months. Concurrent medication/care: Not stated
Funding	No funding (Authors received no financial support for the research, authorship and publication of this article)

RESULTS (NUMBERS ANALYSED) AND RISK OF BIAS FOR COMPARISON: EARLY REFERRAL TO PALLIATIVE CARE SERVICES (> 3 MONTHS) versus LATE REFERRAL TO PALLIATIVE CARE SERVICES (< 3 MONTHS)

Protocol outcome 1: Number of visits to accident and emergency

- Actual outcome for Adults (aged 18 years or over): ≥ 2 emergency department visits within last 30 days of life; Group 1: 6/54, Group 2: 10/211; Risk of bias: High, Selection - High, Blinding - Low, Incomplete outcome data - Low, Outcome reporting - Low, Measurement - Low, Crossover - Low; Indirectness of outcome: No indirectness. Baseline details: Groups were different in terms of age

Protocol outcome 2: Number of unscheduled admissions

- Actual outcome for Adults (aged 18 years or over): ≥ 2 hospital admissions within last 30 days of life; Group 1: 2/54, Group 2: 19/211; Risk of bias: High, Selection - High, Blinding - Low, Incomplete outcome data - Low, Outcome reporting - Low, Measurement - Low, Crossover - Low; Indirectness of outcome: Serious indirectness. Comments: no details on the admissions being unscheduled; Baseline details: Groups were different in terms of age - Actual outcome for Adults (aged 18 years or over): Hospitalisation for ≥14 days within last 30 days of life; Group 1: 29/54, Group 2: 142/211; Risk of bias: High, Selection - High, Blinding - Low, Incomplete outcome data - Low, Outcome reporting - Low, Measurement - Low, Crossover - Low; Indirectness of outcome: No indirectness

Protocol outcome 3: Use of community services

- Actual outcome for Adults (aged 18 years or over): Inpatient hospice utilisation up to death; Group 1: 40/54, Group 2: 99/211; Risk of bias: High, Selection - High, Blinding - Low, Incomplete outcome data - Low, Outcome reporting - Low, Measurement - Low, Crossover - Low; Indirectness of outcome: No indirectness

Protocol outcome 4: Preferred and actual place of death

- Actual outcome for Adults (aged 18 years or over): Hospital death within last 30 days of life; Group 1: 54/54, Group 2: 211/211; Risk of bias: High, Selection - High, Blinding - Low, Incomplete outcome data - Low, Outcome reporting - Low, Measurement - Low, Crossover - Low; Indirectness of outcome: Serious indirectness

Protocol outcome 5: Avoidable/inappropriate admissions to ICU

Study	Amano 2015 ³		
	- Actual outcome for Adults (aged 18 years or over): Any ICU admission within last 30 days of life; Group 1: 3/54, Group 2: 21/211; Risk of bias: High, Selection - High, Blinding - Low, Incomplete outcome data - Low, Outcome reporting - Low, Measurement - Low, Crossover - Low; Indirectness of outcome: Serious indirectness		
Protocol outcomes not reported by the study	Quality of life; Hospitalisation; Number of hospital visits; Length of survival; Staff satisfaction; Inappropriate resuscitation; Patient/carer reported outcomes (satisfaction); Preferred and actual place of care; Length of stay		

Study	Bakitas 2015 ⁷
Study type	RCT (Patient randomised; Parallel)
Number of studies (number of participants)	1 (n=207)
Countries and setting	Conducted in USA; Setting: Questionnaires administered by telephone.
Line of therapy	Adjunctive to current care
Duration of study	Other: October 2010 to March 2013
Method of assessment of guideline condition	Adequate method of assessment/diagnosis
Stratum	Adults (aged 18 years or over)
Subgroup analysis within study	Not applicable
Inclusion criteria	Aged >18 years with advanced stage solid tumour or hematologic malignancy, oncologist-determined prognosis of 6-24 months, and able to complete baseline questionnaire.
Exclusion criteria	Impaired cognition, psychiatric or substance use disorder.
Recruitment/selection of patients	Research coordinators reviewed all outpatient Clinicians' schedules and tumour board (group of doctors and other health care providers with different specialties that meets regularly at the hospital to discuss cancer cases) lists using eligibility criteria.
Age, gender and ethnicity	Age - Mean (SD): 64(10). Gender (M:F): 109/98. Ethnicity: 96.5% White
Further population details	1. Any specific population: Not applicable
Indirectness of population	No indirectness
Interventions	(n=104) Intervention 1: Early referral to (or provision of) palliative care services. ENABLE - includes initial in- person, standardised outpatient palliative care (PC) consultation by a board certified PC clinician and six

Study	Bakitas 2015 ⁷
Study	structured weekly telephone coaching sessions by an advanced practice nurse using manualised curriculum (Charting Your Course). Session one to three focus on problem solving, symptom management, self-care, identification and coordination of local resources, communication, decision making, and advance care planning. Session four to six focused on outlook, a life review approach that encourages participants to frame advance illness challenges as personal growth opportunities. After the six sessions, monthly follow up calls reinforced prior content and identified new challenges or care coordination issues. Sessions generally lasted 30-45 minutes. Nurse coach training included self-study, review of treatment manuals and scripts, and role play with feedback. Received within 30 days of being informed of an advance cancer diagnosis. Duration October 2010 to March 2013. Concurrent medication/care: Usual oncology care.
	lasted 30-45 minutes. Nurse coach training included self-study, review of treatment manuals and scripts, and role play with feedback. Received 3 months after being informed of an advance cancer diagnosis. Duration October 2010 to March 2013. Concurrent medication/care: Usual oncology care.
Funding	Academic or government funding (Grant from Nation Institute for Nursing research; a Cancer and Leukemia Group B Foundation Clinical Scholar Award; Foundation for informed medical decision)

RESULTS (NUMBERS ANALYSED) AND RISK OF BIAS FOR COMPARISON: EARLY REFERRAL TO (OR PROVISION OF) PALLIATIVE CARE SERVICES versus LATE REFERRAL TO (OR PROVISION OF) PALLIATIVE CARE SERVICES

Protocol outcome 1: Quality of life

- Actual outcome for Adults (aged 18 years or over): FACET-Pal at 3 months ; Group 1: mean 129.9 (SD 14); n=72, Risk of bias: High, Selection - Low, Blinding - Low, Incomplete outcome data - High, Outcome reporting - Low, Measurement - Low, Crossover - Low; Indirectness of outcome: No indirectness; Group 1 number missing: 32, Group 2 number missing: 20

- Actual outcome for Adults (aged 18 years or over): FACET-Pal at 6 months ; Group 1: mean 129.9 (SD 14); n=57, Risk of bias: High, Selection - Low, Blinding - Low, Incomplete outcome data - High, Outcome reporting - Low, Measurement - Low, Crossover - Low; Indirectness of outcome: No indirectness; Group 1 number missing: 47, Group 2 number missing: 47

- Actual outcome for Adults (aged 18 years or over): FACET-Pal at 12 months ; Group 1: mean 129.9 (SD 14.4); n=29, Risk of bias: High, Selection -

Low, Blinding - Low, Incomplete outcome data - High, Outcome reporting - Low, Measurement - Low, Crossover - Low; Indirectness of outcome: No indirectness; Group 1 number missing: 75, Group 2 number missing: 75 Protocol outcome 2: Preferred and actual place of death - Actual outcome for Adults (aged 18 years or over): Participants who died at home ; Group 1: 27; n=50, Group 1: 28; n=60 Risk of bias: Low, Selection - Low, Blinding - Low, Incomplete outcome data - Low, Outcome reporting - Low, Measurement - Low, Crossover - Low; Indirectness of outcome: Serious indirectness; Group 1 number missing: 54, Group 2 number missing: 43

Protocol outcome 3: Length of survival

- Actual outcome for Adults (aged 18 years or over): survival ; Group 1: median 18.3; n=50, Group 1: median 11.8; n=59 Risk of bias: High, Selection - Low, Blinding - Low, Incomplete outcome data - Low, Outcome reporting - High, Measurement - Low, Crossover - Low; Indirectness of outcome: No indirectness

Protocol outcomes not reported by the study Hospitalisation; Number of hospital visits; Number of visits to accident and emergency; Number of unscheduled admissions; Use of community services; Preferred and actual place of death; Length of survival; Staff satisfaction; Avoidable/inappropriate admissions to ICU; Inappropriate resuscitation; Patient/carer reported outcomes (satisfaction); Preferred and actual place of care; Length of stay

Study	Hui 2014 ³⁵
Study type	Non-randomised comparative study
Number of studies (number of participants)	1 (n=366)
Countries and setting	Conducted in USA; Setting: The Supportive Care Centre operated 5 days per week and saw approximately 25 patients per day. It was staffed by 2 palliative care specialists who were supported by an interdisciplinary team of nurses and a social worker.
Line of therapy	Not applicable
Duration of study	Intervention + follow up: 1 year (2009-2010)
Method of assessment of guideline condition	Adequate method of assessment/diagnosis
Stratum	Adults (aged 18 years or over):
Subgroup analysis within study	Not applicable
Inclusion criteria	All adult patients in the Houston area who died of advanced cancer between 9/1/2009 and 2/28/2010, who had received a palliative care referral, and had contact with the cancer centre within the last 3 months of life.
Exclusion criteria	Patients who transferred care to outside oncologists, relocated to another city or lost to follow-up

Study

 \odot

Study	Hui 2014 ³⁵
Recruitment/selection of patients	The inclusion/exclusion criteria were specifically chosen such that the investigators were able to reliably capture their medical information in the last months of life
Age, gender and ethnicity	Age - Median (range): 61 (23-87). Gender (M:F): 174/192. Ethnicity: 228 white, 82 black, 53 Hispanic, 19 Asian, 4 others
Further population details	1. Any specific population: Not applicable
Extra comments	Most common type of cancer was gastrointestinal, followed by respiratory in both the intervention and control group.
Indirectness of population	No indirectness
Interventions	 (n=120) Intervention 1: Early referral to (or provision of) palliative care services. Early referral to palliative care (> 3 months between first palliative care consultation and death). The Supportive Care Centre operated 5 days per week and saw approximately 25 patients per day. It was staffed by 2 palliative care specialists who were supported by an interdisciplinary team of nurses and a social worker. Patients referred to the palliative care mobile team in the inpatient setting were managed similarly by the same team of palliative care specialists following common clinical pathways. Duration > 3 months. Concurrent medication/care: Not stated Comments: The 3-month cut-off was chosen because the median time from referral to death to the outpatient clinic was 3 months. (n=246) Intervention 2: Late referral to (or provision of) palliative care services. Late referral to palliative care specialists who were supported by an interdisciplinary team of nurses and a social worker. Patients referred to the palliative care services (< 3 months between first palliative care consultation and death). The Supportive Care Centre operated 5 days per week and saw approximately 25 patients per day. It was staffed by 2 palliative care specialists who were supported by an interdisciplinary team of nurses and a social worker. Patients referred to the palliative care specialists following common clinical pathways. Duration < 3 months. Concurrent medication/care: Not stated Comments: The 3-month cut-off was chosen because the median time from referral to death to the outpatient clinic was approximately 3 months. (n=68) Intervention 3: Early referral to (or provision of) palliative care services. Early referral to palliative care services (> 6 months between first palliative care consultation and death). The Supportive Care Centre operated 5 days per week and saw approximately 25 patients per day. It was staffed by 2 palliative care services (> 6 months between first palliative care consu

Study	Hui 2014 ³⁵
	Comments: The 6-month cut-off was chosen because the median time from referral to hospice to death was 6 months (n=298) Intervention 4: Late referral to (or provision of) palliative care services. Late referral to palliative care services (< 6 months from first consultation to death). The Supportive Care Centre operated 5 days per week and saw approximately 25 patients per day. It was staffed by 2 palliative care specialists who were supported by an interdisciplinary team of nurses and a social worker. Patients referred to the palliative care mobile team in the inpatient setting were managed similarly by the same team of palliative care specialists following common clinical pathways. Duration < 6 months. Concurrent medication/care: Not stated Comments: The 6 months cut-off was chosen as the median time from referral to hospice to death was approximately 6 months
Funding	Other (No relevant financial disclosure for all authors)

RESULTS (NUMBERS ANALYSED) AND RISK OF BIAS FOR COMPARISON: EARLY REFERRAL TO PALLIATIVE CARE SERVICES (> 3 MONTHS BEFORE DEATH) versus LATE REFERRAL TO PALLIATIVE CARE SERVICES (<3 MONTHS BEFORE DEATH)

Protocol outcome 1: Hospitalisation

- Actual outcome for Adults (aged 18 years or over): People with more than 14 days of hospitalisation within 30 days of life; Group 1: 14/120, Group 2: 40/246; Risk of bias: High, Selection - High, Blinding - Low, Incomplete outcome data - Low, Outcome reporting - Low, Measurement - Low, Crossover - Low; Indirectness of outcome: No indirectness

Protocol outcome 2: Number of visits to accident and emergency

- Actual outcome for Adults (aged 18 years or over): People with any number of emergency room visit within 30 days of life; Group 1: 47/120, Group 2: 168/246; Risk of bias: High, Selection - High, Blinding - Low, Incomplete outcome data - Low, Outcome reporting - Low, Measurement - Low, Crossover - Low; Indirectness of outcome: No indirectness

- Actual outcome for Adults (aged 18 years or over): People with 2 or more number of emergency room visits within 30 days of life; Group 1: 12/120, Group 2: 57/246; Risk of bias: High, Selection - High, Blinding - Low, Incomplete outcome data - Low, Outcome reporting - Low, Measurement - Low, Crossover - Low; Indirectness of outcome: No indirectness

Protocol outcome 3: Number of unscheduled admissions

- Actual outcome for Adults (aged 18 years or over): People with any hospital admission within 30 days of life; Group 1: 58/120, Group 2: 200/246; Risk of bias: High, Selection - High, Blinding - Low, Incomplete outcome data - Low, Outcome reporting - Low, Measurement - Low, Crossover - Low; Indirectness of outcome: Serious indirectness

- Actual outcome for Adults (aged 18 years or over): People with 2 or more hospital admissions within 30 days of life; Group 1: 12/120, Group 2: 52/246; Risk of bias: High, Selection - High, Blinding - Low, Incomplete outcome data - Low, Outcome reporting - Low, Measurement - Low, Crossover - Low;

Study

Hui 2014³⁵

Indirectness of outcome: Serious indirectness

Protocol outcome 4: Preferred and actual place of death

- Actual outcome for Adults (aged 18 years or over): Hospital death within 30 days of life; Group 1: 20/120, Group 2: 77/246; Risk of bias: High, Selection

- High, Blinding - Low, Incomplete outcome data - Low, Outcome reporting - Low, Measurement - Low, Crossover - Low; Indirectness of outcome: Serious indirectness

- Actual outcome for Adults (aged 18 years or over): ICU death within 30 days of life; Group 1: 3/120, Group 2: 10/246; Risk of bias: High, Selection - High, Blinding - Low, Incomplete outcome data - Low, Outcome reporting - Low, Measurement - Low, Crossover - Low; Indirectness of outcome: Serious indirectness

Protocol outcome 5: Avoidable/inappropriate admissions to ICU

- Actual outcome for Adults (aged 18 years or over): People with any ICU admission within 30 days of life; Group 1: 7/120, Group 2: 28/246; Risk of bias: High, Selection - High, Blinding - Low, Incomplete outcome data - Low, Outcome reporting - Low, Measurement - Low, Crossover - Low; Indirectness of outcome: Serious indirectness

RESULTS (NUMBERS ANALYSED) AND RISK OF BIAS FOR COMPARISON: EARLY REFERRAL TO PALLIATIVE CARE SERVICES (> 6 MONTHS BEFORE DEATH) versus LATE REFERRAL TO PALLIATIVE CARE SERVICES (< 6 MONTHS BEFORE DEATH)

Protocol outcome 1: Hospitalisation

- Actual outcome for Adults (aged 18 years or over): People with more than 14 days of hospitalisation at within 30 days of life; Group 1: 7/68, Group 2: 47/298; Risk of bias: High, Selection - High, Blinding - Low, Incomplete outcome data - Low, Outcome reporting - Low, Measurement - Low, Crossover - Low; Indirectness of outcome: No indirectness

Protocol outcome 2: Number of visits to accident and emergency

- Actual outcome for Adults (aged 18 years or over): People with any number of emergency room visit at within 30 days of life; Group 1: 28/68, Group 2: 187/298; Risk of bias: High, Selection - High, Blinding - Low, Incomplete outcome data - Low, Outcome reporting - Low, Measurement - Low, Crossover - Low; Indirectness of outcome: No indirectness

- Actual outcome for Adults (aged 18 years or over): People with 2 or more number of emergency room visits at within 30 days of life; Group 1: 6/68, Group 2: 63/298; Risk of bias: High, Selection - High, Blinding - Low, Incomplete outcome data - Low, Outcome reporting - Low, Measurement - Low, Crossover - Low; Indirectness of outcome: No indirectness

Protocol outcome 3: Number of unscheduled admissions

- Actual outcome for Adults (aged 18 years or over): People with any hospital admission at within 30 days of life; Group 1: 35/68, Group 2: 223/298; Risk of bias: High, Selection - High, Blinding - Low, Incomplete outcome data - Low, Outcome reporting - Low, Measurement - Low, Crossover - Low; Indirectness of outcome: Serious indirectness

- Actual outcome for Adults (aged 18 years or over): People with 2 or more hospital admissions at within 30 days of life; Group 1: 9/68, Group 2: 55/298; Risk of bias: High, Selection - High, Blinding - Low, Incomplete outcome data - Low, Outcome reporting - Low, Measurement - Low, Crossover - Low;

	or over): ICU death within 30 days of life; Group 1: 2/68, Group 2: 11/298; Risk of bias: High, Selection - High, ow, Outcome reporting - Low, Measurement - Low, Crossover - Low; Indirectness of outcome: Serious
	e admissions to ICU or over): People with any ICU admission at within 30 days of life; Group 1: 5/68, Group 2: 30/298; Risk of bias: nplete outcome data - Low, Outcome reporting - Low, Measurement - Low, Crossover - Low; Indirectness of
Protocol outcomes not reported by the study	Quality of life; Number of hospital visits; Use of community services; Length of survival; Staff satisfaction; Inappropriate resuscitation; Patient/carer reported outcomes (satisfaction); Preferred and actual place of care; Length of stay.
Study	Nieder 2016 ⁶⁴
Study type	Non-randomised comparative study
Number of studies (number of participants)	1 (n=286)
Countries and setting	Conducted in Norway; Setting: Nordland Hospital Trust area.
Line of therapy	Not applicable
Duration of study	Other: January 1, 2006 to December 31, 2014
Method of assessment of guideline condition	Adequate method of assessment/diagnosis: Retrospective study of all patients who died from Non-small cell lung cancer. The majority of the patients (67%) died within 12 months from diagnosis.
Stratum	Overall
Subgroup analysis within study	Not applicable
Inclusion criteria	All patients who died from NSCLC.
Exclusion criteria	Not reported
Recruitment/selection of patients	Used electronic patient records of Nordland Hospital Trust to identify all patients treated for histologically

Indirectness of outcome: Serious indirectness

Study

Protocol outcome 4: Preferred and actual place of death

Hui 2014³⁵

- Actual outcome for Adults (aged 18 years or over): Hospital death within 30 days of life; Group 1: 12/68, Group 2: 85/298; Risk of bias: High, Selection -High, Blinding - Low, Incomplete outcome data - Low, Outcome reporting - Low, Measurement - Low, Crossover - Low; Indirectness of outcome: Serious indirectness

70

Study	Nieder 2016 ⁶⁴
	confirmed NSCLC and selected those who died from their disease during the time period January 1, 2006 to December 31, 2014. The initial diagnosis could have been made earlier.
Age, gender and ethnicity	Age - Median (range): 64 (47-89) early palliative care group; 66 (48-89) late palliative care. Gender (M:F): 59/40. Ethnicity: Not reported
Further population details	1. Any specific population: Not applicable
Indirectness of population	Serious indirectness: Only 67% died within 12 months from diagnosis.
Interventions	 (n=22) Intervention 1: Early referral to (or provision of) palliative care services. Palliative care team involved 3 months before death or earlier. Duration Not applicable. Concurrent medication/care: Not reported. Indirectness: No indirectness Comments: Unclear earliest palliative care. (n=77) Intervention 2: Late referral to (or provision of) palliative care services. Palliative Care Team involved only during the last phase of the incurable disease, < 3 months. Duration Not applicable. Concurrent medication/care: Not reported. Indirectness: No indirectness: No indirectness: No indirectness.
Funding	No funding

RESULTS (NUMBERS ANALYSED) AND RISK OF BIAS FOR COMPARISON: EARLY REFERRAL TO (OR PROVISION OF) PALLIATIVE CARE SERVICES versus LATE REFERRAL TO (OR PROVISION OF) PALLIATIVE CARE SERVICES

Protocol outcome 1: Hospitalisation

- Actual outcome: Hospitalisation in the last three months of life; Group 1: 16/22 (73%), Group 2: 75/77 (97%)

Risk of bias: All domain - High, Selection - High, Blinding - Low, Incomplete outcome data - Low, Outcome reporting - Low, Measurement - Low, Crossover - Low, Subgroups - Low; Indirectness of outcome: No indirectness; Baseline details: Significantly different age reported and number of treatment lines. However this significant difference also includes the analysis for patients who received no palliative care as well

Protocol outcome 2: Preferred and actual place of death

- Actual outcome: Hospital death; Group 1: 7/22 (32%), Group 2: 37/77 (48%)

Risk of bias: All domain - High, Selection - High, Blinding - Low, Incomplete outcome data - Low, Outcome reporting - Low, Measurement - Low, Crossover - Low, Subgroups - Low; Indirectness of outcome: Serious indirectness, Comments: Place of death reported but does not report preferred place of death for comparison; Baseline details: Significantly different age reported and number of treatment lines. However this significant difference also includes the analysis for patients who received no palliative care as well

Protocol outcome 3: length of survival

- Actual outcome: Overall survival; Group 1: Median 14.0 months Group 2: Median 6.7 months, p=0.001

Study Risk of bias: All domain – Very high, Selection	
Risk of bias: All domain - Very high, Selection	
Risk of bias: All domain – Very high, Selection - High, Blinding - Low, Incomplete outcome data - Low, Outcome reporting - High, Measurement - Low, Crossover - Low, Subgroups - Low; Indirectness of outcome: No indirectness; Baseline details: Significantly different age reported and number of treatment lines. However this significant difference also includes the analysis for patients who received no palliative care as well	
Protocol outcomes not reported by the study	Quality of life; Number of hospital visits; Number of visits to accident and emergency; Number of unscheduled admissions; Use of community services; Preferred and actual place of death; Staff satisfaction; Avoidable/inappropriate admissions to ICU; Inappropriate resuscitation; Patient/carer reported outcomes (satisfaction); Length of stay
Study	Poulose 2013 ⁶⁸
Study type	Non-randomised comparative study
Number of studies (number of participants)	1 (n=842)
Countries and setting	Conducted in China; Setting: National Cancer Centre Singapore.
Line of therapy	Not applicable
Duration of study	Other: January 1, 2007, to December 31, 2007
Method of assessment of guideline condition	Adequate method of assessment/diagnosis: Retrospective study of all patients who died following referral to specialist palliative care. 86.6% of patients had a diagnosis of terminal cancer. Median time of death was 29 days after referral.
Stratum	Overall
Subgroup analysis within study	Not applicable
Inclusion criteria	Decedents who were referred to and seen by the palliative care specialists.
Exclusion criteria	Not reported
Recruitment/selection of patients	Used electronic patient records of National Cancer Centre Singapore to identify all patients referred to the service from January 1, 2007, to December 31, 2007, and seen by the palliative care specialists.
Age, gender and ethnicity	Age - Median (range): 67 (13-101). Gender (M:F): 405/437. Ethnicity: Chinese 87%
Further population details	1. Any specific population: Not applicable
Indirectness of population	Serious indirectness: Median time from referral to death 29 day – range 1-1235.
Interventions	(n=NA) Intervention 1: Early referral to (or provision of) palliative care services. Palliative care referral ≥30 days before death. Duration Not applicable. Concurrent medication/care: Not reported. Indirectness: No indirectness Comments: Number of patients with early referral not reported

Study	Poulose 2013 ⁶⁸
	(n=NA) Intervention 2: Late referral to (or provision of) palliative care services. Palliative care referral <30 days before death. Duration Not applicable. Concurrent medication/care: Not reported. Indirectness: No indirectness. Comments: Number of patients with late referral not reported
Funding	Dr. Do was supported by an A*STAR infrastructure grant to the Program in Health Services and Systems Research, Duke-NUS Graduate Medical School Singapore.
RESULTS (NUMBERS ANALYSED) AND F	RISK OF BIAS FOR COMPARISON: EARLY REFERRAL TO (OR PROVISION OF) PALLIATIVE CARE

RESULTS (NUMBERS ANALYSED) AND RISK OF BIAS FOR COMPARISON: EARLY REFERRAL TO (OR PROVISION OF) PALLIATIVE CARE SERVICES versus LATE REFERRAL TO (OR PROVISION OF) PALLIATIVE CARE SERVICES

Protocol outcome 1: Preferred and actual place of death

- Actual outcome for Adults (aged 18 years or over): Home death (males); Group 1: OR 2.21 (1.34-3.67), Group 2: OR 1; Risk of bias: High, Selection - High, Blinding - Low, Incomplete outcome data - Low, Outcome reporting - Low, Measurement - Low, Crossover - Low; Indirectness of outcome: Serious indirectness

- Actual outcome for Adults (aged 18 years or over): Home death (females); Group 1: OR 3.33 (2.07-5.35), Group 2: OR 1; Risk of bias: High, Selection - High, Blinding - Low, Incomplete outcome data - Low, Outcome reporting - Low, Measurement - Low, Crossover - Low; Indirectness of outcome: Serious indirectness

- Actual outcome for Adults (aged 18 years or over): Inpatient hospice death (males); Group 1: OR 2.02 (1.13-3.60), Group 2: OR 1; Risk of bias: High, Selection - High, Blinding - Low, Incomplete outcome data - Low, Outcome reporting - Low, Measurement - Low, Crossover - Low; Indirectness of outcome: Serious indirectness

- Actual outcome for Adults (aged 18 years or over): Inpatient hospice death (females); Group 1: OR 2.69 (1.55-4.66), Group 2: OR 1; Risk of bias: High, Selection - High, Blinding - Low, Incomplete outcome data - Low, Outcome reporting - Low, Measurement - Low, Crossover - Low; Indirectness of outcome: Serious indirectness

Protocol outcomes not reported by the	Quality of life; Number of hospital visits; Number of visits to accident and emergency; Number of
study	unscheduled admissions; Use of community services; Length of survival; Staff satisfaction;
	Avoidable/inappropriate admissions to ICU; Inappropriate resuscitation; Patient/carer reported outcomes
	(satisfaction); Length of stay

Appendix E: Forest plots

E.1 Early referral to (or provision of) palliative care services versus late referral to (or provision of) palliative care services in people in their last year of life

5 E.1.1 Early (> 3 months between first palliative care consultation and death) versus 6 late (< 3 months between first palliative care consultation and death) referral to 7 palliative care services

Figure 3: Number of unscheduled admissions (inpatient hospice utilisation) up to death

	Earl	y	Late	e	Risk Ratio		Risk	Ratio	
Study or Subgroup	Events	Total	Events	Total	M-H, Fixed, 95% Cl		M-H, Fixe	d, 95% Cl	
Amano 2015	40	54	99	211	1.58 [1.28, 1.95]			+	
						0.01	0.1	1 10	100
							Favours Late	Favours Early	

Figure 4: Preferred and actual place of death (Hospital deaths)

	Earl	у	Late	9		Risk Ratio	Risk Ratio
Study or Subgroup	Events	Total	Events	Total	Weight	M-H, Fixed, 95% Cl	M-H, Fixed, 95% Cl
Amano 2015	54	54	211	211	56.6%	1.00 [0.97, 1.03]	•
Hui 2014	20	120	77	246	32.8%	0.53 [0.34, 0.83]	
Nieder 2016	7	22	37	77	10.7%	0.66 [0.34, 1.27]	
Total (95% CI)		196		534	100.0%	0.81 [0.71, 0.93]	•
Total events	81		325				
Heterogeneity: Chi² = Test for overall effect:				01); I²=	99%		0.01 0.1 1 10 10 Favours Early Favours Late

Figure 5: Number of visits to accident and emergency (People with ≥2 emergency room visits) within last 30 days of life

	Earl	y	Late	e		Risk Ratio		Risk Ratio	
Study or Subgroup	Events	Total	Events	Total	Weight	M-H, Fixed, 95% Cl		M-H, Fixed, 95% Cl	
Amano 2015	6	54	10	211	9.8%	2.34 [0.89, 6.17]		_ +	
Hui 2014	12	120	57	246	90.2%	0.43 [0.24, 0.77]			
Total (95% CI)		174		457	100.0%	0.62 [0.38, 1.00]		•	
Total events	18		67						
Heterogeneity: Chi ² =	8.75, df =	1 (P =	0.003); l ^a	'= 89%			0.01		10
Test for overall effect:	Z=1.97 ((P = 0.0)5)				0.01	Favours Early Favours Late	10

Figure 6: Number of unscheduled admissions at hospital (People with ≥2 hospital admissions) within last 30 days of life

•	Earl	у	Late	e		Risk Ratio	Risk Ratio
Study or Subgroup	Events	Total	Events	Total	Weight	M-H, Fixed, 95% Cl	I M-H, Fixed, 95% CI
Amano 2015	2	54	19	211	18.5%	0.41 [0.10, 1.71]]
Hui 2014	12	120	52	246	81.5%	0.47 [0.26, 0.85]	j –
Total (95% CI)		174		457	100.0%	0.46 [0.27, 0.80]	1 •
Total events	14		71				
Heterogeneity: Chi ² =	0.03, df=	1 (P =	0.86); l ^z =	= 0%			
Test for overall effect:	Z = 2.78	(P = 0.0	005)				0.01 0.1 1 10 1 Favours Early Favours Late

Figure 7: Hospitalisation (People with >14 days of hospital admission) within last 30 days of life

•	Earl	у	Late	e		Risk Ratio		Risk Ratio		
Study or Subgroup	Events	Total	Events	Total	Weight	M-H, Fixed, 95% Cl		M-H, Fixed, 95% C	1	
Amano 2015	29	54	142	211	68.8%	0.80 [0.61, 1.04]				
Hui 2014	14	120	40	246	31.2%	0.72 [0.41, 1.27]				
Total (95% CI)		174		457	100.0%	0.77 [0.60, 0.99]		•		
Total events	43		182							
Heterogeneity: Chi ² =	0.12, df=	1 (P =	0.73); l² :	= 0%			0.01		10	10
Test for overall effect:	Z= 2.00	(P = 0.0)5)				0.01	Favours Early Favours		10

Figure 8: Avoidable/inappropriate admissions to ICU (People with any ICU admissions)

	Earl	y	Late	9		Risk Ratio		Risk Ratio	
Study or Subgroup	Events	Total	Events	Total	Weight	M-H, Fixed, 95% CI		M-H, Fixed, 95% Cl	
Amano 2015	3	54	21	211	31.8%	0.56 [0.17, 1.80]			
Hui 2014	7	120	28	246	68.2%	0.51 [0.23, 1.14]			
Total (95% CI)		174		457	100.0%	0.53 [0.27, 1.02]		-	
Total events	10		49						
Heterogeneity: Chi² = Test for overall effect:	•			= 0%			L 0.01	0.1 1 10 Favours Early Favours Late	10

Figure 9: Number of visits to accident and emergency (people with any number of emergency room visits) within last 30 days of life

	Early	y	Late	•	Risk Ratio	Risk Ratio
Study or Subgroup	Events	Total	Events	Total	M-H, Fixed, 95% Cl	M-H, Fixed, 95% Cl
Hui 2014	47	120	168	246	0.57 [0.45, 0.73]	
						0.01 0.1 1 10 100 Favours Early Favours Late

Figure 10: Number of unscheduled admissions at hospital (People with any number of hospital admissions) within last 30 days of life

	Earl	у	Late	e	Risk Ratio		Risk	Ratio	
Study or Subgroup	Events	Total	Events	Total	M-H, Fixed, 95% CI		M-H, Fixe	d, 95% Cl	
Hui 2014	58	120	200	246	0.59 [0.49, 0.72]		+		
						0.01	01		100
						0.01	Favours Early		100

Figure 11: Preferred and actual place of death (ICU deaths)

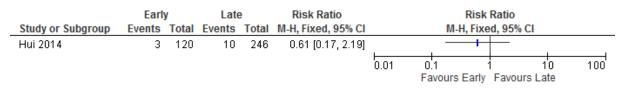
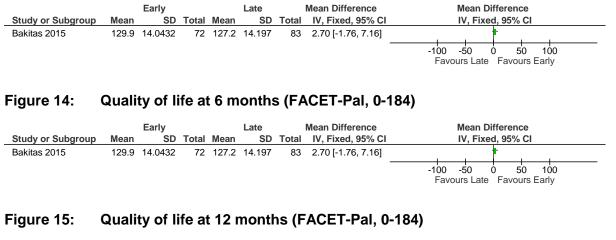


Figure 12: Hospitalisation (Hospitalised in the last 3 months of life)

	Earl	у	Late	e		Risk Ratio		Ris	(Ratio		
Study or Subgroup	Events	Total	Events	Total	Weight	M-H, Fixed, 95% CI		M-H, Fix	ed, 95%	CI	
Nieder 2016	16	22	75	77		0.75 [0.58, 0.97]		+	-		
							0.01	0.1	1	10	10
								Favours early	Favou	irs late	

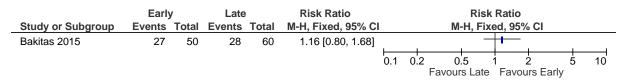
E.1.2 Early (within 30 days of diagnosis of advanced cancer) versus late (> 3 months of diagnosis of advanced cancer) referral to palliative care services

Figure 13: Quality of life at 3 months (FACET-Pal, 0-184)



		Early			Late		Mean Difference	Mean Difference
Study or Subgroup	Mean	SD	Total	Mean	SD	Total	IV, Fixed, 95% CI	IV, Fixed, 95% Cl
Bakitas 2015	129.9	14.4262	72	129.1	15.1129	83	0.80 [-3.86, 5.46]	-100 -50 0 50 100 Favours Late Favours Early

Figure 16: Place of death (participants who died at home)



E.1.4 Early (> 6 months between first palliative care consultation and death) versus late (< 6 months between first palliative care consultation and death) referral to palliative care services

Figure 17: Number of visits to accident and emergency (People with any number of emergency room visits) within last 30 days of life

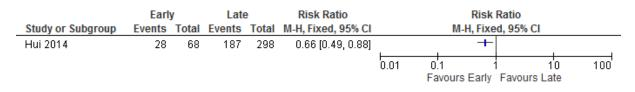


Figure 18: Number of visits to accident and emergency (People with ≥2 emergency room

visits) within last 30 days of life

	Early	y	Late	9	Risk Ratio		Risk	Ratio	
Study or Subgroup	Events	Total	Events	Total	M-H, Fixed, 95% Cl		M-H, Fix	ed, 95% Cl	
Hui 2014	6	68	63	298	0.42 [0.19, 0.92]			-	
						0.01	0.1 Favours Early	1 10 Favours Late	100

Figure 19: Number of unscheduled admissions at hospital (People with any number of hospital admissions) within last 30 days of life



Figure 20: Number of unscheduled admissions at hospital (People with ≥2 hospital admissions) within last 30 days of life

	Earl	y	Late	e	Risk Ratio			Risk Rat	tio	
Study or Subgroup	Events	Total	Events	Total	M-H, Fixed, 95% Cl		M-	H, Fixed, 9	95% CI	
Hui 2014	9	68	55	298	0.72 [0.37, 1.38]			-+		
						0.01	0.1	1	10	100
							Favours	Early Fa	wours Late	

Figure 21: Hospitalisation (People with >14 days of hospital admission) within last 30 days of life

	Earl	у	Late	9	Risk Ratio		Risk Ratio	
Study or Subgroup	Events	Total	Events	Total	M-H, Fixed, 95% Cl		M-H, Fixed, 95% Cl	
Hui 2014	7	68	47	298	0.65 [0.31, 1.38]		-+	
						0.01	0.1 1 10	100
							Favours Early Favours Late	

Figure 22: Preferred and actual place of death (Hospital deaths)

	Early	у	Late	9	Risk Ratio		Risk	Ratio	
Study or Subgroup	Events	Total	Events	Total	M-H, Fixed, 95% CI		M-H, Fix	ed, 95% Cl	
Hui 2014	12	68	85	298	0.62 [0.36, 1.07]		-+	-	
						0.01	0.1 Favours Early	1 10 Favours Late	100

Figure 23: Preferred and actual place of death (ICU deaths)



Figure 24: Avoidable/inappropriate admissions to ICU (People with any ICU admissions) within last 30 days of life

	Earl	y	Late	9	Risk Ratio		Risk	Ratio	
Study or Subgroup	Events	Total	Events	Total	M-H, Fixed, 95% CI		M-H, Fixe	ed, 95% CI	
Hui 2014	5	68	30	298	0.73 [0.29, 1.81]		+	<u> </u>	
						0.01	D.1	1 10	100
						F	avours Early	Favours Late	

E.1.6 Early (palliative care >30 days before death) versus late (palliative care <30 days before death)

1 Figure 25: Preferred and actual place of death (home deaths - male patients) Odds Ratio Odds Ratio Study or Subgroup log[Odds Ratio] SE IV, Fixed, 95% CI IV, Fixed, 95% CI Poulose 2013 0.793 0.2553 2.21 [1.34, 3.65] 0.1 5 0.2 0.5 ż 10 Favours late Favours early 2 3 Figure 26: Preferred and actual place of death (home deaths - female patients) Odds Ratio Odds Ratio Study or Subgroup log[Odds Ratio] SE IV, Fixed, 95% CI IV, Fixed, 95% CI Poulose 2013 1.203 0.2426 3.33 [2.07, 5.36] 0.1 5 0.5 10 0.2 ż Favours late Favours early 4 5 Figure 27: Preferred and actual place of death (inpatient hospice deaths – male patients) Odds Ratio Odds Ratio SE IV, Fixed, 95% CI IV, Fixed, 95% CI Study or Subgroup log[Odds Ratio] Poulose 2013 0.7031 0.2964 2.02 [1.13, 3.61] 0.1 0.2 0.5 5 10 Ż Favours late Favours early 6 7 Figure 28: Preferred and actual place of death (inpatient hospice deaths – female patients) Odds Ratio Odds Ratio IV, Fixed, 95% CI Study or Subgroup log[Odds Ratio] SE IV, Fixed, 95% CI Poulose 2013 0.9895 0.2813 2.69 [1.55, 4.67] 0.1 0.2 0.5 5 10 ż Favours late Favours early 8

9

Appendix F: GRADE tables

Table 14: Clinical evidence profile: Early (> 3 months between first palliative care consultation and death) versus late (< 3 months between first palliative care consultation and death) referral to palliative care services

			Quality asses				No of p			Effect	Quality	Importance
No of studies	Design	Risk of bias	Inconsistency	Indirectness	Imprecision	Other considerations	>3 months	<3 months	Relative (95% Cl)	Absolute	Quality	Importance
Number o	of unscheduled a	admissions (I	npatient hospice	utilisation) (follo	w-up mean 1 yea	ar)						
1	observational studies ^a	no serious risk of bias	no serious inconsistency	no serious indirectness	no serious imprecision	none	40/54 (74.1%)	99/211 (46.9%)	RR 1.58 (1.28 to 1.95)	272 more per 1000 (from 131 more to 446 more)	⊕⊕OO LOW	IMPORTANT
Preferred	and actual plac	e of death (He	ospital death) (fol	ow-up mean 1 y	ear)							
3	observational studies ^a	no serious risk of bias	no serious inconsistency	serious ^b	serious ^c	none		325/534 (60.9%)	RR 0.81 (0.71 to 0.93)	116 fewer per 1000 (from 43 fewer to 176 fewer)	⊕000 VERY LOW	CRITICAL
Number o	of visits to accid	ent and emerg	gency (People wit	h ≥2 emergency	room visits) (fo	llow-up mean 1 ye	ar)					
2	observational studies ^a		no serious inconsistency	no serious indirectness	serious ^c	none	18/174 (10.3%)	67/457 (14.7%)	RR 0.62 (0.38 to 1)	56 fewer per 1000 (from 56 fewer to 0 more)	⊕OOO VERY LOW	IMPORTANT
Number o	of unscheduled a	admissions (F	People with ≥2 hos	spital admissions	s) (follow-up me	an 1 year)						
2	observational studies ^a		no serious inconsistency	serious ^b	serious ^c	None	14/174 (8%)	71/457 (15.5%)		84 fewer per 1000 (from 31 fewer to 113 fewer)	⊕000 VERY LOW	IMPORTANT
Hospitalis	sation (People w	vith >14 days	of hospitalisation) (follow-up mea	n 1 year)							
2	observational studies ^a	no serious risk of bias	no serious inconsistency	no serious indirectness	serious ^c	none		182/457 (39.8%)	RR 0.77 (0.60 to 0.99)	92 fewer per 1000 (from 4 fewer to 159 fewer)	⊕OOO VERY LOW	IMPORTANT

Avoidat	le/inappropriate	admissions to	DICU (People with	any ICU admiss	sion) (follow-up	mean 1 year)	_					
2	observational studies ^ª	no serious risk of bias	no serious inconsistency	serious ^b	very serious ^c	None	10/174 (5.7%)	49/457 (10.7%)	RR 0.53 (0.27 to 1.02)	50 fewer per 1000 (from 78 fewer to 2 more)	⊕OOO VERY LOW	IMPORTANT
Number	of visits to accid	ent and emer	gency (People wit	th any number o	f emergency roc	om visits)						1
1	observational studies ^ª	no serious risk of bias	no serious inconsistency	no serious indirectness	no serious imprecision	None		168/246 (68.3%)	RR 0.57 (0.45 to 0.73)	294 fewer per 1000 (from 184 fewer to 376 fewer)	⊕⊕OO LOW	IMPORTANT
Number	of unscheduled	admissions (I	People with any he	ospital admissio	n) (follow-up me	ean 1 year)						
1	observational studies ^ª	no serious risk of bias	no serious inconsistency	serious ^b	no serious imprecision	None		200/246 (81.3%)	RR 0.59 (0.49 to 0.72)	333 fewer per 1000 (from 228 fewer to 415 fewer)	⊕000 VERY LOW	IMPORTAN
Preferre	d and actual plac	e of death (IC	:U death) (follow-เ	up mean 1 year)			•	•				•
1	observational studies ^ª	no serious risk of bias	no serious inconsistency	serious ^b	very serious ^c	none	3/120 (2.5%)	10/246 (4.1%)	RR 0.62 (0.17 to 2.19)	15 fewer per 1000 (from 34 fewer to 48 more)	⊕000 VERY LOW	CRITICAL
Hospita	lised in last 3 mo	nths of life (fo	ollow-up mean 1 y	ear)								
1	observational studies ^a	very serious ¹	no serious inconsistency	no serious indirectness	serious ^c	none	16/22 (72.7%)	75/77 (97.4%)	RR 0.75 (0.58 to 0.97)	244 fewer per 1000 (from 29 fewer to 409 fewer)	⊕OOO VERY LOW	IMPORTANT

^a Downgraded by 2 increments if the majority of the evidence was from studies with observational/non-randomised study design ^b Downgraded by 1 increment because the majority of the evidence had indirect outcomes ^c Downgraded by 1 increment if the confidence interval crossed one MID or by 2 increments if the confidence interval crossed both MIDs

Table 15: Clinical evidence profile: Early (> 30 days between diagnosis and referral) versus late (< 3 months between diagnosis and referral) referral to palliative care services

Quality assessment	No of patients	Effect	Quality	Importance
			لــــــــــــ	

5

6

No of studies	Design	Risk of bias	Inconsistency	Indirectness	Imprecision	Other considerations	Early	Late	Relative (95% Cl)	Absolute		
Quality of	life (FACIT-PA	L) (follow-up m	nean 3 months; rang	ge of scores: 0-18	4; Better indi	cated by higher va	lues)					
1	randomised trials	serious ^a	no serious inconsistency	no serious indirectness	serious ^b	none	72	83	-	MD 2.7 higher (1.76 lower to 7.16 higher)	⊕⊕OO LOW	CRITICAL
Quality of	life (FACIT-PA	L) (follow-up m	nean 6 months; rang	ge of scores: 0-18	4; Better indi	cated by higher va	lues)					
1	randomised trials	serious ^a	no serious inconsistency	no serious indirectness	serious ^b	none	72	83	-	MD 2.7 higher (1.76 lower to 7.16 higher)	⊕⊕OO LOW	CRITICAL
Quality of	life (FACIT-PA	L) (follow-up m	nean 12 months; rar	nge of scores: 0-1	84; Better ind	dicated by lower va	lues)					
1	randomised trials	serious ^a	no serious inconsistency	no serious indirectness	serious ^b	none	72	83	-	MD 0.8 higher (3.86 lower to 5.46 higher)	⊕⊕OO LOW	CRITICAL
Preferred	and actual pla	ce of death (pa	rticipants who died	at home) (follow-	up until deat	h)				•		
1	randomised trials	no serious risk of bias	no serious inconsistency	serious ^c	serious ^b	none		28/60 (46.7%)	RR 1.16 (0.8 to 1.68)	75 more per 1000 (from 93 fewer to 317 more)	⊕⊕OO LOW	CRITICAL

^a Downgraded by 1 increment if the majority of the evidence was at high risk of bias, and downgraded by 2 increments if the majority of the evidence was at very high risk of bias ^b Downgraded by 1 increment if the confidence interval crossed one MID or by 2 increments if the confidence interval crossed both MIDs ^c Downgraded by 1 increment because the majority of the evidence had indirect outcomes

Table 16: Clinical evidence profile: Early (> 6 months between first palliative care consultation and death) versus late (< 6months between first palliative care consultation and death) referral to palliative care services

			Quality assess	nent			No of p	oatients		Effect		
No of studies	Design	Risk of bias	Inconsistency	Indirectness	Imprecision	Other considerations	Early	Late	Relative (95% Cl)	Absolute	Quality	Importance
Number of	f visits to accide	nt and emerge	ency (People with	any number of er	nergency roo	om visits) (>6 mon	ths vers	us <6 m	onths) (follow	-up mean 1 years)		
				no serious indirectness	serious ^b	none		187/298 (62.8%)		213 fewer per 1000 (from 75 fewer to 320 fewer)	⊕OOO VERY	IMPORTANT

											LOW	
umber	of visits to accide	ent and emerg	jency (People with	≥2 emergency ro	om visits) (>	6 months versus <	6 month	ns) (follo	w-up mean 1 y	/ears)		
1	observational studies ^ª	no serious risk of bias	no serious inconsistency	no serious indirectness	serious ^b	none	6/68 (8.8%)	63/298 (21.1%)		123 fewer per 1000 (from 17 fewer to 171 fewer)	⊕000 VERY LOW	IMPORTAN
Number	of unscheduled a	dmissions (P	eople with any hos	pital admission)	(>6 months v	/ersus <6 months)	(follow-	up meai	n 1 years)			
1	observational studies ^ª	no serious risk of bias	no serious inconsistency	serious ^c	serious ^b	none		223/298 (74.8%)	RR 0.69 (0.54 to 0.87)	232 fewer per 1000 (from 97 fewer to 344 fewer)	⊕000 VERY LOW	IMPORTAN
Number	of unscheduled a	dmissions (P	eople with ≥2 hosp	ital admissions)	(>6 months v	/ersus <6 months)	(follow-	up mear	n 1 years)			
1	observational studies ^ª	no serious risk of bias	no serious inconsistency	serious ^c	very serious ^ь	none	9/68 (13.2%)	55/298 (18.5%)	RR 0.72 (0.37 to 1.38)	52 fewer per 1000 (from 116 fewer to 70 more)	⊕OOO VERY LOW	IMPORTAN
Hospital	isation (People w	ith >14 days o	of hospitalisation) (>6 months versu	s <6 months) (follow-up mean	1 years)					
1	observational studies ^ª	no serious risk of bias	no serious inconsistency	no serious indirectness	very serious ^ь	none		47/298 (15.8%)	RR 0.65 (0.31 to 1.38)	55 fewer per 1000 (from 109 fewer to 60 more)	⊕000 VERY LOW	IMPORTAN
Preferre	d and actual place	e of death (Ho	ospital death) (>6 m	onths versus <6	months) (fol	low-up mean 1 yea	irs)					•
1	observational studies ^a	no serious risk of bias	no serious inconsistency	serious ^c	serious ^b	none		85/298 (28.5%)		108 fewer per 1000 (from 183 fewer to 20 more)	⊕000 VERY LOW	CRITICAL
Preferre	d and actual place	e of death (IC	U death) (>6 month	s versus <6 mon	ths) (follow-u	up mean 1 years)						
1	observational studies ^a	no serious risk of bias	no serious inconsistency	serious ^c	very serious ^b	none	2/68 (2.9%)	11/298 (3.7%)	RR 0.8 (0.18 to 3.51)	7 fewer per 1000 (from 30 fewer to 93 more)	⊕OOO VERY LOW	CRITICAL
Avoidab	le/inappropriate a	dmissions to	ICU (People with a	ny ICU admissio	n) (>6 month	s versus <6 month	is) (follo	w-up me	ean 1 years)			
1	observational studies ^ª	no serious risk of bias	no serious inconsistency	serious ^c	very serious ^ь	none	5/68 (7.4%)	30/298 (10.1%)	RR 0.73 (0.29 to 1.81)	27 fewer per 1000 (from 71 fewer to 82 more)	⊕OOO VERY LOW	IMPORTAN

End of Life Care for adults service delivery: DRAFT FOR CONSULTATION Early versus late referral to (or provision of) palliative care services

^a Downgraded by 2 increments if the majority of the evidence was from studies with observational/non-randomised study design.

^b Downgraded by 1 increment if the confidence interval crossed one MID or by 2 increments if the confidence interval crossed both MIDs ^c Downgraded by 1 increment because the majority of the evidence had indirect outcomes

Table 17: Clinical evidence profile: Early (palliative care >30 days before death) versus late (palliative care <30 days before death)

			Quality assessme	nt			No of patient		Effect			
No of studies	Design	Risk of bias	Inconsistency	Indirectness	Imprecision	Other considerations	Early L	ate	Relative (95% CI)	Absolute	-	Importance
Place of de	eath (males who die	ed at home)										
1	observational studies	no serious risk of bias ^a	no serious inconsistency		no serious imprecision	none	824		OR 2.21 (1.34 to 3.65)	-	⊕000 VERY LOW	CRITICAL
Place of de	eath (females who o	died at home)	• •			• •						
1	observational studies	no serious risk of bias ^a	no serious inconsistency		no serious imprecision	none	824		OR 3.33 (2.07 to 5.36)	-	⊕000 VERY LOW	CRITICAL
Place of de	eath (males who die	ed at inpatient hos	pice)									
1	observational studies	no serious risk of bias ^a	no serious inconsistency	serious ^b	serious ^c	none	824		OR 2.02 (1.13 to 3.61)	-	⊕000 VERY LOW	CRITICAL
Place of de	eath (females who d	died at inpatient h	ospice)									
1	observational studies	no serious risk of bias ^a	no serious inconsistency		no serious imprecision	none	824		OR 2.69 (1.55 to 4.67)	-	⊕000 VERY LOW	CRITICAL

^a Downgraded by 2 increments if the majority of the evidence was from studies with observational/non-randomised study design
 ^b Downgraded by 1 increment because the majority of the evidence had indirect outcomes
 ^c Downgraded by 1 increment if the confidence interval crossed one MID or by 2 increments if the confidence interval crossed both MIDs

© NICE 2017. All rights reserved. Subject to Notice of rights.

End of Life Care for adults service delivery: DRAFT FOR CONSULTATION Early versus late referral to (or provision of) palliative care services

Appendix G: Excluded studies

2 G.1 Excluded clinical studies

\sim
`≺

1

Table 18: Studies excluded from the clinical review

Adams 20091Inappropriate study designAlsiardy 20102Inappropriate study designAnsell 20074Inappropriate study designBaek 20115Inappropriate study designBaiwah 20165Inappropriate study designBaiwah 20165Inappropriate intervention (inappropriate definition of 'early' and 'late')Bennett 20168Inappropriate study designBiackhall 20169Inappropriate study designBruera 201210Inappropriate study designBruera 201211Inappropriate study designBruera 201212Inappropriate study designBruera 201213Inappropriate study designCaissie 201413Incorrect interventionsCarapbell 200414Incorrect interventionsCaraptell 200414Inappropriate study designCharalambous 201415Inappropriate study designChristakis 199417Inappropriate study designCostantini 19919Inappropriate study designDevi 201121Inappropriate study designDiamond 201622Inappropriate study designDiamond 201623Inappropriate study designGhazali 201146Not review populationGlare 2011273Inappropriate study designGreenvold 201737Inappropriate study designGreenvold 201737Inappropriate study designGreenvold 201737Inappropriate study designGreenvold 201738Inappropriate study designGreenvold 201739Inappropriate study designGreenvold 201739Inappropriate study designGreenvold 201739Inappropriate c	Study	Exclusion reason
Ansell 20074Inappropriate study designBaek 20115Inappropriate study designBajwah 20156Inappropriate intervention (inappropriate definition of 'early' and 'late')Bennett 20168Inappropriate intervention (inappropriate definition of 'early' and 'late')Bennett 20168Inappropriate study designBlackhall 20169Inappropriate study designBroom 201210Inappropriate study designBruera 201211Inappropriate study designBuchman 201612Inappropriate study designCaissie 201413Incorrect interventionsCarpenter 201715Inappropriate outcomeCharalambous 201416Inappropriate study designChratalambous 201416Inappropriate study designCostantini 199918Inappropriate study designCostantini 2018(Costantini, 2018(Costantini, 2018/4/3)Inappropriate study designDevi 201121Inappropriate study designDiamond 201622Inappropriate study designFink 201524Inappropriate study designFukui 201125Inappropriate study designFukui 201125Inappropriate study designFukui 201125Inappropriate study designGreer 201228Inappropriate study designGreer 201228Inappropriate study designGreer 201228Inappropriate comparisonGreer 201229Inappropriate comparisonGreer 201229Inappropriate comparisonGreer 201229Inappropriate comparisonGreer 201229Inappropriate comparisonGreer 201290Inappropriate comparison<	Adams 2009 ¹	Inappropriate study design
Baek 20115Inappropriate study designBajwah 20156Inappropriate intervention (inappropriate definition of 'early' and 'late')Bennett 20168Inappropriate study designBlackhall 20169Inappropriate study designBruera 201210Inappropriate study designBruera 201211Inappropriate study designBuchnan 201612Inappropriate study designCaissie 201413Incorrect interventionsCarpenter 201715Inappropriate study designChristakis 199417Inappropriate study designCostantini 2018[Costantini, 2018[Costantini, 2018[Costantini, 2018]Inappropriate study designDevi 201125Inappropriate study designDireskens 200823Inappropriate study designFink 201524Inappropriate study designFink 201524Inappropriate study designFink 201524Inappropriate study designFink 201524Inappropriate study designFink 201525Inappropriate study designFink 201524Inappropriate study designFink 201525Inappropriate study designFink 201526Inappropriate study designFink 201525Inappropriate study designGarear 2012256Inappropriate study designGreer 2012257Inappropriate comparisonGreer 2012258Inappropriate comparisonGreenvold 201779Inappropriate comparisonGreenvold 201779Inappropriate study design - study protocolHaun 201733Inappropriate study design - study protocolHaun 201733Inappropriate study design - study prot	Alsirafy 2010 ²	Inappropriate study design
Bajwah 2015 ⁶ Inappropriate intervention (inappropriate definition of 'early' and 'late')Bennett 2016 ⁸ Inappropriate study designBlackhall 2016 ⁹ Inappropriate study designBroem 2012 ¹⁰ Inappropriate study designBruera 2012 ¹¹ Inappropriate study designBuchman 2016 ¹² Inappropriate study designCaissie 2014 ¹³ Incorrect interventionsCarpenter 2017 ¹⁵ Inappropriate study designChristakis 1994 ¹⁷ Inappropriate study designChristakis 1994 ¹⁷ Inappropriate study designCostantini 2018(Costantini, 2018 #3547)Inappropriate study designDevi 2011 ²¹ Inappropriate study designDiamond 2016 ²² Inappropriate study designDireskens 2008 ²³ Inappropriate study designFink 2015 ²⁴ Inappropriate study designGhazali 2011 ²⁵ Inappropriate study designGenevold 2017 ²⁹ Inappropriate study designGreen vold 2017 ²⁹ Inappropriate study designGroenvold 2017 ²⁹ Inappropriate study designGroenvold 2017 ³¹ Inappropriate study designGroenvold 2017 ²⁹ Inappropriate comparisonGreenvold 2017 ²⁹ Inappropriate study designGroenvold 2017 ²⁹ Inappropriate comparisonGroenvold 2017 ³¹ Inappropriate study design - study protocolHaun 2017 ³² Inappropriate study design - study prot	Ansell 2007 ⁴	Inappropriate study design
Itale")Bennett 2016*Inappropriate study designBlackhall 2016*Inappropriate study designBroom 2012**Inappropriate study designBruera 2012**Inappropriate study designBuchman 2016**Inappropriate study designCaissie 2014**Incorrect interventionsCampbell 2004**Incorrect interventionsCarpenter 2017**Inappropriate study designChristakis 1994**Inappropriate study designCostantini 2018/Costantini, 2018***Inappropriate study designCostantini 2018/Costantini, 2018*****Inappropriate study designDevi 2011***Inappropriate study designDiamond 2016************************************	Baek 2011 ⁵	Inappropriate study design
Blackhall 2016 ⁹ Inappropriate comparisonBroom 2012 ¹⁰ Inappropriate study designBruera 2012 ¹¹ Inappropriate study designBuchman 2016 ¹² Inappropriate study designCaissie 2014 ¹³ Incorrect interventionsCampbell 2004 ¹⁴ Incorrect interventionsCarpenter 2017 ¹⁵ Inappropriate study designChristakis 1994 ¹⁷ Inappropriate study designCostantini 1999 ¹⁸ Inappropriate study designCostantini 2018(Costantini, 2018 ⁴¹⁵ Inappropriate study design . No comparisonDevi 2011 ²¹ Inappropriate study designDiamod 2016 ²² Inappropriate study designDiamod 2016 ²² Inappropriate study designFink 2015 ²⁴ Inappropriate study designFink 2015 ²⁴ Inappropriate study designGreen vold 2017 ²⁶ Not review populationGlare 2013 ²⁷ Inappropriate comparisonGroen vold 2017 ²⁸ Inappropriate comparisonGroen vold 2017 ²⁹ Inappropriate comparisonGroen vold 2017 ²⁹ Inappropriate comparisonGuatilake 2014 ³¹ Inappropriate comparisonGuatilake 2014 ³³ Inappropriate comparisonHermans 2017 ³³ Inappropriate study design - study protocolHaun 2017 ⁵² Inappropriate comparisonHermans 2017 ³³ Inappropriate study design - study protocolHaun 2017 ³⁴ Inappropriate study design - study protocolHumphreys 2014 ³⁷ Inappropriate study design - study protocolHaun 2017 ³³ Inappropriate interventionHigginson 200	Bajwah 2015 ⁶	
Broom 201210Inappropriate study designBruera 201211Inappropriate study designBuchman 201612Inappropriate study designCaissie 201413Incorrect interventionsCampbell 200414Incorrect interventionsCarpenter 201715Inappropriate study designChristakis 199417Inappropriate study designCostantini 199918Inappropriate study design. No relevant outcomesCostantini 2018{Costantini, 2018 #3547}Inappropriate study design. No comparisonDevi 201121Inappropriate study designDiamond 201622Inappropriate study designFink 201524Inappropriate study designGiare 201325Inappropriate study designGiare 201326Inappropriate study designGuard 201426Inappropriate study designFink 201524Inappropriate study designGiare 201325Inappropriate study designGreer 201228Inappropriate comparisonGroenvold 201729Inappropriate comparisonGroenvold 201739Inappropriate comparisonGuantilake 2014141Inappropriate comparisonGuantilake 2014341Inappropriate comparisonGroenvold 201739Inappropriate comparisonGuantilake 2014341Inappropriate comparisonGuantilake 2014341Inappropriate comparisonGuantilake 2014341Inappropriate comparisonGuantilake 2014341Inappropriate comparisonHermans 2017333Inappropriate study design - study protocolHaun 2017344Inappropriate interventionHermans 201733	Bennett 2016 ⁸	Inappropriate study design
Bruera 2012 ¹¹ Inappropriate study designBuchman 2016 ¹² Inappropriate study designCaissie 2014 ¹³ Incorrect interventionsCampbell 2004 ¹⁴ Incorrect interventionsCarpenter 2017 ¹⁵ Inappropriate outcomeCharalambous 2014 ¹⁶ Inappropriate study designChristakis 1994 ¹⁷ Inappropriate study designCostantini 1999 ¹⁸ Inappropriate study design. No relevant outcomesCostantini 2018 (Costantini, 2018 #3547)Inappropriate study designDevi 2011 ²¹ Inappropriate study designDiamond 2016 ²² Inappropriate study designDiamond 2016 ²² Inappropriate study designFirk 2015 ²⁴ Inappropriate study designGiare 2013 ²⁷ Inappropriate study designGiare 2012 ²⁸ Inappropriate comparisonGreen vold 2017 ²⁹ Inappropriate comparisonGroenvold 2017 ²⁹ Inappropriate comparisonGroenvold 2017 ²⁹ Inappropriate comparisonGroenvold 2017 ³⁰ Unable to locateGu 2016 ³⁰ Unable to locateGu 2017 ³³ Inappropriate study design - study protocolHaun 2017 ³³ Inappropriate study design - study protocolHaun 2017 ³⁴ Inappropriate study design - study protocolHaun 2017 ³³ Inappropriate study design - study protocolHumphreys 2014 ³¹ Inappropriate study design - study protocolHaun 2017 ³³ Inappropriate study design - study protocolHumphreys 2014 ³¹ Inappropriate study design - study protocolHaun 2017 ³³ Inappropriate interve	Blackhall 2016 ⁹	Inappropriate comparison
Buchman 2016 ¹² Inappropriate study designCaissie 2014 ¹³ Incorrect interventionsCampbell 2004 ¹⁴ Incorrect interventionsCarpenter 2017 ¹⁵ Inappropriate outcomeCharalambous 2014 ¹⁶ Inappropriate study designChristakis 1994 ¹⁷ Inappropriate study designCostantini 1999 ¹⁸ Inappropriate study designCostantini 1999 ¹⁸ Inappropriate study design. No relevant outcomesCostantini 2018 (Costantini, 2018 #3547)Inappropriate study designDevi 2011 ²¹ Inappropriate study designDiamond 2016 ²² Inappropriate study designDiamond 2016 ²² Inappropriate study designFink 2015 ²⁴ Inappropriate study designFink 2015 ²⁴ Inappropriate study designGhazali 2011 ²⁶ Inappropriate study designGreer 2012 ²⁸ Inappropriate comparisonGreer 2012 ²⁸ Inappropriate comparisonGroenvold 2017 ²³ Inappropriate comparisonGroenvold 2017 ³⁰ Unable to locateGuantilake 2014 ³¹ Inappropriate study design - study protocolHaun 2017 ³² Inappropriate study design - study protocolHaun 2017 ³³ Inappropriate study design - study protocolHaun 2017 ³⁴ Inappropriate study design - study protocolHaun 2017 ³⁵ Inappropriate study design - study protocolHaun 2017 ³⁶ Inappropriate study design - study protocolHaun 2017 ³³ Inappropriate study design - study protocolHaun 2017 ³⁴ Inappropriate interventionHigginson 2008 ³⁴ Not revi	Broom 2012 ¹⁰	Inappropriate study design
Caissie 201413Incorrect interventionsCampbell 200414Incorrect interventionsCarpenter 201715Inappropriate outcomeCharalambous 201416Inappropriate study designChristakis 199417Inappropriate study designCostantini 199918Inappropriate study design. No relevant outcomesCostantini 2018{Costantini, 2018{Costantini, 2018{S47}Inappropriate study designDevi 201121Inappropriate study designDiamond 201622Inappropriate study designDiamond 201623Inappropriate study designFink 201524Inappropriate study designFink 201524Inappropriate study designGhazali 201125Inappropriate study designGreer 201228Inappropriate study designGreer 201228Inappropriate comparisonGroenvold 2017{Groenvold, 201729Inappropriate comparison and populationGu 201630Unable to locateGunatilake 201431Inappropriate comparisonHermans 201733Inappropriate comparisonHermans 201734Inappropriate comparisonHermans 201735Inappropriate comparisonHermans 201736Inappropriate comparisonHermans 201737Inappropriate comparisonHermans 201738Inappropriate interventionHugpinson 200834Not review populationHurphreys 201437Inappropriate interventionsHumphreys 201437Inappropriate comparisonHumphreys 201437Inappropriate study designJacobsen 201138Inappropriate study designHumphreys 201437In	Bruera 2012 ¹¹	Inappropriate study design
Campbell 2004 ¹⁴ Incorrect interventionsCarpenter 2017 ¹⁵ Inappropriate outcomeCharalambous 2014 ¹⁶ Inappropriate study designChristakis 1994 ¹⁷ Inappropriate study designCostantini 1999 ¹⁸ Inappropriate study design. No relevant outcomesCostantini 2018{Costantini, 2018 #3547}Inappropriate study design . No comparisonDevi 2011 ²¹ Inappropriate study designDiamond 2016 ²² Inappropriate comparisonDirieskens 2008 ²³ Inappropriate study designFink 2015 ²⁴ Inappropriate study designFink 2015 ²⁴ Inappropriate study designGhazali 2011 ²⁵ Inappropriate study designGreer 2012 ²⁸ Inappropriate comparisonGreer 2012 ²⁸ Inappropriate comparisonGroenvold 2017 ⁷⁹ Inappropriate comparisonGroenvold 2017 ³¹ Inappropriate comparisonGu 2016 ³⁰ Unable to locateGunatilake 2014 ³¹ Inappropriate study design - study protocolHaun 2017 ³² Inappropriate comparisonHermans 2017 ³³ Inappropriate comparisonHermans 2017 ³³ Inappropriate comparisonHuppropriate comparisonInappropriate comparisonHermans 2017 ³³ Inappropriate study design - study protocolHaun 2017 ³² Inappropriate interventionHigginson 2008 ³⁴ Not review populationHupprepriate interventionsIncorrect interventionsHumphreys 2014 ³⁷ Inappropriate study designHumphreys 2014 ³⁷ Inappropriate study design	Buchman 2016 ¹²	Inappropriate study design
Carpenter 201715Inappropriate outcomeCharalambous 201416Inappropriate study designChristakis 199417Inappropriate study designCostantini 199918Inappropriate study design. No relevant outcomesCostantini 2018{Costantini, 2018 #3547}Inappropriate study design . No comparisonDevi 201121Inappropriate study designDiamond 201622Inappropriate comparisonDrieskens 200823Inappropriate study designFink 201524Inappropriate study designFukui 201125Inappropriate study designGlare 201327Inappropriate study designGreer 201228Inappropriate comparisonGroenvold 201729Inappropriate comparisonGroenvold 201730Inappropriate comparisonGuantilake 201431Inappropriate comparisonGuantilake 201431Inappropriate comparisonHermans 201733Inappropriate study design - study protocolHaun 201732Inappropriate study design - study protocolHaun 201733Inappropriate study design - study protocolHui 201636Incorrect interventionHigginson 200834Not review populationHumphreys 201437Inappropriate study design - study protocolHumphreys 201438Incorrect interventionsHumphreys 201437Inappropriate study design	Caissie 2014 ¹³	Incorrect interventions
Charalambous 2014 ¹⁶ Inappropriate study designChristakis 1994 ¹⁷ Inappropriate study designCostantini 1999 ¹⁸ Inappropriate study design. No relevant outcomesCostantini 2018{Costantini, 2018 #3547}Inappropriate study design . No comparisonDevi 2011 ²¹ Inappropriate study designDiamond 2016 ²² Inappropriate comparisonDrieskens 2008 ²³ Inappropriate study designFink 2015 ²⁴ Inappropriate study designFukui 2011 ²⁵ Inappropriate study designGhazali 2011 ²⁶ Not review populationGlare 2013 ²⁷ Inappropriate comparisonGreer 2012 ²⁸ Inappropriate comparisonGroenvold 2017 ²⁹ Inappropriate comparison and populationGuardiake 2014 ³¹ Inappropriate comparison and populationGuotlo ³⁰ Unable to locateGunatilake 2014 ³¹ Inappropriate study design - study protocolHaun 2017 ³² Inappropriate comparisonHermans 2017 ³³ Inappropriate comparisonHumphreys 2014 ³⁷ Inappropriate comparisonHumphreys 2014 ³⁷ Inappropriate comparison	Campbell 2004 ¹⁴	Incorrect interventions
Christakis 1994 ¹⁷ Inappropriate study designCostantini 1999 ¹⁸ Inappropriate study design. No relevant outcomesCostantini 2018{Costantini, 2018 #3547}Inappropriate study design . No comparisonDevi 2011 ²¹ Inappropriate study designDiamond 2016 ²² Inappropriate comparisonDrieskens 2008 ²³ Inappropriate study designFink 2015 ²⁴ Inappropriate study designFink 2011 ²⁵ Inappropriate study designGhazali 2011 ²⁶ Not review populationGlare 2013 ²⁷ Inappropriate comparisonGreer 2012 ²⁸ Inappropriate comparisonGroenvold 2017 {Groenvold, 2017 #3107}Inappropriate comparison and populationGu 2016 ³⁰ Unable to locateGunatilake 2014 ³¹ Inappropriate study design - study protocolHaun 2017 ³² Inappropriate comparisonHermans 2017 ³³ Inappropriate comparisonHermans 2017 ³³ Inappropriate comparisonHumphreys 2014 ³⁷⁷ Inappropriate comparisonHumphreys 2014 ³⁷⁷ Inappropriate comparisonHumphreys 2014 ³⁷³ Inappropriate comparison	Carpenter 2017 ¹⁵	Inappropriate outcome
Costantini 199918Inappropriate study design. No relevant outcomesCostantini 2018{Costantini, 2018 #3547}Inappropriate study design . No comparisonDevi 201121Inappropriate study designDiamond 201622Inappropriate comparisonDrieskens 200823Inappropriate study designFink 201524Inappropriate study designFukui 201125Inappropriate study designGhazali 201126Not review populationGlare 201327Inappropriate comparisonGreer 201228Inappropriate comparisonGroenvold 2017 (Groenvold, 2017 #3107)Inappropriate comparison and populationGu 201630Unable to locateGunatilake 201431Inappropriate study design - study protocolHaun 201732Inappropriate comparisonHermans 200733Inappropriate study design - study protocolHaun 201734Not review populationHigginson 200834Not review populationHumphreys 201437Inappropriate study designHumphreys 201438Inappropriate study design - study protocol	Charalambous 2014 ¹⁶	Inappropriate study design
Costantini 2018{Costantini, 2018 #3547}Inappropriate study design . No comparisonDevi 201121Inappropriate study designDiamond 201622Inappropriate comparisonDrieskens 200823Inappropriate study designFink 201524Inappropriate study designFukui 201125Inappropriate study designGhazali 201125Inappropriate study designGreer 201228Inappropriate study designGreer 201228Inappropriate comparisonGroenvold 2017 {Groenvold, 2017 #3107}Inappropriate comparison and populationGu 201630Unable to locateGunatilake 201431Inappropriate study design - study protocolHaun 201732Inappropriate study design - study protocolHaun 201733Inappropriate study design - study protocolHumphreys 201437Inappropriate comparisonHermans 201733Inappropriate comparisonHorprotiate comparisonInappropriate comparisonJacobsen 201138Inappropriate comparison	Christakis 1994 ¹⁷	Inappropriate study design
2018 #3547}Inappropriate study designDevi 201121Inappropriate study designDiamond 201622Inappropriate comparisonDrieskens 200823Inappropriate study designFink 201524Inappropriate study designFukui 201125Inappropriate study designGhazali 201126Not review populationGlare 201327Inappropriate study designGreer 201228Inappropriate comparisonGroenvold 201799Inappropriate comparisonGroenvold 2017 (Groenvold, 2017 #3107)Inappropriate comparison and populationGu 201630Unable to locateGunatilake 201431Inappropriate study design - study protocolHaun 201732Inappropriate comparisonHermans 201733Inappropriate comparisonHermans 201734Inappropriate study design - study protocolHui 201636Incorrect interventionHui 201636Incorrect interventionsHumphreys 201437Inappropriate study designJacobsen 201138Inappropriate study design	Costantini 1999 ¹⁸	Inappropriate study design. No relevant outcomes
Diamond 2016 ²² Inappropriate comparisonDrieskens 2008 ²³ Inappropriate study designFink 2015 ²⁴ Inappropriate study designFukui 2011 ²⁵ Inappropriate study designGhazali 2011 ²⁶ Not review populationGlare 2013 ²⁷ Inappropriate study designGreer 2012 ²⁸ Inappropriate comparisonGroenvold 2017 ²⁹ Inappropriate comparisonGroenvold 2017 {Groenvold, 2017 #3107}Inappropriate comparison and populationGu 2016 ³⁰ Unable to locateGunatilake 2014 ³¹ Inappropriate comparisonHermans 2017 ³³ Inappropriate interventionHigginson 2008 ³⁴ Not review populationHui 2016 ³⁶ Incorrect interventionsHumphreys 2014 ³⁷ Inappropriate study designJacobsen 2011 ³⁸ Inappropriate study design		Inappropriate study design . No comparison
Drieskens 200823Inappropriate study designFink 201524Inappropriate study designFukui 201125Inappropriate study designGhazali 201126Not review populationGlare 201327Inappropriate study designGreer 201228Inappropriate comparisonGroenvold 201729Inappropriate comparisonGroenvold 2017 {Groenvold, 2	Devi 2011 ²¹	Inappropriate study design
Fink 201524Inappropriate study designFukui 201125Inappropriate study designGhazali 201126Not review populationGlare 201327Inappropriate study designGreer 201228Inappropriate comparisonGroenvold 201729Inappropriate comparisonGroenvold 2017 {Groenvold, 2017 {Groenvold, 2017 {Groenvold, 2017 *3107}Inappropriate comparison and populationGu 201630Unable to locateGunatilake 201431Inappropriate comparisonHermans 201732Inappropriate comparisonHermans 201733Inappropriate comparisonHui 201636Incorrect interventionHui 201636Incorrect interventionsHumphreys 201437Inappropriate study designJacobsen 201138Inappropriate comparison	Diamond 2016 ²²	Inappropriate comparison
Fukui 201125Inappropriate study designGhazali 201126Not review populationGlare 201327Inappropriate study designGreer 201228Inappropriate comparisonGroenvold 201729Inappropriate comparisonGroenvold 2017 {Groenvold, 2017 {Groenvold, 2017 {Groenvold, 2017 *3107}Inappropriate comparison and populationGu 201630Unable to locateGunatilake 201431Inappropriate study design - study protocolHaun 201732Inappropriate comparisonHermans 201733Inappropriate interventionHigginson 200834Not review populationHui 201636Incorrect interventionsHumphreys 201437Inappropriate study designJacobsen 201138Inappropriate comparison	Drieskens 2008 ²³	Inappropriate study design
Ghazali 201126Not review populationGlare 201327Inappropriate study designGreer 201228Inappropriate comparisonGroenvold 201729Inappropriate comparisonGroenvold 2017 {Groenvold, 2017 #3107}Inappropriate comparison and populationGu 201630Unable to locateGunatilake 201431Inappropriate study design - study protocolHaun 201732Inappropriate comparisonHermans 201733Inappropriate interventionHigginson 200834Not review populationHui 201636Incorrect interventionsHumphreys 201437Inappropriate study designJacobsen 201138Inappropriate comparison	Fink 2015 ²⁴	Inappropriate study design
Glare 2013Inappropriate study designGreer 2012Inappropriate comparisonGroenvold 2017Inappropriate comparisonGroenvold 2017 {Groenvold, 2017 #3107}Inappropriate comparison and populationGu 2016Unable to locateGunatilake 2014Inappropriate study design - study protocolHaun 2017Inappropriate comparisonHermans 2017Inappropriate interventionHigginson 2008Not review populationHui 2016Incorrect interventionsHumphreys 2014Inappropriate study designJacobsen 2011Inappropriate comparison	Fukui 2011 ²⁵	Inappropriate study design
Greer 201228Inappropriate comparisonGroenvold 201729Inappropriate comparisonGroenvold 2017 {Groenvold, 2017 #3107}Inappropriate comparison and populationGu 201630Unable to locateGunatilake 201431Inappropriate study design - study protocolHaun 201732Inappropriate comparisonHermans 201733Inappropriate interventionHigginson 200834Not review populationHui 201636Incorrect interventionsHumphreys 201437Inappropriate study designJacobsen 201138Inappropriate comparison	Ghazali 2011 ²⁶	Not review population
Groenvold 2017Inappropriate comparisonGroenvold 2017 {Groenvold, 2017 #3107}Inappropriate comparison and populationGu 2016 ³⁰ Unable to locateGu 2016 ³¹ Inappropriate study design - study protocolHaun 2017 ³² Inappropriate comparisonHermans 2017 ³³ Inappropriate interventionHigginson 2008 ³⁴ Not review populationHui 2016 ³⁶ Incorrect interventionsHumphreys 2014 ³⁷ Inappropriate study designJacobsen 2011 ³⁸ Inappropriate comparison	Glare 2013 ²⁷	Inappropriate study design
Groenvold 2017 {Groenvold, 2017 #3107}Inappropraite comparison and populationGu 2016 ³⁰ Unable to locateGunatilake 2014 ³¹ Inappropriate study design - study protocolHaun 2017 ³² Inappropriate comparisonHermans 2017 ³³ Inappropriate interventionHigginson 2008 ³⁴ Not review populationHui 2016 ³⁶ Incorrect interventionsHumphreys 2014 ³⁷ Inappropriate study designJacobsen 2011 ³⁸ Inappropriate comparison	Greer 2012 ²⁸	Inappropriate comparison
2017 #3107}Gu 2016 ³⁰ Unable to locateGunatilake 2014 ³¹ Inappropriate study design - study protocolHaun 2017 ³² Inappropriate comparisonHermans 2017 ³³ Inappropriate interventionHigginson 2008 ³⁴ Not review populationHui 2016 ³⁶ Incorrect interventionsHumphreys 2014 ³⁷ Inappropriate study designJacobsen 2011 ³⁸ Inappropriate comparison	Groenvold 2017 ²⁹	Inappropriate comparison
Gunatilake 2014 ³¹ Inappropriate study design - study protocolHaun 2017 ³² Inappropriate comparisonHermans 2017 ³³ Inappropriate interventionHigginson 2008 ³⁴ Not review populationHui 2016 ³⁶ Incorrect interventionsHumphreys 2014 ³⁷ Inappropriate study designJacobsen 2011 ³⁸ Inappropriate comparison		Inappropraite comparison and population
Haun 2017 ³² Inappropriate comparisonHermans 2017 ³³ Inappropriate interventionHigginson 2008 ³⁴ Not review populationHui 2016 ³⁶ Incorrect interventionsHumphreys 2014 ³⁷ Inappropriate study designJacobsen 2011 ³⁸ Inappropriate comparison	Gu 2016 ³⁰	Unable to locate
Hermans 2017 ³³ Inappropriate interventionHigginson 2008 ³⁴ Not review populationHui 2016 ³⁶ Incorrect interventionsHumphreys 2014 ³⁷ Inappropriate study designJacobsen 2011 ³⁸ Inappropriate comparison	Gunatilake 2014 ³¹	Inappropriate study design - study protocol
Higginson 2008 ³⁴ Not review populationHui 2016 ³⁶ Incorrect interventionsHumphreys 2014 ³⁷ Inappropriate study designJacobsen 2011 ³⁸ Inappropriate comparison	Haun 2017 ³²	Inappropriate comparison
Hui 2016 ³⁶ Incorrect interventionsHumphreys 2014 ³⁷ Inappropriate study designJacobsen 2011 ³⁸ Inappropriate comparison	Hermans 2017 ³³	Inappropriate intervention
Humphreys 2014 ³⁷ Inappropriate study designJacobsen 2011 ³⁸ Inappropriate comparison	Higginson 2008 ³⁴	Not review population
Jacobsen 2011 ³⁸ Inappropriate comparison	Hui 2016 ³⁶	Incorrect interventions
	Humphreys 2014 ³⁷	Inappropriate study design
	Jacobsen 2011 ³⁸	Inappropriate comparison
		Not review population

Johnson 2011Inappropriate study designKing 2016Inappropriate study designKozlov 2015Inappropriate study designLamba 2013Inappropriate study designLamot 2002Inappropriate study designLamot 2002Inappropriate study designLe 2010Inappropriate study designLe 2014Inappropriate study designLe 2015Inappropriate study designLedoux 2015Inappropriate comparisonLee 2015Inappropriate comparisonLowery 2013No relevant outcomeMadden 2015Not review populationMattoni 2017Inappropriate comparisonMattoni 2017Inappropriate comparisonMattoni 2016Inappropriate comparisonMattoni 2016Inappropriate comparisonMedonald 2016Inappropriate comparisonMedonald 2016Inappropriate comparisonMedonald 2016Inappropriate comparisonMedonald 2016Inappropriate comparisonMortia 2005Inappropriate study design (abstract)Mortia 2006Inappropriate study designMiller 2015Inappropriate comparisonMortia 2006Inappropriate comparisonNorton 2007Inappropriate comparisonNorton 2007Inappropriate comparisonNorton 2007Inappropriate comparisonNorton 2007Inappropriate comparisonNorton 2007Inappropriate comparisonNorton 2007Inappropriate comparisonRiedel 2017Unable to locateRomano 2017Inappropriate co	Study	Exclusion reason
King 2016 ⁴¹ Inappropriate comparisonKozlov 2015 ⁴² Inappropriate study designLamba 2013 ⁴³ Inappropriate study designLamont 2002 ⁴⁴ Inappropriate study designLe 2010 ⁴⁶ Inappropriate study designLe 2014 ⁴⁵ Inappropriate study designLe 2014 ⁴⁵ Inappropriate study designLe 2015 ⁴⁷ Unable to locateLedoux 2015 ⁴⁸ Inappropriate comparisonLee 2015 ⁴⁹ Inappropriate comparisonLew 2015 ⁴⁰ No relevant outcomeMadden 2015 ⁵¹ Not review populationMattoni 2017 ⁵² Inappropriate comparisonMattoni 2016 ⁵³ Inappropriate comparisonMatoni 2016 ⁵⁵ Inappropriate comparisonMotonald 2016 ⁵⁶ Inappropriate comparisonMedonald 2016 ⁵⁵ Inappropriate comparisonMedonald 2016 ⁵⁶ Inappropriate comparisonMedonald 2016 ⁵⁶ Inappropriate comparisonMortia 2005 ⁶⁰ Inappropriate study design (abstract)Mortia 2005 ⁶¹ Inappropriate study designMorita 2005 ⁶³ Inappropriate study designNortia 2005 ⁶⁴ Inappropriate comparisonNortia 2005 ⁶⁵ Incorrect interventionsNorton 2007 ⁶⁶ Inappropriate comparisonNorton 2007 ⁶⁶ Inappropriate comparisonReyes-Ortiz 2015 ⁶⁹ Not review populationRickerson 2005 ⁷⁰ Inappropriate comparisonReves-Ortiz 2015 ⁶⁹ Not review populationRickerson 2005 ⁷⁰ Inappropriate comparisonRiedel 2017 ⁷¹ Unable to locate <td>-</td> <td></td>	-	
Kozlov 2015 ⁴² Inappropriate study designLamba 2013 ⁴³ Inappropriate study designLamont 2002 ⁴⁴ Inappropriate study designLe 2010 ⁴⁶ Inappropriate study designLe 2014 ⁴⁵ Inappropriate study designLedux 2015 ⁴⁷ Unable to locateLedux 2015 ⁴⁸ Inappropriate comparisonLee 2015 ⁵⁹ Inappropriate comparisonLee 2015 ⁵⁰ No relevant outcomeMadden 2015 ⁵¹ Not review populationMattoni 2017 ⁵² Inappropriate comparisonMattoni 2016 ⁵³ Inappropriate comparisonMatoni 2016 ⁵⁴ Inappropriate comparisonMcdonald 2016 ⁵⁵ Inappropriate comparisonMcdonald 2016 ⁵⁶ Inappropriate comparisonMcdonald 2016 ⁵⁶ Inappropriate comparisonMcdonald 2016 ⁵⁶ Inappropriate comparisonMcdonald 2016 ⁵⁶ Inappropriate study design (abstract)McNamara 2013 ⁵⁷ Inappropriate study designMiller 2016 ⁵⁸ Inappropriate study designMiller 2016 ⁵⁹ Inappropriate study designMorita 2009 ⁶¹ Inappropriate study designNakajima 2016 ⁶⁵ Incorrect interventionsNotron 2007 ⁶⁶ Incorrect interventionsO'Leary 2014 ⁶⁷ Inappropriate comparisonRickerson 2005 ⁷⁰ <td></td> <td></td>		
Lamba 2013Inappropriate study designLamont 2002Inappropriate study designLe 2010Inappropriate study designLe 2014Inappropriate study designLe 2014Inappropriate study designLeBlanc 2015Inappropriate comparisonLeBlanc 2015Inappropriate comparisonLee 2015Inappropriate comparisonLevery 2013No relevant outcomeMadden 2015No treview populationMaltoni 2017Inappropriate comparisonMattoni 2016Inappropriate comparisonMattoni 2016Inappropriate comparisonMattoni 2016Inappropriate comparisonMot coll 2016Inappropriate comparisonModonald 2016Inappropriate comparisonModonald 2016Inappropriate comparisonModial 2016Inappropriate comparisonMotita 2005Inappropriate study design (abstract)Monta 2005Inappropriate study designMiller 2016Inappropriate comparisonMorita 2009Inappropriate study designMorita 2009Inappropriate study designNorton 2007Inappropriate study designNorton 2007Inappropriate comparisonNotron 2007Inappropriate comparisonReyes-Ortiz 2015Not review populationRickerson 2005Inappropriate comparisonRiedel 2017Unable to locateRomano 2017Inappropriate comparisonSalins 2016Inappropriate comparisonSalins 2016Inappropriate comparisonSalins 2016Inappropria	-	
Lamont 200244Inappropriate study designLe 201046Inappropriate study designLe 201445Inappropriate study designLeBlanc 201547Unable to locateLedoux 201548Inappropriate comparisonLee 201549Inappropriate comparisonLowery 201350No relevant outcomeMadden 201551Not review populationMaltoni 201752Inappropriate comparisonMaltoni 201653Inappropriate comparisonMatoni 201655Inappropriate comparisonMatoni 201655Inappropriate comparisonMcdonald 201655Inappropriate comparisonMcdonald 201655Inappropriate comparisonMcdonald 201656Inappropriate comparisonMcdonald 201656Inappropriate comparisonMcdonald 201656Inappropriate comparisonMcdonald 201656Inappropriate study design (abstract)McNamara 201387Inappropriate study designMiller 201658Inappropriate comparisonMorita 200560Inappropriate study designMorita 200560Inappropriate study designNorton 200766Incorrect interventionsNorton 200766Incorrect interventionsO'Leary 201487Inappropriate comparisonReves-Ortiz 201569Not review populationRickerson 200570Inappropriate study designRickerson 200570Inappropriate study designRickerson 200570Inappropriate comparisonRiede 201771Unable to locateRomano 201772Inappropriate comparisonSalins 201673No u		
Le 2010 ⁴⁶ Inappropriate study designLe 2014 ⁴⁵ Inappropriate study designLeBlanc 2015 ⁴⁷ Unable to locateLedoux 2015 ⁴⁸ Inappropriate comparisonLee 2015 ⁴⁹ Inappropriate comparisonLowery 2013 ⁵⁰ No relevant outcomeMadden 2015 ⁵¹ Not review populationMaltoni 2017 ⁵² Inappropriate comparisonMaltoni 2016 ⁵³ Inappropriate comparisonMaltoni 2016 ⁵⁵ Inappropriate comparisonMadden 2015 ⁵⁶ Inappropriate comparisonMaltoni 2016 ⁵⁶ Inappropriate comparisonMcdonald 2016 ⁵⁶ Inappropriate comparisonMcdonald 2016 ⁵⁶ Inappropriate comparisonMcMamara 2013 ⁵⁷ Inappropriate comparisonMeffert 2015 ⁵⁸ Inappropriate comparisonMorita 2005 ⁶⁰ Inappropriate comparisonMorita 2005 ⁶⁰ Inappropriate study designMorita 2009 ⁶¹ Inappropriate comparisonNorton 2007 ⁶⁶ Incorrect interventionsNorton 2007 ⁶⁶ Incorrect interventionsO'Leary 2014 ⁶⁷ Inappropriate study designReves-Ortiz 2015 ⁶⁹ Not review populationRickerson 2005 ⁷⁰ Inappropriate study designRiedel 2017 ⁷¹ Unable to locateRomano 2017 ⁷² Inappropriate comparisonSalins 2016 ⁷³ No usable outcomes. Cross-referenced for included studiesSalins 2016 ⁷³ Inappropriate comparison		
Le 201445Inappropriate study designLeBlanc 201547Unable to locateLedoux 201548Inappropriate comparisonLee 201549Inappropriate comparisonLowery 201350No relevant outcomeMadden 201551Not review populationMaltoni 201752Inappropriate comparisonMaltoni 201753Inappropriate comparisonMaltoni 201653Inappropriate comparisonMadoni 201655Inappropriate comparisonMadoni 201655Inappropriate comparisonMcdonald 201656Inappropriate comparisonMcdonald 201656Inappropriate study design (abstract)McNamara 201357Inappropriate study designMiller 201658Inappropriate comparisonMorita 200560Inappropriate study designMorita 200961Inappropriate comparisonNorton 200765Incorrect interventionsNorton 200766Incorrect interventionsO'Leary 201467Inappropriate comparisonReyes-Ortiz 201569Not review populationRickerson 2005710Inappropriate comparisonRiedel 201771Unable to locateRomano 201772Inappropriate comparisonRiedel 201771Unable to locateRomano 201772Inappropriate comparisonSalins 201673No usable outcomes. Cross-referenced for included studiesSalins 201673Inappropriate comparison		
LeBlanc 2015Unable to locateLedoux 2015Inappropriate comparisonLee 2015Inappropriate comparisonLowery 2013No relevant outcomeMadden 2015No relevant outcomeMadtoni 2017Inappropriate comparisonMaltoni 2017Inappropriate comparisonMaltoni 2016Inappropriate comparisonMaltoni 2016Inappropriate comparisonMatoni 2016Inappropriate comparisonMatoni 2016Inappropriate comparisonMcdonald 2016Inappropriate comparisonMcdonald 2016Inappropriate comparisonMcdonald 2016Inappropriate comparisonMcdonald 2016Inappropriate comparisonMcdanad 2016Inappropriate comparisonMcdanad 2016Inappropriate comparisonMiller 2015Inappropriate comparisonMiller 2016Inappropriate comparisonMiller 2016Inappropriate comparisonMorita 2005Inappropriate comparisonMorita 2005Inappropriate study designNorita 2005Incorrect interventionsNorton 2007Inappropriate comparisonNipp 2016Incorrect interventionsO'Leary 2014Not review populationRickerson 2005Inappropriate study designRiedel 2017Inappropriate comparisonRiedel 2017Inappropriate comparisonSalins 2016No usable outcomes. Cross-referenced for included studiesScarpi 2018Inappropriate comparison		
Ledoux 2015 ⁴⁸ Inappropriate comparisonLee 2015 ⁴⁹ Inappropriate comparisonLowery 2013 ⁵⁰ No relevant outcomeMadden 2015 ⁵¹ Not review populationMaltoni 2017 ⁵² Inappropriate comparisonMaltoni 2016 ⁵³ Inappropriate comparisonMay 2017 ⁵⁴ Inappropriate comparisonMcdonald 2016 ⁵⁵ Inappropriate comparisonMcdonald 2016 ⁵⁶ Inappropriate comparisonMcdramara 2013 ⁵⁷ Inappropriate comparisonMiller 2016 ⁵⁸ Inappropriate study design (abstract)Miller 2016 ⁵⁹ Inappropriate study designMiller 2016 ⁵⁹ Inappropriate comparisonMorita 2005 ⁶⁰ Inappropriate study designNorita 2009 ⁶¹ Inappropriate study designNorita 2009 ⁶⁵ Incorrect interventionsNorton 2007 ⁶⁶ Incorrect interventionsO'Leary 2014 ⁶⁷ Inappropriate comparisonRickerson 2005 ⁷⁰ Inappropriate study designRiedel 2017 ⁷¹ Unable to locateRomano 2017 ⁷² Inappropriate comparisonSalins 2016 ⁷³ No usable outcomes. Cross-referenced for included studiesScarpi 2018(Scarpi, 2018Inappropriate comparison		
Lee 2015 ⁴⁹ Inappropriate comparisonLowery 2013 ⁵⁰ No relevant outcomeMadden 2015 ⁵¹ Not review populationMaltoni 2017 ⁵² Inappropriate comparisonMaltoni 2016 ⁵³ Inappropriate comparisonMatoni 2016 ⁵⁵ Inappropriate comparisonMadonid 2016 ⁵⁶ Inappropriate comparisonMcdonald 2016 ⁵⁶ Inappropriate comparisonMcdonald 2016 ⁵⁶ Inappropriate comparisonMcdonald 2016 ⁵⁶ Inappropriate comparisonMchamara 2013 ⁵⁷ Inappropriate comparisonMeffert 2015 ⁵⁸ Inappropriate study design (abstract)Monara 2013 ⁵⁷ Inappropriate study designMiller 2016 ⁵⁹ Inappropriate study designMorita 2005 ⁶⁰ Inappropriate study designNorta 2005 ⁶¹ Inappropriate comparisonNorta 2005 ⁶² Inappropriate comparisonNipp 2016 ⁶⁵ Incorrect interventionsNorton 2007 ⁶⁶ Incorrect interventionsO'Leary 2014 ⁶⁷ Inappropriate comparisonRickerson 2005 ⁷⁰ Inappropriate study designRiedel 2017 ⁷¹ Unable to locateRomano 2017 ⁷² Inappropriate comparisonSalins 2016 ⁷³ No usable outcomes. Cross-referenced for included studiesScarpi 2018(Scarpi, 2018Inappropriate comparison		
Lowery 2013No relevant outcomeMadden 2015Not review populationMaltoni 2017Inappropriate comparisonMaltoni 2016Inappropriate comparisonMattoni 2016Inappropriate comparisonMay 2017Inappropriate comparisonMcdonald 2016Inappropriate comparisonMcdonald 2016Inappropriate comparisonMcdonald 2016Inappropriate comparisonMcdonald 2016Inappropriate comparisonMcdonald 2016Inappropriate study design (abstract)McNamara 2013Inappropriate comparisonMeffert 2015Inappropriate study designMiller 2016Inappropriate comparisonMorita 2005Inappropriate study designMorita 2009Inappropriate study designNakajima 2016Inappropriate comparisonNipp 2016Incorrect interventionsNorton 2007Incorrect interventionsO'Leary 2014Inappropriate comparisonReyes-Ortiz 2015Not review populationRickerson 2005Inappropriate study designRiedel 2017Unable to locateRomano 2017Inappropriate comparisonSalins 2016No usable outcomes. Cross-referenced for included studiesScarpi 2018Inappropriate comparison		
Madden 2015 ⁵¹ Not review populationMaltoni 2017 ⁵² Inappropriate comparisonMaltoni 2016 ⁵³ Inappropriate comparisonMay 2017 ⁵⁴ Inappropriate comparisonMcdonald 2016 ⁵⁶ Inappropriate comparisonMcdonald 2016 ⁵⁶ Inappropriate comparisonMcdonald 2016 ⁵⁶ Inappropriate comparisonMcNamara 2013 ⁵⁷ Inappropriate comparisonMeffert 2015 ⁵⁸ Inappropriate study design (abstract)Miller 2016 ⁵⁹ Inappropriate comparisonMorita 2005 ⁶⁰ Inappropriate comparisonMorita 2009 ⁶¹ Inappropriate study designNakajima 2016 ⁶² Inappropriate comparisonNipp 2016 ⁶⁵ Incorrect interventionsNoton 2007 ⁶⁶ Incorrect interventionsO'Leary 2014 ⁶⁷ Inappropriate comparisonReyes-Ortiz 2015 ⁶⁹ Not review populationRickerson 2005 ⁷⁰ Inappropriate study designRiedel 2017 ⁷¹ Unable to locateRomano 2017 ⁷² Inappropriate comparisonSalins 2016 ⁷³ No usable outcomes. Cross-referenced for included studiesScarpi 2018{Scarpi, 2018Inappropriate comparison		
Maltoni 2017 62Inappropriate comparisonMaltoni 2016 53Inappropriate comparisonMay 2017 54Inappropriate comparisonMcdonald 2016 56Inappropriate comparisonMcdonald 2016 56Inappropriate comparisonMcdonald 2016 56Inappropriate comparisonMcNamara 2013 57Inappropriate comparisonMeffert 2015 58Inappropriate comparisonMiller 2016 59Inappropriate comparisonMorita 2005 60Inappropriate study designMorita 2009 61Inappropriate study designMorita 2009 61Inappropriate comparisonNorita 2009 65Inappropriate comparisonNipp 2016 65Incorrect interventionsNorton 2007 66Incorrect interventionsO'Leary 2014 67Inappropriate comparisonReyes-Ortiz 2015 69Not review populationRickerson 2005 70Inappropriate study designRiedel 2017 71Unable to locateRomano 2017 72Inappropriate comparisonSalins 2016 73No usable outcomes. Cross-referenced for included studiesScarpi 2018{Scarpi, 2018 #3554}Inappropriate comparison		
Maltoni 2016 ⁵³ Inappropriate comparisonMay 2017 ⁵⁴ Inappropriate comparisonMcdonald 2016 ⁵⁵ Inappropriate comparisonMcdonald 2016 ⁵⁶ Inappropriate comparisonMcdonald 2016 ⁵⁶ Inappropriate study design (abstract)McNamara 2013 ⁵⁷ Inappropriate comparisonMeffert 2015 ⁵⁸ Inappropriate study designMiller 2016 ⁵⁹ Inappropriate comparisonMorita 2006 ⁶⁰ Inappropriate study designMorita 2009 ⁶¹ Inappropriate study designNorita 2009 ⁶¹ Inappropriate comparisonNipp 2016 ⁶² Inappropriate comparisonNipp 2016 ⁶⁵ Incorrect interventionsNorton 2007 ⁶⁶ Incorrect interventionsO'Leary 2014 ⁶⁷ Inappropriate comparisonReyes-Ortiz 2015 ⁶⁹ Not review populationRickerson 2005 ⁷⁰ Inappropriate study designRiedel 2017 ⁷¹ Unable to locateRomano 2017 ⁷² Inappropriate comparisonSalins 2016 ⁷³ No usable outcomes. Cross-referenced for included studiesScarpi 2018{Scarpi, 2018Inappropriate comparison		
May 2017 ⁵⁴ Inappropriate comparisonMcdonald 2016 56Inappropriate comparisonMcdonald 2016 56Inappropriate study design (abstract)McNamara 2013 577Inappropriate comparisonMeffert 2015 58Inappropriate study designMiller 2016 59Inappropriate comparisonMorita 2006 60Inappropriate study designMorita 2005 60Inappropriate study designMorita 2005 61Inappropriate study designMorita 2006 62Inappropriate study designNakajima 2016 62Inappropriate comparisonNipp 2016 65Incorrect interventionsNotton 2007 66Incorrect interventionsO'Leary 2014 67Inappropriate comparisonReyes-Ortiz 2015 69Not review populationRickerson 2005 70Inappropriate study designRiedel 2017 71Unable to locateRomano 2017 72Inappropriate comparisonSalins 2016 73No usable outcomes. Cross-referenced for included studiesScarpi 2018 #3554}Inappropriate comparison		
Mcdonald 2016 ⁵⁵ Inappropriate comparisonMcdonald 2016 ⁵⁶ Inappropriate study design (abstract)McNamara 2013 ⁵⁷ Inappropriate comparisonMeffert 2015 ⁵⁸ Inappropriate study designMiller 2016 ⁵⁹ Inappropriate comparisonMorita 2005 ⁶⁰ Inappropriate study designMorita 2009 ⁶¹ Inappropriate study designNakajima 2016 ⁶² Inappropriate comparisonNipp 2016 ⁶⁵ Incorrect interventionsNorton 2007 ⁶⁶ Incorrect interventionsO'Leary 2014 ⁶⁷ Inappropriate study designRickerson 2005 ⁷⁰ Inappropriate study designRiedel 2017 ⁷¹ Unable to locateRomano 2017 ⁷² Inappropriate comparisonSalins 2016 ⁷³ No usable outcomes. Cross-referenced for included studiesScarpi 2018{Scarpi, 2018Inappropriate comparison		
Mcdonald 2016 ⁵⁶ Inappropriate study design (abstract)McNamara 2013 ⁵⁷ Inappropriate comparisonMeffert 2015 ⁵⁸ Inappropriate study designMiller 2016 ⁵⁹ Inappropriate comparisonMorita 2005 ⁶⁰ Inappropriate study designMorita 2009 ⁶¹ Inappropriate study designMorita 2016 ⁶² Inappropriate study designNakajima 2016 ⁶⁵ Incorrect interventionsNorton 2007 ⁶⁶ Incorrect interventionsO'Leary 2014 ⁶⁷ Inappropriate study designRickerson 2005 ⁷⁰ Inappropriate study designRiedel 2017 ⁷¹ Unable to locateRomano 2017 ⁷² Inappropriate comparisonSalins 2016 ⁷³ No usable outcomes. Cross-referenced for included studiesScarpi 2018{Scarpi, 2018Inappropriate comparison		
McNamara 2013 67Inappropriate comparisonMeffert 2015 68Inappropriate study designMiller 2016 59Inappropriate comparisonMorita 2006 60Inappropriate study designMorita 2009 61Inappropriate study designMorita 2009 61Inappropriate study designNakajima 2016 62Inappropriate comparisonNipp 2016 65Incorrect interventionsNorton 2007 66Incorrect interventionsO'Leary 2014 67Inappropriate comparisonReyes-Ortiz 2015 69Not review populationRickerson 2005 70Inappropriate study designRiedel 2017 71Unable to locateRomano 2017 72Inappropriate comparisonSalins 2016 73No usable outcomes. Cross-referenced for included studiesScarpi 2018 #3554 }Inappropriate comparison		
Meffert 2015 ⁵⁸ Inappropriate study designMiller 2016 ⁵⁹ Inappropriate comparisonMorita 2005 ⁶⁰ Inappropriate study designMorita 2009 ⁶¹ Inappropriate study designMorita 2009 ⁶¹ Inappropriate study designNakajima 2016 ⁶² Inappropriate comparisonNipp 2016 ⁶⁵ Incorrect interventionsNorton 2007 ⁶⁶ Incorrect interventionsO'Leary 2014 ⁶⁷ Inappropriate comparisonReyes-Ortiz 2015 ⁶⁹ Not review populationRickerson 2005 ⁷⁰ Inappropriate study designRiedel 2017 ⁷¹ Unable to locateRomano 2017 ⁷² Inappropriate comparisonSalins 2016 ⁷³ No usable outcomes. Cross-referenced for included studiesScarpi 2018{Scarpi, 2018Inappropriate comparison		
Miller 2016 ⁵⁹ Inappropriate comparisonMorita 2005 ⁶⁰ Inappropriate study designMorita 2009 ⁶¹ Inappropriate study designNakajima 2016 ⁶² Inappropriate comparisonNipp 2016 ⁶⁵ Incorrect interventionsNorton 2007 ⁶⁶ Incorrect interventionsO'Leary 2014 ⁶⁷ Inappropriate comparisonReyes-Ortiz 2015 ⁶⁹ Not review populationRickerson 2005 ⁷⁰ Inappropriate study designRiedel 2017 ⁷¹ Unable to locateRomano 2017 ⁷² Inappropriate comparisonSalins 2016 ⁷³ No usable outcomes. Cross-referenced for included studiesScarpi 2018{Scarpi, 2018Inappropriate comparison		
Morita 2005 60Inappropriate study designMorita 2009 61Inappropriate study designNakajima 2016 62Inappropriate comparisonNipp 2016 65Incorrect interventionsNorton 2007 66Incorrect interventionsO'Leary 2014 67Inappropriate comparisonReyes-Ortiz 2015 69Not review populationRickerson 2005 70Inappropriate study designRiedel 2017 71Unable to locateRomano 2017 72Inappropriate comparisonSalins 2016 73No usable outcomes. Cross-referenced for included studiesScarpi 2018 #3554Inappropriate comparison		
Morita 2009 61Inappropriate study designNakajima 2016 62Inappropriate comparisonNipp 2016 65Incorrect interventionsNorton 2007 66Incorrect interventionsO'Leary 2014 67Inappropriate comparisonO'Leary 2014 67Inappropriate comparisonReyes-Ortiz 2015 69Not review populationRickerson 2005 70Inappropriate study designRiedel 2017 71Unable to locateRomano 2017 72Inappropriate comparisonSalins 2016 73No usable outcomes. Cross-referenced for included studiesScarpi 2018 #3554Inappropriate comparison		
Nakajima 2016 62Inappropriate comparisonNipp 2016 65Incorrect interventionsNorton 2007 66Incorrect interventionsO'Leary 2014 67Inappropriate comparisonO'Leary 2015 69Not review populationReyes-Ortiz 2015 69Inappropriate study designRickerson 2005 70Inappropriate study designRiedel 2017 71Unable to locateRomano 2017 72Inappropriate comparisonSalins 2016 73No usable outcomes. Cross-referenced for included studiesScarpi 2018 #3554Inappropriate comparison		
Nipp 201665Incorrect interventionsNorton 200766Incorrect interventionsO'Leary 201467Inappropriate comparisonReyes-Ortiz 201569Not review populationRickerson 200570Inappropriate study designRiedel 201771Unable to locateRomano 201772Inappropriate comparisonSalins 201673No usable outcomes. Cross-referenced for included studiesScarpi 2018{Scarpi, 2018Inappropriate comparison		
Norton 200766Incorrect interventionsO'Leary 201467Inappropriate comparisonReyes-Ortiz 201569Not review populationRickerson 200570Inappropriate study designRiedel 201771Unable to locateRomano 201772Inappropriate comparisonSalins 201673No usable outcomes. Cross-referenced for included studiesScarpi 2018{Scarpi, 2018Inappropriate comparison	-	
O'Leary 201467Inappropriate comparisonReyes-Ortiz 201569Not review populationRickerson 200570Inappropriate study designRiedel 201771Unable to locateRomano 201772Inappropriate comparisonSalins 201673No usable outcomes. Cross-referenced for included studiesScarpi 2018{Scarpi, 2018Inappropriate comparison		
Reyes-Ortiz 2015Not review populationRickerson 2005Inappropriate study designRiedel 2017Unable to locateRomano 2017Inappropriate comparisonSalins 2016No usable outcomes. Cross-referenced for included studiesScarpi 2018{Scarpi, 2018Inappropriate comparison		
Rickerson 2005 ⁷⁰ Inappropriate study designRiedel 2017 ⁷¹ Unable to locateRomano 2017 ⁷² Inappropriate comparisonSalins 2016 ⁷³ No usable outcomes. Cross-referenced for included studiesScarpi 2018{Scarpi, 2018Inappropriate comparison#3554}Inappropriate comparison	-	
Riedel 2017 ⁷¹ Unable to locateRomano 2017 ⁷² Inappropriate comparisonSalins 2016 ⁷³ No usable outcomes. Cross-referenced for included studiesScarpi 2018{Scarpi, 2018 #3554}Inappropriate comparison		
Romano 2017Inappropriate comparisonSalins 2016No usable outcomes. Cross-referenced for included studiesScarpi 2018{Scarpi, 2018 #3554}Inappropriate comparison		
Salins 201673No usable outcomes. Cross-referenced for included studiesScarpi 2018{Scarpi, 2018Inappropriate comparison#3554}#3554		
Scarpi 2018{Scarpi, 2018 Inappropriate comparison #3554}		
Schockett 2005 ⁷⁴ No relevant outcome		
	Schockett 2005 ⁷⁴	No relevant outcome
Seow 2010 ⁷⁵ Incorrect interventions	Seow 2010 ⁷⁵	Incorrect interventions
Temel 2005 ⁷⁶ Inappropriate study design (abstract)	Temel 2005 ⁷⁶	Inappropriate study design (abstract)
Temel 2010 ⁷⁸ Inappropriate comparison	Temel 2010 ⁷⁸	Inappropriate comparison
Temel 2017 ⁷⁷ Inappropriate comparison	Temel 2017 ⁷⁷	Inappropriate comparison
Teno 2007 ⁷⁹ No relevant outcome	Teno 2007 ⁷⁹	No relevant outcome
Thoonsen 2011 ⁸⁰ Inappropriate study design - study protocol	Thoonsen 2011 ⁸⁰	Inappropriate study design - study protocol
Vanbutsele 2015 ⁸¹ Inappropriate comparison	Vanbutsele 2015 ⁸¹	Inappropriate comparison
Vanbutsele 2018{Vanbutsele, Inappropriate comparison 2018 #3543}	•	Inappropriate comparison
Von gunten 2011 ⁸² Inappropriate study design	-	Inappropriate study design
Weber 2016 ⁸³ Inappropriate comparison	-	
Yamagishi 2015 ⁸⁴ Incorrect interventions. Inappropriate study design	Yamagishi 2015 ⁸⁴	Incorrect interventions. Inappropriate study design

End of Life Care for adults service delivery: DRAFT FOR CONSULTATION Excluded studies

Study	Exclusion reason
Zagonel 2016 ⁸⁵	Not review population
Zambrano 2016 ⁸⁶	Inappropriate study design
Zimmermann 2014 ⁸⁷	Incorrect interventions
Zimmerman 2016 ⁸⁸	Inappropriate study design

1

2 G.2 Excluded health economic studies

- 3 None.
- 4

Appendix H: Research recommendations H.1 RR1: Does early review of service provision and referral to additional specialist palliative care services improve outcomes for adults with progressive non-cancer disease thought to be entering their last year of life? Why this is important:

8 There is a body of research into the optimal timing of referral to specialist palliative care (SPC) in cancer patients, which generally points to earlier referral leading to better patient-9 reported outcomes. The committee noted that similar evidence does not exist for patients 10 11 with a non-cancer diagnosis, for example in patients with progressive organ failure, such as 12 advanced heart failure or dementia. Such patients are typically referred very late to SPC, if at 13 all. There is a need for further research in the latter group, which would compare outcomes from the combination of early identification and specialist palliative care input, versus usual 14 15 care.

16

PICO question	There is a growing body of research into the benefits of introducing specialist palliative care earlier in the care of advanced cancer patients, but the committee noted that this was not the case for patients with a progressive non-cancer diagnosis who may be entering the last year of life.
	Population: A defined group of people with advanced progressive organ failure, or frailty, eg people with NYHA Stage IV heart failure under the care of cardiologists and heart failure nurse specialists.
	Intervention(s): Holistic needs assessment and advance care planning followed by immediate specialist palliative care review, in addition to any current cardiology support and specialist heart failure nurses.
	Comparison: People with end stage organ failure who are receiving usual care (which may include cardiology support and specialist heart failure nurses, or future SPC review).
	Outcome(s): quality of life, Patient and carer satisfaction;; other end of life specific PROMs; timing and number of referrals to specialist palliative care; service utilisation; achievement of preferred place of care/death; survival.
Importance to	People in the last year of life may benefit from needs-based care
patients or the	plans and advance care planning taking into account preferences and

population	wishes. These are done to a large extent in cancer patients, and specialist palliative care services are also heavily involved in cancer patients in the last year of life. Studies have shown benefits to cancer patients from early review of needs, care planning and SPC involvement in terms of subjective outcomes - quality of life, symptoms, mood and reduced inappropriate resource utilisation. There may be a survival advantage for some. It would be useful to show if specific groups of people with non-cancer progressive disease could also benefit in these ways. Given that the majority of older people die from chronic non-cancer conditions, this would of great importance for health and social care planning and for resource allocation.
Relevance to NICE guidance	Relevant to future updates of NICE End of Life Care Service Delivery guideline, and NICE chronic disease guidelines, which have been hampered by lack of evidence on this question.
Relevance to the NHS	Clarification of role of NHS-funded SPC services for non-cancer conditions; optimal use of current resources and allocation of future resources; identification of future role for community and hospice services.
National priorities	Some non-cancer diseases have national service frameworks but lack of evidence on this question has prevented them from having a clear strategy on how best to plan and deliver SPC services in the last year of life.
Current evidence base	Most of the research in this area for cancer populations has been conducted in North America where the healthcare systems are very different from UK. Compared to the cancer population, the current evidence base for non-cancer conditions is limited with respect to this research question. Some studies have evaluated specialist palliative input along with conventional services or new interventions, eg in chronic lung disease, but usually focused on short-term or symptom-related outcomes.
Equality	Yes – people with chronic progressive non-cancer conditions such as lung or heart disease, MND and stroke have severe physical disabilities and may have cognitive impairment.
Study design	This should be a prospective study design, but different methodologies may be applicable. Possible approaches include: observational cohort studies; cluster or patient-level RCTs; point of care allocation studies. Both quantitative and qualitative designs are appropriate, ideally nested in the same study. There should be a preliminary feasibility study with clear criteria for progression to a larger study.

End of Life Care for adults service delivery: DRAFT FOR CONSULTATION Research recommendations

Feasibility	The embedded feasibility study should assess issues such as: the likelihood of SPC services being able to respond to increased referrals; functioning of new referral pathways including to hospices; ability to standardise the elements of SPC that can be offered; acceptability of HNA and ACP to non-cancer patients entering the last year of life; ability to conduct long-term follow-up of patients living in the community and care settings; ethical constraints such as sharing of diagnostic and prognostic information to patients with longstanding conditions and limited cognition.
Other comments	As well as NIHR, disease-specific charities such as BHF, BLF, MNDA may be interested to fund a study in their populations.
Importance	High: the research is essential to inform future updates of key recommendations in this EOLC service delivery guideline and also of disease-specific NICE guidelines and national service frameworks.