National Institute for Health and Care Excellence

Draft for consultation

Colorectal cancer update

[E3] Information needs of people prior, during and after treatment for colorectal cancer

NICE guideline TBC Evidence reviews July 2019

Draft for Consultation

These evidence reviews were developed by the National Guideline Alliance hosted by the Royal College of Obstetricians and Gynaecologists



Disclaimer

The recommendations in this guideline represent the view of NICE, arrived at after careful consideration of the evidence available. When exercising their judgement, professionals are expected to take this guideline fully into account, alongside the individual needs, preferences and values of their patients or service users. The recommendations in this guideline are not mandatory and the guideline does not override the responsibility of healthcare professionals to make decisions appropriate to the circumstances of the individual patient, in consultation with the patient and/or their carer or guardian.

Local commissioners and/or providers have a responsibility to enable the guideline to be applied when individual health professionals and their patients or service users wish to use it. They should do so in the context of local and national priorities for funding and developing services, and in light of their duties to have due regard to the need to eliminate unlawful discrimination, to advance equality of opportunity and to reduce health inequalities. Nothing in this guideline should be interpreted in a way that would be inconsistent with compliance with those duties.

NICE guidelines cover health and care in England. Decisions on how they apply in other UK countries are made by ministers in the <u>Welsh Government</u>, <u>Scottish Government</u>, and <u>Northern Ireland Executive</u>. All NICE guidance is subject to regular review and may be updated or withdrawn.

Copyright

© NICE 2019. All rights reserved. Subject to Notice of Rights.

ISBN:

Contents

Contents	4
Information needs of people prior, during and after treatment for colorectal cancer	· 7
Review question	7
Introduction	7
Summary of the protocol	7
Methods and process	7
Clinical evidence	8
Summary of clinical studies included in the evidence review	8
Quality assessment of themes included in the evidence review	14
Economic evidence	14
Economic model	15
Evidence statements	15
The committee's discussion of the evidence	19
References	21
Appendices	24
Appendix A – Review protocol	
Review protocol for review question: What are the information needs of people prior, during and after treatment for colorectal cancer?	
Appendix B – Literature search strategies	28
Literature search strategies for review question: What are the information needs of people prior, during and after treatment for colorectal cancer?	28
Appendix C – Clinical evidence study selection	31
Clinical study selection for: What are the information needs of people prior, during and after treatment for colorectal cancer?	31
Appendix D – Clinical evidence tables	32
Clinical evidence tables for review question: What are the information needs of people prior, during and after treatment for colorectal cancer?	
Appendix E – Forest plots	56
Forest plots for review question: What are the information needs of people prior, during and after treatment for colorectal cancer?	56
Appendix F – GRADE CERQual tables	57
GRADE CERQual tables for review question: What are the information needs of people prior, during and after treatment for colorectal cancer?	57
Appendix G – Economic evidence study selection	64
Economic evidence study selection for review question: What are the information needs of people prior, during and after treatment for colorectal cancer?	64
Appendix H – Economic evidence tables	65
Economic evidence tables for review question: What are the information needs of people prior, during and after treatment for colorectal cancer?	65
Appendix I – Economic evidence profiles	66

Economic evidence profiles for review question: What are the information needs of people prior, during and after treatment for colorectal cancer?6
Appendix J – Economic analysis6
Economic evidence analysis for review question: What are the information needs of people prior, during and after treatment for colorectal cancer?6
Appendix K – Excluded studies
Excluded clinical studies for review question: What are the information needs of people prior, during and after treatment for colorectal cancer?66
Appendix L – Research recommendations
Research recommendations for review question: What are the information needs of people prior, during and after treatment for colorectal cancer?7
Appendix M – Qualitative evidence and quotes
Qualitative evidence and quotes for review question: What are the information needs of people prior, during and after treatment for colorectal cancer?74

1

Information needs of people prior, during and after treatment for colorectal cancer

3 This evidence review supports recommendations 1.2.1 to 1.2.8.

4 **Review question**

5 What are the information needs of people prior, during and after treatment for colorectal 6 cancer?

7 Introduction

Survival for colorectal cancer is continuing to improve (Verdecchia 2007) and there is also a 8 9 growing body of work on cancer survivorship in the UK. It is estimated that 25% of cancer survivors in the UK experience treatment-related consequences (Macmillan Cancer Support 10 2013). People undergoing treatment for colorectal cancer might experience a variety of 11 consequences, depending on their treatment, including change in bowel function and stomas 12 related to surgery, peripheral neuropathy related to chemotherapy and changes in quality of 13 life related to radiotherapy (Brown 2016). While health care professionals are increasingly 14 aware of the need to inform patients of treatment consequences, there is a lack of evidence 15 16 regarding patients' information needs throughout their cancer journey. Therefore, the objective of this review is to determine the information needs and the gaps in current 17 provision of information for people undergoing treatment for colorectal cancer. 18

19 Summary of the protocol

- 20 Please see Table 1 for a summary of the population, phenomenon of interest, and context
- 21 (PICo) of this review.

22 Table 1: Summary of the protocol (PICo table)

Population	Adult patients who are undergoing or have undergone treatment (surgical and/or oncological) for colorectal cancer	
	Exclusions:	
	Family members or carers	
	Health care professionals	
Phenomenon of Interest	Information needs in regards to:	
	bowel function	
	sexual function & fertility	
	diet/nutrition	
	neuropathy	
	 lifestyle factors – social life, exercise, employment 	
Context	Information needs for people prior, during and after treatment for colorectal cancer.	

23 For further details see the review protocol in appendix A.

24 Methods and process

- 25 This evidence review was developed using the methods and process described in
- 26 <u>Developing NICE guidelines: the manual 2014</u> Methods specific to this review question are
- 27 described in the review protocol in appendix A.

1 Declarations of interest were recorded according to NICE's 2014 conflicts of interest policy

2 until 31 March 2018. From 1 April 2018, declarations of interest were recorded according to

3 NICE's 2018 <u>conflicts of interest policy</u>. Those interests declared until April 2018 were

4 reclassified according to NICE's 2018 conflicts of interest policy (see Register of Interests).

5 Clinical evidence

6 Included studies

- 7 Fifteen qualitative studies were included in this review (Abelson 2018; Anderson 2013;
- 8 Beaver 2014; Brown 2016; Dowswell 2011; Gillis 2017; Hall 2012; Ho 2016; Hoedjes 2017;
- 9 Maxwell-Smith 2017; McCaughan 2011; Steel 2016; Taylor 2013; Veitch 2006; Wilson 2010).
- 10 The included studies are summarised in Table 2.

11 One study focused on the perspective of male patients with colorectal cancer. Eleven studies 12 focused on the perspective of both male and female patients with colorectal cancer.

- 13 Four studies used focus groups (Anderson 2013; Gillis 2017; Ho 2016; Hoedjes 2017), 10
- 14 studies used semi-structured interviews (Abelson 2018; Beaver 2014; Brown 2016; Bowswell

15 2011; Hall 2012; Maxwell-Smith 2017; McCaughan 2011; Steel 2011; Taylor 2013; Wilson

16 2010) and 1 study (Veitch 2006) used a combination of both focus groups and semi-

- 17 structured interviews. The most common data analysis method was thematic content
- 18 analysis.
- 19 See the literature search strategy in appendix B and study selection flow chart in appendix C.

20 Excluded studies

Studies not included in this review with reasons for their exclusions are provided in appendix
 K.

23 Summary of clinical studies included in the evidence review

24 Summaries of the studies that were included in this review are presented in Table 2.

25 Table 2: Summary of included studies

Study and setting Studies inc	Participants luded in analysis	Methods	Themes
Abelson 2018 USA	N=24 Female sex, n (%)= 16 (67) White, %= 75 Black, %= 13 Hispanic, %= 8 Rectal cancer, n (%)= 15 (62) Colon cancer, n (%)= 9 (38)	 Sampling: Purposive sampling with emphasis on pre-operative and postoperative patients to obtain their perceptions of sources of distress around the surgical experience. Setting: Not reported Data collection: Participants completed one on one, semi-structured, open ended interviews with a study researcher. Interviews were performed until data saturation was reached and were audio recorded and transcribed. Data analysis: Thematic content analysis was used. 	Prior Surgery -Preparation for surgery -What to expect during surgery -What to expect after surgery Treatment decision making -Awareness of colorectal cancer and treatments

Study			
and			
setting	Participants	Methods	Themes
Anderson 2013	N=40 Male, n (%)=	Sampling: Purposive sampling through Bowel Cancer UK and local colorectal cancer nurse specialists	-Preoperative assessments During Cancer prognosis After Lifestyle
UK	20 (50) Age, years, mean (SD)= 60 (12.16) BMI, mean (SD)= 26.2 (4.85) White British, n (%)= 40 (100)	 Setting: Six community locations in Scotland and England. Data collection: All participants completed a short questionnaire on demographic background, health behaviours, height and weight. Focus groups lasted 1.5-2 hours each and were moderated by an experienced qualitative researcher with a topic guide developed to steer the discussion, but new topics were allowed to emerge from the participants. Data analysis: Thematic content analysis was used. 	-Diet -Managing bodily functions
Beaver 2010 UK	N=27 Male, n (%)= 14 (51.9) Age, years 59-64, n (%)= 4 (14.8) 65-74, n (%)= 14 (51.9) 75+, n (%) 9 (33.3) Surgery, n (%)= 27 (100) Radiotherapy, n (%)= 4 (14.8) Chemotherapy, n (%)= 7 (25.9) Never had a stoma, n (%)= 13 (48.1) Permanent stoma, n (%)= 11 (40.7) Stoma temporary/rev ersed, n (%)= 3 (11.1)	 Sampling: Purposive sampling of patients who had been discharged from hospital wards and/or oncology departments and were returning to hospital clinics for routine monitoring of their condition. Setting: Patients' homes. Data collection: The interview guide consisted of open-ended questions related to the aims of the study and a short survey of participants' demographic information. Participants were allocated an identification number and all identifying features were removed from interview transcripts. Data analysis: Thematic content analysis was used. 	Prior Surgery -What to expect during surgery -What to expect after surgery Timing and delivery of information After Lifestyle -Diet Medical information -Stoma care
Brown 2016	N=19	Sampling: Convenience sampling.	Prior
UK	Male, n (%)= 11 (57.9) Age, years,	Setting: Participants' homes.	Surgery -What to expect after surgery

9

Study			
and			
setting	Participants mean (SD)= White British, n (%)= 18 (94.7) Polish, n (%)= 1 (5.3) No stoma, n (%)= 9 (47.4) Temporary stoma, n (%)= 6 (31.6) Permanent stoma, n (%)= 6 (31.6) Permanent stoma, n (%)= 4 (21.1) Surgery, n (%)= 19 (100) Chemotherapy , n (%)= 10 (52.6) Radiotherapy, n (%)= 5 (26.3)	Methods Data collection: Interviews were audio- recorded and were based on a topic guide derived from a literature review that focused on treatment impact, awareness and understanding of treatment and its consequences, risk and support services. Interviews were 20-60 minutes in length and were transcribed verbatim with identification numbers used to preserve anonymity. Data analysis: Thematic content analysis was used.	Themes Recovery -Diet
Dowswell 2011 UK	N=28 Male, n (%)= 28 (100) Age, years, mean (SD)= 59.4 (10) Surgery for colorectal cancer, n (%)= 24 (89) White, n (%)= 24 (89) In a sexual relationship, n (%)= 17 (61)	 Sampling: Purposive sampling was used to select participants with a broad range of views and experiences Setting: Participants' homes or healthcare location. Data collection: The authors used semi-structured interviews that focused on beliefs about erectile dysfunction, impact on self-perception and relationships, satisfaction with information, and experience of treatment. Interviews were audio-recorded and transcribed verbatim. Data analysis: Thematic content analysis was used. 	Prior Recovery -Effect of treatment on sexual function After Medical information -Sex specific issues
Gillis 2017 Canada	N= 27 Male, n (%)= 17 (63.0) Age, years, range= 29-89	 Sampling: Purposive sampling aimed at recruiting a sample representative of varied postoperative lengths and experiences Setting: In a university or in hospital in the patient's hospital room. Data collection: Data collection and analysis were performed iteratively. With open coding used to identify emerging themes and guide the direction of recruitment and data collection strategies. Participants were encouraged to tell their story of surgery experience, followed by open ended questions to test emerging themes. Interviews were audio recorded and transcribed. Data saturation was achieved after 10 interviews. Data analysis: Thematic content analysis was used. Research colleagues were asked to 	Prior Surgery -What to expect during surgery Recovery -Accessing resources and services Treatment decision making -Medical information Timing and delivery of information

10

DRAFT FOR CONSULTATION

Information needs of people prior, during and after treatment for colorectal cancer

01			
Study and			
setting	Participants	Methods	Themes
Journa		review and discuss coding and themes to confirm findings and achieve investigator triangulation.	During Diet Cancer prognosis After Medical information
Hall 2012 UK	N=30 Male n=17, female n=12 Age range (years) 37 to 85. All had colorectal cancer	 Sampling: Purposive sampling aimed at recruiting a sample representative of varied experiences. Setting: Locations selected by the participants, usually their own home Data collection: A semi-structured interview schedule covered information needs, support for patients and their families and support from primary care and other professionals. Data analysis Themes were identified via inductive content analysis. Recruitment continued until data saturation was reached. 	-Medical issues Prior Recovery -Effect of treatment on sexual function After Lifestyle -Diet Medical information -Stoma care -Medical issues
Ho 2016 Canada	N=30 Male, n (%)= 16 (53) Age, years, median (IQR)= 60 (41-75) Diagnosis of colon cancer, n (%)= 17 (57) Diagnosis of rectal cancer, n (%)= 13 (43) Stage III disease, n (%)= 28 (93)	 Sampling: Participants were identified through the British Columbia Cancer Registry. Setting: British Columbia Cancer Agency Vancouver Centre. Data collection: The focus groups were held on weekdays and weekdays during the day and evening to accommodate participants. Each focus group had 4-8 participants and lasted 90-120 minutes at the British Columbia Cancer Agency Vancouver Centre. All sessions were audio-recorded and transcribed verbatim. Data analysis: Thematic content analysis was used. The research team believed that thematic saturation had been met by the end of the analysis and additional information was not needed. 	Prior Surgery -What to expect during surgery Treatment decision making -Cost of care Timing and delivery of information After Medical information -Medical issues -Sex specific issues
Hoedjes 2017 Netherlan ds	N=16 Male, n (%)= 10 (62.5) Age, years, mean (SD)= BMI	 Sampling: Eligible participants from the COLON-study were invited to participate in one of three focus groups. Setting: Not reported. Data collection: The focus groups were guided by a topic list based on sensitising concepts, 	After Lifestyle -Diet Medical information

11

Study			
and	Darticipante	Mothoda	Thomas
setting	Participants classification - overweight, n (%) = 8 (50) BMI classification - obese, n (%), n (%) = 8 (50) Stage I colorectal cancer n (%) = 3 (18.8) Stage II colorectal cancer, n (%) = 11 (68.8) Stage III colorectal cancer, n (%) = 2 (12.5)	Methods including: the perception of a healthy lifestyle, determinants of a healthy lifestyle, and lifestyle change. Focus groups were moderated by a qualitative researcher and observed by another researcher. Focus groups were transcribed verbatim and transcripts were supplemented by field notes taken by the observer. Data analysis: Thematic content analysis was used. To increase validity, the codes were verified by another researcher until consensus was attained.	Themes -Stoma care -Medical issues
Maxwell-	N=24	Sampling: Convenience sampling.	After
Smith 2017 Australia	Male, n (%)= 11 (45.8) Age, years, mean (SD)= 69.38 (4.19) American Society for Anesthesiologi sts (ASA) score 2, n (%)= 15 (62.5) ASA score 3, n (%)= 9 (37.5)	 Setting: Participants' homes or another suitable location. Data collection: Semi-structured interviews were performed by 3 interviewers to explore current physical activity levels, and motives and barriers to increasing physical activity levels. Data analysis: Thematic content analysis was used. 	Lifestyle -Physical activity
McCaugh an 2011 UK	N= 38 Male, n (%)=24 (63.2) Married, n (%)= 32 (84)	 Sampling: Nurses identified potential participants at their first oncology appointment. A researcher contacted those who agreed and explained the study and its implications, and also sought the patient's consent to participate. Setting: Participants' venue of choice (their own home). Data collection: In-person, in-depth were performed by the study authors. Interviews lasted 1 hour and were audio-recorded with the permission of the participants. Participants were asked to tell their story of what they experienced and how they coped from diagnosis to the time of the interview. Data analysis: Thematic content analysis was used. 	During Cancer prognosis
Steel 2016 Australia	N= 18 Male, n (%)= 12 (66.7)	Sampling: Patients were contacted by an ACCFR representative or one of their treating specialists. Those who agreed to receive additional information were sent a participant	Prior Surgery -Preparation for
	Àge at	information sheet and then contacted by the first	surgery

12

Study			
and setting Participants		Methods	Themes
setting	Participants interview, 30- 49 years, n (%)= 8 (44.4) Age at interview, 50- 69 years, n (%)= 10 (55.6) Temporary stoma, n (%)= 1 (5.6) Permanent stoma, n (%)= 2 (11.1) No stoma, n (%)= 15 (83.3)	author to arrange an interview. Recruitment ceased once thematic saturation was reached. Setting: Not reported. Data collection: Interviews took place in person or over the phone. Interviews were semi- structured and designed to obtain information about participants' experiences being diagnosed with colorectal cancer. Interviews were on average 50 minutes and were audio recorded and transcribed verbatim. The transcripts were de-identified. Data analysis: Thematic content analysis was used.	-What to expect during surgery -What to expect after surgery After Lifestyle -Managing bodily functions
Taylor 2013 UK	N=8 rectal cancer patients Male n=5, female n=3 Age, range in years 61 to 76	 Sampling: Purposive sampling aimed at recruiting a sample of patients with anterior resection syndrome. Setting: Not reported. Data collection: Semi-structured face-to-face interviews. Data analysis Themes were identified via 	After Lifestyle -Managing bodily functions
Veitch 2008 Australia	N=117 Focus groups, n=30 Male, n (%)= 12 (40) Age range= not reported Interviews, n=18 Male, n (%)= 10 (56) Age, years, median (range)= 64 (50-79) Postal survey, n=69 Male, n (%)= 38 (55) Age, years, median (range)= 65 (38-80)	framework analysis. Sampling: For the focus groups and interviews, participants were purposively sampled to include age range, gender and residence, treatment modalities, treatment stages, and disease stages. In the survey, all non-terminal living patients in the database were invited to participate. Setting: Focus groups: cities in Australia. Data collection: Focus groups - There were 4 focus group sessions. Each group contained 6 to 10 participants. Interviews - Interviews were audio-recorded and were guided by a semi-structured topic schedule devised from the focus group sessions. Participants were recruited until thematic saturation was reached. Postal survey - Participants completed a self- completed questionnaire that included open- ended questions derived from the focus groups and interviews with several validated health attitudes and belief instruments. Data analysis: Researchers noted recurrent themes and differences in viewpoints. Reliability was ensured through respondent validation during the focus groups, participants' review of	Prior Surgery -Preparation for surgery Treatment decision making -Awareness of colorectal cancer

13

Study and setting	Participants	Methods	Themes
Wilson 2010	N=20	being independently reviewed by 2 other team members. Analysis of the open-ended questions from the questionnaires were collated and reviewed in a similar process that was used with the focus group and interview data. Sampling: Participants were prospectively sampled to ensure adequate representation of	Prior
UK	Male, n (%)= 13 (65) Age, years, mean= 62.3 Temporary stoma, n (%)= 9 (45) No stoma, n (%)= 6 (30) Permanent stoma, n (%)= 5 (20)	 demographic at the decidate representation of demographic and medical factors that might impact on health related quality of life. Recruitment took place until thematic saturation was achieved. Setting: Participant's home or in a private university room. Data collection: Semi-structured interviews were recorded and transcribed. Participants talked about their experiences of being diagnosed and treated for colorectal cancer. Interviews were structured around a topic guide. The sequencing of topics was adapted for each interview to allow the individual to dictate the structure of the interview. Data analysis: Framework analysis was used to analyse the transcripts. Thematic analysis was used to create an appropriate coding scheme. The reliability of the final coding scheme was determined by double coding a random sample of the transcript data. Themes were graphically mapped to explore relationships between themes. Once the thematic analysis was complete, the themes were compared. 	Surgery -What to expect during surgery Treatment decision making -medical information

1 ACCFR: Australasian Colorectal Cancer Family Registry; ASA: American Society of Anesthesiologists; BMI: body 2 mass index; IQR: inter-quartile range; N: number; SD: standard deviation

- 3 See the full evidence tables in appendix D. No meta-analysis was conducted as this was a 4 qualitative review (and so there are no forest plots in appendix E).
- 5 See also appendix M Qualitative evidence and quotes.

6 Quality assessment of themes included in the evidence review

7 See the GRADE CERQual tables in appendix F.

8 Economic evidence

9 Included studies

- 10 A systematic review of the economic literature was conducted but no economic studies were
- 11 identified which were applicable to this review question.

1 Excluded studies

- 2 A global search of economic evidence was undertaken for all review questions in this
- 3 guideline. See Supplement 2 for further information.

4 Economic model

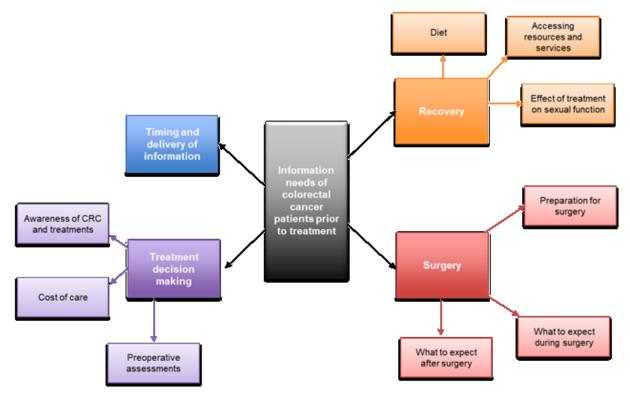
- 5 No economic modelling was undertaken for this review because the committee agreed that
- 6 other topics were higher priorities for economic evaluation.

Evidence statements 7

Clinical evidence statements 8

9 Information needs prior to treatment

10 Figure 1: Thematic map – information needs prior to treatment



11 12

13 **Theme 1: Surgery**

14 Preparation for surgery

 Moderate quality evidence from 2 studies conducted in different countries (Australia, US) 15 among 42 people with colorectal cancer found that people wanted to know what 16 preparation was required prior to surgery. People wanted more thorough explanations, as 17 18 receiving too much information at once regarding scheduling the surgery, colon

19 preparation and reviewing test results could be overwhelming.

20 What to expect during surgery

- High quality evidence from 6 studies conducted in different countries (Australia, Canada, 21 22
 - UK, US) among 146 people with colorectal cancer reported that participants wanted more

1 information about what to expect during treatment, such as pain from inflating the

2 abdomen for laparoscopic surgery, to feel better prepared for possible treatment side-

- 3 effects. Participants wanted an explicit discussion prior to treatment about the possibility
- 4 of changes to the treatment plan during the operation, such as the unexpected removal of
- 5 additional organs, so as to not be taken by surprise.

6 What to expect after surgery

- High quality evidence from 4 studies conducted in different countries (Australia, UK, US) among 88 people with colorectal cancer reported that participants wanted to be informed about what to expect after surgery, including altered bowel function, potential treatment symptoms, other physical and mental changes, the presence of tubes and connections,
- 11 and the length of the recovery process.

12 Theme 2: Recovery

13 **Diet**

Moderate quality evidence from 1 study conducted in the UK among 19 people with
 colorectal cancer reported that prior to surgery, participants wanted to know about what
 adaptations to their diet would be required after surgery.

17 Accessing resources and services

Moderate quality evidence from 1 study conducted in Canada among 27 people with
 colorectal cancer reported that participants were unaware of the resources available to
 them, therefore guidance on how to access the appropriate services could help reduce
 patients' anxiety during the period prior to surgery.

22 Effect of treatment on sexual function

- High quality evidence from 2 studies conducted in the UK among 58 people with
 colorectal cancer reported that they did not think that they were adequately warned about
 the potential for sexual dysfunction post-surgery. When clinicians did provide information
 about the potential for altered sexual function, it was biased towards younger men and
 sometimes misleading. Most understood the importance of information about sexual
 matters being available to those that needed it.
- 29 **Theme 3: Treatment decision making**

30 Awareness of colorectal cancer and treatments

Moderate quality evidence from 3 studies conducted in different countries (Australia, UK, US) among 92 people with colorectal cancer reported that they had limited knowledge on colorectal cancer prior to diagnosis and would have acted faster and sooner had they known more about the signs and symptoms. Additionally, ambiguous information about the efficacy of some treatments, such as adjuvant chemotherapy, made it difficult to make decisions. Participants noted the need to educate relatives on their need to be screened.

37 Cost of care

Low quality evidence from 1 study conducted in Canada among 30 people with colorectal cancer reported that participants wanted to be informed about which supportive care medications were covered by the public healthcare system or private insurance, as the

- 40 need to pay for medications out of pocket would affect their decision about whether to
- 42 proceed with a medication.

1 **Preoperative assessments**

Moderate quality evidence from 2 studies conducted in different countries (Canada, US) among 51 people with colorectal cancer reported that unawareness of the time needed to review and report preoperative assessments and results, such as biopsy results, caused undue preoperative stress. Receiving insufficient information could result in people regretting treatment decisions.

7 Theme 4: Timing and delivery of information

High quality evidence from 4 studies conducted in different countries (Canada, UK, the Netherlands) among 100 people with colorectal cancer reported that many participants spoke of 'information overload' during the first consultation appointment and would have preferred that preoperative information be conveyed later when they were better able to absorb information, along with a binder or resource that they could consult. Participants also wanted to receive information updates directly after surgery, on the first hospital visit post-discharge, and during the follow-up period.

15 Information needs during treatment

Diet Information needs of colorectal cancer patients during treatment Others' experiences

16 Figure 2: Thematic map – information needs during treatment

17

18 Theme 1: Diet

Moderate quality evidence from 1 study conducted in the UK among 27 people with
 colorectal cancer reported that participants would have liked some guidance while they
 were in hospital as to the type of food that relatives could bring for them from home.

22 Theme 2: Others' experiences

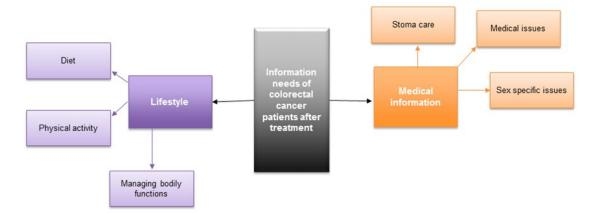
Moderate quality evidence from 1 study conducted in the UK among 38 people with
 colorectal cancer reported that during treatment participants wanted to have the
 opportunity to learn from people who had similar experiences and to learn about possible
 treatment effects, such as chemotherapy side effects, from other patients.

27 Theme 3: Cancer prognosis

- Moderate quality evidence from 3 studies conducted in different countries (Canada, UK, US) among 89 people with colorectal cancer reported that lack of information regarding biopsy results and inaccessibility of surgeons caused anxiety during patients' hospital
- 31 stays. While some participants wanted to know how long they were likely to live with
- 32 cancer and how long they could expect to be disease-free, others found that too much
- information about complication risks was unhelpful and caused more anxiety.

1 Information needs after treatment

2 Figure 3: Thematic map – information needs after treatment



3

4 Theme 1: Lifestyle

5 Diet

6	•	High quality evidence from 5 studies conducted in different countries (the Netherlands,
7		UK) among 132 people with colorectal cancer reported that prior to hospital discharge,
8		participants needed information on practical advice on dietary adaptations required
9		following the removal of part of the bowel and on foods to avoid to prevent diarrhoea and
10		flatulence. Participants also felt that it was important to have access to a dietician or
11		support person to be able to ask questions and receive individually-tailored advice relating
12		to appropriate nutrition and dietary supplements. Many interviewees reported the
13		availability of leaflets or diet sheets from the dieticians whilst in hospital.

14 Physical activity

Moderate quality evidence from 1 study conducted in Australia among 24 people with colorectal cancer reported that many participants were unaware of government guidelines and did not receive adequate advice regarding physical activity and would have liked information from medical professionals about the recommended duration, intensity, and frequency of exercising.

20 Managing bodily functions

High quality evidence from 3 studies conducted in Australia and the UK among 66 people with colorectal cancer reported that after treatment, many participants struggled with changes in bowel function, diarrhoea and weight gain and would have liked more information on how to manage symptoms to facilitate adjusting to life post-surgery and return-to-work.

26 Theme 2: Medical information

27 Stoma care

- High quality evidence from 3 studies conducted in different countries (the Netherlands, UK) among 73 people with colorectal cancer reported that participants with a stoma received insufficient information on the provision of stoma bags and care. Participants needed practical information on how to dress with a stoma bag and how to adapt their
- 32 lifestyles and diet in order to reduce the noise and odours caused by certain foods.

1 Medical issues

High quality evidence from 5 studies conducted in different countries (Canada, the Netherlands, UK) among 122 people with colorectal cancer reported that many participants were unaware of medical issues, such as bleeding from the rectum or pain from radiotherapy that could arise as a result of treatment. Participants sought advice in regard to treatment-related issues, including lack of strength or energy, and lymphedema.

7 Sex specific issues

Moderate quality evidence from 2 studies conducted in different countries (Canada, UK) among 58 people with colorectal cancer reported that they received insufficient sex-related advice and support after surgery. Many men did not know how or where to seek support for erectile dysfunction. Men sought information on how to ask for help and to gain a sense of what new norms might be. Women reported that male health care providers appeared uncomfortable discussing gynaecological side effects and would have preferred access to a gynaecologist.

15 Economic evidence statements

16 No economic evidence was identified which was applicable to this review question.

17 The committee's discussion of the evidence

18 Interpreting the evidence

19 The outcomes that matter most

20 The committee considered that information regarding dietary adaptations to manage bowel

21 function, ERAS (Enhanced Recovery After Surgery protocols) and neuropathy were the most

important themes for decision making due to these topics' abilities to improve people's

23 quality of life throughout the treatment process and once the person is discharged.

24 The quality of the evidence

25 The quality of the evidence was assessed using GRADE CERQual and varied from

26 moderate to high, with the majority of the evidence being of high quality. The quality of

27 evidence was most often downgraded because of methodological limitations affecting the

risk of bias and the adequacy of the findings.

29 Methodological limitations affecting the risk of bias were attributable to studies not critically 30 reflecting on the researchers' roles in the research, not describing methods to maintain 31 ethical standards, or not discussing methods to ensure credibility, such as triangulation or

- 32 participant validation.
- 33 The confidence in the adequacy of the evidence was downgraded as a result of data

34 saturation not being reached. This was a result of evidence only being available from one

35 study, which meant that themes were under-developed and analysing further data would

36 likely reveal new data and concepts.

37 Benefits and harms

- 38 The evidence identified several benefits of the recommendations including people being 39 better prepared for treatment, experiencing a faster recovery and being better able to
- 40 manage side effects and enhance their quality of life post-discharge.
- 41 The evidence showed the importance of sharing information continuously throughout the
- 42 treatment process. Based on the evidence as well as their expertise, the committee agreed
- that all information shared, regardless of topic, should be timely and in a manner that is
- sensitive to the person's individual needs and preferences and taking into account the

individuals circumstances and coexisting conditions, in line with NICE guideline on <u>patient</u>
 <u>experience in adult NHS services (CG138)</u> and NICE guideline on <u>decision-making and</u>
 mental capacity (NG108).

The evidence showed that people needed to be made aware of all of the treatment options available to them so as to better inform their treatment decision making process. The evidence also showed that it is also important to inform the people of potential changes to their care, particularly information needs specific to people receiving surgery included the need to have a flexible plan during surgery and information on stomas.

Based on their experience, the committee agreed that Enhanced Recovery After Surgery
(ERAS) protocols and their value should be explained as they would allow for people to be
aware of what changes they may need to make to prepare for treatment and also be able to
actively manage their symptoms during and after treatment. The committee noted from their
clinical experience that many people are unaware of ERAS and that a lack of understanding
of the value and importance of protocols leads to noncompliance.

The evidence showed the importance of giving information on dietary adjustments to prevent issues with bowel function and potential changes to sexual function after surgery. The evidence also showed that people would have liked to receive information about potential medical problems arising from the treatment, such as bleeding from the rectum. The committee agreed that appropriate specialists, such as dietitians or stoma professionals, should be involved in discussing potential side effects with the patient.

21 The committee noted that there was no evidence on information needs regarding neuropathy 22 (caused by some chemotherapy drugs) and therefore discussed this based on their 23 experience. During and after treatment, the committee highlighted the need for people to be informed of possible short-term, long-term, potentially permanent or late side-effects of 24 25 surgical and non-surgical treatments (particularly radiotherapy or chemotherapy). The committee agreed that people should be told about the importance of monitoring side effects 26 during non-surgical treatment in order to try to prevent permanent damage. The committee 27 28 agreed that colorectal cancer and the potential consequences of the treatments can have a major impact on people's mental and emotional life as well as influence their self-perception 29 30 and social identity. This could mean changes from being a previously fit person to being someone with physical or mental problems, needing care and help from others, and 31 potentially having limited life expectancy. 32

33 The committee agreed that it is important to prepare people for discharge after treatment by giving information about a number of issues that may impact their everyday life and quality of 34 35 life. The evidence showed that after receiving treatment people wanted to receive guidance 36 on physical activity as well as practical advice on dietary adaptations following surgical treatment, what foods to avoid to prevent diarrhoea and flatulence or other bowel 37 38 dysfunction. Based on the evidence and the committee's experience, people might also benefit from advice on weight management and life style choices. The evidence showed that 39 40 people wanted to know how long the recovery after surgery would take. Finally, the committee agreed, based on their experience that it is important that people are made aware 41 42 how, when and where to seek help if side effects of the cancer or its treatment become 43 problematic.

44 Cost effectiveness and resource use

There was no economic evidence on the cost-effectiveness of information provision to people before, during and after treatment for colorectal cancer.

47 The committee expressed the view that providing information regarding colorectal cancer

48 treatment, including what to expect, recovery, prognosis and lifestyle changes are integral

- 49 parts of most services and providing such supplementary advice would have only modest
- 50 resource implications, if any, which are justifiable as these principles and factors are deemed
- 51 essential in ensuring the success of care in people receiving treatment for colorectal cancer.

1 Similarly, the committee was of the view that staff training in providing effective support to

2 people being treated for colorectal cancer undertaken by professionals (including medical

3 staff) would not incur significant extra resource implications. The committee expressed the

4 view that the cost of providing training of professionals is relatively small, taking into account

5 that it has the potential to significantly change the behaviour of professionals in meaningful

- 6 and positive ways (for example, making patients fully aware of treatment options, better
- 7 preparing patients for treatment and facilitating patients to manage post-treatment
- 8 symptoms) and making their overall interactions more efficient when dealing with patients.
- 9 Overall, the committee considered that such staff training is expected to lead to savings to
- 10 the NHS.

11 Other factors the committee took into account

- 12 The committee highlighted several moderated health forums and websites that provide
- reputable information on treatment for colorectal cancer and discussed the need for there to
 be greater awareness of the resources.
- 15 The committee recognised that information sharing and shared decision making may be

16 more difficult with people with learning difficulties and people with dementia. It is important

17 that people's co-existing conditions, personal circumstances and mental capacity are taken

18 into consideration when providing information about treatment options and about care in

19 general. Therefore, a reference to NICE guideline on <u>patient experience in adult NHS</u>

20 services (CG138) and NICE guideline on decision-making and mental capacity (NG108).

Given the absence of the published evidence about information needs related to peripheral

- 22 neuropathy the committee discussed making a research recommendation about the
- 23 information needs of people with colorectal cancer regarding long-term severe peripheral
- 24 neuropathy following chemotherapy. Following their discussion the committee decided not to
- 25 make this research recommendation because it was not considered a priority in comparison
- to the other research topics within this guideline. Implementing Enhanced Recovery After
- 27 Surgery (ERAS) protocols and ensuring compliance was also discussed as a potential
- research topic, but this was outside the scope of the evidence review protocol.

29 References

30 Abelson 2018

Abelson J, Chait A, Shen M, et al. (2018) Sources of distress among patients undergoing
 surgery for colorectal cancer: a qualitative study. Journal of Surgical Research 226: 140-149

33 Anderson 2013

Anderson A, Steele R and Coyle J (2013) Lifestyle issues for colorectal cancer - perceived needs, beliefs and opportunities. Supportive Care in Cancer 21(1): 35-42

36 Beaver 2010

Beaver K, Latif S, Williamson S, et al. (2010) An exploratory study of the follow-up care
needs of patients treated for colorectal cancer. Journal of Clinical Nursing 19(23-24): 32913300

40 Brown 2016

- 41 Brown S, Greenfield D and Thompson J (2016) Knowledge and awareness of long-term and
- 42 late treatment consequences amongst colorectal cancer: A qualitative study. European
- 43 journal of Oncology Nursing 20: 191-198

44 **Dowswell 2011**

1 Dowswell G, Ismail T, Greenfield S, et al. (2011) Men's experience of erectile dysfunction

- 2 after treatment for colorectal cancer: qualitative interview study. British Medical Journal
- 3 18(343): d5824

4 Gillis 2017

5 Gillis C, Gill M, Marlett N, et al. (2017) Patients as partners in Enhanced Recovery After Surgery: A qualitative patient-led study. BMJ Open 7(6): e017002 6

7 Hall 2012

Hall S, Gray N, Browne S, et al. (2012) A qualitative exploration of the role of primary care in 8 9 supporting colorectal cancer patients. Supportive Care in Cancer 20(12): 3071-3078

10 Ho 2016

Ho M, McBride M, Gotay C, et al. (2016) A gualitative focus group study to identify the needs 11 of stage II and III colorectal cancer. Psycho-Oncology 25(12): 1470-1476 12

13 Hoedjes 2017

14 Hoedjes M, De Kruif A, Mols F, et al. (2017) An exploration of needs and preferences for dietary support in colorectal cancer: A mixed-methods study. PLoS ONE 12(12): e0189178 15

16 Maxwell-Smith 2017

17 Maxwell-Smith C, Zeps N, Hagger M, et al. (2017) Barriers to physical activity participation in 18 colorectal cancer at high risk of cardiovascular disease. Psycho-Oncology 26(6): 808-814

19 Macmillan Cancer Support 2013

20 Macmillan Cancer Support (2013) Throwing Light on the Consequences of Cancer and Its 21 Treatment

22 McCaughan 2011

23 McCaughan E, Parahoo K and Prue G, (2011) Comparing cancer experiences among people with colorectal cancer: A qualitative study. Journal of Advanced Nursing 67(12): 2686-2695 24

Steel 2016 25

26 Steel E, Trainer A, Heriot A, et al. (2016) The Experience of Extended Bowel Resection in

Individuals With a High Metachronous Colorectal Cancer Risk: A Qualitative Study. Oncology 27 28 Nursing Forum 43(4): 444-452

29 Taylor 2013

30 Taylor C and Bradshaw E (2013) Tied to the Toilet: Lived Experiences of Altered Bowel

Function (Anterior Resection Syndrome) After Temporary Stoma Reversal. Journal of Wound 31

Ostomy and Continence Nursing 40(4): 415-421 32

33 Veitch 2008

34 Veitch C, Crossland L, Steeghs M, et al. (2008) Patients' experiences of colorectal cancer and oncology services in North Queensland. Australian Journal of Primary Health 14(3): 93-35 100 36

37 Verdecchia 2007

38 Verdecchia A, Franciscia S, Brenner H, et al. (2007) Recent cancer survival in Europe: a 39

2000-02 period analysis of EUROCARE-4 data. Lancet Oncology 8(9): 784–96

1 Wilson 2010

- 2 Wilson T, Birks Y, Alexander D et al. (2010) A qualitative study of patient perspectives of
- 3 health-related quality of life in colorectal cancer: comparison with disease-specific evaluation
- 4 tools. Colorectal Disease 12(8): 2010

1 Appendices

2 Appendix A – Review protocol

3 Review protocol for review question: What are the information needs of

4 people prior, during and after treatment for colorectal cancer?

5 **Table 3: Review protocol for information needs of people prior, during and after** 6 **treatment for colorectal cancer**

Field (based on <u>PRISMA-P)</u>	Content
Review question in guideline	What are the information needs of people prior, during and after treatment for colorectal cancer?
Type of review question	Qualitative
Objective of the review	The objective of this review is to determine the information needs and the gaps in current provision of information for people undergoing treatment for colorectal cancer.
Eligibility criteria – population/disease/condition/issue/dom ain	Adult patients who are undergoing or have undergone treatment (surgical and/or oncological) for colorectal cancer Exclusions: • Family members or carers • Health care professionals
Eligibility criteria –	Phenomenon of interest:
intervention(s)/exposure(s)/prognostic factor(s)	Information needs in regard to:
	bowel function
	sexual function & fertility
	• diet/nutrition
	 neuropathy lifestyle factors – social life, exercise,
	employment
Eligibility criteria –	Context:
comparator(s)/control or reference (gold) standard	Information needs for people prior, during and after treatment for colorectal cancer
Outcomes and prioritisation	Qualitative themes
	Themes will be identified from the literature, but will relate to the context of the information needs.
Eligibility criteria – study design	 Systematic reviews of qualitative studies (meta-syntheses)
	 Qualitative studies using interviews or focus groups
	 Surveys (from which only qualitative data will be included)
Other inclusion exclusion criteria	Inclusion:
	English-language
	Published full texts All acttings will be considered that consider
	All settings will be considered that consider medications and treatments available in the UK
	Studies published 1997 onwards

Studies published post 1997 will be considered for this review question because the guideline committee considered that treatment techniques, and thus information needs, have evolved and evidence prior to 1997 would no longer be relevant. Proposed sensitivity/sub-group analysis, or meta-regression Exclusion: • Commentaries or programme descriptions Where possible, consideration should be given to how information needs might differ: • For different ethnic groups • Between men and women • For people of different ages • For people with language barriers • For people with learning difficulties. Stifting, data extraction, appraisal of methodological quality and GRADE-CERQual assessment will be performed by the systematic reviewer. Resolution of any disputes will be with the senior systematic reviewer and the Topic Advisor. Quality control will be performed by the senior systematic reviewer and the topic Advisor. Quality control will be used for study sifting, data extraction, appraise data into themes. NGA STAR software will be used for study sifting, data extractorin, corording quality assessment using othecklists and generating bibliographies/citations. Information sources – databases and dates Potential sources to be searched (to be confirmed by the information Scientist): Medli	Field (based on PRISMA-P)	Content
analysis, or meta-régressionhow information needs might differ: 		Studies published post 1997 will be considered for this review question because the guideline committee considered that treatment techniques, and thus information needs, have evolved and evidence prior to 1997 would no longer be relevant. Exclusion:
screening/selection/analysismethodological quality and GRADE-CERQual assessment will be performed by the systematic reviewer. Resolution of any disputes will be with the senior systematic reviewer and the Topic Advisor. Quality control will be performed by the senior systematic reviewer.Dual sifting will be undertaken for this question for a random 10% sample of the titles and abstracts identified by the search.Data management (software)Microsoft Excel will be used to organise data into themes.NGA STAR software will be used for study sifting, data extraction, recording quality assessment using checklists and generating bibliographies/citations.Information sources – databases and datesPotential sources to be searched (to be confirmed by the Information Scientist): Medline, Medine In-Process, CCTR, CDSR, DARE, HTA, Embase, CINAHL, Web of Science, ASSIA, Social Sciences Abstracts Limits (e.g. date, study design): Apply standard animal/non-English language 		 how information needs might differ: For different ethnic groups Between men and women For people of different ages For people with language barriers
Data management (software)Microsoft Excel will be used to organise data into themes. NGA STAR software will be used for study sifting, data extraction, recording quality assessment using checklists and generating bibliographies/citations.Information sources – databases and datesPotential sources to be searched (to be confirmed by the Information Scientist): Medline, Medline In-Process, CCTR, CDSR, DARE, HTA, Embase, CINAHL, Web of Science, ASSIA, Social Sciences Abstracts Limits (e.g. date, study design): Apply standard animal/non-English language exclusion Dates: from 1997Identify if an updateNot an updateAuthor contactshttps://www.nice.org.uk/guidance/indevelopment/ gid-ng10060 Developer: NGAHighlight if amendment to previous protocolNot applicable.Search strategy – for one databaseFor details please see appendix B.		methodological quality and GRADE-CERQual assessment will be performed by the systematic reviewer. Resolution of any disputes will be with the senior systematic reviewer and the Topic Advisor. Quality control will be performed by the senior systematic reviewer. Dual sifting will be undertaken for this question for a random 10% sample of the titles and
datesconfirmed by the Information Scientist): Medline, Medline In-Process, CCTR, CDSR, DARE, HTA, Embase, CINAHL, Web of Science, ASSIA, Social Sciences Abstracts Limits (e.g. date, study design): Apply standard animal/non-English language exclusion Dates: from 1997Identify if an updateNot an updateAuthor contactshttps://www.nice.org.uk/guidance/indevelopment/ gid-ng10060 Developer: NGAHighlight if amendment to previous protocolNot applicable.Search strategy – for one databaseFor details please see appendix B.	Data management (software)	Microsoft Excel will be used to organise data into themes. NGA STAR software will be used for study sifting, data extraction, recording quality assessment using checklists and generating
Author contacts https://www.nice.org.uk/guidance/indevelopment/gid-ng10060 Highlight if amendment to previous protocolNot applicable.Search strategy – for one databaseFor details please see appendix B.		confirmed by the Information Scientist): Medline, Medline In-Process, CCTR, CDSR, DARE, HTA, Embase, CINAHL, Web of Science, ASSIA, Social Sciences Abstracts Limits (e.g. date, study design): Apply standard animal/non-English language exclusion
gid-ng10060 Developer: NGA Highlight if amendment to previous protocol Search strategy – for one database For details please see appendix B.	Identify if an update	Not an update
protocol Search strategy – for one database For details please see appendix B.	Author contacts	gid-ng10060
		Not applicable.
Data collection process – A standardised evidence table format will be	Search strategy – for one database	For details please see appendix B.
forms/duplicate and published as appendix D (clinical evidence tables) or H (economic evidence tables).	Data collection process – forms/duplicate	evidence tables) or H (economic evidence

Data items – define all variables to be collected For details please see evidence tables in appendix D (clinical evidence tables). Methods for assessing bias at outcome/study level For details please see evidence tables). Methods for assessing bias at outcome/study level The methodological quality of each study will be assessed using the Critical Appraisal Skills Programme (CASP) tool. Criteria for quantitative synthesis (where suitable) Not applicable. Methods for analysis – combining studies and exploring (in)consistency Appraisal of methodological quality: The quality of the evidence for a theme (i.e. across studies) will be assessed using GRADE- CERQual, a process like GRADE that is adapted for qualitative information. Synthesis of data: Thematic content analysis will be used to synthesis the qualitative data. It is a qualitative analytic method that identifies and reports recurrent themes. Thematic analysis is used in qualitative research to focus on examining themes within data and goes beyond counting phrases or words to identifying implicit and explicit ideas within the data. Meta-bias assessment – publication bias, selective reporting bias For details please see sections 6.4 and 9.1 of Developing NICE guidelines: the manual Rationale/context – Current management For details please see the introduction to the evidence review. Describe contributions of authors and guarantor A multidiscipinary committee developed the guideline. The committee was convened by The Notanal Guideline Alliance and chaired by Pteer Hoskin in line with sections and dynal cost-effectiveness a	Field (based on PRISMA-P)	Content
collectedappendix D (clinical evidence tables) or H (economic evidence tables).Methods for assessing bias at outcome/study levelThe methodological quality of each study will be assessed using the Critical Appraisal Skills Programme (CASP) tool.Criteria for quantitative synthesis (where suitable)Not applicable.Methods for analysis – combining studies and exploring (in)consistencyAppraisal of methodological quality: The quality of the evidence for a theme (i.e. across studies) will be assessed using GRADE- CERQual, a process like GRADE that is adapted for qualitative information.Synthesise of data: Thematic content analysis will be used to synthesise the qualitative data. It is a qualitative analytic method that ideas within the roports recurrent themes. Thematic analysis is used in qualitative research to focus on examining therees within data and goes beyond counting phrases or words to identifying implicit and explicit information identified in the search.Meta-bias assessment – publication bias, selective reporting biasNot applicable.Assessment of confidence in cumulative evidenceFor details please see sections 6.4 and 9.1 of Developing NICE guidelines: the manual Rationale/context – Current managementDescribe contributions of authors and guarantorA multidisciplinary committee developed th guidelines. The manual.Sources of funding/supportThe NGA is funded by NICE and chaired by Pter Hoskin in line with section 3 of Developing NICE guidelines. the manual.Sources of funding/supportThe NGA is funded by NICE and hosted by the Royal College of Obstetricinas and GynaecologistsName of sponsorThe NGA is funded by NICE and h	· · · · · · · · · · · · · · · · · · ·	
outcome/study level assessed using the Critical Appraisal Skills Programme (CASP) tool. Criteria for quantitative synthesis (where suitable) Not applicable. Methods for analysis – combining studies and exploring (in)consistency Appraisal of methodological quality: The quality of the evidence for a theme (i.e. across studies) will be assessed using GRADE- CERQual, a process like GRADE that is adapted for qualitative information. Synthesis of data: Thematic content analysis will be used to synthesise the qualitative data. It is a qualitative analytic method that identifies and reports recurrent themes. Thematic analysis is used in qualitative research to focus on examining themes within data and goes beyond counting phrases or words to identifying implicit and explicit ideas within the data. A theme map may also be presented if there is sufficient information identified in the search. Meta-bias assessment – publication bias, selective reporting bias For details please see sections 6.4 and 9.1 of Developing NICE quidelines: the manual Pro details please see the introduction to the evidence review. A multidisciplinary committee developed the guideline. The committee was convened by Pter Hoskin in line with section 3 of Developing NICE guidelines: the manual. Describe contributions of authors and guarantor Staff from The National Guideline Alliance analysis and cost-effectiveness analysis where appropriate, and drafted the guideline in collaboration with the committee. For details please see Supplement 1. Sources of funding/support The NG A is funded by NICE and hosted by the Royale College of Obstetricians and G		appendix D (clinical evidence tables) or H
(where suitable)Appraisal of methodological quality: The quality of the evidence for a theme (i.e. across studies) will be assessed using GRADE- CERQual, a process like GRADE that is adapted for qualitative information.Synthesis of data: Thematic content analysis will be used to synthesise the qualitative data. It is a qualitative analytic method that identifies and reports recurrent themes. Thematic analysis used in qualitative research to focus on examining themes within data and goes beyond counting phrases or words to identifying implicit and explicit ideas within the data. A theme map may also be presented if there is sufficient information identified in the search.Meta-bias assessment – publication bias, selective reporting biasNot applicable.Assessment of confidence in cumulative evidenceFor details please see sections 6.4 and 9.1 of Developing NICE quidelines: the manualRationale/context – Current managementFor details please see the introduction to the evidence review.Describe contributions of authors and guarantorA multidisciplinary committee developed the guideline. The committee was convened by The National Guideline Alliance and chafted the guideline. The committee was analysis where appraised the evidence, conducted meta- analysis and cost-effectiveness analysis where appraised the evidence, orducted meta- analysis and cost-effectiveness analysis Name of sponsorName of sponsorThe NGA is funded by NICE and hosted by the Royal College of Obstetricians and GynaecologistsName of sponsorThe NGA is funded by NICE and hosted by the Royal College of Obstetricians and GynaecologistsName of sponsorNICE funds the NGA to develop guidelines for those wo		assessed using the Critical Appraisal Skills
studies and exploring (in)consistencyThe quality of the evidence for a theme (i.e. across studies) will be assessed using GRADE- CERQual, a process like GRADE that is adapted for qualitative information.Synthesis of data: Thematic content analysis will be used to synthesis the qualitative data. It is a qualitative analytic method that identifies and reports recurrent themes. Thematic analysis is used in qualitative research to focus on examining themes within data and goes beyond counting phrases or words to identifying implicit and explicit ideas within the data. A theme map may also be presented if there is sufficient information identified in the search.Meta-bias assessment – publication bias, selective reporting biasNot applicable.Assessment of confidence in cumulative evidenceFor details please see sections 6.4 and 9.1 of Developing NICE quidelines, the manualRationale/context – Current managementFor details please see the introduction to the evidence review.Describe contributions of authors and guarantorA multisciplinary committee developed the guideline. The committee was convened by The National Guideline Alliance underdox systematic literature searches, appraised the evidence, conducted meta- analysis and cost-effectiveness analysis where appraised the evidence, conducted meta- analysis and cost-effectiveness analysis where appraised the evidence of by NICE and hosted by the Royal College of Obstetricians and GynaecologistsName of sponsorThe NGA is funded by NICE and hosted by the Royal College of Obstetricians and GynaecologistsName of sponsorNiCE funds the NIA the NIA, public health, and social care in England		Not applicable.
analytic method that identifies and reports recurrent themes. Thematic analysis is used in qualitative research to focus on examining themes within data and goes beyond counting phrases or words to identifying implicit and explicit ideas within the data. A theme map may also be presented if there is sufficient information identified in the search.Meta-bias assessment – publication bias, selective reporting biasNot applicable.Meta-bias desessment of confidence in cumulative evidenceFor details please see sections 6.4 and 9.1 of Developing NICE guidelines: the manualRationale/context – Current managementFor details please see the introduction to the evidence review.Describe contributions of authors and guarantorA multidisciplinary committee developed the guideline. The committee was convened by The National Guideline Alliance and chaired by Peter Hoskin in line with section 3 of Developing NICE guidelines: the manual.Sources of funding/supportThe NGA is funded by NICE and hosted by the Royal College of Obstetricians and GynaecologistsName of sponsorThe NGA is funded by NICE and hosted by the Royal College of Obstetricians and GynaecologistsNICE funds the NGA to develop guidelines for those working in the NHS, public health, and social care in England		The quality of the evidence for a theme (i.e. across studies) will be assessed using GRADE- CERQual, a process like GRADE that is adapted for qualitative information. Synthesis of data: Thematic content analysis will be used to
Meta-bias assessment – publication bias, selective reporting biasNot applicable.Assessment of confidence in cumulative evidenceFor details please see sections 6.4 and 9.1 of Developing NICE guidelines: the manualRationale/context – Current managementFor details please see the introduction to the evidence review.Describe contributions of authors and guarantorA multidisciplinary committee developed the guideline. The committee was convened by The National Guideline Alliance and chaired by Peter Hoskin in line with section 3 of Developing NICE guidelines: the manual.Staff from The National Guideline Alliance undertook systematic literature searches, appropriate, and drafted the guideline in collaboration with the committee. For details please see Supplement 1.Sources of funding/supportThe NGA is funded by NICE and hosted by the Royal College of Obstetricians and 		analytic method that identifies and reports recurrent themes. Thematic analysis is used in qualitative research to focus on examining themes within data and goes beyond counting phrases or words to identifying implicit and explicit ideas within the data.
bias, selective reporting biasFor details please see sections 6.4 and 9.1 of Developing NICE guidelines: the manualRationale/context – Current managementFor details please see the introduction to the evidence review.Describe contributions of authors and guarantorA multidisciplinary committee developed the guideline. The committee was convened by The National Guideline Alliance and chaired by Peter Hoskin in line with section 3 of Developing NICE guidelines: the manual.Staff from The National Guideline Alliance undertook systematic literature searches, appraised the evidence, conducted meta- analysis and cost-effectiveness analysis where appropriate, and drafted the guideline in collaboration with the committee. For details please see Supplement 1.Sources of funding/supportThe NGA is funded by NICE and hosted by the Royal College of Obstetricians and 		
cumulative evidenceDeveloping NICE guidelines: the manualRationale/context – Current managementFor details please see the introduction to the evidence review.Describe contributions of authors and guarantorA multidisciplinary committee developed the guideline. The committee was convened by The National Guideline Alliance and chaired by Peter Hoskin in line with section 3 of Developing NICE guidelines: the manual.Staff from The National Guideline Alliance undertook systematic literature searches, appraised the evidence, conducted meta- analysis and cost-effectiveness analysis where appropriate, and drafted the guideline in collaboration with the committee For details please see Supplement 1.Sources of funding/supportThe NGA is funded by NICE and hosted by the Royal College of Obstetricians and GynaecologistsName of sponsorThe NGA is funded by NICE and hosted by the Royal College of Obstetricians and GynaecologistsRoles of sponsorNICE funds the NGA to develop guidelines for those working in the NHS, public health, and social care in England	•	Not applicable.
managementevidence review.Describe contributions of authors and guarantorA multidisciplinary committee developed the guideline. The committee was convened by The National Guideline Alliance and chaired by Peter Hoskin in line with section 3 of Developing NICE guidelines: the manual.Staff from The National Guideline Alliance undertook systematic literature searches, appraised the evidence, conducted meta- analysis and cost-effectiveness analysis where appropriate, and drafted the guideline in collaboration with the committee . For details please see Supplement 1.Sources of funding/supportThe NGA is funded by NICE and hosted by the Royal College of Obstetricians and GynaecologistsName of sponsorThe NGA is funded by NICE and hosted by the Royal College of Obstetricians and GynaecologistsRoles of sponsorNICE funds the NGA to develop guidelines for those working in the NHS, public health, and social care in England		•
guarantorguideline. The committee was convened by The National Guideline Alliance and chaired by Peter Hoskin in line with section 3 of Developing NICE guidelines: the manual.Staff from The National Guideline Alliance undertook systematic literature searches, appraised the evidence, conducted meta- analysis and cost-effectiveness analysis where appropriate, and drafted the guideline in collaboration with the committee For details please see Supplement 1.Sources of funding/supportThe NGA is funded by NICE and hosted by the Royal College of Obstetricians and GynaecologistsName of sponsorThe NGA is funded by NICE and hosted by the Royal College of Obstetricians and GynaecologistsRoles of sponsorNICE funds the NGA to develop guidelines for those working in the NHS, public health, and social care in England		•
Royal College of Obstetricians and GynaecologistsName of sponsorThe NGA is funded by NICE and hosted by the Royal College of Obstetricians and GynaecologistsRoles of sponsorNICE funds the NGA to develop guidelines for those working in the NHS, public health, and social care in England		guideline. The committee was convened by The National Guideline Alliance and chaired by Peter Hoskin in line with section 3 of <u>Developing NICE</u> <u>guidelines: the manual</u> . Staff from The National Guideline Alliance undertook systematic literature searches, appraised the evidence, conducted meta- analysis and cost-effectiveness analysis where appropriate, and drafted the guideline in collaboration with the committee For details
Royal College of Obstetricians and Gynaecologists Roles of sponsor NICE funds the NGA to develop guidelines for those working in the NHS, public health, and social care in England	Sources of funding/support	Royal College of Obstetricians and
those working in the NHS, public health, and social care in England	Name of sponsor	Royal College of Obstetricians and
PROSPERO registration number Not registered	Roles of sponsor	those working in the NHS, public health, and
	PROSPERO registration number	Not registered

1234567 ASSIA: Applied Social Sciences Index and Abstracts; CASP: Critical Appraisal Skills Programme;

CCTR: Cochrane Central Register of Controlled Trials; CDSR: Cochrane Database of Systematic Reviews; CERQual; Confidence in the Evidence from Reviews of Qualitative Research; CINAHL:

Cumulative Index to Nursing and Allied Health Literature; DARE: Database of Abstracts of Reviews of

Effects; GRADE: Grading of Recommendations Assessment, Development and Evaluation; HTA: Health Technology Assessment; NGA: National Guideline Alliance; NHS: National Health Service; NICE:

National Institute for Health and Care Excellence

1 Appendix B – Literature search strategies

2 Literature search strategies for review question: What are the information needs3 of people prior, during and after treatment for colorectal cancer?

4 Database: Embase/Medline/PsycInfo

5

#	Search				
1	exp colorectal cancer/ or exp colon tumor/ or exp rectum tumor/				
2	1 use oemezd				
3	exp Colorectal Neoplasms/ or exp Colonic Neoplasms/ or exp Rectal Neoplasms/				
4	3 use prmz				
5	((colorect* or colo rect*) adj3 (cancer* or neoplas* or oncolog* or malignan* or tumo?r* or carcinoma* or				
	adenocarcinoma*)).ti,ab.				
6	((colon or colonic) adj3 (cancer* or neoplas* or oncolog* or malignan* or tumo?r* or carcinoma* or adenocarcinoma*)).ti,ab.				
7	((rectal* or rectum*) adj3 (cancer* or neoplas* or oncolog* or malignan* or tumo?r* or carcinoma* or adenocarcinoma*)).ti,ab.				
8	or/2,4-7				
9	exp health information management/mt, og, st or exp information services/mt, og, st or exp Focus Groups/ or exp Social Support/ or exp comprehension/ or exp Consumer Advocacy/ or Pamphlets/ or exp Audiovisual Aids/ or exp Internet/ or communication/ or exp patient education as topic/ or exp Self-Help Groups/ or exp Choice Behavior/ o exp Decision Making/ or exp Clinical Decision-Making/ or exp decision support techniques/ or exp Patient Participation/ or exp "Referral and Consultation"/ or exp "Surveys and Questionnaires"/ or exp Patient Satisfaction exp Patient Preference/ or exp Preoperative Care/mt [Methods]				
10	9 use prmz				
11	exp publication/ or exp information processing/ or exp social support/ or exp comprehension/ or exp consumer advocacy/ or exp audiovisual aid/ or exp Internet/ or exp interpersonal communication/ or exp patient education/ o exp self help/ or exp decision making/ or exp clinical decision making/ or exp decision support system/ or exp nurse patient relationship/ or exp patient participation/ or exp patient care planning/ or exp patient referral/ or exp questionnaire/ or exp health care survey/ or exp patient satisfaction/ or exp patient preference/ or exp patient attitude/ or exp preoperative care/ or exp information service/ or exp information seeking/ or exp consumer health information/ or exp access to information/ or exp information/ or exp information center/				
12	11 use oemezd				
13	exp health information management/ or exp Social Support/ or exp comprehension/ or exp Consumer Behavior/ or exp Consumer Attitudes/ or exp Advocacy/ or exp Consumer Satisfaction/ or exp information services/ or exp Hea Education/ or exp Health Care Utilization/ or exp Help Seeking Behavior/ or exp Health Care Seeking Behavior/ or exp Client Education/ or exp Health Promotion/ or exp Reading Materials/ or exp Health Care Services/ or exp Educational Audiovisual Aids/ or exp Films/ or exp internet/ or exp written communication/ or exp verbal communication/ or exp Interpersonal communication/ or exp Consumer Support Groups/ or exp Self-Help Techniques/ or exp Client Participation/ or exp Professional Referral/ or exp Professional Consultation/ or exp Questionnaires/ or exp Surveys/ or exp Client Satisfaction/ or exp Treatment Compliance/ or exp Client Attitudes/ exp Preferences/				
14	13 use psyh				
15	(pamphlet* or leaflet* or diary or diaries or focus group* or booklet* or guidebook*or guidance or sheet* or prompt* coach* or check?list* or written or write* or question* or survey* or card* or helpcard* or video* or tape* or cd* or fi or dvd* or telephone* or phone* or computer* or internet or electronic or communicat* or consult* or information material* or information deliver* or interactive session* or time* or timing* or post?consultation* or pre?treatment* (face* adj1 face*)).ti,ab.				
16	((patient* or consumer* or care*or personal or interpersonal or individual) adj (educat* or skill* or teach* or train* o coach* or information or pathway* or decision* or choice* or prefer* or participat* or value* or involve*)).ti,ab.				
17	((inform* or support* or decision*) adj (need* or web*1 or electronic* or print* or tool* or method* or group* or mee or aid* or support*)).ti,ab.				
18	or/10,12,14-17				
19	exp body image/ or exp self concept/ or exp anxiety/ or exp depression/ or exp postoperative complications/pc or exp stents/ae or exp constipation/pc or exp diarrhea/pc or exp fecal incontinence/pc or exp urinary incontinence/pc or "diet, food, and nutrition"/ or exp peripheral nervous system diseases/pc or exp pregnancy/ph or exp fertility/ph or exp sexual dysfunction, physiological/ or exp sexual dysfunctions, psychological/ or exp life style/ or exp employment/ or exp exercise/ or exp "quality of life"/				
20	19 use prmz				
21	exp body image/ or exp self concept/ or exp postoperative complication/ or exp stent/am or exp constipation/pc, rh exp diarrhea/pc, rh or exp feces incontinence/pc, rh or exp urine incontinence/pc, rh or exp diet/ or exp food/ or ex nutrition education/ or exp nutrition/ or exp neuropathy/ or exp pregnancy/ or exp fertility/ or exp sexual dysfunction or exp lifestyle/ or exp employment/ or exp exercise/ or exp "quality of life"/				
22	21 use nemeral				

#	Search
23	exp body image/ or exp self-concept/ or exp postsurgical complications/ or exp "side effects (treatment)"/ or exp anxiety/ or exp "depression (emotion)"/ or exp medical therapeutic devices/ or exp constipation/ or exp diarrhea/ or exp urinary incontinence/ or exp fecal incontinence/ or exp diets/ or exp food/ or exp nutrition/ or exp neuropathy/ or exp pregnancy/ or exp fertility/ or exp female sexual dysfunction/ or exp sexual function disturbances/ or exp erectile dysfunction/ or exp sexuality/ or exp lifestyle/ or exp employment status/ or exp exercise/ or exp Physical Activity/ or exp "quality of life"/
24	23 use psyh
25	(bowel function or stoma care or stress* or distress* or body image or sexual function* or self?esteem* or diarr?hea* or bloat* or wind or gas or flatulence or complicat* or neuropath* or incontinen* or pregnan* or fertility or life style or employ* or exercise* or sport* or social).ti,ab.
26	((nutrition* adj advi?e*) or (diet* adj advi?e*)).ti,ab.
27	(stoma* adj (reversal* or removal*)).ti,ab.
28	(stent* adj insert*).ti,ab.
29	temporar* ileostomy*.ti,ab.
30	or/20,22,24-29
31	8 and 18 and 30
32	(conference abstract or letter).pt. or letter/ or editorial.pt. or note.pt. or case report/ or case study/ use oemezd
33	Letter/ or editorial/ or news/ or historical article/ or anecdotes as topic/ or comment/ or case report/ use prmz
34	(letter or comment* or abstracts).ti.
35	or/32-34
36	randomized controlled trial/ use prmz
37	randomized controlled trial/ use oemezd
38	random*.ti,ab.
39	or/36-38
40	35 not 39
41	(animals/ not humans/) or exp animals, laboratory/ or exp animal experimentation/ or exp models, animal/ or exp rodentia/ use prmz
42	(animal/ not human/) or nonhuman/ or exp animal experiment/ or exp experimental animal/ or animal model/ or exp rodent/ use oemezd
43	exp animals/ or exp Animal Models/ or exp Rodents/ or exp Mice/ or exp RATS/
44	43 use psyh
45	(rat or rats or mouse or mice).ti.
46	40 or 41 or 42 or 44 or 45
47	31 not 46
48	(interview* or experience*).mp.
49	48 use prmz
50	exp HEALTH CARE ORGANIZATION/ use oemezd
51	(interview* or experience* or qualitative*).tw.
52	49 or 50 or 51
53	47 and 52
54	limit 53 to english language
55	limit 54 to yr="2008 -Current"

1 Database: Cochrane Library

2 Last searched on: 14/02/2018

#	Search
1	MeSH descriptor: [Colorectal Neoplasms] explode all trees
2	MeSH descriptor: [Health Information Management] explode all trees
3	MeSH descriptor: [Information Services] explode all trees
4	MeSH descriptor: [Focus Groups] explode all trees
5	MeSH descriptor: [Social Support] explode all trees
6	MeSH descriptor: [Comprehension] explode all trees
7	MeSH descriptor: [Consumer Advocacy] explode all trees
8	MeSH descriptor: [Pamphlets] explode all trees
9	MeSH descriptor: [Audiovisual Aids] explode all trees
10	MeSH descriptor: [Internet] explode all trees
11	MeSH descriptor: [Communication] explode all trees
12	MeSH descriptor: [Patient Education as Topic] explode all trees
13	MeSH descriptor: [Self-Help Groups] explode all trees
14	MeSH descriptor: [Choice Behavior] explode all trees
15	MeSH descriptor: [Decision Making] explode all trees
16	MeSH descriptor: [Clinical Decision-Making] explode all trees
17	MeSH descriptor: [Decision Support Techniques] explode all trees
18	MeSH descriptor: [Patient Participation] explode all trees
19	MeSH descriptor: [Referral and Consultation] explode all trees
20	MeSH descriptor: [Surveys and Questionnaires] explode all trees
21	MeSH descriptor: [Patient Satisfaction] explode all trees

29

#	Search
22	MeSH descriptor: [Patient Preference] explode all trees
23	MeSH descriptor: [Preoperative Care] explode all trees and with qualifier(s): [Methods - MT]
24	pamphlet* or leaflet* or diary or diaries or focus group* or booklet* or guidebook* or guidance or sheet* or prompt* or coach* or check?list* or written or write* or question* or survey* or card* or helpcard* or video* or tape* or cd* or film* or dvd* or telephone* or phone* or computer* or internet or electronic or communicat* or consult* or information material* or information deliver* or interactive session* or time* or timing* or post?consultation* or pre?treatment* or inform* or support* or decision* or pathway* or choice* or prefer* or participat* or value* or involve*
25	bowel function* or stoma or stent* or body image or sexual function* or self?esteem* or diarr?hea* or bloat* or wind or gas or flatulence or complicat* or neuropath* or incontinen* or pregnan* or fertility or life style or employ* or exercise* or sport* or social or sexualit* or diet* or food or nutrition*
26	#2 or #3 or #4 or #5 or #6 or #7 or #8 or #9 or #10 or #11 or #12 or #13 or #14 or #15 or #16 or #17 or #18 or #19 or #20 or #21 or #22 or #23 or #24 or #25
27	#1 and #26 Publication Year from 2008 to 2018

1 Database: Cinahl

2 Last searched on: 19/02/2018

S4	S1 AND S2	Limiters – Publication Year: 2008-2018 Narrow by Language0: -english
S3		S1 AND S2
S2		colorectal cancer patients
S1		health information management OR information services OR Social Support OR patient education OR Self-Help Groups OR Choice Behavior OR Decision Making OR decision support techniques OR Patient Participation OR Patient Satisfaction OR Patient Preference or Internet

3 Database: Web of Science

4 Last searched on: 19/02/2018

π	
6	(#5) AND LANGUAGE: (English)

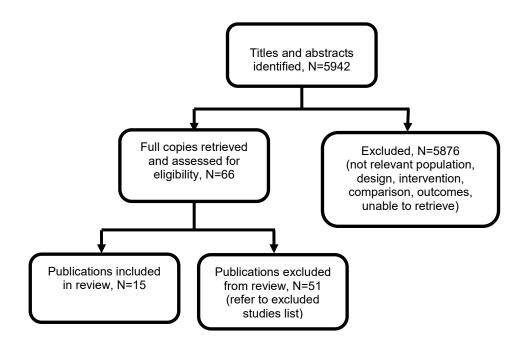
- 5 #4 AND #3
- 4 ts=interview* or ts=experience* or ts=qualitative stud*
- 3 #2 AND #1
- ts=health information management OR ts=information services OR ts=Social Support OR ts=patient education OR ts=Self-Help Group* OR ts=Choice Behavior OR ts=Decision Making OR ts=decision support techniques OR ts=Patient Participation OR ts=Patient Satisfaction OR ts=Patient Preference* or ts=Internet or ts=Focus Group* or ts=Comprehension or ts=Consumer Advocacy or ts=Pamphlet* or ts=Audiovisual aid* or ts=Communication or ts=Survey* or ts=Questionnaire* or ts=etal cancer
 ts=colorectal cancer or ts=colon* cancer or ts=rectal cancer

5

1 Appendix C – Clinical evidence study selection

- 2 Clinical study selection for: What are the information needs of people prior,
- 3 during and after treatment for colorectal cancer?

Figure 4: Study selection flow chart



4

1 Appendix D – Clinical evidence tables

2 Clinical evidence tables for review question: What are the information needs of people prior, during and after treatment for

3 colorectal cancer?

4 Table 4: Clinical evidence tables

Study details	Participants	Methods	Themes	Quality assessment
 Full citation Anderson, A. S., Steele, R., Coyle, J., Lifestyle issues for colorectal cancer survivorsperceived needs, beliefs and opportunities, Supportive Care in Cancer, 21, 35-42, 2013 Ref Id 789222 Country/ies where the study was carried out UK Study type Focus groups Aim of the study The aim of the study was to explore patients' perceptions of their needs in regard to advice diet, activity and beliefs about the role of lifestyle for reducing disease recurrence. 	Sample size N= 40 Characteristics Male, n (%)= 20 (50) Age, years, mean (SD)= 60 (12.16) BMI, mean (SD)= 26.2 (4.85) White British, n (%)= 40 (100) Inclusion criteria Colorectal cancer survivors who were not undergoing active cancer-related treatment Exclusion criteria Not reported Interventions Not applicable	Details Sampling Purposive sampling through Bowel Cancer UK and local colorectal cancer nurse specialists Setting Six community locations in Scotland and England. Data collection All participants completed a short questionnaire on demographic background, health behaviours, height and weight. Focus groups lasted 1.5- 2 hours each and were moderated by an experienced qualitative researcher with a topic guide developed to steer the discussion, but new topics were allowed to emerge from the participants. Data collection and analysis occurred at the same time so that new concepts could be fed	Results After treatment • Lifestyle • Diet • Managing bodily functions	Limitations reported by study authors Participants were sampled purposively and thus were not representative of the wider population. Many of the participants were from a college/university level of education and may not truly reflect the views of more disadvantaged people. Other information The assessment of the quality of the study was performed using the CASP checklist for qualitative studies 1. Was there a clear statement of the aims of the research? Yes 2. Is a qualitative methodology appropriate? Yes 3. Was the research design appropriate to address the aims of the research? Not clear - the authors did not justify the research design. 4. Was the recruitment strategy

Study details	Participants	Methods	Themes	Quality assessment
Study dates Not reported Source of funding Bowel Cancer UK		into subsequent focus groups and further explored. Data collection continued until thematic saturation was reached and new data did not add to the development of theories. Data analysis The focus groups were audio- recorded and transcribed. The transcripts were assessed using framework analysis, which involved the researchers first becoming familiar with the first 5 transcripts and performing a first round of coding. These codes were then compared with concepts from the literature. A thematic framework was developed to reference the remaining data. Thematic maps were created to link categories and concepts to generate new meanings. These new meanings were mapped and interpreted.		appropriate to the aims of the research? Yes 5. Was the data collected in a way that addressed the research issue? Yes 6. Has the relationship between researcher and participants been adequately considered? No (authors did not critically examine their own role, potential bias and influence during formulation of the research question or data collection). 7. Have ethical issues been taken into consideration? Can't tell (Approval was sought from the ethics committee and participants received information sheets 1 week prior to the focus groups, but the study did not provide information on how the research was explained to participants or how the researchers managed the effects of the study on the participants during and after the focus groups) 8. Was the data analysis sufficiently rigorous? Yes 9. Is there a clear statement of findings? Can't tell (Researchers did not discuss the credibility of their findings [e.g. triangulation, respondent validation, more than one

Study details	Participants	Methods	Themes	Quality assessment
				analyst]). 10. How valuable is the research? Authors consider the findings in relation to current research-based literature; identify new areas where research is necessary
Full citation Beaver, K., Latif, S., Williamson, S., Procter, D., Sheridan, J., Heath, J., Susnerwala, S., Luker, K., An exploratory study of the follow-up care needs of patients treated for colorectal cancer, Journal of clinical nursing, 19, 3291-3300, 2010 Ref Id 789423 Country/ies where the study was carried out UK Study type Exploratory qualitative study through in depth interviews Aim of the study	Sample size N=27 Characteristics Male, n (%)= 14 (51.9) Age, years 59-64, n (%)= 4 (14.8) 65-74, n (%)= 14 (51.9) 75+, n (%) 9 (33.3) Surgery, n (%)= 27 (100) Radiotherapy, n (%)= 4 (14.8) Chemotherapy, n (%)= 7 (25.9) Never had a stoma, n (%)= 13 (48.1) Permanent stoma, n (%)= 11 (40.7) Stoma temporary/reversed, n (%)= 3 (11.1) Inclusion criteria Patients who completed active treatment and had no current clinical problems who were attending surgical outpatient clinics at a large district general hospital in the north-west of England. Exclusion criteria	Details Eligible patients were approached by clinicians following consultation appointments. Those who expressed interest were introduced to a nurse researcher who discussed the study and provided a study information sheet and consent form. Patients who agreed to participate verbally agreed and signed the consent form. Before commencement of interviews, consent was re-established to audio-record interviews and ensured the confidentiality of interview data. Sampling Purposive sampling of patients who had been discharged from hospital wards and/or oncology departments and were returning to hospital clinics for routine monitoring of their condition. Setting In patients' homes	Results Prior • Surgery • What to expect during surgery • What to expect after surgery • Timing and delivery of information After • Lifestyle • Diet • Medical information • Stoma care	Limitations reported by study authors The qualitative methodology used in this study does not allow for generalisations to the wider population of patients with colorectal cancer or to other patient groups. As the study was conducted in a part of the north-west of England that has a predominantly white British population, this was reflected in the sample of participants recruited. Other information The assessment of the quality of the study was performed using the CASP checklist for qualitative studies 1. Was there a clear statement of the aims of the research? Yes 2. Is a qualitative methodology appropriate? Yes 3. Was the research design appropriate to address the aims of the research? Yes

Study details	Participants	Methods	Themes	Quality assessment
The aim of the study was to assess patients' perceptions of their experiences of follow-up care after treatment for colorectal cancer. Study dates Not reported Source of funding Cancer Research UK	Patients who had not completed treatment or who demonstrated signs of recurrent disease. Interventions Not applicable	Data collection The interview guide consisted of open-ended questions related to the aims of the study and a short survey of participants' demographic information. Participants were allocated an identification number and all identifying features were removed from interview transcripts. Data analysis Interviews were transcribed verbatim and coded manually. Authors used thematic analysis to identify themes. The research team collaborated to verify, confirm, and qualify themes. Transcripts were read and re- read independently by 5 research staff. Researchers then made a list of all the themes and eliminated duplicates and refined themes until a final list of themes was formed.		 4. Was the recruitment strategy appropriate to the aims of the research? Yes 5. Was the data collected in a way that addressed the research issue? Yes 6. Has the relationship between researcher and participants been adequately considered? Can't tell (researchers did not state whether they critically examined their own role in the research). 7. Have ethical issues been taken into consideration? Yes 8. Was the data analysis sufficiently rigorous? Yes 9. Is there a clear statement of findings? Yes 10. How valuable is the research? Researchers discuss the contribution the study makes to existing literature; and identify new areas where research is necessary

Study details	Participants	Methods	Themes	Quality assessment
and late treatment consequences amongst colorectal cancer survivors: A qualitative study, European journal of oncology nursing : the official journal of	Sample size N=19 Characteristics Male, n (%) = 11 (57.9) Age, years, mean (SD) = White British, n (%) = 18 (94.7) Polish, n (%) = 1 (5.3) No stoma, n (%) = 9 (47.4) Temporary stoma, n (%) = 6 (31.6) Permanent stoma, n (%) = 4 (21.1) Surgery, n (%) = 19 (100) Chemotherapy, n (%) = 10 (52.6) Radiotherapy, n (%) = 5 (26.3) Inclusion criteria At least 12 months post treatment, 18 years of age or older, able to communicate in English, no terminal diagnosis or dementia Exclusion criteria Not reported Interventions Not applicable	DetailsPatients attending the nurse-led colorectal surgical clinic were made aware of the study. Interested patients were introduced to the researcher who gave them information about the study. Patients completed the consent process in the clinic or at the beginning of their interview.Sampling Convenience samplingSetting Participants' homesData collection Interviews were audio-recorded and were based on a topic guide derived from a literature review that focused on treatment impact, awareness and understanding of treatment and its consequences, risk and support services. Interviews were 20-60 minutes in length and were transcribed verbatim with identification numbers used to preserve anonymity.Data analysis The researchers used framework analysis with interviews transcribed into NVivo 10 software for familiarisation		Limitations reported by study authors Potential participation bias from patients self-selecting to enter the study. Nursing staff's awareness of study may have influenced their treatment of the participants. Participants were from one clinic and therefore participants from different locations would be needed to gain a truer understanding of knowledge and awareness across the whole colorectal cancer population. Other information The assessment of the quality of the study was performed using the CASP checklist for qualitative studies 1. Was there a clear statement of the aims of the research? Yes 2. Is a qualitative methodology appropriate? Yes 3. Was the research design appropriate to address the aims of the research? Yes 4. Was the recruitment strategy appropriate to the aims of the research? Yes 5. Was the data collected in a way that addressed the research issue? Yes 6. Has the relationship between

Study details	Participants	Methods	Themes	Quality assessment
colorectal cancer survivors Study dates January-April 2014 Source of funding None reported		and organisation, identification of initial themes and coding. Data was organised using the themes and framework heading to show links between the data.		researcher and participants been adequately considered? Yes 7. Have ethical issues been taken into consideration? Yes 8. Was the data analysis sufficiently rigorous? Yes 9. Is there a clear statement of findings? Yes 10. How valuable is the research? Researchers discuss the contribution the study makes to existing literature; and identify new areas where research is necessary
Full citation Dowswell, G., Ismail, T., Greenfield, S., Clifford, S., Hancock, B., Wilson, S., Men's experience of erectile dysfunction after treatment for colorectal cancer: qualitative interview study, British Medical Journal, 343, 2011 Ref Id 790123 Country/ies where the study was carried out UK	Characteristics Male, n (%)= 28 (100) Age, years, mean (SD)= 59.4	Details Participants who had been diagnosed with colorectal cancer in a West Midlands hospital and participated in a prevalence study of erectile dysfunction were invited to take part in the qualitative study. Sampling Purposive sampling was used to select participants with a broad range of views and experiences Setting Participants' homes or healthcare location Data collection The authors used semi- structured interviews that	 Recovery Effect of treatment on sexual function 	Limitations reported by study authors Unfamiliarity or discomfort may have resulted in men failing to be coherent or explicit when discussing their experiences or preferences. Other information The assessment of the quality of the study was performed using the CASP checklist for qualitative studies 1. Was there a clear statement of the aims of the research? Yes 2. Is a qualitative methodology appropriate? Yes 3. Was the research design appropriate to address the aims

Study details	Participants	Methods	Themes	Quality assessment
Study type Semi-structured interviews Aim of the study The aim of the study was to assess the experiences of men after treatment for colorectal cancer and identify barriers to accessing services. Study dates March-June 2009 Source of funding National Institute for Health Research	Not applicable	focused on beliefs about erectile dysfunction, impact on self- perception and relationships, satisfaction with information, and experience of treatment. Interviews were audio-recorded and transcribed verbatim. Data analysis Analysis occurred concurrently with data collection so that emergent themes could be explored in later interviews. Analysis was performed using framework analysis by three researchers using NVivo8 software to code and review themes. The research team discussed the coding, which led to the development of a thematic framework that included manifest and latent themes.		of the research? Yes 4. Was the recruitment strategy appropriate to the aims of the research? Yes 5. Was the data collected in a way that addressed the research issue? Yes 6. Has the relationship between researcher and participants been adequately considered? Can't tell (researchers did not state whether they critically examined their own role in the research). 7. Have ethical issues been taken into consideration? Can't tell (insufficient details of how the research was explained to participants for the reader to assess whether ethical standards were maintained). 8. Was the data analysis sufficiently rigorous? Can't tell (Researchers did not critically examine their own role during the analysis and selection of data for presentation). 9. Is there a clear statement of findings? Yes 10. How valuable is the research? Researchers discuss the contribution the study makes to existing literature; and identify new areas where research is necessary

Study details	Participants	Methods	Themes	Quality assessment
Full citation Gillis, C., Gill, M., Marlett, N., MacKean, G., GermAnn, K., Gilmour, L., Nelson, G., Wasylak, T., Nguyen, S., Araujo, E., Zelinsky, S., Gramlich, L., Patients as partners in Enhanced Recovery After Surgery: A qualitative patient-led study, BMJ Open, 7, 2017 Ref Id 790502 Country/ies where the study was carried out Canada Study type Focus groups Aim of the study was to explore the experiences of patients undergoing colorectal surgery within an Enhanced Recovery After Surgery (ERAS) program.	Sample size N=27 Characteristics Male, n (%)= 17 (63.0) Age, years, range= 29-89 Inclusion criteria Patients identified by their surgeons as participants in the ERAS program, > 18 years of age, spoke English Exclusion criteria Not reported Interventions Not applicable	 Details Patients were provided with a consent form at the surgeon's office or during their primary hospital admission for surgery. Interested patients were then contacted by the researcher who provided study details. All of the participants sign an informed consent form prior to being interviewed or participating in a focus group. A 5-hour focus group was held in a university with 7 participants for the purpose of guiding data collection. Sampling Purposive sampling aimed at recruiting a sample representative of varied postoperative lengths and experiences Setting In a university or in hospital in the patient's hospital room Data collection Data collection and analysis were performed iteratively. With open coding used to identify emerging themes and guide the direction of recruitment and data collection strategies. Participants were encouraged to tell their story of surgery	Results Prior Surgery What to expect during surgery Recovery Accessing resources and services Treatment decision making Medical information Triming and delivery of information During Diet Cancer prognosis After Medical information Medical information Medical information Medical information	Limitations reported by study authors Limited generalisability Other information The assessment of the quality of the study was performed using the CASP checklist for qualitative studies 1. Was there a clear statement of the aims of the research? Yes 2. Is a qualitative methodology appropriate? Yes 3. Was the research design appropriate to address the aims of the research? Yes 4. Was the recruitment strategy appropriate to the aims of the research? Yes 5. Was the data collected in a way that addressed the research issue? Yes 6. Has the relationship between researcher and participants been adequately considered? Can't tell (researchers did not state whether they critically examined their own role in the research). 7. Have ethical issues been taken into consideration? Yes 8. Was the data analysis sufficiently rigorous? Yes 9. Is there a clear statement of findings? Yes

Study details	Participants	Methods	Themes	Quality assessment
Study dates July 2015 to September 2016 Source of funding Canadian Institutes of Health Research- Strategy for Patient- Oriented Research (SPOR)-Patient Engagement- Collaboration Grants		experience, followed by open ended questions to test emerging themes. Interviews were audio recorded and transcribed. Data saturation was achieved after 10 interviews. Data analysis Analysis was performed with grounded theory methods. Data was triangulated through two methods (focus groups and interviews), three phases of research, and data sources (5 hospitals and in-patient, follow- up interviews). Research colleagues were asked to review and discuss coding and themes to confirm findings and achieve investigator triangulation.		10. How valuable is the research? Researchers discuss the contribution the study makes to existing literature; and identify new areas where research is necessary
Full citation Hall, S., Gray, N., Browne, S., Ziebland, S., Campbell, N. C., Hall, Susan, Gray, Nicola, Browne, Susan, Ziebland, Sue, Campbell, Neil C., A qualitative exploration of the role of primary care in supporting colorectal cancer patients, Supportive Care in Cancer, 20, 3071-3078, 2012	Sample size N=30 A separate secondary analysis of 39 Healthtalkonline interviews 2001-2002 was done – but is not included in this review. Characteristics Male, n (%)= 17 (57) Age, years, median (IQR)= NR (37-85) Inclusion criteria	Details Participants were recruited at different stages after completion of initial treatment up to 5 years after diagnosis and efforts made to ensure representation from people with different disease stage and treatment. Sampling A purposive (non-probability) maximum variation sample of colorectal cancer patients resident in Northeast Scotland and Glasgow were recruited	Results This study contributed to the following themes: Prior • Recovery • Effect of treatment on sexual function After • Lifestyle • Diet • Medical information • Stoma care • Medical issues	Limitations reported by study authors None reported. Other information The assessment of the quality of the study was performed using the CASP checklist for qualitative studies 1. Was there a clear statement of the aims of the research? Yes 2. Is a qualitative methodology appropriate? Yes 3. Was the research design

Study details	Participants	Methods	Themes	Quality assessment
Ref Id 790630 Country/ies where the study was carried out UK Study type Semi-structured interview Aim of the study To explore experiences and support needs of people with colorectal cancer, to identify opportunities for primary care interventions. Study dates Interviews done 2001- 2002, and in 2009 Source of funding Cancer Research UK, programme grant number C542/A6502	colorectal cancer recruited via a colorectal clinical nurse specialist in North East Scotland. Exclusion criteria Not reported. Interventions Not applicable	 when attending colorectal cancer clinics and via a colorectal clinical nurse specialist. Recruitment continued until new interview data no longer added new themes or codes to the analysis. Setting Interviews were conducted in locations selected by the participants, usually their own home, although one participant selected a café Data collection A semi-structured interview schedule covered information needs, support for patients and their families and support from primary care and other professionals (themes identified from analysis of the Healthtalkonline interviews). Data analysis Full transcripts of the interviews were read multiple times to facilitate familiarisation with the data, and QSR NVivo software was used to code, sort and retrieve data. Themes were identified via inductive analysis. 		 appropriate to address the aims of the research? Yes 4. Was the recruitment strategy appropriate to the aims of the research? Yes 5. Was the data collected in a way that addressed the research issue? Yes 6. Has the relationship between researcher and participants been adequately considered? Yes – some consideration 7. Have ethical issues been taken into consideration? Yes 8. Was the data analysis sufficiently rigorous? Unclear exactly how themes were derived. 9. Is there a clear statement of findings? Yes 10. How valuable is the research? Researchers discuss the contribution the study makes to existing literature; and identify new areas where research is necessary

Study details	Participants	Methods	Themes	Quality assessment
	Sample size N= 30 Characteristics Male, n (%)= 16 (53) Age, years, median (IQR)= 60 (41-75) Diagnosis of colon cancer, n (%)= 17 (57) Diagnosis of rectal cancer, n (%)= 13 (43) Stage III disease, n (%)= 28 (93) Inclusion criteria English-speaking patients 18 years of age or older who were diagnosed with stage II or III colorectal cancer from January 2010 to December 2011. Patients had to have completed their curative treatment in the Vancouver lower mainland, and still be alive without a documented cancer recurrence based on their ongoing attendance in follow-up clinics. Exclusion criteria Not reported Interventions Not applicable	 Details Potential participants were mailed an invitation to participate in the study. Participants who contacted the study team were screened for eligibility. Two consent forms were provided, with participants instructed to return one to the investigators. Sampling Participants were identified through the British Columbia Cancer Registry. Setting British Columbia Cancer Agency Vancouver Centre Data collection The focus groups were held on weekdays and weekdays during the day and evening to accommodate participants. Each focus group had 4-8 participants and lasted 90-120 minutes at the British Columbia Cancer Agency Vancouver Centre. All sessions were audio-recorded and transcribed verbatim. Data analysis Analysis was performed through an iterative process that involved coding, categorising, and theme identification. Firstly,	Results Prior • Surgery • What to expect during surgery • Treatment decision making • Cost of care • Timing and delivery of information • Medical information • Medical issues • Sex specific issues	Limitations reported by study authors Study's findings were based on retrospective patient narratives, which could have been subject to recall bias. The small sample size limits generalisability of findings. The participants were limited to having Stage II or III colorectal cancer, so results may not be generalisable to patients with different stages or other tumours. Other information The assessment of the quality of the study was performed using the CASP checklist for qualitative studies 1. Was there a clear statement of the aims of the research? Yes 2. Is a qualitative methodology appropriate? Yes 3. Was the research design appropriate to address the aims of the research? Yes 4. Was the recruitment strategy appropriate to the aims of the research? Yes 5. Was the data collected in a way that addressed the research issue? Yes 6. Has the relationship between researcher and participants been adequately considered?

Study details	Participants	Methods	Themes	Quality assessment
Study dates January 2010 to December 2011 Source of funding Not reported		short segments of the transcripts tests were coded independently using NVivo 9 software. Related codes were grouped and relating meanings and ideas were re-examined. After half of the total transcripts were analysed, three investigators convened to discuss the findings and ensure face validity. The remaining interviews were then analysed and audited by another member of the research team. The research team believed that thematic saturation had been met by the end of the analysis and additional information was not needed.		Can't tell (researchers did not state whether they critically examined their own role in the research) 7. Have ethical issues been taken into consideration? Yes 8. Was the data analysis sufficiently rigorous? Yes 9. Is there a clear statement of findings? Yes 10. How valuable is the research? Researchers discuss the contribution the study makes to existing literature; and identify new areas where research is necessary
Full citation Hoedjes, M., De Kruif, A., Mols, F., Bours, M., Beijer, S., Winkels, R., Westerman, M. J., Seidell, J. C., Kampman, E., An exploration of needs and preferences for dietary support in colorectal cancer survivors: A mixed- methods study, PLoS ONE, 12 (12) (no pagination), 2017 Ref Id	Sample size N= 16 Characteristics Male, n (%)= 10 (62.5) Age, years, mean (SD)= BMI classification - overweight, n (%)= 8 (50) BMI classification - obese, n (%), n (%)= 8 (50) Stage I colorectal cancer, n (%)= 3 (18.8) Stage II colorectal cancer, n (%)= 11 (68.8) Stage III colorectal cancer, n (%)= 2 (12.5)	Details Sampling Eligible participants from the COLON-study were invited to participate in one of three focus groups. Setting Not reported Data collection The focus groups were guided by a topic list based on sensitising concepts, including: the perception of a healthy lifestyle, determinants of a healthy lifestyle, and lifestyle change. Focus groups were	Results After • Lifestyle • Diet • Medical information • Stoma care • Medical issues	Limitations reported by study authors There was an under- representation of stage IV colorectal survivors. The need for dietary support may have been under-expressed due to the tendency towards socially desirable answers. Other information The assessment of the quality of the study was performed using the CASP checklist for qualitative studies 1. Was there a clear statement of the aims of the research? Yes

Study details	Participants	Methods	Themes	Quality assessment
 study was carried out the Netherlands Study type Focus groups Aim of the study The aim of the study was to assess colorectal 	Inclusion criteria Colorectal cancer survivors who were part of the COLON-study and had a BMI of ≥ 27kg/m² at 6 months after diagnosis. Exclusion criteria Patients who were diagnosed > 1 year prior to study commencement Interventions Not applicable	moderated by a qualitative researcher and observed by another researcher. Focus groups were transcribed verbatim and transcripts were supplemented by field notes taken by the observer. Data analysis The researchers used a thematic analysis to analyse the data by performing several phases of coding. Firstly, data were openly coded. Secondly, axial coding focused on describing and ordering the codes. Thirdly, main themes were determined and categorised. Emergent themes were identified and overlapping clusters were combined so that themes were refined and linked to the research question. To increase validity, the codes were verified by another researcher until consensus was attained. Analysis took place concurrently with data collection so that results from the earlier focus groups could inform prompts in the later groups.		 Is a qualitative methodology appropriate? Yes Was the research design appropriate to address the aims of the research? Yes Was the recruitment strategy appropriate to the aims of the research? Yes Was the data collected in a way that addressed the research issue? Yes Has the relationship between researcher and participants been adequately considered? Can't tell (researchers did not state whether they critically examined their own role in the research) Have ethical issues been taken into consideration? Can't tell (insufficient details of how the research was explained to participants, did not discuss informed consent) Was the data analysis sufficiently rigorous? Yes Is there a clear statement of findings? Yes How valuable is the research? Researchers discuss the contribution the study makes to existing literature; and identify new areas where research is necessary
Full citation	Sample size N= 24	Details	Results After	Limitations reported by study authors

Study details	Participants	Methods	Themes	Quality assessment
Maxwell-Smith, C., Zeps, N., Hagger, M. S., Platell, C., Hardcastle, S. J., Barriers to physical activity participation in colorectal cancer survivors at high risk of cardiovascular disease, Psycho-Oncology, 26, 808-814, 2017 Ref Id 791869 Country/ies where the study was carried out Australia Study type Semi-structured interviews Aim of the study The aim of the study was to identify barriers to physical activity for colorectal cancer survivors. Study dates Not reported Source of funding Not reported	Characteristics	Colorectal cancer consultants at the St. John of God Subiaco Hospital sent letters to eligible participants. Participants phoned or emailed the consultant to confirm participation and were then contacted by the researcher. Participants provided written informed consent and consented to being audio-recorded. They were informed that pseudonyms would be used in reporting the data to protect their identity. Sampling Convenience sampling Setting Participants' homes or another suitable location Data collection Semi-structured interviews were performed by 3 interviewers to explore current physical activity levels, and motives and barriers to increasing physical activity levels. Data analysis Analysis was performed using an inductive thematic analysis. Interviews were audio-recorded and transcribed verbatim. Firstly, transcripts were read several	 Lifestyle Physical activity 	Participants were at an increased risk for cardiovascular disease and therefore potentially not generalisable to a wider population of survivors of colorectal cancer survivors Other information The assessment of the quality of the study was performed using the CASP checklist for qualitative studies 1. Was there a clear statement of the aims of the research? Yes 2. Is a qualitative methodology appropriate? Yes 3. Was the research design appropriate to address the aims of the research? Yes 4. Was the recruitment strategy appropriate to the aims of the research? Yes 5. Was the data collected in a way that addressed the research issue? Yes 6. Has the relationship between researcher and participants been adequately considered? Yes 7. Have ethical issues been taken into consideration? Yes 8. Was the data analysis sufficiently rigorous? Yes 9. Is there a clear statement of findings? Yes 10. How valuable is the

Study details	Participants	Methods	Themes	Quality assessment
		times to establish meanings and experiences. Secondly, codes were assigned to text segments across the entire data set and were then combined to define overarching themes. Themes were created with a focus of linking to participants' barriers around physical activity and health changes. Lastly, themes were reviewed to eliminate overlap in content and an independent expert reviewed interviews to ensure consistency across interviewers.		research? Researchers discuss the contribution the study makes to existing literature; and identify new areas where research is necessary
Full citation McCaughan, E., Parahoo, K., Prue, G., Comparing cancer experiences among people with colorectal cancer: A qualitative study, Journal of advanced nursing, 67, 2686-2695, 2011 Ref Id 791888 Country/ies where the study was carried out UK Study type	Sample size N= 38 Characteristics Male, n (%)=24 (63.2) Married, n (%)= 32 (84) Inclusion criteria Participants were English- speaking, were over 18 years of age, and had a first diagnosis of colorectal cancer in the Northern Ireland Cancer Centre. Exclusion criteria Not reported Interventions Not applicable	Details Written informed consent was obtained prior to the interview. Sampling Nurses identified potential participants at their first oncology appointment. A researcher contacted those who agreed and explained the study and its implications, and also sought the patient's consent to participate. Setting Participants' venue of choice (their own home) Data collection In-person, in-depth were performed by the study authors.	Results During • Cancer prognosis	Limitations reported by study authors None reported Other information The assessment of the quality of the study was performed using the CASP checklist for qualitative studies 1. Was there a clear statement of the aims of the research? Yes 2. Is a qualitative methodology appropriate? Yes 3. Was the research design appropriate to address the aims of the research? Can't tell (researchers did not justify the research design) 4. Was the recruitment strategy appropriate to the aims of the

Study details	Participants	Methods	Themes	Quality assessment
In depth interviews Aim of the study The aim of the study is to assess how people with colorectal cancer compare experiences, what comparison meant to them, and the context in which it took place. Study dates November 2006- June 2007 Source of funding No funding received		Interviews lasted 1 hour and were audio-recorded with the permission of the participants. Participants were asked to tell their story of what they experienced and how they coped from diagnosis to the time of the interview. Data analysis The interviews were transcribed and uploaded to NVivo. Codes were generated and catalogued into tree nodes. Nodes were compared and further categorised until saturation of codes and categories was reached.		research? Yes 5. Was the data collected in a way that addressed the research issue? Yes 6. Has the relationship between researcher and participants been adequately considered? Can't tell (researchers did not state whether they critically examined their own role in the research) 7. Have ethical issues been taken into consideration? Yes 8. Was the data analysis sufficiently rigorous? Yes 9. Is there a clear statement of findings? Yes 10. How valuable is the research? Researchers discuss the contribution the study makes to existing literature; and identify new areas where research is necessary
Full citation Steel, E. J., Trainer, A. H., Heriot, A. G., Lynch, C., Parry, S., Win, A. K., Keogh, L. A., The Experience of Extended Bowel Resection in Individuals With a High Metachronous Colorectal Cancer Risk: A Qualitative Study, Oncology nursing	Age at interview, 30-49 years, n (%)= 8 (44.4) Age at interview, 50-69 years, n (%)= 10 (55.6) Temporary stoma, n (%)= 1	Details Before the interview participants received a written and verbal explanation of the purpose of the interviews, what participation would involve and their rights as a participant. Informed consent was obtained verbally if over the phone or written if in person. Sampling Patients were contacted by an ACCFR representative or one of	Results Prior • Surgery • Preparation for surgery • What to expect during surgery • What to expect after surgery	Limitations reported by study authors Participants were a subset of individuals who were at risk for high metachronous colorectal cancer. Other information The assessment of the quality of the study was performed using the CASP checklist for qualitative studies 1. Was there a clear statement

Study details	Participants	Methods	Themes	Quality assessment
forum, 43, 444-452, 2016 Ref Id 793192 Country/ies where the study was carried out Australia Study type Semi-structured interviews Aim of the study The aim of the study was to explore experiences of extended bowel resection as treatment for colorectal cancer, including the self- reported adequacy of information received at different times throughout treatment and recovery. Study dates Not reported Source of funding Victorian Cancer Agency; National Cancer Institute and National Institutes of Health	No stoma, n (%)= 15 (83.3) Inclusion criteria 18 years of age or older, spoke English, were contactable within Australia, had an extended bowel resection following a diagnosis of colorectal cancer between 6 months to 12 years prior to the interview. Exclusion criteria Significant ill health Interventions Not applicable	their treating specialists. Those who agreed to receive additional information were sent a participant information sheet and then contacted by the first author to arrange an interview. Recruitment ceased once thematic saturation was reached. Setting Not reported Data collection Interviews took place in person or over the phone. Interviews were semi-structured and designed to obtain information about participants' experiences being diagnosed with colorectal cancer. Interviews were on average 50 minutes and were audio recorded and transcribed verbatim. The transcripts were de-identified. Data analysis Thematic analysis was used. Firstly, the transcripts were read several times. Transcripts were coded in NVivo software with double coding used to ensure that any bias in interpretation was clarified.	After • Lifestyle • Managing bodily functions	of the aims of the research? Yes 2. Is a qualitative methodology appropriate? Yes 3. Was the research design appropriate to address the aims of the research? Yes 4. Was the recruitment strategy appropriate to the aims of the research? Yes 5. Was the data collected in a way that addressed the research issue? 6. Has the relationship between researcher and participants been adequately considered? Can't tell (researchers did not state whether they critically examined their own role in the research) 7. Have ethical issues been taken into consideration? Yes 8. Was the data analysis sufficiently rigorous? Yes 9. Is there a clear statement of findings? Yes 10. How valuable is the research? Researchers discuss the contribution the study makes to existing literature; and identify new areas where research is necessary

Reversal Journal of interview 4-6 weeks were interested in participating	Quality assessment
March to June 2011 Data analysis	

Study details	Participants	Methods	Themes	Quality assessment
Source of funding National Cancer Survivorship Initiative		Framework analysis was used. The conceptual framework aimed to show pieces of data that had been isolated and placed with other pieces of data in order to determine relationships among pertinent constructs. The data were analysed as units of participant description under the following headings: Index Code; Statement; Context; and Meaning to formulate overall themes. A list of statements was indexed, then refined and mapped onto the main themes.		been adequately considered? Yes – some consideration 7. Have ethical issues been taken into consideration? Yes 8. Was the data analysis sufficiently rigorous? Yes 9. Is there a clear statement of findings? Yes 10. How valuable is the research? Researchers discuss the contribution the study makes to existing literature; and identify new areas where research is necessary
Full citation Veitch, C., Crossland, L., Steeghs, M., Ho, Y. H., Hanks, H., Patients' Experiences of Colorectal Cancer and Oncology Services in North Queensland, Australian Journal of Primary Health, 14, 93- 100, 2008 Ref Id 793629	Sample size N= 117 N focus group= 30 N interviews= 18 N postal surveys= 69 Characteristics Focus groups, n=30 Male, n (%)= 12 (40) Age range= not reported Interviews, n=18 Male, n (%)= 10 (56) Age, years, median (range)= 64 (50-79) Postal survey, n=69 Male, n (%)= 38 (55) Age, years, median (range)= 65 (38-80)	residence, treatment modalities, treatment stages, and disease stages. In the survey, all non-	Results Prior • Surgery • Preparation for surgery • Treatment decision making • Awareness of colorectal cancer	Limitations reported by study authors None reported Other information The assessment of the quality of the study was performed using the CASP checklist for qualitative studies 1. Was there a clear statement of the aims of the research? Yes 2. Is a qualitative methodology appropriate? Yes 3. Was the research design appropriate to address the aims of the research? Yes

Study details	Participants	Methods	Themes	Quality assessment
Country/ies where the study was carried out Australia Study type Focus groups, interviews, and postal surveys Aim of the study The aim of the study was to explore participants' experiences with and attitudes to colorectal cancer. Study dates Not reported Source of funding Cancer Council of Queensland and the Rural Health Research Unit, JCU School of Medicine	Inclusion criteria Were part of the North Queensland Centre for Cancer Research colorectal cancer database Exclusion criteria Terminally ill Interventions Not applicable	database were invited to participate. Setting Focus groups: cities in Australia Data collection Focus groups: There were 4 focus group sessions with patients and their supporters (spouse or other relative). Each group contained 6 to 10 participants. Participants were asked to record three aspects of their care which were good and three which were not, participants considered clinical and non-clinical aspects of the cancer experience, their entry and pathway through the health system. Interviews: Interviews were audio-recorded and were guided by a semi-structured topic schedule devised from the focus group sessions. Participants were recruited until thematic saturation was reached. Postal survey: Participants completed a self-completed questionnaire that included open-ended questions derived from the focus groups and interviews with several validated health attitudes and belief instruments. Participants received questionnaires via posed, and were followed up by		 4. Was the recruitment strategy appropriate to the aims of the research? Yes 5. Was the data collected in a way that addressed the research issue? Can't tell (researchers did not explain why using three methods was needed 6. Has the relationship between researcher and participants been adequately considered? Can't tell (researchers did not state whether they critically examined their own role in the research) 7. Have ethical issues been taken into consideration? Yes 8. Was the data analysis sufficiently rigorous? Yes 9. Is there a clear statement of findings? Yes 10. How valuable is the research? Researchers discuss the contribution the study makes to existing literature; and identify new areas where research is necessary

Study details	Participants	Methods	Themes	Quality assessment
		telephone to consent to participate. Data analysis Analysis of the focus group and interview data was performed using QSR N7 software. Researchers noted recurrent themes and differences in viewpoints. Reliability was ensured through respondent validation during the focus groups, participants' review of their interview transcripts, and the transcripts being independently reviewed by 2 other team members. Analysis of the open-ended questions from the questionnaires were collated and reviewed in a similar process that was used with the focus group and interview data. No new themes were identified.		
Full citation Wilson, T. R., Birks, Y. F., Alexander, D. J., A qualitative study of patient perspectives of health-related quality of life in colorectal cancer: comparison with disease-specific evaluation tools, Colorectal Disease, 12, 2010	Sample size N= 20 Characteristics Male, n (%)= 13 (65) Age, years, mean= 62.3 Temporary stoma, n (%)= 9 (45) No stoma, n (%)= 6 (30) Permanent stoma, n (%)= 5 (20) Inclusion criteria	Details See below Sampling Participants were prospectively sampled to ensure adequate representation of demographic and medical factors that might impact on HrQoL. Recruitment took place until thematic saturation was achieved. Setting	Results Prior • Surgery • What to expect during surgery • Treatment decision making • Medical information	Limitations reported by study authors Lack of generalisability due to participants all being white and English speaking. Other information The assessment of the quality of the study was performed using the CASP checklist for qualitative studies 1. Was there a clear statement of the aims of the research?

Study details	Participants	Methods	Themes	Quality assessment
Ref Id 536795 Country/ies where the study was carried out UK Study type Semi-structured interviews Aim of the study The aim of the study was to determine which areas of the health- related quality of life scale are important to patients with colorectal cancer. Study dates Not reported Source of funding Roche PLC and ConvaTec	Colorectal cancer patients with potentially curable disease who were part of a cohort of patients taking part in a survey on HrQoL. Exclusion criteria Not reported Interventions Not applicable	Participant's home or in a private university room. Data collection Semi-structured interviews were recorded and transcribed. Participants talked about their experiences of being diagnosed and treated for colorectal cancer. Interviews were structured around a topic guide. The sequencing of topics was adapted for each interview to allow the individual to dictate the structure of the interview. Data analysis Framework analysis was used to analyse the transcripts. Thematic analysis was used to create an appropriate coding scheme. The reliability of the final coding scheme was determined by double coding a random sample of the transcript data. Transcribed data were coded in ATLAS/ti. Themes were graphically mapped to explore relationships between themes. Once the thematic analysis was complete, the themes were compared with the item content of QLQ-C30/CR38 and FACT-C.		Yes 2. Is a qualitative methodology appropriate? Yes 3. Was the research design appropriate to address the aims of the research? Yes 4. Was the recruitment strategy appropriate to the aims of the research? Yes 5. Was the data collected in a way that addressed the research issue? Yes 6. Has the relationship between researcher and participants been adequately considered? Can't tell (researchers did not state whether they critically examined their own role in the research) 7. Have ethical issues been taken into consideration? No (Researchers did not state whether ethical approval was received or how information provided to ascertain whether ethical standards were maintained) 8. Was the data analysis sufficiently rigorous? Yes 9. Is there a clear statement of findings? Yes 10. How valuable is the research? Researchers discuss the contribution the study makes to existing literature; and identify new areas where research is necessary

Study details	Participants	Methods	Themes	Quality assessment
Full citation Abelson, Jonathan S., Chait, Alanna, Shen, Megan J., Charlson, Mary, Dickerman, Anna, Yeo, Heather L., Sources of distress among patients undergoing surgery for colorectal cancer: a qualitative study, Journal of Surgical Research, 226, 140- 149, 2018 Ref Id 866904 Country/ies where the study was carried out US Study type Semi-structured interviews Aim of the study was to assess sources of distress among colorectal cancer patients undergoing surgery. Study dates	Sample size N=24 Characteristics Female sex, n (%)= 16 (67) White, %= 75 Black, %= 13 Hispanic, %= 8 Rectal cancer, n (%)= 15 (62) Colon cancer, n (%)= 9 (38) Inclusion criteria Had pathology-confirmed diagnosis of colorectal cancer and had recently undergone (postoperative) or were about to undergo (preoperative) curative resection for colorectal cancer Exclusion criteria Not reported Interventions Not applicable	Details Postoperative patients were recruited no less than 2 weeks after discharge so that the interview could probe for sources of distress related to the discharge process and transition to home. Postoperative patients were recruited up until 6 months after surgery to ensure capture of potential sources of distress related to recovery at home. Interviews were not conducted beyond 6 months after surgery, so the memory of the surgical process was not too old. Participants completed informed consent after recruitment. Sampling Purposive sampling with emphasis on pre-operative and postoperative patients to obtain their perceptions of sources of distress around the surgical experience. Setting Not reported Data collection Participants completed one on one, semi-structured, open ended interviews with a study researcher. Interviews were performed until data saturation was reached and were audio recorded and transcribed.	Prior • Surgery • Surgery • Preparation for surgery • What to expect during surgery • What to expect after surgery • Treatment decision making • Awareness of colorectal cancer and treatments • Preoperative assessments • Preoperative assessments	Limitations reported by study authors Higher proportion of women Other information The assessment of the quality of the study was performed using the CASP checklist for qualitative studies 1. Was there a clear statement of the aims of the research? Yes 2. Is a qualitative methodology appropriate? Yes 3. Was the research design appropriate to address the aims of the research? Yes 4. Was the recruitment strategy appropriate to the aims of the research? Yes 5. Was the data collected in a way that addressed the research issue? Yes 6. Has the relationship between researcher and participants been adequately considered? Can't tell (researchers did not state whether they critically examined their own role in the research) 7. Have ethical issues been taken into consideration? Can't tell (not enough details provided to determine whether ethical standards were maintained) 8. Was the data analysis sufficiently rigorous? Yes

Study details	Participants	Methods	Themes	Quality assessment
Not reported Source of funding Not reported		Data analysis All 3 researchers coded the transcripts and then compared discrepancies. Themes were organised.		 9. Is there a clear statement of findings? Yes 10. How valuable is the research? Researchers discuss the contribution the study makes to existing literature; and identify new areas where research is necessary.

1 ACCFR: Australasian Colorectal Cancer Family Registry; ASA: American Society of Anesthesiologists; BMI: body mass index; CASP: Critical Appraisal Skills Programme;

2 EORTC QLQ-C30: European Organisation for Re-search and Treatment of Cancer Quality of Life Questionnaire Core 30 Items; EORTC QLQ-CR38: European Organisation for

3 Research and Treatment of Cancer Quality of Life Questionnaire colorectal cancer module (38 items); ERAS: Enhanced recovery after surgery; FACT-C: Functional

4 Assessment of Cancer Therapy questionnaire (colorectal cancer); HrQoL: health-related quality of life; IQR: inter-quartile range; N: number; SD: standard deviation

5

5

6

1 Appendix E – Forest plots

2 Forest plots for review question: What are the information needs of people prior,3 during and after treatment for colorectal cancer?

4 Not applicable for this qualitative review.

1 Appendix F – GRADE CERQual tables

2 GRADE CERQual tables for review question: What are the information needs of people prior, during and after treatment for

- 3 colorectal cancer?
- 4 Information needs prior to treatment

5 Table 5: Qualitative evidence profile for theme 1. Surgery

Study information			CERQual assessment of th	e evidence	
Number of studies	Design	Description of theme or finding	Criteria	Assessment of Concerns	Overall Confidence
Sub theme 1: Preparation for	surgery				
2 (Abelson 2018; Steel 2016)	2 semi-structured	iews (Australia, and the USA) among 42 people with	Methodological limitations	No concerns	Moderate
	interviews		Relevance of findings	No concerns	
		colorectal cancer found that people wanted to know what preparation was required prior to	Coherence of findings	No concerns	
		surgery. People wanted more thorough explanations, as receiving too much information at once regarding scheduling the surgery, colon preparation and reviewing test results could be overwhelming.	Adequacy of evidence	Minor concerns ¹	
Sub theme 2: What to expect	during surgery				
6 (Abelson 2018; Beaver	4 semi-structured	s (Australia, Canada, the UK, and the US) among 146 people with colorectal cancer reported that participants wanted more information about what	Methodological limitations	No concerns	High
2010; Gillis 2017; Ho 2016; Steel 2016; Wilson 2010)	interviews; 2 focus group		Relevance of findings	No concerns	
Steel 2010, Wilson 2010)			Coherence of findings	No concerns	
			Adequacy of evidence	No concerns	
Sub theme 3: What to expect	after surgery				
4 (Abelson 2018; Beaver 2010; Brown 2016; Steel 2016)	4 semi-structured interviews	4 studies conducted in different countries (Australia, the UK, and the US) among 88 people with colorectal cancer reported that participants wanted to be informed about what to expect after surgery, including altered bowel function, potential treatment symptoms, other physical and mental	Methodological limitations Relevance of findings Coherence of findings Adequacy of evidence	No concerns No concerns No concerns No concerns	High

Study information			CERQual assessment of the evidence		
Number of studies	Design	Description of theme or finding	Criteria	Assessment of Concerns	Overall Confidence
		changes, the presence of tubes and connections, and the length of the recovery process.			

Table 6: Qualitative evidence profile for theme 2. Recovery

Study information			CERQual assessment of cor	nfidence in the evidence	
Number of studies	Design	Description of theme or finding	Criteria	Assessment of Concerns	Overall Confidence
Sub-theme 1: Diet					
1 (Brown 2016)	1 semi-	1 study conducted in the UK among 19 people	Methodological limitations	No concerns	Moderate
	structured	with colorectal cancer reported that prior to	Relevance of findings	No concerns	
	interview	surgery, participants wanted to know about what adaptations to their diet would be required after	Coherence of findings	No concerns	
		surgery.	Adequacy of evidence	Minor concerns ¹	
Sub-theme 2: Accessing resou	rces and services				
1 (Gillis 2017)	with colo were una therefore appropria	1 study conducted in Canada among 27 people with colorectal cancer reported that participants were unaware of the resources available to them, therefore guidance on how to access the appropriate services could help reduce patients' anxiety during the period prior to surgery.	Methodological limitations	No concerns	Moderate
			Relevance of findings	No concerns	
			Coherence of findings	No concerns	
			Adequacy of evidence	Minor concerns ¹	
Sub-theme 3: Effect of treatme	nt on sexual functio	n			
2 (Dowswell 2011; Hall 2012)	2 semi-	2 studies conducted in the UK among 58 people	Methodological limitations	No concerns	High
	structured	with colorectal cancer reported that they did not	Relevance of findings	No concerns	
	interviews	think that they were adequately warned about the	Coherence of findings	No concerns	
	potential for altered sexual function, it was bias towards younger men and sometimes misleadi Most understood the importance of information about sexual matters being available to those t	When clinicians did provide information about the potential for altered sexual function, it was biased towards younger men and sometimes misleading. Most understood the importance of information about sexual matters being available to those that needed it.	Adequacy of evidence	No concerns	

¹ The confidence in the adequacy of the evidence was downgraded by 1 due to data saturation not being reached. Themes were under-developed and analysing further data would likely reveal new data and concepts.

5 Table 7: Qualitative evidence profile for theme 3. Treatment decision making

Study information			CERQual assessment of confidence in the evidence			
Number of studies	Design	Description of theme or finding	Criteria	Assessment of Concerns	Overall Confidence	
Sub theme 1: Awareness of o	Sub theme 1: Awareness of colorectal cancer and treatments					
			Methodological limitations	Minor concerns ¹	Moderate	

Study information			CERQual assessment of co	onfidence in the evider	nce
Number of studies	Design	Description of theme or finding	Criteria	Assessment of Concerns	Overall Confidence
3 (Abelson 2018; Veitch 2008;	1 focus group +	3 studies conducted in different countries	Relevance of findings	No concerns	
Wilson 2010)	semi-structured interview; 2 semi-	(Australia, the UK, and the US) among 92 people with coloractal cancer reported that they had	Coherence of findings	No concerns	
	structured interviews	with colorectal cancer reported that they had limited knowledge on colorectal cancer prior to diagnosis and would have acted faster and sooner had they known more about the signs and symptoms. Additionally, ambiguous information about the efficacy of some treatments, such as adjuvant chemotherapy, made it difficult to make decisions. Participants noted the need to educate relatives on their need to be screened.	Adequacy of evidence	No concerns	
Sub theme 2: Cost of care					
1 (Ho 2016)	1 focus group	1 study conducted in Canada among 30 people with colorectal cancer reported that participants wanted to be informed about which supportive care medications were covered by the public healthcare system or private insurance, as the need to pay for medications out of pocket would affect their decision about whether to proceed with a medication.	Methodological limitations	No concerns	Low
			Relevance of findings	Minor concerns ³	
			Coherence of findings	No concerns	
			Adequacy of evidence	Minor concerns ²	
Sub theme 3: Preoperative as	sessments				
2 (Abelson 2018; Gillis 2017)	1 focus group; 1	2 studies conducted in different countries	Methodological limitations	No concerns	Moderate
	semi-structured interview	(Canada, and the US) among 51 people with colorectal cancer reported that unawareness of	Relevance of findings	No concerns	
	Interview	the time needed to review and report preoperative	Coherence of findings	No concerns	
	assessments and results, such as biopsy results, caused undue preoperative stress. Receiving insufficient information could result in people regretting treatment decisions.	Adequacy of evidence	Minor concerns ²		

¹The confidence in the quality of the evidence was downgraded by 1 due to studies not critically reflecting on the researchers' roles in the research and did not describe methods used to maintain ethical standards (Wilson 2010)

² The confidence in the adequacy of the evidence was downgraded by 1 due to data saturation not being reached. Themes were under-developed and analysing further data would likely reveal new data and concepts.

³ Downgraded by 1 as healthcare funding arrangements are different in Canada and the UK.

4 5 6 7

1

23

Table 8: Qualitative evidence profile for theme 4. Timing and delivery of information

Study information			CERQual assessment of confidence in the evidence		
Number of studies	Design	Description of theme or finding	Criteria	Assessment of Concerns	Overall Confidence
4 (Beaver 2010; Gillis 2017;	1 semi-structured	4 studies conducted in different countries	Methodological limitations	No concerns	High
Ho 2016; Hoedjes 2017)	interview; 3 focus groups	(Canada, the UK, and the Netherlands) among 100 people with colorectal cancer reported that	Relevance of findings Coherence of findings	No concerns No concerns	

Study information			CERQual assessment of confidence in the evidence		
Number of studies	Design	Description of theme or finding	Criteria	Assessment of Concerns	Overall Confidence
		many participants spoke of 'information overload' during the first consultation appointment and would have preferred that preoperative information be conveyed later when they were better able to absorb information, along with a binder or resource that they could consult. Participants also wanted to receive information updates directly after surgery, on the first hospital visit post-discharge, and during the follow-up period.	Adequacy of evidence	No concerns	

1 Information needs of colorectal cancer patients during treatment

2 Table 9: Qualitative evidence profile for theme 1. Diet

Study information		9	CERQual assessment of co	al assessment of confidence in the evidence		
Number of studies	Design	Description of theme or finding	Criteria	Assessment of Concerns	Overall Confidence	
1 (Gillis 2017)	1 semi-structured	1 study conducted in the UK among 27 people	Methodological limitations	No concerns	Moderate	
	interview	with colorectal cancer reported that participants	Relevance of findings	No concerns		
		would have liked some guidance while they were	Coherence of findings	No concerns		
		in hospital as to the type of food that relatives	Adequacy of evidence	Minor concerns ²		

¹ The confidence in the adequacy of the evidence was downgraded by 1 due to data saturation not being reached. Themes were under-developed and analysing further data would likely reveal new data and concepts.

4 5 6

Table 10: Qualitative evidence profile for theme 2. Other's experiences

Study information			CERQual assessment of confidence in the evidence		
Number of studies	Design	Description of theme or finding	Criteria	Assessment of Concerns	Overall Confidence
1 (McCaughan 2011)	1 semi-structured interview	1 study conducted in the UK among 38 people with colorectal cancer reported that during treatment participants wanted to have the opportunity to learn from people who had similar experiences and to learn about possible treatment effects, such as chemotherapy side effects, from	Methodological limitations Relevance of findings Coherence of findings Adequacy of evidence	No concerns No concerns No concerns Minor concerns ²	Moderate
		other patients.			

¹ The confidence in the adequacy of the evidence was downgraded by 1 due to data saturation not being reached. Themes were under-developed and analysing further data would likely reveal new data and concepts.

8 9 10

7

Table 11: Qualitative evidence profile for theme 3. Cancer prognosis

Study information			CERQual assessment of confidence in the evidence		
Number of studies	Design	Description of theme or finding	Criteria	Assessment of Concerns	Overall Confidence
3 (Abelson 2018; Gillis 2017;	1 focus group; 2	ctured (Canada, the UK, and the US) among 89 people	Methodological limitations	No concerns	Moderate
McCaughan 2011)	semi-structured		Relevance of findings	No concerns	
		information regarding biopsy results and	Coherence of findings	Minor concerns ¹	
		0 0 . ,	Adequacy of evidence	No concerns	

1 ¹The confidence in the coherence of the data was downgraded by 1 due to inconsistency in study results

2 Information needs of colorectal cancer patients after treatment

3 Table 12: Qualitative evidence profile for theme 1. Lifestyle

Study information			CERQual assessment of th	e evidence	
Number of studies	Design	Description of theme or finding	Criteria	Assessment of Concerns	Overall Confidence
Sub theme 1: Diet					
5 (Anderson 2013; Beaver	3 semi-structured	5 studies conducted in different countries (the	Methodological limitations	No concerns	High
2010; Brown 2017; Hall 2012; Hoedjes 2017)	interviews; 2 focus	Netherlands, and the UK) among 132 people with colorectal cancer reported that prior to hospital	Relevance of findings	No concerns	
ribedjes 2017)	groups	discharge, participants needed information on	Coherence of findings	No concerns	
		practical advice on dietary adaptations required following the removal of part of the bowel and on foods to avoid to prevent diarrhoea and flatulence. Participants also felt that it was important to have access to a dietician or support person to be able to ask questions and receive individually-tailored advice relating to appropriate nutrition and dietary supplements. Many interviewees reported the availability of leaflets or diet sheets from the dieticians whilst in hospital.	Adequacy of evidence	No concerns	
Sub theme 2: Physical activit	у				
1 (Maxwell-Smith 2017)	1 semi-structured	1 study conducted in Australia among 24 people	Methodological limitations	No concerns	Moderate
	interview	with colorectal cancer reported that many participants were unaware of government	Relevance of findings	No concerns	
		guidelines and did not receive adequate advice	Coherence of findings	No concerns	
			Adequacy of evidence	Minor concerns ¹	

Study information			CERQual assessment of the evidence		
Number of studies	Design	Description of theme or finding	Criteria	Assessment of Concerns	Overall Confidence
Sub theme 3: Managing bodily functions					
3 (Anderson 2013; Steel 2016; Taylor 2013)	1 focus group; 2 semi-structured interviews	3 studies conducted in Australia and the UK among 66 people with colorectal cancer reported that after treatment, many participants struggled with changes in bowel function, diarrhoea and weight gain and would have liked more information on how to manage symptoms to facilitate adjusting to life post-surgery and return- to-work.	Methodological limitations Relevance of findings Coherence of findings Adequacy of evidence	No concerns No concerns No concerns No concerns	High

1 ¹ The confidence in the adequacy of the evidence was downgraded by 1 due to data saturation not being reached. Themes were under-developed and analysing further data would likely reveal new data and concepts.

3 Table 13: Qualitative evidence profile for theme 2. Medical information

Study information			CERQual assessment of the evidence		
Number of studies	Design	Description of theme or finding	Criteria	Assessment of Concerns	Overall Confidence
Sub theme 1: Stoma care					
Hoedjes 2017)	1 focus group; 2		Methodological limitations	No concerns	High
	semi-structured	Netherlands, and the UK) among 73 people with colorectal cancer reported that participants with a	Relevance of findings	No concerns	
	interviews	stoma received insufficient information on the	Coherence of findings	No concerns	
		provision of stoma bags and care. Participants needed practical information on how to dress with a stoma bag and how to adapt their lifestyles and died in order to reduce the noise and odours caused by certain foods.	Adequacy of evidence	No concerns	
Sub theme 2: Medical issues					
5 (Brown 2016; Gillis 2017;	3 focus groups; 2		Methodological limitations	No concerns	High
Hall 2012; Ho 2016; Hoedjes 2017)	semi-structured interviews	(Canada, the Netherlands, and the UK) among 122 people with colorectal cancer reported that	Relevance of findings	No concerns	
2017)	Interviews	many participants were unaware of medical	Coherence of findings	No concerns	
		issues, such as bleeding from the rectum or pain from radiotherapy that could arise as a result of treatment. Participants sought advice in regard to treatment-related issues, including lack of strength or energy, and lymphedema.	Adequacy of evidence	No concerns	
Sub theme 3: Sex-specific is	sues				
2 (Dowswell 2011; Ho 2016)	1 focus group; 1 semi-structured interview	2 studies conducted in different countries (Canada, UK) among 58 people with colorectal cancer reported that they received insufficient sex- related advice and support after surgery. Many men did not know how or where to seek support for erectile dysfunction. Men sought information	Methodological limitations Relevance of findings Coherence of findings Adequacy of evidence	No concerns No concerns No concerns Minor concerns ¹	Moderate

Study information			CERQual assessment of the evidence		
Number of studies	Design	Description of theme or finding	Criteria	Assessment of Concerns	Overall Confidence
		on how to ask for help and to gain a sense of new norms might be. Women reported that male health care providers appeared uncomfortable discussing gynaecological side effects and would have preferred access to a gynaecologist.			

¹ The confidence in the adequacy of the evidence was downgraded by 1 due to data saturation not being reached. Themes were under-developed and analysing further data

2 would likely reveal new data and concepts.

1

Appendix G – Economic evidence study selection

2 Economic evidence study selection for review question: What are the information 3 needs of people prior, during and after treatment for colorectal cancer?

- 4 A global search of economic evidence was undertaken for all review questions in this
- 5 guideline. See Supplement 2 for further information.

1 Appendix H – Economic evidence tables

2 Economic evidence tables for review question: What are the information needs of

- 3 people prior, during and after treatment for colorectal cancer?
- 4 No economic evidence was identified which was applicable to this review question.

1 Appendix I – Economic evidence profiles

2 Economic evidence profiles for review question: What are the information needs of 3 people prior, during and after treatment for colorectal cancer?

4 No economic evidence was identified which was applicable to this review question.

1 Appendix J – Economic analysis

2 Economic evidence analysis for review question: What are the information needs 3 of people prior, during and after treatment for colorectal cancer?

4 No economic analysis was conducted for this review question.

5

1 Appendix K – Excluded studies

2 Excluded clinical studies for review question: What are the information needs of

3 people prior, during and after treatment for colorectal cancer?

4 Table 14: Excluded studies and reasons for their exclusion

Study	Reason for exclusion
Alawadi, Z. M., Leal, I., Phatak, U. R., Flores-Gonzalez, J. R., Holihan, J. L., Karanjawala, B. E., Minas, S. G., Kao, L. S., Facilitators and barriers of implementing enhanced recovery in colorectal surgery at a safety net hospital: A provider and patient perspective, Surgery, 159, 700-712, 2016	Study did not pertain to patients information needs
Appleton, Lynda, Goodlad, Sue, Irvine, Fiona, Poole, Helen, Wall, Christine, Patients' experiences of living beyond colorectal cancer: A qualitative study, European Journal of Oncology Nursing, 17, 610-617, 2013	Study not relevant to patients' information needs
Appleyard, S., Gilbert, D., Moynihan, C., Patient expectations of treatment in metastatic colorectal cancer. A qualitative study exploring the endpoints which are important to patients and their perceptions of decision-making process, Psycho-Oncology, 26, 18-18, 2017	Abstract
Asiedu, G. B., Eustace, R. W., Eton, D. T., Radecki Breitkopf, C., Coping with colorectal cancer: a qualitative exploration with patients and their family members, Family Practice, 31, 598-606, 2014	Mixed population - patients and family members
Bergin, R., Emery, J., Bollard, R., White, V., How rural and urban patients in Australia with colorectal or breast cancer experience choice of treatment provider: A qualitative study, European journal of cancer care, 26, 2017	Mixed population - patients had breast cancer or colorectal cancer
Bergin, R., White, V., Emery, J., Bollard, R., "If You Were Going to Have Bowel Cancer Surgery, Who Would You Choose?" How Urban and Rural Colorectal Patients Experience Decision- Making for Referral to Hospital and Specialist, Asia-Pacific Journal of Clinical Oncology, 10, 165-166, 2014	Conference abstract
Berian, J. R., Cuddy, A., Francescatti, A. B., O'Dwyer, L., You, Y. N., Volk, R. J., Chang, G. J., A systematic review of patient perspectives on surveillance after colorectal cancer treatment, Journal of Cancer hip, 11, 542-552, 2017	Systematic review - studies assessed individually
Blazeby, J. M., Soulsby, M., Winstone, K., King, P. M., Bulley, S., Kennedy, R. H., A qualitative evaluation of patients' experiences of an enhanced recovery programme for colorectal cancer, Colorectal Disease, 12, e236-e242, 2010	Study not relevant to patients' information needs
Boulton, M., Adams, E., Horne, A., Durrant, L., Rose, P., Watson, E., A qualitative study of cancer ' responses to information on the long-term and late effects of pelvic radiotherapy 1-11 years post treatment, European journal of cancer care, 24, 734-47, 2015	Population did not have colorectal cancer
Brandenbarg, D., Roorda, C., Stadlander, M., de Bock, G. H., Berger, M. Y., Berendsen, A. J., Patients' views on general practitioners' role during treatment and follow-up of colorectal cancer: a qualitative study, Family Practice, 34, 234-238, 2017	Did not pertain to information needs
Brebach, R., Rhodes, P., Sharpe, L., Butow, P., Cancer patients' reasons for acceptance or decline of psychological intervention: An interview study, Psycho-Oncology, 2), 54, 2015	Abstract

68

Study	Posson for evolusion
Study	Reason for exclusion
Breitkopf, C. R., Asiedu, G. B., Egginton, J., Sinicrope, P., Opyrchal, S. M. L., Howell, L. A., Patten, C., Boardman, L., An investigation of the colorectal cancer experience and receptivity to family-based cancer prevention programs, Supportive Care in Cancer, 22, 2517-2525, 2014	Mixed population (patients and family members); did not pertain to information needs
Burke, S. M., West, M. A., Grocott, M. P. W., Brunet, J., Jack, S., Exploring the experience of adhering to a prescribed pre-surgical exercise program for patients with advanced rectal cancer: A phenomenological study, Psychology of Sport and Exercise, 16, 88-95, 2015	Study not relevant to patients' information needs
Carduff, E., Kendall, M., Murray, S. A., Living and dying with metastatic bowel cancer: Serial in-depth interviews with patients, European journal of cancer care, 27, 2018	Did not pertain to information needs
Cengiz, B., Bahar, Z., Perceived Barriers and Home Care Needs When Adapting to a Fecal Ostomy: A Phenomenological Study, Journal of wound, ostomy, and continence nursing : official publication of The Wound, Ostomy and Continence Nurses Society, 44, 63-68, 2017	Study not relevant to patients' information needs
Corner, J., Wagland, R., Glaser, A., Richards, S. M., Qualitative analysis of patients' feedback from a PROMs survey of cancer patients in England, BMJ Open, 3, 2013	Mixed population - participants had either breast cancer or colorectal cancer
Cusack,M., Taylor,C., A literature review of the potential of telephone follow-up in colorectal cancer, Journal of Clinical Nursing, 19, 2394-2405, 2010	Patients did not have colorectal cancer
Dabirian, A., Yaghmaei, F., Rassouli, M., Tafreshi, M. Z., Quality of life in ostomy patients: a qualitative study, Patient Preference and Adherence, 5, 1-5, 2011	Study not relevant to patients' information needs
Damm, K., Vogel, A., Prenzler, A., Preferences of colorectal cancer patients for treatment and decision-making: a systematic literature review, European journal of cancer care, 23, 762-772, 2014	Systematic review- studies assessed individually
Danielsen, A. K., Soerensen, E. E., Burcharth, K., Rosenberg, J., Impact of a temporary stoma on patients' everyday lives: feelings of uncertainty while waiting for closure of the stoma, Journal of clinical nursing, 22, 1343-1352, 2013	Study not relevant to patients' information needs
Danielsen, A. K., Soerensen, E. E., Burcharth, K., Rosenberg, J., Learning to Live With a Permanent Intestinal Ostomy Impact on Everyday Life and Educational Needs, Journal of Wound Ostomy and Continence Nursing, 40, 407-412, 2013	1/3 of participants did not have cancer
Davidge, K. M., Eskicioglu, C., Lipa, J., Ferguson, P., Swallow, C. J., Wright, F. C., Qualitative assessment of patient experiences following sacrectomy, Journal of Surgical Oncology, 101, 447-450, 2010	Patients did not have colorectal cancer
Dowswell, G., Ryan, A., Taylor, A., Daley, A., Freemantle, N., Brookes, M., Jones, J., Haslop, R., Grimmett, C., Cheng, K. K., Sue, W., Colorectal Cancer Prevention, Group, Designing an intervention to help people with colorectal adenomas reduce their intake of red and processed meat and increase their levels of physical activity: a qualitative study, BMC Cancer, 12, 255, 2012	Population did not have colorectal cancer
Drott, J., Vilhelmsson, M., Kjellgren, K., Bertero, C., Experiences With a Self-Reported Mobile Phone-Based System Among Patients With Colorectal Cancer: A Qualitative Study, JMIR Mhealth Uhealth, 4, 182-190, 2016	Study not relevant to patients' information needs

Céculu	Dessen for evolution
Study	Reason for exclusion
Flora, S., Zotti, P., De Paoli, A., Rectal cancer: What patients face and express during their care experience, Neuropathological Diseases, 2, 21-30, 2013	Paper unavailable from the British Library
Hardcastle, S. J., Maxwell-Smith, C., Zeps, N., Platell, C., O'Connor, M., Hagger, M. S., A qualitative study exploring health perceptions and factors influencing participation in health behaviors in colorectal cancer, Psycho-Oncology, 26, 199-205, 2017	Study not relevant to patients' information needs
Hawkins, N. A., Berkowitz, Z., Rodriguez, J. L., Miller, J. W., Sabatino, S. A., Pollack, L. A., Examining Adherence With Recommendations for Follow-Up in the Prevention Among people with colorectal cancer Study, Oncology nursing forum, 42, 233-240, 2015	Quantitative study
Herlufsen, P., Brodsgaard, A., The Lived Experiences of Persons Hospitalized for Construction of an Urgent Fecal Ostomy, Journal of Wound, Ostomy, & Continence Nursing, 44, 557-561, 2017	50% of participants did not have colorectal cancer
Hirpara, D. H., Cleghorn, M. C., Sockalingam, S., Quereshy, F. A., Understanding the complexities of shared decision-making in cancer: a qualitative study of the perspectives of patients undergoing colorectal surgery, Canadian journal of surgery, 59, 197-204, 2016	Study not relevant to patients' information needs
Hueso-Montoro, C., Bonill-de-las-Nieves, C., Celdran-Manas, M., Hernandez-Zambrano, S. M., Amezcua-Martinez, M., Morales-Asencio, J. M., Experiences and coping with the altered body image in digestive stoma patients, Revista Latino- Americana de Enfermagem, 24, 2016	Study not in English - Spanish
leropoli, S. C., White, V. M., Jefford, M., Akkerman, D., What models of peer support do people with colorectal cancer prefer?, European journal of cancer care, 20, 455-465, 2011	Study not relevant to patients' information needs
Jakobsson, J., Idvall, E., Kumlien, C., The lived experience of recovery during the first 6 months after colorectal cancer surgery, Journal of clinical nursing, 26, 4498-4505, 2017	Study not relevant to patients' information needs
Kelly, K. N., Noyes, K., Dolan, J., Fleming, F., Monson, J. R. T., Gonzalez, M., Sevdalis, N., Dozier, A., Patient perspective on care transitions after colorectal surgery, Journal of Surgical Research, 203, 103-112, 2016	Study not relevant to patients' information needs
Kotronoulas, G., Papadopoulou, C., Burns-Cunningham, K., Simpson, M., Maguire, R., A systematic review of the supportive care needs of people living with and beyond cancer of the colon and/or rectum, European journal of oncology nursing : the official journal of European Oncology Nursing Society, 29, 60-70, 2017	Systematic review- studies assessed individually
Krogsgaard, M., Dreyer, P., Egerod, I., Jarden, M., Post- discharge symptoms following fast-track colonic cancer surgery: a phenomenological hermeneutic study, Springerplus, 3, 2014	Study not relevant to patients' information needs
McCaughan, E., Prue, G., Parahoo, K., McIlfatrick, S., McKenna, H., Exploring and comparing the experience and coping behaviour of men and women with colorectal cancer after chemotherapy treatment: A qualitative longitudinal study, Psycho-Oncology, 21, 64-71, 2012	Study not relevant to patients' information needs
McMullen, C. K., Hornbrook, M. C., Grant, M., Baldwin, C. M., Wendel, C. S., Mohler, M. J., Altschuler, A., Ramirez, M., Krouse, R. S., The greatest challenges reported by long-term colorectal cancer with stomas, Journal of Supportive Oncology, 6, 175-182, 2008	Study did not pertain to patients' information needs

Study	Reason for exclusion
Nazareth, I., Jones, L., Irving, A., Aslett, H., Ramsay, A., Richardson, A., Tookman, A., Mason, C., King, M., Perceived concepts of continuity of care in people with colorectal and breast cancer - a qualitative case study analysis, European journal of cancer care, 17, 569-577, 2008	Mixed population - patients had breast cancer or colorectal cancer
Ohlsson-Nevo, E., Andershed, B., Nilsson, U., Anderzen- Carlsson, A., Life is back to normal and yet not - partners' and patient's experiences of life of the first year after colorectal cancer surgery, Journal of clinical nursing, 21, 555-563, 2012	Study did not pertain to patients' information needs
Pullar, J. M., Chisholm, A., Jackson, C., Dietary information for colorectal cancer : An unmet need, New Zealand Medical Journal, 125, 27-37, 2012	Quantitative methods
Salamonsen, A., Kiil, M. A., Kristoffersen, A. E., Stub, T., Berntsen, G. R., "My cancer is not my deepest concern": life course disruption influencing patient pathways and health care needs among persons living with colorectal cancer, Patient Preference and Adherence, 10, 1591-1600, 2016	Study did not pertain to patients' information needs
Sanoff, H. K., Morris, W., Mitcheltree, A. L., Wilson, S., Lund, J. L., Lack of Support and Information Regarding Long-Term Negative Effects in of Rectal Cancer, Clinical journal of oncology nursing, 19, 444-448, 2015	Study did not pertain to patients' information needs
Sarabi, N., Navipour, H., Mohammadi, E., Relative Tranquility in Ostomy Patients' Social Life: A Qualitative Content Analysis, World journal of surgery, 41, 2136-2142, 2017	Study did not pertain to patients' information needs
Sarabi, N., Navipour, H., Mohammadi, E., Sexual Performance and Reproductive Health of Patients with an Ostomy: A Qualitative Content Analysis, Sexuality and Disability, 35, 171- 183, 2017	Study did not pertain to patients' information needs
Spalding, Nicola Jane, Poland, Fiona Mary, Gregory, Sheila, McCulloch, Jane, Sargen, Kevin, Vicary, Penny, Addressing patients' colorectal cancer needs in preoperative education, Health Education (0965-4283), 113, 502-516, 2013	Did not pertain to information needs
Spence, R. R., Heesch, K. C., Brown, W. J., Colorectal cancer ' exercise experiences and preferences: Qualitative findings from an exercise rehabilitation programme immediately after chemotherapy, European journal of cancer care, 20, 257-266, 2011	Study did not pertain to patients' information needs
Sterba, K. R., Zapka, J., LaPelle, N., Armeson, K., Ford, M. E., A Formative Study of Colon Cancer Surveillance Care: Implications for Survivor-Centered Interventions, Journal of Cancer Education, 30, 719-727, 2015	Study did not pertain to patients' information needs
Stuhlfauth, S., Melby, L., Helleso, R., Everyday Life After Colon Cancer: The Visible and Invisible Challenges, Cancer Nursing., 23, 2017	Study did not pertain to patients' information needs
Urquhart, R., Folkes, A., Babineau, J., Grunfeld, E., Views of breast and colorectal cancer on their routine follow-up care, Current Oncology, 19, 294-301, 2012	Mixed population with breast cancer or colorectal cancer
van Mossel, C., Leitz, L., Scott, S., Daudt, H., Dennis, D., Watson, H., Alford, M., Mitchell, A., Payeur, N., Cosby, C., Levi- Milne, R., Purkis, M. E., Information needs across the colorectal cancer care continuum: scoping the literature, European journal of cancer care, 21, 296-320, 2012	Systematic review assessing quantitative studies
Zheng, M. C., Zhang, J. E., Qin, H. Y., Fang, Y. J., Wu, X. J., Telephone follow-up for patients returning home with	Study did not pertain to patients' information needs

Study	Reason for exclusion
colostomies: Views and experiences of patients and enterostomal nurses, European Journal of Oncology Nursing, 17, 184-189, 2013	

1 Appendix L – Research recommendations

2 Research recommendations for review question: What are the information needs 3 of people prior, during and after treatment for colorectal cancer?

4 No research recommendations were made for this review question.

5

1 Appendix M – Qualitative evidence and quotes

2 Qualitative evidence and quotes for review question: What are the information

3 needs of people prior, during and after treatment for colorectal cancer?

4 Information needs prior to treatment

5

Study ID	Evidence
Subtheme 1: P	reparation for surgery
Abelson 2018	A few patients described having distress while preparing for the day of surgery, for example, needing to comply with the bowel preparation.
Abelson 2018	"I wish that things were explained to me a little bit more. You know, I had a lot of information thrown at me at once; scheduling the surgery, washing myself before the surgery, having a colon prep, looking at the ileostomy. It was too much at once." (Participant 21)
Steel 2016	Preparation that was required prior to extended resection surgery.
Subtheme 2: W	/hat to expect during surgery
Abelson 2018	"I was not pre-prepared for the risks. Now she said it was a rare thing to happen; I don't know. But it happened to me, and I was not told of, or I don't remember, we'll put it that way, that I was told of a possibility of infection and subsequent drains and ileostomy, 'cause if I had, I would've asked more questions, like what the hell is that."
Abelson 2018	Some patients were worried about the pain of the operation and the recovery process
Beaver 2010	Participants often reported not understanding whether their physical symptoms were 'normal' for patients who had experienced colorectal cancer surgery. Participants stated that they would have appreciated more information on what to expect to alleviate anxiety and concerns
Gillis 2017	The pain that surprised many participants was the high level of intraperitoneal gas pain they experienced as a result of the inflation of the abdomen for laparoscopic surgery.
Ho 2016	Have an explicit explanation at the start of treatment that the proposed management plan serves merely as a guide and that treatment may change depending on its efficacy and toxicities.
Steel 2016	Three would have liked more information prior to surgery on the possibility of a permanent ileostomy and how that would affect their lifestyle.
Steel 2016	Two participants unexpectedly had more than just their colon removed during surgery, including the removal of an ovary in one instance and the removal of a large number of lymph glands in another. Although both of these outcomes were necessary to reduce the risk of future cancers, these participants felt they should have been prepared beforehand for such an outcome.
Wilson 2010	Insufficient information could result in patients feeling ill prepared for the treatment or later regretting treatment decisions that they had been involved in.
What to expect	after surgery
Abelson 2018	For other patients, part of the concern was that they did not believe they were told of the risk of having poor control of bowel movements.
Abelson 2018	"I had moments of fear, anger, panic, resentment that nobody told me how hard it would be. That was one thing that was not brought up or discussed. They tell you if you excessive swelling, call, but they don't tell you what normally happens."
Beaver 2010	Patients frequently discussed uncertainty about their condition and not knowing what to expect after surgery for colorectal cancer
Beaver 2010	Unsure of what to expect when they returned homeparticularly the case for those patients who did not have a stoma, as they did not usually receive a visit from a nurse specialist once discharged home.

Beaver 2010	Uncertain about their condition and what to expect.
Brown 2016	Some described feeling that how things might change after surgery had been less well explained than other aspects of their treatment and a number seemed unsure whether their current symptoms were related to cancer or not, asking the researcher what the implications of treatment might be and seeking affirmation as to whether other people were experiencing similar problems.
Brown 2016	Most participants expressed a preference for being 'warned' about the possibility of an altered bowel habit and some of the things that it might affect, prior to experiencing it.
Brown 2016	Participants felt they would have also benefited from more general information about how life might change after treatment.
Steel 2016	Issues included not knowing what to expect physically and mentally, not being prepared for how many tubes and connections would be present after surgery, and not being certain about how long the recovery process should take.
Veitch 2008	Participants reported being concerned about the severity and lack of preparation/information with respect to possible treatment side-effects. This was in addition to the treatment side-effects themselves.

1 Table 16: Theme 2. Recovery

Study ID	Evidence
Diet	
Brown 2016	The biggest gap was surrounding change in bowel habit and diet adaptation.
Accessing resou	irces and services
Gillis 2017	Lack of knowledge of available resources meant few patients even reached out to community services on their own.
Gillis 2017	Guidance in the access of appropriate services, would have helped them during the waiting period for surgery, and allowed them to go into surgery much calmer
Effect of treatme	nt on sexual function
Dowswell 2011	More than half of the men who developed erectile dysfunction after treatment for colorectal cancer believed that they had not been warned specifically about erectile dysfunction.
Dowswell 2011	There seemed to be a strong trend for clinicians to offer the most information and help to younger men and for the greatest offence to be given to patients perceived to be "too old"
Dowswell 2011	If patients asked about possible erectile dysfunction, positive (but inadvertently misleading) information was given: [the] nurse gave me the injection, I did ask the nurse will this interfere with any sexual activity and her reply to that was "oh you'll be perfectly okay, we have tablets for that"
Hall 2012	Participants reported the issues surrounding possible impotence, sexual problems and body image being addressed by their surgeon or oncologist. Many received information booklets and some surgeons discussed the risks with patients before surgery

2 Table 17: Theme 3. Treatment decision making

Study ID	Evidence	
Awareness of C	Awareness of CRC and treatments	
Abelson 2018	"I always question myself. What did I do? Growing up during the years, did I follow the right diet? Did I do this?" (Participant 19)	
Abelson 2018	"I was just really ashamed at myself when I look back at all the things that I should have done, that I didn't get it checked out sooner." (Participant 1)	
Veitch 2008	All participants reported very limited knowledge or even awareness of CRC before their diagnosis. Many felt they may have acted sooner if they had had better knowledge about CRC signs and symptoms.	
Veitch 2008	All felt there was a great need for community education about CRC, most especially the need to educate relatives of CRC patients and their need to be screened.	

Veitch 2008	Some were ignorant of the potentially serious nature of the problem; thinking that the symptoms could be explained by other factors, such as lifestyle or a less threatening condition.
Wilson 2010	Some information was seen as ambiguous, for example the potential benefits of adjuvant chemotherapy.
Cost of care	
Ho 2016	They wanted to be informed if certain supportive care medications were not fully covered by the public healthcare system. With this knowledge, they felt that they would have been better able to decide whether or not they could proceed with a medication that required them to pay from out-of-pocket.
Preoperative as	ssessments
Abelson 2018	"The hardest part probably for me for the whole experience will have been the time waiting for the biopsy results." (Participant 14)
Abelson 2018	"Yeah, well that was the hard part, it's the waiting. She showed me the pictures. I can see it there. I'm like, "Is there any chance that it's just benign?" (Participant 1)
Abelson 2018	Some patients reported distress waiting for communication of test results from a physician's office confirming the colorectal cancer diagnosis. For other patients, the distress waiting for results stemmed from waiting for communication regarding staging results to determine if they would need chemotherapy.
Abelson 2018	"I cried with (my husband) and I got nervous like what stage is this? Is this true? Did it go to the liver, will I need chemo." (Participant 6)
Gillis 2017	Perceived lack of information regarding the results of preoperative assessments, what the surgeon had planned to do and how long it would take to recover from the surgery were all presurgery stressors
Gillis 2017	Many patients were unaware of the necessary time required to review and report these results [biopsy or other test results], and this caused undue anxiety.

1 Table 18: Theme 4. Timing and delivery of information

Study ID	Evidence
Beaver 2010	Information overload was a common theme in barriers to patient education, and participants described a preference for being given information initially prior to surgery but with the addition of 'updates' following treatment.
Gillis 2017	Many patients perceived that the preoperative information provided came too late.
Ho 2016	The majority of CRC survivors felt overwhelmed by the amount of information presented at the initial consultation appointment. Many believe that their abilities to absorb and retain information were limited at this phase of their illness when denial and disbelief were still so pervasive.
Ho 2016	Many suggested that it would be helpful to receive all of the information in a binder or be able to access such details at a 'central' information resource centre where patients could seek assistance when desired.
Hoedjes 2017	They preferred to receive support both during and after treatment, but particularly after completion of treatment. Two periods were preferred in particular: the period from directly after the operation to the first visit after the operation, and the follow-up period, when the frequency of hospital visits decreases and the time between visits increases.

2 Information needs during treatment

3 Table 19: Theme 1. Diet

Study ID	Evidence
Gillis 2017	They would have preferred some guidance about appropriate food for relatives to bring from home.
Hall 2012	"Well I had very helpful information in the hospital about what applies and not applies to eating in the early stages"
Hall 2012	The majority of the 2009 interviewees reported the availability of leaflets or diet sheets from the dieticians whilst in hospital.

76

1 Table 20: Theme 2. Others' experiences

Study ID	Evidence
McCaughan 2011	Opportunity to learn about others' experiences
McCaughan 2011	There were also opportunities to hear second hand information about other people with cancer.
McCaughan 2011	Participants compared their treatment with others, and chemotherapy and its effects seemed to dominate the narratives different types of chemotherapy and its side effects.

2 Table 21: Theme 3. Cancer prognosis

Study ID	Evidence
Abelson 2018	"Too much information about [complication] risks is not helpful. It gives you more stuff to worry about." (Participant 24)
Gillis 2017	Lack of information around biopsy results, inconsistency in information sharing between providers at shift changes, perceived mismanagement of nasogastric tubes and an inability to have a conversation with their surgeon.
McCaughan 2011	Participants were interested to know how long people lived with cancer (not just colorectal), how long people were disease-free and whether they would have a similar experience.

3 Information needs after treatment

4 Table 22: Theme 1. Lifestyle

Study ID	Evidence	
Subtheme 1: Diet	t	
Anderson 2013	Patients' perceived needs for advice on diet, activity and lifestyle in the immediate post-treatment period were related to a range of physical and psychological challenges, including loss of control of bodily functions, fatigue, sleep problems, sexual dysfunction, fear of recurrence and reduced mobility.	
Anderson 2013	For many participants, diarrhoea and flatulence were daily problems for which they sought simple practical dietary advice on foods to avoid. Many also wanted information about the incompatibility of some foods with their medical appliances.	
Anderson 2013	Indeed, some participants reported that practitioners had turned orthodox medical advice on healthy eating 'on its head' after surgery by recommending fatty junk food; this caused confusion and anxiety among patients.	
Anderson 2013	But a 'trial and error' approach was often regarded as almost 'useless', and instead, participants wanted some kind of parameters as to what their system may now be able or unable to cope with.	
Beaver 2010	A commonly expressed concern related to diet and what specific type of diet would be appropriate following removal of part of the bowel.	
Beaver 2010	Participants considered that information on diet should have been provided prior to discharge from hospital.	
Brown 2016	They did however highlight that as with information provision, the gap in support services is surrounding bowel function and diet and almost all participants felt that cancer specific input from a dietician would be beneficial.	
Hoedjes 2017	Participants reported a need for an easily accessible contact person or information point to be able to receive answers to their questions, and to receive information and individually-tailored advice, for example on lifestyle-related issues such as appropriate nutrition, and the use of dietary supplements.	
Physical activity		
Maxwell-Smith 2017	Many participants reported receiving little advice concerning physical activity from medical professionals.	
Maxwell-Smith 2017	When asked whether health care professionals recommended a duration, intensity, or frequency for walking, Mary responded, "Ah no."	

Maxwell-Smith 2017	When asked about the government guidelines, participants were commonly unaware that such guidelines existed, "I don't know what you mean" (Jenny, aged 72 years).	
Managing bodily functions		
Anderson 2013	In the longer term (post 6 months after treatment), many participants continued to experience problems with bodily functioning (diarrhoea), weight gain and work and therefore still wanted advice on diet, exercise, and work-life balance.	
Anderson 2013	Some participants wanted to know if there were specific exercises they could do to ameliorate symptoms such as diarrhoea.	
Steel 2016	How to manage bowel movements, and how to adjust to life in general following an extended resection.	
Taylor 2013	Participants observed that advice about changes in bowel function from health care professionals relied heavily on pharmacological management.	
Taylor 2013	"I think the fact I had studied the leaflet in detail before the reversal helped, but my experience was bad, if not worse, than what it says here."	

1 Table 23: Theme 2. Medical information

Study ID	Evidence	
Stoma care		
Beaver 2010	Those patients with a stoma frequently commented on learning more about their stoma care through 'trial and error', as follow-up care did not provide sufficient information on provision of stoma bags and care.	
Beaver 2010	Having a stoma presented practical problems and a potential loss of independence. Participants reported concerns about the appearance and visibility of the stoma bag through clothing.	
Hall 2012	Support from stoma nurses was appreciated.	
Hoedjes 2017	A need for advice on appropriate nutrition to reduce problems with their stoma, such as noise and odours caused by certain foods.	
Medical issues		
Brown 2016	Overall awareness of treatment consequencesAlthough all were aware of recurrence as a risk, when asked how else they felt they might be affected in the future, none expressed concern about any other complications; some felt they would have encountered problems by now and others did not think there was anything else that might happen.	
Brown 2016	It became apparent that many continued to be affected by implications of their own treatment and often described feeling unaware of their risk before encountering them.	
Gillis 2017	Some participants raised major concerns that had not been fully explained, including bleeding from the rectum, variation in bowel movements and diet.	
Gillis 2017	There was uncertainty regarding the best service to contact.	
Hall 2012	Some participants reported specifically looking for information and reassurance from general practice on medical issues following treatment.	
Ho 2016	Side effects to expect ex: pain from radiotherapy	
Hoedjes 2017	Individually-tailored advice regarding their disease and treatment-related complaints (e.g., lack of strength, lack of energy, lymphedema, stoma-related problems, and bowel complaints such as too frequent stools and changes in the consistency of the stool).	
Sex specific issues		
Dowswell 2011	Not all knew where to seek help for erectile dysfunction. Some men took part in our study specifically to ask for help and to get a sense of what the norms might be. No coordinated system of care for erectile dysfunction was apparent from accounts	
Ho 2016	Frustration in terms of gynaecological side effects with many commenting that male healthcare providers appeared uncomfortable discussing these issues.	