# National Institute for Health and Care Excellence

Consultation

## **Diverticular Disease**

## **D. Evidence review: Management of diverticular disease**

NICE guideline Intervention evidence review June 2019

Draft for consultation

This evidence review was developed by the National Guideline Centre



#### Disclaimer

The recommendations in this guideline represent the view of NICE, arrived at after careful consideration of the evidence available. When exercising their judgement, professionals are expected to take this guideline fully into account, alongside the individual needs, preferences and values of their patients or service users. The recommendations in this guideline are not mandatory and the guideline does not override the responsibility of healthcare professionals to make decisions appropriate to the circumstances of the individual patient, in consultation with the patient and, where appropriate, their careful or guardian.

Local commissioners and providers have a responsibility to enable the guideline to be applied when individual health professionals and their patients or service users wish to use it. They should do so in the context of local and national priorities for funding and developing services, and in light of their duties to have due regard to the need to eliminate unlawful discrimination, to advance equality of opportunity and to reduce health inequalities. Nothing in this guideline should be interpreted in a way that would be inconsistent with compliance with those duties.

NICE guidelines cover health and care in England. Decisions on how they apply in other UK countries are made by ministers in the <u>Welsh Government</u>, <u>Scottish Government</u>, and <u>Northern Ireland Executive</u>. All NICE guidance is subject to regular review and may be updated or withdrawn.

#### Copyright

© NICE 2019. All rights reserved. Subject to Notice of rights.

## Contents

1	Diverticular disease						
	1.1 Review question: What is the most clinically and cost-effective treatmetic						
	4.0	diverticular disease?					
	1.2		uction				
	1.3		table				
	1.4	Clinical evidence					
		1.4.1	Included studies				
		1.4.2 1.4.3					
		1.4.3	Summary of clinical studies included in the evidence review				
	1.5		Quality assessment of clinical studies included in the evidence review				
	1.5	1.5.1	Included studies				
		1.5.1	Excluded studies				
		1.5.2	Unit costs				
	1.6		nce statements				
	1.0	1.6.1	Clinical evidence statements				
		1.6.2	Health economic evidence statements				
	1.7	-	nmendations				
	1.7	1.7.1	Management and advice				
		1.7.2	Research recommendations				
	1.8		nale and impact				
		1.8.1	Why the committee made the recommendations				
		1.8.2	Impact of the recommendations on practice				
	1.9	The c	ommittee's discussion of the evidence				
		1.9.1	Interpreting the evidence				
		1.9.2					
		1.9.3	Other factors the committee took into account	33			
۸	n e n el:			20			
Ар	-		Review protocols				
		endix A endix B					
	Appe		linical search literature search strategy				
			ealth Economics literature search strategy				
	Anne		: Clinical evidence selection				
	••	endix D					
	Appendix E: Forest plots						
	, hbb		igh fibre diet compared to control diet for diverticular disease				
			igh fibre diet + antibiotics compared to high fibre diet for diverticular				
			isease	91			
E.3 High fibre diet + symbiotic compared to high fibre diet for diverticular							

	disease	2
E.4	Antibiotic (200mg) compared to antibiotic (400mg) for diverticular disease 92	2
E.5	Aminosalicylate (400mg) compared to aminosalicylate (800mg) for diverticular disease	2
E.6	Antibiotic compared to aminosalicylate for diverticular disease	3
E.7	Aminosalicylates + probiotics compared to Aminosalicylates for diverticular disease	3
E.8	Aminosalicylates + probiotic compared to Probiotic for diverticular disease 93	3
E.9	Aminosalicylates + probiotic compared to placebo for diverticular disease 94	1
E.10	OAminosalicylates compared to Probiotic for diverticular disease	1
E.11	Aminosalicylates compared to placebo for diverticular disease	1
E.12	2Probiotic compared to placebo for diverticular disease	5
E.13	3Symbiotic (2 sachets) compared to Symbiotic (1 sachet) for diverticular disease	7
E.14	Laxatives compared to placebo for diverticular disease	7
E.15	5Laxatives compared to high fibre diet for diverticular disease	7
Appendix	F: GRADE tables	3
Appendix	G: Health economic evidence selection 109	9
Appendix	H: Excluded studies 110	)
H.1	Excluded clinical studies	)
H.2	Excluded health economic studies	1
Appendix	I: Research recommendations	2

## 1Diverticular disease

## 1.1 Review question: What is the most clinically and costeffective treatment for diverticular disease?

## 4 **1.2 Introduction**

This review evaluates the evidence for treatment options for diverticular disease. These treatment options could be non-pharmacological treatments such as dietary advice or lifestyle changes or could include pharmacological treatment such as analgesia, aminosalicylates and antibiotics. The aim of these treatments would be to reduce the symptoms of diverticular disease.

Patients with diverticular disease are generally given dietary advice to increase fibre intake, maintain an adequate fluid intake and maybe avoid certain types of food. The aim of this question was to evaluate the evidence behind these common recommendations. There are currently no medicines routinely used to treat diverticular disease other than potentially recommending bulk forming laxatives if a high fibre diet is insufficient symptom control. Symptoms of diverticular disease often include abdominal pain and analgesia such as paracetamol may be recommended. Generally patients with diverticular disease are advised to avoid nonsteroidal anti-inflammatories and opioid based pain killers. This question also aimed to determine if there is any evidence for any pharmacological treatments in the management of diverticular disease.

## 20 **1.3 PICO table**

21 For full details see the review protocol in appendix A.

22

1

2

3

5 6

7

8 9

10

11

12

13

14

15 16

17

18

19

#### Table 1: PICO characteristics of review question

Population	Adults aged18 years and over with diverticular disease
Interventions	<ul> <li>High fibre diet (soluble and insoluble fibre)</li> </ul>
	Low fibre diet
	Any dietary advice
	Laxatives
	Oral fluids
	Antibiotics
	<ul> <li>Analgesia (paracetamol, non-steroidal anti-inflammatory drugs [NSAIDs], opiates, nefopam)</li> </ul>
	Antispasmodics
	Aminosalicylates
	Probiotics and prebiotics
Comparisons	Each other
	No treatment
	Placebo
	Dosing studies
Outcomes	Critical outcomes:
	<ul> <li>Progression of disease</li> <li>o Acute diverticulitis</li> </ul>
	<ul> <li>Hospitalisation</li> </ul>
	<ul> <li>Need for surgery</li> </ul>
	<ul> <li>Complications (infections, abscesses, perforation)</li> </ul>

© NICE 2019. All rights reserved. Subject to Notice of rights.

	<ul><li>Symptom control (pain relief, bowel habit)</li><li>Quality of life</li></ul>
	Important outcomes:
	Mortality
	Side effects of:
	<ul> <li>Antibiotics: nausea and vomiting, diarrhoea, infections related to antibiotics</li> <li>Analgesics: nausea and vomiting, constipation</li> </ul>
Study design	Randomised controlled trials (RCTs), systematic reviews of RCTs.
	If no RCT evidence is available, search for observational studies
	Confounders:
	• Age
	• Gender

## 1.4 Clinical evidence

#### 2 1.4.1 Included studies

1

3

4

5

6

7

Fourteen studies were included in the review<sup>1,4,10,11,20,23,24,26,28,32,36,37,43,56</sup>; these are summarised in Table 2 below. Evidence from these studies is summarised in the clinical evidence summary below (Table 3).

See also the study selection flow chart in appendix C, study evidence tables in appendix D, forest plots in appendix E and GRADE tables in appendix F.

#### 8 **1.4.2 Excluded studies**

9 See the excluded studies list in appendix H.

#### 10 **1.4.3 Summary of clinical studies included in the evidence review**

#### 11 Table 2: Summary of studies included in the evidence review

Study	Intervention and comparison	Population	Outcomes	Comments
Annibale 2011 <sup>1</sup>	Symbiotic (1 sachet). Twice daily 1 sachet of the symbiotic preparation for the first 14 days each month. n=18 Symbiotic (2 sachets). Twice daily 2 sachets of the symbiotic preparation for the first 14 days each month. n=16 Control group. Control group received no symbiotic. n=16	Outpatients with a well-established diagnosis of SUDD, defined as the presence of colonic diverticula associated with abdominal symptoms (pain and/or bloating) for at least 6 months before recruitment. Mean age: 65.2±8.1 Italy	<ul> <li>Symptoms (pain)</li> <li>Followed up at: 12 months</li> </ul>	All patients were encouraged to follow a high-fibre diet containing at least a daily intake of 30 g diet fibre as well as a daily water intake of at least 1.5 L.

© NICE 2019. All rights reserved. Subject to Notice of rights.

	Intervention and			
Study	comparison	Population	Outcomes	Comments
Brodribb 1977 <sup>4</sup>	High fibre diet. Bran crispbread supplying 6.7g of dietary fibre. n=9 <b>Placebo</b> . Wheat crispbread supplying 0.6g of dietary fibre. n=9	People referred from a gastroenterologic al clinic with large bowel symptoms and the radiological changes of diverticular disease. Mean age: NA UK	<ul> <li>Symptoms (total)</li> <li>Symptoms (pain)</li> <li>Symptoms (bowel dysfunction)</li> <li>Followed up at:</li> <li>3 months</li> </ul>	
Colecchia 2007 <sup>10</sup>	Fibre supplement + antibiotic. Rifaximin (400 mg twice a day for 7 d every month) plus dietary fibre supplementation (at least 20 gr/d). n=184 Fibre supplement. Dietary fibre supplementation (at least 20 gr/d). n=123	People with endoscopic or radiological evidence of diverticular disease of the sigmoid and/or descending colon, reporting the presence of symptoms attributable to diverticular disease of the colon. Mean age: 62.2±12.1	<ul> <li>Diverticulitis</li> <li>Symptoms (total)</li> <li>Symptoms (rectal bleeding)</li> <li>Side effects</li> <li>Followed up at: 24 months</li> </ul>	
Comparato 2007 <sup>11</sup>	Antibiotics (200mg). Rifaximin, 200mg bd for 10 days every month. n=66 Antibiotics (400mg). Rifaximin, 400mg bd for 10 days every month. n=66 Aminosalicylates (400mg). Mesalazine, 400mg bd for 10 days every month. n=66 Aminosalicylates (800mg). Mesalazine, 800mg bd for 10 days	Outpatients with uncomplicated diverticular disease of the colon, diagnosed by double contrast barium enema and/or colonoscopy. Mean age: 66.1 (31-81) Italy	<ul> <li>Symptoms (total)</li> <li>Followed up at: 12 months</li> </ul>	All participants were recommended to maintain a high-fibre diet. Same patients as Mario 2005 <sup>32</sup> , but outcomes reported at different time points (Mario 2005 <sup>32</sup> at 3 months; Comparato 2007 <sup>11</sup> at 12 months)

 $\ensuremath{\textcircled{\sc online \sc on$ 

	Intervention and			
Study	comparison	Population	Outcomes	Comments
	every month. n=66			
Hodgson 1977 <sup>20</sup>	Laxatives. Methylcellulose B.P. 500 mg, two tablets daily. n=16 Placebo. Two tablets daily. n=11	Patients referred by GP to hospital for confirmation of diverticular disease – confirmed by symptoms, signs and barium enema results. Mean age: 67.3 (30-85) UK	<ul> <li>Symptoms (total)</li> <li>Followed up at: 3 months</li> </ul>	
Kruis 2013 <sup>23</sup>	Aminosalicylates. Salofalk granules, 1000mg t.i.d. n=56 Placebo. Placebo, 1000mg t.i.d. n=61	Diagnosis of diverticular disease with symptoms, acute pain, and without serious complications. Mean age: 62.5±8.6 Germany	<ul> <li>Mortality</li> <li>Symptoms (lower abdominal pain)</li> <li>Followed up at: 6 weeks</li> </ul>	All patients were instructed to follow high fibre diet and adequate intake of liquids. 12 of 56 patients in the mesalazine group arm used concomitant analgesics or spasmolytics. 21 of 61 patients in the placebo arm used concomitant analgesics or spasmolytics.
Kvasnovsk y 2017 <sup>24</sup>	<ul> <li>Probiotics. Symprove (contains four strains of bacteria) in a waterbased suspension of barley extract. To be taken at 1mL/kg each morning. n=71</li> <li>Placebo. Placebo drink matched for appearance and taste. To be taken every morning. n=72</li> </ul>	Patients presenting with persistent abdominal symptoms with an established diagnosis of uncomplicated diverticulosis. Mean age: 62.5±8.6 UK	<ul> <li>Symptoms (abdominal pain)</li> <li>Symptoms (constipation)</li> <li>Symptoms (diarrhoea)</li> <li>Symptoms (rectum bleeding)</li> <li>Followed up at: 3 months</li> </ul>	
Lahner 2012 <sup>26</sup>	High fibre diet + pre/probiotic. High-fibre diet containing at least	Well-established diagnosis of symptomatic uncomplicated	<ul> <li>Symptoms (abdominal pain)</li> </ul>	Rescue medication was not allowed during the study period.

 $\ensuremath{\textcircled{\sc online \sc on$ 

	In terms of the second			
Study	Intervention and comparison	Population	Outcomes	Comments
	30 g daily intake of dietary fibre. Flortec; a natural symbiotic agent, consisting a combination of Lactobacillus paracasei and arabinogalactan/xyl ooligosaccharides (prebiotic component).7 g sachet preparation in 100 mL of water once daily. n=184 <b>Fibre supplement.</b> High-fibre diet containing at least 30 g daily intake of dietary fibre. n=123	diverticular disease. Mean age: 62.5±8.6 Italy	Followed up at: 6 months	
Latella 2003 <sup>28</sup>	Fibre supplement + antibiotic. Glucomannan 4g/day + rifaximin 400mg twice daily for 7 days every month. n=595 Fibre supplement. Glucomannan 4 g/day. n=373	People with endoscopic or radiological evidence of diverticular disease of the sigmoid and/or descending colon, reporting the presence of symptoms attributable to diverticular disease of the colon. Mean age: 62.5±8.6 Italy	<ul> <li>Diverticulitis</li> <li>Symptoms (total)</li> <li>Symptoms (rectal bleeding)</li> <li>Side effects</li> <li>Followed up at: 12 months</li> </ul>	
Di Mario 2005 <sup>32</sup>	Antibiotics (200mg). Rifaximin, 200mg bd for 10 days every month. n=39 Antibiotics (400mg). Rifaximin, 400mg bd for 10 days every month. n=43 Aminosalicylates (400mg).	People with endoscopic and/or radiologic evidence of diverticular disease of the left colon. Mean age: 66.5±9.2 Italy	<ul> <li>Symptoms (total)</li> <li>Followed up at: 3 months</li> </ul>	Same patients as Comparato 2007 <sup>11</sup> , but outcomes reported at different time points (Mario 2005 <sup>32</sup> at 3 months; Comparato 2007 <sup>11</sup> at 12 months)

	Intervention and			
Study	comparison	Population	Outcomes	Comments
	Mesalazine, 400mg bd for 10 days every month. n=40 Aminosalicylates (800mg). Mesalazine, 800mg bd for 10 days every month. n=48			
Papi 1992 <sup>36</sup>	Fibre supplement + antibiotic. Glucomannan 2g/day + rifaximin 400mg twice daily for 7 days every month. n=107 Fibre supplement. Glucomannan 2g/day. n=110	People with uncomplicated diverticular disease. Mean age: 65±10.7 Italy	<ul> <li>Symptoms (total)</li> <li>Symptoms (frequency)</li> <li>Followed up at: 12 months</li> </ul>	
Papi 1995 <sup>37</sup>	Fibre supplement + antibiotic. Glucomannan 2g/day + rifaximin 400mg twice daily for 7 days every month. n=107 Fibre supplement. Glucomannan 2g/day. n=110	Outpatients with symptomatic uncomplicated diverticular disease of the colon, diagnosed by double contrast barium enema and/or colonoscopy. Mean age: 61.9 (40-84) Italy	<ul> <li>Symptoms (total)</li> <li>Symptoms (severity)</li> <li>Followed up at: 12 months</li> </ul>	
Smits 1990 <sup>43</sup>	Laxatives. Lactulose: 15ml bd, to be reduced to 10ml bd if appropriate. n=22 High fibre diet. Patients received dietetic supervision throughout the study. Diet provided an intake of 30-40g of fibre daily. n=21	People with symptomatic, proven diverticular disease. Mean age: 65±10.7 UK	<ul> <li>Symptoms (abdominal pain)</li> <li>Followed up at: 12 weeks</li> </ul>	
Tursi 2013 <sup>56</sup>	Aminosalicylates + probiotics. Active Pentacol 800, 2 tablets/day + Active Enterolactis Plus, 1 sachet/day	Diverticulosis showed by colonoscopy no more than 6 months prior to study entry;	<ul> <li>Diverticulitis</li> <li>Perforation</li> <li>Followed up at: 12 months</li> </ul>	At enrolment, all patients were asymptomatic.

© NICE 2019. All rights reserved. Subject to Notice of rights.

	Intervention and			
Study	comparison	Population	Outcomes	Comments
	for 10 days/month. n=54 Aminosalicylates. Active Pentacol 800, 2 tablets/day for 10 days/month + Enterolactis Plus placebo, 1 sachet/ day for 10 days/month. n=51 Probiotics. Active Enterolactis Plus 1 sachet/day for 10 days/month + Pentacol 800 placebo, 2 tablets/day for 10 days/month. n=55 Placebo. Pentacol 800 placebo, 2 tablets/day and Enterolactis Plus placebo, 1 sachet/day for 10 days/month	symptomatic episode of uncomplicated diverticular disease no more than 4 weeks prior to study entry. Mean age: 67.5 (51-83) Italy		

See appendix D for full evidence tables.

1 2

## 1.4.4 Quality assessment of clinical studies included in the evidence review

#### Table 3: Clinical evidence summary: Evidence not suitable for GRADE analysis

Study	Comparison	Outcome	Intervention results	Intervention group (n)	Comparison results	Comparison group (n)	Risk of bias
Brodribb 1977 <sup>4</sup>	High fibre diet vs placebo.		Baseline mean vs 3 months: 11.7 to 3.3 (-8.4)	9	Baseline mean vs 3 months: 14.9 to 13.3 (- 1.6)	9	Very high
		high score is poor outcome.	Change score of ir p>0.05	ntervention vs contro	ol was not statistical	ly significant.	
Kruis 2013 <sup>23</sup>	Mesalazine vs placebo.	Differences in lower abdominal pain intensity from baseline to week 4 Scale: 1-5, high score is poor outcome.	Median (range): -37 (-95-25)	56	Median (range): -33 (-78-24)	61	High
Annibale 2011 <sup>1</sup>	Symbiotic (2 sachets) vs no intervention	Pain lasting <24 hours (VAS score) Scale: 0-10, high score is poor outcome.	Baseline mean vs 6 months: 2.2±2.1 vs 0.6±0.9	16	No change was observed in the control group, values not provided.	16	Very high
	Symbiotic (1 sachet) vs no intervention	Pain lasting <24 hours (VAS score) Scale: 0-10, high score is poor outcome.	Baseline mean vs 6 months: 3.7±3.5 vs 1.9±2.2 (p=0.23)	18	No change was observed in the control group, values not provided.	16	Very high

	No of			Anticipated absolute effects			
Outcomes	Participant s (studies) Follow up	Quality of the evidence (GRADE)	Relative effect (95% CI)	Risk with Control diet	Risk difference with High fibre diet (95% CI)		
Global symptom score Scale unclear, high score is poor outcome.	18 (1 study) 3 months	⊕⊕⊝⊖ LOW1 due to risk of bias		The mean global symptom score in the control groups was -6.9	The mean global symptom score in the intervention groups was 19.3 lower (29.56 to 9.04 lower)		
Pain score Scale unclear, high score is poor outcome.	18 (1 study) 3 months	$\bigoplus \ominus \ominus \ominus$ VERY LOW1,2 due to risk of bias, imprecision		The mean pain score in the control groups was -2.5	The mean pain score in the intervention groups was 7.5 lower (13.19 to 1.81 lower)		

1 Downgraded by 1 increment if the majority of the evidence was at high risk of bias, and downgraded by 2 increments if the majority of the evidence was at very high risk of bias.

2 Downgraded by 1 increment if the confidence interval crossed one MID or by 2 increments if the confidence interval crossed both MIDs.

#### Table 5: Clinical evidence summary: High fibre diet + antibiotics compared to high fibre diet for diverticular disease

	No of			Anticipated absolute effects		
Outcomes	Participant s (studies) Follow up	Quality of the evidence (GRADE)	Relative effect (95% CI)	Risk with High fibre diet	Risk difference with High fibre diet + antibiotics (95% CI)	
Side effects (nausea, headache, and	1275	$\oplus \Theta \Theta \Theta$	RR 1.12	Moderate		
asthenia)	(2 studies) 12-24 months	tudies) VERY LOW1,2 24 due to risk of bias,		19 per 1000	2 more per 1000 (from 10 fewer to 31 more)	
Progression of diseases (diverticulitis)	1275	$\oplus \oplus \oplus \ominus$	RR 0.34	Moderate		
	(2 studies) MODERATE1		(0.15 to	31 per	20 fewer per 1000	

	No of			Anticipated absolute effects	
Outcomes	Participant s (studies) Follow up	Quality of the evidence (GRADE)	Relative effect (95% CI)	Risk with High fibre diet	Risk difference with High fibre diet + antibiotics (95% CI)
	12-24 months	due to risk of bias	0.8)	1000	(from 6 fewer to 26 fewer)
Complications (rectal bleeding)	1275	$\oplus \Theta \Theta \Theta$	RR 1.29	Moderate	
	(2 studies) 12-24 months	VERY LOW1,2 due to risk of bias, imprecision	(0.24 to 7.03)	5 per 1000	1 more per 1000 (from 4 fewer to 30 more)
Global symptomatic score Scale from: 0 to 15.	1622 (4 studies) 12-24 months	<ul> <li>⊕⊖⊖⊖</li> <li>VERY LOW1,2,3</li> <li>due to risk of bias,</li> <li>inconsistency, imprecision</li> </ul>	Results sl mean cha groups.	nown as Inge between	The mean global symptomatic score in the intervention groups was 1.07 lower (1.19 to 0.95 lower)

1 Downgraded by 1 increment if the majority of the evidence was at high risk of bias, and downgraded by 2 increments if the majority of the evidence was at very high risk of bias.

2 Downgraded by 1 increment if the confidence interval crossed one MID or by 2 increments if the confidence interval crossed both MIDs.

3 Downgraded by 1 or 2 increments because of heterogeneity, I2=50%, p=0.04, unexplained by subgroup analysis.

#### Table 6: Clinical evidence summary: High fibre diet + symbiotic compared to high fibre diet for diverticular disease

	No of			Anticipated absolute effects			
Outcomes	Participant s (studies) Follow up	Quality of the evidence (GRADE)	Relative effect (95% CI)	Risk with High fibre diet	Risk difference with High fibre diet + symbiotic (95% CI)		
Abdominal pain lasting <24h Scale from: 0 to 10, high is poor outcome.	52 (1 study) 6 months	$\oplus \oplus \ominus \ominus$ LOW1,2 due to risk of bias, imprecision		The mean abdominal pain lasting <24h in the control groups was 2	The mean abdominal pain lasting <24h in the intervention groups was 0.2 higher (0.64 lower to 1.04 higher)		
Abdominal pain lasting	52	$\oplus \oplus \ominus \ominus$		The mean abdominal pain lasting	The mean abdominal pain lasting >24h		

	No of Participant s (studies) Outcomes Follow up			Anticipated absolute effects		
Outcomes		Quality of the evidence (GRADE)	Relative effect (95% CI)	Risk with High fibre diet	Risk difference with High fibre diet + symbiotic (95% CI)	
>24h Scale from: 0 to 10, high is poor outcome.	(1 study) 6 months	LOW1,2 due to risk of bias, imprecision		>24h in the control groups was 5.5	in the intervention groups was 1 lower (2.64 lower to 0.64 higher)	

1 Downgraded by 1 increment if the majority of the evidence was at high risk of bias, and downgraded by 2 increments if the majority of the evidence was at very high risk of bias.

2 Downgraded by 1 increment if the confidence interval crossed one MID or by 2 increments if the confidence interval crossed both MIDs.

#### Table 7: Clinical evidence summary: Antibiotic (400mg) compared to antibiotic (200mg) for diverticular disease

	No of			Anticipated absolute effects			
Outcomes	Participan ts (studies) Follow up	Quality of the evidence (GRADE)	Relativ e effect (95% Cl)	Risk with Antibiotic (200mg)	Risk difference with Antibiotic (400mg) (95% CI)		
Global Symptomatic Score at 3 months Scale from: 0 to 33, high is poor outcome.	82 (1 study) 3 months	<ul> <li>⊕⊖⊖</li> <li>VERY LOW1,2</li> <li>due to risk of</li> <li>bias,</li> <li>imprecision</li> </ul>		The mean global symptomatic score at 3 months in the control groups was 7.6	The mean global symptomatic score at 3 months in the intervention groups was 1.7 lower (3.73 lower to 0.33 higher)		
Global Symptomatic Score at 12 months Scale from: 0 to 33, high is poor outcome.	121 (1 study) 12 months	⊕⊖⊖⊖ VERY LOW1,2 due to risk of bias, imprecision		The mean global symptomatic score at 12 months in the control groups was 7.5	The mean global symptomatic score at 12 months in the intervention groups was 0.4 lower (1.67 lower to 0.87 higher)		

1 Downgraded by 1 increment if the majority of the evidence was at high risk of bias, and downgraded by 2 increments if the majority of the evidence was at very high risk of bias

2 Downgraded by 1 increment if the confidence interval crossed one MID or by 2 increments if the confidence interval crossed both MIDs

Table 8: Clinical evidence	summary:	Aminosalicylate	e (ouunig)	compared to aminosalicylate (400	ing) for diverticular disease		
	No of			Anticipated absolute effects			
Outcomes	Participan ts (studies) Follow up	Quality of the evidence (GRADE)	Relativ e effect (95% CI)	Risk with Aminosalicylate (400mg)	Risk difference with Aminosalicylate (800mg) (95% CI)		
Global Symptomatic Score at 3 months Scale from: 0 to 33, high is poor outcome.	88 (1 study) 3 months	<ul> <li>⊕⊖⊖</li> <li>VERY LOW1,2</li> <li>due to risk of</li> <li>bias,</li> <li>imprecision</li> </ul>		The mean global symptomatic score at 3 months in the control groups was 6.7	The mean global symptomatic score at 3 months in the intervention groups was 1.8 lower (3.37 to 0.23 lower)		
Global Symptomatic Score at 12 months Scale from: 0 to 33, high is poor outcome.	123 (1 study) 12 months	⊕⊖⊖⊖ VERY LOW1,2 due to risk of bias, imprecision		The mean global symptomatic score at 12 months in the control groups was 3.61	The mean global symptomatic score at 12 months in the intervention groups was 0.9 lower (1.6 to 0.2 lower)		

#### ate (000mm) commenced to amine colliquists (400mm) for divertioning discourse

1 Downgraded by 1 increment if the majority of the evidence was at high risk of bias, and downgraded by 2 increments if the majority of the evidence was at very high risk of bias

2 Downgraded by 1 increment if the confidence interval crossed one MID or by 2 increments if the confidence interval crossed both MIDs

#### Table 9: Clinical evidence summary: Antibiotic compared to aminosalicylate for diverticular disease

	No of			Anticipated absolute effects			
Outcomes	Participan ts (studies) Follow up	Quality of the evidence (GRADE)	Relativ e effect (95% CI)	Risk with Aminosalicylate	Risk difference with Antibiotic (95% Cl)		
Global Symptomatic Score at 3 months Scale from: 0 to 33, high is poor outcome.	170 (1 study) 3 months	⊕⊖⊖⊖ VERY LOW1,2 due to risk of bias, imprecision		The mean global symptomatic score at 3 months in the control groups was 5.7	The mean global symptomatic score at 3 months in the intervention groups was 1 higher (0.19 lower to 2.19 higher)		
Global Symptomatic Score at 12 months	244 (1 study)	⊕⊕⊝⊝ LOW1		The mean global symptomatic score at 12 months in the control groups	The mean global symptomatic score at 12 months in the intervention groups		

	No of			Anticipated absolute effects	
Outcomes	Participan ts (studies) Follow up	Quality of the evidence (GRADE)	Relativ e effect (95% CI)	Risk with Aminosalicylate	Risk difference with Antibiotic (95% CI)
Scale from: 0 to 33, high is poor outcome.	12 months	due to risk of bias		was 3.02	was 4.27 higher (3.55 to 4.99 higher)

1 Downgraded by 1 increment if the majority of the evidence was at high risk of bias, and downgraded by 2 increments if the majority of the evidence was at very high risk of bias

2 Downgraded by 1 increment if the confidence interval crossed one MID or by 2 increments if the confidence interval crossed both MIDs

#### Table 10: Clinical evidence summary: Aminosalicylates + probiotics compared to Aminosalicylates for diverticular disease

	No of			Anticipated absolute effects		
Outcomes	Participants (studies) Follow up	Quality of the evidence (GRADE)	Relative effect (95% CI)	Risk with Aminosalicylate s	Risk difference with Aminosalicylates + probiotics (95% CI)	
Acute diverticulitis	105 (1 study) 12 months	$\oplus \oplus \oplus \oplus$	Not	Moderate		
		HIGH	estimable 1	0 per 1000	-	
Perforation	105	⊕⊕⊕⊕ HIGH	Not estimable 1	Moderate		
	(1 study) 12 months			0 per 1000	-	

1 Zero events in either arm

#### Table 11: Clinical evidence summary: Aminosalicylates + probiotic compared to Probiotic for diverticular disease

	No of			Anticipated a	ibsolute effects
Outcomes	Participants (studies) Follow up	Quality of the evidence (GRADE)	Relative effect (95% CI)	Risk with Probiotic	Risk difference with Aminosalicylates + probiotic (95% CI)

© NICE 2019. All rights reserved. Subject to Notice of rights.
1

 $\overrightarrow{\circ}$ 

	No of			Anticipated absolute effects		
Outcomes	Participants (studies) Follow up	Quality of the evidence (GRADE)	Relative effect (95% CI)	Risk with Probiotic	Risk difference with Aminosalicylates + probiotic (95% CI)	
Acute diverticulitis	109	$\oplus \oplus \ominus \ominus$	Peto OR	Moderate		
	(1 study) 12 months	LOW1 due to imprecision	0.14 (0.00 to 6.95)	26 per 1000	22 fewer per 1000 (from 26 fewer to 155 more)	
Perforation	109	$\oplus \oplus \oplus \oplus$	Not	Moderate		
	(1 study) 12 months	HIGH	estimable 2	0 per 1000	-	

1 Downgraded by 1 increment if the confidence interval crossed one MID or by 2 increments if the confidence interval crossed both MIDs 2 Zero events in either arm

#### Table 12: Clinical evidence summary: Aminosalicylate + probiotic compared to placebo for diverticular disease

No of			Anticipated absolute effects		
Participants (studies) Follow up	Quality of the evidence (GRADE)	Relative effect (95% CI)	Risk with Placebo	Risk difference with Aminosalicylate + probiotic (95% Cl)	
104	$\oplus \oplus \oplus \Theta$	Peto OR 0.11	Moderate		
(1 study) 12 months	MODERATE1 due to imprecision	(0.02 to 0.58)	120 per 1000	107 fewer per 1000 (from 50 fewer to 96 fewer)	
rforation 104 ⊕⊕⊝⊝	$\oplus \oplus \ominus \ominus$	Peto OR 0.12	Peto OR 0.12 Moderate		
(1 study) 12 months	LOW1 due to imprecision	(0 to 6.31)	20 per 1000	18 fewer per 1000 (from 20 fewer to 106 more)	
	Participants (studies) Follow up 104 (1 study) 12 months 104 (1 study)	Participants (studies)       Quality of the evidence (GRADE)         104 (1 study)       ⊕⊕⊕⊖ MODERATE1 due to imprecision         104 (1 study)       ⊕⊕⊕⊖ LOW1	Participants (studies) Follow upQuality of the evidence (GRADE)Relative effect (95% CI)104 (1 study) 12 months⊕⊕⊕⊖ MODERATE1 due to imprecisionPeto OR 0.11 (0.02 to 0.58)104 (1 study) 12 months⊕⊕⊖⊖ LOW1Peto OR 0.12 (0 to 6.31)	Participants (studies) Follow upQuality of the evidence (GRADE)Relative effect (95% CI)Risk with Placebo104 (1 study) 12 months⊕⊕⊕⊖ MODERATE1 due to imprecisionPeto OR 0.11 (0.02 to 0.58)Moderate 120 per 1000104 (1 study) 12 months⊕⊕⊖⊖ LOW1Peto OR 0.12 (0 to 6.31)Moderate 20 per 1000	

Outcomes Automatic Automat	Outcomes No of Quality of the evidence Relative Anticipated absolute enects		Outcomes	No of	Quality of the evidence	Relative	Anticipated absolute effects
--	---	--	----------	-------	-------------------------	----------	------------------------------

© NICE 2019. All rights reserved. Subject to Notice of rights.

	Participants (studies) Follow up	(GRADE)	effect (95% CI)	Risk with Probiotic	Risk difference with Aminosalicylates (95% CI)	
Acute diverticulitis	106	LOW1 due to risk of bias,	Peto OR 0.15 (0.00 to 7.36)	Moderate		
	(1 study) 12 months			26 per 1000	22 fewer per 1000 (from 26 fewer to 165 more)	
Perforation	106	$\oplus \oplus \ominus \ominus$	Peto OR	Moderate		
	(1 study) 12 months	LOW1 due to imprecision	0.14 (0.01 to 2.32)	36 per 1000	31 fewer per 1000 (from 36 fewer to 48 more)	

1 Downgraded by 1 increment if the confidence interval crossed one MID or by 2 increments if the confidence interval crossed both MIDs

#### Table 14: Clinical evidence summary: Aminosalicylate compared to placebo for diverticular disease

	No of			Anticipated ab	solute effects	
Outcomes	Participants (studies) Follow up	Quality of the evidence (GRADE)	Relative effect (95% Cl)	Risk with Placebo	Risk difference with Aminosalicylate (95% CI)	
Mortality	117	$\oplus \oplus \oplus \ominus$	Not estimable	Moderate		
	(1 study) 12 months	MODERATE1 due to risk of bias	3	0 per 1000	-	
(1 study) LOW2		$\oplus \oplus \ominus \ominus$	RR 0.08	Moderate		
	LOW2 due to imprecision	(0 to 1.3)	120 per 1000	110 fewer per 1000 (from 120 fewer to 36 more)		
Perforation	101	$\oplus \oplus \ominus \ominus$	Peto OR 0.33	Moderate		
	(1 study) 12 months	LOW2 due to imprecision	(0 to 6.69)	20 per 1000	13 fewer per 1000 (from 20 fewer to 114 more)	

1 Downgraded by 1 increment if the majority of the evidence was at high risk of bias, and downgraded by 2 increments if the majority of the evidence was

	No of			Anticipated a	Anticipated absolute effects		
Outcomes	Participants (studies) Follow up	Quality of the evidence (GRADE)	Relative effect (95% Cl)	Risk with Placebo	Risk difference with Aminosalicylate (95% CI)		
at very high risk of high	26						

at very high risk of Dias

2 Downgraded by 1 increment if the confidence interval crossed one MID or by 2 increments if the confidence interval crossed both MIDs

3 Zero events in either arm

#### Table 15: Clinical evidence summary: Probiotic compared to placebo for diverticular disease

	No of	·		Anticipated absolute effects	
Outcomes	Participan ts (studies) Follow up	Quality of the evidence (GRADE)	Relativ e effect (95% CI)	Risk with Placebo	Risk difference with Probiotic (95% CI)
Abdominal pain Scale from: 0 to 28, high is poor outcome.	120 (1 study) 3 months	⊕⊕⊕⊖ MODERATE1 due to risk of bias		Outcome reported as mean change	The mean abdominal pain in the intervention groups was 0.54 lower (2.4 lower to 1.3 higher)
Abdominal pain frequency Scale from: 0 to 6, high is poor outcome.	120 (1 study) 3 months	⊕⊕⊕⊝ MODERATE1 due to risk of bias		The mean abdominal pain in the control groups was -0.5	The mean abdominal pain in the intervention groups was 0.2 lower (0.79 lower to 0.39 higher)
Constipation frequency Scale from: 0 to 6, high is poor outcome.	120 (1 study) 3 months	⊕⊕⊝⊝ LOW1,2 due to risk of bias, imprecision		The mean constipation in the control groups was -0.9	The mean constipation in the intervention groups was 0.5 higher (0.08 lower to 1.08 higher)
Diarrhoea frequency Scale from: 0 to 6, high is poor outcome.	120 (1 study) 3 months	⊕⊕⊕⊝ MODERATE1 due to risk of bias		The mean diarrhoea in the control groups was -0.5	The mean diarrhoea in the intervention groups was 0.1 higher (0.42 lower to 0.62 higher)
Per rectum bleeding frequency	120	$\oplus \oplus \ominus \ominus$		The mean per rectum	The mean per rectum bleeding

	No of			Anticipated absolute effects		
Outcomes	Participan ts (studies) Follow up	Quality of the evidence (GRADE)	Relativ e effect (95% CI)	Risk with Placebo	Risk difference with Probiotic (95% CI)	
Scale from: 0 to 6, high is poor outcome.	(1 study) 3 months	LOW1,2 due to risk of bias, imprecision		bleeding in the control groups was -0.4	in the intervention groups was 0.38 higher (0.1 lower to 0.86 higher)	
Abdominal pain (likelihood of daily frequency of symptom)	60 (1 study) 3 months	<ul> <li>⊕⊖⊖</li> <li>VERY LOW1,2</li> <li>due to risk of</li> <li>bias, imprecision</li> </ul>	RR 0.61 (0.25 to 1.49)	Results shown risk difference	between groups.	
Constipation (likelihood of daily frequency of symptom)	60 (1 study) 3 months	⊕⊕⊖⊖ LOW1,2 due to risk of bias, imprecision	RR 0.36 (0.13 to 1)	Results shown risk difference between groups.		
Diarrhoea (likelihood of daily frequency of symptom)	60 (1 study) 3 months	⊕⊕⊖⊖ LOW1,2 due to risk of bias, imprecision	RR 0.49 (0.21 to 1.14)	Results shown risk difference between groups.		
Per rectum bleeding (likelihood of daily frequency of symptom)	60 (1 study) 3 months	<ul> <li>⊕⊖⊖⊖</li> <li>VERY LOW1,2</li> <li>due to risk of</li> <li>bias, imprecision</li> </ul>	RR 0.3 (0.07 to 1.29)	Results shown risk difference between groups.		
Acute diverticulitis	105	$\oplus \oplus \oplus \ominus$	RR	Moderate		
	(1 study) 12 months	MODERATE2 due to imprecision	0.15 (0.02 to 1.22)	120 per 1000	102 fewer per 1000 (from 118 fewer to 26 more)	
Perforation	105	$\oplus \oplus \ominus \ominus$	Peto	Moderate		
	(1 study) 12 months	LOW2 due to imprecision	OR 0.12 (0 to 6.2)	20 per 1000	18 fewer per 1000 (from 20 fewer to 104 more)	

1 Downgraded by 1 increment if the majority of the evidence was at high risk of bias, and downgraded by 2 increments if the majority of the evidence was

	No of			Anticipated absolute effects	
	Participan		Relativ		
	ts	Quality of the	e effect		
	(studies)	evidence	(95%		Risk difference with
Outcomes	Follow up	(GRADE)	ĊI)	Risk with Placebo	Probiotic (95% Cl)

#### at very high risk of bias

2 Downgraded by 1 increment if the confidence interval crossed one MID or by 2 increments if the confidence interval crossed both MIDs

#### Table 16: Clinical evidence summary: Symbiotic (2 sachets) compared to Symbiotic (1 sachet) for diverticular disease

	No of			Anticipated absolute effects	
Outcomes	Participants (studies) Follow up	Quality of the evidence (GRADE)	Relative effect (95% CI)	Risk with Symbiotic (1 sachet)	Risk difference with Symbiotic (2 sachets) (95% CI)
Pain Scale from: 0 to 10, high is poor outcome.	28 (1 study) 6 months	⊕⊕⊝⊝ LOW1,2 due to risk of bias, imprecision		The mean pain in the control groups was 1.9	The mean pain in the intervention groups was 1.3 lower (2.52 to 0.08 lower)

1 Downgraded by 1 increment if the majority of the evidence was at high risk of bias, and downgraded by 2 increments if the majority of the evidence was at very high risk of bias

2 Downgraded by 1 increment if the confidence interval crossed one MID or by 2 increments if the confidence interval crossed both MIDs

#### Table 17: Clinical evidence summary: Laxatives compared to placebo for diverticular disease

	No of			Anticipated absolute effects	
Outcomes	Participants (studies) Follow up	Quality of the evidence (GRADE)	Relative effect (95% CI)	Risk with Placebo	Risk difference with Laxatives (95% CI)
Symptoms score Scale from: 0 to 50, high is poor outcome.	27 (1 study) 3 months	$\oplus \oplus \ominus \ominus$ LOW1,2 due to risk of bias, imprecision		The mean symptoms score in the control groups was 16.7	The mean symptoms score in the intervention groups was 3.7 lower (9.29 lower to 1.89 higher)

1 Downgraded by 1 increment if the majority of the evidence was at high risk of bias, and downgraded by 2 increments if the majority of the evidence was at very high risk of bias

2 Downgraded by 1 increment if the confidence interval crossed one MID or by 2 increments if the confidence interval crossed both MIDs

Table 18: Clinical evidence summary: Laxative compared to High fibre diet for divertie	cular disease
--	---------------

	No of			Anticipated absolute effects		
Outcomes	Participan ts (studies) Follow up	Quality of the evidence (GRADE)	Relativ e effect (95% CI)	Risk with High fibre diet	Risk difference with Laxative (95% CI)	
Abdominal pain (frequency) Scale unclear, high is poor outcome	39 (1 study) 12 weeks	⊕⊖⊖⊖ VERY LOW1,2 due to risk of bias, imprecision		The mean abdominal pain (frequency) in the control groups was -1.55 days	The mean abdominal pain (frequency) in the intervention groups was 1 lower (2.8 lower to 0.8 higher)	
Abdominal pain (severity) Scale unclear, high is poor outcome	39 (1 study) 12 weeks	⊕⊖⊖⊖ VERY LOW1,2 due to risk of bias, imprecision		The mean abdominal pain (severity) in the control groups was 4.26	The mean abdominal pain (severity) in the intervention groups was 0.8 lower (3.5 lower to 1.9 higher)	

1 Downgraded by 1 increment if the majority of the evidence was at high risk of bias, and downgraded by 2 increments if the majority of the evidence was at very high risk of bias 2 Downgraded by 1 increment if the confidence interval crossed one MID or by 2 increments if the confidence interval crossed both MIDs

See appendix F for full GRADE tables.

## 1 **1.5 Economic evidence**

#### 2 1.5.1 Included studies

No relevant health economic studies were identified.

#### 4 **1.5.2 Excluded studies**

5 No relevant health economic studies were identified.

6 See also the health economic study selection flow chart in appendix G.

#### 1.5.3 Unit costs

The unit costs below were presented to the committee, to aid consideration of cost effectiveness.

Table 19: UK costs of laxatives, antibiotics, analgesia, antispasmodics,

#### 10

7

8

9

3

11

Drug	Assumed daily dose [BNF] <sup>(a)</sup>	Cost per unit (£)	Cost per month (£) <sup>(b)</sup>	Source
Laxatives				
lsphagula husk 3.5g effervescent granules sachets	2 x 3.5g sachets [5-10g once daily]	£0.09	£5.52	NHS Drug Tariff
Methylcellulose 500mg	2 x 500mg tablets daily [3-6 x 500mg tablets twice daily]	£0.05	£2.89	NHS Drug Tariff
Sterculia 62% granules 7g sachets	2 x 7g sachets twice daily [1-2 sachets 1-2 times a day]	£0.11	£13.53	NHS Drug Tariff
Bisacodyl 5mg gastro- resistant tablets	2 x5mg tablets [5-10mg once daily increased if necessary up to 20mg once daily]	£0.21	£12.66	NHS Drug Tariff
Sodium picosulfate 5mg/5ml oral solution	2 x 5mg/ml solutions [5-10mg once daily]	£0.12	£7.20	NHS Drug Tariff
Senna 7.5mg tablets	2 x 7.5mg tablets [7.5-15mg daily (maximum dose 30 mg daily)]	£0.03	£1.67	NHS Drug Tariff
Lactulose 3.1g- 3.7g/5ml oral solution	6 x 3.1g-3.7g/5ml oral solution [Initially 15ml twice daily, adjusted according to response]	£0.02	£4.13	NHS Drug Tariff
Macrogol 3350 oral powder 8.5g sachets	2 sachets [2 sachets once daily usually for up to 2 weeks]	£0.14	£3.89 <sup>(c)</sup>	NHS Drug Tariff

© NICE 2019. All rights reserved. Subject to Notice of rights.

			Cost per	
Drug	Assumed daily dose [BNF] <sup>(a)</sup>	Cost per unit (£)	month (£) <sup>(b)</sup>	Source
Docusate sodium 100mg capsules (by mouth)	5 x 100mg capsules [Up to 500mg daily in divided doses, adjusted according to response]	£0.07	£10.60	NHS Drug Tariff
Glycerol (by rectum) 4g suppositories	1 x 4g suppository [4g, as required]	£0.10	£2.94	NHS Drug Tariff
Micralax (sodium citrate 90mg/ml) 5ml micro-enema	1 enema [1 enema per dose]	£0.41	£12.35	British National Formulary
Arachis oil 130ml enema	1 x 130ml enema [130ml, as required]	£47.50	£95 <sup>(d)</sup>	NHS Drug Tariff
Antibiotics				
Rifaximin 200mg tablets	2 x 200mg tablets - 4 x 200mg tablets [200mg every 8 hours for 3 days]	£1.68	£33.67 <sup>(e)</sup> - £67.33 <sup>(e)</sup>	NHS Drug Tariff
Analgesia				
Paracetamol 500mg (by mouth)	2 x 500mg tablets every 6 hours [0.5-1g every 4-6 hours (maximum 4g per day )]	£0.02	£3.87	NHS Drug Tariff
Ibuprofen 400mg tablets	1 x 400mg tablet 4 times a day [Initially 300-400mg 3-4 times a day; increased if necessary to up to 600mg 4 times a day; maintenance 200- 400mg 3 times a day, may be adequate]	£0.03	£3.25	NHS Drug Tariff
Dexibuprofen 400mg tablets	2 x 400mg tablets [600-900mg daily in up to 3 divided doses; increased if necessary up to 1.2g daily (maximum per dose 400mg)]	£0.16	£9.61	NHS Drug Tariff
Naproxen 250mg tablets	5 x 250mg tablets [Initially 500mg, then 250mg every 6-8 hours as required (maximum dose after the first day 1.25g daily)]	£0.03	£4.24	NHS Drug Tariff
Nefopam 30mg tablets	6 x 30mg tablets [Initially 60mg, 3 times a day, adjusted according to response; usual dose 30-90mg, 3 times a	£0.21	£38.90	NHS Drug Tariff

 $\ensuremath{\textcircled{\sc online \sc on$ 

			Cost per	
Drug	Assumed daily dose [BNF] <sup>(a)</sup>	Cost per unit (£)	month (£) <sup>(b)</sup>	Source
	day]			
Antispasmodics				
Atropine sulfate 600 microgram tablets	2 x 600µg tablets [600-1200µg daily]	£1.89	£115.05	NHS Drug Tariff
Dicycloverine hydrochloride 20mg tablets	3 x 20mg tablets [10-25mg, 3 times a day]	£2.34	£213.81	NHS Drug Tariff
Propantheline bromide 15mg tablets	3 x 15mg tablets [15mg, 3 times a day (maximum 120mg per day)]	£0.19	£16.91	NHS Drug Tariff
Alverine citrate 60mg capsules	6 x 60mg capsules [60-120mg 1-3 times a day]	£0.05	£8.31	NHS Drug Tariff
Mebeverine hydrochloride 135mg tablets	3 x 135mg tablets [135mg-150mg 3 times a day]	£0.04	£4.01	NHS Drug Tariff
Peppermint oil 0.2ml gastro resistant capsules	6 x 0.2ml capsules [1-2 capsules 3 times a day for up to 2-3 months if necessary]	£0.08	£15.31	NHS Drug Tariff
Aminosalicylates				
Mesalazine (Octasa®) tablets 800mg gastro- resistant tablets	1 x 800mg tablet <sup>(d)</sup> -2 x 800mg tablets daily [2.4-4.8g daily]	£0.45	£4.49 <sup>(e)</sup> - £27.31	NHS Drug Tariff
Probiotics and prebiotics				
VSL#3 Probiotic food supplement oral powder 4.4g sachets	1 x 4.4g sachet daily	£1.15	£34.86	BNF (NHS indicative price)
Sources: NHS Drug Tariff, February 2018; British National Formulary (a) Dosages for adults, British National Formulary (b) Depending on number of units taken				

(b) Depending on number of units taken

(c) Cost per 14 day course; not per month

(d) Cost per 2 days; not per month

(e) Cost when dose taken 10 days out of every month

#### Table 20: UK costs to people with diverticular disease for items not prescribed on the NHS

Drug	Assumed daily dose <sup>(a)</sup>	Cost per unit (£)	Cost per month (£) <sup>(b)</sup>	Source
Dietary Fibre				
Glucomannan 500mg capsules	4 x 500mg capsules- 8 x 500mg capsules	£0.12	£14.18- £28.37	Not available in BNF; Retail price from stockist <sup>(d)</sup>
GG Scandinavian Bran Crispbread (4.26g dietary fibre)	6 crispbreads (4.26g dietary fibre per crispbread)	£0.13	£24.20	Not available in BNF; Retail price from stockist <sup>(d)</sup>
Probiotics and prebiotics				
VSL#3 Probiotic food	1 x 4.4g sachet daily	£2.35	£71.47	Retail price from

Drug	Assumed daily dose <sup>(a)</sup>	Cost per unit (£)	Cost per month (£) <sup>(b)</sup>	Source
supplement oral powder 4.4g sachets (non-prescribed)				stockist <sup>(e)</sup>
Vivomixx (450 billion live bacteria per sachet) 4.4g sachets	1 x 4.4g sachet daily	£1.48	£45.02	Retail price from stockist <sup>(e)</sup>
Lactobacillus casei: Probio 10 (containing L. casei 5x10^7 viable cells, among 10 different species of micro-organisms)	1 capsule daily	£0.08	£2.53	Not available in BNF; Retail price from stockist <sup>(d)</sup>
Symprove™	1ml/kg	£0.03/ml	£75.14 <sup>(c)</sup>	Not available in BNF; Retail price from stockist <sup>(f)</sup>

Sources: Amazon.co.uk, Holland and Barrett, shop.symprove.com

(a) Dosages for adults

(b) Depending on number of units taken

(c) Cost exclusive of VAT for a weight of 75kg calculated from the average BMI (BMI 27.7) reported in Kvasnovsky 2017<sup>24</sup>

(d) Retail price obtained from Holland and Barrett

(e) Retail price obtained from Amazon.co.uk

(f) Retail price obtained from shop.symprove.com

## 1.6 Evidence statements

#### 1.6.1 Clinical evidence statements

#### High fibre diet

12345678

9

10

11

12

13 14

15

16

17

18

19 20

21

22

24

25

26

27

28

29

31

32

33

One small study (n=18) reported a clinically important benefit of a high fibre diet in terms of pain (very low quality evidence) and symptom control (low quality evidence) when compared to a control diet in people with diverticular disease. There was no benefit seen for the addition of antibiotics to a high fibre diet when compared to a high fibre diet alone in 2 studies (n=1275) in terms of progression of diverticular disease to diverticulitis (moderate quality evidence), side effects (nausea, headache and asthenia), rectal bleeding and symptom control (very low quality evidence). There was also no benefit found for the addition of symbiotic to a high fibre diet compared to a high fibre diet alone in 1 study in terms of abdominal pain lasting less than or greater than 24 hours (n=52, low quality evidence).

#### 23 Antibiotics

Two studies demonstrated no clinically important difference in antibiotic doses (rifaximin); 400 mg versus 200 mg, on symptom control at 3 months (n=82, very low quality data) or 12 months (n=121, very low quality data). However, a clinically important benefit of antibiotics was seen for this outcome when compared to aminosalicylate in 1 study (n=244, low quality evidence).

#### Aminosalicylates 30

Two studies found no clinically important difference in the effects of 400 mg aminosalicylate compared to 800 mg aminosalicylate on symptom control at 3 months (n=88, very low quality evidence) and 12 months (n=123, very low quality evidence).

1 2 3 4 5 6 7 8 9 10 11 12 13 14	Single studies comparing the addition of probiotics to aminosalicylate when compared to aminosalicylate alone (n=105, moderate to low quality evidence) or probiotic alone (n=109, low to high quality evidence) also demonstrated no clinically important difference in terms of disease progression to diverticulitis and perforation. Some benefit for aminosalicylate with probiotics was observed when compared to placebo on disease progression to diverticulitis but not perforation (single study, n=104, moderate to low quality evidence). One study found a clinically important benefit of aminosalicylate in terms of disease progression to acute diverticulitis when compared to placebo (n=101, low quality evidence), but not when compared to probiotics (n=106, low quality evidence). There was no clinically important difference seen in either comparison for perforation (low quality evidence).
15	Probiotic versus placebo
16 17 18 19 20 21 22 23	One small study demonstrated clinically important benefit of probiotics on the clinical outcomes; abdominal pain, constipation, diarrhoea and per rectum bleeding (n=60, low to very low quality). However this was not supported by another study which found no clinically important difference between probiotics and placebo on these outcomes (n=120, low to moderate quality of evidence). Another study found a clinically important benefit of probiotics on disease progression to acute diverticulitis (n=150, moderate quality evidence) but not on perforation (n=105, low quality evidence).
24	Symbiotic
25 26 27	Clinically important benefit was seen in a small single study for 2 sachets of symbiotic compared to 1 sachet in terms of pain (n=27, low quality evidence).
28	Laxative
29 30 31 32	There was no clinically important difference observed for laxatives when compared to placebo in terms of symptom control (n=27, low risk of bias), or when compared to a high fibre diet in terms of abdominal pain frequency and severity (n=39, very low quality evidence).
33 34 35	<b>1.6.2 Health economic evidence statements</b> No relevant economic evaluations were identified.

## 36 **1.7 Recommendations**

#### 37 **1.7.1 Management and advice**

- 38 D1. Do not offer antibiotics to people with diverticular disease
- D2. For advice on diet, fluid intake, weight loss and exercise, follow the recommendations on
   diverticulosis.
- 41 D3. Advise people that:

42

43

- the benefits of increasing dietary fibre may take several weeks to achieve
- a high-fibre diet should be maintained for life.

D4. Consider bulk-forming laxatives if:

1

2

3

4

- a high-fibre diet is unacceptable to the person or it is not tolerated or
- the person has persistent constipation or diarrhoea.
- 5 D5. Consider analgesia, for example paracetamol, as needed if the person has ongoing 6 abdominal pain.
- D6. Advise people to avoid nonsteroidal anti-inflammatory drugs and opioid analgesia if
   possible, because they may increase the risk of diverticular perforation.
- 9 D7. Consider an antispasmodic if the person has abdominal cramping.
- 10 D8. If the person has persistent symptoms or symptoms that do not respond to treatment, 11 consider alternative causes and investigate and manage appropriately.

#### 12 **1.7.2 Research recommendations**

- 13 RR1. What is the most clinically and cost-effective treatment for diverticular disease?
- 14 See also the rationale in appendix I.

## 15 **1.8 Rationale and impact**

#### 16 **1.8.1 Why the committee made the recommendations**

- Very limited evidence was identified on a high fibre diet, antibiotics, aminosalicylates,
  probiotics, symbiotics and laxatives and there was no evidence on non-steroidal antiinflammatory drugs (NSAIDs). The evidence that was available didn't help the committee to
  understand the impact of these interventions on the progression of disease or people's
  quality of life. The committee used formal consensus methods (see methods chapter R for
  more details) together with their expertise and knowledge to make recommendations on diet
  and lifestyle advice and how to manage pain and cramping.
- Bulk-forming laxatives are effective as they help to soften the stool and can also help to solidify loose stools in people with constipation. Paracetamol is indicated for pain and the committee highlighted the importance of avoiding NSAIDs and opioid analgesia because of the risk of diverticular perforation. Some people experience abdominal cramping and antispasmodics may help with this.
- In line with best practice in antimicrobial stewardship, the committee made a
   recommendation not to use antibiotics in the absence of acute diverticulitis.
- Having a greater understanding of how best to manage symptoms and prevent the disease
   developing into acute diverticular disease could have a positive impact on a person's health
   and wellbeing. It could also help avoid potential subsequent treatment costs. The committee
   therefore made a research recommendation in this area.
- These recommendations are about managing the symptoms of diverticular disease rather than preventing progression to acute diverticulitis. However, the development of acute diverticulitis was included as an outcome in this review and in the research recommendation that was developed as it was considered by the committee to be a critical factor for decisionmaking. The committee noted the importance of considering alternative causes and further investigations in people with persistent symptoms or who do not respond to treatment.

#### **1.8.2** Impact of the recommendations on practice

The recommendation reflects current practice.

## 3 **1.9 The committee's discussion of the evidence**

#### 4 **1.9.1** Interpreting the evidence

1

2

6

7

8

9

10 11

#### 5 **1.9.1.1** The outcomes that matter most

The committee identified quality of life, symptom control, and progression of disease into acute diverticulitis, hospitalisation, surgery or complications (infections, abscesses, perforation, stricture and fistula) as the critical outcomes. The following outcomes were identified as important for management of diverticulosis; mortality, and side effects of probiotics and laxatives: diarrhoea, bloating, abdominal pain, and analgesics: nausea and vomiting, constipation.

12 Mortality was only considered to be an important outcome as it is accepted that the outcome 13 would be unlikely to occur as a result of diverticular disease.

No evidence was identified for the interventions of any dietary advice, oral fluids, analgesia
 (paracetamol, non-steroidal anti-inflammatory drugs [NSAIDs], opiates, nefopam), or
 antispasmodics.

#### 17 **1.9.1.2** The quality of the evidence

The quality of evidence ranged from very low to high. The majority of the evidence was
graded at low or very low quality. This was mostly due to selection and performance bias,
resulting in a high risk of bias rating, and imprecision.

All evidence was obtained from randomised controlled trial studies. Observational studies
 were considered, although no studies were identified for comparisons not already addressed
 by RCTs.

#### 24 **1.9.1.3 Benefits and harms**

The committee acknowledged the potential for the use of dietary fibre in managing the symptoms associated with diverticular disease, but it expressed concern about insoluble fibre as a source of dietary fibre, as it is not recommended for some gastro-intestinal conditions for example IBS. The committee also felt that the evidence identified in the clinical review relating to insoluble fibre crispbreads was old and involved a small number of patients (n=18).

The committee discussed the evidence on the use of antibiotics. The results from 2 studies showed the addition of rifaxamin to a high-fibre diet might reduce the risk of developing acute diverticulitis, although the observed difference was not clinically significant. No observed difference was seen for the outcomes of side effects, rectal bleeding or global symptoms score. There was also no clinical difference seen between dosing regimens reported in 2 studies. The committee also raised concerns about antibiotic stewardship. A statement on antibiotics was included in the Delphi survey.

The committee noted the evidence supporting a potential positive effect of aminosalicylates in the prevention of progression to diverticulitis; however, there was a lack of evidence that treatment with aminosalicylate would reduce symptoms associated with diverticular disease. There was no clinical difference seen between dosing regimens reported in 2 studies. The committee also highlighted that renal failure is a rare but important side effect of treatment with aminosalicylate. The committee discussed the evidence on the use of probiotics and noted the potential benefits with prevention of progression of disease. The committee felt that the evidence to support the effect of probiotic use on symptom control was inconsistent and inconclusive. The committee also noted the range of different probiotics available to patients, highlighted by the varying probiotics utilised by the studies included in the review.

The committee agreed that there was no evidence of notable effect of laxatives on the management of symptoms of diverticular disease.

#### 8 **1.9.2 Cost effectiveness and resource use**

1

2

3

4 5

6

7

9 No relevant economic evaluations were identified which addressed the cost effectiveness of 10 treatments for people with diverticular disease. In the absence of relevant economic evaluations, the committee considered the unit cost of sources of dietary fibre. The 11 committee expressed concern about insoluble fibre as a source of dietary fibre, as it is not 12 recommended for some gastro-intestinal conditions such as IBS. In addition, the committee 13 felt that the evidence identified in the clinical review relating to insoluble fibre crispbreads 14 15 was old and involved a small number of patients (n=18). The committee considered the unit cost to the patient of insoluble fibre crispbreads (£24.20 per person per month) and 16 compared them with those of other sources of dietary fibre. Glucomannan capsules cost the 17 18 patient £14.18-£28.37 per person per month. The committee was concerned the clinical evidence did not differentiate between soluble and insoluble dietary fibre and felt that a 19 20 research recommendation was appropriate.

The committee discussed the clinical evidence for the effectiveness of the broad spectrum antibiotic rifaximin alongside the unit cost (£33.67-£67.33 per person per month, when doses of 400mg-800mg daily are taken in 10 day cycles), which was felt to be more expensive than other antibiotics. It was flagged that other antibiotics such as metronidazole, co-amoxiclav and ciprofloxacin may be cheaper and equally effective, but that no clinical or economic evidence exists. Concerns were also raised about antibiotic stewardship. The committee therefore felt that a research recommendation was appropriate.

28 The committee considered the unit costs and clinical evidence for mesalazine. In addition to 29 the cost of £6.54 per person per month when 800mg mesalazine is taken daily for 10 days per month, further downstream costs are likely to accrue which would likely impact the cost 30 effectiveness of mesalazine in the treatment of diverticular disease. The committee noted 31 32 that renal failure is a rare but important adverse event which would negatively impact quality 33 of life. Further, this adverse event necessitates renal screening after three months then 34 yearly for people taking mesalazine, which would result in additional costs. The committee noted that evidence in the clinical evidence found no difference between low and high doses 35 of mesalazine for symptom relief, and so it considered that the low dose would attenuate the 36 risk of renal failure. The committee felt that, due to the small study size, risks of renal failure 37 and the associated costs, a research recommendation was appropriate. 38

39 The committee discussed the lack of clinical and economic evidence attesting to the benefits 40 of a wide variety of probiotic products, noting that these products often pose a large expense to people with diverticular disease. In the absence of relevant economic evaluations, the 41 42 committee considered the unit cost of the only prescribable probiotic food supplement: VSL#3, which costs £34.86 per person per month. However, VSL#3 is licensed for use in 43 44 adults for the maintenance of remission of ileoanal pouchitis. VSL#3 is often recommended to people with diverticular disease, who bear the cost. The current retail price of VSL#3 is 45 46 £71.47 per person per month. Other probiotics considered were Vivomixx, which the 47 committee felt was comparable to VSL#3, while cheaper, at a current retail price of £45.02 per person per month. The committee highlighted that Symprove™ is widely purchased by 48 individuals. The current retail price of Symprove™ is £75.14 per person per month. 49

1 The committee discussed the unit costs of other classes of drugs including laxatives, 2 antispasmodics and analgesics.

In conclusion, the committee chose to recommend that further research be conducted on the
 effectiveness and cost effectiveness of treatments for diverticular disease, due to the lack of
 evidence of effectiveness in symptom relief, with positive findings only for the outcome of
 disease progression.

The clinical evidence was poor and inconclusive and there was no cost effectiveness
evidence. Therefore, recommendations were made by a Delphi panel and minor edits made
by the Committee. The panel recommended dietary advice and consideration of laxatives,
paracetamol and antispasmodics. The cost-effectiveness of these treatments is not known
for this population. However, the unit costs are relatively small, treatment can be stopped
when symptoms subside and the recommendations do not represent a move away from
current practice.

#### 14 **1.9.3** Other factors the committee took into account

15

16 17

18

19

20

In the experience of the committee members, insoluble fibre (for example wheat bran) may be discouraged for some other functional gastrointestinal conditions because it causes bloating. Antimicrobial stewardship considerations informed the committee's decision not to recommend antibiotics in addition to the evidence base. The committee were aware of the NICE guideline on Antimicrobial stewardship: systems and processes for effective antimicrobial medicine use (NG15).

The committee discussed people who do not have control over their diet, for example people in care homes and prisons, and highlighted that they should have access to high fibre diets.

23 The committee emphasised the importance of not prescribing antibiotics for people with diverticular disease due to lack of effectiveness and the importance of antimicrobial 24 25 stewardship. The committee acknowledged that current practice for the treatment of adults with diverticular disease is to recommend a high-fibre diet and improved lifestyle factors 26 27 including weight loss and exercise. Often bulk-forming laxatives are effective as they help to soften the stool and can also help solidify loose stools. The aim of these is to improve 28 29 general wellbeing and an understanding of gut health. The committee were aware of observational evidence which supports the recommendation of bulk-forming laxatives, 30 however they did not meet the inclusion criteria of this review protocol. Paracetamol is 31 32 indicated and used in current practice for the pain and is safe to do so. The committee 33 highlighted the importance of avoiding non-steroidal anti-inflammatories and opioid analgesia due to the risk of diverticular perforation. Some people experience abdominal cramping and 34 35 antispasmodics are indicated. The committee noted the importance of considering 36 alternative causes and further investigations in people with persistent symptoms or who do not respond to treatment. Due to the limited or absence of evidence for the some of the 37 38 interventions and critical outcomes listed in the review protocol, statements were included in 39 the Delphi survey.

40 The statement on antibiotics did not reach consensus in round one with respondents indicating they would be used if there was infection. In the second round consensus was 41 reached when a qualifying statement 'in the absence of acute diverticulitis' was added. The 42 43 statement to reduce red meat intake was removed because the majority of respondents disagreed or strongly disagreed with the statement and neither the survey respondents nor 44 the committee suggested any amendments. The statement to increase fibre intake was 45 46 modified to make it specific to people experiencing constipation. The statement to consider using prebiotics and probiotics for abdominal pain was removed because the majority of 47 respondents disagreed or strongly disagreed with the statement because there is no 48 evidence and neither the survey respondents nor the committee suggested any 49 amendments. The remaining statements reached consensus in the first round. 50

## References

1

2

3 4

5

6

7

8

9

10

11

19

20

21

22

23

24

25

26

27

28

29

30

31

32

33

34 35

36

37 38

- 1. Annibale B, Maconi G, Lahner E, Giorgi F, Cuomo R. Efficacy of Lactobacillus paracasei sub. paracasei F19 on abdominal symptoms in patients with symptomatic uncomplicated diverticular disease: a pilot study. Minerva Gastroenterologica e Dietologica. 2011; 57(1):13-22
- Barbara G, Cremon C, Barbaro MR, Bellacosa L, Stanghellini V. Treatment of diverticular disease with aminosalicylates: The evidence. Journal of Clinical Gastroenterology. 2016; 50(Suppl 1):S60-3
  - Brandimarte G, Tursi A. Rifaximin plus mesalazine followed by mesalazine alone is highly effective in obtaining remission of symptomatic uncomplicated diverticular disease. Medical Science Monitor. 2004; 10(5):PI70-3
- 124.Brodribb AJ. Treatment of symptomatic diverticular disease with a high-fibre diet.13Lancet. 1977; 1(8013):664-666
- 145.Brodribb AJ, Humphreys DM. Diverticular disease: threee studies. Part II Treatment15with bran. BMJ. 1976; 1(6007):425-8
- 166.Campbell K, Steele RJ. Non-steroidal anti-inflammatory drugs and complicated17diverticular disease: a case-control study. British Journal of Surgery. 1991; 78(2):190-181
  - 7. Carabotti M, Annibale B, Severi C, Lahner E. Role of fiber in symptomatic uncomplicated diverticular disease: A systematic review. Nutrients. 2017; 9(2):161
  - 8. Carter F, Thabane M, Alsayb M, Marshall JK. 5-ASA for management of symptomatic uncomplicated diverticular disease (SUDD). Cochrane Database of Systematic Reviews 2012, Issue 9. Art. No.: CD010101. DOI: 10.1002/14651858.CD010101.
  - 9. Cianci R, Frosali S, Pagliari D, Cesaro P, Petruzziello L, Casciano F et al. Uncomplicated diverticular disease: innate and adaptive immunity in human gut mucosa before and after rifaximin. Journal of immunology research. 2014; 2014:696812
    - 10. Colecchia A, Vestito A, Pasqui F, Mazzella G, Roda E, Pistoia F et al. Efficacy of long term cyclic administration of the poorly absorbed antibiotic Rifaximin in symptomatic, uncomplicated colonic diverticular disease. World Journal of Gastroenterology. 2007; 13(2):264-269
  - Comparato G, Fanigliulo L, Cavallaro LG, Aragona G, Cavestro GM, Iori V et al. Prevention of complications and symptomatic recurrences in diverticular disease with mesalazine: a 12-month follow-up. Digestive Diseases and Sciences. 2007; 52(11):2934-2941
  - 12. Cuomo R, Cargiolli M, Andreozzi P, Zito FP, Sarnelli G. Rationale and evidences for treatment of symptomatic uncomplicated diverticular disease. Minerva Gastroenterologica e Dietologica. 2017; 63(2):130-142
- 39
  40
  40
  41
  41
  43
  44
  44
  45
  46
  47
  47
  47
  48
  49
  49
  49
  49
  40
  40
  40
  41
  41
  41
  41
  41
  41
  41
  41
  41
  41
  41
  41
  41
  41
  41
  41
  41
  41
  41
  41
  41
  41
  41
  41
  41
  41
  41
  41
  41
  41
  41
  41
  41
  41
  41
  41
  41
  41
  41
  41
  41
  41
  41
  41
  41
  41
  41
  41
  41
  41
  41
  41
  41
  41
  41
  41
  41
  41
  41
  41
  41
  41
  41
  41
  41
  41
  41
  41
  41
  41
  41
  41
  41
  41
  41
  41
  41
  41
  41
  41
  41
  41
  41
  41
  41
  41
  41
  41
  41
  41
  41
  41
  41
  41
  41
  41
  41
  41
  41
  41
  41
  41
  41
  41
  41
  41
  41
  41
  41
  41
  41
  41
  41
  41
  41
  41
  41
  41
  41
  41
  41
  41
  41
  41
  41
  41
  41
  41
  41
  41
  41
  41
  41
  41
  41
  41
  41
  41
  41
  41
  41
  41
  41
  41
  41
  41
  41
  41
  41
  <
- 4214.Eastwood MA, Smith AN, Brydon WG, Pritchard J. Comparison of bran, ispaghula,43and lactulose on colon function in diverticular disease. Gut. 1978; 19(12):1144-1147

1 15. Freckelton J, Evans JA, Croagh D, Moore GT. Metformin use in diabetics with 2 diverticular disease is associated with reduced incidence of diverticulitis. Scandinavian Journal of Gastroenterology. 2017; 52(9):969-72 3 Fric P, Zavoral M. The effect of non-pathogenic Escherichia coli in symptomatic 4 16. uncomplicated diverticular disease of the colon. European Journal of 5 Gastroenterology and Hepatology. 2003; 15(3):313-5 6 Gatta L, Mario F, Curlo M, Vaira D, Pilotto A, Lucarini P et al. Long-term treatment 7 17. 8 with mesalazine in patients with symptomatic uncomplicated diverticular disease. Internal and Emergency Medicine. 2012; 7(2):133-137 9 10 18. Gatta L, Vakil N, Vaira D, Pilotto A, Curlo M, Comparato G et al. Efficacy of 5-ASA in the treatment of colonic diverticular disease. Journal of Clinical Gastroenterology. 11 12 2010; 44(2):113-9 Heaton KW. Is bran useful in diverticular disease? BMJ. 1981; 283(6305):1523-4 13 19. 14 20. Hodgson WJ. The placebo effect. Is it important in diverticular disease? American 15 Journal of Gastroenterology. 1977; 67(2):157-162 16 21. Hyland JM, Taylor I. Does a high fibre diet prevent the complications of diverticular 17 disease? British Journal of Surgery. 1980; 67(2):77-9 Kruis W, Germer CT, Leifeld L. Diverticular disease: guidelines of the German 18 22. 19 Society for Gastroenterology, Digestive And Metabolic Diseases and The German Societyf or General and Visceral Surgery. Digestion. 2014; 90(3):190-207 20 21 23. Kruis W, Meier E, Schumacher M, Mickisch O, Greinwald R, Mueller R. Randomised 22 clinical trial: mesalazine (Salofalk granules) for uncomplicated diverticular disease of 23 the colon--a placebo-controlled study. Alimentary Pharmacology and Therapeutics. 2013; 37(7):680-690 24 25 24. Kvasnovsky CL, Bjarnason I, Donaldson AN, Sherwood RA, Papagrigoriadis S. A 26 randomized double-blind placebo-controlled trial of a multi-strain probiotic in treatment of symptomatic uncomplicated diverticular disease. 27 Inflammopharmacology. 2017; 25(5):499-509 28 25. 29 Lahner E, Bellisario C, Hassan C, Zullo A, Esposito G, Annibale B. Probiotics in the treatment of diverticular disease. A systematic review. Journal of Gastrointestinal and 30 Liver Diseases. 2016; 25(1):79-86 31 32 26. Lahner E, Esposito G, Zullo A, Hassan C, Cannaviello C, Paolo MC et al. High-fibre 33 diet and Lactobacillus paracasei B21060 in symptomatic uncomplicated diverticular 34 disease. World Journal of Gastroenterology. 2012; 18(41):5918-5924 27. Lamiki P, Tsuchiya J, Pathak S, Okura R, Solimene U, Jain S et al. Probiotics in 35 36 diverticular disease of the colon: an open label study. Journal of Gastrointestinal and Liver Diseases. 2010; 19(1):31-6 37 28. Latella G, Pimpo MT, Sottili S, Zippi M, Viscido A, Chiaramonte M et al. Rifaximin 38 39 improves symptoms of acquired uncomplicated diverticular disease of the colon. 40 International Journal of Colorectal Disease. 2003; 18(1):55-62 41 29. Leahy AL, Ellis RM, Quill DS, Peel AL. High fibre diet in symptomatic diverticular disease of the colon. Annals of the Royal College of Surgeons of England. 1985; 42 43 67(3):173-4

1

2

3

4

5

6

7 8

9

10

11

12

13 14

15

16

17 18

19

20

21 22

23

24

25

26

27

28

29

30

31 32

33

34 35

36

37

38 39

40

41

42

- 30. Maconi G. Diagnosis of symptomatic uncomplicated diverticular disease and the role of Rifaximin in management. Acta Bio-Medica de I Ateneo Parmense. 2017; 88(1):25-32
  - 31. Makola D. Diverticular disease: Evidence for dietary intervention? Practical Gastroenterology. 2007; 31(2):38-46
- 32. Mario F, Aragona G, Leandro G, Comparato G, Fanigliulo L, Cavallaro LG et al. Efficacy of mesalazine in the treatment of symptomatic diverticular disease. Digestive Diseases and Sciences. 2005; 50(3):581-586
- 33. Moniuszko A, Rydzewska G. The effect of cyclic rifaximin therapy on symptoms of diverticular disease from the perspective of the gastroenterology outpatient clinic: a "real-life" study. Przeglad Gastroenterologiczny. 2017; 12(2):145-151
  - 34. National Institute for Health and Care Excellence. Developing NICE guidelines: the manual. London. National Institute for Health and Care Excellence, 2014. Available from:
    - http://www.nice.org.uk/article/PMG20/chapter/1%20Introduction%20and%20overview
- Ornstein MH, Littlewood ER, Baird IM, Fowler J, North WR, Cox AG. Are fibre supplements really necessary in diverticular disease of the colon? A controlled clinical trial. BMJ. 1981; 282(6273):1353-1356
  - Papi C, Ciaco A, Koch M, Capurso L. Efficacy of rifaximin on symptoms of uncomplicated diverticular disease of the colon. A pilot multicentre open trial. Diverticular Disease Study Group. Italian Journal of Gastroenterology. 1992; 24(8):452-456
  - 37. Papi C, Ciaco A, Koch M, Capurso L. Efficacy of rifaximin in the treatment of symptomatic diverticular disease of the colon. A multicentre double-blind placebo-controlled trial. Alimentary Pharmacology and Therapeutics. 1995; 9(1):33-9
  - 38. Picchio M, Elisei W, Brandimarte G, Mario F, Malfertheiner P, Scarpignato C et al. Mesalazine for the treatment of symptomatic uncomplicated diverticular disease of the colon and for primary prevention of diverticulitis: a systematic review of randomized clinical trials. Journal of Clinical Gastroenterology. 2016; 50:S64-S69
    - 39. Pistoia MA, Lombardi L, Rossi M, Vittorini C, Cavaliere GF, Pistoia F. Does rifaximin prevent complications of diverticular disease? A retrospective study. European Review for Medical and Pharmacological Sciences. 2004; 8(6):283-7
    - 40. Rocco A, Compare D, Caruso F, Nardone G. Treatment options for uncomplicated diverticular disease of the colon. Journal of Clinical Gastroenterology. 2009; 43(9):803-8
- 41. Schug-Pass C, Geers P, Hügel O, Lippert H, Köckerling F. Prospective randomized trial comparing short-term antibiotic therapy versus standard therapy for acute uncomplicated sigmoid diverticulitis. International Journal of Colorectal Disease. 2010; 25(6):751-759
- 42. Smith AN, Drummond E, Eastwood MA. The effect of coarse and fine Canadian Red Spring Wheat and French Soft Wheat bran on colonic motility in patients with diverticular disease. American Journal of Clinical Nutrition. 1981; 34(11):2460-2463
- 4343.Smits BJ, Whitehead AM, Prescott P. Lactulose in the treatment of symptomatic44diverticular disease: a comparative study with high-fibre diet. British Journal of45Clinical Practice. 1990; 44(8):314-318

1 44. Sopena F, Lanas A. Management of colonic diverticular disease with poorly absorbed 2 antibiotics and other therapies. Therapeutic Advances in Gastroenterology. 2011; 4(6):365-374 3 Stallinger S, Eller N, Högenauer C. Non-interventional study evaluating efficacy and 4 45. tolerability of rifaximin for treatment of uncomplicated diverticular disease. Wiener 5 Klinische Wochenschrift. 2014; 126(1-2):9-14 6 7 Strate LL, Liu YL, Aldoori WH, Giovannucci EL. Physical activity decreases 46. 8 diverticular complications. American Journal of Gastroenterology. 2009; 104(5):1221-9 30 10 47. Suchowiecky M, Clarke DD, Bhasker M, Perry RJ, Snape WJ, Jr. Effect of secoverine on colonic myoelectric activity in diverticular disease of the colon. Digestive Diseases 11 12 and Sciences. 1987; 32(8):833-40 13 48. Talbot JM. Role of dietary fiber in diverticular disease and colon cancer. Federation 14 Proceedings. 1981; 40(9):2337-2342 15 49. Tarleton S, DiBaise JK. Low-residue diet in diverticular disease: putting an end to a myth. Nutrition in Clinical Practice. 2011; 26(2):137-42 16 17 50. Tarpila S, Miettinen TA, Metsäranta L. Effects of bran on serum cholesterol, faecal mass, fat, bile acids and neutral sterols, and biliary lipids in patients with diverticular 18 disease of the colon. Gut. 1978; 19(2):137-145 19 20 51. Taylor I, Duthie HL. Bran tablets and diverticular disease. BMJ. 1976; 1(6016):988-21 990 22 52. Trespi E, Colla C, Panizza P, Polino MG, Venturini A, Bottani G et al. Therapeutic 23 and prophylactic role of mesalazine (5-ASA) in symptomatic diverticular disease of the large intestine. 4 Year follow-up results. Minerva Gastroenterologica e 24 25 Dietologica. 1999; 45(4):245-252 Trespi E, Panizza P, Colla C, Bottani G, De VP, Matti C. Efficacy of low dose 26 53. mesalazine (5-ASA) in the treatment of acute inflammation and prevention of 27 complications in patients with symptomatic diverticular disease. Preliminary results. . 28 29 Minerva Gastroenterologica e Dietologica. 1997; 43(3):157-162 Tursi A. Mesalazine in treating diverticular disease of the colon. Expert Review of 30 54. 31 Gastroenterology & Hepatology. 2013; 7(5):409-12 32 Tursi A, Brandimarte G, Elisei W, Giorgetti GM, Inchingolo CD, Aiello F. Effect of 55. 33 mesalazine on epithelial cell proliferation in colonic diverticular disease. Digestive and 34 Liver Disease. 2008; 40(9):737-42 Tursi A, Brandimarte G, Elisei W, Picchio M, Forti G, Pianese G et al. Randomised 35 56. 36 clinical trial: mesalazine and/or probiotics in maintaining remission of symptomatic uncomplicated diverticular disease -- a double-blind, randomised, placebo-controlled 37 study. Alimentary Pharmacology and Therapeutics. 2013; 38(7):741-751 38 39 57. Tursi A, Brandimarte G, Giorgetti GM, Elisei W. Continuous versus cyclic mesalazine 40 therapy for patients affected by recurrent symptomatic uncomplicated diverticular 41 disease of the colon. Digestive Diseases and Sciences. 2007; 52(3):671-674 58. Tursi A, Brandimarte G, Giorgetti GM, Elisei W. Mesalazine and/or Lactobacillus 42 43 casei in maintaining long-term remission of symptomatic uncomplicated diverticular disease of the colon. Hepato-Gastroenterology. 2008; 55(84):916-920 44

1 2 3 4	59.	Tursi A, Di Mario F, Brandimarte G, Elisei W, Picchio M, Loperfido S et al. Intermittent versus every-day mesalazine therapy in preventing complications of diverticular disease: a long-term follow-up study. European Review for Medical and Pharmacological Sciences. 2013; 17(23):3244-8
5 6 7	60.	Tursi A, Picchio M. Mesalazine in preventing acute diverticulitis occurrence: a meta- analysis of randomized controlled trials. Journal of Gastrointestinal and Liver Diseases. 2016; 25(3):409-11
8 9 10	61.	Unlu C, Daniels L, Vrouenraets BC, Boermeester MA. A systematic review of high- fibre dietary therapy in diverticular disease. International Journal of Colorectal Disease. 2012; 27(4):419-27
11 12 13	62.	Zullo A, Hassan C, Maconi G, Manes G, Tammaro G, De Francesco V et al. Cyclic antibiotic therapy for diverticular disease: a critical reappraisal. Journal of Gastrointestinal and Liver Diseases. 2010; 19(3):295-302
14		
15		

# Appendices

1

2

3

# Appendix A: Review protocols

Field	Content
Review question	What is the most clinically and cost-effective treatment for diverticular disease?
Type of review question	Intervention review
	A review of health economic evidence related to the same review question was conducted in parallel with this review. For details see the health economic review protocol for this NICE guideline.
Objective of the review	To find the most effective treatment for diverticular disease
Eligibility criteria – population / disease / condition / issue / domain	Adults 18 years and over with diverticular disease
Eligibility criteria – intervention(s) / exposure(s) / prognostic factor(s)	<ul> <li>High fibre diet (soluble and insoluble fibre)</li> <li>Low fibre diet</li> <li>Any dietary advice</li> <li>Laxatives</li> <li>Oral fluids</li> <li>Antibiotics</li> <li>Analgesia (paracetamol, non-steroidal anti-inflammatory drugs [NSAIDs], opiates, nefopam)</li> <li>Antispasmodics</li> <li>Aminosalicylates</li> <li>Probiotics and prebiotics</li> </ul>
Eligibility criteria – comparator(s) / control or reference (gold) standard	<ul> <li>Each other</li> <li>No treatment</li> <li>Placebo</li> <li>Dosing studies</li> </ul>
Outcomes and prioritisation	Critical outcomes: • Progression of disease • Acute diverticulitis • Hospitalisation • Need for surgery • Complications (infections, abscesses, perforation) • Symptom control (pain relief, bowel habit) • Quality of life Important outcomes: • Mortality
	<ul> <li>Side effects of:         <ul> <li>Antibiotics: nausea and vomiting, diarrhoea, infections related to antibiotics</li> <li>Analgesics: nausea and vomiting, constipation</li> </ul> </li> </ul>
Eligibility criteria – study design	Randomised controlled trials (RCTs), systematic reviews of RCTs. If no RCT evidence is available, search for observational studies

© NICE 2019. All rights reserved. Subject to Notice of rights.

	Confounders: age, gender
Other inclusion	Exclusions:
exclusion criteria	Children and young people aged 17 years and younger
	Primary prevention
Proposed sensitivity /	Subgroups:
subgroup analysis, or meta-regression	<ul> <li>people of Asian family origin as they are known to develop right-sided diverticula</li> </ul>
	<ul> <li>transplant patients/ immunocompromised</li> </ul>
	<ul> <li>Age (&lt;50 years and &gt;50 years)</li> </ul>
Selection process – duplicate screening / selection / analysis	Studies are sifted by title and abstract. Potentially significant publications obtained in full text are then assessed against the inclusion criteria specified in this protocol.
Data management (software)	<ul> <li>Pairwise meta-analyses performed using Cochrane Review Manager (RevMan5).</li> </ul>
	GRADEpro used to assess the quality of evidence for each outcome
	<ul> <li>Bibliographies, citations and study sifting managed using EndNote</li> <li>Data extractions performed using EviBase, a platform designed and maintained by the National Guideline Centre (NGC)</li> </ul>
Information sources – databases and dates	Medline, Embase, The Cochrane Library
Identify if an update	Not applicable
Author contacts	https://www.nice.org.uk/guidance/conditions-and-diseases/digestive-tract-
	conditions/diverticular-disease
Highlight if amendment to previous protocol	For details please see section 4.5 of Developing NICE guidelines: the manual.
Search strategy – for one database	For details please see appendix B
Data collection process – forms / duplicate	A standardised evidence table format will be used, and published as appendix D of the evidence report.
Data items – define all variables to be collected	For details please see evidence tables in Appendix D (clinical evidence tables) or G (health economic evidence tables).
Methods for assessing bias at outcome / study level	Standard study checklists were used to critically appraise individual studies. For details please see section 6.2 of Developing NICE guidelines: the manual
	The risk of bias across all available evidence was evaluated for each outcome using an adaptation of the 'Grading of Recommendations Assessment, Development and Evaluation (GRADE) toolbox' developed by the international GRADE working group http://www.gradeworkinggroup.org/
Criteria for quantitative synthesis	For details please see section 6.4 of Developing NICE guidelines: the manual.
Methods for quantitative analysis – combining studies and exploring (in)consistency	For details please see the separate Methods report (Chapter R) for this guideline.
Meta-bias assessment – publication bias, selective reporting bias	For details please see section 6.2 of Developing NICE guidelines: the manual.
Confidence in cumulative evidence	For details please see sections 6.4 and 9.1 of Developing NICE guidelines: the manual.

Rationale / context – what is known	For details please see the introduction to the evidence review.
Describe contributions of authors and guarantor	A multidisciplinary committee developed the evidence review. The committee was convened by the National Guideline Centre (NGC) and chaired by James Dalrymple in line with section 3 of Developing NICE guidelines: the manual. Staff from NGC undertook systematic literature searches, appraised the evidence, conducted meta-analysis and cost-effectiveness analysis where appropriate, and drafted the evidence review in collaboration with the committee. For details please see Developing NICE guidelines: the manual.
Sources of funding / support	NGC is funded by NICE and hosted by the Royal College of Physicians.
Name of sponsor	NGC is funded by NICE and hosted by the Royal College of Physicians.
Roles of sponsor	NICE funds NGC to develop guidelines for those working in the NHS, public health and social care in England.
PROSPERO registration number	Not registered

Tal	ble 22: He	alth economic review protocol
_	-	

Review question	All questions – health economic evidence
Objectives	To identify health economic studies relevant to any of the review questions.
Search criteria	<ul> <li>Populations, interventions and comparators must be as specified in the clinical review protocol above.</li> </ul>
	<ul> <li>Studies must be of a relevant health economic study design (cost-utility analysis, cost-effectiveness analysis, cost-benefit analysis, cost-consequences analysis, comparative cost analysis).</li> </ul>
	<ul> <li>Studies must not be a letter, editorial or commentary, or a review of health economic evaluations. (Recent reviews will be ordered although not reviewed. The bibliographies will be checked for relevant studies, which will then be ordered.)</li> <li>Unpublished reports will not be considered unless submitted as part of a call for evidence.</li> </ul>
	Studies must be in English.
Search strategy	A health economic study search will be undertaken using population-specific terms and a health economic study filter – see appendix B below.
Review strategy	Studies not meeting any of the search criteria above will be excluded. Studies published before 2002, abstract-only studies and studies from non-OECD countries or the USA will also be excluded.
	Each remaining study will be assessed for applicability and methodological limitations using the NICE economic evaluation checklist which can be found in appendix H of Developing NICE guidelines: the manual (2014). <sup>34</sup>
	Inclusion and exclusion criteria
	• If a study is rated as both 'Directly applicable' and with 'Minor limitations' then it will be included in the guideline. A health economic evidence table will be completed and it will be included in the health economic evidence profile.
	• If a study is rated as either 'Not applicable' or with 'Very serious limitations' then it will usually be excluded from the guideline. If it is excluded then a health economic evidence table will not be completed and it will not be included in the health economic evidence profile.
	<ul> <li>If a study is rated as 'Partially applicable', with 'Potentially serious limitations' or both then there is discretion over whether it should be included.</li> </ul>

#### Where there is discretion

	where there is discretion
	The health economist will make a decision based on the relative applicability and quality of the available evidence for that question, in discussion with the guideline committee if required. The ultimate aim is to include health economic studies that are helpful for decision-making in the context of the guideline and the current NHS setting. If several studies are considered of sufficiently high applicability and methodological quality that they could all be included, then the health economist, in discussion with the committee if required, may decide to include only the most applicable studies and to selectively exclude the remaining studies. All studies excluded on the basis of applicability or methodological limitations will be listed with explanation in the excluded health economic studies appendix below.
	The health economist will be guided by the following hierarchies. <i>Setting:</i>
	UK NHS (most applicable).
	• OECD countries with predominantly public health insurance systems (for example, France, Germany, Sweden).
	• OECD countries with predominantly private health insurance systems (for example, Switzerland).
	<ul> <li>Studies set in non-OECD countries or in the USA will be excluded before being assessed for applicability and methodological limitations.</li> <li>Health economic study type:</li> </ul>
	Cost–utility analysis (most applicable).
	<ul> <li>Other type of full economic evaluation (cost–benefit analysis, cost-effectiveness analysis, cost–consequences analysis).</li> </ul>
	Comparative cost analysis.
	<ul> <li>Non-comparative cost analyses including cost-of-illness studies will be excluded before being assessed for applicability and methodological limitations.</li> <li>Year of analysis:</li> </ul>
	The more recent the study, the more applicable it will be.
	• Studies published in 2002 or later but that depend on unit costs and resource data entirely or predominantly from before 2002 will be rated as 'Not applicable'.
	<ul> <li>Studies published before 2002 will be excluded before being assessed for applicability and methodological limitations.</li> </ul>
	Quality and relevance of effectiveness data used in the health economic analysis:

• The more closely the clinical effectiveness data used in the health economic analysis match with the outcomes of the studies included in the clinical review the more useful the analysis will be for decision-making in the guideline.

# Appendix B: Literature search strategies

The literature searches for this review are detailed below and complied with the methodology outlined in Developing NICE guidelines: the manual 2014, updated 2017.

# 4 B.1 Clinical search literature search strategy

1

2

3

5

6

7

8

9

Searches were constructed using a PICO framework where population (P) terms were combined with Intervention (I) and in some cases Comparison (C) terms. Outcomes (O) are rarely used in search strategies for interventions as these concepts may not be well described in title, abstract or indexes and therefore difficult to retrieve. Search filters were applied to the search where appropriate.

## Table 23: Database date parameters and filters used

Database	Dates searched	Search filter used
Medline (OVID)	1946 – 13 November 2018	Exclusions Randomised controlled trials Systematic review studies Observational studies
Embase (OVID)	1974 – 13 November 2018	Exclusions Randomised controlled trials Systematic review studies Observational studies
The Cochrane Library (Wiley)	Cochrane Reviews to 2018 Issue 11 of 12 CENTRAL to 2018 Issue 11 of 12 DARE, and NHSEED to 2015 Issue 2 of 4 HTA to 2016 Issue 2 of 4	None

1

#### Table 24: Medline (Ovid) search terms

4	
1.	diverticul*.mp.
2.	limit 1 to English language
3.	letter/
4.	editorial/
5.	news/
6.	exp historical article/
7.	Anecdotes as Topic/
8.	comment/
9.	case report/
10.	(letter or comment*).ti.
11.	or/3-10
12.	randomized controlled trial/ or random*.ti,ab.
13.	11 not 12
14.	animals/ not humans/
15.	exp Animals, Laboratory/
16.	exp Animal Experimentation/
17.	exp Models, Animal/
18.	exp Rodentia/
19.	(rat or rats or mouse or mice).ti.
20.	or/13-19
21.	2 not 20
22.	randomized controlled trial.pt.
23.	controlled clinical trial.pt.
24.	randomi#ed.ti,ab.
25.	placebo.ab.
26.	randomly.ti,ab.
27.	Clinical Trials as topic.sh.
28.	trial.ti.

29.	or/22-28
30.	Meta-Analysis/
31.	exp Meta-Analysis as Topic/
32.	(meta analy* or metanaly* or metaanaly* or meta regression).ti,ab.
33.	((systematic* or evidence*) adj3 (review* or overview*)).ti,ab.
34.	(reference list* or bibliograph* or hand search* or manual search* or relevant journals).ab.
35.	(search strategy or search criteria or systematic search or study selection or data extraction).ab.
36.	(search* adj4 literature).ab.
37.	(medline or pubmed or cochrane or embase or psychit or psyclit or psychinfo or psycinfo or cinahl or science citation index or bids or cancerlit).ab.
38.	cochrane.jw.
39.	((multiple treatment* or indirect or mixed) adj2 comparison*).ti,ab.
40.	or/50-59
41.	Epidemiologic studies/
42.	Observational study/
43.	exp Cohort studies/
44.	(cohort adj (study or studies or analys* or data)).ti,ab.
45.	((follow up or observational or uncontrolled or non randomi#ed or epidemiologic*) adj (study or studies or data)).ti,ab.
46.	((longitudinal or retrospective or prospective or cross sectional) and (study or studies or review or analys* or cohort* or data)).ti,ab.
47.	Controlled Before-After Studies/
48.	Historically Controlled Study/
49.	Interrupted Time Series Analysis/
50.	(before adj2 after adj2 (study or studies or data)).ti,ab.
51.	or/30-39
52.	exp case control study/
53.	case control*.ti,ab.
54.	or/41-42
55.	40 or 43
56.	Cross-sectional studies/
57.	(cross sectional and (study or studies or review or analys* or cohort* or data)).ti,ab.
58.	or/45-46
59.	40 or 47
60.	40 or 43 or 47
61.	21 and (29 or 40 or 60)

## Table 25: Embase (Ovid) search terms

1

1.	diverticul*.mp.
2.	limit 1 to English language
3.	letter.pt. or letter/
4.	note.pt.
5.	editorial.pt.
6.	case report/ or case study/
7.	(letter or comment*).ti.
8.	or/3-7

10.         8 not 9           11.         animal/ not human/           12.         nonhuman/           13.         exp Animal Experiment/           14.         exp Experimental Animal/           15.         animal model/           16.         exp Rodent/           17.         (rat or rats or mouse or mice).ti.           18.         or/10-17           19.         2 not 18           20.         random*ti.ab.           21.         factorial*.ti.ab.           22.         (crossover* or cross over*).ti.ab.           23.         ((doubl* or singl*) adj blind*).ti.ab.           24.         (assign* or allocat* or volunteer* or placebo*).ti.ab.           25.         crossover procedure/           26.         single blind procedure/           27.         randomized controlled trial/           28.         double blind procedure/           29.         or/20-28           30.         systematic review/           31.         meta-analysis/           32.         (meta analy* or metanaly* or metaanaly* or meta search* or suby selection or data extraction).ab.           33.         (systematic review).ab.           34.         (reference list' or bibliograph* or hand searc	0	randomized controlled trial/ or random*.ti,ab.
11.         animal/ not human/           12.         nonhuman/           13.         exp Animal Experiment/           14.         exp Experimental Animal/           15.         animal model/           16.         exp Rodent/           17.         (rat or rats or mouse or mice).ti.           18.         or/10-17           19.         2 not 18           20.         random*.ti.ab.           21.         factorial*.ti.ab.           22.         (crossover* or cross over*).ti.ab.           23.         ((doub* or sing!*) adj blind*).ti.ab.           24.         (assign* or allocat* or volunteer* or placebo*).ti.ab.           25.         crossover procedure/           26.         single blind procedure/           27.         randomized controlled trial/           28.         double blind procedure/           29.         or/20-28           30.         systematic review/           31.         meta-analysis/           32.         (meta analy* or metanaly* or metanaly* or orevriew*)).ti.ab.           33.         ((systematic* or evidence*) adj3 (review* or overview*)).ti.ab.           34.         (reference list* or bibliograph* or hand search* or manual search* or relevant journals.ab.	9.	
12.         nonhuman/           13.         exp Animal Experiment/           14.         exp Experimental Animal/           15.         animal model/           15.         animal model/           16.         exp Rodent/           17.         (rat or rats or mouse or mice).ti.           18.         or/10-17           19.         2 not 18           20.         random'.ti,ab.           21.         factorial*.ti,ab.           22.         (crossover* or cross over*).ti,ab.           23.         ((doub' or singl*) adj blind*).ti,ab.           24.         (assign* or allocat* or volunteer* or placebo*).ti,ab.           25.         crossover procedure/           26.         single blind procedure/           27.         randomized controlled trial/           28.         double blind procedure/           29.         or/20-28           30.         systematic review/           31.         meta-analysis/           32.         (meta-analysis/           33.         ((reference list* or bibliograph* or metanaly* or metanaly* or releasesion).ti,ab.           34.         (reference list* or cochrane or embase or psychili or psychinfo or psychinfo or psychinfo or cochrane or embase or psychili or psychinfo or		
13.         exp Animal Experiment/           14.         exp Experimental Animal/           15.         animal model/           16.         exp Rodent/           17.         (rat or rats or mouse or mice).ti.           18.         or/10-17           19.         2 not 18           20.         random*ti,ab.           21.         factorial*.ti,ab.           22.         (crossover' or cross over').ti,ab.           23.         ((doubl* or singl*) adj blind*).ti,ab.           24.         (assign* or allocat* or volunteer* or placebo*).ti,ab.           25.         crossover procedure/           26.         single blind procedure/           27.         randomized controlled trial/           28.         double blind procedure/           29.         or/20-28           30.         systematic review/           31.         meta-analysis/           32.         (meta analy* or metanaly* or metanaly* or meta regression).ti,ab.           33.         ((systematic* or evidence*) adj3 (review* or overview*)).ti,ab.           34.         (reference list* or bibliograph* or hand search* or manual search* or relevant journals,ab.           35.         (search* adj4 literature).ab.           36.         (search* a		
14.       exp Experimental Animal/         15.       animal model/         15.       animal model/         16.       exp Rodent/         17.       (rat or rats or mouse or mice).ti.         18.       on/10-17         19.       2 not 18         20.       random*.ti.ab.         21.       factorial*.ti.ab.         22.       (crossover* or cross over*).ti.ab.         23.       ((doubl* or singl*) adj blind*).ti.ab.         24.       (assign* or allocat* or volunteer* or placebo*).ti.ab.         25.       crossover procedure/         26.       single blind procedure/         27.       randomized controlled trial/         28.       double blind procedure/         29.       or/20-28         30.       systematic review/         31.       meta-analysis/         32.       (meta analy* or metanaly* or metanaly* or meta regression).ti.ab.         33.       ((systematic* or evidence*) adj3 (review* or overview*)).ti.ab.         33.       ((search* adj4 literature).ab.         35.       (search* adj4 literature).ab.         36.       (search* adj4 literature).ab.         37.       (medline or pubmed or cochrane or embase or psychilt or psychinfo or psychinfo or		
15.       animal model/         16.       exp Rodent/         17.       (rat or rats or mouse or mice).ti.         18.       or/10-17         19.       2 not 18         20.       random*.ti,ab.         21.       factorial*.ti,ab.         22.       (crossover' or cross over').ti,ab.         23.       ((doubl* or singl*) adj blind*).ti,ab.         24.       (assign* or allocat* or volunteer* or placebo*).ti,ab.         25.       crossover procedure/         26.       single blind procedure/         27.       randomized controlled trial/         28.       double blind procedure/         29.       or/20-28         30.       systematic review/         31.       meta-analysis/         32.       (meta analy* or metanaly* or metaanaly* or meta regression).ti,ab.         33.       ((systematic* or evidence*) adj3 (review* or overview*)).ti,ab.         34.       (reference list' or bibliograph* or hand search* or manual search* or relevant journals).ab.         35.       (search* adj4 literature).ab.         37.       (medine or pubmed or cochrane or embase or psychilt or psychilt or psychinfo or psychinfo or psychif or cinchl or science citation index or bids or cancerlit).ab.         36.       (search* adj4 literature).ab. </td <td>-</td> <td></td>	-	
16.       exp Rodent/         17.       (rat or rats or mouse or mice).ti.         18.       or/10-17         19.       2 not 18         20.       random*.ti,ab.         21.       factorial*.ti,ab.         22.       (crossover* or cross over*).ti,ab.         23.       ((doubl* or singl*) adj blind*).ti,ab.         24.       (assign* or allocat* or volunteer* or placebo*).ti,ab.         25.       crossover procedure/         26.       single blind procedure/         27.       randomized controlled trial/         28.       double blind procedure/         29.       or/20-28         30.       systematic review/         31.       meta-analysis/         32.       (meta analy* or metaanaly* or meta angles: or neare regression).ti,ab.         33.       ((systematic* or evidence*) adj3 (review* or overview*)).ti,ab.         34.       (reference list* or bibliograph* or hand search* or manual search* or relevant journals).ab.         35.       (search* adj4 literature).ab.         36.       (search* adj4 literature).ab.         37.       (medine or pubmed or cochrane or embase or psychilt or psychinfo or psychinfo or psychinfo or psychinfo or inahl or science citation index or bids or cancerit).ab.         38.       cochrane.j		
17.         (rat or rats or mouse or mice).ti.           18.         or/10-17           19.         2 not 18           20.         random*.ti,ab.           21.         factorial*.ti,ab.           22.         (crossover* or cross over*).ti,ab.           23.         ((doubl* or singl*) adj blind*).ti,ab.           24.         (assign* or allocat* or volunteer* or placebo*).ti,ab.           25.         crossover procedure/           26.         single blind procedure/           27.         randomized controlled trial/           28.         double blind procedure/           29.         or/20-28           30.         systematic review/           31.         meta-analysis/           32.         (meta analy* or metaanaly* or meta aregression).ti,ab.           33.         ((systematic* or evidence*) adj3 (review* or overview*)).ti,ab.           34.         (reference list* or bibliograph* or hand search* or manual search* or relevant journals).ab.           35.         (search * adj4 literature).ab.           36.         (search * adj4 literature).ab.           37.         (medline or pubmed or cochrane or embase or psychilt or psychinfo or psychinfo or psychinfo or ciahl or science citation index or bids or canceriti, ab.           38.         cochrane.jw.	-	
18.       or/10-17         19.       2 not 18         20.       random*.ti,ab.         21.       factorial*.ti,ab.         22.       (crossover* or cross over*).ti,ab.         23.       ((doubl* or singl*) adj blind*).ti,ab.         24.       (assign* or allocat* or volunteer* or placebo*).ti,ab.         25.       crossover procedure/         26.       single blind procedure/         27.       randomized controlled trial/         28.       double blind procedure/         29.       or/20-28         30.       systematic review/         31.       meta-analysis/         32.       (meta analy* or metanaly* or metaanaly* or meta regression).ti,ab.         33.       ((systematic* or evidence*) adj3 (review* or overview*)).ti,ab.         34.       (reference list* or bibliograph* or hand search* or manual search* or relevant journals).ab.         35.       (search strategy or search criteria or systematic search or study selection or data extraction).ab.         37.       (medline or pubmed or cochrane or embase or psychil or psychinfo or psychinfo or psycinfo or cinahl or science citation index or bids or cancerlit).ab.         38.       cochrane.jw.         39.       ((multiple treatment* or indirect or mixed) adj2 comparison*).ti,ab.         40.       or/3	16.	
19.       2 not 18         20.       random*.ti,ab.         21.       factorial*.ti,ab.         22.       (crossover* or cross over*).ti,ab.         23.       ((doubl* or singl*) adj blind*).ti,ab.         24.       (assign* or allocat* or volunteer* or placebo*).ti,ab.         25.       crossover procedure/         26.       single blind procedure/         27.       randomized controlled trial/         28.       double blind procedure/         29.       or/20-28         30.       systematic review/         31.       meta-analysis/         32.       (meta analy* or metanaly* or metanaly* or overview*)).ti,ab.         33.       ((systematic* or evidence*) adj3 (review* or overview*)).ti,ab.         34.       (reference list* or bibliograph* or hand search* or manual search* or relevant journals).ab.         35.       (search strategy or search criteria or systematic search or study selection or data extraction).ab.         37.       (medline or pubmed or cochrane or embase or psychil or psychinfo or psychinfo or psychinfo or cinahl or science citation index or bids or cancerlit).ab.         38.       cochrane.jw.         39.       ((multiple treatment* or indirect or mixed) adj2 comparison*).ti,ab.         40.       or/309         41.       Clinical st	17.	(rat or rats or mouse or mice).ti.
20.       random*.ti,ab.         21.       factorial*.ti,ab.         22.       (crossover* or cross over*).ti,ab.         23.       ((doubl* or singl*) adj blind*).ti,ab.         24.       (assign* or allocat* or volunteer* or placebo*).ti,ab.         25.       crossover procedure/         26.       single blind procedure/         27.       randomized controlled trial/         28.       double blind procedure/         29.       or/20-28         30.       systematic review/         31.       meta-analysis/         32.       (meta analy* or metanaly* or meta regression).ti,ab.         33.       ((systematic* or evidence*) adj3 (review* or overview*)).ti,ab.         34.       (reference list* or bibliograph* or hand search* or manual search* or relevant journals).ab.         35.       (search* adj4 literature).ab.         36.       (search* adj4 literature).ab.         37.       (medline or pubmed or cochrae or embase or psychilt or psyclit or psychinfo or psycinfo or cinahl or science citation index or bids or cancerlit).ab.         38.       cochrane.jw.         39.       ((multiple treatment* or indirect or mixed) adj2 comparison*).ti,ab.         40.       or/30-39         41.       Clinical study/         42.	18.	or/10-17
21.       factorial*.ti,ab.         22.       (crossover* or cross over*).ti,ab.         23.       ((doubl* or singl*) adj blind*).ti,ab.         24.       (assign* or allocat* or volunteer* or placebo*).ti,ab.         25.       crossover procedure/         26.       single blind procedure/         27.       randomized controlled trial/         28.       double blind procedure/         29.       or/20-28         30.       systematic review/         31.       meta-analysis/         32.       (meta analy* or metanaly* or metaanaly* or overview*)).ti,ab.         33.       ((systematic* or evidence*) adj3 (review* or overview*)).ti,ab.         34.       (reference list* or bibliograph* or hand search* or manual search* or relevant journals).ab.         35.       (search *adj4 literature).ab.         36.       (search *adj4 literature).ab.         37.       (medline or pubmed or cochrane or embase or psychil or psychinfo or psychinfo or psychinfo or cinahl or science citation index or bids or cancerlit).ab.         38.       cochrane.jw.         39.       ((multiple treatment* or indirect or mixed) adj2 comparison*).ti,ab.         40.       or/30-39         41.       Clinical study/         42.       Observational study/         4	19.	2 not 18
22.       (crossover* or cross over*).ti,ab.         23.       ((doubl* or singl*) adj blind*).ti,ab.         24.       (assign* or allocat* or volunteer* or placebo*).ti,ab.         25.       crossover procedure/         26.       single blind procedure/         27.       randomized controlled trial/         28.       double blind procedure/         29.       or/20-28         30.       systematic review/         31.       meta-analysis/         32.       (meta analy* or metanaly* or metaanaly* or meta regression).ti,ab.         33.       ((systematic* or evidence*) adj3 (review* or overview*)).ti,ab.         34.       (reference list* or bibliograph* or hand search* or manual search* or relevant journals).ab.         35.       (search strategy or search criteria or systematic search or study selection or data extraction).ab.         36.       (search* adj4 literature).ab.         37.       (medline or pubmed or cochrane or embase or psychiit or psychinfo or psychinfo or psychinfo or cinahl or science citation index or bids or cancerit).ab.         38.       cochrane.jw.         39.       ((multiple treatment* or indirect or mixed) adj2 comparison*).ti,ab.         40.       or/30-39         41.       Clinical study/         42.       Observational study/         <	20.	random*.ti,ab.
23.       ((doubl* or singl*) adj blind*).ti,ab.         24.       (assign* or allocat* or volunteer* or placebo*).ti,ab.         25.       crossover procedure/         26.       single blind procedure/         27.       randomized controlled trial/         28.       double blind procedure/         29.       or/20-28         30.       systematic review/         31.       meta-analysis/         32.       (meta analy* or metanaly* or metaanaly* or meta regression).ti,ab.         33.       ((systematic* or evidence*) adj3 (review* or overview*)).ti,ab.         34.       (reference list* or bibliograph* or hand search* or manual search* or relevant journals).ab.         35.       (search strategy or search criteria or systematic search or study selection or data extraction).ab.         36.       (search* adj4 literature).ab.         37.       (medline or pubmed or cochrane or embase or psychilt or psychinfo or psycinfo or cinahl or science citation index or bids or cancerlit).ab.         38.       cochrane.jw.         39.       ((multiple treatment* or indirect or mixed) adj2 comparison*).ti,ab.         40.       or/30-39         41.       Clinical study/         42.       Observational study/         43.       family study/         44.       longitudinal	21.	factorial*.ti,ab.
24.       (assign* or allocat* or volunteer* or placebo*).ti,ab.         25.       crossover procedure/         26.       single blind procedure/         27.       randomized controlled trial/         28.       double blind procedure/         29.       or/20-28         30.       systematic review/         31.       meta-analysis/         32.       (meta analy* or metanaly* or metaanaly* or meta regression).ti,ab.         33.       ((systematic* or evidence*) adj3 (review* or overview*)).ti,ab.         34.       (reference list* or bibliograph* or hand search* or manual search* or relevant journals).ab.         35.       (search strategy or search criteria or systematic search or study selection or data extraction).ab.         36.       (search* adj4 literature).ab.         37.       (medline or pubmed or cochrane or embase or psychilt or psychinfo or psychinfo or cinahl or science citation index or bids or cancerlit).ab.         38.       cochrane.jw.         39.       ((multiple treatment* or indirect or mixed) adj2 comparison*).ti,ab.         40.       or/30-39         41.       Clinical study/         42.       Observational study/         43.       family study/         44.       longitudinal study/         45.       retrospective study/	22.	(crossover* or cross over*).ti,ab.
25.       crossover procedure/         26.       single blind procedure/         27.       randomized controlled trial/         28.       double blind procedure/         29.       or/20-28         30.       systematic review/         31.       meta-analysis/         32.       (meta analy* or metanaly* or metaanaly* or overview*)).ti,ab.         33.       ((systematic* or evidence*) adj3 (review* or overview*)).ti,ab.         34.       (reference list* or bibliograph* or hand search* or manual search* or relevant journals).ab.         35.       (search strategy or search criteria or systematic search or study selection or data extraction).ab.         36.       (search* adj4 literature).ab.         37.       (medline or pubmed or cochrane or embase or psychilt or psyclit or psychinfo or psycinfo or cinahl or science citation index or bids or cancerlit).ab.         38.       cochrane.jw.         39.       ((multiple treatment* or indirect or mixed) adj2 comparison*).ti,ab.         40.       or/30-39         41.       Clinical study/         42.       Observational study/         43.       family study/         44.       longitudinal study/         45.       retrospective study/         46.       prospective study/         47. <td>23.</td> <td>((doubl* or singl*) adj blind*).ti,ab.</td>	23.	((doubl* or singl*) adj blind*).ti,ab.
26.       single blind procedure/         27.       randomized controlled trial/         28.       double blind procedure/         29.       or/20-28         30.       systematic review/         31.       meta-analysis/         32.       (meta analy* or metanaly* or metaanaly* or meta regression).ti,ab.         33.       ((systematic* or evidence*) adj3 (review* or overview*)).ti,ab.         34.       (reference list* or bibliograph* or hand search* or manual search* or relevant journals).ab.         35.       (search strategy or search criteria or systematic search or study selection or data extraction).ab.         36.       (search* adj4 literature).ab.         37.       (medline or pubmed or cochrane or embase or psychilt or psyclit or psychinfo or psycinfo or cinahl or science citation index or bids or cancerlit).ab.         38.       cochrane.jw.         39.       ((multiple treatment* or indirect or mixed) adj2 comparison*).ti,ab.         40.       or/30-39         41.       Clinical study/         42.       Observational study/         43.       family study/         44.       longitudinal study/         45.       retrospective study/         46.       prospective study/         47.       cohort analysis/         48. </td <td>24.</td> <td>(assign* or allocat* or volunteer* or placebo*).ti,ab.</td>	24.	(assign* or allocat* or volunteer* or placebo*).ti,ab.
27.       randomized controlled trial/         28.       double blind procedure/         29.       or/20-28         30.       systematic review/         31.       meta-analysis/         32.       (meta analy* or metanaly* or metaanaly* or meta regression).ti,ab.         33.       ((systematic* or evidence*) adj3 (review* or overview*)).ti,ab.         34.       (reference list* or bibliograph* or hand search* or manual search* or relevant journals).ab.         35.       (search strategy or search criteria or systematic search or study selection or data extraction).ab.         36.       (search* adj4 literature).ab.         37.       (medline or pubmed or cochrane or embase or psychilt or psychinfo or psychinfo or cinahl or science citation index or bids or cancerlit).ab.         38.       cochrane.jw.         39.       ((multiple treatment* or indirect or mixed) adj2 comparison*).ti,ab.         40.       or/30-39         41.       Clinical study/         42.       Observational study/         43.       family study/         44.       longitudinal study/         45.       retrospective study/         46.       prospective study/         47.       cohort analysis/         48.       follow-up/         49.       cohort*.t	25.	crossover procedure/
28.       double blind procedure/         29.       or/20-28         30.       systematic review/         31.       meta-analysis/         32.       (meta analy* or metanaly* or metaanaly* or meta regression).ti,ab.         33.       ((systematic* or evidence*) adj3 (review* or overview*)).ti,ab.         34.       (reference list* or bibliograph* or hand search* or manual search* or relevant journals).ab.         35.       (search strategy or search criteria or systematic search or study selection or data extraction).ab.         36.       (search* adj4 literature).ab.         37.       (medline or pubmed or cochrane or embase or psychilt or psyclit or psychinfo or psyclinfo or cinahl or science citation index or bids or cancerlit).ab.         38.       cochrane.jw.         39.       ((multiple treatment* or indirect or mixed) adj2 comparison*).ti,ab.         40.       or/30-39         41.       Clinical study/         42.       Observational study/         43.       family study/         44.       longitudinal study/         45.       retrospective study/         46.       prospective study/         47.       cohort analysis/         48.       follow-up/         49.       cohort*.ti,ab.         50.       48 and 49 <td>26.</td> <td>single blind procedure/</td>	26.	single blind procedure/
29.       or/20-28         30.       systematic review/         31.       meta-analysis/         32.       (meta analy* or metanaly* or metaanaly* or meta regression).ti,ab.         33.       ((systematic* or evidence*) adj3 (review* or overview*)).ti,ab.         34.       (reference list* or bibliograph* or hand search* or manual search* or relevant journals).ab.         35.       (search strategy or search criteria or systematic search or study selection or data extraction).ab.         36.       (search* adj4 literature).ab.         37.       (medline or pubmed or cochrane or embase or psychili or psyclit or psychinfo or psycinfo or cinahl or science citation index or bids or cancerlit).ab.         38.       cochrane jw.         39.       ((multiple treatment* or indirect or mixed) adj2 comparison*).ti,ab.         40.       or/30-39         41.       Clinical study/         42.       Observational study/         43.       family study/         44.       longitudinal study/         45.       retrospective study/         46.       prospective study/         47.       cohort analysis/         48.       follow-up/         49.       cohort*.ti,ab.         50.       48 and 49	27.	randomized controlled trial/
30.       systematic review/         31.       meta-analysis/         32.       (meta analy* or metanaly* or metaanaly* or meta regression).ti,ab.         33.       ((systematic* or evidence*) adj3 (review* or overview*)).ti,ab.         34.       (reference list* or bibliograph* or hand search* or manual search* or relevant journals).ab.         35.       (search strategy or search criteria or systematic search or study selection or data extraction).ab.         36.       (search* adj4 literature).ab.         37.       (medline or pubmed or cochrane or embase or psychili or psyclit or psychinfo or psycinfo or cinahl or science citation index or bids or cancerlit).ab.         38.       cochrane.jw.         39.       ((multiple treatment* or indirect or mixed) adj2 comparison*).ti,ab.         40.       or/30-39         41.       Clinical study/         42.       Observational study/         43.       family study/         44.       longitudinal study/         45.       retrospective study/         46.       prospective study/         47.       cohort analysis/         48.       follow-up/         49.       cohort*.ti,ab.         50.       48 and 49	28.	double blind procedure/
31.       meta-analysis/         32.       (meta analy* or metanaly* or metaanaly* or meta regression).ti,ab.         33.       ((systematic* or evidence*) adj3 (review* or overview*)).ti,ab.         34.       (reference list* or bibliograph* or hand search* or manual search* or relevant journals).ab.         35.       (search strategy or search criteria or systematic search or study selection or data extraction).ab.         36.       (search * adj4 literature).ab.         37.       (medline or pubmed or cochrane or embase or psychilt or psyclit or psychinfo or psycinfo or cinahl or science citation index or bids or cancerlit).ab.         38.       cochrane.jw.         39.       ((multiple treatment* or indirect or mixed) adj2 comparison*).ti,ab.         40.       or/30-39         41.       Clinical study/         42.       Observational study/         43.       family study/         44.       longitudinal study/         45.       retrospective study/         46.       prospective study/         47.       cohort analysis/         48.       follow-up/         49.       cohort*.ti,ab.         50.       48 and 49	29.	or/20-28
32.       (meta analy* or metanaly* or metaanaly* or meta regression).ti,ab.         33.       ((systematic* or evidence*) adj3 (review* or overview*)).ti,ab.         34.       (reference list* or bibliograph* or hand search* or manual search* or relevant journals).ab.         35.       (search strategy or search criteria or systematic search or study selection or data extraction).ab.         36.       (search* adj4 literature).ab.         37.       (medline or pubmed or cochrane or embase or psychilt or psyclit or psychinfo or psycinfo or cinahl or science citation index or bids or cancerlit).ab.         38.       cochrane.jw.         39.       ((multiple treatment* or indirect or mixed) adj2 comparison*).ti,ab.         40.       or/30-39         41.       Clinical study/         42.       Observational study/         43.       family study/         44.       longitudinal study/         45.       retrospective study/         46.       prospective study/         47.       cohort analysis/         48.       follow-up/         49.       cohort*.ti,ab.         50.       48 and 49	30.	systematic review/
33.       ((systematic* or evidence*) adj3 (review* or overview*)).ti,ab.         34.       (reference list* or bibliograph* or hand search* or manual search* or relevant journals).ab.         35.       (search strategy or search criteria or systematic search or study selection or data extraction).ab.         36.       (search* adj4 literature).ab.         37.       (medline or pubmed or cochrane or embase or psychilt or psyclit or psychinfo or psycinfo or cinahl or science citation index or bids or cancerlit).ab.         38.       cochrane.jw.         39.       ((multiple treatment* or indirect or mixed) adj2 comparison*).ti,ab.         40.       or/30-39         41.       Clinical study/         42.       Observational study/         43.       family study/         44.       longitudinal study/         45.       retrospective study/         46.       prospective study/         47.       cohort analysis/         48.       follow-up/         49.       cohort*.ti,ab.         50.       48 and 49	31.	meta-analysis/
34.       (reference list* or bibliograph* or hand search* or manual search* or relevant journals).ab.         35.       (search strategy or search criteria or systematic search or study selection or data extraction).ab.         36.       (search* adj4 literature).ab.         37.       (medline or pubmed or cochrane or embase or psychilt or psychinfo or psycinfo or cinahl or science citation index or bids or cancerlit).ab.         38.       cochrane.jw.         39.       ((multiple treatment* or indirect or mixed) adj2 comparison*).ti,ab.         40.       or/30-39         41.       Clinical study/         42.       Observational study/         43.       family study/         44.       longitudinal study/         45.       retrospective study/         46.       prospective study/         47.       cohort analysis/         48.       follow-up/         49.       cohort*.ti,ab.         50.       48 and 49	32.	(meta analy* or metanaly* or metaanaly* or meta regression).ti,ab.
journals).ab. 35. (search strategy or search criteria or systematic search or study selection or data extraction).ab. 36. (search* adj4 literature).ab. 37. (medline or pubmed or cochrane or embase or psychit or psychinfo or psycinfo or cinahl or science citation index or bids or cancerlit).ab. 38. cochrane.jw. 39. ((multiple treatment* or indirect or mixed) adj2 comparison*).ti,ab. 40. or/30-39 41. Clinical study/ 42. Observational study/ 43. family study/ 44. longitudinal study/ 45. retrospective study/ 46. prospective study/ 46. prospective study/ 47. cohort analysis/ 48. follow-up/ 49. cohort*.ti,ab. 50. 48 and 49	33.	((systematic* or evidence*) adj3 (review* or overview*)).ti,ab.
extraction).ab.36.(search* adj4 literature).ab.37.(medline or pubmed or cochrane or embase or psychlit or psyclit or psychinfo or psycinfo or cinahl or science citation index or bids or cancerlit).ab.38.cochrane.jw.39.((multiple treatment* or indirect or mixed) adj2 comparison*).ti,ab.40.or/30-3941.Clinical study/42.Observational study/43.family study/44.longitudinal study/45.retrospective study/46.prospective study/47.cohort analysis/48.follow-up/49.cohort*.ti,ab.50.48 and 49	34.	
37.(medline or pubmed or cochrane or embase or psychilt or psyclit or psychinfo or psycinfo or cinahl or science citation index or bids or cancerlit).ab.38.cochrane.jw.39.((multiple treatment* or indirect or mixed) adj2 comparison*).ti,ab.40.or/30-3941.Clinical study/42.Observational study/43.family study/44.longitudinal study/45.retrospective study/46.prospective study/47.cohort analysis/48.follow-up/49.cohort*.ti,ab.50.48 and 49	35.	
psycinfo or cinahl or science citation index or bids or cancerlit).ab.38.cochrane.jw.39.((multiple treatment* or indirect or mixed) adj2 comparison*).ti,ab.40.or/30-3941.Clinical study/42.Observational study/43.family study/44.longitudinal study/45.retrospective study/46.prospective study/47.cohort analysis/48.follow-up/49.cohort*.ti,ab.50.48 and 49	36.	(search* adj4 literature).ab.
<ul> <li>39. ((multiple treatment* or indirect or mixed) adj2 comparison*).ti,ab.</li> <li>40. or/30-39</li> <li>41. Clinical study/</li> <li>42. Observational study/</li> <li>43. family study/</li> <li>44. longitudinal study/</li> <li>45. retrospective study/</li> <li>46. prospective study/</li> <li>47. cohort analysis/</li> <li>48. follow-up/</li> <li>49. cohort*.ti,ab.</li> <li>50. 48 and 49</li> </ul>	37.	
40.or/30-3941.Clinical study/42.Observational study/43.family study/44.longitudinal study/45.retrospective study/46.prospective study/47.cohort analysis/48.follow-up/49.cohort*.ti,ab.50.48 and 49	38.	cochrane.jw.
41.Clinical study/42.Observational study/43.family study/44.longitudinal study/45.retrospective study/46.prospective study/47.cohort analysis/48.follow-up/49.cohort*.ti,ab.50.48 and 49	39.	((multiple treatment* or indirect or mixed) adj2 comparison*).ti,ab.
42.Observational study/43.family study/44.longitudinal study/45.retrospective study/46.prospective study/47.cohort analysis/48.follow-up/49.cohort*.ti,ab.50.48 and 49	40.	or/30-39
43.family study/44.longitudinal study/45.retrospective study/46.prospective study/47.cohort analysis/48.follow-up/49.cohort*.ti,ab.50.48 and 49	41.	Clinical study/
44.longitudinal study/45.retrospective study/46.prospective study/47.cohort analysis/48.follow-up/49.cohort*.ti,ab.50.48 and 49	42.	Observational study/
45.retrospective study/46.prospective study/47.cohort analysis/48.follow-up/49.cohort*.ti,ab.50.48 and 49	43.	family study/
46.prospective study/47.cohort analysis/48.follow-up/49.cohort*.ti,ab.50.48 and 49	44.	longitudinal study/
47.cohort analysis/48.follow-up/49.cohort*.ti,ab.50.48 and 49	45.	retrospective study/
48.       follow-up/         49.       cohort*.ti,ab.         50.       48 and 49	46.	prospective study/
49.         cohort*.ti,ab.           50.         48 and 49	47.	cohort analysis/
50. 48 and 49	48.	follow-up/
	49.	cohort*.ti,ab.
51 (cohort adi (study or studies or analys* or data)) ti ab	50.	48 and 49
	51.	(cohort adj (study or studies or analys* or data)).ti,ab.

52.	((follow up or observational or uncontrolled or non randomi#ed or epidemiologic*) adj (study or studies or data)).ti,ab.
53.	((longitudinal or retrospective or prospective or cross sectional) and (study or studies or review or analys* or cohort* or data)).ti,ab.
54.	(before adj2 after adj2 (study or studies or data)).ti,ab.
55.	or/41-47,50-54
56.	exp case control study/
57.	case control*.ti,ab.
58.	or/56-57
59.	55 or 58
60.	cross-sectional study/
61.	(cross sectional and (study or studies or review or analys* or cohort* or data)).ti,ab.
62.	or/60-61
63.	55 or 62
64.	55 or 58 or 62
65.	19 and (29 or 40 or 64)

### Table 26: Cochrane Library (Wiley) search terms

#1. diverticul\*.mp.

## 2 **B.2** Health Economics literature search strategy

Health economic evidence was identified by conducting a broad search relating to Diverticular Disease population in NHS Economic Evaluation Database (NHS EED – this ceased to be updated after March 2015) and the Health Technology Assessment database (HTA) with no date restrictions. NHS EED and HTA databases are hosted by the Centre for Research and Dissemination (CRD). Additional searches were run on Medline and Embase for health economics, economic modelling and quality of life studies.

### 9 Table 27: Database date parameters and filters used

Database	Dates searched	Search filter used
Medline	1946 – 13 November 2018	Exclusions Health economics studies Health economics modelling studies Quality of life studies
Embase	1974 – 13 November 2018	Exclusions Health economics studies Health economics modelling studies Quality of life studies
Centre for Research and Dissemination (CRD)	HTA - Inception – 13 November 2018 NHSEED - Inception to March 2015	None

### Table 28: Medline (Ovid) search terms

1.	diverticul*.mp.
2.	limit 1 to English language

10

1

3

4

5

6

3.	letter/
4.	editorial/
5.	news/
5. 6.	exp historical article/
7.	Anecdotes as Topic/
8.	comment/
9.	case report/
10.	(letter or comment*).ti.
11.	or/3-10
12.	randomized controlled trial/ or random*.ti,ab.
13.	11 not 12
14.	animals/ not humans/
15.	exp Animals, Laboratory/
16.	exp Animal Experimentation/
17.	exp Models, Animal/
18.	exp Rodentia/
19.	(rat or rats or mouse or mice).ti.
20.	or/13-19
21.	2 not 20
22.	Economics/
23.	Value of life/
24.	exp "Costs and Cost Analysis"/
25.	exp Economics, Hospital/
26.	exp Economics, Medical/
27.	Economics, Nursing/
28.	Economics, Pharmaceutical/
29.	exp "Fees and Charges"/
30.	exp Budgets/
31.	budget*.ti,ab.
32.	cost*.ti.
33.	(economic* or pharmaco?economic*).ti.
34.	(price* or pricing*).ti,ab.
35.	(cost* adj2 (effective* or utilit* or benefit* or minimi* or unit* or estimat* or variable*)).ab.
36.	(financ* or fee or fees).ti,ab.
37.	(value adj2 (money or monetary)).ti,ab.
38.	or/22-37
39.	exp models, economic/
40.	*Models, Theoretical/
41.	markov chains/
42.	monte carlo method/
43.	exp Decision Theory/
44.	(markov* or monte carlo).ti,ab.
45.	econom* model*.ti,ab.

46.	(decision* adj2 (tree* or analy* or model*)).ti,ab.
47.	Models, Organizational/
48.	*models, statistical/
49.	*logistic models/
50.	models, nursing/
51.	((organi?ation* or operation* or service* or concept*) adj3 (model* or map* or program* or simulation* or system* or analys*)).ti,ab.
52.	(econom* adj2 (theor* or system* or map* or evaluat*)).ti,ab.
53.	(SSM or SODA).ti,ab.
54.	(strateg* adj3 (option* or choice*) adj3 (analys* or decision*)).ti,ab.
55.	soft systems method*.ti,ab.
56.	(Meta-heuristic* or Metaheuristic*).ti,ab.
57.	(dynamic* adj2 (model* or system*)).ti,ab.
58.	(simulation adj3 (model* or discrete event* or agent)).ti,ab.
59.	(microsimulation* or "micro* simulation*").ti,ab.
60.	((flow or core) adj2 model*).ti,ab.
61.	(data adj2 envelopment*).ti,ab.
62.	system* model*.ti,ab.
63.	or/41-64
64.	quality-adjusted life years/
65.	sickness impact profile/
66.	(quality adj2 (wellbeing or well being)).ti,ab.
67.	sickness impact profile.ti,ab.
68.	disability adjusted life.ti,ab.
69.	(qal* or qtime* or qwb* or daly*).ti,ab.
70.	(euroqol* or eq5d* or eq 5*).ti,ab.
71.	(qol* or hql* or hqol* or h qol* or hrqol* or hr qol*).ti,ab.
72.	(health utility* or utility score* or disutilit* or utility value*).ti,ab.
73.	(hui or hui1 or hui2 or hui3).ti,ab.
74.	(health* year* equivalent* or hye or hyes).ti,ab.
75.	discrete choice*.ti,ab.
76.	rosser.ti,ab.
77.	(willingness to pay or time tradeoff or time trade off or tto or standard gamble*).ti,ab.
78.	(sf36* or sf 36* or short form 36* or shortform 36* or shortform36*).ti,ab.
79.	(sf20 or sf 20 or short form 20 or shortform 20 or shortform20).ti,ab.
80.	(sf12* or sf 12* or short form 12* or shortform 12* or shortform12*).ti,ab.
81.	(sf8* or sf 8* or short form 8* or shortform 8* or shortform8*).ti,ab.
82.	(sf6* or sf 6* or short form 6* or shortform 6* or shortform6*).ti,ab.
83.	or/22-40
84.	21 and (38 or 63 or 83)

### Table 29: Embase (Ovid) search terms

1.	diverticul*.mp.
2.	limit 1 to English language
3.	letter.pt. or letter/

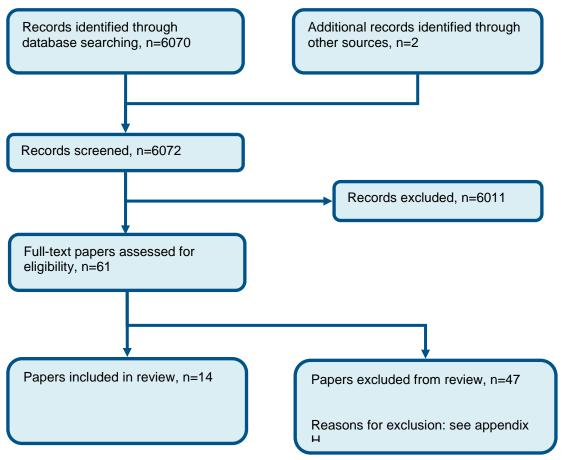
4.	note.pt.
5.	editorial.pt.
6.	case report/ or case study/
7.	(letter or comment*).ti.
8.	or/3-7
9.	randomized controlled trial/ or random*.ti,ab.
10.	8 not 9
11.	animal/ not human/
12.	nonhuman/
13.	exp Animal Experiment/
14.	exp Experimental Animal/
15.	animal model/
16.	exp Rodent/
17.	(rat or rats or mouse or mice).ti.
18.	or/10-17
19.	2 not 18
20.	Economics/
21.	Value of life/
22.	exp "Costs and Cost Analysis"/
23.	exp Economics, Hospital/
24.	exp Economics, Medical/
25.	Economics, Nursing/
26.	Economics, Pharmaceutical/
27.	exp "Fees and Charges"/
28.	exp Budgets/
29.	budget*.ti,ab.
30.	cost*.ti.
31.	(economic* or pharmaco?economic*).ti.
32.	(price* or pricing*).ti,ab.
33.	(cost* adj2 (effective* or utilit* or benefit* or minimi* or unit* or estimat* or variable*)).ab.
34.	(financ* or fee or fees).ti,ab.
35.	(value adj2 (money or monetary)).ti,ab.
36.	or/20-35
37.	statistical model/
38.	*theoretical model/
39.	nonbiological model/
40.	stochastic model/
41.	decision theory/
42.	decision tree/
43.	exp nursing theory/

44.	monte carlo method/
45.	(markov* or monte carlo).ti,ab.
46.	econom* model*.ti,ab.
47.	(decision* adj2 (tree* or analy* or model*)).ti,ab.
48.	((organi?ation* or operation* or service* or concept*) adj3 (model* or map* or program* or simulation* or system* or analys*)).ti,ab.
49.	(econom* adj2 (theor* or system* or map* or evaluat*)).ti,ab.
50.	(SSM or SODA).ti,ab.
51.	(strateg* adj3 (option* or choice*) adj3 (analys* or decision*)).ti,ab.
52.	soft systems method*.ti,ab.
53.	(Meta-heuristic* or Metaheuristic*).ti,ab.
54.	(dynamic* adj2 (model* or system*)).ti,ab.
55.	(simulation adj3 (model* or discrete event* or agent)).ti,ab.
56.	(microsimulation* or "micro* simulation*").ti,ab.
57.	((flow or core) adj2 model*).ti,ab.
58.	(data adj2 envelopment*).ti,ab.
59.	system* model*.ti,ab.
60.	or/39-61
61.	quality adjusted life year/
62.	"quality of life index"/
63.	short form 12/ or short form 20/ or short form 36/ or short form 8/
64.	sickness impact profile/
65.	(quality adj2 (wellbeing or well being)).ti,ab.
66.	sickness impact profile.ti,ab.
67.	disability adjusted life.ti,ab.
68.	(qal* or qtime* or qwb* or daly*).ti,ab.
69.	(euroqol* or eq5d* or eq 5*).ti,ab.
70.	(qol* or hql* or hqol* or h qol* or hrqol* or hr qol*).ti,ab.
71.	(health utility* or utility score* or disutilit* or utility value*).ti,ab.
72.	(hui or hui1 or hui2 or hui3).ti,ab.
73.	(health* year* equivalent* or hye or hyes).ti,ab.
74.	discrete choice*.ti,ab.
75.	rosser.ti,ab.
76.	(willingness to pay or time tradeoff or time trade off or tto or standard gamble*).ti,ab.
77.	(sf36* or sf 36* or short form 36* or shortform 36* or shortform36*).ti,ab.
78.	(sf20 or sf 20 or short form 20 or shortform 20 or shortform20).ti,ab.
79.	(sf12* or sf 12* or short form 12* or shortform 12* or shortform12*).ti,ab.
80.	(sf8* or sf 8* or short form 8* or shortform 8* or shortform8*).ti,ab.
81.	(sf6* or sf 6* or short form 6* or shortform 6* or shortform6*).ti,ab.
82.	or/20-40
83.	19 and (36 or 60 or 82)

 $\ensuremath{\textcircled{\sc online \sc on$ 

# Appendix C: Clinical evidence selection

Figure 1: Flow chart of clinical study selection for the review of management of diverticular disease.



# **Appendix D: Clinical evidence tables**

### Table 31: Clinical evidence tables

Study	Annibale 2011 <sup>1</sup>
Study type	RCT (Patient randomised; Parallel)
Number of studies (number of participants)	(n=59)
Countries and setting	Conducted in Italy; Setting: Three academic tertiary centres in Italy
Line of therapy	Mixed line
Duration of study	Intervention time: 6 months
Method of assessment of guideline condition	Adequate method of assessment/diagnosis: Diagnosis of SUDD, defined as the presence of colonic diverticula associated with abdominal symptoms (pain and/or bloating)
Stratum	Overall
Subgroup analysis within study	Not applicable
Inclusion criteria	Outpatients with a well-established diagnosis of SUDD, defined as the presence of colonic diverticula associated with abdominal symptoms (pain and/or bloating) for at least 6 months before recruitment.
Exclusion criteria	Radiological evidence of less than five diverticula, recent history (<1 month) or actual clinical evidence of complicated DD (acute diverticulitis or colonic stricture, as diagnosed by the presence of fever, increased erythrocyte sedimentation rate, increased C-reactive protein, and/or increased leukocyte count, and/or by endoscopy and/or computerized tomography, as appropriate), previous colonic surgery, antibiotics, non-steroidal anti-inflammatory drug (NSAID) or laxative use during the 30 days before enrolment, coexisting inflammatory bowel diseases, diseases with possible small intestine bacterial overgrowth.
Recruitment/selection of patients	Outpatients recruited by gastroenterologists.
Age, gender and ethnicity	Age - Mean (SD): 65.2 (8.1). Gender (M:F): 28/32. Ethnicity: Not reported

Further population details	
Extra comments	All patients underwent a double contrast enema to localise and quantify the extent of colonic diverticulosis, and complete routine biochemistry (complete blood count, evaluate erythrocyte sedimentation rate, C-reactive protein, protein electrophoresis) in order to ascertain the presence of signs of acute inflammation.
Indirectness of population	No indirectness
Interventions	<ul> <li>(n=16) Intervention 1: Probiotics/prebiotics - Probiotics. Twice daily 2 sachets of the symbiotic preparation for the first 14 days each month. The symbiotic was a probiotic/prebiotic preparation, each 2.5 g sachet contains viable lyophilized Lactobacillus paracasei sub. paracasei F19.</li> <li>Duration 6 months. Concurrent medication/care: All patients were encouraged to follow a high-fibre diet containing at least a daily intake of 30 g diet fibre as well as a daily water intake of at least 1.5 L.</li> <li>Indirectness: No indirectness</li> <li>(n=18) Intervention 2: Probiotics/prebiotics - Probiotics. Twice daily 1 sachet of the symbiotic preparation for the first 14 days each month. The symbiotic was a probiotic/prebiotic preparation, each 2.5 g sachet contains viable lyophilized Lactobacillus paracasei sub. paracasei F19.</li> <li>Duration 6 months. Concurrent medication/care: All patients were encouraged to follow a high-fibre diet containing at least a daily intake of 30 g diet fibre as well as a daily water intake of at least 1.5 L. Indirectness: No indirectness</li> <li>(n=16) Intervention 3: No intervention/placebo - No intervention. Control group received no symbiotic. High-fibre diet containing at least a daily intake of 30 g diet fibre as well as a daily water intake of at least 1.5 L. Indirectness: No indirectness: No indirectness</li> </ul>
Funding	Study funded by industry (Part supported by Siffra Farmaceutici)

RESULTS (NUMBERS ANALYSED) AND RISK OF BIAS FOR COMPARISON: SYMBIOTICS (4 SACHETS/DAY) versus SMBIOTICS (2 SACHETS/DAY)

Protocol outcome 1: Symptom control (pain relief)

- Actual outcome: Pain lasting <24 hours (VAS score) at 6 months; Group 1: mean 0.6 (SD 0.9); n=13, Group 2: mean 1.9 (SD 2.2); n=15; VAS 0-10 Top=High is poor outcome; Comments: Baseline measures: 4 sachets: 2.2±2.1; 2 sachets: 3.7±3.5

Risk of bias: All domain - Verv high. Selection - High. Blinding - High. Incomplete outcome data - Low. Outcome reporting - Low. Measurement - Low. Crossover - Low:

Indirectness of outcome: No indirectness ; Baseline details: Some differences in baseline pain scores.; Group 1 Number missing: 3; Group 2 Number missing: 3 - Actual outcome: Bloating (VAS score) at 6 months; Group 1: mean 1.8 (SD 2.1); n=13, Group 2: mean 2.3 (SD 2); n=15; VAS 0-10 Top=High is poor outcome Risk of bias: All domain - Very high, Selection - High, Blinding - High, Incomplete outcome data - Low, Outcome reporting - Low, Measurement - Low, Crossover - Low; Indirectness of outcome: No indirectness ; Baseline details: Some differences in baseline pain scores.; Group 1 Number missing: 3; Group 2 Number missing: 3

#### RESULTS (NUMBERS ANALYSED) AND RISK OF BIAS FOR COMPARISON: SYMBIOTICS (4 SACHETS/DAY) versus NO INTERVENTION

#### Protocol outcome 1: Symptom control (pain relief)

- Actual outcome: Pain lasting <24 hours (VAS score) at 6 months; MD; , Comments: Baseline measures vs 6 months: 4 sachets: 2.2±2.1 vs 0.6±0.9. No change was observed in the control group, values not provided.;

Risk of bias: All domain - Very high, Selection - High, Blinding - High, Incomplete outcome data - Low, Outcome reporting - Low, Measurement - Low, Crossover - Low; Indirectness of outcome: No indirectness ; Baseline details: Some differences in baseline pain scores.; Group 1 Number missing: 3; Group 2 Number missing: 1 - Actual outcome: Bloating (VAS score) at 6 months; MD; , Comments: Baseline measures vs 6 months: 4 sachets:  $3.9\pm2.9$  vs  $1.8\pm2.1$  (p<0.05). No change was observed in the control group, values not provided.;

Risk of bias: All domain - Very high, Selection - High, Blinding - High, Incomplete outcome data - Low, Outcome reporting - Low, Measurement - Low, Crossover - Low; Indirectness of outcome: No indirectness; Baseline details: Some differences in baseline pain scores.; Group 1 Number missing: 3; Group 2 Number missing: 1

#### RESULTS (NUMBERS ANALYSED) AND RISK OF BIAS FOR COMPARISON: SMBIOTICS (2 SACHETS/DAY) versus NO INTERVENTION

Protocol outcome 1: Symptom control (pain relief)

- Actual outcome: Pain lasting <24 hours (VAS score) at 6 months; MD; , Comments: Baseline measures vs 6 months: 2 sachets: 3.7±3.5 vs 1.9±2.2 (p=0.23). No change was observed in the control group, values not provided.;

Risk of bias: All domain - Very high, Selection - High, Blinding - High, Incomplete outcome data - Low, Outcome reporting - Low, Measurement - Low, Crossover - Low; Indirectness of outcome: No indirectness ; Baseline details: Some differences in baseline pain scores.; Group 1 Number missing: 3; Group 2 Number missing: 1 - Actual outcome: Bloating (VAS score) at 6 months; MD; , Comments: Baseline measures vs 6 months: 2 sachets: 4.6±2.6 vs 2.3±2.0 (p<0.05). No change was observed in the control group, values not provided.;

Risk of bias: All domain - Very high, Selection - High, Blinding - High, Incomplete outcome data - Low, Outcome reporting - Low, Measurement - Low, Crossover - Low; Indirectness of outcome: No indirectness; Baseline details: Some differences in baseline pain scores.; Group 1 Number missing: 3; Group 2 Number missing: 1

Protocol outcomes not reported by the study	Quality of life ; Progression of disease: hospitalisation; Progression of disease: need for surgery ; Progression of disease:
	complications (infections, abscesses, perforation) ; Symptom control (bowel habit) ; Mortality ; Side effects of
	antibiotics: nausea and vomiting ; Side effects of antibiotics: diarrhoea; Side effects of antibiotics: infections related to
	antibiotics ; Progression of disease: acute diverticulitis

Study	Brodribb 1977 <sup>4</sup>
Study type	RCT (Patient randomised; Parallel)
Number of studies (number of participants)	1 (n=18)
Countries and setting	Conducted in United Kingdom; Setting: Secondary care
Line of therapy	Mixed line
Duration of study	Intervention + follow up: 3 months
Method of assessment of guideline condition	Adequate method of assessment/diagnosis
Stratum	Overall
Subgroup analysis within study	Not applicable
Inclusion criteria	Large bowel symptoms and the radiological changes of diverticular disease
Exclusion criteria	Evidence of complications or other colonic disorders. Receiving treatment at the time of the study.
Recruitment/selection of patients	Referred from the general surgeons and the gastroenterological clinic.
Age, gender and ethnicity	Age - Other: Not reported. Gender (M:F): 9/9. Ethnicity: Not reported
Further population details	
Indirectness of population	No indirectness
Interventions	(n=9) Intervention 1: High fibre diet . Bran crispbread supplying 6.7g of dietary fibre. Dietary regimen not reported. Duration 3 months. Concurrent medication/care: No treatment. Indirectness: No indirectness
	(n=9) Intervention 2: No intervention/placebo - Placebo. Wheat crispbread supplying 0.6g of dietary fibre. Dietary regimen not reported. Duration 3 months. Concurrent medication/care: No treatment. Indirectness: No indirectness
Funding	No funding

RESULTS (NUMBERS ANALYSED) AND RISK OF BIAS FOR COMPARISON: HIGH FIBRE DIET versus PLACEBO

Protocol outcome 1: Symptom control (pain relief)

- Actual outcome: Pain score at 3 months; MD; -7.5 (p value: 0.02) 0-15 Top=High is poor outcome, Comments: High fibre symptom change: from 11.1 to 1.1 (-10) Control symptom change: from 12.7 to 10.2 (-2.5);

Risk of bias: All domain - Very high, Selection - Very high, Blinding - Low, Incomplete outcome data - Low, Outcome reporting - Low, Measurement - Low, Crossover - Low; Indirectness of outcome: No indirectness ; Baseline details: Demographic data not reported; Group 1 Number missing: ; Group 2 Number missing:

Protocol outcome 2: Symptom control (bowel habit)

- Actual outcome: Total symptom score at 3 months; MD; (p value: <0.002) 0-50 Top=High is poor outcome, Comments: High fibre symptom change: from 34.3 to 8.1 (-26.2)

Control symptom change: from 42.0 to 35.1 (-6.9);

Risk of bias: All domain - Very high, Selection - Very high, Blinding - Low, Incomplete outcome data - Low, Outcome reporting - Low, Measurement - Low, Crossover - Low; Indirectness of outcome: No indirectness; Baseline details: Demographic data not reported; Group 1 Number missing: ; Group 2 Number missing:

- Actual outcome: Dyspeptic score at 3 months; Mean; -4.6 (p value : Not significant) Top=High is poor outcome, Comments: High fibre symptom change: from 11.4 to 3.7 (-7.7)

Control symptom change: from 14.7 to 11.6 (-3.1);

Risk of bias: All domain - Very high, Selection - Very high, Blinding - Low, Incomplete outcome data - Low, Outcome reporting - Low, Measurement - Low, Crossover - Low; Indirectness of outcome: No indirectness ; Baseline details: Demographic data not reported; Group 1 Number missing: ; Group 2 Number missing: - Actual outcome: Bowel dysfunction score at 3 months; MD; -6.8 (p value: Not significant), Comments: High fibre symptom change: from 11.7 to 3.3 (-8.4) Control symptom change: from 14.9 to 13.3 (-1.6));

Risk of bias: All domain - Very high, Selection - Very high, Blinding - Low, Incomplete outcome data - Low, Outcome reporting - Low, Measurement - Low, Crossover - Low; Indirectness of outcome: No indirectness ; Baseline details: Demographic data not reported; Group 1 Number missing: ; Group 2 Number missing:

Protocol outcomes not reported by the study

Quality of life ; Progression of disease: hospitalisation ; Progression of disease: need for surgery ; Progression of disease: complications (infections, abscesses, perforation) ; Mortality ; Side effects of antibiotics: nausea and vomiting ; Side effects of antibiotics: diarrhoea ; Side effects of antibiotics: infections related to antibiotics ; Progression of disease: acute diverticulitis

 $\bigcirc$ 

Study	Colecchia 2007 <sup>10</sup>
Study type	RCT (Patient randomised; Parallel)
Number of studies (number of participants)	1 (n=307)
Countries and setting	Conducted in Italy; Setting:
Line of therapy	1st line
Duration of study	Intervention + follow up: 24 months
Method of assessment of guideline condition	Adequate method of assessment/diagnosis: Diagnosis of diverticular disease was performed by colonoscopy in 46.2% of patients treated with Rifaximin and in 53.7% of patients treated with fibers, and by barium enema in 60.9% and 48.8% of patients, respectively
Stratum	Overall
Subgroup analysis within study	Not applicable
Inclusion criteria	Age between 40 and 80 years, endoscopic or radiological evidence of diverticular disease of the sigmoid and/or descending colon, presence of symptoms attributable to the diverticular disease of the colon such as lower abdominal pain/discomfort, bloating, tenesmus, diarrhea and abdominal tenderness. Patients who referred the continuous presence of three, or more, of these symptoms for at least 1 month before the enrolment entered in the study.
Exclusion criteria	Presence of a solitary diverticulum of the right colon, signs of complicated diverticular disease, previous colonic surgery, neoplastic or haematological diseases, immunodeficiency, pregnancy and questionable ability to cooperate. Patients who assumed antibiotics in the previous 4 weeks were also excluded.
Recruitment/selection of patients	Consecutive patients
Age, gender and ethnicity	Age - Mean (SD): Rifaximin + fibre group: 63.6 (11.7); fibre group: 60.7 (12.5). Gender (M:F): 118/198. Ethnicity: Not stated
Further population details	
Extra comments	Five clinical variables (lower abdominal pain/discomfort, bloating, tenesmus, diarrhea and abdominal tenderness) were graded according to the following scale: 0 = no symptoms; 1 = mild symptoms, easily tolerated; 2 = moderate symptoms, sufficient to cause interference with normal daily activities; 3 = severe, incapacitating symptoms, with inability to perform normal daily activities. Consequently the global score could range from 0 (absence of symptoms) to 15 (presence of all symptoms with the higher degree of severity).
Indirectness of population	No indirectness

Interventions	(n=184) Intervention 1: Combination of interventions - Fibre supplement + antibiotic. Rifaximin (400 mg twice a day for 7 d every month) plus dietary fibre supplementation (at least 20 gr/d). Duration 24 months. Concurrent medication/care: Not stated. Indirectness: No indirectness
	(n=123) Intervention 2: High fibre diet . Dietary fibre supplementation (at least 20 gr/d). Duration 24 months. Concurrent medication/care: Not stated. Indirectness: No indirectness
Funding	Funding not stated
RESULTS (NUMBERS ANALYSED) AND RISK OF B	IAS FOR COMPARISON: FIBRE SUPPLEMENT + ANTIBIOTIC versus HIGH FIBRE DIET
Protocol outcome 1: Progression of disease: acu	
- Actual outcome: Diverticulitis at 24 months; G Bisk of hias: All domain - High Selection - Low F	
Risk of bias: All domain - High, Selection - Low, Blinding - High, Incomplete outcome data - Low, Outcome reporting - Low, Measurement - Low, Crossover - Low; Indirectness of outcome: No indirectness ; Group 1 Number missing: 25; Group 2 Number missing: 23	
Protocol outcome 2: Progression of disease: cor	mplications (infections, abscesses, perforation)
- Actual outcome: Rectal bleeding at 24 months	
	Blinding - High, Incomplete outcome data - Low, Outcome reporting - Low, Measurement - Low, Crossover - Low; Ip 1 Number missing: 25; Group 2 Number missing: 23
Protocol outcome 3: Symptom control (pain reli	ief)
Risk of bias: All domain - High, Selection - Low, I	s; Group 1: mean 1 (SD 0.7); n=184, Group 2: mean 2.4 (SD 1.7); n=123; Global score 0-15 Top=High is poor outcome Blinding - High, Incomplete outcome data - Low, Outcome reporting - Low, Measurement - Low, Crossover - Low; Ip 1 Number missing: 25; Group 2 Number missing: 23
Protocol outcome 4: Side effects of antibiotics:	nausea and vomiting
- Actual outcome: Side effects (mainly represented by nausea, headache and weakness) at 24 months; Group 1: 4/184, Group 2: 3/123	
-	Blinding - High, Incomplete outcome data - Low, Outcome reporting - Low, Measurement - Low, Crossover - Low; Ip 1 Number missing: 25; Group 2 Number missing: 23
Protocol outcomes not reported by the study	Quality of life ; Progression of disease: need for surgery ; Symptom control (bowel habit) ; Mortality ; Side effects of antibiotics: diarrhoea ; Side effects of antibiotics: infections related to antibiotics ; Progression of disease:

Study	Comparato 2007 <sup>11</sup>
Study type	RCT (Patient randomised; Parallel)
Number of studies (number of participants)	1 (n=268)
Countries and setting	Conducted in Italy; Setting: Gastroenterological Unit
Line of therapy	Mixed line
Duration of study	Intervention time: 12 months
Method of assessment of guideline condition	Adequate method of assessment/diagnosis: Diagnosed by double contrast barium enema and/or colonoscopy.
Stratum	Overall
Subgroup analysis within study	Not applicable
Inclusion criteria	Aged between 18 and 85 years; endoscopic and/or radiologic evidence of diverticular disease (with presence of more than five diverticula) of the left colon; and presence of symptoms attributable to diverticular disease of the colon such as upper and/or lower abdominal pain/discomfort, bloating, tenesmus, diarrhea, abdominal tenderness, nausea, emesis, fever, dysuria, and bleeding. Only patients who experienced two or more symptoms for at least 1 month before the enrollment were admitted to the study.
Exclusion criteria	Solitary diverticulum of the colon; signs of diverticulitis; previous colonic surgery; concomitant colonic or extracolonic cancer; use of antibiotics in the previous 4 weeks; chronic hematological and/or hepatic and/or renal diseases; immunodeficiency; pregnancy, or lactation; proven intolerance to rifaximin or mesalazine; and a questionable ability to cooperate.
Recruitment/selection of patients	Consecutive outpatients recruited from Gastroenterological Unit from January 2003 to December 2004
Age, gender and ethnicity	Age - Mean (range): 66.1 (31-81). Gender (M:F): 122/146. Ethnicity: Not reported
Further population details	
Extra comments	Outpatients with uncomplicated diverticular disease of the colon, diagnosed by double contrast barium enema and/or colonoscopy. Twelve clinical variables (upper abdominal pain/discomfort, lower abdominal pain/discomfort, bloating, tenesmus, diarrhea, abdominal tenderness, fever, general illness, nausea, emesis, dysuria, bleeding were graded as 0 = no symptom; 1 = mild, symptoms easily tolerated; 2 = moderate, symptoms sufficient to cause interference with usual daily activities; and 3 = severe, incapacitating symptoms with inability to perform normal activities. Patients were invited to return for interim visits whenever they considered it necessary. The Global Symptomatic Score (GSS), calculated as the sum of each symptom score, was assigned to each patient at every clinical evaluation (maximum score = 36).

Diverticular Disease: DRAFT FOR CONSULTATION Diverticular disease

Indirectness of population	No indirectness
Interventions	<ul> <li>(n=66) Intervention 1: Antibiotics - Rifaximin. Rifaximin, 200mg bid for 10 days every month. Duration 12 months. Concurrent medication/care: Usual care. No selective dietary regimen was prescribed at entry except the recommendation of a high-fiber diet. Indirectness: No indirectness</li> <li>(n=69) Intervention 2: Antibiotics - Rifaximin. Rifaximin, 400mg bid for 10 days every month. Duration 12 months. Concurrent medication/care: Usual care. No selective dietary regimen was prescribed at entry except the recommendation of a high-fiber diet. Indirectness: No indirectness</li> <li>(n=66) Intervention 3: Aminosalicylates - Mesalazine. Mesalazine, 400mg bid for 10 days every month. Duration 12 months. Concurrent medication/care: Usual care. No selective dietary regimen was prescribed at entry except the recommendation of a high-fiber diet. Indirectness: No indirectness</li> <li>(n=66) Intervention 3: Aminosalicylates - Mesalazine. Mesalazine, 400mg bid for 10 days every month. Duration 12 months. Concurrent medication/care: Usual care. No selective dietary regimen was prescribed at entry except the recommendation of a high-fiber diet. Indirectness: No indirectness</li> <li>(n=67) Intervention 4: Aminosalicylates - Mesalazine. Mesalazine, 400mg bid for 10 days every month. Duration 12 months. Concurrent medication/care: Usual care. No selective dietary regimen was prescribed at entry except the recommendation of a high-fiber diet. Indirectness: No indirectness</li> <li>(n=135) Intervention 5: Antibiotics - Rifaximin. Rifaximin, 200mg or 400mg bid for 10 days every month. Duration 12 months. Concurrent medication/care: Usual care. No selective dietary regimen was prescribed at entry except the recommendation of a high-fiber diet. Indirectness: No indirectness</li> <li>(n=135) Intervention 5: Antibiotics - Rifaximin. Rifaximin, 200mg or 400mg bid for 10 days every month. Duration 12 months. Concurrent medication/care: Usual care. No selective dietary regimen was prescribed at entry except the recommendation</li></ul>
	except the recommendation of a high-fiber diet. Indirectness: No indirectness
Funding	Academic or government funding (Roberto Farini Foundation for Gastroenterological Research.)

RESULTS (NUMBERS ANALYSED) AND RISK OF BIAS FOR COMPARISON: RIFAXIMIN (LOW DOSE) versus RIFAXIMIN (HIGH DOSE)

Protocol outcome 1: Symptom control (bowel habit)

- Actual outcome: Global symptom score at 12 months; Group 1: mean 7.5 (SD 3.27); n=59,

Risk of bias: All domain - Very high, Selection - High, Blinding - High, Incomplete outcome data - Low, Outcome reporting - Low, Measurement - Low, Crossover - Low; Indirectness of outcome: No indirectness ; Group 1 Number missing: 7, Reason: Dropout (3), side effects (2), diverticulitis (2); Group 2 Number missing: 7, Reason: Dropout (3), side effects (3), diverticulitis (1) RESULTS (NUMBERS ANALYSED) AND RISK OF BIAS FOR COMPARISON: MESALAZINE (LOW DOSE) versus MESALAZINE (HIGH DOSE)

Protocol outcome 1: Symptom control (bowel habit)

- Actual outcome: Global symptom score at 12 months; Group 1: mean 3.61 (SD 1.89); n=61,

Risk of bias: All domain - Very high, Selection - High, Blinding - High, Incomplete outcome data - Low, Outcome reporting - Low, Measurement - Low, Crossover - Low; Indirectness of outcome: No indirectness ; Group 1 Number missing: 5, Reason: Dropout (3), side effects (1), diverticulitis (1); Group 2 Number missing: 5, Reason: Dropout (3), side effects (2), diverticulitis (0)

RESULTS (NUMBERS ANALYSED) AND RISK OF BIAS FOR COMPARISON: RIFAXIMIN versus MESALAZINE

Protocol outcome 1: Symptom control (bowel habit)

- Actual outcome: Global symptom score at 12 months; Group 1: mean 7.3 (SD 3.51); n=121,

Risk of bias: All domain - Very high, Selection - High, Blinding - High, Incomplete outcome data - Low, Outcome reporting - Low, Measurement - Low, Crossover - Low; Indirectness of outcome: No indirectness ; Group 1 Number missing: 14, Reason: Dropout (6), side effects (5), diverticulitis (3); Group 2 Number missing: 10, Reason: Dropout (6), side effects (3), diverticulitis (1)

Protocol outcomes not reported by the study

Quality of life ; Progression of disease: hospitalisation ; Progression of disease: need for surgery ; Progression of disease: complications (infections, abscesses, perforation) ; Symptom control (pain relief) ; Mortality ; Side effects of antibiotics: nausea and vomiting ; Side effects of antibiotics: diarrhoea ; Side effects of antibiotics: infections related to antibiotics ; Progression of disease: acute diverticulitis

 $\odot$ 

Study	Hodgson 1977 <sup>20</sup>
Study type	RCT (Patient randomised; Parallel)
Number of studies (number of participants)	1 (n=30)
Countries and setting	Conducted in United Kingdom; Setting: Hospital
Line of therapy	1st line
Duration of study	Intervention + follow up: 3 months
Method of assessment of guideline condition	Adequate method of assessment/diagnosis: Barium enema
Stratum	Overall
Subgroup analysis within study	Not applicable
Inclusion criteria	Not stated
Exclusion criteria	Not stated
Recruitment/selection of patients	Consecutive patients referred by GP to hospital for confirmation of diverticular disease
Age, gender and ethnicity	Age - Mean (range): Female: 63.8 (47-85); male: 56.8 (30-72). Gender (M:F): Define. Ethnicity: Not stated
Further population details	
Extra comments	A proforma containing 26 questions to include symptoms, signs and the barium enema results was used to standardize history taking and examination. Each question was subdivided to indicate differing degrees of severity, or the simple yes/no format was adopted and the resulting 88 items were given a score ranging from 0-6. Scoring was arranged so that the maximum score was 50, indicating that the patient had severe symptoms and signs.
Indirectness of population	No indirectness
Interventions	(n=16) Intervention 1: Laxatives. Methylcellulose B.P. (Celevac) 500 mg, two tablets daily. Duration 3 months. Concurrent medication/care: Not stated. Indirectness: No indirectness
	(n=11) Intervention 2: No intervention/placebo - Placebo. 2 tablets daily. Each tablets consisted of light magnesium carbonate, 100 mg; soluble (modified maize) starch 200 mg; maize starch, 50 mg; sucrose, 50 mg; acacia powder, 220 mg. Duration 3 months. Concurrent medication/care: Not stated. Indirectness: No indirectness
Funding	Study funded by industry (WB pharmaceutical provided placebo tablets, methylcellulose (Celevac) tablets and a grant for the trial. )

#### RESULTS (NUMBERS ANALYSED) AND RISK OF BIAS FOR COMPARISON: LAXATIVES versus PLACEBO

Protocol outcome 1: Symptom control (pain relief)

- Actual outcome: Score (based on signs and symptoms) at 3 months; Group 1: mean 13 (SD 4.2); n=16,

Risk of bias: All domain - Very high, Selection - High, Blinding - High, Incomplete outcome data - Low, Outcome reporting - Low, Measurement - Low, Crossover - Low; Indirectness of outcome: No indirectness ; Group 1 Number missing: ; Group 2 Number missing:

Protocol outcomes not reported by the study

Quality of life ; Progression of disease: hospitalisation ; Progression of disease: need for surgery ; Progression of disease: complications (infections, abscesses, perforation) ; Symptom control (bowel habit) ; Mortality ; Side effects of antibiotics: nausea and vomiting ; Side effects of antibiotics: diarrhoea ; Side effects of antibiotics: infections related to antibiotics ; Progression of disease: acute diverticulitis

Study	Kruis 2013 <sup>23</sup>
Study type	RCT (Patient randomised; Parallel)
Number of studies (number of participants)	1 (n=117)
Countries and setting	Conducted in Germany; Setting: Not stated
Line of therapy	1st line
Duration of study	Intervention + follow up: 6 weeks
Method of assessment of guideline condition	Adequate method of assessment/diagnosis
Stratum	Overall
Subgroup analysis within study	Not applicable
Inclusion criteria	age 45–80 years; diagnosis of DD with acute pain without serious complications (e.g. peritonitis, abscess, fistula, visible blood on stool not originating from haemorrhoids, ileus, stenosis); lower abdominal pain of moderate or severe intensity on at least four of the previous 7 days before study inclusion; a minimum of four diverticula observed on endoscopy (at least flexible sigmoidoscopy) examination at baseline; and at least four of eight specified symptoms present for at least the previous 2 days before inclusion and still present at study inclusion (i.e. abdominal pain localised mainly in the lower left part of the abdomen; abdominal pain enhanced after meals; abdominal pain decreased after defaecation or wind; bloating; constipation defined as 22 defaecations/week; diarrhoea, defined as >3 loose stools per day; a sensation of incomplete evacuation after defaecation; and painful lower left abdomen at palpation).
Exclusion criteria	chronic inflammatory bowel disease (Crohn's disease or ulcerative colitis); fever (>38.0 °C by axillary measurement) or other signs of serious complications; a medical history of severe renal disease, defined as serum creatinine >1.5 mg/dL; known intolerance to the study medication; or a requirement for prohibited concomitant medication.
Recruitment/selection of patients	Consecutive patients
Age, gender and ethnicity	Age - Mean (SD): Mesalazine group: 62.8 (8.6); placebo group: 61.9 (8.6). Gender (M:F): 43/74. Ethnicity: Not stated
Further population details	
Extra comments	No concomitant administration of any other drugs for treatment of gastrointestinal tract disorders was permitted that could affect the results or interfere with the study medication, with the exception of short-acting spasmolytics (e.g. butylscopolaminiumbromide) and short-acting analgesics (e.g. paracetamol). Opioids were prohibited. Patient demographics were similar between treatment groups. Both treatment groups were comparable

	with respect to histological and sigmoidoscopic assessments of the diverticula, but there was a nonsignificant trend to a lower proportion of patients with diverticula in the descending colon in the mesalazine group (19.6% vs. 34.4% in the placebo arm, $P = 0.073$ ). The combined symptom score at baseline was approximately 10% higher in the mesalazine group vs. the placebo cohort (365.8 $\textcircled{2}$ 115.4 vs. 330.8 $\textcircled{2}$ 109.8, $P = 0.091$ ). The mean score for the straining scale (pressing on defaecation) was significantly higher in the mesalazine arm (Table 1). At least one of three inflammatory parameters [erythrocyte sedimentation rate (ESR), C-reactive protein (CRP) or leucocytes] was elevated in 37.5% (21/56) of patients in the mesalazine group and in 41.0% (25/61) of patients in the placebo group (P = 0.700).
Indirectness of population	
Interventions	<ul> <li>(n=56) Intervention 1: Aminosalicylates - Mesalazine. 1000 mg t.d.s. Salofalk granules, Dr Falk Pharma GmbH. Duration 6 weeks. Concurrent medication/care: All patients were instructed to follow nutritional recommendations including consumption of meals rich in fibre and adequate intake of liquids (at least 2 L/day). 12 of 56 patients (21.4%) in the mesalazine group arm used concomitant analgesics or spasmolytics. Indirectness: No indirectness</li> <li>(n=61) Intervention 2: No intervention/placebo - Placebo. 1000 mg t.d.s. Duration 6 weeks. Concurrent medication/care: All patients were instructed to follow nutritional recommendations including consumption of meals rich in fibre and adequate intake of follow nutritional recommendations including consumption of meals rich in fibre and adequate intake of solve to follow nutritional recommendations including consumption of meals rich in fibre and adequate intake of liquids (at least 2 L/day). 21 of 61 patients (34.4%) in the placebo arm used concomitant analgesics or spasmolytics. No indirectness</li> </ul>
Funding	Study funded by industry (Dr Falk Pharma GmbH, Freiburg, Germany)

RESULTS (NUMBERS ANALYSED) AND RISK OF BIAS FOR COMPARISON: MESALAZINE versus PLACEBO

Protocol outcome 1: Symptom control (pain relief)

- Actual outcome: Differences in Aminosalicylate intensity from baseline to week 4 at 4 weeks; Median (range): -37 (-95-25) mesalazine; -33 (-7--24) placebo); Risk of bias: All domain - High, Selection - Low, Blinding - Low, Incomplete outcome data - Low, Outcome reporting - High, Measurement - Low, Crossover - Low; Indirectness of outcome: No indirectness; Group 1 Number missing: 14, Reason: Not stated; Group 2 Number missing: 5, Reason: Not stated

Protocol outcome 2: Mortality

- Actual outcome: Mortality at 6 weeks; Group 1: 0/56, Group 2: 0/61

Risk of bias: All domain - High, Selection - Low, Blinding - Low, Incomplete outcome data - Low, Outcome reporting - High, Measurement - Low, Crossover - Low; Indirectness of outcome: No indirectness ; Group 1 Number missing: 14, Reason: Not stated; Group 2 Number missing: 5, Reason: Not stated

Protocol outcomes not reported by the study Quality of life : Progression of disease: hospitalisation : Progression of disease: need for surgery : Progression of

disease: complications (infections, abscesses, perforation); Symptom control (bowel habit); Side effects of antibiotics: nausea and vomiting; Side effects of antibiotics: diarrhoea; Side effects of antibiotics: infections related to antibiotics; Progression of disease: acute diverticulitis

Diverticular Disease: DRAFT FOR CONSULTATION Diverticular disease

Study	Kvasnovsky 2017 <sup>24</sup>
Study type	RCT ( randomised; Parallel)
Number of studies (number of participants)	1 (n=143)
Countries and setting	Conducted in United Kingdom; Setting: King's College Hospital
Line of therapy	Mixed line
Duration of study	Intervention + follow up: 3 months
Method of assessment of guideline condition	Adequate method of assessment/diagnosis: Diagnosis by colonoscopy and/or CT scan
Stratum	Overall
Subgroup analysis within study	Not applicable
Inclusion criteria	Patients presenting with persistent abdominal symptoms (of at least 3 months duration) with an established diagnosis of uncomplicated diverticulosis (by colonoscopy and/or CT scar)
Exclusion criteria	Previous diagnosis of IBS, surgery for diverticulitis, right sided diverticulitis, predominant bleeding symptoms, complicated diverticulitis, co-existing inflammatory bowel disease.
Recruitment/selection of patients	Consecutive patients attending Diverticular Disease Clinic and King's College Hospital recruited.
Age, gender and ethnicity	Age - Mean (range): 61.8 (52-72). Gender (M:F): 45/98. Ethnicity: White: 62%; Black: 29%; Other: 9%
Further population details	
Extra comments	
Indirectness of population	No indirectness
Interventions	<ul> <li>(n=71) Intervention 1: Probiotics/prebiotics - Probiotics. Symprove (contains four strains of bacteria) in a water-based suspension of barley extract. To be taken at 1mL/kg each morning. Duration 3 months. Concurrent medication/care: Usual care. Indirectness: No indirectness</li> <li>(n=72) Intervention 2: No intervention/placebo - Placebo. Placebo drink matched for appearance and taste. To be taken</li> </ul>
	every morning. Duration 3 months. Concurrent medication/care: Usual care. Indirectness: No indirectness
Funding	Academic or government funding (Authors funded by King's College Hospital)

RESULTS (NUMBERS ANALYSED) AND RISK OF BIAS FOR COMPARISON: PROBIOTICS versus PLACEBO

Protocol outcome 1: Symptom control (pain relief)

- Actual outcome: Abdominal pain at 3 months; Group 1: mean -0.7 (SD 1.6); n=56,

Risk of bias: All domain - High, Selection - Low, Blinding - Low, Incomplete outcome data - High, Outcome reporting - Low, Measurement - Low, Crossover - Low; Indirectness of outcome: No indirectness ; Group 1 Number missing: 15, Reason: Lost to follow-up, adverse events, life circumstances (not related to trial); Group 2 Number missing: 8, Reason: Lost to follow-up, adverse events, life circumstances (not related to trial)

- Actual outcome: Back pain at 3 months; Group 1: mean -0.5 (SD 2.2); n=56,

Risk of bias: All domain - High, Selection - Low, Blinding - Low, Incomplete outcome data - High, Outcome reporting - Low, Measurement - Low, Crossover - Low; Indirectness of outcome: No indirectness ; Group 1 Number missing: 15, Reason: Lost to follow-up, adverse events, life circumstances (not related to trial); Group 2 Number missing: 8, Reason: Lost to follow-up, adverse events, life circumstances (not related to trial)

- Actual outcome: Abdominal pain (likelihood of daily frequency of symptom) at 3 months; OR; 0.61 (95%CI 0.25 to 1.5) (p value: 0.28);

Risk of bias: All domain - High, Selection - Low, Blinding - Low, Incomplete outcome data - High, Outcome reporting - Low, Measurement - Low, Crossover - Low; Indirectness of outcome: No indirectness ; Group 1 Number missing: 15, Reason: Lost to follow-up, adverse events, life circumstances (not related to trial); Group 2 Number missing: 8, Reason: Lost to follow-up, adverse events, life circumstances (not related to trial)

- Actual outcome: Back pain (likelihood of daily frequency of symptom) at 3 months; OR; 0.33 (95%CI 0.11 to 0.99) (p value: 0.047);

Risk of bias: All domain - High, Selection - Low, Blinding - Low, Incomplete outcome data - High, Outcome reporting - Low, Measurement - Low, Crossover - Low; Indirectness of outcome: No indirectness ; Group 1 Number missing: 15, Reason: Lost to follow-up, adverse events, life circumstances (not related to trial); Group 2 Number missing: 8, Reason: Lost to follow-up, adverse events, life circumstances (not related to trial)

Protocol outcome 2: Symptom control (bowel habit)

- Actual outcome: Constipation at 3 months; Group 1: mean -0.4 (SD 1.3); n=56,

Risk of bias: All domain - High, Selection - Low, Blinding - Low, Incomplete outcome data - High, Outcome reporting - Low, Measurement - Low, Crossover - Low; Indirectness of outcome: No indirectness ; Group 1 Number missing: 15, Reason: Lost to follow-up, adverse events, life circumstances (not related to trial); Group 2 Number missing: 8, Reason: Lost to follow-up, adverse events, life circumstances (not related to trial)

- Actual outcome: Diarrhoea at 3 months; Group 1: mean -0.4 (SD 1.4); n=56,

Risk of bias: All domain - High, Selection - Low, Blinding - Low, Incomplete outcome data - High, Outcome reporting - Low, Measurement - Low, Crossover - Low; Indirectness of outcome: No indirectness ; Group 1 Number missing: 15, Reason: Lost to follow-up, adverse events, life circumstances (not related to trial); Group 2 Number missing: 8, Reason: Lost to follow-up, adverse events, life circumstances (not related to trial)

- Actual outcome: Per rectum bleeding at 3 months; Group 1: mean -0.02 (SD 1.2); n=56,

Risk of bias: All domain - High, Selection - Low, Blinding - Low, Incomplete outcome data - High, Outcome reporting - Low, Measurement - Low, Crossover - Low; Indirectness of outcome: No indirectness ; Group 1 Number missing: 15, Reason: Lost to follow-up, adverse events, life circumstances (not related to trial); Group 2 Number missing: 8, Reason: Lost to follow-up, adverse events, life circumstances (not related to trial)

- Actual outcome: Mucorrhea at 3 months; Group 1: mean -0.1 (SD 1.3); n=56,

Risk of bias: All domain - High, Selection - Low, Blinding - Low, Incomplete outcome data - High, Outcome reporting - Low, Measurement - Low, Crossover - Low; Indirectness of outcome: No indirectness ; Group 1 Number missing: 15, Reason: Lost to follow-up, adverse events, life circumstances (not related to trial); Group 2 Number missing: 8. Reason: Lost to follow-up. adverse events. life circumstances (not related to trial)

- Actual outcome: Dysuria at 3 months; Group 1: mean -0.2 (SD 1.2); n=56,

Risk of bias: All domain - High, Selection - Low, Blinding - Low, Incomplete outcome data - High, Outcome reporting - Low, Measurement - Low, Crossover - Low; Indirectness of outcome: No indirectness ; Group 1 Number missing: 15, Reason: Lost to follow-up, adverse events, life circumstances (not related to trial); Group 2 Number missing: 8, Reason: Lost to follow-up, adverse events, life circumstances (not related to trial)

- Actual outcome: Bloating at 3 months; Group 1: mean -0.8 (SD 1.8); n=56,

Risk of bias: All domain - High, Selection - Low, Blinding - Low, Incomplete outcome data - High, Outcome reporting - Low, Measurement - Low, Crossover - Low; Indirectness of outcome: No indirectness ; Group 1 Number missing: 15, Reason: Lost to follow-up, adverse events, life circumstances (not related to trial); Group 2 Number missing: 8, Reason: Lost to follow-up, adverse events, life circumstances (not related to trial)

- Actual outcome: Constipation (likelihood of daily frequency of symptom) at 3 months; OR; 0.36 (95%CI 0.13 to 1.02) (p value: 0.05);

Risk of bias: All domain - High, Selection - Low, Blinding - Low, Incomplete outcome data - High, Outcome reporting - Low, Measurement - Low, Crossover - Low; Indirectness of outcome: No indirectness ; Group 1 Number missing: 15, Reason: Lost to follow-up, adverse events, life circumstances (not related to trial); Group 2 Number missing: 8, Reason: Lost to follow-up, adverse events, life circumstances (not related to trial)

- Actual outcome: Diarrhoea (likelihood of daily frequency of symptom) at 3 months; OR; 0.49 (95%CI 0.21 to 1.11) (p value: 0.09);

Risk of bias: All domain - High, Selection - Low, Blinding - Low, Incomplete outcome data - High, Outcome reporting - Low, Measurement - Low, Crossover - Low; Indirectness of outcome: No indirectness ; Group 1 Number missing: 15, Reason: Lost to follow-up, adverse events, life circumstances (not related to trial); Group 2 Number missing: 8, Reason: Lost to follow-up, adverse events, life circumstances (not related to trial)

- Actual outcome: Per rectum bleeding (likelihood of daily frequency of symptom) at 3 months; OR; 0.3 (95%CI 0.07 to 1.2) (p value 0.09);

Risk of bias: All domain - High, Selection - Low, Blinding - Low, Incomplete outcome data - High, Outcome reporting - Low, Measurement - Low, Crossover - Low; Indirectness of outcome: No indirectness ; Group 1 Number missing: 15, Reason: Lost to follow-up, adverse events, life circumstances (not related to trial); Group 2 Number missing: 8, Reason: Lost to follow-up, adverse events, life circumstances (not related to trial)

- Actual outcome: Mucorrhea (likelihood of daily frequency of symptom) at 3 months; OR; 0.39 (95%CI 0.14 to 1.07) (p value: 0.07);

Risk of bias: All domain - High, Selection - Low, Blinding - Low, Incomplete outcome data - High, Outcome reporting - Low, Measurement - Low, Crossover - Low; Indirectness of outcome: No indirectness ; Group 1 Number missing: 15, Reason: Lost to follow-up, adverse events, life circumstances (not related to trial); Group 2 Number missing: 8, Reason: Lost to follow-up, adverse events, life circumstances (not related to trial)

- Actual outcome: Dysuria (likelihood of daily frequency of symptom) at 3 months; OR; 0.41 (95%CI 0.14 to 1.18) (p value: 0.1);

Risk of bias: All domain - High, Selection - Low, Blinding - Low, Incomplete outcome data - High, Outcome reporting - Low, Measurement - Low, Crossover - Low; Indirectness of outcome: No indirectness ; Group 1 Number missing: 15, Reason: Lost to follow-up, adverse events, life circumstances (not related to trial); Group 2 Number missing: 8, Reason: Lost to follow-up, adverse events, life circumstances (not related to trial)

- Actual outcome: Bloating (likelihood of daily frequency of symptom) at 3 months; OR; 0.65 (95%CI 0.27 to 1.6) (p value: 0.33);

Risk of bias: All domain - High, Selection - Low, Blinding - Low, Incomplete outcome data - High, Outcome reporting - Low, Measurement - Low, Crossover - Low; Indirectness of outcome: No indirectness ; Group 1 Number missing: 15, Reason: Lost to follow-up, adverse events, life circumstances (not related to trial); Group 2 Number missing: 8, Reason: Lost to follow-up, adverse events, life circumstances (not related to trial)

Protocol outcomes not reported by the study	Quality of life ; Progression of disease: hospitalisation ; Progression of disease: need for surgery ; Progression of
	disease: complications (infections. abscesses. perforation) : Mortality : Side effects of antibiotics: nausea and vomiting :

Side effects of antibiotics: diarrhoea ; Side effects of antibiotics: infections related to antibiotics ; Progression of disease: acute diverticulitis

Study	Lahner 2012 <sup>26</sup>
Study type	RCT (Patient randomised; Parallel)
Number of studies (number of participants)	1 (n=52)
Countries and setting	Conducted in Italy; Setting: Gastroenterology units
Line of therapy	1st line
Duration of study	Intervention + follow up: 6 months
Method of assessment of guideline condition	Adequate method of assessment/diagnosis: To quantify and localize the colonic diverticula, double contrast enema and/or colonoscopy was performed. Symptoms of patients were evaluated by assessing the presence/absence and intensity of abdominal pain lasting more or less than 24 h and the presence/absence and intensity of abdominal bloating. Patients were asked to grade the intensity of abdominal symptoms on a visual analogic scale (VAS)
Stratum	Overall
Subgroup analysis within study	Not applicable
Inclusion criteria	Well-established diagnosis of symptomatic uncomplicated DD, and age ranging from 40 to 80 years.
Exclusion criteria	Presence of less than 5 diverticula, recent history (< 3 mo) or actual clinical evidence of acute diverticulitis, previous colonic surgery, antibiotics, mesalazine, nonsteroidal anti-inflammatory drugs or laxative use during the four weeks before enrolment, coexisting inflammatory bowel disease, diseases with possible small intestine bacterial over-growth, if dyspeptic symptoms were predominant over abdominal symptoms, and when low compliance or motivation could be expected for any reason.
Recruitment/selection of patients	Consecutive outpatients. Cluster randomization
Age, gender and ethnicity	Age - Mean (SD): High fibre + probiotics: 68.1 (8.6); high fibre diet alone: 63.8 (10.3). Gender (M:F): 17/35. Ethnicity: Not stated
Further population details	
Extra comments	Rescue medication was not allowed during the study period. All patients were given an information sheet regarding the content of dietary fibre in commonly consumed fruits, vegetables and cereals, and dietary counselling was performed.
Indirectness of population	No indirectness
Interventions	(n=30) Intervention 1: Combination of interventions - High fibre diet + probiotics/prebiotics. High-fibre diet containing at least 30 g dailv intake of dietarv fibre. Flortec a natural symbiotic agent. consisting of the synergistic combination of

	Lactobacillus paracasei (L. paracasei) B21060 (probiotic component) and arabinogalactan/xylooligosaccharides (prebiotic component).7 g sachet contains 5 × 10^9 colony-forming units viable lyophilized L. paracasei B12060 to dissolve the powder preparation in 100 mL of water once daily and to ingest it immediately 2 h after lunch. Duration 6 months. Concurrent medication/care: Daily water intake of at least 1.5 L. Indirectness: No indirectness (n=22) Intervention 2: High fibre diet . High-fibre diet containing at least 30 g daily intake of dietary fibre. Duration 6 months. Concurrent medication/care: Daily water intake of at least 1.5 L. Indirectness: No indirectness
Funding	Study funded by industry (The study was in part supported by Bracco Spa (Milan, Italy))

RESULTS (NUMBERS ANALYSED) AND RISK OF BIAS FOR COMPARISON: HIGH FIBRE DIET + PROBIOTICS/PREBIOTICS versus HIGH FIBRE DIET

Protocol outcome 1: Symptom control (pain relief)

© NICE 2019. All rights reserved. Subject to Notice of rights

- Actual outcome: Abdominal pain lasting <24 h at 6 months; Group 1: mean 2.2 (SD 0.8); n=30, Group 2: mean 2 (SD 1.9); n=72; VAS 0-10 Top=High is poor outcome Risk of bias: All domain - High, Selection - High, Blinding - High, Incomplete outcome data - Low, Outcome reporting - Low, Measurement - Low, Crossover - Low; Indirectness of outcome: No indirectness ; Group 1 Number missing: 3, Reason: New onset constipation; worsening of abdominal symptoms ; Group 2 Number missing: 0, Reason: NA

- Actual outcome: Abdominal pain lasting >24 h at 6 months; Group 1: mean 4.5 (SD 2.1); n=30, Group 2: mean 5.5 (SD 3.5); n=22; VAS 0-10 Top=High is poor outcome; Comments:

Risk of bias: All domain - High, Selection - High, Blinding - High, Incomplete outcome data - Low, Outcome reporting - Low, Measurement - Low, Crossover - Low; Indirectness of outcome: No indirectness ; Group 1 Number missing: 3, Reason: New onset constipation; worsening of abdominal symptoms ; Group 2 Number missing: 0, Reason: NA

Protocol outcomes not reported by the study	Quality of life ; Progression of disease: hospitalisation ; Progression of disease: need for surgery ; Progression of
	disease: complications (infections, abscesses, perforation) ; Symptom control (bowel habit) ; Mortality ; Side effects of
	antibiotics: nausea and vomiting ; Side effects of antibiotics: diarrhoea ; Side effects of antibiotics: infections related to
	antibiotics ; Progression of disease: acute diverticulitis

Study	Latella 2003 <sup>28</sup>
Study type	RCT (Patient randomised; Parallel)
Number of studies (number of participants)	1 (n=968)
Countries and setting	Conducted in Italy; Setting: 16 Italian cooperative centers
Line of therapy	1st line
Duration of study	Intervention + follow up: 12 months
Method of assessment of guideline condition	Adequate method of assessment/diagnosis
Stratum	Overall
Subgroup analysis within study	Not applicable
Inclusion criteria	Age between 40 and 80 years, endoscopic or radiological evidence of diverticular disease of the sigmoid and/or descending colon, and the presence of troublesome symptoms attributable to the diverticular disease of the colon such as upper and/or lower abdominal pain/discomfort, bloating, tenesmus, diarrhea, and abdominal tenderness. Only patients who had continuously had three or more of these symptoms for at least 1 month (immediately before the trial) entered in the study.
Exclusion criteria	Solitary diverticulum of the colon, signs of diverticulitis, previous colonic surgery, concomitant colonic or extracolonic cancer, use of antibiotics in the previous 4 weeks, hematological disease, immunodeficiency, pregnancy, questionable ability to cooperate, and inability to give informed consent according to the Helsinki Declaration.
Recruitment/selection of patients	Consecutive outpatients
Age, gender and ethnicity	Age - Mean (SD): Fibre+antibiotics: 62.8 (12.6); fibre: 62.9 (11.7). Gender (M:F): Define. Ethnicity: Not stated
Further population details	
Extra comments	Patients who developed complications (diverticulitis, rectal bleeding) or side effects (evaluated by an interview questionnaire and a clinic visit) were withdrawn from the study. Patients who voluntarily stopped the treatment or were lost to follow-up were considered drop-outs.
Indirectness of population	No indirectness
Interventions	(n=595) Intervention 1: Combination of interventions - Fibre supplement + antibiotic. 4 g/day glucomannan (Dicoman 5, Dicofarm, Rome, Italy) + 400 mg rifaximin (Normix, Alfa Wassermann, Bologna, Italy) twice daily for 7 days every month. Duration 12 months. Concurrent medication/care: NA. Indirectness: No indirectness (n=373) Intervention 2: High fibre diet - High fibre diet (soluble). Glucomannan (Dicoman 5, Dicofarm, Rome, Italy) 4

Funding

Study funded by industry (This study is supported, in part, by Alfa Wassermann, Bologna, Italy.)

#### RESULTS (NUMBERS ANALYSED) AND RISK OF BIAS FOR COMPARISON: FIBRE SUPPLEMENT + ANTIBIOTIC versus HIGH FIBRE DIET (SOLUBLE)

Protocol outcome 1: Progression of disease: acute diverticulitis (Clinical, laboratory, and radiological examination)

- Actual outcome: Diverticulitis at 12 months; Group 1: 6/595, Group 2: 11/373

Risk of bias: All domain - Low, Selection - Low, Blinding - High, Incomplete outcome data - Low, Outcome reporting - Low, Measurement - Low, Crossover - Low; Indirectness of outcome: No indirectness ; Group 1 Number missing: 37, Reason: 10 side effect; 19 drop outs; 8 complications; Group 2 Number missing: 27, Reason: 5 side effect; 10 drop outs; 12 complications

Protocol outcome 2: Progression of disease: complications (infections, abscesses, perforation)

- Actual outcome: Complications (rectal bleeding) at 12 months; Group 1: 2/595, Group 2: 1/373

Risk of bias: All domain - Low, Selection - Low, Blinding - High, Incomplete outcome data - Low, Outcome reporting - Low, Measurement - Low, Crossover - Low; Indirectness of outcome: No indirectness ; Group 1 Number missing: 37, Reason: 10 side effect; 19 drop outs; 8 complications; Group 2 Number missing: 27, Reason: 5 side effect; 10 drop outs; 12 complications

Protocol outcome 3: Symptom control (pain relief)

- Actual outcome: Global symptomatic score at 12 months; Group 1: mean 1 (SD 0.9); n=595, Group 2: mean 2 (SD 1.1); n=373; Comments: 6 clinical variables are considered : upper abdominal pain/discomfort, lower abdominal pain/discomfort, bloating, tenesmus, diarrhea, and abdominal tenderness. Each variable was graded using the following score system: 0=no symptom; 1=mild, symptoms easily tolerated; 2=moderate, symptoms sufficient to cause interference with normal activities; 3=severe, incapacitating, with inability to perform normal activities, using a standard database card. A global symptomatic score was calculated by the sum of the single variable scores in each patient at every clinical visit (maximum score 18).

Risk of bias: All domain - Low, Selection - Low, Blinding - High, Incomplete outcome data - Low, Outcome reporting - Low, Measurement - Low, Crossover - Low; Indirectness of outcome: No indirectness ; Group 1 Number missing: 37, Reason: 10 side effect; 19 drop outs; 8 complications; Group 2 Number missing: 27, Reason: 5 side effect; 10 drop outs; 12 complications

Protocol outcome 4: Side effects of antibiotics: nausea and vomiting

- Actual outcome: Side effects (nausea, headache, and asthenia) at 12 months; Group 1: 10/595, Group 2: 5/373

Risk of bias: All domain - Low, Selection - Low, Blinding - High, Incomplete outcome data - Low, Outcome reporting - Low, Measurement - Low, Crossover - Low; Indirectness of outcome: No indirectness ; Group 1 Number missing: 37, Reason: 10 side effect; 19 drop outs; 8 complications; Group 2 Number missing: 27, Reason: 5 side effect; 10 drop outs; 12 complications

Protocol outcomes not reported by the study Quality of life : Progression of disease: need for surgery : Symptom control (bowel habit) : Mortality : Side effects of

antibiotics: diarrhoea ; Side effects of antibiotics: infections related to antibiotics ; Progression of disease:	
hospitalisation	

Diverticular Disease: DRAFT FOR CONSULTATION Diverticular disease

Study	Mario 2005 <sup>32</sup>
Study type	RCT (Patient randomised; Parallel)
Number of studies (number of participants)	1 (n=170)
Countries and setting	Conducted in Italy; Setting: Gastroenterological Unit
Line of therapy	1st line
Duration of study	Follow up (post intervention): 3 months
Method of assessment of guideline condition	Adequate method of assessment/diagnosis
Stratum	Overall
Subgroup analysis within study	Not applicable
Inclusion criteria	Age between 18 and 85 years, endoscopic and/or radiologic evidence of DD(with the presence of more than five diverticula) of the left colon and the presence of symptoms attributable to the DD of the colon such as upper and/or lower abdominal pain/discomfort, bloating, tenesmus, diarrhea, abdominal tenderness, fever, and dysuria. Only patients who experienced two or more symptoms for at least 1 month before enrolment entered the study.
Exclusion criteria	Solitary diverticulum of the colon, signs of diverticulitis, previous colonic surgery, concomitant colonic or extracolonic cancer, use of antibiotics in the previous 4 weeks, chronic hematological and/or hepatic and/or renal diseases, immunodeficiency, pregnancy or lactation, proven intolerability to rifaximin or mesalazine, and questionable ability to cooperate.
Recruitment/selection of patients	Consecutive patients
Age, gender and ethnicity	Age - Mean (SD): Rifaximin 200: 66 (7.1); Rifaximin 400: 66 (10.9); Mesalazine 400: 67 (9.5); Mesalazine 800: 67 (9.2). Gender (M:F): 88/82. Ethnicity: Not stated
Further population details	
Extra comments	Patients who developed complications or side effects, recorded by means of a structured clinical interview at every clinical evaluation or at any time required, were withdrawn from the study. Patients who voluntarily stopped the treatment or were lost to follow-up were considered dropouts.
Indirectness of population	No indirectness
Interventions	(n=39) Intervention 1: Antibiotics - Rifaximin. Rifaximin 200 mg twice a day for 10 days during the first part of every month. Duration 3 months. Concurrent medication/care: Recommendation for all patients to follow a high-fiber diet. Indirectness: No indirectness

	<ul> <li>(n=43) Intervention 2: Antibiotics - Rifaximin. Rifaximin 400 mg twice a day for 10 days during the first part of every month. Duration 3 months. Concurrent medication/care: Recommendation for all patients to follow a high-fiber diet. Indirectness: No indirectness</li> <li>(n=40) Intervention 3: Aminosalicylates - Mesalazine. Mesalazine 400 mg twice a day for 10 days every month. Duration 3 months. Concurrent medication/care: Recommendation for all patients to follow a high-fiber diet. Indirectness: No indirectness</li> <li>(n=40) Intervention 3: Aminosalicylates - Mesalazine. Mesalazine 400 mg twice a day for 10 days every month. Duration 3 months. Concurrent medication/care: Recommendation for all patients to follow a high-fiber diet. Indirectness: No indirectness</li> <li>(n=48) Intervention 4: Aminosalicylates - Mesalazine. Mesalazine 800 mg twice a day for 10 days every month. Duration 3 months. Concurrent medication/care: Recommendation for all patients to follow a high-fiber diet. Indirectness: No indirectness</li> </ul>
Funding	Other (This work was carried out under the auspices of the Roberto Farini Foundation for Gastroenterological Research)

#### RESULTS (NUMBERS ANALYSED) AND RISK OF BIAS FOR COMPARISON: RIFAXIMIN versus RIFAXIMIN

#### Protocol outcome 1: Symptom control (pain relief)

- Actual outcome: Global Symptomatic Score of symptoms at 3 months; Group 1: mean 7.6 (SD 5.5); n=39, Group 2: mean 5.9 (SD 3.6); n=43; Global Symptomatic Score (GSS) 0-33 Top=High is poor outcome; Comments: 11 clinical variables (upper abdominal pain/discomfort, lower abdominal pain/discomfort, bloating, tenesmus, diarrhea, abdominal tenderness, fever, general illness, nausea, emesis, dysuria) scored as follows: 0 = no symptoms; 1 = mild, symptoms easily tolerated; 2 = moderate, symptoms sufficient to cause interference with usual daily activities; and 3 = severe, incapacitating symptoms with inability to perform normal activities. The Global Symptomatic Score (GSS) is the sum of all symptom scores

Risk of bias: All domain - High, Selection - High, Blinding - High, Incomplete outcome data - High, Outcome reporting - Low, Measurement - Low, Crossover - Low; Indirectness of outcome: No indirectness ; Group 1 Number missing: ; Group 2 Number missing:

#### RESULTS (NUMBERS ANALYSED) AND RISK OF BIAS FOR COMPARISON: RIFAXIMIN versus MESALAZINE

#### Protocol outcome 1: Symptom control (pain relief)

- Actual outcome: Global Symptomatic Score of symptoms at 3 months; Group 1: mean 6.7 (SD 4.1); n=82, Group 2: mean 5.7 (SD 3.8); n=88; Comments: 11 clinical variables (upper abdominal pain/discomfort, lower abdominal pain/discomfort, bloating, tenesmus, diarrhea, abdominal tenderness, fever, general illness, nausea, emesis, dysuria) scored as follows: 0 = no symptoms; 1 = mild, symptoms easily tolerated; 2 = moderate, symptoms sufficient to cause interference with usual daily activities; and 3 = severe, incapacitating symptoms with inability to perform normal activities. The Global Symptomatic Score (GSS) is the sum of all symptom scores Risk of bias: All domain - High, Selection - High, Blinding - High, Incomplete outcome data - High, Outcome reporting - Low, Measurement - Low, Crossover - Low; Indirectness of outcome: No indirectness : Group 1 Number missing: : Group 2 Number missing:

0

#### RESULTS (NUMBERS ANALYSED) AND RISK OF BIAS FOR COMPARISON: MESALAZINE versus MESALAZINE

Protocol outcome 1: Symptom control (pain relief)

- Actual outcome: Global Symptomatic Score of symptoms at 3 months; Group 1: mean 6.7 (SD 4); n=40, Group 2: mean 4.9 (SD 3.4); n=48; Global Symptomatic Score (GSS) 0-33 Top=High is poor outcome; Comments: 11 clinical variables (upper abdominal pain/discomfort, lower abdominal pain/discomfort, bloating, tenesmus, diarrhea, abdominal tenderness, fever, general illness, nausea, emesis, dysuria) scored as follows: 0 = no symptoms; 1 = mild, symptoms easily tolerated; 2 = moderate, symptoms sufficient to cause interference with usual daily activities; and 3 = severe, incapacitating symptoms with inability to perform normal activities. The Global Symptomatic Score (GSS) is the sum of all symptom scores.

Risk of bias: All domain - High, Selection - High, Blinding - High, Incomplete outcome data - High, Outcome reporting - Low, Measurement - Low, Crossover - Low; Indirectness of outcome: No indirectness ; Group 1 Number missing: ; Group 2 Number missing:

Protocol outcomes not reported by the study Quality of life ; Progression of disease: hospitalisation ; Progression of disease: need for surgery ; Progression of disease: complications (infections, abscesses, perforation) ; Symptom control (bowel habit) ; Mortality ; Side effects of antibiotics: nausea and vomiting ; Side effects of antibiotics: diarrhoea ; Side effects of antibiotics: infections related to antibiotics ; Progression of disease: acute diverticulitis

Study	Papi 1992 <sup>36</sup>
Study type	RCT (Patient randomised; Parallel)
Number of studies (number of participants)	(n=217)
Countries and setting	Conducted in Italy; Setting: Secondary care
Line of therapy	Mixed line
Duration of study	Intervention + follow up: 12 months
Method of assessment of guideline condition	Method of assessment /diagnosis not stated
Stratum	Overall
Subgroup analysis within study	Not applicable
Inclusion criteria	People with uncomplicated diverticular disease.
Exclusion criteria	Not reported
Recruitment/selection of patients	Not reported
Age, gender and ethnicity	Age - Mean (SD): 65 (10.7). Gender (M:F): 105/112. Ethnicity: Not reported
Further population details	
Indirectness of population	No indirectness
Interventions	<ul> <li>(n=107) Intervention 1: Combination of interventions - Fibre supplement + antibiotic. 2g glucomannan/day plus rifaxamin 400mg/bid for 7 days every months. Duration 12 months. Concurrent medication/care: Usual care. Indirectness: No indirectness</li> <li>(n=110) Intervention 2: High fibre diet . 2g glucomannan/day for 7 days every months. Duration 12 months. Concurrent medication/care: usual care. Indirectness: No indirectness</li> </ul>
Funding	Funding not stated

RESULTS (NUMBERS ANALYSED) AND RISK OF BIAS FOR COMPARISON: FIBRE SUPPLEMENT + ANTIBIOTIC versus FIBRE SUPPLEMENT

Protocol outcome 1: Symptom control (bowel habit)

- Actual outcome: Global symptom score at 12 months; MD; -2.1 (p: <0.001), Comments: Values read from a graph. Variance not reported.);

Risk of bias: All domain - Very high, Selection - High, Blinding - High, Incomplete outcome data - Low, Outcome reporting - Low, Measurement - Low, Crossover - Low; Indirectness of outcome: No indirectness ; Group 1 Number missing: 6, Reason: Lost to follow-up (7), Death (3), Complications (3); Group 2 Number missing: 13, Reason: Lost to follow-up (4), Death (1), Complications (1)

- Actual outcome: Occurrence rate of symptoms at 12 months; Mean; , Comments: After 12 months the percent of symptomatic patients was significantly lower in the group treated with glucomannan plus rifaximin (p<0.001 for bloating and abdominal pain, p<0.01 for tenesmus and abdominal tenderness). No statistical difference was found for the occurrence of diarrhoea, low grade fever, or chills and fever. ;

Risk of bias: All domain - Very high, Selection - High, Blinding - High, Incomplete outcome data - Low, Outcome reporting - Low, Measurement - Low, Crossover - Low; Indirectness of outcome: No indirectness ; Group 1 Number missing: 6, Reason: Lost to follow-up (7), Death (3), Complications (3); Group 2 Number missing: 13, Reason: Lost to follow-up (4), Death (1), Complications (1)

Protocol outcomes not reported by the study

Quality of life ; Progression of disease: hospitalisation ; Progression of disease: need for surgery ; Progression of disease: complications (infections, abscesses, perforation) ; Symptom control (pain relief) ; Mortality ; Side effects of antibiotics: nausea and vomiting ; Side effects of antibiotics: diarrhoea ; Side effects of antibiotics: infections related to antibiotics ; Progression of disease: acute diverticulitis

Study	Papi 1995 <sup>37</sup>
Study type	RCT (Patient randomised; Parallel)
Number of studies (number of participants)	(n=168)
Countries and setting	Conducted in Italy; Setting: Secondary care
Line of therapy	Mixed line
Duration of study	Intervention + follow up: 12 months
Method of assessment of guideline condition	Adequate method of assessment/diagnosis: Diagnosed by double contrast barium enema and/or colonoscopy.
Stratum	Overall
Subgroup analysis within study	Not applicable
Inclusion criteria	Outpatients with symptomatic uncomplicated diverticular disease of the colon, diagnosed by double contrast barium enema and/or colonoscopy.
Exclusion criteria	Not reported
Recruitment/selection of patients	Outpatients. Recruitment not reported
Age, gender and ethnicity	Age - Mean (range): 61.9 (40-84). Gender (M:F): 68/100. Ethnicity: Not reported
Further population details	
Indirectness of population	No indirectness
Interventions	(n=84) Intervention 1: Combination of interventions - Fibre supplement + antibiotic. Glucomannan 2g/day plus rifaximin 400mg/bid for 7 days every month. Duration 12 months. Concurrent medication/care: Usual care. Indirectness: No indirectness
	(n=84) Intervention 2: No intervention/placebo - Placebo. Glucomannan 2g/day plus placebo tablet b.d for 7 days every month. Duration 12 months. Concurrent medication/care: Usual care. Indirectness: No indirectness
Funding	Study funded by industry (Alfa Wassermann)

RESULTS (NUMBERS ANALYSED) AND RISK OF BIAS FOR COMPARISON: FIBRE SUPPLEMENT + ANTIBIOTIC versus FIBRE SUPPLEMENT + PLACEBO

Protocol outcome 1: Symptom control (bowel habit)

- Actual outcome: Global symptom score at 12 months: MD: -1.2 (p: <0.001). Comments: Values read from a graph. ):

Risk of bias: All domain - High, Selection - High, Blinding - Low, Incomplete outcome data - Low, Outcome reporting - Low, Measurement - Low, Crossover - Low; Indirectness of outcome: No indirectness ; Group 1 Number missing: 9, Reason: Lost to follow-up (6), other disease (1), diverticulitis (2); Group 2 Number missing: 8, Reason: Lost to follow-up (3), other disease (3), diverticulitis (2)

- Actual outcome: Symptom severity at 12 months; Mean; , Comments: Bloating, abdominal pain, and abdominal tenderness was significantly affected by antibiotic treatment at 12 months (p<0.05). No statistical difference was observed for other symptoms (upper abdominal pain, diarrhoea, and tenesmus);

Risk of bias: All domain - High, Selection - High, Blinding - Low, Incomplete outcome data - Low, Outcome reporting - Low, Measurement - Low, Crossover - Low; Indirectness of outcome: No indirectness; Group 1 Number missing: 9, Reason: Lost to follow-up (6), other disease (1), diverticulitis (2); Group 2 Number missing: 8, Reason: Lost to follow-up (3), other disease (3), diverticulitis (2)

Protocol outcomes not reported by the study

Quality of life ; Progression of disease: hospitalisation ; Progression of disease: need for surgery ; Progression of disease: complications (infections, abscesses, perforation) ; Symptom control (pain relief) ; Mortality ; Side effects of antibiotics: nausea and vomiting ; Side effects of antibiotics: diarrhoea ; Side effects of antibiotics: infections related to antibiotics ; Progression of disease: acute diverticulitis

)	Study	Smits 1990 <sup>43</sup>
	Study type	RCT ( randomised; Parallel)
	Number of studies (number of participants)	(n=43)
2020	Countries and setting	Conducted in United Kingdom; Setting: Outpatient
>	Line of therapy	Mixed line
5 5 5 5 5	Duration of study	Intervention + follow up: 12 weeks
	Method of assessment of guideline condition	Method of assessment /diagnosis not stated: Proven diverticular disease.
	Stratum	Overall
	Subgroup analysis within study	Not applicable
	Inclusion criteria	Symptomatic, proven diverticular disease, aged 18-70.
	Exclusion criteria	No other abdominal pathology.
	Recruitment/selection of patients	Patients referred to outpatient centre were included
	Age, gender and ethnicity	Age - Mean (range): 59.5 (41-70). Gender (M:F): 15/28. Ethnicity:
	Further population details	
	Indirectness of population	No indirectness
• • •	Interventions	<ul> <li>(n=22) Intervention 1: Laxatives. Lactulose: 15ml bd, to be reduced to 10ml bd if appropriate. Duration 12 weeks.</li> <li>Concurrent medication/care: Patients received dietetic supervision throughout the study. Indirectness: No indirectness</li> <li>(n=21) Intervention 2: High fibre diet . High fibre diet: provided an intake of 30-40g of fibre daily. Duration 12 weeks.</li> <li>Concurrent medication/care: Patients received dietetic supervision throughout the study. Indirectness: No indirectness</li> </ul>

Funding

Funding not stated

RESULTS (NUMBERS ANALYSED) AND RISK OF BIAS FOR COMPARISON: LAXATIVES versus HIGH FIBRE DIET

Protocol outcome 1: Symptom control (pain relief)

- Actual outcome: Pain on bowel movement (frequency) at 12 weeks; Group 1: mean -1.5 days (SD 2.32); n=18, Group 2: mean -0.75 days (SD 1.85); n=21; Comments: Values read across from a graph

Risk of bias: All domain - Very high, Selection - High, Blinding - Low, Incomplete outcome data - High, Outcome reporting - Low, Measurement - Low, Crossover - Low; Indirectness of outcome: No indirectness; Group 1 Number missing: 4, Reason: Abdominal pain, nausea, moving from area, failure to attend clinic.; Group 2 Number missing: 0

- Actual outcome: Pain on bowel movement (severity) at 12 weeks; Group 1: mean -2.85 (SD 4.88); n=18,

Risk of bias: All domain - Very high, Selection - High, Blinding - High, Incomplete outcome data - High, Outcome reporting - Low, Measurement - Low, Crossover - Low; Indirectness of outcome: No indirectness ; Group 1 Number missing: 4, Reason: Abdominal pain, nausea, moving from area, failure to attend clinic.; Group 2 Number missing: 0

- Actual outcome: Abdominal pain (frequency) at 12 weeks; Group 1: mean -2.55 days (SD 2.86); n=18, Group 2: mean -1.55 days (SD 2.86); n=21

Risk of bias: All domain - Very high, Selection - High, Blinding - Low, Incomplete outcome data - High, Outcome reporting - Low, Measurement - Low, Crossover - Low; Indirectness of outcome: No indirectness ; Group 1 Number missing: 4, Reason: Abdominal pain, nausea, moving from area, failure to attend clinic.; Group 2 Number missing: 0

- Actual outcome: Abdominal pain (severity) at 12 weeks; Group 1: mean -3 (SD 4.32); n=18,

Risk of bias: All domain - Very high, Selection - High, Blinding - High, Incomplete outcome data - High, Outcome reporting - Low, Measurement - Low, Crossover - Low; Indirectness of outcome: No indirectness ; Group 1 Number missing: 4, Reason: Abdominal pain, nausea, moving from area, failure to attend clinic.; Group 2 Number missing: 0

Protocol outcome 2: Symptom control (bowel habit)

- Actual outcome: Abdominal distension (frequency) at 12 weeks; Mean; , Comments: Changes from baseline to week 12 within groups and change scores between groups were not significant.;

Risk of bias: All domain - Very high, Selection - High, Blinding - Low, Incomplete outcome data - High, Outcome reporting - High, Measurement - Low, Crossover - Low; Indirectness of outcome: No indirectness ; Group 1 Number missing: 4, Reason: Abdominal pain, nausea, moving from area, failure to attend clinic.; Group 2 Number missing: 0

- Actual outcome: Abdominal distension (severity) at 12 weeks; Mean; , Comments: Changes from baseline to week 12 within groups and change scores between groups were not significant.;

Risk of bias: All domain - Very high, Selection - High, Blinding - High, Incomplete outcome data - High, Outcome reporting - High, Measurement - Low, Crossover - Low; Indirectness of outcome: No indirectness ; Group 1 Number missing: 4, Reason: Abdominal pain, nausea, moving from area, failure to attend clinic.; Group 2 Number missing: 0

- Actual outcome: Wind (frequency) at 12 weeks; Mean; , Comments: Changes from baseline to week 12 within groups and change scores between groups were not significant.;

Risk of bias: All domain - Very high, Selection - High, Blinding - Low, Incomplete outcome data - High, Outcome reporting - High, Measurement - Low, Crossover - Low; Indirectness of outcome: No indirectness ; Group 1 Number missing: 4, Reason: Abdominal pain, nausea, moving from area, failure to attend clinic.; Group 2 Number missing: 0

- Actual outcome: Wind (severity) at 12 weeks; Mean; , Comments: Changes from baseline to week 12 within groups and change scores between groups were not significant.;

Risk of bias: All domain - Very high, Selection - High, Blinding - High, Incomplete outcome data - High, Outcome reporting - High, Measurement - Low, Crossover - Low; Indirectness of outcome: No indirectness : Group 1 Number missing: 4. Reason: Abdominal pain. nausea. moving from area. failure to attend clinic.: Group 2 Number

missing: 0	
Protocol outcomes not reported by the study	Quality of life ; Progression of disease: hospitalisation ; Progression of disease: need for surgery ; Progression of disease: complications (infections, abscesses, perforation) ; Mortality ; Side effects of antibiotics: nausea and vomiting ; Side effects of antibiotics: diarrhoea ; Side effects of antibiotics: infections related to antibiotics ; Progression of disease: acute diverticulitis

Study	Tursi 2013 <sup>56</sup>
Study type	RCT (Patient randomised; Parallel)
Number of studies (number of participants)	1 (n=210)
Countries and setting	Conducted in Italy; Setting: Outpatients
Line of therapy	1st line
Duration of study	Intervention + follow up: 12 months
Method of assessment of guideline condition	Adequate method of assessment/diagnosis: Symptomatic uncomplicated diverticular disease (SUDD) was defined as the presence of symptoms (mainly abdominal pain, but also constipation, diarrhoea and bloating) in patients with diverticulosis, in the absence of any complication (stenoses, abscesses, fistulas), in whom the presence of abdominal pain was recorded in the lower left quadrant as lasting for >24 consecutive hours. Computerised tomography was performed in case of suspected acute diverticulitis symptoms (e.g. abdominal pain associated with fever)
Stratum	Overall
Subgroup analysis within study	Not applicable
Inclusion criteria	Age >18 years; diverticulosis showed by colonoscopy no more than 6 months prior to study entry; symptomatic episode of uncomplicated diverticular disease no more than 4 weeks prior to study entry; patients who have given their free and informed consent; negative pregnancy test at the screening visit; agreement to use a valid contraceptive method for the duration of the study; patients not requiring hospitalisation; patients willing and able to provide written informed consent
Exclusion criteria	Acute diverticulitis (both complicated and uncomplicated); diverticular colitis; active or recent peptic ulcer; chronic renal insufficiency; allergy to salicylates; lactulose-lactitol use in the 2 weeks before the enrolment and during the study; use of probiotic preparations either prescribed or over the counter within 2 weeks prior to study entry; patients with active malignancy of any type, or history of a malignancy; recent history or suspicion of alcohol abuse or drug addiction; any severe pathology that can interfere with the treatment or the clinical or instrumental tests of the trial; use of nonsteroidal anti-inflammatory drugs for 1 week before and throughout the study period (only paracetamol was permitted).
Recruitment/selection of patients	Consecutive patients
Age, gender and ethnicity	Age - Median (range): 64 (57-65). Gender (M:F): 109/101. Ethnicity: Not stated
Further population details	
Extra comments	. Concomitant medications were permitted during the course of the study, if used at a constant dosage and if they had been started at least 1 month before the baseline visit. Use of usual laxatives. only if absolutely necessary. was

	permitted, but lactulose was not allowed during the study period. The investigator was permitted to treat the patients with any supportive therapy considered necessary for the patient's health.
Indirectness of population	No indirectness
Interventions	(n=51) Intervention 1: Aminosalicylates - Mesalazine. Active Pentacol 800, 2 tablets/day for 10 days/month plus Enterolactis Plus placebo, 1 sachet/ day for 10 days/month. Duration 12 months . Concurrent medication/care: Avoid a high fibre diet. Indirectness: No indirectness
	(n=55) Intervention 2: Probiotics/prebiotics - Probiotics. Active Enterolactis Plus, 1 sachet/day for 10 days/month plus Pentacol 800 placebo, 2 tablets/day for 10 days/month. Duration 12 months. Concurrent medication/care: Avoid high fibre diet. Indirectness: No indirectness
	(n=54) Intervention 3: Combination of interventions - Aminosalicylates + probiotics. Active Pentacol 800, 2 tablets/day plus Active Enterolactis Plus, 1 sachet/day for 10 days/month. Duration 12 months. Concurrent medication/care: Avoid high fibre diet. Indirectness: No indirectness
	(n=50) Intervention 4: No intervention/placebo - Placebo. Pentacol 800 placebo, 2 tablets/day and Enterolactis Plus placebo, 1 sachet/day for 10 days/month. Duration 12 months. Concurrent medication/care: Avoid high fibre diet. Indirectness: No indirectness
Funding	Equipment / drugs provided by industry (Pentacol 800 and Enterolactis Plus, as well as the placebos, were supplied by the manufacturing company (Sofar S.p.A., Trezzano Rosa (MI), Italy) for the entire duration of the trial.)

RESULTS (NUMBERS ANALYSED) AND RISK OF BIAS FOR COMPARISON: MESALAZINE versus PROBIOTICS

Protocol outcome 1: Progression of disease: acute diverticulitis (computerised tomography was performed in case of suspected acute diverticulitis symptoms) - Actual outcome: Acute diverticulitis at 12 months; Group 1: 0/51, Group 2: 1/55

Risk of bias: All domain - Low, Selection - Low, Blinding - Low, Incomplete outcome data - Low, Outcome reporting - Low, Measurement - Low, Crossover - Low; Indirectness of outcome: No indirectness ; Group 1 Number missing: ; Group 2 Number missing:

Protocol outcome 2: Progression of disease: complications (infections, abscesses, perforation)

- Actual outcome: Perforation at 12 months; Group 1: 0/51, Group 2: 0/55

Risk of bias: All domain - Low, Selection - Low, Blinding - Low, Incomplete outcome data - Low, Outcome reporting - Low, Measurement - Low, Crossover - Low; Indirectness of outcome: No indirectness ; Group 1 Number missing: ; Group 2 Number missing:

#### RESULTS (NUMBERS ANALYSED) AND RISK OF BIAS FOR COMPARISON: MESALAZINE versus AMINOSALICYLATES + PROBIOTICS

Protocol outcome 1: Progression of disease: acute diverticulitis (computerised tomography was performed in case of suspected acute diverticulitis symptoms) - Actual outcome: Acute diverticulitis at 12 months; Group 1: 0/51, Group 2: 0/54

Risk of bias: All domain - Low, Selection - Low, Blinding - Low, Incomplete outcome data - Low, Outcome reporting - Low, Measurement - Low, Crossover - Low; Indirectness of outcome: No indirectness ; Group 1 Number missing: ; Group 2 Number missing:

Protocol outcome 2: Progression of disease: complications (infections, abscesses, perforation)

- Actual outcome: Perforation at 12 months; Group 1: 0/51, Group 2: 0/54

Risk of bias: All domain - Low, Selection - Low, Blinding - Low, Incomplete outcome data - Low, Outcome reporting - Low, Measurement - Low, Crossover - Low; Indirectness of outcome: No indirectness; Group 1 Number missing: ; Group 2 Number missing:

RESULTS (NUMBERS ANALYSED) AND RISK OF BIAS FOR COMPARISON: MESALAZINE versus PLACEBO

Protocol outcome 1: Progression of disease: acute diverticulitis (computerised tomography was performed in case of suspected acute diverticulitis symptoms) - Actual outcome: Acute diverticulitis at 12 months; Group 1: 0/51, Group 2: 6/50

Risk of bias: All domain - Low, Selection - Low, Blinding - Low, Incomplete outcome data - Low, Outcome reporting - Low, Measurement - Low, Crossover - Low; Indirectness of outcome: No indirectness ; Group 1 Number missing: ; Group 2 Number missing:

Protocol outcome 2: Progression of disease: complications (infections, abscesses, perforation)

- Actual outcome: Perforation at 12 months; Group 1: 0/51, Group 2: 1/50

Risk of bias: All domain - Low, Selection - Low, Blinding - Low, Incomplete outcome data - Low, Outcome reporting - Low, Measurement - Low, Crossover - Low; Indirectness of outcome: No indirectness ; Group 1 Number missing: ; Group 2 Number missing:

RESULTS (NUMBERS ANALYSED) AND RISK OF BIAS FOR COMPARISON: PROBIOTICS versus AMINOSALICYLATES + PROBIOTICS

Protocol outcome 1: Progression of disease: acute diverticulitis (computerised tomography was performed in case of suspected acute diverticulitis symptoms)

- Actual outcome: Acute diverticulitis at 12 months; Group 1: 1/55, Group 2: 0/54

Risk of bias: All domain - Low, Selection - Low, Blinding - Low, Incomplete outcome data - Low, Outcome reporting - Low, Measurement - Low, Crossover - Low; Indirectness of outcome: No indirectness ; Group 1 Number missing: ; Group 2 Number missing:

Protocol outcome 2: Progression of disease: complications (infections, abscesses, perforation)

- Actual outcome: Perforation at 12 months; Group 1: 0/55, Group 2: 0/54

Risk of bias: All domain - Low, Selection - Low, Blinding - Low, Incomplete outcome data - Low, Outcome reporting - Low, Measurement - Low, Crossover - Low; Indirectness of outcome: No indirectness; Group 1 Number missing: ; Group 2 Number missing:

#### RESULTS (NUMBERS ANALYSED) AND RISK OF BIAS FOR COMPARISON: PROBIOTICS versus PLACEBO

Protocol outcome 1: Progression of disease: acute diverticulitis (computerised tomography was performed in case of suspected acute diverticulitis symptoms) - Actual outcome: Acute diverticulitis at 12 months; Group 1: 1/55, Group 2: 6/50

Risk of bias: All domain - Low, Selection - Low, Blinding - Low, Incomplete outcome data - Low, Outcome reporting - Low, Measurement - Low, Crossover - Low; Indirectness of outcome: No indirectness ; Group 1 Number missing: ; Group 2 Number missing:

Protocol outcome 2: Progression of disease: complications (infections, abscesses, perforation)

- Actual outcome: Perforation at 12 months; Group 1: 0/55, Group 2: 1/50

Risk of bias: All domain - Low, Selection - Low, Blinding - Low, Incomplete outcome data - Low, Outcome reporting - Low, Measurement - Low, Crossover - Low; Indirectness of outcome: No indirectness; Group 1 Number missing: ; Group 2 Number missing:

RESULTS (NUMBERS ANALYSED) AND RISK OF BIAS FOR COMPARISON: AMINOSALICYLATES + PROBIOTICS versus PLACEBO

Protocol outcome 1: Progression of disease: acute diverticulitis (computerised tomography was performed in case of suspected acute diverticulitis symptoms) - Actual outcome: Acute diverticulitis at 12 months; Group 1: 0/54, Group 2: 6/50

Risk of bias: All domain - Low, Selection - Low, Blinding - Low, Incomplete outcome data - Low, Outcome reporting - Low, Measurement - Low, Crossover - Low; Indirectness of outcome: No indirectness ; Group 1 Number missing: ; Group 2 Number missing:

Protocol outcome 2: Progression of disease: complications (infections, abscesses, perforation)

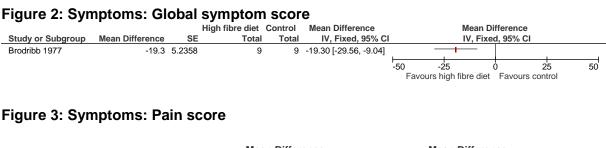
- Actual outcome: Perforation at 12 months; Group 1: 0/54, Group 2: 1/50

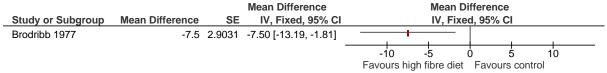
Risk of bias: All domain - Low, Selection - Low, Blinding - Low, Incomplete outcome data - Low, Outcome reporting - Low, Measurement - Low, Crossover - Low; Indirectness of outcome: No indirectness ; Group 1 Number missing: ; Group 2 Number missing:

Protocol outcomes not reported by the study Quality of life ; Progression of disease: need for surgery ; Symptom control (pain relief) ; Symptom control (bowel habit) ; Mortality ; Side effects of antibiotics: nausea and vomiting ; Side effects of antibiotics: diarrhoea ; Side effects of antibiotics: infections related to antibiotics ; Progression of disease: hospitalisation

### Appendix E: Forest plots

# E.1 High fibre diet compared to control diet for diverticular disease





# E.2 High fibre diet + antibiotics compared to high fibre diet for diverticular disease

#### Figure 4: Side effects (nausea, headache, and asthenia)

	High fibre diet + an	tibiotic	High fibr	e diet		Risk Ratio	Risk Ratio
Study or Subgroup	Events	Total	Events	Total	Weight	M-H, Fixed, 95% Cl	M-H, Fixed, 95% Cl
Collechia 2007	4	184	3	123	36.9%	0.89 [0.20, 3.91]	
Latella 2003	10	595	5	373	63.1%	1.25 [0.43, 3.64]	
Total (95% CI)		779		496	100.0%	1.12 [0.47, 2.65]	-
Total events	14		8				
Heterogeneity: Chi <sup>2</sup> = Test for overall effect:	0.13, df = 1 (P = 0.71); Z = 0.26 (P = 0.80)	l <sup>2</sup> = 0%					Image: optimized constraints         Image: optimized constraints <th< td=""></th<>

#### 6 7

1

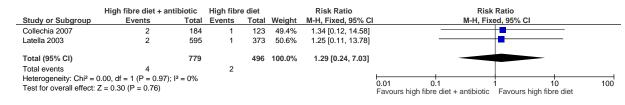
#### Progression of diseases: Diverticulitis

High fibre diet + an		<b>. .</b>				Risk Ratio	Risk Ratio
Study or Subgroup	Events	Total	Events	Total	Weight	M-H, Fixed, 95% Cl	M-H, Fixed, 95% Cl
Collechia 2007	2	184	4	123	26.2%	0.33 [0.06, 1.80]	<b>_</b>
Latella 2003	6	595	11	373	73.8%	0.34 [0.13, 0.92]	
Total (95% CI)		779		496	100.0%	0.34 [0.15, 0.80]	$\bullet$
Total events	8		15				
Heterogeneity: Chi <sup>2</sup> = Test for overall effect:		l <sup>2</sup> = 0%					0.01 0.1 1 10 100 Favours high fibre diet + antibiotic Favours high fibre diet

8 9

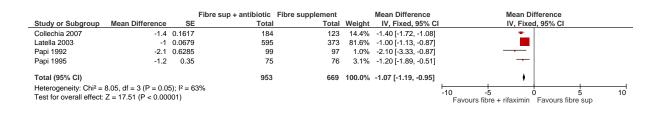
#### Figure 6: Complications: Rectal bleeding

Figure 5:

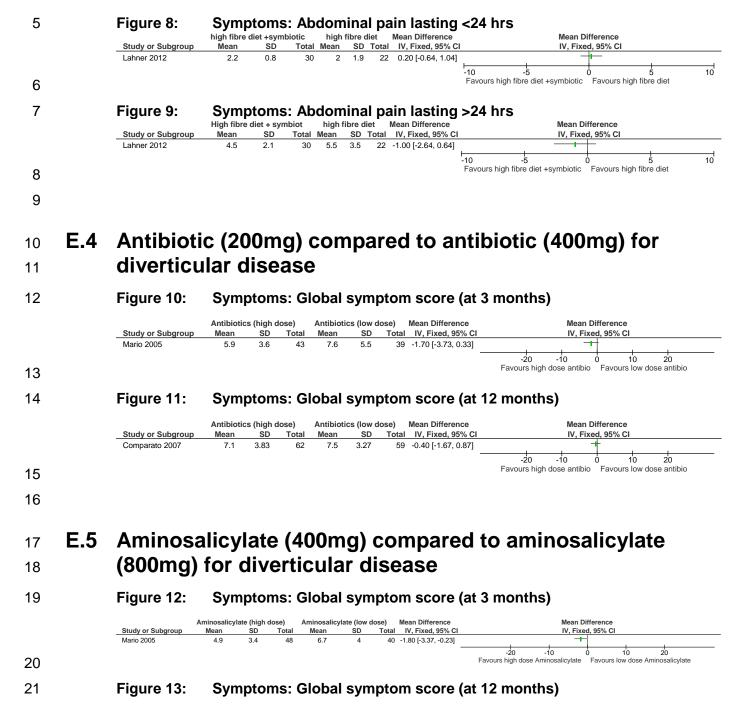


10 11

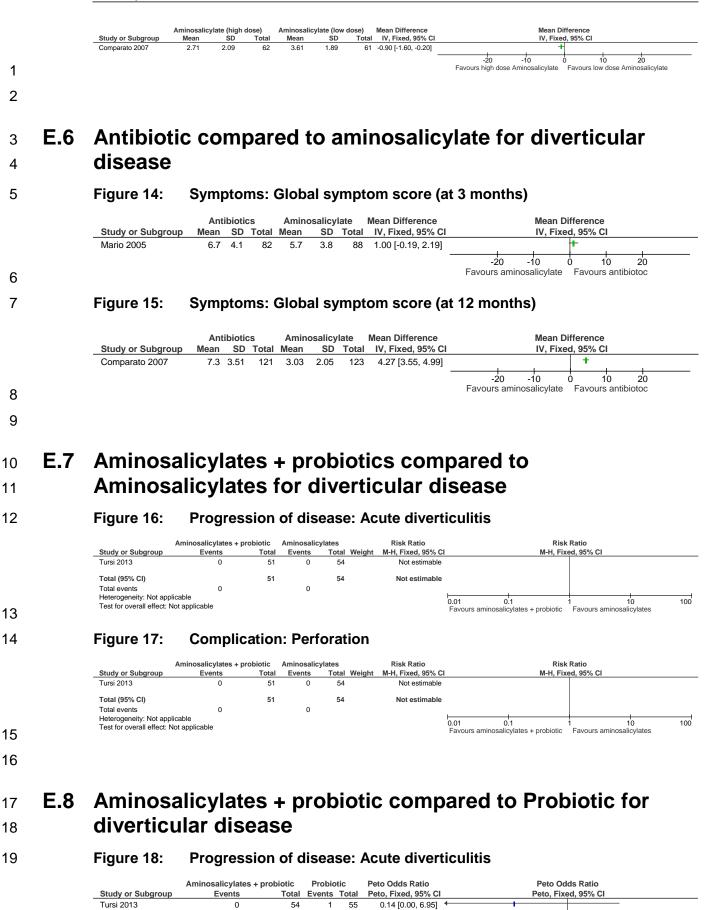
Figure 7: Symptoms: Global symptom score

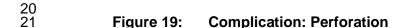


# E.3 High fibre diet + symbiotic compared to high fibre diet for diverticular disease



Diverticular Disease: DRAFT FOR CONSULTATION Forest plots





0.01

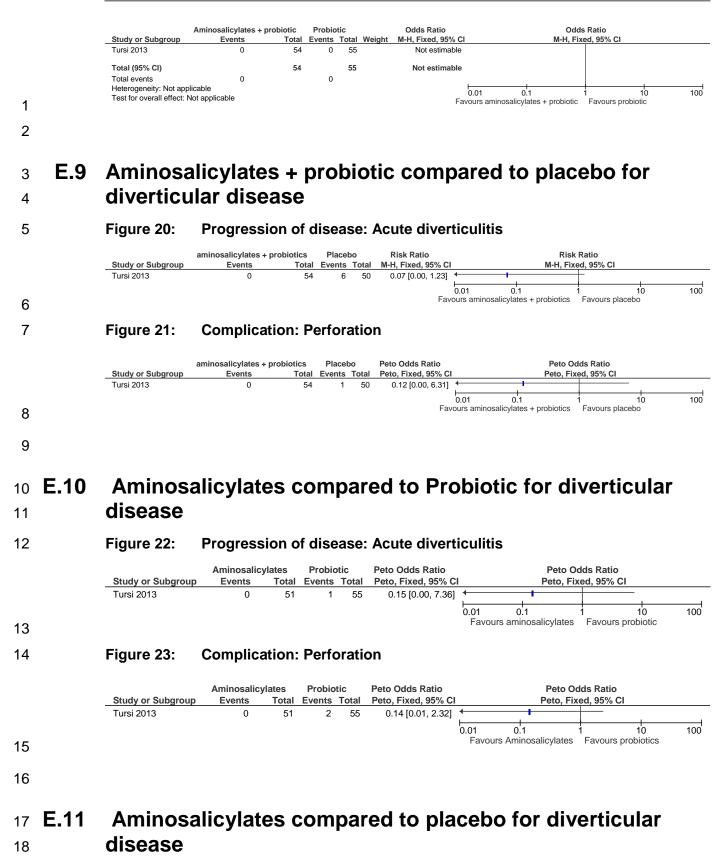
0.1

Favours aminosalicylates + probiotic

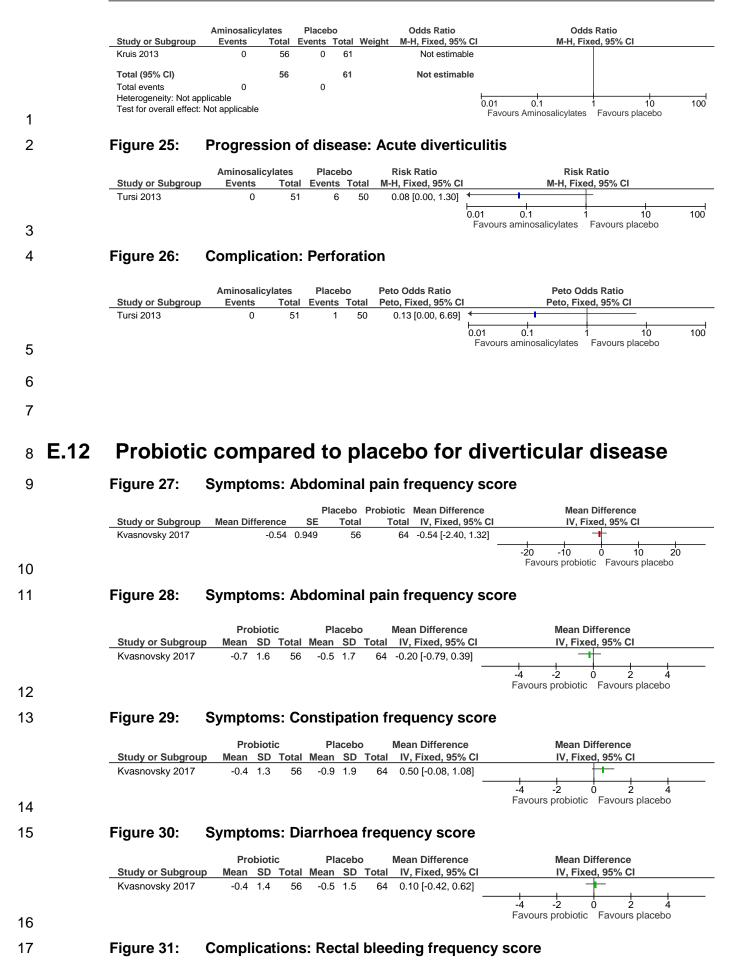
100

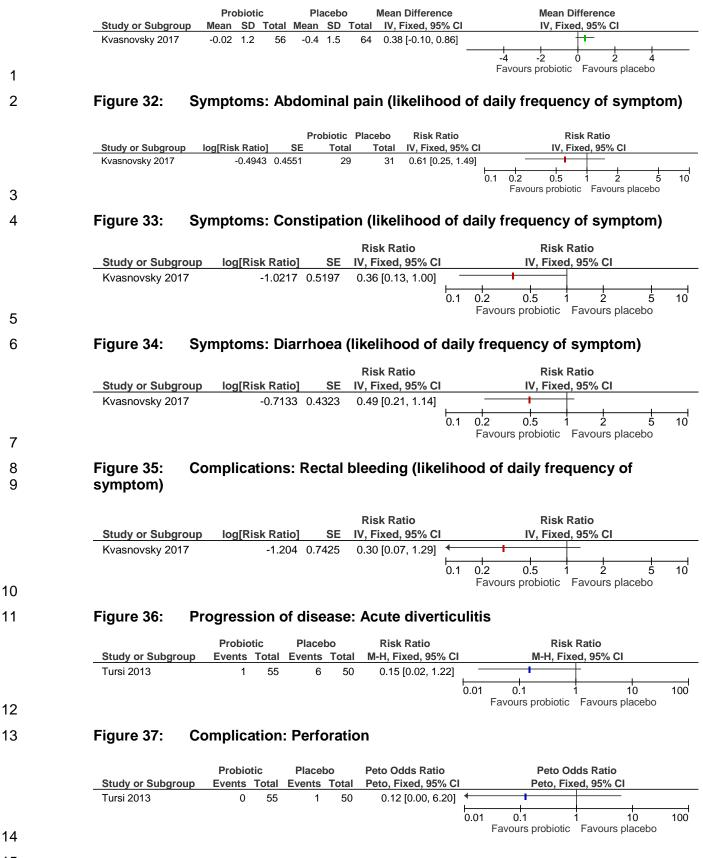
10

Favours probiotic

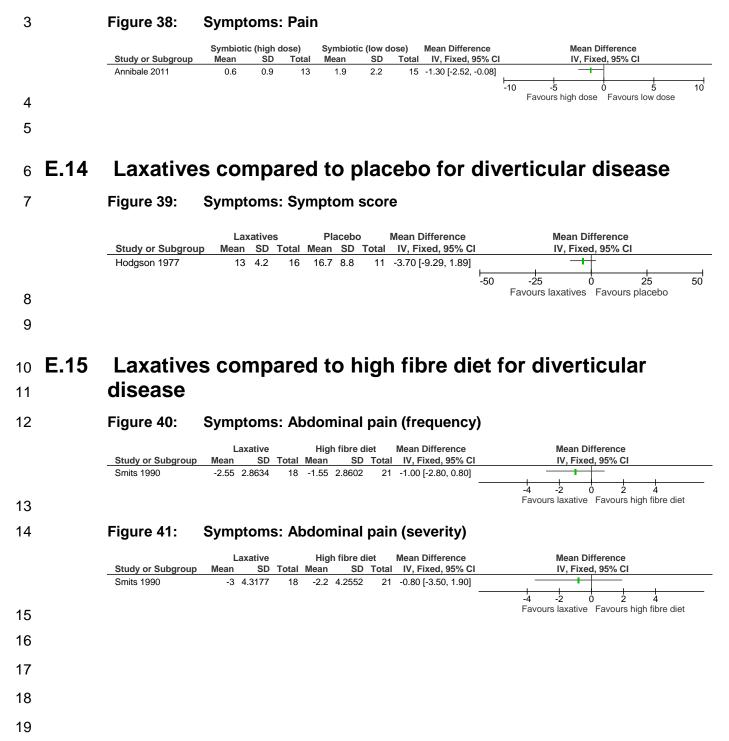


19 Figure 24: Mortality





## E.13 Symbiotic (2 sachets) compared to Symbiotic (1 sachet) for diverticular disease



### **Appendix F: GRADE tables**

#### Table 32: Clinical evidence profile: High fibre diet compared to control diet for diverticular disease

			Quality as	sessment			No of p	atients		Effect		
No of studies	tudies Design bias Inconsistency Ind			Indirectness	Imprecision	Other considerations	High fibre diet	Control	Relative (95% Cl)	Absolute	Quality	Importance
Global syn	lobal symptom score (follow-up mean 3 months; Better indicated by lower values)											
1	randomised trials	very serious <sup>1</sup>	no serious inconsistency	no serious indirectness	no serious imprecision	none	9	9	-	MD 19.3 lower (29.56 to 9.04 lower)	⊕⊕OO LOW	CRITICAL
Pain score	e (follow-up me	ean 3 mont	hs; Better indicated	l by lower values)								
1	randomised trials	very serious <sup>1</sup>	no serious inconsistency	no serious indirectness	serious <sup>2</sup>	none	9	9	-	MD 7.5 lower (13.19 to 1.81 lower)	⊕OOO VERY LOW	CRITICAL

<sup>1</sup> Downgraded by 1 increment if the majority of the evidence was at high risk of bias, and downgraded by 2 increments if the majority of the evidence was at very high risk of bias. <sup>2</sup> Downgraded by 1 increment if the confidence interval crossed one MID or by 2 increments if the confidence interval crossed both MIDs.

#### Table 33: Clinical evidence profile: High fibre diet + antibiotics compared to high fibre diet for diverticular disease

	_		Quality as	sessment		_	No of patie	nts		Effect			
No of studies	Design	Risk of bias	Inconsistency	Indirectness	Imprecision	Other considerations	High fibre diet + antibiotics	High fibre diet	Relative (95% Cl)	Absolute	Quality	Importance	
Side effec	Side effects (nausea, headache, and asthenia) (follow-up 12-24 months)												
	randomised trials			no serious indirectness	very serious <sup>2</sup>	none	14/779 (1.8%)	1.9%	RR 1.12 (0.47 to	2 more per 1000 (from 10 fewer to 31	0000	IMPORTANT	

									2.65)	more)		
Progres	sion of diseas	es (divert	iculitis) (follow-u	o 12-24 months)								
2	randomised trials	serious <sup>1</sup>	no serious inconsistency	no serious indirectness	no serious imprecision	none	8/779 (1%)	3.1%	RR 0.34 (0.15 to 0.8)	20 fewer per 1000 (from 6 fewer to 26 fewer)	⊕⊕⊕O MODERATE	CRITICA
Complic	ations (rectal	bleeding)	(follow-up 12-24	months)								
2	randomised trials	serious <sup>1</sup>	no serious inconsistency	no serious indirectness	very serious <sup>2</sup>	none	4/779 (0.51%)	0.5%	RR 1.29 (0.24 to 7.03)	1 more per 1000 (from 4 fewer to 30 more)	⊕OOO VERY LOW	CRITICA
Global s	symptomatic s	core (follo	ow-up 12-24 mont	hs; range of sco	ores: 0-15; Bette	er indicated by low	ver values)	-				
4	randomised trials	serious <sup>1</sup>	serious <sup>3</sup>	no serious indirectness	serious <sup>2</sup>	none	953	669	-	MD 1.07 lower (1.19 to 0.95 lower)	⊕000 VERY LOW	CRITICA

<sup>1</sup> Downgraded by 1 increment if the majority of the evidence was at high risk of bias, and downgraded by 2 increments if the majority of the evidence was at very high risk of bias. <sup>2</sup> Downgraded by 1 increment if the confidence interval crossed one MID or by 2 increments if the confidence interval crossed both MIDs. <sup>3</sup> Downgraded by 1 or 2 increments because of heterogeneity, I2=50%, p=0.04, unexplained by subgroup analysis.

#### Table 34: Clinical evidence profile: High fibre diet + symbiotic compared to high fibre diet for diverticular disease

			Quality asse	ssment		No of paties	nts		Effect				
No of studies	Design	Risk of bias	Inconsistency	Indirectness	Imprecision	Other considerations	High fibre diet + symbiotic	High fibre diet			Quality	Importance	
Abdomina	Abdominal pain lasting <24h (follow-up mean 6 months; range of scores: 0-10; Better indicated by lower values)												
	randomised trials		no serious inconsistency	no serious indirectness	serious <sup>2</sup>	none	30	22	-	MD 0.2 higher (0.64 lower to 1.04 higher)	⊕⊕OO LOW	CRITICAL	
Abdomina	Abdominal pain lasting >24h (follow-up mean 6 months; range of scores: 0-10; Better indicated by lower values)												
	randomised trials		no serious inconsistency	no serious indirectness	serious <sup>2</sup>	none	30	22	-	MD 1 lower (2.64 lower to 0.64 higher)	⊕⊕OO LOW	CRITICAL	

#### Table 35: Clinical evidence profile: Antibiotic (200mg) compared to antibiotic (400mg) for diverticular disease

			Quality asse	essment			No of p	patients		Effect			
No of studies	Design	Risk of bias	Inconsistency	Indirectness	Imprecision	Other considerations	Antibiotic (low dose)	Antibiotic (high dose)	Relative (95% CI)	Absolute	Quality	Importance	
Global Symptomatic Score at 3 months (follow-up mean 3 months; range of scores: 0-33; Better indicated by lower values)													
		· ·		no serious indirectness	serious <sup>2</sup>	none	43	39	- MD 1.7 lower (3.73 lower to 0.33 higher)		⊕000 VERY LOW	CRITICAL	
Global Sy	Global Symptomatic Score at 12 months (follow-up mean 12 months; range of scores: 0-33; Better indicated by lower values)												
	randomised trials	· ·		no serious indirectness	serious <sup>2</sup>	none	59	62	-	MD 0.4 lower (1.67 lower to 0.87 higher)	⊕OOO VERY LOW	CRITICAL	

<sup>1</sup> Downgraded by 1 increment if the majority of the evidence was at high risk of bias, and downgraded by 2 increments if the majority of the evidence was at very high risk of bias <sup>2</sup> Downgraded by 1 increment if the confidence interval crossed one MID or by 2 increments if the confidence interval crossed both MIDs

#### Table 36: Clinical evidence profile: Aminosalicylate (400mg) compared to aminosalicylate (800mg) for diverticular disease

			Quality asse	essment			No of patients Effect						
No of studies	Design	Risk of bias	Inconsistency	Indirectness	Imprecision	Other considerations	Aminosalicylate (low dose)	Aminosalicylate (high dose)	Relative (95% Cl)		Quality	Importance	
Global Sy	Global Symptomatic Score at 3 months (follow-up mean 3 months; range of scores: 0-33; Better indicated by lower values)												
1		1		no serious indirectness	serious <sup>2</sup>	none	40	48	-	MD 1.8 lower (3.37 to 0.23 lower)	⊕OOO VERY LOW	CRITICAL	

Global S	ilobal Symptomatic Score at 12 months (follow-up mean 12 months; range of scores: 0-33; Better indicated by lower values)														
1		- 1	no serious inconsistency	no serious indirectness	serious <sup>2</sup>	none	61	62	-	MD 0.9 lower (1.6 to 0.2 lower)		CRITICAL			

#### Table 37: Clinical evidence profile: Antibiotic compared to aminosalicylate for diverticular disease

Quality assessment								of patients		Effect		
No of studies	Design	Risk of bias	Inconsistency	Indirectness	Imprecision	Other considerations	Antibiotic	Aminosalicylate	Relative (95% Cl)	Absolute	Quality	Importance
Global Symptomatic Score at 3 months (follow-up mean 3 months; range of scores: 0-33; Better indicated by lower values)												
1	randomised trials	1		no serious indirectness	serious <sup>2</sup>	none	82	88	-	MD 1 higher (0.19 lower to 2.19 higher)	⊕000 VERY LOW	CRITICAL
Global Sy	mptomatic Sc	ore at 12 r	nonths (follow-up	mean 12 months	; range of scores	s: 0-33; Better indi	cated by lo	wer values)				
1	randomised trials	1		no serious indirectness	no serious imprecision	none	121	123	-	MD 4.27 higher (3.55 to 4.99 higher)	⊕⊕OO LOW	CRITICAL

<sup>1</sup> Downgraded by 1 increment if the majority of the evidence was at high risk of bias, and downgraded by 2 increments if the majority of the evidence was at very high risk of bias <sup>2</sup> Downgraded by 1 increment if the confidence interval crossed one MID or by 2 increments if the confidence interval crossed both MIDs

#### Table 38: Clinical evidence profile: Aminosalicylates + probiotics compared to Aminosalicylates for diverticular disease

			Quality asse	essment			No of pat	ients	Ef	fect	
No of studies	Design	Risk of bias	Inconsistency	Indirectness	Imprecision	Other considerations	Aminosalicylates + probiotics	Aminosalicylates	Relative (95% Cl)		Importance

Acute d	iverticulitis (fo	llow-up mear	12 months)	 	-			-	-	-	
1	randomised trials			 no serious imprecision	none	0/51 (0%)	0%	-	-	⊕⊕⊕⊕ HIGH	CRITICAL
Perforat	ion (follow-up	mean 12 mo	nths)								
1		no serious risk of bias		no serious imprecision	none	0/51 (0%)	0%	-	-	⊕⊕⊕⊕ HIGH	CRITICAL

#### Table 39: Clinical evidence profile: Aminosalicylates + probiotic compared to Probiotic for diverticular disease

			Quality ass	essment			No of patient	S		Effect	Quality	Importance		
No of studies	Design	Risk of bias	Inconsistency	Indirectness	Imprecision	Other considerations	Aminosalicylates + probiotic	Probiotic	Relative (95% Cl)	Absolute	quanty	mportanoc		
Acute div	Acute diverticulitis (follow-up mean 12 months)													
		no serious risk of bias		no serious indirectness	very serious <sup>1</sup>	none	0/54 (0%)	2.6%	Peto OR 0.14 (0.0 to 6.95)	22 fewer per 1000 (from 26 fewer to 155 more)	⊕⊕OO LOW	CRITICAL		
Perforatio	on (follow-up	mean 12 m	onths)											
		no serious risk of bias			no serious imprecision	none	0/54 (0%)	0%	not pooled	not pooled	⊕⊕⊕⊕ HIGH	CRITICAL		

<sup>1</sup> Downgraded by 1 increment if the confidence interval crossed one MID or by 2 increments if the confidence interval crossed both MIDs

#### Table 40: Clinical evidence profile: Aminosalicylate + probiotic compared to placebo for diverticular disease

	Quality assessment							ts		Effect	Quality	Importance
No of studies	Design Risk of Inconsistency I		Indirectness	Imprecision	Other considerations	Aminosalicylate + probiotic	Placebo	Relative (95% Cl)	Absolute	quanty	importance	

Acute di	verticulitis (fo	llow-up me	an 12 months)											
1		no serious risk of bias	no serious inconsistency	no serious indirectness	serious <sup>1</sup>	none	0/54 (0%)			107 fewer per 1000 (from 50 fewer to 96 fewer)		CRITICAL		
Perforat	Perforation (follow-up mean 12 months)													
1		no serious risk of bias	no serious inconsistency	no serious indirectness	very serious <sup>1</sup>	none	0/54 (0%)	2%	Peto OR 0.12 (0 to 6.31)	18 fewer per 1000 (from 20 fewer to 106 more)	⊕⊕OO LOW	CRITICAL		

<sup>1</sup> Downgraded by 1 increment if the confidence interval crossed one MID or by 2 increments if the confidence interval crossed both MIDs

#### Table 41: Clinical evidence profile: Aminosalicylates compared to Probiotic for diverticular disease

			Quality asses	ssment	_		No of patie	nts		Effect	Quality	Importance		
No of studies	Design	Risk of bias	Inconsistency	Indirectness	Imprecision	Other considerations	Aminosalicylates	Probiotic	Relative (95% CI)	Absolute	duanty	importanee		
Acute div	cute diverticulitis (follow-up mean 12 months)													
		no serious risk of bias		no serious indirectness	very serious <sup>1</sup>	none	0/51 (0%)	2.6%	Peto OR 0.15 (0.04 to 3.37)	22 fewer per 1000 (from 26 fewer to 165 more)		CRITICAL		
Perforatio	on (follow-up	mean 12 mo	nths)											
		no serious risk of bias		no serious indirectness	very serious <sup>1</sup>	none	0/51 (0%)	3.6%	Peto OR 0.14 (0.01 to 2.32)	31 fewer per 1000 (from 36 fewer to 48 more)	⊕⊕OO LOW	CRITICAL		

<sup>1</sup> Downgraded by 1 increment if the confidence interval crossed one MID or by 2 increments if the confidence interval crossed both MIDs

#### Table 42: Clinical evidence profile: Aminosalicylate compared to placebo for diverticular disease

Quality assessment	No of patients	Effect	Quality	Importance	

4

No of studies	Design	Risk of bias	Inconsistency	Indirectness	Imprecision	Other considerations	Aminosalicylate	Placebo	Relative (95% Cl)	Absolute				
Mortality	(follow-up m	ean 12 mont	ths)											
	randomised trials				no serious imprecision	none	0/56 (0%)	0%	-	-	⊕⊕⊕O MODERATE	CRITICAL		
Acute div	cute diverticulitis (follow-up mean 12 months)													
				no serious indirectness	very serious <sup>2</sup>	none	0/51 (0%)	12%	RR 0.08 (0 to 1.3)	110 fewer per 1000 (from 120 fewer to 36 more)	⊕⊕OO LOW	CRITICAL		
Perforatio	on (follow-up	mean 12 me	onths)			·								
				no serious indirectness	very serious <sup>2</sup>	none	0/51 (0%)	2%	Peto OR 0.33 (0 to 6.69)	13 fewer per 1000 (from 20 fewer to 114 more)	⊕⊕OO LOW	CRITICAL		

#### Table 43: Clinical evidence profile: Aminosalicylate (continuous) compared to aminosalicylate (cyclic) for diverticular disease

			Quality ass	essment			No of p	atients		Effect	Quality	Importance		
No of studies	Design	Risk of bias	Inconsistency	Indirectness	Imprecision	Other considerations	Aminosalicylate (continuous)	Aminosalicylate (cyclic)	Relative (95% CI)	Absolute	quanty	importanoc		
Progress	Progression of disease: acute diverticulitis (follow-up mean 24 months)													
1	randomised trials			no serious indirectness	very serious <sup>2</sup>	none	0/18 (0%)	6.3%	Peto OR 0.12 (0 to 6.06)	55 fewer per 1000 (from 63 fewer to 319 more)	⊕OOO VERY LOW	CRITICAL		
Sympton	Symptom free (overall symptomatic score=0) (follow-up mean 24 months)													
1	randomised trials			no serious indirectness	serious <sup>2</sup>	none	14/18 (77.8%)	56.3%	RR 1.38 (0.84 to 2.27)	214 more per 1000 (from 90 fewer to 715 more)	⊕⊕OO LOW	CRITICAL		

Irregula	rregularly slight or mild symptoms (overall symptomatic score=12) (follow-up mean 24 months)														
1	randomised trials			no serious indirectness	very serious <sup>2</sup>	none	2/18 (11.1%)	18.8%		77 fewer per 1000 (from 167 fewer to 397 more)		CRITICAL			

#### Table 44: Clinical evidence profile: Probiotic compared to placebo for diverticular disease

			Quality asso	essment		1	No of p	atients		Effect	Quality	Importance		
No of studies	Design	Risk of bias	Inconsistency	Indirectness	Imprecision	Other considerations	Probiotic	Placebo	Relative (95% Cl)	Absolute				
Abdomina	bdominal pain severity (follow-up mean 3 months; Better indicated by lower values)													
-	randomised trials	serious <sup>1</sup>	no serious inconsistency	no serious indirectness	no serious imprecision	none	56	64	-	MD 0.54 lower (2.4 lower to 1.3 higher)	⊕⊕⊕O MODERATE	CRITICAL		
Abdomina	al pain (follow	/-up mean 3 i	months; Better inc	licated by lower	values)			<u> </u>						
	randomised trials	serious <sup>1</sup>			no serious imprecision	none	56	64	-	MD 0.2 lower (0.79 lower to 0.39 higher)	⊕⊕⊕O MODERATE	CRITICAL		
Constipat	ion (follow-u	p mean 3 mo	nths; Better indica	ated by lower val	ues)									
	randomised trials	serious <sup>1</sup>	no serious inconsistency	no serious indirectness	serious <sup>2</sup>	none	56	64	-	MD 0.5 higher (0.08 lower to 1.08 higher)	⊕⊕OO LOW	CRITICAL		
Diarrhoea	ı (follow-up m	ean 3 month	s; Better indicated	d by lower values	s)	•	-	•		-	•			
	randomised trials	serious <sup>1</sup>			no serious imprecision	none	56	64	-	MD 0.1 higher (0.42 lower to 0.62 higher)	⊕⊕⊕O MODERATE	CRITICAL		
Per rectu	m bleeding (fo	ollow-up mea	n 3 months; Bette	er indicated by lo	ower values)									
	randomised trials	serious <sup>1</sup>	no serious inconsistency	no serious indirectness	serious <sup>2</sup>	none	56	64	-	MD 0.38 higher (0.1 lower to 0.86 higher)	⊕⊕OO LOW	CRITICAL		

Abdom	inal pain (likelil	nood of daily	frequency of sym	nptom) (follow-u	p mean 3 month	ns)		1	1		1	[
	randomised trials	serious <sup>1</sup>	no serious inconsistency	no serious indirectness	very serious <sup>2</sup>	none	0/29 (0%)	0%	RR 0.61 (0.25 to 1.49)	-	⊕OOO VERY LOW	CRITICA
Constij	pation (likelihoo	d of daily fre	equency of sympton	om) (follow-up m	nean 3 months)							
1	randomised trials	serious <sup>1</sup>	no serious inconsistency	no serious indirectness	serious <sup>2</sup>	none	0/29 (0%)	0%	RR 0.36 (0.13 to 1)	-	⊕⊕OO LOW	CRITICA
Diarrho	oea (likelihood o	of daily frequ	ency of symptom	) (follow-up mea	n 3 months)							
1	randomised trials	serious <sup>1</sup>	no serious inconsistency	no serious indirectness	serious <sup>2</sup>	none	0/29 (0%)	0%	RR 0.49 (0.21 to 1.14)	-	⊕⊕OO LOW	CRITICA
Per rec	tum bleeding (l	ikelihood of	daily frequency of	symptom) (follo	ow-up mean 3 m	ionths)						
1	randomised trials	serious <sup>1</sup>	no serious inconsistency	no serious indirectness	very serious <sup>2</sup>	none	0/29 (0%)	0%	RR 0.3 (0.07 to 1.29)	-	⊕OOO VERY LOW	CRITICA
Acute d	diverticulitis (fo	llow-up meai	n 12 months)	•		-			•		•	
1	randomised trials	no serious risk of bias	no serious inconsistency	no serious indirectness	serious <sup>2</sup>	none	1/55 (1.8%)	12%	RR 0.15 (0.02 to 1.22)	102 fewer per 1000 (from 118 fewer to 26 more)	⊕⊕⊕O MODERATE	CRITICA
Perfora	ation (follow-up	mean 12 mo	nths)									
1	randomised trials	no serious risk of bias	no serious inconsistency	no serious indirectness	very serious <sup>2</sup>	none	0/55 (0%)	2%	Peto OR 0.12 (0 to 6.2)	18 fewer per 1000 (from 20 fewer to 104 more)	⊕⊕OO LOW	CRITICA

#### Table 45: Clinical evidence profile: Symbiotic (2 sachets) compared to Symbiotic (1 sachet) for diverticular disease

			Quality asse	essment			No of p	patients		Effect	Quality	Importance
No of	Design	Risk of	Inconsistency	Indirectness	Imprecision	Other	Symbiotic	Symbiotic	Relative	Absolute		

studies		bias				considerations	(high dose)	(low dose)	(95% Cl)			
Pain (follo	ow-up mean 6	months; r	ange of scores: 0-	10; Better indicat	ted by lower	values)						
	randomised trials		no serious inconsistency	no serious indirectness	serious <sup>2</sup>	none	13	15	-	MD 1.3 lower (2.52 to 0.08 lower)	⊕⊕OO LOW	CRITICAL
Bloating (	follow-up mea	an 6 month	ns; range of scores	s: 0-10; Better ind	dicated by lo	wer values)						
	randomised trials				very serious <sup>2</sup>	none	13	15	-	MD 0.5 lower (2.03 lower to 1.03 higher)	⊕OOO VERY LOW	CRITICAL

#### Table 46: Clinical evidence profile: Laxatives compared to placebo for diverticular disease

Quality assessment						No of patients		Effect				
No of studies	Design	Risk of bias	Inconsistency	Indirectness	Imprecision	Other considerations	Laxatives		Relative (95% Cl)		QualityIm	mportance
Symptoms score (follow-up mean 3 months; Better indicated by lower values)												
1	randomised trials			no serious indirectness	serious <sup>2</sup>	none	16	11	-	MD 3.7 lower (9.29 lower to 1.89 higher)	⊕⊕OO LOW	CRITICAI

<sup>1</sup> Downgraded by 1 increment if the majority of the evidence was at high risk of bias, and downgraded by 2 increments if the majority of the evidence was at very high risk of bias <sup>2</sup> Downgraded by 1 increment if the confidence interval crossed one MID or by 2 increments if the confidence interval crossed both MIDs

#### Table 47: Clinical evidence profile: Laxatives compared to high fibre diet for diverticular disease

	Quality assessment					No of	patients	Effect		Quality	Importance	
No of studies	Design	Risk of bias	Inconsistency	Indirectness	Imprecision	Other considerations	Laxative	High fibre diet	Relative (95%	Absolute	Quality	importance

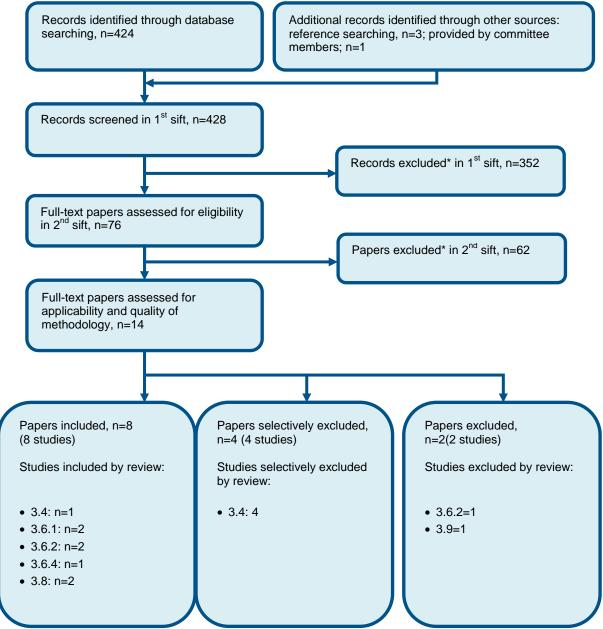
6

									CI)			
ain on bowel movement (frequency) (follow-up mean 12 weeks; Better indicated by lower values)												
I	randomised trials	very serious <sup>1</sup>	no serious inconsistency	no serious indirectness	serious <sup>2</sup>	none	18	21	-	MD 0.75 lower (2.08 lower to 0.58 higher)	⊕OOO VERY LOW	CRITICA
Pain on	Pain on bowel movement (severity) (follow-up mean 12 weeks; Better indicated by lower values)											
1	randomised trials	very serious <sup>1</sup>	no serious inconsistency	no serious indirectness	serious <sup>2</sup>	none	18	21	-	MD 1.3 lower (3.93 lower to 1.33 higher)	⊕OOO VERY LOW	CRITICA
Abdom	inal pain (frequen	cy) (follow	-up mean 12 weeks;	Better indicated b	y lower valu	ies)						
1	randomised trials	very serious <sup>1</sup>	no serious inconsistency	no serious indirectness	serious <sup>2</sup>	none	18	21	-	MD 1 lower (2.8 lower to 0.8 higher)	⊕000 VERY LOW	CRITICA
Abdom	Abdominal pain (severity) (follow-up mean 12 weeks; Better indicated by lower values)											
1	randomised trials	very serious <sup>1</sup>	no serious inconsistency	no serious indirectness	serious <sup>2</sup>	none	18	21	-	MD 0.8 lower (3.5 lower to 1.9 higher)	⊕000 VERY LOW	CRITIC

2

# Appendix G: Health economic evidence selection

#### Figure 42: Flow chart of health economic study selection for the guideline



\* Non-relevant population, intervention, comparison, design or setting; non-English language

3	3.4 Non-surgical treatment of acute diverticulitis (Evidence review H)
4	3.6.1 Timing of surgery (Evidence review J)
5	3.6.2 Laparoscopic versus open resection (Evidence review K)
6	3.6.4 Primary versus secondary anastomosis (Evidence review M)
7	3.8 Laparoscopic lavage versus resection for perforated diverticulitis (Evidence review O)
8	3.9 Management of recurrent diverticulitis (Evidence review P)

© NICE 2019. All rights reserved. Subject to Notice of rights.

### Appendix H: Excluded studies

### 2 H.1 Excluded clinical studies

1

3

Study	Exclusion reason
Barbara 2016 <sup>2</sup>	Systematic review: studies already included in review
Brandimarte 2004 <sup>3</sup>	No comparison group
Brodribb 1976 <sup>5</sup>	Observational study. Evidence already attained through RCTs.
Campbell 1991 <sup>6</sup>	Inappropriate comparison
Carabotti 2017 <sup>7</sup>	Systematic review: studies already included in review
Carter 2012 <sup>8</sup>	Protocol only
Cianci 2014 <sup>9</sup>	No relevant outcome
Cuomo 2017 <sup>12</sup>	Systematic review: studies already included in review
D'incà 2007 <sup>13</sup>	Crossover study
Eastwood 1978 <sup>14</sup>	Incorrect study design – case-control study
Freckelton 2017 <sup>15</sup>	Incorrect interventions
Fric 2003 <sup>16</sup>	Incorrect interventions
Gatta 2010 <sup>18</sup>	Systematic review: studies already included in review
Gatta 2012 <sup>17</sup>	Observational study. Evidence already attained through RCTs.
Heaton 1981 <sup>19</sup>	Incorrect study design – literature review
Hyland 1980 <sup>21</sup>	No comparison group
Kruis 2014 <sup>22</sup>	Incorrect study design – literature review/guideline
Lahner 2016 <sup>25</sup>	Systematic review: studies already included in review
Lamiki 2010 <sup>27</sup>	No relevant outcome
Leahy 1985 <sup>29</sup>	Not review population
Maconi 2017 <sup>30</sup>	No relevant outcomes
Makola 2007 <sup>31</sup>	Incorrect study design – literature review
Moniuszko 2017 <sup>33</sup>	No comparison group

© NICE 2019. All rights reserved. Subject to Notice of rights.

Ornstein 1981 <sup>35</sup>	Crossover study
Picchio 2016 <sup>38</sup>	Systematic review: methods are not adequate/unclear
Pistoia 2004 <sup>39</sup>	No comparison group
Rocco 2009 <sup>40</sup>	Systematic review: studies already included in review
Schug-pass 2010 <sup>41</sup>	Not review population
Smith 1981 <sup>42</sup>	Incorrect interventions
Sopena 2011 <sup>44</sup>	Incorrect study design – literature review
Stallinger 2014 <sup>45</sup>	No comparison group
Strate 2009 <sup>46</sup>	Not review population
Suchowiecky 1987 <sup>47</sup>	Crossover study
Talbot 1981 <sup>48</sup>	Incorrect study design – review/editorial (summary of technical report)
Tarleton 2011 <sup>49</sup>	Literature review
Tarpila 1978 <sup>50</sup>	No relevant outcome
Taylor 1976 <sup>51</sup>	Crossover study
Trespi 1997 <sup>53</sup>	Not in English
Trespi 1999 <sup>52</sup>	Not in English
Tursi 2007 <sup>57</sup>	Not review population
Tursi 2008 <sup>58</sup>	Incorrect study design – case-control study
Tursi 2008 <sup>55</sup>	No relevant outcomes
Tursi 2013 <sup>54</sup>	Commentary - insufficient information reported
Tursi 2013 <sup>59</sup>	Observational study. Evidence already attained through RCTs.
Tursi 2016 <sup>60</sup>	Systematic review: studies already included in review
Unlu 2012 <sup>61</sup>	Systematic review: studies already included in review
Zullo 2010 <sup>62</sup>	Incorrect study design – literature review

### 2 H.2 Excluded health economic studies

3 None.

3

### Appendix I: Research recommendations

### 4 I.1 Management of diverticular disease

5 **Research question: What is the most clinically and cost effective treatment for** 6 **diverticular disease?** 

#### 7 Why this is important:

Biverticular disease causes significant patient discomfort and morbidity. It accounts for a
 significant number of GP consultations each year in England and Wales. If symptoms are
 poorly controlled, Diverticular disease can lead to specialist hospital referral, investigations
 and related health related expense.

The committee did not consider that the available evidence was of sufficient quality or
 quantity to be able to make a definitive recommendation for any intervention in the
 management of diverticular disease

#### 15 **Table 49: Criteria for selecting high-priority research recommendations:**

PICO question	<ul> <li>Population: <ul> <li>Adults (&gt;18 years) with symptoms suggestive of Diverticular disease <ul> <li>(intermittent abdominal pain and tenderness in left lower quadrant, often triggered by eating and relieved by defecation associated with changes in bowel habit), with confirmed findings of Diverticulae on either luminal endoscopy or imaging e.g. CT scan.</li> </ul> </li> <li>Intervention / Comparison: <ol> <li>Use of bulk-forming laxatives e.g. Ispaghula Husk (Fybogel), Methylcollulose (Celevac) or Sterculia (Normacol) in addition to guidance on an healthy, balanced diet</li> <li>vs.</li> <li>Guidance on an healthy balanced diet including whole grains, fruit and vegetables only</li> </ol> </li> <li>2. Regular Use of Antispasmodics e.g. Mebeverine or Hyoscine Butylbromide, in addition to simple analgesia i.e. Paracetamol Vs. Simple Analgesia i.e. Paracetamol only </li> <li>3. Use of Probiotics/Prebiotics vs Placebo </li> <li>Outcomes: <ul> <li>Quality of Life (QoL) scores</li> <li>Pain scores</li> <li>Frequency of GP appointments and hospitalisation</li> </ul> </li> </ul></li></ul>
	Rate of future development of Acute Diverticulitis
Importance to	If a particular strategy can be identified that is most clinically and cost

patients or the population	effective, it could increase the number of people treated with confidence in primary care and reduce the rate of specialist referral.
Relevance to NICE guidance	There is current uncertainty and lack of evidence about optimal medical management of symptomatic Diverticular disease.
Relevance to the NHS	Research in this area will inform NICE recommendations around conservative management
Current evidence base	The committee did not consider that the available evidence was of sufficient quality or quantity to be able to make a clear recommendation for any intervention in the management of diverticular disease
Equality	Patients of Asian origin may develop right sided Diverticular disease and so present differently e.g. right sided abdominal pain
Study design	Large well conducted placebo controlled RCT's If RCT not possible, then a non-randomised cohort study with adequate adjustment for key confounders including a pre-existing diagnosis of Irritable Bowel Syndrome, age, ethnicity, co-morbidities and some measure of baseline health e.g. Quality of Life.
Feasibility	There is a potentially large population of patients with this condition who could be recruited to a trial in primary care. Some patients may require further investigation at the time of recruitment/ onset of the trial to exclude Acute Diverticulitis such as FBC and CRP blood tests.
Other comments	Symptoms of Diverticular disease can overlap with other medical conditions e.g. co-existent Irritable Bowel Syndrome, which presents a risk of confounding.
Importance	Medium

© NICE 2019. All rights reserved. Subject to Notice of rights.