National Institute for Health and Care Excellence

Guideline version (Draft for Consultation)

Gout: Diagnosis and Management

[G] Evidence reviews for urate-lowering therapies for the long-term management of gout

NICE guideline < number>

Evidence reviews underpinning recommendations 1.5.8 to 1.5.10 and research recommendations in the NICE guideline December 2021

Draft for Consultation

Developed by the National Guideline Centre, hosted by the Royal College of Physicians



Disclaimer

The recommendations in this guideline represent the view of NICE, arrived at after careful consideration of the evidence available. When exercising their judgement, professionals are expected to take this guideline fully into account, alongside the individual needs, preferences and values of their patients or service users. The recommendations in this guideline are not mandatory and the guideline does not override the responsibility of healthcare professionals to make decisions appropriate to the circumstances of the individual patient, in consultation with the patient and/or their carer or guardian.

Local commissioners and/or providers have a responsibility to enable the guideline to be applied when individual health professionals and their patients or service users wish to use it. They should do so in the context of local and national priorities for funding and developing services, and in light of their duties to have due regard to the need to eliminate unlawful discrimination, to advance equality of opportunity and to reduce health inequalities. Nothing in this guideline should be interpreted in a way that would be inconsistent with compliance with those duties.

NICE guidelines cover health and care in England. Decisions on how they apply in other UK countries are made by ministers in the <u>Welsh Government</u>, <u>Scottish Government</u>, and <u>Northern Ireland Executive</u>. All NICE guidance is subject to regular review and may be updated or withdrawn.

Copyright

© NICE 2021. All rights reserved. Subject to Notice of rights.

ISBN:

Contents

1 Urate-lowering	ng therapies for long-term management of gout	6
kidne comb line tr	question: In people with gout (including people with gout and chronic y disease), which urate-lowering therapies (either alone or in ination with each other) are the most clinically and cost effective for first-eatment and second-line treatment if first line is not tolerated or provides quate control?	
	Introduction	
	Summary of the protocol	
	2: PICO characteristics of review question – second-line treatment	
1.1.3	Methods and process	10
1.1.4	Effectiveness evidence	11
1.1.5	Summary of studies included in the effectiveness evidence	12
1.1.6	Summary of the effectiveness evidence	31
	Economic evidence	
1.1.8	Summary of included economic evidence	53
1.1.9	Economic model	58
1.1.10	O Unit costs	64
1.1.1	1 Evidence statements	64
1.1.12	2 The committee's discussion and interpretation of the evidence	64
1.1.13	Recommendations supported by this evidence review	74
1.1.14	4 References	75
Appendices		86
Appendix A	- Review protocols	86
Appendix B	- Literature search strategies	97
B.1 Clinical se	arch literature search strategy	97
B.2 Health Eco	nomics literature search strategy	. 101
Appendix C	- Effectiveness evidence study selection	. 107
Appendix D	- Effectiveness evidence	. 108
Appendix E	- Forest plots	. 186
E.1 First-line to	reatment	. 186
E.1 Unclear or	mixed treatment line	. 192
E.2 Second-lin	e treatment	. 221
Appendix F	- GRADE tables	. 228
Appendix G	- Economic evidence tables	. 253
Appendix H	- Economic evidence study selection	. 261
Appendix I	- Health economic model	. 263
Appendix J	- Excluded studies	. 306
Olinia	al atuation	206

1.1 141.	040
Health Economic stillings	.37(

1 Urate-lowering therapies for long-term2 management of gout

- 3 1.1 Review question: In people with gout (including people
- 4 with gout and chronic kidney disease), which urate-
- 5 lowering therapies (either alone or in combination with
- 6 each other) are the most clinically and cost effective for
- 7 first-line treatment and second-line treatment if first line is
- 8 not tolerated or provides inadequate control?

9 1.1.1 Introduction

- 10 Gout is an inflammatory crystal arthritis characterised by hyperuricaemia and deposition of
- 11 monosodium urate crystals (MSU) into joints and soft tissues. It manifests clinically as acute,
- 12 intermittent, debilitating joint and soft tissue flares. If hyperuricaemia in people with gout is
- 13 left untreated over time, flares can increase in frequency with more joints recruited and
- 14 affected and tophi (nodular masses of MSU crystals) can deposit in joints and soft tissues
- 15 resulting in irreparable erosive damage and disability.
- 16 Urate lowering therapy (ULT) results in suppression of serum uric acid (SUA) and dissolution
- 17 of deposited MSU crystals and tophi. Long-term ULT prevents acute, painful gouty episodes
- 18 and formation of tophi with associated disability and can result in cure of gout if used early
- 19 and effectively in the condition. ULT are usually offered to people who have had 2 or more
- 20 acute gout flares; people with tophi; people with gout and chronic kidney disease and people
- 21 with evidence of gouty erosive changes or tophaceous deposition on imaging.
- 22 In current UK practice, allopurinol is used as first line ULT and febuxostat as second line
- 23 when allopurinol is not tolerated or contraindicated. Rasburicase is not specifically licenced
- 24 for the management of gout, however, it has the potential to reduce serum uric acid levels.
- 25 Amlodipine, fenofibrate, losartan and Vitamin C have been reported to reduce serum urate
- 26 levels, but it is unclear if they have a role in gout. This review evaluates which ULT is
- 27 effective as first-line and second line treatment.

28 1.1.2 Summary of the protocol

29 For full details see the review protocol in Appendix A.

30 Table 1: PICO characteristics of review question – first-line treatment

Population	Inclusion: Adults (18 years and older) with gout using Urate Lowering Therapies (ULT) as first-line treatment
	Strata:
	People with CKD (stage 3)
	People with CKD (stages 4-5)
	People without CKD or people with CKD stages 1-2
	Mixed population (people with CKD and people without CKD)
	Exclusion: People with calcium pyrophosphate crystal deposition, including pseudogout.

Intervention(s)

Urate lowering therapies (commonly used in clinical practice in the UK)

Xanthine oxidase inhibitors

- Allopurinol (dosages separated by severity of gout mild, moderate and severe)
- Febuxostat 80mg and 120mg (analysed separately)

Uricosuric therapies

- Amlodipine
- Fenofibrate
- Losartan
- Vitamin C

Uricase therapies

- Rasburicase
- Combine all doses (doses much higher or lower than standard doses will be excluded). Dosages used in the UK are detailed in the methodology anything outside of these would be excluded. Febuxostat 80mg and 120mg will be analysed separately.
- Combinations of pharmacological interventions

This guideline will be updating and replacing the TA on febuxostat (TA164) - evidence included in this review will be relevant for this.

Comparison(s)

- Compared to each other, including within drug classes
- Standard care (dietary advice, lifestyle modifications, prophylaxis for flares)
- No treatment
- Placebo

Outcomes

All outcomes are considered equally important for decision making and therefore have all been rated as critical:

- health-related quality of life (e.g. as described by SF-36, Gout Assessment Questionnaire (GAQ) and the Gout Impact Scale (GIS) or other validated goutspecific HRQoL measures
- pain (measured on a visual analogue scale (VAS) or numerical rating scale such as the five-point Likert scale, or reported as pain relief of 50% or greater)
- joint swelling/joint inflammation
- · joint tenderness
- · frequency of flares
- patient global assessment of treatment success (response to treatment) (e.g. Likert scales, visual analogue scales (VAS), numerical ratings scales (NRS))
- adverse events (1) cardiovascular, (2) renal and (3) gastrointestinal (e.g. diarrhoea) (Total adverse events will be reported if the specific types of adverse events are not reported)
- adverse events and complications of gout:
 - o radiographic joint damage
 - o renal stones

o tophi

- serum urate levels
- admissions (hospital and A&E)
- GP visits

Timepoints: short-term (less than three months), medium-term (three to 12 months) and long-term (more than 12 months) duration

Study design

RCT

Systematic reviews of RCTs

If insufficient RCT evidence is available (no or little evidence for interventions/comparisons), search for non-randomised studies (prospective and retrospective cohort studies will be considered if they adjust for key confounders:

- Age
- Gender

Published NMAs will be considered for inclusion.

1 Table 2: PICO characteristics of review question – second-line treatment

Population

Inclusion: Adults (18 years and older) with gout who have used urate-lowering therapies (ULT) as second-line treatment but urate levels are inadequately controlled or first-line treatment is not tolerated

Strata:

ULT inadequately controlled

- People with CKD (stage 3) inadequately controlled
- People with CKD (stages 4-5) inadequately controlled
- People without CKD or people with CKD stages 1-2 inadequately controlled
- Mixed population (people with CKD and people without CKD) inadequately controlled

ULT not tolerated

- People with CKD (stages 3) not tolerated
- People with CKD (stage 4-5) not tolerated
- People without CKD or people with CKD stages 1-2 not tolerated
- Mixed population (people with CKD and people without CKD) not tolerated Exclusion: People with calcium pyrophosphate crystal deposition, including pseudogout.

Intervention(s)

Urate lowering therapies (commonly used in clinical practice in the UK):

Xanthine oxidase inhibitors

- Allopurinol (dosages separated by severity of gout mild, moderate and severe)
- Febuxostat 80mg and 120mg (analysed separately)

Uricosuric therapies

- Amlodipine
- Fenofibrate
- Losartan
- Vitamin C

Uricase therapies

- Rasburicase
- Combine all doses (doses much higher or lower than standard doses will be excluded). Dosages used in the UK are detailed in the methodology anything outside of these would be excluded. Febuxostat 80mg and 120mg will be analysed separately.
- · Combinations of pharmacological interventions
- Within drug class comparisons will be made

Comparison(s)

- · Compared to each other
- Standard care (dietary advice, lifestyle modifications, prophylaxis for flares)
- No treatment
- Placebo

Outcomes

All outcomes are considered equally important for decision making and therefore have all been rated as critical:

- health-related quality of life (e.g. as described by SF-36, Gout Assessment Questionnaire (GAQ) and the Gout Impact Scale (GIS) or other validated goutspecific HRQoL measures
- pain (measured on a visual analogue scale (VAS) or numerical rating scale such as the five-point Likert scale, or reported as pain relief of 50% or greater)
- joint swelling/joint inflammation
- joint tenderness
- frequency of flares
- patient global assessment of treatment success (response to treatment) (e.g. Likert scales, visual analogue scales (VAS), numerical ratings scales (NRS))
- adverse events (1) cardiovascular, (2) renal and (3) gastrointestinal (e.g. diarrhoea) (Total adverse events will be reported if the specific types of adverse events are not reported)
- adverse events and complications of gout:
 - radiographic joint damage
 - o renal stones
 - o tophi
- serum urate levels
- admissions (hospital and A&E)
- GP visits

Timepoints: short-term (less than three months), medium-term (three to 12 months) and long-term (more than 12 months) duration

Study design

RC1

Systematic reviews of RCTs

If insufficient RCT evidence is available (no or little evidence for interventions/comparisons), search for non-randomised studies (prospective and retrospective cohort studies will be considered if they adjust for key confounders:

- Age
- Gender

Published NMAs will be considered for inclusion.

1 1.1.3 Methods and process

- 2 This evidence review was developed using the methods and process described in
- 3 <u>Developing NICE guidelines: the manual</u>. Methods specific to this review question are
- 4 described in the review protocol in Appendix A and the methods document.
- 5 Declarations of interest were recorded according to <u>NICE's conflicts of interest policy</u>.

1 1.1.4 Effectiveness evidence

2 1.1.4.1 Included studies

- 3 In total seventeen randomised controlled trials were included in the review^{9-11, 28, 42, 48, 53, 65, 78,}
- 4 91, 96, 100, 119, 122, 129, 136, 137 these are summarised in **Table 3** to **Table 5** below. Evidence from
- 5 these studies is summarised in the clinical evidence summary below (**Table 6** to **Table 24**).
- 6 The studies all evaluated either Allopurinol and/or Febuxostat, no studies were identified for
- 7 uricosuric or uricase therapies. The studies are presented by line of treatment. First line
- 8 included people with gout who had not used urate lowering therapy prior to the study, or
- 9 where previous ULT was not mentioned (n=5). Second line involved people who had used
- 10 urate lowering therapy prior to the study (n=2). In addition, there is an unclear or mixed
- 11 treatment line category with studies that include both first and second line treatments, most
- 12 had a washout of previous drugs but did not detail the number of patients who had this
- 13 (n=10). This category was created because most of the studies did not fit into the first line or
- 14 second line treatment categories and there were few of these to inform the review.
- 15 Studies were stratified by CKD status (Stage 3 CKD, No CKD and mixed CKD). As
- 16 Allopurinol has a very wide range of possible dosages (100mg 900mg) and these were
- 17 stratified, according to the BNF definition of gout severity equating to treatment dose
- 18 provided (mild conditions 100-200mg, moderately severe conditions 300-600mg and 700-
- 19 900mg for severe conditions). However, most studies included 300mg. Only 80mg and
- 20 120mg Febuxostat were included in the review as these are the only dosages available in the
- 21 United Kingdom.

22 First-line treatment:

- 23 Non-CKD population (n=4)
- 24 One study¹¹⁹ evaluated allopurinol 300mg versus placebo in a non-CKD population. It should
- 25 be noted that in this study allopurinol was initiated during a flare. Two studies 122,137 evaluated
- 26 allopurinol 300mg versus febuxostat 80mg in a non-CKD population, one study⁵⁴ evaluated
- 27 febuxostat 80mg versus placebo in a non-CKD population. (Tables 6-8)
- 28 Mixed CKD population (n=1)
- 29 One study⁴⁸ evaluated allopurinol 100 to 200mg versus placebo in a mixed CKD population.
- 30 The study excluded people with GFR <50mL/min, whereas <60mL/min is considered to be
- 31 stage 3 CKD. Allopurinol was also initiated during a flare in this study. (table 9)

32 Unclear or mixed treatment line:

- 33 Stage 3 CKD population (n=1)
- 34 One study⁴² evaluated febuxostat 80mg versus placebo in a stage 3 CKD population.
- 35 Non-CKD population (n=1)
- 36 One study included allopurinol 300mg compared to Febuxostat 80mg in a non-CKD
- 37 population. 129
- 38 Mixed CKD population (n=10)
- 39 Two studies^{65,100} evaluated allopurinol 300mg versus placebo, but they either did not report
- 40 the same outcomes or at the same time-points, so were not meta-analysed. Five studies 11, 9,
- 41 53, 100,136 evaluated allopurinol 300mg versus febuxostat 80mg in a mixed CKD population,

- 1 one of these studies⁹ evaluated allopurinol at 200mg for those with moderate renal
- 2 impairment, and 300mg for those without, but as 80% of the population received 300mg this
- 3 paper was meta-analysed, where appropriate, with the other 300mg allopurinol studies.
 4 Three studies^{11, Kim, 2014 #555, Schumacher, 2008 #503,} evaluated allopurinol 300g versus febuxostat
- 5 120mg in a mixed CKD population, and one study²⁸ included allopurinol 300-600mg versus
- 6 febuxostat 80 or 120mg using a treat-to-target protocol in a mixed CKD population. Four
- 7 studies^{10, 65, 96, 100} evaluated febuxostat 80mg versus placebo in a mixed CKD population.
- Three studies 10,Kim, 2014 #555,Schumacher, 2008 #503 evaluated febuxostat 120mg versus placebo in a
- 9 mixed CKD population.

10 Second-line treatment:

- 11 Non-CKD population (n=1)
- 12 One study (Poiley 2016)⁹¹ evaluated allopurinol 300mg versus placebo in a non-CKD
- 13 population. It should be noted that this study was assessing Arhalofate, but comparators
- 14 included Allopurinol and placebo.
- 15 Mixed CKD population (n=1)
- 16 One study (Mackenzie 2020)⁷⁸ compared allopurinol with a mixed dose (279 mg on average)
- 17 versus febuxostat mixed dose (81 mg on average) in a mixed CKD population. After
- 18 randomisation different doses of allopurinol were used: 10% of the patients used 100 mg,
- 19 23.3% of the patients used 200 mg, 50.9% used 300 mg, 11.9% used 400 mg, 3.9% of the
- 20 patients used 500 to 900mg.

21 **1.1.4.2 Excluded studies**

- 22 Three Cochrane reviews were excluded. 69, 102, 118 Kydd 2014 was excluded because the
- 23 studies included in the review used comparisons not relevant to this review protocol:
- 24 benzbromarone versus allopurinol; benzbromarone versus probenecid and probenecid
- 25 versus allopurinol. Seth 2014¹⁰² was excluded as the review included non-randomised
- 26 controlled studies, which were combined in the analyses with the randomised studies.
- 27 Furthermore, its analysis was not stratified by CKD status, therefore non-CKD and CKD were
- 28 combined in the analysis (Taylor 2012¹¹⁹ and Schumacher 2008)¹⁰⁰. Tayar 2012¹¹⁸ was
- 29 excluded because it included different doses of Febuxostat to that included in our review
- 30 (because they are not used in clinical practice in the UK). The analyses at the relevant
- 31 Febuxostat dosage (80mg or 120mg) did not include Saag 2019⁹⁶ as it was subsequently
- 32 published to the Cochrane review. Furthermore, the analyses were not stratified by CKD nor
- 33 by line of treatment.
- 34 See the excluded studies list in Appendix J.

35

36

37

38

39

40

1.1.5 Summary of studies included in the effectiveness evidence

Table 3: Summary of studies for first-line treatment

Study	Intervention and comparison	Population	Outcomes	Comments
lill 201548	Intervention (n=16) Allopurinol for mild gout 100-200mg. Allopurinol initiated at 100mg daily for the first 14 days, and then increased to 200mg daily for the next 14 days. Duration 28 days. Concurrent medication/care: People were treated for acute gout as deemed appropriate by their referring physician. Each person was treated with prophylactic oral colchicine 0.6mg daily for the first 2 days, then 0.6mg twice daily from days 3-28. Dose reductions to 0.6mg daily were made for concomitant statin use or gastrointestinal intolerance. People unable to take colchicine because of prior adverse reactions received 15mg oral meloxicam daily for prophylaxis during allopurinol initiation. Comparison (n=19) Placebo. Duration 27 days. Concurrent medication/care: People were treated for acute gout as deemed appropriate by their referring physician. Each person was treated with	n=37 People with an acute gout attack were considered if they met at least 1 of the following additional criteria for starting urate-lowering therapy: the presence of gouty tophi; more than 1 acute gout attack per year; a history of nephrolithiasis; urate overproduction (>1000mg in 24-hour urine collection) Age — mean years (range): 56.6 (31-84). Gender (M:F): allopurinol group 14:2; placebo group 16:0 Ethnicity: Not stated Country: USA	Joint inflammation at 28 days Adverse events (withdrawal due to adverse events) at 28 days	CKD - mixed population (people with CKD and people without CKD) – having GFR under 50m was exclusion criterion. Enrolled people during gout flares: within 72 hours of starting flare treatment

Study	Intervention and comparison	Population	Outcomes	Comments
	prophylactic oral colchicine 0.6mg daily for the first 2 days, then 0.6mg twice daily from days 3-28. Dose reductions to 0.6mg daily were made for concomitant statin use or gastrointestinal intolerance. People unable to take colchicine because of prior adverse reactions received 15mg oral meloxicam daily for prophylaxis during allopurinol initiation.			
Huang 202054	Intervention (n=78) Febuxostat 80mg dissolved in 200 ml water once daily for 24 weeks. Comparison (n=78) Placebo dissolved in 200 ml water once daily for 24 weeks.	n=156 Chinese Han patients with gout and hyperuricaemia (at screening sUA ≥8mg/dl) Age – mean years (SD): Febuxostat group 42.83 (11.65), placebo group 43.33 (10.17) Gender (M:F): not reported Ethnicity: Chinese Han Country: China	Serum urate levels (number of patients achieving sUA <6mg/dL) at 2 months and 6 months Serum urate levels (number of patients achieving sUA <5mg/dL) at 2 months and 6 months	No CKD - People without CKD or people with CKD stages 1-2. People with nephropathy were excluded (25% in the allopurinol and 5% in the placebo group had nephrolithiasis).
Taylor 2012119	Intervention (n=31) Allopurinol 300mg. Duration 10 days. Concurrent medication/care: In addition to the 10-day course of allopurinol or placebo, all patients received	n=57 Patients presenting within 7 days of onset of an acute gout attack were evaluated, and American College of	Frequency of flares at 30 days Gastrointestinal adverse events (colchicine reductions	No CKD - People without CKD or people with CKD stages 1-2 Enrolled people during gout flares: within 7 days of flare onset

Study	Intervention and comparison	Population	Outcomes	Comments
	indomethacin 50 mg 3 times per day for 10 days and colchicine 0.6 mg 2 times per day for 90 days. All patients were started on open-label allopurinol 300 mg daily on day 11 and followed for 30 days Comparison (n=26) Placebo. Duration 10 days. Concurrent medication/care: In addition to the 10-day course of allopurinol or placebo, all patients received indomethacin 50mg 3 times per day for 10 days and colchicine 0.6 mg 2 times per day for 90 days. All patients were started on openlabel allopurinol 300 mg daily on day 11 and followed for 30 days	Rheumatology criteria for acute arthritis of gout were met, including the presence of monosodium urate crystals on arthrocentesis of the primary joint on the day of study entry Age – mean years (SD): allopurinol group 57(14), placebo group 61(11) Gender): all male – 51(100%) Ethnicity: not stated Country: USA	due to gastrointestinal symptoms) at 30 days	
Wang 2018122	Intervention (n=80) Febuxostat 80mg once a day. Duration 6 months. Concurrent medication/care: Both groups were given information with health publicity and education, including a diet program, advice on quitting smoking and alcohol, reducing the intake of high purine foods, such as animal organs, seafood and soy products, avoiding excessive exercise, and maintaining good sleep Comparison (n=80)	n=160 people meeting the diagnostic criteria of acute gouty arthritis of the American College of Rheumatology, history of gout attack; in the gout remission period before admission; signed formal informed consent Age – mean years (SD): 61.7 (3.7). Gender (M:F): 88:72	Frequency of flares (acute gout attack rate) at 6 months Gastrointestinal adverse events at 6 months Blood uric acid at 3 and 6 months Serum urate levels (number of patients achieving sUA <6mg/dL) at <3 months and 3-12 months	No CKD - People without CKD or people with CKD stages 1-2

Study	Intervention and comparison	Population	Outcomes	Comments
	Allopurinol 100mg three times a day. Duration 6 months. Concurrent medication/care: Both groups were given information with health publicity and education, including a diet program, advice on quitting smoking and alcohol, reducing the intake of high purine foods, such as animal organs, seafood and soy products, avoiding excessive exercise, and maintaining good sleep.	Ethnicity: not stated Country: China		
Zhang 2019137	Intervention (n=200) Allopurinol for moderate gout 300-600mg. Allopurinol 300mg (up titrated with 100mg/day for weeks 1-2, 200mg/day for weeks 3-4, and 300mg/day from weeks 5-24). Duration 24 weeks (19 weeks at target dose). Concurrent medication/care: Subjects were prohibited from taking any uric acid-reducing medication or any drugs for the prophylaxis of gout flares, such as colchicine, during the study. Subjects who took one or more prohibited medications during the 2 weeks prior to providing informed consent underwent a washout period of at least 2 weeks prior to randomisation	n=599 men or women aged between 18 and 85 years, with serum urate levels of >7.0mg/dL with a history of gout, serum urate levels of at least 8.0mg/dL with complications defined as the need for pharmacologic or other treatment for lithangiuria, hypertension, hyperlipidaemia, or abnormal glucose tolerance) or serum urate levels of at least 9.0mg/dL without complications Age – mean years (SD): 47.3 (12.7) Gender (M:F): 546:7	Frequency of flares at 24 weeks Renal adverse events at 24 weeks	No CKD - People without CKD or people with CKD stages 1-2
	Comparison (n=201) Febuxostat 80mg (up titrated from 20mg/day during weeks 1-	Ethnicity: All subjects were of Asian race		

Study	Intervention and comparison	Population	Outcomes	Comments
	4, 40mg/day weeks 5-8, 60mg/day weeks 9-16 and finally 80mg/day weeks 17-24). Duration 24 weeks (7 weeks at target dose). Concurrent medication/care: Subjects were prohibited from taking any uric acid-reducing medication or any drugs for the prophylaxis of gout flares, such as colchicine, during the study. Subjects who took one or more prohibited medications during the 2 weeks prior to providing informed consent underwent a washout period of at least 2 weeks prior to randomisation.	Country: China		

Table 4: Summary of studies included in the evidence review for mixed treatment line (first and second line)

Study	Intervention and comparison	Population	Outcomes	Comments
Becker 200511	Intervention (n=40) Febuxostat 80mg/day. Duration 28 days. Concurrent medication/care: Colchicine prophylaxis, 0.6mg twice daily, was provided during the washout period and the first 2 weeks of double-blind treatment. Acute flares of gout occurring after the prophylaxis phase were treated at the investigator's discretion.	n=153 People fulfilling the American College of Rheumatology preliminary criteria for the classification of the acute arthritis of primary gout Age – mean years (SD): 54.0 (12.8) Gender (M:F): 136:17 Ethnicity (% Caucasian otherwise not stated):	Frequency of flares at 28 days Gastrointestinal adverse events at 28 days Serum urate levels (number of patients achieving sUA <6mg/dL) at 3-12 months Serum urate levels (number of patients achieving sUA <5mg/dL) at 3-12 months	CKD – mixed population (people with CKD and people without CKD)

Study	Intervention and comparison	Population	Outcomes	Comments
	Intervention (n=38) Febuxostat 120mg/day. Duration 28 days. Concurrent medication/care: Colchicine prophylaxis, 0.6mg twice daily, was provided during the washout period and the first 2 weeks of double-blind treatment. Acute flares of gout occurring after the prophylaxis phase were treated at the investigator's discretion. Comparison (n=38) Placebo. Duration 28 days. Concurrent medication/care: Colchicine prophylaxis, 0.6mg twice daily, was provided during the washout period and the first 2 weeks of double-blind treatment. Acute flares of gout occurring after the prophylaxis phase were treated at the investigator's discretion.	Febuxostat (80mg) group - 88%, febuxostat (120mg) - group 89%, placebo group - 84% Country: USA	Serum urate levels (number of patients achieving sUA <4mg/dL) at 3-12 months	
Becker 200510	Intervention (n=257) Febuxostat 80mg/day. Duration 12 months. Concurrent medication/care: Prophylaxis (250mg of naproxen twice daily or 0.6mg of colchicine once daily) was administered to all	n=762 Adults with gout and a serum urate concentration of at least 8.0mg/dL (480 micromol/L). Age – mean years (SD): 51.8 (12.1)	Frequency of flares at 8 weeks Gastrointestinal adverse events at 12 months Tophus change at 12 months	CKD - mixed population (people with CKD and people without CKD)

Charder	Intervention and	Demulation	Outcomes	Comments
Study	comparison	Population	Outcomes	Comments
	patients during the washout period and the first eight weeks of double-blind treatment. Subsequent flares of gout were treated at the investigators' discretion. Intervention 2 (n=251) Febuxostat 120mg/day. Duration 12 months. Concurrent medication/care: Prophylaxis (250mg of naproxen twice daily or 0.6mg of colchicine once daily) was administered to all patients during the washout period and the first eight weeks of double-blind treatment. Subsequent flares of gout were treated at the	Gender (M:F): 729:31 Ethnicity: White = 587 (77%), Black = 62 (8%), Hispanic = 58 (8%, Asian = 25 (3%), Other = 28 (4%) Country: Canada and USA	Serum urate level at 12 months Serum urate levels (number of patients achieving sUA <6mg/dL) at 3-12 months	
	investigators' discretion. Comparison (n=254) Allopurinol 300mg/day. Duration 12 months. Concurrent medication/care: Prophylaxis (250mg of naproxen twice daily or 0.6mg of colchicine once daily) was administered to all patients during the washout period and the first eight weeks of double-blind treatment. Subsequent flares of gout were treated at the investigators' discretion.			

Study	Intervention and comparison	Population	Outcomes	Comments
Becker 20109	Intervention (n=756) Allopurinol 200mg-300mg (610 received 300mg, while 145 received 200mg). Duration 6 months. Concurrent medication/care: During a 30-day washout period for subjects receiving prior urate lowering therapy and throughout the subsequent six month treatment period for all subjects, prophylaxis for gout flares was given either as colchicine 0.6mg daily or naproxen 250mg twice daily. All subjects receiving naproxen prophylaxis also received lansoprazole 15mg daily. People with eCLcr <50mL/min were not to receive naproxen Comparison (n=756) Febuxostat 80mg. Duration 6 months. Concurrent medication/care: During a 30-day washout period for subjects receiving prior urate lowering therapy and throughout the subsequent six month treatment period for all subjects, prophylaxis for gout flares was given either as colchicine 0.6mg daily or naproxen 250mg	n=2269 included Age – mean years (SD): 52.8 (11.7). Gender (M:F): 2141:128 Ethnicity: American Indian or Alaska native – 22 (0.97%) Asian – 88 (3.88%) Black or African American – 228 (10.05%) Native Hawaiian or other Pacific islander – 32 (1.4%) White – 1863 (0.82%) Other – 34 (1.49% Missing – 2 (0.09%) Country: USA	Cardiovascular adverse events at 6 months Gastrointestinal adverse events at 6 months Serum urate levels (number of patients achieving sUA <6mg/dL) at 3-12 months	CKD - mixed population (people with CKD and people without CKD)

	Intervention and			
Study	comparison	Population	Outcomes	Comments
	twice daily. All subjects receiving naproxen prophylaxis also received lansoprazole 15mg daily. People with eCLcr <50mL/min were not to receive naproxen			
Desideri, 202128	(n=98) Intervention 1: Xanthine oxidase inhibitor - Allopurinol for moderate gout 300-600mg. Allopurinol 100 up to 600 mg/day Allopurinol 100/300 mg tablets. The initial daily allopurinol dose is 100 mg given orally, to be escalated of 100 mg every 2 weeks in patients with serum urate concentration >6 mg/dl, depending on kidney function and tolerability (permitted between week 2 and week 10 for patients who did not reach the target SUA of <6mg/dL). The maximum dose of allopurinol achievable in the study depended on kidney function and tolerability, but did not exceed 600 mg daily. Comparison (n=99) Intervention 2: Xanthine oxidase inhibitor - Febuxostat 80mg. Febuxostat 80/120 mg/day	n=197 Age - Mean (range): 59.6 (30-83) years. Gender: 82.1% male. Ethnicity: NR Country: Germany, Italy, Netherlands, Poland, Romania, Serbia	Number of people achieving SUA concentrations of ≤6mg/dL at Week 36 (protocol outcome: Serum urate levels at medium (3 to 12 months) Treatment emergent adverse events	Treat to target intervention and comparison. CKD - No CKD - People without CKD or people with CKD stages 1-2 Mixed line- some had used ULT previously. Number of patients achieving SUA concentrations of ≤6mg/dL was reported at 12, 12 and 36 weeks (all medium term timepoint), only the longest timepoint has been reported. Open label study; outcome assessor blinded.

	Intervention and			
Study	comparison Febuxostat 80/120 mg film coated tablets. The initial daily dose was 80 mg given orally. In case a patient had a serum urate level 6 mg/dl after 2 weeks of treatment the dose was escalated to 120mg and if tolerated was maintained during the study treatment period.	Population	Outcomes	Comments
Gunawardhana 201842	Intervention (n=37) Febuxostat 80mg immediate release. Duration 3 months. Concurrent medication/care: All people systematically received gout flare prophylaxis for the duration of double-blind treatment from day 1 to the end of treatment, including colchicine 0.6mg every other day. However, if colchicine was contraindicated or not tolerated, naproxen (250mg BID) or other NSAIDs or prednisone were permitted at the investigator's discretion. Comparison (n=38) Placebo. Duration 3 months. Concurrent medication/care: All people systematically received gout flare prophylaxis for the duration of double blind treatment from day 1 to the end of	n=189 Men and women (aged at least 18 years) who: provided informed consent; had a history or presence of gout based on criteria defined by the American Rheumatism Association; had a serum urate level at least 8.0 mg/dL at the day 4 screening visit or at the retest visit; had moderate renal impairment as defined by an eGFR (modification of diet in renal disease) at least 30 and <60mL/min at screening visit on day 21 for patients on urate lowering therapy and on day 4 for people not on urate lowering therapy at the test visit; had a self-reported history of at least 1 gout flare within the 12 months prior to the screening visit	Frequency of flares at 3 months Cardiovascular adverse events, Renal/urinary adverse events at 3 months Gastrointestinal adverse events at 3 months Serum urate levels (number of patients achieving sUA <6mg/dL) at 3 months	CKD – stage 3 CKD. This study explored extended release Febuxostat versus immediate release Febuxostat. There was a 3-week screening/washout period.

Study	Intervention and comparison	Population	Outcomes	Comments
Study	treatment, including colchicine 0.6mg every other day. However, if colchicine was contraindicated or not tolerated, naproxen (250mg BID) or other NSAIDs or prednisone were permitted at the investigator's discretion.	Age – mean years (SD): 63.1(11.5) Gender (M:F): 134:55 Ethnicity: White = 126 (66.66%), Black or African American = 46 (24.33%) Country: USA	Outcomes	Comments
Huang 201453	Intervention (n=172) Allopurinol 300mg/day. Duration 28 weeks. Concurrent medication/care: People previously on a urate lowering therapy underwent a 2 week washout period before undergoing randomisation Comparison (n=172) Febuxostat 80mg/day. Duration 28 weeks. Concurrent medication/care: People previously on a urate lowering therapy underwent a 2 week washout period before undergoing randomisation	n=516 People aged 18-70 years with a diagnosis of gout fulfilling the American Rheumatology Association's preliminary criteria and with serum urate of at least 8.0mg/dL Age – mean years (SD): 46.7 (11.2). Gender (M:F): 504:12 Ethnicity: Not stated Country: China	Gout flares (subjects requiring treatment for acute gout flares) at 28 weeks Renal adverse events at 28 weeks Gastrointestinal disorders at 28 weeks Change in number of tophi at 28 weeks Serum urate level at 28 weeks	CKD - mixed population (people with CKD and people without CKD)
Kim 201465	Intervention (n=36) Febuxostat 80mg. Febuxostat 80mg/day. Duration 4 weeks. Intervention 2 (n=38)	n=179 Meeting the preliminary criteria for the American College of Rheumatology for gout and had serum urate	Serum urate levels at 4 weeks	CKD – mixed population (people with CKD and people without CKD)

	Intervention and			
Study	comparison	Population	Outcomes	Comments
	Febuxostat 120mg/day. Duration 4 weeks	concentration of at least 8.0mg/dL at screening		
	Intervention 2 (n=38) Allopurinol 300mg/day. Duration 4 weeks.	Age – mean years (SD): 50.0 (11.8)		
	Comparison (n=39) Placebo.	Gender (M:F): 179:0		
	Duration 4 weeks.	Ethnicity: Not stated		
		Country: South Korea		
Saag 201996	Intervention (n=357) Febuxostat 80mg. Febuxostat 80mg immediate release orally once daily for 3 months. Duration 3 months. Comparison (n=357) Placebo orally once a day for 3 months. Duration 3 months	n=1783 Age at least 18 years; a history or presence of gout; a serum urate level of at least 8.0 mg/dL on the day 4 screening visit; at least 1 gout flare within 12 months prior to screening; eGFR of at least 15mL/min at screening, and at least 30% should have moderate-to-severe renal impairment.	Frequency of flares at 3 months Cardiovascular adverse events at 3 months Gastrointestinal adverse events at 3 months Serum urate levels (number of patients achieving sUA <6mg/dL) at 3-12 months	CKD - mixed population (people with CKD and people without CKD)
		Age – mean years (SD): 55.1 (11.7)	Serum urate levels (number of patients achieving sUA <5mg/dL) at 3-12 months	
		Gender (M:F): 1577:206		
		Ethnicity: White = 1147 (64.33%), Black/African American = 474 (26.58%)		
		American Indian or Alaska native – 7 (0.39%),		

	Intervention and			
Study	comparison	Population	Outcomes	Comments
		Asian – 112 (6.28%)		
		Native Hawaiian or other		
		pacific islander – 20 (1.12%)		
		Other – 23 (1.29%)		
		Country: USA		
Schumacher 2008100	Intervention (n=267)	n=1072	People requiring treatment	CKD - mixed population
	Febuxostat 80mg a day.	People of either sex and 18-	for gout flare at 8 weeks	(people with CKD and
	Duration 28 weeks.	85 years of age, inclusive,		people without CKD)
	Concurrent medication/care:	with gout (defined by the	Cardiovascular adverse	
	A washout of previous therapy for a period of 2	American College of Rheumatology preliminary	events at 28 weeks	
	weeks was achieved with	criteria), hyperuricemia		
	people being offered either	(defined for this study as a	Gastrointestinal adverse	
	colchicine 0.6mg once daily	serum urate level of at least	events at 28 weeks	
	or naproxen 250mg twice	8.0mg/dL) and normal	Corum urata lavala (number	
	daily during the period. They were continued for the first 8	(serum creatinine level no more than 1.5mg/dL) or	Serum urate levels (number of patients achieving sUA	
	weeks of the study.	impaired (serum creatinine	<6mg/dL) at 3-12 months	
	,	level >1.5 to no more than	- '	
	Intervention 2 (n=269)	2.0mg/dL) renal function at		
	Febuxostat 120mg a day.	day -2		
	Duration 28 weeks.	(00)		
	Concurrent medication/care:	Age – mean years (SD): 51.8 (12.2)		
	A washout of previous therapy for a period of 2	31.0 (12.2)		
	weeks was achieved with	Gender (M:F): 1005:67		
	people being offered either	23.1401 (IVIII). 1000.07		
	colchicine 0.6mg once daily	Ethnicity: White = 835		
	or naproxen 250mg twice daily during the period. They	(77.89%), Minority = 237		
	were continued for the first 8	(22.11%)		
	weeks of the study.			
		Country: USA		
	Intervention 3 (n=269)			

	Intervention and			
Study	comparison	Population	Outcomes	Comments
	Allopurinol 300mg a day. Duration 28 weeks. Concurrent medication/care: A washout of previous therapy for a period of 2 weeks was achieved with people being offered either colchicine 0.6mg once daily or naproxen 250mg twice daily during the period. They were continued for the first 8 weeks of the study. Comparison (n=134) Placebo each day. Duration 28 weeks. Concurrent medication/care: A washout of previous therapy for a period of 2 weeks was achieved with people being offered either colchicine 0.6mg once daily or naproxen 250mg twice daily during the period. They were continued for the first 8 weeks of the study.			
Xu 2015129	Intervention (n=168) Allopurinol 300mg/day at a fixed dose for 24 weeks. Duration 24 weeks. Concurrent medication/care: No additional information. Comparison (n=168)	n=504 People of either sex and 18- 70 years of age, inclusive, with gout, hyperuricemia (defined for the study as a serum urate level at least 480 micromol/L), normal renal function (serum creatinine concentration no more than 135 micromol/L) and free of gout flare 2	Cardiovascular adverse events at 24 weeks Renal adverse events at 24 weeks Gastrointestinal adverse events at 24 weeks	CKD - No CKD - People without CKD or people with CKD stages 1-2

Study	Intervention and comparison	Population	Outcomes	Comments
	Febuxostat 80mg/day at a fixed dose for 24 weeks. Duration 24 weeks	weeks beforehand and during the 2-week run-in period	Serum urate level (change score) at 24 weeks	
		Age – mean years (SD): 46.8 (11.6)	Serum urate levels (number of patients achieving sUA <6mg/dL) at 3-12 months	
		Gender (M:F): 453:24		
		Ethnicity: not stated		
		Country: China		
Yu 2016136	Intervention (n=54) Febuxostat 80mg once a day for 12 weeks. Duration 12 weeks Comparison (n=55) Allopurinol 300mg once a day. Duration 12 weeks.	n=109 20-65 years old; diagnosed with gout based on the American College of Rheumatology criteria; were not taking urate-lowering agents with serum urate levels of at least 8.0mg/dL Age – mean years (SD): 45.6 (11.5) Gender (M:F): 106:3	Frequency of flares at 3 months Total adverse events at 3 months Serum urate levels (number of patients achieving sUA <6mg/dL) at <3 months and 3-12 months	CKD - mixed population (people with CKD and people without CKD)
		Ethnicity: Han Chinese patients		
		Country: Taiwan		

Table 5: Summary of studies included in the evidence review second-line treatment

Study	Intervention and comparison	Population	Outcomes	Comments
Mackenzie 202078	Intervention (n=3065) Allopurinol mixed severity dose mean: 279 mg. (100mg -10% of patients, 200mg -23.3% of patients, 300mg -50.9%, 400mg - 11.9%, 500-900 mg - 3.9% of patients). If serum urate was not controlled to the European League Against Rheumatism (EULAR)target of less than 0·357 mmol/L (<6 mg/dL)12 on the patient's pre-study	n=6128 Eligible patients were aged 60 years or older, had gout, and, in the opinion of the recruiting physician, required urate-lowering therapy. No patients with asymptomatic hyperuricaemia were recruited to the study. Eligible participants also had at least one additional cardiovascular risk factor and were already receiving	Cardiovascular adverse events at >12 months Renal and urinary adverse events at >12 months Gastrointestinal adverse events at >12 months Number of people achieving sUA < 6mg/dL at years (1 – 7)	CKD - mixed population (people with CKD and people without CKD)
	allopurinol dose, the patient commenced a lead-in phase in which the dose was increased by 100 mg/day every 2 weeks until the patient's urate concentration was at target or until they reached the maximum	allopurinol therapy. Age – mean years (SD): 71(6.4) Gender (M:F): 5225:903	Number of people achieving sUA < 5mg/dL at years (1 – 7) Hospitalisation at >12 months	
	licensed dose (900 mg/day) or maximum tolerated dose of allopurinol. Comparison (n=3063)	Ethnicity: Allopurinol group – white 3036 (99.1%), Asian 14 (0.5%), Afro-Caribbean 8 (0.3%), Oriental 1 (<0.1%), Other 6 (0.2%)		
	Febuxostat mixed dose, mean 81 mg. (97.5% of patients were on 80 mg, 2.5 % were on 120 mg).Patients in the febuxostat group were given febuxostat orally (80	Febuxostat group - white 3034 (99.1%), Asian 11 (0.4%), Afro-Caribbean 10 (0.3%), Oriental 2 (0.1%), Other 6 (0.2%)		
	mg and 120 mg tablets; Patheon France [Bourgoin Jallieu, France] or Menarini [Dresden, Germany]) at 80	Countries: UK, Denmark, Sweden		

Study	Intervention and comparison	Population	Outcomes	Comments
	mg daily for the first 2 weeks after randomisation. After 2 weeks, serum urate concentration was measured and, if not controlled to the EULAR target, the febuxostat dose was increased to 120 mg daily.	ropulation	Cutcomes	Comments
Poiley 201691	Intervention (n=55) Allopurinol 300mg per day. Duration 12 weeks. Concurrent medication/care: People receiving medication known to affect serum urate levels were required to be receiving a stable dose for at least 2 weeks and to continue to receive the same dose during the study. Concomitant use of potent cytochrome 3A4 inhibitors, cytotoxic drugs, or anticoagulants were prohibited as were long term treatments with NSAIDs or systemic corticosteroids. Women of reproductive potential had to use accepted forms of contraception Comparison (n=28) Placebo. Duration 12 weeks. Concurrent medication/care: People receiving medication known to affect serum urate levels were required to be	n=248 People aged 18-75 years diagnosed as having gout according to the American College of Rheumatology criteria and who had experienced at least 3 flares during the 12 months before screening. People had to have a serum urate level of 7.5-12mg/dL and had not received any urate lowering therapy or colchicine for at least 2 weeks at screening. Age – mean years (SD): 52.0 (10.4). Gender (M:F): 229:10 Ethnicity: White = 169 (68.15%), Black = 47 (18.95%), Asian = 13 (5.24%), Other = 10 (4.03%) Country: USA	Joint tenderness (arthralgia) at 12 weeks Cardiovascular adverse events at 12 weeks Change in serum urate level at 12 weeks Serum urate levels (number of patients achieving sUA <6mg/dL) at 3-12 months	No CKD - People without CKD or people with CKD stages 1-2 and people without CKD)

Study	Intervention and comparison	Population	Outcomes	Comments
	receiving a stable dose for at least 2 weeks and to continue to receive the same dose during the study. Concomitant use of potent cytochrome 3A4 inhibitors, cytotoxic drugs, or anticoagulants were prohibited as were long term treatments with NSAIDs or systemic corticosteroids. Women of reproductive potential had to use accepted forms of contraception			

See Appendix D for full evidence tables.

1.1.6 Summary of the effectiveness evidence

First-line treatment:

Non-CKD population (n=4)

Table 6: Clinical evidence summary: non-CKD population – allopurinol 300mg versus placebo

Outcomes	No of participants	Certainty of the	Relative effect	-	ed absolute fects
	(studies) Follow up	evidence (GRADE)	(95% CI)	Risk with Placebo	Risk difference with Allopurinol
Flares (new or recurrent flares) -short-term (<3 months) (30 days)	51 (1 RCT)	LOW ^a	RR 0.64 (0.12 to 3.52)	120 per 1,000	43 fewer per 1,000 (106 fewer to 302 more)
Adverse events (Colchicine reductions due to gastrointestinal symptoms) - short-term (<3 months)	51 (1 RCT)	LOW ^a	RR 0.64 (0.32 to 1.30)	480 per 1,000	173 fewer per 1,000 (326 fewer to 144 more)

a. Downgraded by 1 increment if the confidence interval crossed one MID or by 2 increments if the confidence interval crossed both MIDs. GRADE default MIDs used for all outcomes. For dichotomous outcomes MIDs were taken to be RRs of 0.8 and 1.25.

Table 7: Clinical evidence summary: non-CKD population – allopurinol 300mg versus febuxostat 80mg

Outcomes	No of	Certainty	Relative effect	Anticipated absolute effects				
	participants (studies) Follow up	of the evidence (GRADE)	(95% CI)	Risk with Febuxostat	Risk difference with Allopurinol			
Frequency of flares (acute gout attack rate) at 3- 12 months (24 weeks)	557 (2 RCTs)	VERY LOW ^{a,b,c}	RR 1.56 (0.49 to 4.96)	375 per 1,000	210 more per 1,000 (191 fewer to 1,485 more)			
Renal adverse events - medium- term (3 to 12 months) (24 weeks)	397 (1 RCTs)	MODERATE ^a	RR 0.38 (0.15 to 0.95)	80 per 1,000	50 fewer per 1000 (68 fewer to 4 fewer			
Gastrointestinal adverse events - medium-term (3 to 12 months) (6 months)	160 (1 RCT)	VERY LOW ^{a,c}	RR 4.00 (0.46 to 35.01)	13 per 1,000	38 more per 1,000 (7 fewer to 425 more)			
Serum urate level final value (high is poor) - short-term (<3 months) (1 month post- treatment)	160 (1 RCT)	LOW ^{a,c}	-	mean 420.57µmol/L	MD 47.32 higher (19.02 higher to 75.62 higher)			
Serum urate level, final value (high is poor) - medium-term (3 to 12 months) (1 month post- treatment)	160 (1 RCT)	LOW ^{a,c}	-	mean 372.06µmol/L	MD 27.97 higher (4.43 higher to 51.51 higher)			

Outcomes	No of	Certainty	Relative effect	Anticipated absolute effects			
	participants (studies) Follow up	of the evidence (GRADE)	(95% CI)	Risk with Febuxostat	Risk difference with Allopurinol		
Serum urate level number of patients reaching 6mg/dL (<360micromol)/L at <3 months (1 month post- treatment)	160 (1 RCT)	LOW ^{a,c}	RR 0.75 (0.60 to 0.94)	750 per 1,000	188 fewer per 1,000 (300 fewer to 45 fewer)		
Serum urate level number of patients reaching 6mg/dL (<360micromol)/L at 3-12 months (1 month post- treatment)	160 (1 RCT)	VERY LOW ^{a,c}	RR 0.88 (0.80 to 0.95)	1,000 per 1,000	120 fewer per 1,000 (200 fewer to 50 fewer)		

a. Downgraded by 1 increment if the majority of the evidence was at high risk of bias, and downgraded by 2 increments if the majority of the evidence was at very high risk of bias

Table 8: Clinical evidence summary: non-CKD population – febuxostat 80 mg vs placebo

b. Downgraded by 1 or 2 increments because: The point estimate varies widely across studies, subgroup analysis could not be performed

c. Downgraded by 1 increment if the confidence interval crossed one MID or by 2 increments if the confidence interval crossed both MIDs. GRADE default MIDs used for all outcomes. For dichotomous outcomes MIDs were taken to be RRs of 0.8 and 1.25. For continuous outcomes 0.5 x baseline SD was calculated, serum urate level: 39.

Outcomes	No of participants	Certainty of	Relative	Anticipated absolute effects		
	(studies) Follow up	the evidence (GRADE)	effect (95% CI)	Risk with placebo	Risk difference with Febuxostat	
Serum urate levels (number of patients achieving sUA 6mg/dL; at <3 months) (8 weeks)	156 (1 RCT)	HIGH ^a	Peto OR 10.11 (4.11 to 24.84)	0 per 1,000	280 more per 1,000 (180 more to 380 more)	
Serum urate levels (number of patients achieving sUA 6mg/dL; 3-12 months) (24 weeks)	156 (1 RCT)	HIGHª	Peto OR 10.66 (4.54 to 25.01)	0 per 1,000	320 more per 1,000 (220 more to 430 more)	
Serum urate levels (number of patients achieving sUA 5mg/dL; at <3 months) (8 weeks)	156 (1 RCT)	HIGHª	Peto OR 8.24 (2.15 to 31.52)	0 per 1,000	120 more per 1,000 (40 more to 190 more)	
Serum urate levels (number of patients achieving sUA 5mg/dL; 3-12 months) (24 weeks)	156 (1 RCT)	HIGH ^a	Peto OR 8.61 (2.66 to 27.85)	0 per 1,000	150 more per 1,000 (70 more to 240 more)	

a. GRADE default MIDs used for all outcomes. For dichotomous outcomes MIDs were taken to be RRs of 0.8 and 1.25.

Mixed CKD population (n=1)

Table 9: Clinical evidence summary: mixed CKD population – allopurinol 100-200mg versus placebo

Outcomes	No of participants	Certainty of the	Relative effect	Anticipated absolute effects	
	(studies) Follow up	evidence (GRADE)	(95% CI)	Risk with placebo	Risk difference with Allopurinol
Joint inflammation (evidence of new joint inflammation) - short-term (<3 months) (28 days)	34 (1 RCT)	LOW ^a	Peto OR 7.39 (0.15 to 372.38)	0 per 1,000	60 more per 1,000 (90 fewer to 210 more)
Joint tenderness (pain in a new joint) -short-term (<3 months) (28 days)	34 (1 RCT)	LOW ^a	RR 2.00 (0.20 to 20.04)	59 per 1,000	59 more per 1,000 (47 fewer to 1,120 more)
Adverse events (withdrawal due to AE) -short-term (<3 months) (28 days)	34 (1 RCT)	LOW ^a	RR 0.50 (0.05 to 5.01)	118 per 1,000	59 fewer per 1,000 (112 fewer to 472 more)

a. Downgraded by 1 increment if the confidence interval crossed one MID or by 2 increments if the confidence interval crossed both MIDs. GRADE default MIDs used for all outcomes. For dichotomous outcomes MIDs were taken to be RRs of 0.8 and 1.25.

Unclear or mixed treatment line:

Stage 3 CKD population

Table 10: Clinical evidence summary: stage 3 CKD population - febuxostat 80 mg versus placebo

Outcomes	No of participants	Certainty of the	Relative	Anticipated absolute effects		
	(studies) Follow up	evidence (GRADE)	effect (95% CI)	Risk with placebo	Risk difference with Febuxostat	
Frequency of flares (number of participants with 1 or more flares) - medium-term (3 to 12 months) (3 months)	75 (1 RCT)	HIGH	RR 3.59 (1.30 to 9.92)	105 per 1,000	273 more per 1,000 (32 more to 939 more)	
Adverse events -cardiovascular (hypertension) -medium-term (3 to 12 months) (3 months)	76 (1 RCT)	LOW ^a	RR 1.03 (0.07 to 15.82)	26 per 1,000	0 fewer per 1,000 (25 fewer to 379 more)	
Adverse events – renal failure- medium- term (3 to 12 months)	76 (1 RCT)	LOW ^a	Peto OR 0.14 (0.01 to 2.20)	53 per 1,000	45 fewer per 1,000 (52 fewer to 54 more)	
Adverse events - gastrointestinal -medium- term (3 to 12 months) (3 months)	76 (1 RCT)	MODERATE ^b	RD 0.00 (-0.05 to 0.05)	0 per 1,000	0 fewer per 1,000 (0 fewer to 0 fewer)	
Serum urate levels (number of patients achieving sUA 6mg/dL; 3 to 12 months) (3 months)	75 (1 RCT)	HIGH	Peto OR 16.95 (6.31 to 45.50)	0 per 1,000	590 more per 1,000 (430 more to 750 more)	

a. Downgraded by 1 increment if the confidence interval crossed one MID or by 2 increments if the confidence interval crossed both MIDs. GRADE default MIDs used for all outcomes. For dichotomous outcomes MIDs were taken to be RRs of 0.8 and 1.25.

b. Zero events in both arms - Imprecision was measured using sample size: no imprecision (sample size>350, serious imprecision (sample size >70 to <350), very serious imprecision (sample size<70)

Non-CKD population

Table 11: Clinical evidence summary: non-CKD population - allopurinol 300mg versus febuxostat 80 mg

Outcomes	No of participants	Certainty of the	Relative effect	_	d absolute ects
	(studies) Follow up	evidence (GRADE)	(95% CI)	Risk with febuxostat	Risk difference with Allopurinol
Cardiovascular adverse events at 3-12 months (24 weeks)	336 (1 RCT)	VERY LOW ^{a,b}	Peto OR 7.39 (0.15 to 372.38)	0 per 1,000	10 more per 1,000 (10 fewer to 20 more)
Renal adverse events at 3-12 months (24 weeks)	336 (1 RCT)	VERY LOW ^{a,b}	RR 0.29 (0.06 to 1.36)	42 per 1,000	30 fewer per 1,000 (39 fewer to 15 more)
Gastrointestinal adverse events at 3-12 months (24 weeks)	336 (1 RCT)	VERY LOW ^{a,b}	RR 2.00 (0.37 to 10.77)	12 per 1,000	12 more per 1,000 (8 fewer to 116 more)
Serum urate level, change score (high is poor) at 3 – 12 months (24 weeks)	317 (1 RCT)	LOW ^{a,b}	-	mean (SD) - 216 (137.2) μmol/L	MD 45.6 higher (15.89 higher to 75.31 higher)
Serum urate level number of patients reaching 6mg/dL (<360micromol) at 3 - 12 months (24 weeks)	317 (1 RCT)	MODERATE ^a	RR 0.59 (0.46 to 0.75)	589 per 1,000	241 fewer per 1,000 (318 fewer to 147 fewer)

Table 12: Clinical evidence summary: non-CKD population – treat-to-target Allopurinol 300mg versus febuxostat 80 mg or 120mg

	J - 1 - 1 - 1 - 1 - 1 - 1 - 1 - 1 - 1 -					
Outcomes	No of participants	Certainty of the	Relative	Anticipated absolute effects		
	(studies) Follow up	evidence (GRADE)	effect (95% CI)	Risk with Febuxostat	Risk difference with Allopurinol	
Number of patients with SUA < or equal to 6mg/dL (SUA) at medium-term (3-12 months) (36 weeks)	182 (1 RCT)	MODERATE ^b	RR 0.78 (0.64 to 0.95)	783 per 1,000	172 fewer per 1,000 (282 fewer to 39 fewer)	
Treatment emergent adverse events at medium term (3-12 months) (38 weeks)	197 (1 RCT)	LOW ^{a,b}	RR 1.25 (0.98 to 1.59)	515 per 1,000	129 more per 1,000 (10 fewer to 304 more)	

a. Downgraded by 1 increment if the majority of the evidence was at high risk of bias, and downgraded by 2 increments if the majority of the evidence was at very high risk of bias.

Mixed CKD population (n=9)

Table 13: Clinical evidence summary: mixed CKD population – allopurinol 300mg versus placebo

Outcomes	No of participants	Certainty of the	Relative	Anticipated absolute effects		
	(studies) Follow up	evidence (GRADE)	effect (95% CI)	Risk with placebo	Risk difference with Allopurinol	
Frequency of flares - medium-term (3 to 12 months) (28 weeks)	402 (1 RCT)	VERY LOW ^{a,b}	RR 1.13 (0.76 to 1.69)	201 per 1,000	26 more per 1,000 (48 fewer to 139 more)	
Cardiovascular adverse events - medium-term (3 to 12 months) (28 weeks)	402 (1 RCT)	VERY LOW ^{a,b}	RR 0.50 (0.03 to 7.93)	7 per 1,000	4 fewer per 1,000 (7 fewer to 52 more)	

a. Downgraded by 1 increment if the majority of the evidence was at high risk of bias, and downgraded by 2 increments if the majority of the evidence was at very high risk of bias.

b. Downgraded by 1 increment if the confidence interval crossed one MID or by 2 increments if the confidence interval crossed both MIDs. GRADE default MIDs used for all outcomes. For dichotomous outcomes MIDs were taken to be RRs of 0.8 and 1.25. For continuous outcomes 0.5 x baseline SD was calculated, serum urate level 68.6.

b. Downgraded by 1 increment if the confidence interval crossed one MID or by 2 increments if the confidence interval crossed both MIDs. GRADE default MIDs used for all outcomes. For dichotomous outcomes MIDs were taken to be RRs of 0.8 and 1.25.

Outcomes	No of participants	Certainty of the	Relative	Anticipat	ed absolute effects
	(studies) Follow up	evidence (GRADE)	effect (95% CI)	Risk with placebo	Risk difference with Allopurinol
Gastrointestinal events (diarrhoea) at 3-12 months (28 weeks)	402 (1 RCT)	VERY LOW ^{a,b}	RR 0.77 (0.37 to 1.6)	82 per 1000	19 fewer per 1000 (from 52 fewer to 49 more)
Gastrointestinal events (nausea and vomiting) at 3-12 months (28 weeks)	402 (1 RCT)	VERY LOW ^{a,b}	RR 0.6 (0.19 to 1.93)	37 per 1000	15 fewer per 1000 (from 30 fewer to 34 more)
Gastrointestinal events (gastro and abdominal pain) at 3-12 months (28 weeks)	402 (1 RCT)	VERY LOW ^{a,b}	RR 1 (0.25 to 3.94)	22 per 1000	0 fewer per 1000 (from 16 fewer to 65 more)
Serum urate level (change from baseline; mg/dL; <3 months) (4 weeks)	73 (1 RCT)	MODERATE ^a	-	mean 0.07 mg/dL	MD 3.83 lower (4.47 lower to 3.19 lower)
Number of people achieving sUA <6.0 mg/dL at 3-12 months (28 weeks)	390 (1 RCT)	LOW ^a	RR 49.25 (6.95 to 349.02)	8 per 1,000	380 more per 1,000 (47 more to 2,740 more)

a. Downgraded by 1 increment if the majority of the evidence was at high risk of bias, and downgraded by 2 increments if the majority of the evidence was at very high risk of bias

Table 14: Clinical evidence summary: mixed CKD population – allopurinol 300mg vs febuxostat 80 mg

Outcomes	No of participants	Certainty of the	Relative	Anticipated a	absolute effects	
	(studies) Follow up	evidence (GRADE)	effect (95% CI)	Risk with febuxostat	Risk difference with Allopurinol	
Frequency of flares - short-term (<3 months)	1036 (2 RCTs)	VERY LOW ^{a,b}	RR 0.88 (0.70 to 1.10)	248 per 1,000	30 fewer per 1,000 (74 fewer to 25 more)	
Frequency of flares at 3-12 months (3 months)	453 (2 RCTs)	VERY LOW ^{a,b,c}	RR 1.31 (0.48 to 3.52)	128 per 1,000	40 more per 1,000 (67 fewer to 323 more)	

b. Downgraded by 1 increment if the confidence interval crossed one MID or by 2 increments if the confidence interval crossed both MIDs. GRADE default MIDs used for all other outcomes. For dichotomous outcomes MIDs were taken to be RRs of 0.8 and 1.25. For continuous outcomes 0.5 x baseline SD for was calculated. For serum urate level this was calculated as 0.55.

Outcomes	No of participants	Certainty of the	Relative	Anticipated	absolute effects
	(studies) Follow up	evidence (GRADE)	effect (95% CI)	Risk with febuxostat	Risk difference with Allopurinol
Cardiovascular adverse events - medium-term (3 to 12 months)	2047 (2 RCTs)	VERY LOW ^{a,b}	RR 0.50 (0.19 to 1.33)	12 per 1,000	6 fewer per 1,000 (10 fewer to 4 more)
Renal adverse events at 3 to 12 months	344 (1 RCT)	LOW ^b	RR 0.50 (0.09 to 2.69)	23 per 1,000	12 fewer per 1,000 (21 fewer to 39 more)
Gastrointestinal adverse events (diahorrea) at 3-12 months)	2556 (3RCTs)	LOW ^{a,b}	RR1.16 (0.85 to 1.57)	60 per 1000	10 more per 1000 (from 9 fewer to 34 more)
Gastrointestinal adverse events (nausea and vomiting) at 3-12 months	1044 (2 RCTs)	VERY LOW ^{a,b}	RR 0.53 (0.24 to 1.18)	33 per 1000	15 fewer per 1000 (from 24 fewer to 6 more)
Gastrointestinal adverse events (pain/discomfort) at 3-12 months	1044 (2 RCTs)	VERY LOW ^{a,b}	RR 0.64 (0.25 to 1.63)	21 per 1000	8 fewer per 1000 (from 16 fewer to 13 more)
Gastrointestinal adverse events (disorders) at 3-12 months	853 (2 RCTs)	VERY LOW ^{a,b}	RR 0.5 (0.17 to 1.46)	24 per 1000	12 fewer per 1000 (from 25 fewer to 6 more)
Total adverse events at medium-term (3-12 months) (3 months)	109 (1 RCT)	LOW ^{a,b}	RR 0.90 (0.69 to 1.18)	704 per 1,000	70 fewer per 1,000 (218 fewer to 127 more)

Outcomes	No of participants		Relative	Anticipated a	absolute effects
	(studies) Follow up	evidence (GRADE)	effect (95% CI)	Risk with febuxostat	Risk difference with Allopurinol
Tophi - medium-term (3 to 12 months)	511 (1 RCT)	VERY LOW ^{a,b}	RR 1.07 (0.69 to 1.67)	128 per 1,000	9 more per 1,000 (40 fewer to 86 more)
Tophi - (change in number of Tophi from baseline) at 3 - 12 months	344 (1 RCT)	HIGH	-	mean -0.28	MD 0.13 higher (0.12 lower to 0.38 higher)
Serum urate levels (change from baseline; <3 months)	71 (1 RCT)	LOW ^{a,b}	-	mean -4.61 mg/dL	MD 0.85 higher (0.2 higher to 1.5 higher)
Serum urate level, % change - medium-term (3 to 12 months)	509 (1 RCT)	VERY LOW ^{a,b}	-	mean 44.73%	MD 11.74 higher (8.73 higher to 14.75 higher)
Serum urate level, change score (high is poor) at 3-12 months	344 (1 RCT)	MODERATEb	-	mean -4.17 mg/dL	MD 0.92 higher (0.48 higher to 1.36 higher)
Number of patients with sUA <6mg/dL at <3 months	109 (1 RCT)	MODERATE ^a	RR 0.34 (0.20 to 0.56)	704 per 1,000	464 fewer per 1,000 (563 fewer to 310 fewer)
Number of people achieving sUA <6.0 mg/dL at 3-12 months	2625 (4 RCTs)	VERY LOW ^{a,c}	RR 0.51 (0.41 to 0.64)	693 per 1,000	340 fewer per 1,000 (409 fewer to 249 fewer)

a. Downgraded by 1 increment if the majority of the evidence was at high risk of bias, and downgraded by 2 increments if the majority of the evidence was at very high risk of bias

Table 15: Clinical evidence summary: mixed CKD population – allopurinol 300mg versus febuxostat 120 mg

Outcomes	№ of participants	Certainty of	Relative	Anticipated a	absolute effects
	(studies) Follow up	the evidence (GRADE)	effect (95% CI)	Risk with febuxostat	Risk difference with Allopurinol
Frequency of flares - short-term (<3 months)	1038 (2 RCTs)	LOW ^a	RR 0.60 (0.50 to 0.74)	360 per 1,000	144 fewer per 1,000 (180 fewer to 94 fewer)
Cardiovascular adverse events -medium- term (3 to 12 months)	537 (1 RCT)	VERY LOW ^{a,b}	RR 0.20 (0.02 to 1.71)	19 per 1,000	15 fewer per 1,000 (18 fewer to 13 more)
Gastrointestinal adverse events (diarrhoea) at 3-12 months)	1041 (2 RCTs)	VERY LOW ^{a,b}	RR 0.96 (0.56 to 1.64)	49 per 1000	2 fewer per 1000 (from 22 fewer to 31 more
Gastrointestinal adverse events (nausea and vomiting) at 3-12 months)	1041 (2 RCTs)	VERY LOW ^{a,b}	RR 0.69 (0.3 to 1.6)	25 per 1000	8 fewer per 1000 (from 18 fewer to 15 more)
Gastrointestinal adverse events (gastro and abdominal pain) at 3-12 months)	1041 (2 RCTs)	VERY LOW ^{a,b}	RR 0.88 (0.32 to 2.39)	15 per 1000	2 fewer per 1000 (from 10 fewer to 21 more)
Tophi - medium-term (3 to 12 months)	511 (1 RCT)	VERY LOW ^{a,b}	RR 0.93 (0.60 to 1.45)	138 per 1,000	10 fewer per 1,000 (55 fewer to 62 more)
Serum urate levels (change from baseline; <3 months) (4 weeks)	72 (1 RCT)	MODERATE ^a	-	mean -5.26 mg/dL	MD 1.5 higher (0.72 higher to 2.28 higher)

b. Downgraded by 1 increment if the confidence interval crossed one MID or by 2 increments if the confidence interval crossed both MIDs.; GRADE default MIDs used for all other outcomes. For dichotomous outcomes MIDs were taken to be RRs of 0.8 and 1.25. For continuous outcomes 0.5 x baseline SD was calculated: serum urate level 0.62, tophi 3.29.

c. Downgraded by 1 or 2 increments because: The point estimate varies widely across studies, could not be explained by subgroup analysis.

Outcomes	№ of participants Certainty of	Relative	Anticipated absolute effects		
	(studies) Follow up	the evidence (GRADE)	effect (95% CI)	Risk with febuxostat	Risk difference with Allopurinol
Serum urate level, % change (high is poor) -medium-term (3 to 12 months) (12 months)	504 (1 RCT)	LOW ^a	-	mean -15.52 %	MD 17.47 lower (20.57 lower to 14.37 lower)
Number of people achieving sUA <6.0 mg/dL at 3-12 months	1012 (2 RCTs)	LOW ^a	RR 0.47 (0.42 to 0.54)	793 per 1,000	420 fewer per 1,000 (460 fewer to 365 fewer)

a. Downgraded by 1 increment if the majority of the evidence was at high risk of bias, and downgraded by 2 increments if the majority of the evidence was at very high risk of bias

Table 16: Clinical evidence summary: mixed CKD population – febuxostat 80 mg versus placebo

Outcomes	№ of participants	Certainty of the	Relative	Anticipated absolute effects		
	(studies) Follow up	evidence (GRADE)	effect (95% CI)	Risk with placebo	Risk difference with Febuxostat 80mg	
Frequency of flares - short-term (<3 months)	474 (2 RCTs)	VERY LOW ^{a,b}	RR 1.32 (0.96 to 1.81)	238 per 1,000	76 more per 1,000 (10 fewer to 193 more)	
Frequency of flares - medium-term (3 to 12 months)	714 (1 RCT)	MODERATE ^a	RR 1.31 (1.01 to 1.71)	207 per 1,000	64 more per 1,000 (2 more to 147 more)	
Cardiovascular adverse events -medium- term (3 to 12 months)	1114 (2 RCTs)	LOW ^a	RR 1.00 (0.44 to 2.28)	22 per 1,000	0 fewer per 1,000 (13 fewer to 29 more)	
Gastrointestinal adverse events (abdominal pain)- short-term (<3 months)	78 (1 RCT)	VERY LOW ^{a,b}	RR 0.47 (0.04 to 5.03	53 per 1,000	28 fewer per 1,000 (51 fewer to 212 more)	

b. Downgraded by 1 increment if the confidence interval crossed one MID or by 2 increments if the confidence interval crossed both MIDs. GRADE default MIDs used for all outcomes. For dichotomous outcomes MIDs were taken to be RRs of 0.8 and 1.25. For continuous outcomes 0.5 x baseline SD was calculated, serum urate level:0.56.

Outcomes	№ of participants	Certainty of the	Relative	Anticipate	d absolute effects
	(studies) Follow up	evidence (GRADE)	effect (95% CI)	Risk with placebo	Risk difference with Febuxostat 80mg
Gastrointestinal adverse events (diarrhoea)- short-term (<3 months)	78 (1 RCT)	VERY LOW ^{a,b}	1.27 (0.30 to 5.29)	79 per 1,000	21 more per 1,000 (55 fewer to 339 more)
Gastrointestinal adverse events (diarrhoea) at 3-12 months	1114 (2 RCTs)	VERY LOW ^{a,b}	RR 1.14 (0.7 to 1.87)	59 per 1000	8 more per 1000 (from 18 fewer to 51 more)
Gastrointestinal adverse events (nausea and vomiting) at 3-12 months	401 (1 RCT)	VERY LOW ^{a,b}	RR 1.2 (0.43 to 3.35)	37 per 1000	7 more per 1000 (from 21 fewer to 87 more)
Gastrointestinal adverse events (gastro and abdominal pain) at 3-12 months	401 (1 RCT)	VERY LOW ^{a,b}	RR 1 (0.25 to 3.95)	22 per 1000	0 fewer per 1000 (from 16 fewer to 65 more)
Serum urate levels (change from baseline; mg/dL; <3 months)	72 (1 RCT)	MODERATE ^a	-	mean 0.07 mg/dL	MD 4.68 lower (5.31 lower to 4.05 lower)
Number of people achieving sUA <6.0 mg/dL at 3-12 months	1166 (3 RCTs)	HIGH	RR 92.60 (32.28 to 265.61)	6 per 1,000	529 more per 1,000 (181 more to 1,530 more)
Number of people achieving sUA <5.0 mg/dL at 3-12 months	786 (2 RCTs)	HIGH	RR 112.32 (22.77 to 554.17)	3 per 1,000	284 more per 1,000 (56 more to 1,411 more)
Number of people achieving sUA <4.0 mg/dL at 3-12 months	72 (1 RCT)	MODERATE ^a	Peto OR 8.38 (1.78 to 39.43)	0 per 1,000	190 more per 1,000 (60 fewer to 320 more)

Table 17: Clinical evidence summary: mixed CKD population – febuxostat 120 mg versus placebo

Outcomes	No of participants	Certainty of the	Relative	Anticipated absolute effects		
	(studies) Follow up	evidence (GRADE)	effect (95% CI)	Risk with placebo	Risk difference with Febuxostat	
Frequency of flares at <3 months	479 (2 RCTs)	LOW ^a	RR 1.71 (1.26 to 2.32)	238 per 1,000	169 more per 1,000 (62 more to 315 more)	
Cardiovascular adverse events at 3-12 months	475 (2 RCTs)	LOW ^a	RR 11.54 (2.52 to 52.84)	6 per 1,000	62 more per 1,000 (9 more to 307 more)	
Gastrointestinal adverse events (abdominal pain) at <3 months	76 (1 RCT)	VERY LOW ^{a,b}	RR 0.5 (0.05 to 5.28)	53 per 1,000	26 fewer per 1,000 (50 fewer to 225 more)	
Gastrointestinal adverse events (diarrhoea) at <3 months	76 (1 RCT)	VERY LOW ^{a,b}	RR 1.00 (0.22 to 4.65)	79 per 1,000	0 fewer per 1,000 (62 fewer to 288 more)	
Gastrointestinal adverse events at 3-12 months	403 (1 RCT)	VERY LOW ^{a,b}	RR 0.94 (0.56 to 1.58)	142 per 1,000	9 fewer per 1,000 (62 fewer to 82 more)	
Serum urate levels (change from baseline mg/dl; <3 months)	73 (1 RCT)	MODERATE ^a	-	mean 0.07 mg/dL	MD 5.33 lower (6.09 lower to 4.57 lower)	
Number of people achieving sUA <6.0 mg/dL at 3-12 months	461 (2 RCTs)	LOW ^a	RR 91.26 (17.95 to 464.13)	6 per 1,000	557 more per 1,000 (105 more to 2,859 more)	
Number of people achieving sUA <5.0 mg/dL at 3-12 months	69 (1 RCT)	MODERATE ^a	Peto OR 34.41 (13.37 to 88.55)	0 per 1,000	880 fewer per 1,000 (770 fewer to 1000 fewer)	

a. Downgraded by 1 increment if the confidence interval crossed one MID or by 2 increments if the confidence interval crossed both MIDs. GRADE default MIDs used for all other outcomes. For dichotomous outcomes MIDs were taken to be RRs of 0.8 and 1.25. For continuous outcomes 0.5 x baseline SD was calculated, serum urate level: 0.65.

b. Downgraded by 1 increment if the majority of the evidence was at high risk of bias, and downgraded by 2 increments if the majority of the evidence was at very high risk of bias

Outcomes	No of participants		Relative	Anticipated absolute effects		
	(studies) Follow up	evidence (GRADE)	effect (95% CI)	Risk with placebo	Risk difference with Febuxostat	
Number of people achieving sUA <4.0 mg/dL at 3-12 months	69 (1 RCT)	MODERATE ^a	Peto OR 15.80 (5.54 to 45.10)	0 per 1,000	560 more per 1,000 (390 more to 730 more)	

a. Downgraded by 1 increment if the majority of the evidence was at high risk of bias, and downgraded by 2 increments if the majority of the evidence was at very high risk of bias

Second-line treatment

Non-CKD population (n=1)

Table 18: Clinical evidence summary: Non-CKD population – Allopurinol 300mg versus placebo

Outcomes	№ of participants (studies)	Certainty of the evidence	Relative effect (95%	Anticipated absolute effects Risk Risk		
	Follow up	(GRADE)	CI)	with placebo	difference with Allopurinol	
Joint tenderness (arthralgia) - medium-term (3 to 12 months)	82 (1 RCT)	VERY LOW ^{a,b}	Peto OR 0.05 (0.00 to 3.34)	36 per 1,000	34 fewer per 1,000 (36 fewer to 74 more)	
Adverse events - cardiovascular - medium-term (3 to 12 months)	82 (1 RCT)	VERY LOW ^{a,b}	RR 0.26 (0.02 to 2.74)	71 per 1,000	53 fewer per 1,000 (70 fewer to 124 more)	
Serum urate level (change from baseline; %) -medium-term (3 to 12 months)	82 (1 RCT)	MODERATE ^a	-	mean - 0.9 %	MD 27.9 lower (35.6 lower	

b. Downgraded by 1 increment if the confidence interval crossed one MID or by 2 increments if the confidence interval crossed both MIDs. GRADE default MIDs used for all other outcomes. For dichotomous outcomes MIDs were taken to be RRs of 0.8 and 1.25. For continuous outcomes 0.5 x baseline SD for was calculated, serum urate level: 0.58.

Outcomes	Nº of participants	Certainty of the	Relative effect	Anticipated absolute effects	
	(studies) Follow up	evidence (GRADE)	(95% CI)	Risk with placebo	Risk difference with Allopurinol
					to 20.2 lower)
Serum urate level (patients with sUA <6mg/dL; (3 to 12months)	82 (1 RCT)	MODERATE	Peto OR 8.99 (3.39 to 23.84)	0 per 1,000	480 more 1,000 (340 more to 620 fewer)

a. Downgraded by 1 increment if the majority of the evidence was at high risk of bias, and downgraded by 2 increments if the majority of the evidence was at very high risk of bias

Mixed CKD population treat-to-target (n=1)

Table 19: Clinical evidence summary: Mixed CKD population – allopurinol (mixed dose, mean 279 mg) versus febuxostat (mixed dose, mean 81 mg)

Outcomes	No of participants		Relative effect	Anticipated absolute effects	
	(studies) Follow up	evidence (GRADE)	(95% CI)	Risk with febuxostat	Risk difference Allopurinol
Cardiovascular disorders (number of patients with at least 1 event) at >12 months	6051 (1 RCT)	MODERATE ^a	RR 1.04 (0.94 to 1.15)	190 per 1,000	8 more per 1,000 (11 fewer to 28 more)

b. Downgraded by 1 increment if the confidence interval crossed one MID or by 2 increments if the confidence interval crossed both MIDs. GRADE default MIDs used for all other outcomes For dichotomous outcomes MIDs were taken to be RRs of 0.8 and 1.25. For continuous outcomes 0.5 x baseline SD was calculated, serum urate level 0.7.

Outcomes	No of participants	Certainty of the	Relative effect	Anticipate effe	d absolute ects
	(studies) Follow up	evidence (GRADE)	(95% CI)	Risk with febuxostat	Risk difference Allopurinol
Renal and urinary disorders (number of patients with at least 1 event) at >12 months	6051 (1 RCT)	LOW ^{a,b}	RR 1.03 (0.81 to 1.30)	43 per 1,000	1 more per 1,000 (8 fewer to 13 more)
Gastrointestinal disorders (number of patients with at least 1 event) at >12 months	6051 (1 RCT)	LOW ^{a,b}	RR 1.10 (0.93 to 1.29)	85 per 1,000	9 more per 1,000 (6 fewer to 25 more)
Number of people achieving sUA <6 mg/dL at 1 year	5057 (1 RCT)	LOW ^{a,c}	RR 0.89 (0.87 to 0.90)	970 per 1,000	107 fewer per 1,000 (126 fewer to 97 fewer)
Number of people achieving sUA <6 mg/dL at 2 years	4668 (1 RCT)	LOW ^{a,c}	RR 0.89 (0.87 to 0.90)	971 per 1,000	107 fewer per 1,000 (126 fewer to 97 fewer)
Number of people achieving sUA <6 mg/dL at 3 years	3356 (1 RCT)	VERY LOW ^{a,c}	RR 0.90 (0.88 to 0.92)	973 per 1,000	97 fewer per 1,000 (117 fewer to 78 fewer)
Number of people achieving sUA <6 mg/dL at 4 years	2257 (1 RCT)	VERY LOW ^{a,c}	RR 0.90 (0.88 to 0.92)	971 per 1,000	97 fewer per 1,000 (117 fewer to 78 fewer)
Number of people achieving sUA <6 mg/dL at 5 years	1494 (1 RCT)	VERY LOW ^{a,c}	RR 0.89 (0.86 to 0.92)	973 per 1,000	107 fewer per 1,000

Outcomes	No of participants	Certainty of the	Relative effect		d absolute ects
	(studies) Follow up	evidence (GRADE)	(95% CI)	Risk with febuxostat	Risk difference Allopurinol
					(136 fewer to 78 fewer)
Number of people achieving sUA <6 mg/dL at 6 years	753 (1 RCT)	VERY LOW ^{a,c}	RR 0.92 (0.88 to 0.96)	965 per 1,000	77 fewer per 1,000 (116 fewer to 39 fewer)
Number of people achieving sUA <6 mg/dL at 7 years	168 (1 RCT)	VERY LOW ^{a,c}	RR 0.92 (0.85 to 0.99)	976 per 1,000	78 fewer per 1,000 (146 fewer to 10 fewer)
Number of people achieving sUA <5mg/dL at 1 year	5057 (1 RCT)	LOW ^{a,c}	RR 0.52 (0.50 to 0.54)	892 per 1,000	428 fewer per 1,000 (446 fewer to 410 fewer)
Number of people achieving sUA <5mg/dL at 2 years	4668 (1 RCT)	LOW ^{a,c}	RR 0.54 (0.51 to 0.56)	913 per 1,000	420 fewer per 1,000 (447 fewer to 402 fewer)
Number of people achieving sUA <5mg/dL at 3 years	3356 (1 RCT)	VERY LOW ^{a,c}	RR 0.56 (0.53 to 0.59)	916 per 1,000	403 fewer per 1,000 (430 fewer to 375 fewer)

Outcomes	No of participants	Certainty of the	Relative effect	effe	d absolute ects
	(studies) Follow up	evidence (GRADE)	(95% CI)	Risk with febuxostat	Risk difference Allopurinol
Number of people achieving sUA <5mg/dL at 4 years	2257 (1 RCT)	VERY LOW ^{a,c}	RR 0.58 (0.55 to 0.62)	906 per 1,000	381 fewer per 1,000 (408 fewer to 344 fewer)
Number of people achieving sUA <5mg/dL at 5 years	1494 (1 RCT)	VERY LOW ^{a,c}	RR 0.59 (0.55 to 0.63)	914 per 1,000	375 fewer per 1,000 (411 fewer to 338 fewer)
Number of people achieving sUA <5mg/dL at 6 years	753 (1 RCT)	VERY LOW ^{a,c}	RR 0.62 (0.56 to 0.68)	914 per 1,000	347 fewer per 1,000 (402 fewer to 292 fewer)
Number of people achieving sUA <5mg/dL at 7 years	168 (1 RCT)	VERY LOW ^{a,b,c}	RR 0.72 (0.60 to 0.85)	904 per 1,000	253 fewer per 1,000 (361 fewer to 136 fewer)
Hospitalisation at >12 months	6128 (1 RCT)	MODERATE ^a	RR 1.03 (0.91 to 1.16)	138 per 1,000	4 more per 1,000 (12 fewer to 22 more)

a. Downgraded by 1 or 2 increments because the majority of the evidence included an indirect or very indirect interventions respectively. Mixed dose Allopurinol (279 mg on average) and mixed dose Febuxostat (81 mg on average)

b. Downgraded by 1 increment if the confidence interval crossed one MID or by 2 increments if the confidence interval crossed both MIDs. Established MIDs for SF-36 physical/mental- 3.75; GAQ - 6.5; GIS: gout concern overall – 7.2, GIS: unmet gout treatment need – 6.9, GIS: gout well-being during attack – 5.2 and GIS: gout concern during attack – 7.6; SF-6D – 0.041; MOS 20 – 20% change in scores; AIMS – 20% change in scores, HAQ-DI – 0.22; GRADE default MIDs used for all other outcomes. For dichotomous outcomes MIDs were taken to be RRs of 0.8 and 1.25.

DRAFT FOR CONSULTATION

1 Urate-lowering therapies for long-term management of gout

c. Downgraded by 1 increment if the majority of the evidence was at high risk of bias, and downgraded by 2 increments if the majority of the evidence was at very high risk of bias.

See Appendix F for full GRADE tables.

1 1.1.7 Economic evidence

2 1.1.7.1 Included studies

- 3 Two health economic studies with relevant comparisons were included in this review: one
- 4 comparing febuxostat (80mg/120mg) versus fixed dose allopurinol (300mg)^{56, 80, 111, 112}; and
- 5 one comparing different treatment sequences including febuxostat (80mg and 120mg),
- 6 allopurinol (300mg) and no treatment ⁵. These are summarised in the health economic
- 7 evidence profiles below (Table 20 and Table 21) and the health economic evidence tables in
- 8 Appendix G.
- 9 No health economic studies were included comparing other drugs included in the review
- 10 protocol such as: amlodipine, fenofibrate, losartan, vitamin C and rasburicase.

11 1.1.7.2 Excluded studies

- 12 One economic study relating to this review question was identified but was excluded due to
- 13 the availability of more applicable evidence. 87 This is listed in Appendix J, with reasons for
- 14 exclusion given.
- 15 See also the health economic study selection flow chart in Appendix G.

1 1.1.8 Summary of included economic evidence

2 Table 20: Health economic evidence profile: Febuxostat versus allopurinol

			c. i couxostat versus une	To constitution			
				Incremental	Incremental	Cost	
Study	Applicability	Limitations	Other comments	cost	effects	effectiveness	Uncertainty
NICE 2008, Stevenson 2009, Stevenson 2011, Ipsen 2008 ^{56, 80, 111,} ¹¹² (UK)	Partially applicable (a)	Potentially serious limitations(b)	 Probabilistic model based on pooled analysis of RCTs (APEX/FACT^{10,100}). Decision tree, split into two time periods: An initial period of 3 months, during which patients may, or may not, suffer from a treatment-initiated flare. A treatment maintenance period from months 4 to 24, during which patients were grouped into four subgroups according to sUA level. Cost-utility analysis (QALYs) Population: adults with hyperuricaemia in whom urate deposition has already occurred (including a history or presence of, tophus and/or gouty arthritis) First-line treatment. sUA 	£539 ^(c)	0.033 QALYs	£16,324 per QALY gained	Probability febuxostat cost effective (£20K threshold): 63% Univariate sensitivity analyses undertaken. The results were most sensitive to the assumed cost of febuxostat, the disutility associated with each incremental level of sUA and the proportion of patients <360 µmol/L in months 4 to 24 for febuxostat. Exploratory modelling done by manufacturer following appraisal consultation document, whereby the model explicitly included a comparison of febuxostat versus placebo in a population contraindicated to allopurinol. The ICER was £3,727 per QALY. This was not reviewed by the ERG.

Study	Applicability	Limitations	Other comments	Incremental cost	Incremental effects	Cost effectiveness	Uncertainty
			levels of at least 8 mg/dl (0.48 mmol/l).				
			• Comparators:				
			1.fixed-dose allopurinol				
			(300 mg once daily)				
			2.febuxostat (80 mg or				
			120 mg once daily)				
			Time horizon: 2 years				

Abbreviations: 95% CI= 95% confidence interval; CUA= cost—utility analysis; EQ-5D= Euroqol 5 dimensions (scale: 0.0 [death] to 1.0 [full health], negative values mean worse than death); ERG = evidence review group; ICER= incremental cost-effectiveness ratio; NR= not reported; pa= probabilistic analysis; PSA = probabilistic sensitivity analysis; QALYs= quality-adjusted life years; SPC = summary of product characteristics; sUA = serum uric acid

- 4 (a) No subgrouping for renal impairment. First line comparison only and does not include allopurinol given in a titrated regimen, model uses a fixed dose of 300mg which is not best practice. Does not include other comparators or treatment sequences. ERG had concerns regarding QoL assumptions that lower sUA levels would produce utility gains independently of the incidence of gout flares. In addition, it noted that EQ-5D values from some patients were not plausible, with some without a flare rating their utility as worse than death.
- 8 (b) Model structure and comparators do not allow for sequential treatment or treatment discontinuation. Clinical data pooled not meta-analysed. Concern regarding use of sUA concentration as a surrogate outcome for gout flares. The NICE appraisal committee concluded that the relationship was not fully understood, but it was accepted that as sUA concentration levels increased above 6mg/100mL it was likely that symptoms would be more frequent. Model based on bivariate analysis that did not include other confounders rather than multivariate analysis ERG raised concerns with reasons why manufacturer discarded 77% of the UK data set, and 51% of the overall data set from IMSIII observational study, which was used to link sUA levels and number of gout flares expected. Impact of prophylactic colchicine treatment on reduction of incidence of flares overestimated in model due to calculation error. Concerns regarding inputs included (costs of intervention)/excluded (prophylaxis success rate) in PSA, contributing to uncertainty in results presented.
- 15 (c) 2006 UK pounds. Cost components incorporated: Cost of flares (hospitalisation, diagnostics and outpatient visits), maintenance cost of gout treatment (outpatient visits, diagnostic laboratory tests, procedures and hospitalisation due to complications of gout) and drug costs (febuxostat 80mg or 120 mg was £0.87 per day and allopurinol 300mg was £0.065 per day).

1 Table 21: Health economic evidence profile: Sequential treatment including febuxostat, allopurinol and no treatment

Study	Applicability	Limitations	Other comments		ement	Increme effects		Cost effective	Uncertainty
Beard 2013 ⁵ (Scotland)	Partially applicable ^(a)	Potentially serious limitations(b)	 Probabilistic model based on pooled analysis of RCTs (APEX/FACT^{10,100}). Decision tree and Markov model: An initial period of 3 months, which included an assessment of sUA response and the flare triggering effect of initiating ULT (decision tree). A treatment maintenance period used to estimate the costs and outcomes over a longer time horizon (represented as a Markov 3-month time cycle health-state structure). Health states included sUA response (defined as achieving an sUA level of 6 mg/dl (0.36 mmol/l) or less), sUA nonresponse (split into three sUA groups). In each of the sUA categories there was a probability of having an acute flare (1 week duration). When patients failed to gain an adequate sUA response or lost a previously 	Full	Encreme Cost (e) £6,821 £7,043 £7,721 £7,808 £7,578	ntal anal QALY 3.016 3.090 3.198 3.238 3.239	Inc cost Baseli £222 Domir	Inc QALY	Probability second line febuxostat cost effective (£20K threshold): ~98% Subgroup analyses undertaken: - patients unresponsive to first-line allopurinol (ICER £5,529 compared with no treatment) - mild to moderate renal impairment using allopurinol 100 or 200mg (ICER £3,613 compared with allopurinol 100mg or 200mg) Univariate sensitivity analyses undertaken, ICERs for second line treatment with febuxostat following allopurinol compared with allopurinol alone: - time horizon (lifetime, 1 year) - Utility drop (50% and 25% at all sUA levels) - baseline sUA level - sUA response threshold (<5mg/dL)

Study	Applicability	Limitations	Other comments	Increment al cost	Incremental effects	Cost effectiveness	Uncertainty
			attained response because of treatment dropout, the model switched patients to the next treatment in the sequence. • Cost-utility analysis (QALYs) • Population: adults with chronic gout and established hyperuricaemia who are typically treated with allopurinol (300mg once daily). sUA levels of at least 8 mg/dl (0.48 mmol/l). • Comparators: 1.Base case no treatment (NT) 2.Sequence 1: allopurinol 300 mg → febuxostat 80 mg → febuxostat 120 mg →NT 3.Sequence 2: febuxostat 80 mg → febuxostat 120 mg → allopurinol 300 mg → NT 4.Sequence 3: allopurinol 300 mg → NT 5.Sequence 4: febuxostat 80 mg → febuxostat 80 mg → febuxostat 80 mg → febuxostat 80 mg → NT				- Allopurinol dose titration (up to 900mg) - extended prophylaxis in first 3 months (CONFIRMS) - long term drop-outs lost to further treatment The conclusion of the model did not change based on these sensitivity analyses.

Study	Applicability	Limitations	Other comments	Increment al cost	Incremental effects	Cost effectiveness	Uncertainty
			• Time horizon: 5 years				

- Abbreviations: 95% CI= 95% confidence interval; CUA= cost—utility analysis; EQ-5D= Euroqol 5 dimensions (scale: 0.0 [death] to 1.0 [full health], negative values mean worse than death); ERG = evidence review group; ICER= incremental cost-effectiveness ratio; NR= not reported; pa= probabilistic analysis; PSA = probabilistic sensitivity analysis; QALYs= quality-adjusted life years; SMC = Scottish Medicines Consortium; SPC = summary of product characteristics; sUA = serum uric acid
- (a) Model uses a fixed dose of 300mg which is not best practice. Concerns had been raised by NICE TA regarding QoL assumptions that lower sUA levels would produce utility gains independently of the incidence of gout flares and that EQ-5D values from some patients were not plausible, with some without a flare rating their utility as worse than death. In this model extensive sensitivity analyses undertaken to explore these utility weights.
- 7 (b) Clinical data pooled not meta-analysed. Concern regarding use of sUA concentration as a surrogate outcome for gout flares. Correlation between sUA and gout flares and QoL data based on unpublished IMS observational study sponsored by manufacturer. Note, ERG for NICE TA raised concerns with reasons why manufacturer discarded 77% of the UK data set, and 51% of the overall data set from this unpublished IMS observational study, unclear if this was addressed in this analysis. Furthermore, concern that the link between sUA gout flares based on bivariate rather than multivariate analysis, unclear if this was addressed in this analysis.
- (c) Intervention number in order of least to most effective (in terms of QALYs).
- 12 (d) Full incremental analysis of available strategies: first strategies are ruled out that are dominated (another strategy is more effective and has lower costs) or subject to extended dominance (the strategy is more effective and more costly but the incremental cost effectiveness ratio is higher than the next most effective option and so it would never be the most cost effective option); incremental costs, incremental effects and incremental cost effectiveness ratios are calculated for the remaining strategies by comparing each to the next most effective option.
- (e) 2009 UK pounds. Cost components incorporated: Cost of flares (hospitalisation, diagnostics and outpatient visits), maintenance cost of gout treatment (outpatient visits, diagnostic laboratory tests, procedures and hospitalisation due to complications of gout) and drug costs (febuxostat 80mg or 120 mg was £0.87 per day and allopurinol 300mg was £0.047 per day).

1 1.1.9 Economic model

- 2 The existing health economic evidence assessing the cost effectiveness of allopurinol and
- 3 febuxostat compares febuxostat to a fixed dose of allopurinol (300mg). The committee noted
- 4 that in clinical practice people should be up titrated from 100mg of allopurinol to the required
- 5 dose needed to achieve target serum urate levels (up to a maximum dose of 900mg) and
- 6 acknowledged that in clinical practice a number of people would likely require a dose of
- 7 allopurinol greater than 300mg to achieve target serum urate levels. The committee therefore
- 8 concluded that the existing evidence base was not a representative comparison of best
- 9 clinical practice. In addition, the committee also noted the significant price decrease of
- 10 febuxostat 80mg since the previous TA^{56, 80, 111, 112} (£0.87 per day compared to £0.13 per
- 11 day).
- 12 Subsequently this topic was prioritised for original health economic modelling. However, after
- 13 review of the clinical evidence and discussion with the committee it was concluded an
- 14 original health economic model would unlikely reduce the uncertainty of the cost
- 15 effectiveness of allopurinol and febuxostat due to a lack of additional clinical evidence
- 16 published since FACT and APEX^{10,100} the two trials included in the existing HE analyses. In
- 17 the FAST and FORWARD trials included in the clinical review people received higher doses
- 18 of 300mg allopurinol, however the results for people achieving target serum urate levels were
- 19 not stratified by dose. Therefore, treatment sequencing explicitly emulating a treat-to-target
- 20 management strategy would not be possible to model. Subsequently, any further modelling
- 21 would likely be a duplication of the existing economic models and their associated limitations
- 22 such as the lack of evidence for the use of allopurinol at doses greater than 300mg, or that
- 23 similar model assumptions would need to be made in terms of linking sUA to probability of
- 24 gout flares (based on unpublished data in Beard 2013). In addition, given that the cost of
- 25 febuxostat 80mg and allopurinol at doses greater than 300mg are so similar, it is likely that
- 26 the results of any further modelling would be sensitive to any model assumptions made with
- 27 regard to the effectiveness of allopurinol at doses greater than 300mg. Given these
- 28 concerns, it was agreed to undertake a costing analysis rather than a cost-utility analysis to
- 29 aid the committee in their consideration of the cost effectiveness of allopurinol and
- 30 febuxostat. This analysis determined which ULT (allopurinol and febuxostat) was the least
- 31 and most costly intervention over a one-year time horizon with a number of different
- 32 scenarios to account for uncertainty.
- 33 A full write-up of the costing analysis can be found in Appendix I but a summary of data
- 34 inputs and results can be found below.

35 Overview of the analysis

- 36 The costing analysis had a one-year time horizon and assessed the differences in costs
- 37 between allopurinol and febuxostat using a treat-to-target management strategy. For the
- 38 proportion of people receiving higher doses of allopurinol and febuxostat than the initial dose
- 39 (100mg allopurinol and 80mg febuxostat) a treat-to-target management strategy was
- 40 assumed whereby people were up titrated to higher doses of their ULT monthly. The costing
- 41 analysis included the costs of:
- 43 ULT

- 44 Prophylaxis
- 45 Initiation of ULT
- 46 Up-titration of ULT
- Flares from initiating ULT (in the first 3 months)
- Flares from up-titrating ULT

Flares post initiation / up titration for the remainder of the year

3 The costing analysis had 21 different scenarios.

4 Data inputs

- Data from the FAST trial⁷⁸ was used to obtain the proportion of people receiving different doses of each ULT and the proportion of people achieving target serum urate levels.
- Costs for allopurinol and febuxostat were taken from the British National Formulary¹⁵ and estimated for one year of treatment.
- It was assumed people would receive 1mg of colchicine per day as prophylaxis for one month for each dose of drug they received. For example, someone who was up titrated to 400mg of allopurinol and remained on this dose for the rest of the year would receive 4 months of prophylaxis.
- Initiation of ULT costs were included for all people. The cost of initiating ULT included the cost of nurse and GP time, the cost of a blood test to measure serum urate levels, and the cost of a renal function test.
- Up titration costs for doses greater than 100mg of allopurinol and 80mg febuxostat included nurse and GP time, and the cost of a blood test to measure serum urate levels. The total cost of up-titration for each drug dosage was dependent on how many times a person up-titrated. For example, someone receiving 300mg of allopurinol incurs the cost of up titrating ULT twice and the cost of initiating ULT once.
- The total cost of a gout flare was estimated by estimating the cost of a hospital treated flare, GP treated flare, the cost of obtaining a repeat prescription, and the cost of a self-managed flare. These costs were multiplied by estimates from the committee for the proportion of people being treated being in each setting to estimate the total cost of a gout flare.
- To estimate the cost of gout flares in the first three months of treatment the average number of flares for the first three month of treatment for allopurinol were obtained from Borstad 2004¹⁷ and the average number of flares for the first three months of treatment for febuxostat were taken from the FACT and APEX trial^{10,100}. The average number of flares were multiplied by the cost of a gout flare to obtain the cost of gout flares in the first three months of treatment.
- The cost of gout flares for up titration were estimated for doses of allopurinol ≥400mmg of allopurinol. The cost of up titration was calculated based on data from Borstad 2004¹⁷ and assuming a multiplier of 0.8, based on the assumption people experience fewer flares when up titrating compared to initiating ULT.
- The cost of flares for the remainder of the year (excluding the cost of flares from up titration) were estimated based on the proportion of people achieving target serum urate levels from the FAST trial⁷⁸, data from the FACT and APEX trials^{10,100}, and data form the unpublished IMS study.

42 Scenario analyses

- 44 A number of scenario analysis were conducted to account for the uncertainty in data inputs.
- In Scenarios 1 to 8 the proportion of people being treated for a gout flare in each respective setting (hospital treated flare, GP treated flare, the cost of obtaining a repeat prescription, and the cost of a self-managed flare) were varied and thus the cost of a gout flare was varied.

- In Scenario 9 and 10 data from the FORWARD trial²⁸ was used for the proportion of people receiving different doses of allopurinol and febuxostat and the proportion of people achieving target serum urate levels and the lowest and highest cost of a gout flare were used respectively.
 - Scenarios 11 and 12 were the same as the base case analysis except the average number of flares for allopurinol in the first three months of treatment was taken from the FACT and APEX trials^{10,100}. The lowest and highest cost of a gout flare were used respectively.
 - In Scenarios 13 and 14 data from the FORWARD trial²⁸ was used for the proportion of people receiving different doses of allopurinol and febuxostat and the proportion of people achieving target serum urate levels. In addition, the average number of flares for allopurinol in the first three months of treatment was taken from the FACT and APEX trials^{10,100}. The lowest and highest cost of a gout flare were used respectively.
 - Scenarios 15 and 16 used the pooled data from the FACT and APEX trials^{10,100} for
 the proportion of people receiving each drug dose, the proportion of people achieving
 target serum urate levels, and the average the number of flares for the first three
 months of treatment. In this scenario people received a fixed dose of 300mg
 allopurinol. The lowest and highest cost of a gout flare were used respectively.
 - In Scenarios 17 and 18 data from the Doherty trial²⁹ was used from the proportion of people receiving different doses of allopurinol. Data from the FAST trial⁷⁸ was used for the proportion of people receiving different doses of febuxostat and the proportion of people achieving target serum urate levels. The lowest and highest cost of a gout flare were used respectively.
 - Scenarios 19 and 20 used data from the Doherty trial²⁹ was used from the proportion of people receiving different doses of allopurinol. Data from the FORWARD trial²⁸ was used for the proportion of people receiving different doses of febuxostat and the proportion of people achieving target serum urate levels.
 - In Scenario 21 all data inputs were the same as the base case, except the proportion of people assumed to people go to A&E for a hospital treated flare was 50% as opposed to 100%. All additional settings for the lowest cost of a gout flare were used in this analysis.

1 Results

- 2 The full for results for the health economic costing analysis can be found Appendix I. A summary of the results is presented in Table 22. The base
- 3 case data inputs for Scenario 1 Scenario 8 include the proportion of people receiving each drug dosage and achieving target serum urate levels
- 4 from the FAST trial⁷⁸, the number of gout flares for the first three months of treatment for allopurinol taken from Borstad¹⁷, and the number of flares
- 5 from the first three months of treatment for febuxostat taken from the FACT and APEX trials 10,100. Scenarios 1, 3, 5 and 7 are the base case
- 6 scenarios when 1% of people receive hospital treatment for a gout flare and scenarios 2, 4, 6 and 8 are the base case scenarios when 5% of
- 7 people receive hospital treatment for a gout flare (please see more detail in Appendix I).

8 Table 22: Results summary

Scenario	Scenario description	Total cost allopurinol	Total cost febuxostat	Difference in cost (febuxostat vs allopurinol)	Cheapest intervention
Scenario 1, 3, 5, 7	Base case data inputs and the cost of a gout flare of £27.19 to £30.48	£139.73 to £144.36	£134.16 to £140.49	-£5.57 to -£3.88	Febuxostat
Scenario 2, 4, 6, 8	Base case data inputs and the cost of a gout flare of £52.17 to £55.60	£174.89 to £179.73	£182.17 to £188.77	£7.28 to £9.04	Allopurinol
Scenario 9	FORWARD trial ²⁸ data for the proportion of people receiving each drug dosage and achieving target serum urate levels. Lowest cost of a gout flare (£27.19)	£132.77	£189.89	£57.12	Allopurinol
Scenario 10	FORWARD trial data ²⁸ for the proportion of people receiving each drug dosage and achieving target serum urate levels. Highest cost of a gout flare (£55.60)	£173.64	£247.52	£73.87	Allopurinol
Scenario 11	FAST trial ⁷⁸ data (base case) for the proportion of people receiving each drug dosage and achieving target serum urate levels. The average number of flares for allopurinol for the first 3 months was obtained from the FACT and APEX trial ^{10,100} . Lowest cost of a gout flare (£27.19)	£149.72	£134.16	-£15.56	Febuxostat
Scenario 12	FAST trial ⁷⁸ data (base case) for the proportion of people receiving each drug dosage and achieving target serum urate levels. The average number of flares for allopurinol for the first 3 months was obtained from the FACT and APEX trial ^{10,100} . Highest cost of a gout flare (£55.60)	£200.16	£188.77	-£11.39	Febuxostat

Scenario	Scenario description	Total cost allopurinol	Total cost febuxostat	Difference in cost (febuxostat vs allopurinol)	Cheapest intervention
Scenario 13	FORWARD trial ²⁸ data for the proportion of people receiving each drug dosage and achieving target serum urate levels. The average number of flares for allopurinol for the first 3 months was obtained from the FACT and APEX trial ^{10,100} . Lowest cost of a gout flare (£27.19)	£142.76	£189.89	£47.13	Allopurinol
Scenario 14	FORWARD trial ²⁸ data for the proportion of people receiving each drug dosage and achieving target serum urate levels. The average number of flares for allopurinol for the first 3 months was obtained from the FACT and APEX trial ^{10,100} . Highest cost of a gout flare (£55.60)	£194.08	£247.52	£53.44	Allopurinol
Scenario 15	FACT and APEX trial ^{10,100} for the proportion of people receiving each drug dosage, achieving target serum urate levels, and the average number of flares for allopurinol for the first 3 months. Lowest cost of a gout flare (£27.19)	£113.85	£271.86	£158.01	Allopurinol
Scenario 16	FACT and APEX trial ^{10,100} for the proportion of people receiving each drug dosage, achieving target serum urate levels, and the average number of flares for allopurinol for the first 3 months. Highest cost of a gout flare (£55.60)	£164.44	£333.02	£168.58	Allopurinol
Scenario 17	Doherty trial ²⁹ for the proportion of people receiving different doses of allopurinol. FAST trial ⁷⁸ for the proportion of people receiving different doses of febuxostat and achieving target serum urate levels. Lowest cost of a gout flare (£27.19)	£187.68	£134.16	-£53.52	Febuxostat
Scenario 18	Doherty trial ²⁹ for the proportion of people receiving different doses of allopurinol. FAST trial ⁷⁸ for the proportion of people receiving different doses of febuxostat and achieving target serum urate levels. Highest cost of a gout flare (£55.60)	£233.88	£188.77	-£45.11	Febuxostat
Scenario 19	Doherty trial ²⁹ for the proportion of people receiving different doses of allopurinol. FORWARD trial ²⁸ for the proportion of people receiving different doses of febuxostat	£188.51	£189.89	£1.38	Allopurinol

Scenario	Scenario description	Total cost allopurinol	Total cost febuxostat	Difference in cost (febuxostat vs allopurinol)	Cheapest intervention
	and achieving target serum urate levels. Lowest cost of a gout flare (£27.19)				
Scenario 20	Doherty trial ²⁹ for the proportion of people receiving different doses of allopurinol. FORWARD trial ²⁸ for the proportion of people receiving different doses febuxostat and achieving target serum urate levels. Highest cost of a gout flare (£55.60)	£235.59	£247.52	£11.93	Allopurinol
Scenario 21	Base case data inputs and 50% of people go to A&E for a hospital treated flare as opposed to 100%. Lowest cost of a gout flare settings for all additional cost of a gout flare inputs.	£140.42	£135.10	-£5.32	Febuxostat

1 1.1.10 Unit costs

2 Relevant unit costs are provided below to aid consideration of cost effectiveness.

3 Table 23: Urate-lowering therapy costs

Resource	Unit costs per day	Unit cost per year ^(a)	Source
Allopurinol tablet 100mg-900mg	£0.04-£0.19	£13.83-£67.83 ^(b)	BNF ¹⁵ , accessed 20/09/2021
Allopurinol tablet 300mg	£0.06	£20.09	
Febuxostat tablet 80mg-120mg	£0.10-£0.87	£37.18-£317.77	

^{4 (}a) Estimated by the unit cost per day, multiplied by the number of days in the year assuming 100% adherence.

6 1.1.11 Evidence statements

7 1.1.11.1 Economic

8

9 10

11

12

13

14

15 16

17

18 19

20

21

22

23

24

25

26 27

- One cost-utility analysis found that febuxostat (80mg or 120mg one daily) was cost
 effective compared to allopurinol (fixed dose 300mg once daily) for first line treatment
 of adults with hyperuricaemia in whom urate deposition has already occurred (ICER:
 £16,324 per QALY gained). This analysis was assessed as partially applicable with
 potentially serious limitations.
- One cost-utility analysis found that a sequential treatment of first line allopurinol (300mg) followed by second line febuxostat (80mg then 120mg) was cost effective compared to no treatment and allopurinol 300 mg (ICER £3,591 per QALY gained compared to allopurinol only). It also found that a sequential treatment of first line allopurinol (300mg) followed by second line febuxostat (80mg then 120mg) dominated (less costly and more effective) a sequential treatment of first line febuxostat (80mg then 120mg) followed by allopurinol (300mg) and a sequence of febuxostat 80mg then 120mg. All comparisons were for treatment of adults with chronic gout and established hyperuricaemia. This analysis was assessed as partially applicable with potentially serious limitations.
 - One costing analysis was conducted by the guideline developer comparing the costs of allopurinol and febuxostat for one year of treatment. The results of the costing analysis indicated there were minimal cost differences between the two interventions being compared. This analysis was assessed as partially applicable with potentially serious limitations.

28 1.1.12 The committee's discussion and interpretation of the evidence

29 1.1.12.1. The outcomes that matter most

- 30 The committee considered the following outcomes important for decision-making: health-
- 31 related quality of life, pain, joint swelling/joint inflammation, joint tenderness, frequency of
- 32 flares, patient global assessment of treatment success, adverse events (cardiovascular,
- 33 renal, and gastrointestinal), adverse events and complications of gout (radiographic joint
- 34 damage, renal stones, tophi), serum urate levels, admission (hospital and A&E/urgent care)
- 35 and GP visits.

^{5 (}b) The highest cost for allopurinol is for 800mg, this consists of two 300mg tablets and two 100mg tablets.

- 1 The committee considered that the impact on day-to-day quality of life was extremely
- 2 important, as gout can affect many aspects of a person's life including the ability to work. The
- 3 condition is characterised by severe pain; therefore pain reduction is an important outcome
- 4 of treatment. People with gout experience most pain when flares occur, and so reducing the
- 5 frequency of flares along with reduction in joint swelling, inflammation, and joint tenderness
- 6 can improve a person's discomfort and pain. The committee decided to combine joint
- 7 swelling and joint inflammation as an outcome as they are synonymous for people with gout.
- 8 Many of the outcomes may be affected by a person's perception of their gout and therefore
- 9 patient global assessment of treatment success was important to measure.
- 10 The committee noted that cardiovascular, renal, and gastrointestinal events are the most
- 11 commonly reported adverse events by patients. Total adverse events and complications of
- 12 gout were also included to ensure that any committee decisions on treatments are informed
- 13 by all related adverse events. Reduction in complications of gout and admissions to primary
- 14 and secondary care are beneficial to a person with gout, as well as a potential reduction in
- 15 NHS costs. The committee agreed that reduction of serum urate level to target is a good
- 16 indicator that a patients' gout related flare will reduce and stop. The committee recognised
- 17 this was a surrogate measure to assess the benefit of treatment but included it as an
- 18 objective measurement to monitor long-term suppression of serum urate.
- 19 Where possible short-term (up to three months), medium-term (three to twelve months) and
- 20 long-term (more than twelve months) outcomes were reported. The committee noted that
- 21 although long-term improvement and reduction in pain is the ultimate aim, the short to
- 22 medium term benefit and improvement in quality of life is important to evaluate, and most of
- 23 the evidence was in the short or medium-term.
- 24 For first line treatment, frequency of flares, adverse events including renal, and GI and serum
- 25 urate levels were reported. No evidence was reported on health-related quality of life, pain,
- 26 patient global assessment of treatment success, admissions, and GP visits.
- 27 For the unclear/mixed treatment line, frequency of flares, adverse events including
- 28 cardiovascular, renal, and GI adverse events and tophi were reported. There was no
- 29 evidence found for health-related quality of life, pain, joint swelling/joint inflammation, joint
- 30 tenderness, patient global assessment of treatment success, admissions, and GP visits.
- 31 Second line outcomes included joint tenderness, CV renal and GI adverse events, serum
- 32 urate levels and hospital admissions. No evidence was reported for health-related quality of
- 33 life, pain, joint swelling/inflammation, frequency of flares, patient global assessment of
- 34 treatment success, complications of gout and GP visits.

35 1.1.12.2 The quality of the evidence

- 36 Evidence from 17 randomised controlled trials (RCTs) were included in the review. The
- 37 review aimed to evaluate long term urate lowering therapies (ULT) for the management of
- 38 gout, however very little evidence was in the long-term. The number of strata (line of therapy,
- 39 CKD status) and different methods of reporting outcomes meant that little data could be
- 40 combined and meta-analysed, and the studies were relatively small so there was limited
- 41 evidence available. The committee wished to establish first line and second line treatment
- 42 options; however, the studies did not always clearly report, or had mixed, treatment lines. In
- 43 order to provide enough evidence, the category of unclear/mixed treatment line was created,
- 44 to ensure all evidence in the area was included, however they did not strictly answer the
- 45 question. Similarly, CKD status was often not stated or was a mix of CKD and non-CKD 46 populations within the studies which was not useful in informing recommendations for
- 47 different CKD populations.

- 1 The committee noted no studies had been identified for uricosuric or uricase therapies, but
- 2 as they are not used as a primary ULT they agreed further research is unlikely to impact on
- 3 clinical practice and not a priority area for a research recommendation. The committee did
- 4 not want to search for cohort studies, as RCTs are more robust, and therefore preferential for
- 5 a question about the effectiveness of drug treatments.

6 First-line treatment:

- 7 Only five studies were included, two of which were very small. The quality of evidence
- 8 ranged from very low to high, the lower ratings were mostly due to risk of bias and
- 9 imprecision. The main reasons for high or very high risk of selection bias were due to a lack
- 10 of allocation concealment and attrition bias due to a high rate of missing data. Febuxostat
- 11 compared to allopurinol (in a non-CKD population was the only comparison that was able to
- 12 be meta-analysed for frequency of flares and number of patients achieving sUA. There was
- 13 inconsistency for frequency of flares at 24 weeks in the non-CKD population when comparing
- 14 allopurinol (300mg) to febuxostat (80 mg), but subgroup analysis to investigate heterogeneity
- 15 could not be performed because there were only two studies. For mixed CKD there was only
- 16 one small study (n=34), of allopurinol, at 100-200mg which is a lower dose than is thought
- 17 beneficial. The lack of data, and variability of quality for first line-treatment, meant the
- 18 committee had lower confidence in the results.

19 Unclear/mixed treatment line:

- 20 Most of the outcomes were serum urate level change or target achievement, which were
- 21 considered as surrogate outcomes for gout flares. The quality of the evidence varied from
- 22 very low to high, with outcomes being downgraded mainly due to selection bias, attrition bias
- 23 and imprecision. Inconsistency was found for frequency of flares at 3 months in a mixed CKD
- 24 population, but it was not possible to conduct subgroup analysis to investigate heterogeneity
- 25 as there were only 2 studies. The committee acknowledged the variability in quality of
- 26 evidence and the lack of clarity of treatment line.

27 Second line treatment:

- 28 For second line treatment there was limited evidence from two studies. One study included
- 29 allopurinol 300mg compared to placebo in a non-CKD population with the quality of the
- 30 evidence ranging from low to moderate, lowered by selection bias due to insufficient
- 31 information allocation concealment and imprecision. Another study for allopurinol (mixed
- 32 dose, mean 279mg) compared to febuxostat (mixed dos e, mean 81mg) in a mixed CKD
- 33 population, the quality of the evidence ranged from low to moderate rating. This was due to
- 34 imprecision where the wide confidence intervals of effect estimates crossed the minimum
- 35 clinically important difference (MID) thresholds resulting in uncertainty in the effect. The lack
- 36 of evidence and uncertainty in the effect was noted by the committee.

37 **1.1.12.3 Benefits and harms**

38 First-line treatment:

- 40 The committee noted that allopurinol and febuxostat are the only two available licensed
- 41 choice of drugs where evidence was identified for urate-lowering treatment of gout. For first
- 42 line treatment, Febuxostat showed a clinical benefit for reduction in the frequency of flares
- 43 when compared to allopurinol and for reaching serum urate target levels compared to
- 44 allopurinol and placebo in a non-CKD population, but there was uncertainty around the effect
- 45 sizes. The committee noted that serum urate levels is a proxy outcome but is useful in
- 46 clinical practice as long-term reduction of serum urate can stop gout flares. More informative

1 clinical outcomes for clinical decision-making such as the frequency of flares, was rarely 2 reported, and cardiovascular adverse events which were not reported. In contrast Allopurinol 3 showed benefits for adverse events such as fewer withdrawals and gastrointestinal issues 4 when compared with placebo. When febuxostat was compared to allopurinol in a non-CKD 5 population there were fewer renal adverse events in the allopurinol arm but no difference in 6 gastrointestinal adverse events. Renal adverse events were thought more serious than 7 gastrointestinal, so the benefit was weighted towards allopurinol. In a mixed CKD study, 8 allopurinol had higher joint inflammation and joint tenderness than the placebo group, but 9 had fewer adverse events. However, there was uncertainty in these results as the study was 10 very small and the event rate was low. Overall, Febuxostat was more effective but Allopurinol 11 had lower adverse events. The findings were based on limited data (few studies, drugs 12 compared to placebo had very small numbers of participants and studies had a variable 13 GRADE ratings) which made it difficult for the committee to conclude on balance the best 14 ULT for first line treatment of gout, therefore both were recommended. Most of the evidence 15 was in a non-CKD population, and one small study included a mixed CKD population, no 16 evidence was found for stage 3 or 4-5 CKD. The committee did not think the evidence was 17 strong enough to make separate recommendations based on CKD status.

18 Unclear/mixed treatment line

19

20 The mixed first-line/second-line data mainly showed clinical benefits for achievement of the 21 target serum urate level for Febuxostat, or Allopurinol compared with placebo in mixed CKD 22 populations. Febuxostat 80mg was more likely to achieve a target serum urate level than 23 allopurinol 300mg in a mixed CKD population, whereas allopurinol 300mg was more 24 beneficial in a non-CKD population for the same outcome. There were clinical benefits of 25 Allopurinol for total adverse events when compared to Febuxostat 80mg and for frequency of 26 flares compared to Febuxostat 120mg in a mixed CKD population. This dosage (120mg) of 27 Febuxostat not only had a clinical harm for frequency of flares, there was no difference for GI 28 events, cardiovascular events and tophi in a mixed CKD population. There was a clinical 29 harm for febuxostat compared to placebo for frequency of flares in a stage 3 CKD population. 30 One treat-to-target study of Allopurinol 300-600mg compared to Febuxostat 80mg/120mg in 31 a non-CKD population (unclear or mixed line treatment) found a clinical benefit of Febuxostat 32 for achieving serum urate level <6mg/dL and reducing adverse events in the long-term.</p> 33 Overall, the results were mixed for effectiveness of Allopurinol and Febuxostat at the lower 34 dose, more who were taking Febuxostat achieved the serum urate level target than 35 Allopurinol but those on Allopurinol had lower frequency of flares. There was no clinical 36 difference for Febuxostat at the higher dosage of 120mg, except for higher frequency of 37 flares. This category was a mix of first and second line (or it was unclear) so it was difficult 38 for the committee to distinguish what the evidence was showing, with regards to first or 39 second line treatment. There was no evidence found for stage 4-5 CKD population and the 40 evidence was mainly mixed CKD so no specific recommendations were made for people with 41 CKD.

42 Second line treatment:

- 43 For second line ULT, there was clinical benefit for cardiovascular adverse events and
- 44 attaining the target serum urate level for allopurinol compared with placebo in a non-CKD
- 45 population. This was evidence was from a small RCT. There was a clinical benefit of
- 46 Febuxostat for achieving the target serum urate level compared with allopurinol in a mixed
- 47 CKD population. There was no difference between the drugs for adverse events
- 48 (cardiovascular, renal or urinary or GI) or hospitalisations in a mixed CKD population. The

- 1 evidence was based on one very large trial. There was no evidence found for CKD stage 3 or
- 2 4-5. The committee did not make recommendations on these CKD status.

3 Overall

- 4 The committee discussed the evidence and concluded there was not enough evidence
- 5 between allopurinol and febuxostat to justify recommending one over the other for first line
- 6 treatment of gout, or by CKD status. Currently, febuxostat is not frequently prescribed
- 7 because clinicians are used to prescribing allopurinol and febuxostat is associated with an
- 8 increase in flare rate when it is initiated. The committee noted that febuxostat is easier to
- 9 titrate than allopurinol as there are only two available doses and once daily dosing may result
- 10 in greater adherence than with allopurinol. The evidence showed that achievement of target
- 11 serum urate level is more frequently achieved with febuxostat, however, it also causes more
- 12 flares and therefore more people would need prophylaxis with colchicine, NSAIDs or
- 13 corticosteroids.
- 14 Most studies included in the evidence review compared febuxostat to sub-optimal doses of
- 15 allopurinol (up to 300 mg) and many patients would need higher doses of allopurinol to
- 16 achieve a target serum urate level. Based on the lack of conclusive evidence in support of
- 17 one drug over another and their clinical experience, the committee agreed that allopurinol
- 18 and febuxostat should both be offered as a first line treatment dependent on comorbidities
- 19 and patient preference. For second-line treatment there was less evidence available and
- 20 similarly to first line not enough for the committee to support one drug over another. They
- 21 therefore made a weaker recommendation to consider either drug if the target serum urate
- 22 level has not been reached or not tolerated by the first-line treatment.
- 23 The committee were aware of the MHRA guidance that Febuxostat should be used with
- 24 caution in people with cardiovascular disease. On this basis the committee made a second
- 25 recommendation to offer allopurinol for people with major cardiovascular disease as first line
- 26 treatment, however they noted that this may change in due course in light of new evidence
- 27 considered by the MHRA.

28 1.1.12.4 Cost effectiveness and resource use

- 29 Two cost utility analyses were identified and presented to the committee for this review. The
- 30 first was a cost-utility analyses that formed part of a NICE technology appraisal (TA)
- 31 submission for febuxostat (NICE 2008). This analysis found that febuxostat (80mg or 120mg
- 32 one daily) was cost effective compared to allopurinol (fixed dose 300mg once daily) for first
- 33 line treatment of adults with hyperuricaemia in whom urate deposition has already occurred
- 34 (ICER: £16,324 per QALY gained). The analysis was from a UK NHS perspective and had a
- 35 2-year time horizon.
- 36 This analysis was assessed as partially applicable with potentially serious limitations. The
- 37 main applicability concerns were that this analysis was for first line treatment only and did not
- 38 include allopurinol given in a titrated regimen and that it did not include other comparators or
- 39 treatment sequences. In addition, no subgrouping for renal impairment was included. The
- 40 NICE TA evidence review group (ERG) had concerns regarding the QoL assumption: that
- 41 lower sUA levels would produce utility gains independently of the incidence of gout flares. In
- 42 addition, it noted that EQ-5D values from some patients were not plausible, with some
- 43 without a flare rating their utility as worse than death.
- 44 There were also several methodological limitations with the model. Firstly, the model
- 45 structure and comparators did not allow for sequential treatment or treatment discontinuation
- 46 and the clinical data used in the model was pooled and not meta-analysed. In addition, there

- 1 were concerns regarding the use of sUA concentration as a surrogate outcome for gout
- 2 flares. The ERG also raised concerns as to why the manufacturer discarded 77% of the UK
- 3 data set, and 51% of the overall data set from IMSIII observational study, which was used to
- 4 link sUA levels and number of gout flares expected.
- 5 Of note, exploratory modelling was done by the manufacturer whereby the model explicitly
- 6 included a comparison of febuxostat versus placebo in a population contraindicated to
- 7 allopurinol. The ICER was £3,727 per QALY. However, this was not reviewed by the ERG as
- 8 it was done after the appraisal consultation document was submitted. Although the analysis
- 9 found that first line febuxostat was cost effective compared to a fixed dose of allopurinol. The
- 10 analysis did not demonstrate that febuxostat was more clinically or cost effective compared
- 11 to the more appropriate comparator of allopurinol up titrated in accordance with established
- 12 best clinical practice. .
- 13 A second cost-utility analysis formed part of the Scottish Medicines Consortium (SMC)
- 14 appraisal of febuxostat (Beard 2013). This analysis found that a sequential treatment of first
- 15 line allopurinol (300mg) followed by second line febuxostat (80mg then 120mg) was cost
- 16 effective compared to no treatment and allopurinol 300mg (ICER £3,591 per QALY gained
- 17 compared to allopurinol only). It also found that a sequential treatment of first line allopurinol
- 18 (300mg) followed by second line febuxostat (80mg then 120mg) dominated (less costly and
- 19 more effective) a sequential treatment of first line febuxostat (80mg then 120mg) followed by
- 20 allopurinol (300mg) and a sequence of febuxostat 80mg then 120mg. All comparisons were
- 21 for treatment of adults with chronic gout and established hyperuricaemia. The analysis was
- 22 from a Scottish NHS perspective and had a 5-year time horizon.
- 23 This analysis was assessed as partially applicable with potentially serious limitations. The
- 24 limitations were similar to those highlighted in the NICE TA as the data sources were
- 25 primarily the same. Additional limitations highlighted by the SMC were that the base case
- 26 time horizon was short, there was a lack of data to estimate the impact of potential dose
- 27 titration above 300mg/day for allopurinol, uncertainty over the impact of prophylaxis on short
- 28 term flare rates, and uncertainty over the quality of life impact (and disutility) associated with
- 29 sUA level.
- 30 Beard 2013 improved on a number of the concerns highlighted in the NICE TA submission
- 31 such as inclusion of treatment sequences and up-titration of allopurinol beyond 300mg
- 32 (although this is only done in a sensitivity analysis and was based on assumptions rather
- 33 than clinical data). Concerns remain as to the data source used to link sUA to probability of
- 34 gout flares and EQ5D data (by sUA level and for flares) which come from an unpublished
- 35 observational study. As a result of this economic analysis the SMC recommended febuxostat
- 36 when treatment with allopurinol was inadequate, not tolerated or contraindicated.
- 37 The committee noted that in current practice people will typically receive 100mg of allopurinol
- 38 if gout flares are persistent and people seek additional treatment for their gout, this may be
- 39 up titrated to 200mg or 300mg of allopurinol. The committee acknowledged that in current
- 40 practice people will typically be put on ULT and little follow-up is provided to check serum
- 41 urate levels to ensure people have achieved target serum urate levels. However, best clinical
- 42 practice for people receiving ULT is for people to be started on their initial dose and up
- 43 titrated monthly until target serum urate levels have been achieved. People with gout who
- 44 achieve target serum urate levels experience less frequent and severe flares compared to
- 45 people who do not achieve target. Although mean doses of allopurinol in the FAST and
- 46 FORWARD trial were 279mg and 261mg respectively 86% and 61% of people achieved
- 47 target serum urate levels (at 1 year and 36 months respectively) because people were up
- 48 titrated to achieve target serum urate levels. Conversely in the APEX trial, FACT trial and Yu
- 49 2016 less than 40% of people achieved target because people were not up titrated and
- 50 received a fixed dose of 300mg allopurinol.

- 1 The unit costs for the two drugs were presented to the committee. Of note, the cost of
- 2 febuxostat 80mg has reduced substantially since Beard 2013 (from £0.87 to £0.10 per unit)
- 3 and the cost of allopurinol 300mg has marginally increased (£0.047 to £0.060). A committee
- 4 member noted that the cost febuxostat 120mg is likely to reduce in the next year as it is now
- 5 off patent and therefore this may impact the conclusions of Beard 2013 because the
- 6 differences in QALYs were very small. The incremental QALY reported in Beard was 0.001
- 7 more for a sequence of first line allopurinol followed by febuxostat versus a sequence of first
- 8 line febuxostat followed by allopurinol. The total costs were £230 more for febuxostat first line
- 9 versus allopurinol first line (of which £150 is attributed to drug-related costs). It is not possible
- 10 to adjust these for current prices as the proportion of patients receiving each drug and for
- 11 what duration in each sequence were not reported.
- 12 The need to conduct a de novo model was discussed with the committee. Although,
- 13 concerns were raised regarding the feasibility of modelling allopurinol at doses greater than
- 14 300mg as there is no evidence for efficacy. After review of the clinical evidence and
- 15 discussion with the committee it was concluded an original health economic model would
- 16 unlikely reduce the uncertainty of the cost effectiveness of allopurinol and febuxostat due to a
- 17 lack of additional clinical evidence published since FACT and APEX the two trials included in
- 18 the existing HE analyses. This is because the FAST and FORWARD trials do not present
- 19 results for people achieving target serum urate levels by dose. Any further modelling would
- 20 likely be a duplication of the existing economic models and their associated limitations such
- 21 as the lack of evidence for the use of allopurinol at doses greater than 300mg, or that similar
- 22 model assumptions would need to be made in terms of linking sUA to probability of gout
- 23 flares (based on unpublished data in Beard 2013). In addition, given that the cost of
- 24 febuxostat 80mg and allopurinol at doses greater than 300mg are so similar, it is likely that
- 25 the results of any further modelling would be sensitive to any model assumptions made with
- 26 regard to the effectiveness of allopurinol at doses greater than 300mg. Given these
- 27 concerns, it was agreed to undertake a costing analysis rather than a cost-utility analysis to
- 28 aid the committee in their consideration of the cost effectiveness of allopurinol and
- 29 febuxostat. This analysis determined which ULT (allopurinol & febuxostat) was the least and
- 30 most costly intervention over a one-year time horizon with a number of different scenarios to
- 31 account for uncertainty.
- 32 The costing analysis had a total of 21 different scenarios. The results indicated allopurinol
- 33 was the cheapest intervention in 12 out of the 21 scenarios. In the base case scenarios data
- 34 for the proportion receiving each drug dosage and the proportion of people achieving target
- 35 serum urate levels was obtained from the FAST trial and data on the mean number of flares
- 36 for allopurinol was obtained from Borstad 2004. In the base case scenarios (Scenario 1 –
- 37 Scenario 8) the cost of a gout flare was varied using all estimated eight costs for a gout flare.
- 38 In these scenarios the difference in costs ranged from £3.88 to £9.04 for one year of
- 39 treatment and the results of the costing analysis were sensitive to whether 1% or 5% of
- 40 people received treatment for a gout flare in hospital. When 1% of people received treatment
- 41 for a gout flare in hospital febuxostat was cheaper (range £3.88 to £5.57). However, when
- 42 5% of people received treatment in hospital for a gout flare allopurinol was cheaper (range
- 43 £7.28 to £9.04).
- 44 Allopurinol was cheaper when data from the FORWARD trial was used for the proportion of
- 45 people receiving allopurinol and febuxostat and the proportion of people achieving target
- 46 serum urate levels (Scenario 9 & Scenario 10). However, in the FORWARD trial only 61% of
- 47 people receiving allopurinol achieved target serum urate levels. The differences in costs
- 48 were attributed to the fact 21.7% of people received 120mg of febuxostat (costing £0.87)
- 49 compared to 2.5% in the base case analysis and due to the fact a greater number of flares
- 50 are observed for febuxostat upon initiation of ULT. The cost of flares post three months for
- 51 the remainder of the year were similar in both scenarios (febuxostat cheaper in Scenario 9 by
- 52 £0.54 and in Scenario 10 by £1.11).

- 1 Scenario 11 and Scenario 12 were the same as the base case analysis except the average
- 2 number of flares for the first three months of treatment for people receiving allopurinol was
- 3 taken from the FACT and APEX trials (0.917) as opposed to Borstad 2004 (0.57). When the
- 4 lowest cost for a gout flare was used, febuxostat was £15.56 cheaper and when the highest
- 5 cost for a gout flare was used febuxostat was £11.39 cheaper. Compared to the base case,
- 6 febuxostat was cheaper in this scenario because more people receiving allopurinol
- 7 experienced flares in the first three months of treatment and when up-titrating ULT. The
- 8 committee did however note the number of flares reported in the FACT and APEX trial was
- 9 likely an overestimate because initiating people on a fixed dose of 300mg allopurinol would
- 10 likely induce a higher flare triggering affect compared to when people are up titrated from
- 11 100mg allopurinol.
- 12 In Scenario 13 and 14, allopurinol was cheaper by £47.13 and £53.44 respectively. In these
- 13 scenarios data from the FAST trial was used for the proportion of people receiving different
- 14 doses of allopurinol and febuxostat and the proportion of people achieving target serum urate
- 15 levels (as in Scenario 9 & Scenario 10). The average number of flares for the first three
- 16 months of treatment were taken from the FACT and APEX trials. Once again, allopurinol was
- 17 cheaper in these scenarios primarily due to the fact a higher proportion of people received
- 18 120mg febuxostat.
- 19 As anticipated, allopurinol was cheaper when data from the FACT and APEX trials were
- 20 used (Scenario 15 & Scenario 16), whereby people receiving allopurinol received a fixed
- 21 dose of 300mg. When the lower cost of a flare was used allopurinol was £158.01 cheaper
- 22 compared to febuxostat and when the highest cost of a gout flare was used allopurinol was
- 23 £168.58. In this analysis allopurinol was significantly cheaper because a high proportion of
- 24 people (50.25%) in the FACT and APEX studies received 120mg of febuxostat which is more
- 25 expensive than 80mg febuxostat (£0.87 compared to £0.10). In addition, because people
- 26 received a fixed dose of 300mg allopurinol up-titration costs were not incurred for people
- 27 receiving allopurinol. People receiving febuxostat also incur a greater number of flares on
- 28 initiation of ULT. The committee noted this scenario was not reflective of best practice as
- 29 people should be up titrated on allopurinol until they achieve target serum urate levels and in
- 30 current practice you would not expect 50.25% of people to require 120mg febuxostat.
- 31 The Doherty treat-to-target trial was used to obtain the proportion of people receiving
- 32 different doses of allopurinol in Scenario 17 Scenario 20. The proportion of people
- 33 receiving different doses of febuxostat and achieving target serum urate levels was obtained
- 34 from the FAST trial in Scenarios 17 and 18 and the proportion of people receiving different
- 35 doses of febuxostat and achieving target serum urate levels was obtained from the
- 36 FORWARD trial in Scenarios 19 and 20. In Scenarios 17 and 18 febuxostat was cheaper by
- 37 £53.82 and £45.11 (when the lowest and highest cost of a gout flare were used respectively).
- 38 In Scenarios 19 and 20 allopurinol was cheaper by £1.38 and £11.93 respectively. Overall
- 39 febuxostat was cheaper in Scenario 17 and 18 due to a higher proportion of people receiving
- 40 higher doses of allopurinol. This cost was offset in Scenarios 19 and 20 because a higher
- 41 proportion of people received 120mg febuxostat.
- 42 Scenario 21 used the lowest cost of a gout flare assumptions but only 50% of people visited
- 43 A&E when being treated for a gout flare in hospital (as opposed to 100%). Apart from this
- 44 change, all other data inputs where the same as Scenario 7 (base case data inputs using the
- 45 lowest cost of a gout flare settings) where the results indicated febuxostat was £5.57 cheaper
- 46 than allopurinol. This scenario analysis was conducted to see if the conclusions of the results
- 47 were sensitive to the proportion of people visiting A&E prior to hospital treatment. The results
- 48 of Scenario 21 showed febuxostat was £5.97 cheaper compared to allopurinol, indicating the
- 49 results were not sensitive to the proportion of people visiting A&E prior to treatment for a gout
- 50 flare in hospital.

- 1 The results of the costing analysis were most sensitive to the proportion of people receiving
- 2 120mg of febuxostat due to the higher price of 120mg febuxostat (£0.87 for 120mg
- 3 febuxostat and £0.10 for 80mg febuxostat). As mentioned above, the committee anticipate
- 4 the cost of febuxostat 120mg to decrease within the year, although could not provide an
- 5 exact price estimate. When the price of 120mg febuxostat falls this will likely have an impact
- 6 on the results for the scenarios where the FORWARD trial data was used (21.7% of people
- 7 received 120mg febuxostat). This price decrease would unlikely result in febuxostat being
- 8 cheaper but would decrease the price difference between allopurinol and febuxostat.
- 9 A significant limitation of our analysis is that a number of assumptions were required for
- 10 various data inputs. In addition, data for the mean number of flares for the remainder of the
- 11 year were obtained from the previous TA which used the IMS unpublished data. This was
- 12 heavily criticised by the ERG, but no additional data was available for the purpose of our
- 13 analysis.
- 14 The committee qualitatively discussed how the results of the analysis may be impacted if the
- 15 costs were calculated for a longer duration or if quality of life had been incorporated into the
- 16 costing analysis. Of note, this was not done for the purpose of this analysis due to the
- 17 reliance on the IMS observational data for calculating the average number of flares people
- 18 experience in the long run and quality-of-life calculations. Also, in both these calculations
- 19 data from the FACT and APEX trials are used for the proportion of people who are non-
- 20 responsive in each serum urate level band and therefore may not be reflective of the
- 21 proportion of people who were non-responsive in each serum urate level band in the FAST
- 22 trial.
- 23 In the long run the committee concluded febuxostat may be more expensive than allopurinol
- 24 but noted this was highly dependent on the proportion of people receiving lower doses of
- 25 allopurinol and the proportion of people receiving 120mg febuxostat. The committee
- 26 acknowledged that the proportion of people receiving different dosages of allopurinol to
- 27 achieve target serum urate levels probably lies within the range of the proportions observed
- 28 in FAST and the Doherty trial (i.e., the proportion of people receiving higher doses of
- 29 allopurinol would probably be marginally higher than those observed in the FAST trial). Most
- 30 people receive target serum urate levels on 80mg of febuxostat (as in line with the
- 31 proportions observed in the FAST trial 97.5%). 80mg of febuxostat costs £0.10 per unit
- 32 resulting in a yearly cost of £36.50. For the cost of allopurinol, once people receive 400mg or
- 33 more, the yearly ULT cost is the same or higher than 80mg of febuxostat. However, once
- 34 people require 120mg of febuxostat the yearly cost of this is much higher (£317.77)
- 35 compared to the yearly cost of the most expensive dose of allopurinol (£67.83 800mg
- 36 allopurinol). Overall, in terms of ULT costs, ≥500mg allopurinol is more expensive than 80mg
- 37 of febuxostat, ≤300mg allopurinol is cheaper than 80mg febuxostat, and 400mg allopurinol
- 38 and 80mg febuxostat costs the same. The committee acknowledged that these costs do not
- 39 include the costs of up titration and prophylaxis and noted it was difficult to accurately
- 40 estimate what doses of allopurinol people would require to achieve target serum urate levels.
- 41 However, because of the higher costs associated with 120mg of febuxostat the committee
- 42 concluded febuxostat may be slightly more expensive in the long run. Although, once again,
- 43 this highly dependent on the proportion of people receiving different doses of allopurinol. In
- 44 addition, if as expected, the price of 120mg febuxostat decreases the long-term cost
- 45 difference between allopurinol and febuxostat will be negligible, or febuxostat may become
- 46 the cheaper treatment option.
- 47 The incremental QALY in Beard 2013 was 0.001 more for a sequence of first line allopurinol
- 48 followed by febuxostat versus a sequence of first line febuxostat followed by allopurinol.
- 49 Although this study compared a fixed dose of 300mg allopurinol the committee concluded the
- 50 QALY differences may not be dissimilar if people received either ULT with a treat-to-target
- 51 management strategy. People receiving febuxostat experience a greater number of flares

- 1 upon initiation of ULT. However, more people achieve target serum urate levels with
- 2 febuxostat (97% compared to 86%), and subsequently fewer flares are observed in the long
- 3 run. Once again, because the data used to estimate the quality of life was based on the IMS
- 4 data the committee accepted the uncertainty surrounding the QALY differences but
- 5 concluded the differences in utility would likely be minimal between the two treatment
- 6 options, although the direction of change may be different.
- 7 The committee also noted adherence to allopurinol long-term is poorer compared to
- 8 febuxostat. Poor adherence to medication will likely result in increased flares in the long run
- 9 and subsequently people receiving febuxostat may have better long-term outcomes.
- 10 However, incorporating adherence into the costing analysis would have required a number of
- 11 assumptions to be made on the relationship between poor adherence and serum urate
- 12 levels, and the effect this has on the number of gout flares people experience, thus limiting
- 13 the interpretive value of the results. In the long run the proportion of people achieving target
- 14 serum urate levels in the FAST trial was relatively constant for both allopurinol and
- 15 febuxostat, but the committee discussed that in trial settings people are generally more
- 16 compliant with their medication. In addition, a large number of people were lost to follow-up
- 17 over the seven-year time horizon of the FAST trial. Median follow-up was 1,467 days and at
- 18 the beginning of the trial there were 5,057 participants, at year four there were 2,257, and at
- 19 year seven there were 168. Therefore, the high levels of discontinuation in the trial may
- 20 explain why the proportion of people achieving target serum urate levels was relatively
- 21 constant over time.
- 22 The committee noted there are a number of reasons why adherence to allopurinol may be
- 23 worse in clinical practice, noting the potentially higher pill burden associated with allopurinol.
- 24 In addition, the committee noted one of the reasons adherence to febuxostat may be better is
- 25 because febuxostat is currently prescribed as a second-line treatment. Therefore, people
- 26 may be more compliant with their medication because failure with second-line treatment
- 27 would result in no additional treatment being available.
- 28 In all scenarios of the costing analysis the difference in long-terms costs were very small
- 29 where the difference in costs ranged from £0.37 to £2.53. Because the long-term cost of
- 30 flares was calculated based on the IMS data and the proportion of people achieving target
- 31 serum urate levels, additional research on the relationship between target serum urate levels
- 32 and the number of flares people experience receiving allopurinol and febuxostat using a
- 33 treat-to-target management strategy would be required for these cost differences to be
- 34 sufficiently assessed. The committee noted this may be addressed in the research
- 35 recommendation on which target serum urate level is best using a treat to target strategy to
- 36 treat gout (see evidence review K).
- 37 Overall, the committee made a recommendation for either allopurinol or febuxostat as a first-
- 38 line therapy when starting treat-to-target ULT unless people have major cardiovascular
- 39 disease, in which case allopurinol should be prescribed as first-line treatment. This is a
- 40 change in clinical practice as currently people are offered allopurinol as a first-line treatment.
- 41 The committee acknowledged that there was uncertainty in the results of the costing analysis
- 42 due to a lack of data being available to estimate the cost of a gout flare and lack of additional
- 43 data being available to estimate the mean number of flares. However, the committee were
- 44 confident there were minimal cost differences between allopurinol and febuxostat when using
- 45 a treat-to-target management strategy for treatment with ULT.
- 46 The committee discussed the change in current practice to offer either ULT as first-line
- 47 treatment could result in less time being spent with patients because the majority of people
- 48 receiving febuxostat only require 80mg to achieve target serum urate levels and therefore
- 49 are not up titrated further. In addition, for the small proportion of people requiring 120mg

DRAFT FOR CONSULTATION ULT Long term management

- 1 febuxostat these people are only up-titrated once compared to people on higher doses of 2 allopurinol.
- 3 A sub-group analysis was not conduced for a CKD population due to a lack of evidence
- 4 available, but the committee noted people with gout and CKD would be prescribed lower
- 5 doses of allopurinol. In the scenario analyses where lower doses of allopurinol were
- 6 prescribed allopurinol was cheaper than febuxostat and therefore may be more cost effective
- 7 to prescribe for people with CKD. The committee did however note the most cost effective
- 8 ULT would be person dependent.
- 9 This recommendation is not expected to directly lead to a substantial resource impact
- 10 because the differences in costs between allopurinol and febuxostat are minimal. However,
- 11 of note, more people will be offered ULT as a result of the recommendations made as part of
- 12 this guideline and there will likely be a significant resource impact associated with increased
- 13 uptake of ULTs.

14 1.1.12.5 Other factors the committee took into account

- 15 The committee recognised that unlicensed uricosuric drugs such as benzbromarone and
- 16 probenecid are used to treat gout in rheumatology clinics when patients are unresponsive to,
- 17 intolerant of, or have contraindications to allopurinol and febuxostat. These treatments were
- 18 not included within the question protocol because they do not have a licence for use in the
- 19 UK and would not be recommended by NICE guidelines for use within the NHS.

20 1.1.13 Recommendations supported by this evidence review

21 This evidence review supports recommendations 1.5.8 to 1.5.10.

1 1.1.14 References

n	

- 3 1. Agarwal V, Hans N, Messerli FH. Effect of allopurinol on blood pressure: a systematic 4 review and meta-analysis. Journal of Clinical Hypertension. 2013; 15(6):435-442
- 5 2. Anonymous. Febuxostat: Hyperuricaemia: Risk of gout attacks. Prescrire 6 International. 2009; 18(100):63-65
- 7 3. Azzeh FS, Al-Hebshi AH, Al-Essimii HD, Alarjah MA. Vitamin C supplementation and 8 serum uric acid: a reaction to hyperuricemia and gout disease. Pharmanutrition. 9 2017; 5(2):47-51
- 10 4. Bastow MD, Durrington PN, Ishola M. Hypertriglyceridemia and hyperuricemia: effects of two fibric acid derivatives (bezafibrate and fenofibrate) in a double-blind, 11 12 placebo-controlled trial. Metabolism: Clinical and Experimental. 1988; 37(3):217-220
- 13 5. Beard SM, von Scheele BG, Nuki G, Pearson IV. Cost-effectiveness of febuxostat in 14 chronic gout. European Journal of Health Economics. 2014; 15(5):453-463
- 15 6. Becker MA, MacDonald PA, Hunt B, Gunawardhana L. Treating hyperuricemia of gout: safety and efficacy of febuxostat and allopurinol in older versus younger 16 17 subjects. Nucleosides, Nucleotides & Nucleic Acids. 2011; 30(12):1011-1017
- 18 7. Becker MA, MacDonald PA, Hunt BJ, Jackson RL. Diabetes and gout: efficacy and 19 safety of febuxostat and allopurinol. Diabetes, Obesity & Metabolism. 2013; 20 15(11):1049-1055
- 21 8. Becker MA, MacDonald PA, Hunt BJ, Lademacher C, Joseph-Ridge N. Determinants 22 of the clinical outcomes of gout during the first year of urate-lowering therapy. 23 Nucleosides, Nucleotides & Nucleic Acids. 2008; 27(6):585-591
- 24 9. Becker MA, Schumacher HR, Espinoza LR, Wells AF, MacDonald P, Lloyd E et al. 25 The urate-lowering efficacy and safety of febuxostat in the treatment of the 26 hyperuricemia of gout: the CONFIRMS trial. Arthritis Research & Therapy. 2010; 27 12(2):R63
- 28 10. Becker MA, Schumacher HR, Jr., Wortmann RL, MacDonald PA, Eustace D, Palo 29 WA et al. Febuxostat compared with allopurinol in patients with hyperuricemia and 30 gout. New England Journal of Medicine. 2005; 353(23):2450-2461
- 31 11. Becker MA, Schumacher HR, Jr., Wortmann RL, MacDonald PA, Palo WA, Eustace 32 D et al. Febuxostat, a novel nonpurine selective inhibitor of xanthine oxidase: a 33 twenty-eight-day, multicenter, phase II, randomized, double-blind, placebo-controlled, 34 dose-response clinical trial examining safety and efficacy in patients with gout.
- 35 Arthritis and Rheumatism. 2005; 52(3):916-923
- 36 12. Becker MA, Schumacher HR, MacDonald PA, Lloyd E, Lademacher C. Clinical 37 efficacy and safety of successful longterm urate lowering with febuxostat or 38 allopurinol in subjects with gout. Journal of Rheumatology. 2009; 36(6):1273-1282
- 39 13. Beecham J, Curtis L. Unit costs of health and social care 2020. Canterbury. Personal 40 Social Services Research Unit University of Kent, 2020. Available from: 41 https://www.pssru.ac.uk/project-pages/unit-costs/

- 1 14. Beslon V, Moreau P, Maruani A, Maisonneuve H, Giraudeau B, Fournier JP. Effects
 2 of discontinuation of urate-lowering therapy: A systematic review. Journal of General
 3 Internal Medicine. 2018; 33(3):358-366
- 4 15. BMJ Group and the Royal Pharmaceutical Society of Great Britain. British National Formulary. Available from: https://bnf.nice.org.uk/ Last accessed: September 2021.
- 6 16. Borghi C, Perez-Ruiz F. Urate lowering therapies in the treatment of gout: a systematic review and meta-analysis. European Review for Medical and Pharmacological Sciences. 2016; 20(5):983-992
- 9 17. Borstad GC, Bryant LR, Abel MP, Scroggie DA, Harris MD, Alloway JA. Colchicine for prophylaxis of acute flares when initiating allopurinol for chronic gouty arthritis.

 Journal of Rheumatology. 2004; 31(12):2429-2432
- 12 18. Cada DJ, Levien TL, Baker DE. Febuxostat. Hospital Pharmacy. 2009; 44(8):688-696
- 13 19. Castrejon I, Toledano E, Rosario MP, Loza E, Perez-Ruiz F, Carmona L. Safety of allopurinol compared with other urate-lowering drugs in patients with gout: a systematic review and meta-analysis. Rheumatology International. 2015; 35(7):1127-
- 17 20. Chohan S, Becker MA, MacDonald PA, Chefo S, Jackson RL. Women with gout: efficacy and safety of urate-lowering with febuxostat and allopurinol. Arthritis Care
- 19 and Research. 2012; 64(2):256-261

1137

- 20 21. Choi H, Neogi T, Stamp L, Dalbeth N, Terkeltaub R. New perspectives in rheumatology: Implications of the cardiovascular safety of febuxostat and allopurinol in patients with gout and cardiovascular morbidities trial and the associated food and drug administration public safety alert. Arthritis & Rheumatology. 2018; 70(11):1702-1709
- 25 22. Choi HK, Gao X, Curhan G. Vitamin C intake and the risk of gout in men: a prospective study. Archives of Internal Medicine. 2009; 169(5):502-507
- 27 23. Choudhury MR, Haq SM, Saleh AA, Hakim F, Azad AK. Efficacy of vitamin C in lowering serum uric acid. Mymensingh Medical Journal: MMJ. 2016; 25(4):681-685
- Cuenca JA, Balda J, Palacio A, Young L, Pillinger MH, Tamariz L. Febuxostat and
 cardiovascular events: A systematic review and meta-analysis. International journal of
 rheumatology. 2019:1076189
- Cutolo M, Cimmino MA, Perez-Ruiz F. Potency on lowering serum uric acid in gout
 patients: a pooled analysis of registrative studies comparing febuxostat vs.
 allopurinol. European Review for Medical and Pharmacological Sciences. 2017;
- 35 21(18):4186-4195
- Dalbeth N, Saag KG, Palmer WE, Choi HK, Hunt B, MacDonald PA et al. Effects of febuxostat in early gout: A randomized, double-blind, placebo-controlled study.
 Arthritis & Rheumatology. 2017; 69(12):2386-2395
- Derosa G, Maffioli P, Sahebkar A. Plasma uric acid concentrations are reduced by fenofibrate: A systematic review and meta-analysis of randomized placebo-controlled trials. Pharmacological Research. 2015; 102:63-70
- Desideri G, Rajzer M, Gerritsen M, Nurmohamed MT, Giannattasio C, Tausche AK et al. Effects of intensive urate lowering therapy with febuxostat in comparison with allopurinol on pulse wave velocity in patients with gout and increased cardiovascular

- 1 risk: the FORWARD study. European Heart Journal Cardiovascular
- 2 Pharmacotherapy. 2021; Epub
- 3 29. Doherty M, Jenkins W, Richardson H, Sarmanova A, Abhishek A, Ashton D et al.
- 4 Efficacy and cost-effectiveness of nurse-led care involving education and
- 5 engagement of patients and a treat-to-target urate-lowering strategy versus usual
- 6 care for gout: a randomised controlled trial. Lancet. 2018; 392(10156):1403-1412
- 7 30. Faruque LI, Ehteshami-Afshar A, Wiebe N, Tjosvold L, Homik J, Tonelli M. A
- 8 systematic review and meta-analysis on the safety and efficacy of febuxostat versus
- 9 allopurinol in chronic gout. Seminars in Arthritis and Rheumatism. 2013; 43(3):367-
- 10 375
- 11 31. Feher MD, Hepburn AL, Hogarth MB, Ball SG, Kaye SA. Fenofibrate enhances urate
- reduction in men treated with allopurinol for hyperuricaemia and gout. Rheumatology.
- 13 2003; 42(2):321-325
- 14 32. Foody J, Turpin RS, Tidwell BA, Lawrence D, Schulman KL. Major cardiovascular
- 15 events in patients with gout and associated cardiovascular disease or heart failure
- and chronic kidney disease initiating a xanthine oxidase inhibitor. American Health &
- 17 Drug Benefits. 2017; 10(8):393-401
- 18 33. Frampton JE. Febuxostat: a review of its use in the treatment of hyperuricaemia in
- 19 patients with gout. Drugs. 2015; 75(4):427-438
- 20 34. Gaffo AL, Saag KG. Febuxostat: The evidence for its use in the treatment of
- 21 hyperuricemia and gout. Core Evidence. 2009; 4:25-36
- 22 35. Gandhi PK, Gentry WM, Ma Q, Bottorff MB. Cost-effectiveness analysis of allopurinol
- versus febuxostat in chronic gout patients: a U.S. payer perspective. Journal of
- 24 Managed Care & Specialty Pharmacy. 2015; 21(2):165-175
- 25 36. Gibson T, Rodgers V, Potter C, Simmonds HA. Allopurinol treatment and its effect on
- renal function in gout: a controlled study. Annals of the Rheumatic Diseases. 1982;
- 27 41(1):59-65
- 28 37. Gibson T, Simmonds HA, Potter C, Rogers V. A controlled study of the effect of long
- 29 term allopurinol treatment on renal function in gout. Advances in Experimental
- 30 Medicine and Biology. 1980; 122A:257-262
- 31 38. Goldfarb DS, MacDonald PA, Gunawardhana L, Chefo S, McLean L. Randomized
- 32 controlled trial of febuxostat versus allopurinol or placebo in individuals with higher
- 33 urinary uric acid excretion and calcium stones. Clinical Journal of The American
- 34 Society of Nephrology: CJASN. 2013; 8(11):1960-1967
- 35 39. Goldfarb DS, MacDonald PA, Hunt B, Gunawardhana L. Febuxostat in gout: serum
- 36 urate response in uric acid overproducers and underexcretors. Journal of
- 37 Rheumatology. 2011; 38(7):1385-1389
- 38 40. Gray CL, Walters-Smith NE. Febuxostat for treatment of chronic gout. American
- 39 Journal of Health-System Pharmacy. 2011; 68(5):389-398
- 40 41. Grewal HK, Martinez JR, Espinoza LR. Febuxostat: drug review and update. Expert
- 41 Opinion on Drug Metabolism & Toxicology. 2014; 10(5):747-758
- 42 42. Gunawardhana L, Becker MA, Whelton A, Hunt B, Castillo M, Saag K. Efficacy and
- safety of febuxostat extended release and immediate release in patients with gout

- and moderate renal impairment: phase II placebo-controlled study. Arthritis Research & Therapy. 2018; 20(1):99
- Guthrie B. Multimorbidity and clinical guidelines: using epidemiology to quantify the
 applicability of trial evidence to inform guideline development [unpublished].
- 5 University of Edinburgh.
- Hanvivadhanakul P, Akkasilpa S, Deesomchok U. Efficacy of benzbromarone compared to allopurinol in lowering serum uric acid level in hyperuricemic patients.
- 8 Journal of the Medical Association of Thailand. 2002; 85 (Suppl 1):S40-47
- Hay CA, Prior JA, Belcher J, Mallen CD, Roddy E. Mortality in patients with gout
 treated with allopurinol: a systematic review and meta-analysis. Arthritis Care and
 Research. 2021; 73(7):1049-1054
- He L, Yu Q, Zhang L, Yang XP, Xu X. Efficacy and safety of febuxostat in the treatment of gout with hyperuricemia. Pharmaceutical care and research. 2017; 17(3):198-201
- 15 47. Health Careers. Agenda for change pay rates. 2021. Available from:
- 16 https://www.healthcareers.nhs.uk/working-health/working-nhs/nhs-pay-and-
- 17 benefits/agenda-change-pay-rates/agenda-change-pay-rates Last accessed:
- 18 28/09/2021.
- Hill EM, Sky K, Sit M, Collamer A, Higgs J. Does starting allopurinol prolong acute
 treated gout? A randomized clinical trial. JCR: Journal of Clinical Rheumatology.
 2015; 21(3):120-125
- Hosoya T, Kimura K, Itoh S, Inaba M, Uchida S, Tomino Y et al. The effect of febuxostat to prevent a further reduction in renal function of patients with hyperuricemia who have never had gout and are complicated by chronic kidney
- 25 disease stage 3: study protocol for a multicenter randomized controlled study. Trials
- 26 [Electronic Resource]. 2014; 15:26
- 27 50. Houpt JB. The effect of allopurinol (HPP) in the treatment of gout. Arthritis and Rheumatism. 1965; 8(5):899-904
- Hu AM, Brown JN. Comparative effect of allopurinol and febuxostat on long-term renal outcomes in patients with hyperuricemia and chronic kidney disease: a systematic review. Clinical Rheumatology. 2020; 39(11):3287-3294
- Huang HY, Appel LJ, Choi MJ, Gelber AC, Charleston J, Norkus EP et al. The effects of vitamin C supplementation on serum concentrations of uric acid: results of a randomized controlled trial. Arthritis and Rheumatism. 2005; 52(6):1843-1847
- Huang X, Du H, Gu J, Zhao D, Jiang L, Li X et al. An allopurinol-controlled,
 multicenter, randomized, double-blind, parallel between-group, comparative study of
 febuxostat in Chinese patients with gout and hyperuricemia. International Journal of
 Rheumatic Diseases. 2014; 17(6):679-686
- Huang YY, Ye Z, Gu SW, Jiang ZY, Zhao L. The efficacy and tolerability of febuxostat
 treatment in a cohort of Chinese Han population with history of gout. Journal of
 International Medical Research. 2020; 48(5)
- Inokuchi T, Tsutsumi Z, Takahashi S, Ka T, Yamamoto A, Moriwaki Y et al. Effects of benzbromarone and allopurinol on adiponectin in vivo and in vitro. Hormone and Metabolic Research. 2009; 41(4):327-332

- 1 56. Ipsen UK. Febfebuxostat for the treatment of gout: Single technology appraisal
- 2 submission to the National Institute for Health and Clinical Excellence. Ipsen UK,
- 3 2008. Available from:
- 4 https://www.nice.org.uk/guidance/ta164/documents/manufacturer-ipsen-submission2
- 5 57. Jackson RL, Hunt B, MacDonald PA. The efficacy and safety of febuxostat for urate lowering in gout patients >=65 years of age. BMC Geriatrics. 2012; 12:11
- 7 58. Jennings CG, Mackenzie IS, Flynn R, Ford I, Nuki G, De Caterina R et al. Up-titration of allopurinol in patients with gout. Seminars in Arthritis and Rheumatism. 2014;
- 9 44(1):25-30
- 10 59. Juraschek SP, Miller ER, 3rd, Gelber AC. Effect of oral vitamin C supplementation on serum uric acid: a meta-analysis of randomized controlled trials. Arthritis Care and
- 12 Research. 2011; 63(9):1295-1306
- 13 60. Kamatani N, Fujimori S, Hada T, Hosoya T, Kohri K, Nakamura T et al. An
- allopurinol-controlled, multicenter, randomized, open-label, parallel between-group,
- 15 comparative study of febuxostat (TMX-67), a non-purine-selective inhibitor of
- xanthine oxidase, in patients with hyperuricemia including those with gout in Japan:
- 17 phase 2 exploratory clinical study. JCR: Journal of Clinical Rheumatology. 2011; 17(4)
- 18 Suppl 2):S44-49
- 19 61. Kamatani N, Fujimori S, Hada T, Hosoya T, Kohri K, Nakamura T et al. An
- allopurinol-controlled, randomized, double-dummy, double-blind, parallel between-
- group, comparative study of febuxostat (TMX-67), a non-purine-selective inhibitor of
- 22 xanthine oxidase, in patients with hyperuricemia including those with gout in Japan:
- phase 3 clinical study. JCR: Journal of Clinical Rheumatology. 2011; 17(4 Suppl
- 24 2):S13-18
- 25 62. Kamatani N, Fujimori S, Hada T, Hosoya T, Kohri K, Nakamura T et al. Multicenter,
- 26 open-label study of long-term administration of febuxostat (TMX-67) in Japanese
- 27 patients with hyperuricemia including gout. JCR: Journal of Clinical Rheumatology.
- 28 2011; 17(4 Suppl 2):S50-56
- 29 63. Kamatani N, Fujimori S, Hada T, Hosoya T, Kohri K, Nakamura T et al. Placebo-
- 30 controlled double-blind dose-response study of the non-purine-selective xanthine
- 31 oxidase inhibitor febuxostat (TMX-67) in patients with hyperuricemia (including gout
- patients) in japan: late phase 2 clinical study. JCR: Journal of Clinical Rheumatology.
- 33 2011; 17(4 Suppl 2):S35-43
- 34 64. Khan M, Khan RA, Turab SM, Murad S. The role of allopurinol and angiotensin
- 35 receptor blockers in serum uric acid reduction in gouty and hypertensive patients.
- 36 Medical Forum Monthly. 2012; 23(2):67-69
- 37 65. Kim HA, Seo YI, Song YW. Four-week effects of allopurinol and febuxostat
- treatments on blood pressure and serum creatinine level in gouty men. Journal of
- 39 Korean Medical Science. 2014; 29(8):1077-1081
- 40 66. Kim KY, Wigle PR. Febuxostat: A novel, non-purine xanthine oxidase inhibitor.
- 41 Journal of Pharmacy Technology. 2006; 22(6):342-348
- 42 67. Kimura K, Hosoya T, Uchida S, Inaba M, Makino H, Maruyama S et al. Febuxostat
- 43 therapy for patients with stage 3 CKD and asymptomatic hyperuricemia: A
- 44 randomized trial. American Journal of Kidney Diseases. 2018; 72(6):798-810

- 1 68. Kumar B, Agarwal PK. Comparative evaluation of efficacy and safety profile of febuxostat with allopurinol in patients with hyperuricemia and gout. International
- 3 Journal of Pharma Medicine and Biological Sciences. 2013; 2(4):52-56
- 4 69. Kydd AS, Seth R, Buchbinder R, Edwards CJ, Bombardier C. Uricosuric medications for chronic gout. Cochrane Database of Systematic Reviews 2014, Issue 11. Art. No.:
- 6 25392987. DOI: https://dx.doi.org/10.1002/14651858.CD010457.pub2.
- 7 70. Kydd AS, Seth R, Buchbinder R, Falzon L, Edwards CJ, Van Der Heijde DM et al.
 8 Urate-lowering therapy for the management of gout: Summary of 2 cochrane reviews.
- 9 Journal of Rheumatology. 2014; 41(Suppl 92):33-41
- 10 71. Li S, Yang H, Guo Y, Wei F, Yang X, Li D et al. Comparative efficacy and safety of urate-lowering therapy for the treatment of hyperuricemia: a systematic review and network meta-analysis. Scientific Reports. 2016; 6:33082
- Liang N, Sun M, Sun R, Xu T, Cui L, Wang C et al. Baseline urate level and renal function predict outcomes of urate-lowering therapy using low doses of febuxostat and benzbromarone: a prospective, randomized controlled study in a Chinese primary gout cohort. Arthritis Research & Therapy. 2019; 21(1):200
- Lin HC, Daimon M, Wang CH, Ho Y, Uang YS, Chiang SJ et al. Allopurinol,
 benzbromarone and risk of coronary heart disease in gout patients: A population based study. International Journal of Cardiology. 2017; 233:85-90
- Lin YJ, Lin SY, Lin CH, Wang ST, Chang SS. Evaluation of urate-lowering therapy in hyperuricemia patients: a systematic review and Bayesian network meta-analysis of randomized controlled trials. Clinical Rheumatology. 2020; 39(5):1633-1648
- Liu CW, Chang WC, Lee CC, Shau WY, Hsu FS, Wang ML et al. The net clinical
 benefits of febuxostat versus allopurinol in patients with gout or asymptomatic
 hyperuricemia A systematic review and meta-analysis. Nutrition Metabolism &
 Cardiovascular Diseases. 2019; 29(10):1011-1022
- 27 76. Love BL, Barrons R, Veverka A, Snider KM. Urate-lowering therapy for gout: Focus on febuxostat. Pharmacotherapy. 2010; 30(6):594-608
- MacDonald TM, Ford I, Nuki G, Mackenzie IS, De Caterina R, Findlay E et al.
 Protocol of the Febuxostat versus Allopurinol Streamlined Trial (FAST): a large prospective, randomised, open, blinded endpoint study comparing the cardiovascular safety of allopurinol and febuxostat in the management of symptomatic hyperuricaemia. BMJ Open. 2014; 4(7):e005354
- 34 78. Mackenzie IS, Ford I, Nuki G, Hallas J, Hawkey CJ, Webster J et al. Long-term 35 cardiovascular safety of febuxostat compared with allopurinol in patients with gout 36 (FAST): a multicentre, prospective, randomised, open-label, non-inferiority trial. 37 Lancet. 2020; 396(10264):1745-1757
- Mu Z, Wang W, Wang J, Lv W, Chen Y, Wang F et al. Predictors of poor response to urate-lowering therapy in patients with gout and hyperuricemia: a post-hoc analysis of a multicenter randomized trial. Clinical Rheumatology. 2019; 38(12):3511-3519
- National Institute for H, Clinical E. Febuxostat for the management of hyperuricaemia in people with gout. London. 2008. Available from:
 http://www.nice.org.uk/nicemedia/live/12101/42738/42738.pdf
- 44 81. National Institute for Health and Care Excellence. Chronic kidney disease in adults: assessment and management. Clinical guideline 182. London. National Institute for

1	Health and Care Excellence, 2014. Available from:
2	https://www.nice.org.uk/guidance/cg182

- National Institute for Health and Care Excellence. Developing NICE guidelines: the
 manual. London. National Institute for Health and Care Excellence, 2014. Available
 from:
- 6 http://www.nice.org.uk/article/PMG20/chapter/1%20Introduction%20and%20overview
- National Institute for Health and Care Excellence. Developing NICE guidelines: the manual [updated October 2020]. London. National Institute for Health and Care Excellence, 2014. Available from:
- 10 <u>http://www.nice.org.uk/article/PMG20/chapter/1%20Introduction%20and%20overview</u>
- NHS England and NHS Improvement. National Cost Collection Data Publication
 2019-2020. London. 2020. Available from: https://www.england.nhs.uk/wp-content/uploads/2021/06/National-Cost-Collection-2019-20-Report-FINAL.pdf
- Perez-Ruiz F, Alonso-Ruiz A, Calabozo M, Herrero-Beites A, Garcia-Erauskin G,
 Ruiz-Lucea E. Efficacy of allopurinol and benzbromarone for the control of
 hyperuricaemia. A pathogenic approach to the treatment of primary chronic gout.
 Annals of the Rheumatic Diseases. 1998; 57(9):545-549
- Perez-Ruiz F, Dalbeth N. Combination urate-lowering therapy in the treatment of gout: What is the evidence? Seminars in Arthritis and Rheumatism. 2019; 48(4):658-668
- 21 87. Perez-Ruiz F, Diaz-Torne C, Carcedo D. Cost-effectiveness analysis of febuxostat in patients with gout in Spain. Journal of Medical Economics. 2016; 19(6):604-610
- 23 88. Pohar S, Murphy G. Febuxostat for prevention of gout attacks. Issues in Emerging Health Technologies. 2006; (87):1-4
- Pui CH. Rasburicase: a potent uricolytic agent. Expert Opinion on Pharmacotherapy.
 2002; 3(4):433-442
- 27 90. Ramasamy SN, Korb-Wells CS, Kannangara DR, Smith MW, Wang N, Roberts DM et al. Allopurinol hypersensitivity: a systematic review of all published cases, 1950-2012. Drug Safety. 2013; 36(10):953-980
- 30 91. A randomized, double-blind, active and placebo-controlled effi cacy and safety study of arhalofenate for reducing flare in patients with gout. Journal fur mineral stoffwechsel. 2016; 23(2):62
- Reinders MK, Haagsma C, Jansen TL, van Roon EN, Delsing J, van de Laar MA et al. A randomised controlled trial on the efficacy and tolerability with dose escalation of allopurinol 300-600 mg/day versus benzbromarone 100-200 mg/day in patients with gout. Annals of the Rheumatic Diseases. 2009; 68(6):892-897
- Robinson PC, Dalbeth N. Febuxostat for the treatment of hyperuricaemia in gout. Expert Opinion on Pharmacotherapy. 2018; 19(11):1289-1299
- 39 94. Roddy E, Clarkson K, Blagojevic-Bucknall M, Mehta R, Oppong R, Avery A et al.
 40 Open-label randomised pragmatic trial (CONTACT) comparing naproxen and low41 dose colchicine for the treatment of gout flares in primary care. Annals of the
 42 Rheumatic Diseases. 2020; 79(2):276-284
- 43 95. Rogers A, Flynn RWV, McDonnell P, Mackenzie IS, Macdonald TM. A novel drug management system in the Febuxostat versus Allopurinol Streamlined Trial: A

- 1 description of a pharmacy system designed to supply medications directly to patients
- within a prospective multicenter randomised clinical trial. Clinical Trials. 2016;
- 3 13(6):665-670
- 4 96. Saag KG, Becker MA, Whelton A, Hunt B, Castillo M, Kisfalvi K et al. Efficacy and
 - safety of febuxostat extended and immediate release in patients with gout and renal
- 6 impairment: A phase iii placebo-controlled study. Arthritis & Rheumatology. 2019;
- 7 71(1):143-153

- 8 97. Saag KG, Whelton A, Becker MA, MacDonald P, Hunt B, Gunawardhana L. Impact of
- 9 febuxostat on renal function in gout patients with moderate-to-severe renal
- 10 impairment. Arthritis & Rheumatology. 2016; 68(8):2035-2043
- 11 98. Saddekni MB, Saag KG, Dudenbostel T, Oparil S, Calhoun DA, Sattui SE et al. The
- effects of urate lowering therapy on inflammation, endothelial function, and blood
- pressure (SURPHER) study design and rationale. Contemporary Clinical Trials. 2016;
- 14 50:238-244
- 15 99. Schumacher HR, Jr., Becker MA, Lloyd E, MacDonald PA, Lademacher C.
- 16 Febuxostat in the treatment of gout: 5-yr findings of the FOCUS efficacy and safety
- 17 study. Rheumatology. 2009; 48(2):188-194
- 18 100. Schumacher HR, Jr., Becker MA, Wortmann RL, Macdonald PA, Hunt B, Streit J et
- al. Effects of febuxostat versus allopurinol and placebo in reducing serum urate in
- subjects with hyperuricemia and gout: a 28-week, phase III, randomized, double-
- blind, parallel-group trial. Arthritis and Rheumatism. 2008; 59(11):1540-1548
- 22 101. Scott JT, Hall AP, Grahame R. Allopurinol in treatment of gout. British Medical
- 23 Journal. 1966; 2(5509):321-327
- 24 102. Seth R, Kydd AS, Buchbinder R, Bombardier C, Edwards CJ. Allopurinol for chronic
- 25 gout. Cochrane Database of Systematic Reviews 2014, Issue 10. Art. No.: 25314636.
- 26 DOI: https://dx.doi.org/10.1002/14651858.CD006077.pub3.
- 27 103. Singh JA. Can racial disparities in optimal gout treatment be reduced? Evidence from
- a randomized trial. BMC Medicine. 2012; 10:15
- 29 104. Smolen LJ, Gahn JC, Mitri G, Shiozawa A. Febuxostat in the management of gout: a
- 30 cost-effectiveness analysis. Journal of Medical Economics. 2016; 19(3):265-276
- 31 105. Sorbera LA, Revel L, Rabasseda X, Castaner J. TMX-67: Treatment of gout and
- 32 hyperuricemia xanthine oxidase inhibitor. Drugs of the Future. 2001; 26(1):32-38
- 33 106. Stamp L, Morillon MB, Taylor WJ, Dalbeth N, Singh JA, Lassere M et al. Serum urate
- 34 as surrogate endpoint for flares in people with gout: A systematic review and meta-
- regression analysis. Seminars in Arthritis and Rheumatism. 2018; 48(2):293-301
- 36 107. Stamp LK, Chapman PT, Barclay M, Horne A, Frampton C, Tan P et al. Allopurinol
- dose escalation to achieve serum urate below 6 mg/dL: an open-label extension
- 38 study. Annals of the Rheumatic Diseases. 2017; 76(12):2065-2070
- 39 108. Stamp LK, Morillon MB, Taylor WJ, Dalbeth N, Singh JA, Lassere M et al. Variability
- 40 in the reporting of serum urate and flares in gout clinical trials: Need for minimum
- 41 reporting requirements. Journal of Rheumatology. 2018; 45(3):419-424
- 42 109. Stamp LK, O'Donnell JL, Frampton C, Drake JM, Zhang M, Chapman PT. Clinically
- 43 insignificant effect of supplemental vitamin C on serum urate in patients with gout: a
- pilot randomized controlled trial. Arthritis and Rheumatism. 2013; 65(6):1636-1642

- 1 110. Steinberg AS, Vince BD, Choi YJ, Martin RL, McWherter CA, Boudes PF. The
- 2 pharmacodynamics, pharmacokinetics, and safety of arhalofenate in combination with
- 3 febuxostat when treating hyperuricemia associated with gout. Journal of
- 4 Rheumatology. 2017; 44(3):374-379
- 5 111. Stevenson M, Pandor A. Febuxostat for the management of hyperuricaemia in
- 6 patients with gout: a NICE single technology appraisal. Pharmacoeconomics. 2011;
- 7 29(2):133-140
- 8 112. Stevenson M, Pandor A. Febuxostat for the treatment of hyperuricaemia in people
- 9 with gout: a single technology appraisal. Health Technology Assessment
- 10 (Winchester, England). 2009; 13 Suppl 3:37-42
- 11 113. Sun R, Lu J, Li H, Cheng X, Xin Y, Li C. Evaluation of febuxostat initiation during an
- 12 acute gout attack: A prospective, randomized clinical trial. Joint, Bone, Spine: Revue
- du Rhumatisme. 2020; 87(5):461-466
- 14 114. Sun SS, Zhang DH, Shi Y, Lin CJ, Lin JY. Efficacy and safety of urate-lowering
- 15 treatments in patients with hyperuricemia: A comprehensive network meta-analysis of
- randomized controlled trials. Journal of Clinical Pharmacy and Therapeutics. 2020;
- 17 45(4):729-742
- 18 115. Takahashi S, Moriwaki Y, Yamamoto T, Tsutsumi Z, Ka T, Fukuchi M. Effects of
- combination treatment using anti-hyperuricaemic agents with fenofibrate and/or
- 20 losartan on uric acid metabolism. Annals of the Rheumatic Diseases. 2003;
- 21 62(6):572-575
- 22 116. Tani S, Nagao K, Hirayama A. Febuxostat, a xanthine oxidase inhibitor, may improve
- cardiorenal interaction: a randomized controlled pilot study. European Heart Journal.
- 24 2014; 35(Suppl 1):904-905
- 25 117. Tausche AK, Christoph M, Forkmann M, Richter U, Kopprasch S, Bielitz C et al. As
- compared to allopurinol, urate-lowering therapy with febuxostat has superior effects
- 27 on oxidative stress and pulse wave velocity in patients with severe chronic
- tophaceous gout. Rheumatology International. 2014; 34(1):101-109
- 29 118. Tayar J, Lopez-Olivo M, Suarez-Almazor M. Febuxostat for treating chronic gout.
- Cochrane Database of Systematic Reviews 2012, Issue 11. Art. No.: CD008653.
- 31 DOI: 10.1002/14651858.CD008653.pub2.
- 32 119. Taylor TH, Mecchella JN, Larson RJ, Kerin KD, Mackenzie TA. Initiation of allopurinol
- at first medical contact for acute attacks of gout: a randomized clinical trial. American
- 34 Journal of Medicine. 2012; 125(11):1126-1134.e1127
- 35 120. Villazor-Isidro EBS, Brojan JCG, Pega-Flores CJR, Santos-Estrella PV. Urate
- lowering efficacy of febuxostat versus allopurinol in hyperuricemic patients with gout.
- 37 Phillippine Journal of Internal Medicine. 2014; 52(1)
- 38 121. Waldman B, Ansquer JC, Sullivan DR, Jenkins AJ, McGill N, Buizen L et al. Effect of
- 39 fenofibrate on uric acid and gout in type 2 diabetes: a post-hoc analysis of the
- 40 randomised, controlled FIELD study. The Lancet Diabetes & Endocrinology. 2018;
- 41 6(4):310-318
- 42 122. Wang S. The efficacy of febuxostat and allopurinol in the treatment of gout with
- 43 hyperuricemia. Pakistan Journal of Pharmaceutical Sciences. 2018; 31(4):1623-1627

- 1 123. Wells AF, MacDonald PA, Chefo S, Jackson RL. African American patients with gout:
- 2 efficacy and safety of febuxostat vs allopurinol. BMC Musculoskeletal Disorders.
- 3 2012; 13:15
- 4 124. Whelton A, MacDonald PA, Chefo S, Gunawardhana L. Preservation of renal function
- 5 during gout treatment with febuxostat: a quantitative study. Postgraduate Medicine.
- 6 2013; 125(1):106-114
- 7 125. White WB, Chohan S, Dabholkar A, Hunt B, Jackson R. Cardiovascular safety of
- 8 febuxostat and allopurinol in patients with gout and cardiovascular comorbidities.
- 9 American Heart Journal. 2012; 164(1):14-20
- 10 126. White WB, Saag KG, Becker MA, Borer JS, Gorelick PB, Whelton A et al.
- 11 Cardiovascular safety of febuxostat or allopurinol in patients with Gout. New England
- 12 Journal of Medicine. 2018; 378(13):1200-1210
- 13 127. Wolff ML, Cruz JL, Vanderman AJ, Brown JN. The effect of angiotensin II receptor
- 14 blockers on hyperuricemia. Therapeutic Advances in Chronic Disease. 2015;
- 15 6(6):339-346
- 16 128. Wurzner G, Gerster JC, Chiolero A, Maillard M, Fallab-Stubi CL, Brunner HR et al.
- 17 Comparative effects of losartan and irbesartan on serum uric acid in hypertensive
- patients with hyperuricaemia and gout. Journal of Hypertension. 2001; 19(10):1855-
- 19 1860
- 20 129. Xu S, Liu X, Ming J, Chen S, Wang Y, Liu X et al. A phase 3, multicenter,
- 21 randomized, allopurinol-controlled study assessing the safety and efficacy of oral
- febuxostat in Chinese gout patients with hyperuricemia. International Journal of
- 23 Rheumatic Diseases. 2015; 18(6):669-678
- 24 130. Yamamoto T, Moriwaki Y, Takahashi S, Tsutsumi Z, Yamakita J, Higashino K. Effect
- 25 of allopurinol and benzbromarone on the concentration of uridine in plasma.
- 26 Metabolism: Clinical and Experimental. 1997; 46(12):1473-1476
- 27 131. Yamanaka H, Tamaki S, Ide Y, Kim H, Inoue K, Sugimoto M et al. Stepwise dose
- 28 increase of febuxostat is comparable with colchicine prophylaxis for the prevention of
- 29 gout flares during the initial phase of urate-lowering therapy: results from FORTUNE-
- 30 1, a prospective, multicentre randomised study. Annals of the Rheumatic Diseases.
- 31 2018; 77(2):270-276
- 32 132. Ye P, Yang S, Zhang W, Lv Q, Cheng Q, Mei M et al. Efficacy and tolerability of
- 33 febuxostat in hyperuricemic patients with or without gout: a systematic review and
- meta-analysis. Clinical Therapeutics. 2013; 35(2):180-189
- 35 133. Yen FS, Hsu CC, Li HL, Wei JCC, Hwu CM. Urate-Lowering Therapy May Prevent
- 36 the Development of Coronary Artery Disease in Patients With Gout. Frontiers in
- 37 Medicine. 2020; 7(63)
- 38 134. Yin R, Li L, Zhang G, Cui Y, Zhang L, Zhang Q et al. Rate of adherence to urate-
- lowering therapy among patients with gout: a systematic review and meta-analysis.
- 40 BMJ Open. 2018; 8(4):e017542
- 41 135. Yu KH. Febuxostat: a novel non-purine selective inhibitor of xanthine oxidase for the
- 42 treatment of hyperuricemia in gout. Recent Patents on Inflammation & Allergy Drug
- 43 Discovery. 2007; 1(1):69-75
- 44 136. Yu KH, Lai JH, Hsu PN, Chen DY, Chen CJ, Lin HY. Safety and efficacy of oral
- 45 febuxostat for treatment of HLA-B 5801-negative gout: a randomized, open-label,

DRAFT FOR CONSULTATION ULT Long term management

1 2		multicentre, allopurinol-controlled study. Scandinavian Journal of Rheumatology. 2016; 45(4):304-311
3 4 5	137.	Zhang F, Liu Z, Jiang L, Zhang H, Zhao D, Li Y et al. A randomized, double-blind, non-inferiority study of febuxostat versus allopurinol in hyperuricemic chinese subjects with or without gout. Rheumatology & Therapy. 2019; 6(4):543-557
6 7 8	138.	Zhang T, Pope JE. Cardiovascular effects of urate-lowering therapies in patients with chronic gout: a systematic review and meta-analysis. Rheumatology. 2017; 56(7):1144-1153
9 10 11	139.	Zhang X, Tang Y, Wang M, Wang D, Li Q. The clinical efficacy of urate-lowering therapy in acute gout: a meta-analysis of randomized controlled trials. Clinical Rheumatology. 2021; 40(2):701-710
12		
13		
14		
15		
16		
17		
18		
19		
20		
21		
22		
23		
24		
25		
26		
27		
28		
29		
30		
31		
32		
33		
34		
35		

1 Appendices

2 Appendix A - Review protocols

3 Review protocol for first-line urate lowering therapies

ID	Field	Content
0.	PROSPERO registration number	CRD42021230893
1.	Review title	Which urate-lowering therapies (either alone or in combination with each other) are the most clinically and cost effective as second line treatment if first line is not tolerated or provides inadequate control
2.	Review question	In people with gout (including people with gout and chronic kidney disease), which urate-lowering therapies (either alone or in combination with each other) are the most clinically and cost effective as second line treatment if first line is not tolerated or provides inadequate control?
3.	Objective	To determine which urate-lowering therapy or combinations of urate-lowering therapies are most clinically and cost-effective as second line treatment if first line is not tolerated or provides inadequate control.
4.	Searches	The following databases (from inception) will be searched:
		Cochrane Central Register of Controlled Trials (CENTRAL)
		Cochrane Database of Systematic Reviews (CDSR)
		Embase
		MEDLINE
		Medline search strategy to be quality assured using the PRESS evidence-based checklist (see methods chapter for full details)
		Searches will be restricted by:
		English language studies
		Human studies

the final review. 5. Condition or domain being Gout (including peo	tegies will be published in	
	The full search strategies will be published in the final review.	
studied kidney disease)	Gout (including people with gout and chronic kidney disease)	
who have used urat as first-line treatmen	Inclusion: Adults (18 years and older) with gout who have used urate-lowering therapies (ULT) as first-line treatment but are inadequately controlled or first-line treatment is not tolerated	
Strata:		
ULT inadequately	controlled	
	n CKD (stage 3) – ly controlled	
	n CKD (stages 4-5) – ly controlled	
	nout CKD or people with s 1-2 – inadequately	
	ulation (people with CKD and rout CKD) – inadequately	
ULT not tolerated		
	n CKD (stages 3) – not	
People with tolerated	n CKD (stage 4-5) – not	
	nout CKD or people with s 1-2 – not tolerated	
	ulation (people with CKD and rout CKD) – not tolerated	
	with calcium pyrophosphate ncluding pseudogout.	
7. Intervention/Exposure/Test Urate lowering thera clinical practice in the	apies (commonly used in he UK)	
Xanthine oxidase in	hibitor	
	ges separated by severity of erate, and severe)	
Febuxostat 80mg separately)	g and 120mg (analysed	

		Uricosuric	
		Amlodipine Fenofibrate	
		Losartan Vitamin C	
		Vitamin C	
		Uricase	
		Rasburicase	
		Combine all doses (doses much higher or lower than standard doses will be excluded). Dosages used in the UK are detailed in the methodology anything outside of these would be excluded. Febuxostat 80mg and 120mg will be analysed separately.	
		Combinations of pharmacological	
		interventionsWithin drug class comparisons will be made	
8.	Comparator/Reference	Compared to each other	
	standard/Confounding factors	Standard care (dietary advice, lifestyle modifications, prophylaxis for flares)	
		No treatment	
		Placebo	
9.	Types of study to be included	RCT	
		Systematic reviews of RCTs	
		If insufficient RCT evidence is available (no or little evidence for interventions/comparisons), search for non-randomised studies (prospective and retrospective cohort studies will be considered if they adjust for key confounders:	
		• Age	
		Gender	
		Published NMAs will be considered for inclusion.	
10.	Other exclusion criteria	Non-English language studies.	
		Conference abstracts will be excluded as it is expected there will be sufficient full text published studies available	
<u> </u>	1	1	

11.	Context	There are a range of ULT which can be used in adults with gout who do not respond to first-line ULT in various healthcare settings including primary care and secondary care.	
12.	Primary outcomes (critical outcomes)	All outcomes are considered equally important for decision making and therefore have all been rated as critical:	
		health-related quality of life (e.g., as described by SF-36, Gout Assessment Questionnaire (GAQ) and the Gout Impact Scale (GIS) or other validated gout-specific HRQoL measures	
		 pain (measured on a visual analogue scale (VAS) or numerical rating scale such as the five-point Likert scale, or reported as pain relief of 50% or greater) 	
		joint swelling/joint inflammation	
		joint tenderness	
		frequency of flares	
		 patient global assessment of treatment success (response to treatment) (e.g., Likert scales, visual analogue scales (VAS), numerical ratings scales (NRS)) 	
		 adverse events – (1) cardiovascular, (2) renal and (3) gastrointestinal (e.g., diarrhoea) (total adverse events will be reported if the specific types of adverse events are not reported) 	
		adverse events and complications of gout:	
		o radiographic joint damage	
		o renal stones	
		o tophi	
		serum urate levels	
		admissions (hospital and A&E/urgent care)	
		GP visits	
		Timepoints: short-term (less than three months), medium-term (three to 12 months) and long-term (more than 12 months) duration.	
14.	Data extraction (selection and coding)	EndNote will be used for reference management, sifting, citations, and bibliographies. All references identified by the searches and from other sources will be screened for inclusion. 10% of the abstracts will be reviewed by two reviewers, with any disagreements resolved by discussion or, if	

	necessary, a third independent reviewer. The
	full text of potentially eligible studies will be retrieved and will be assessed in line with the criteria outlined above.
	10% of all evidence reviews are quality assured by a senior research fellow. This includes checking:
	papers were included /excluded appropriately
	a sample of the data extractions
	correct methods are used to synthesise data
	a sample of the risk of bias assessments
	Disagreements between the review authors over the risk of bias in particular studies will be resolved by discussion, with involvement of a third review author where necessary.
	Study investigators may be contacted for missing data where time and resources allow.
Risk of bias (quality) assessment	Risk of bias will be assessed using the appropriate checklist as described in Developing NICE guidelines: the manual
	For Intervention reviews
	Systematic reviews: Risk of Bias in Systematic Reviews (ROBIS)
	Randomised Controlled Trial: Cochrane RoB (2.0)
	Non-randomised study, including cohort studies: Cochrane ROBINS-I
Strategy for data synthesis	 Pairwise meta-analyses will be performed using Cochrane Review Manager (RevMan5). Fixed-effects (Mantel-Haenszel) techniques will be used to calculate risk ratios for the binary outcomes where possible. Continuous outcomes will be analysed using an inverse variance method for pooling weighted mean differences. Heterogeneity between the studies in effect measures will be assessed using the I² statistic and visually inspected. An I² value greater than 50% will be considered indicative of substantial heterogeneity. Sensitivity analyses will be conducted based on pre-specified subgroups using stratified meta-analysis to explore the heterogeneity in effect estimates. If this does not explain the heterogeneity, the results will be presented pooled using random-effects.

		methodolo analysis (N NMA will b	t data is available and it is gically appropriate, network meta-IMA) will be conducted. The prioritised for the following based on the importance of the	
		outcomes, based on the importance of the outcomes for decision-making and the committee's knowledge about the availability of evidence: • Serum urate levels		
		• Frequen	cy of flares	
		GRADEpro will be used to assess the quality of evidence for each outcome, taking into account individual study quality and the meta-analysis results. The 4 main quality elements (risk of bias, indirectness, inconsistency and imprecision) will be appraised for each outcome. Publication bias is tested for when there are more than 5 studies for an outcome.		
		The risk of bias across all available evidence was evaluated for each outcome using an adaptation of the 'Grading of Recommendations Assessment, Development and Evaluation (GRADE) toolbox' developed by the international GRADE working group http://www.gradeworkinggroup.org/		
		Where meta-analysis is not possible, data will be presented and quality assessed individually per outcome.		
		WinBUGS will be used for network meta- analysis, if possible given the data identified.		
17.	Analysis of sub-groups	Subgroups that will be investigated if heterogeneity is present:		
		 Setting (primary and secondary) Choice of drug (drugs within the class, based on the intervention arm only) 		
40	Town and weather dief weriere	Ag	je (over 65 years vs under 65 years)	
18.	Type and method of review	\boxtimes	Intervention	
			Diagnostic	
			Prognostic	
			Qualitative	
			Epidemiologic	
			Service Delivery	
			Other (please specify)	

19.	Language	English			
20.	Country	England			
21.	Anticipated or actual start date	18 th September 2020	18 th September 2020		
22.	Anticipated completion date	13 th June 2022	13 th June 2022		
23.	Stage of review at time of this submission	Review stage	Started	Completed	
	300111331011	Preliminary searches	V	~	
		Piloting of the study selection process	V	~	
		Formal screening of search results against eligibility criteria	V	V	
		Data extraction			
į		Risk of bias (quality) assessment			
		Data analysis			
24.	Named contact	5a. Named contact National Guideline Centre 5b Named contact e-mail managementofgout@nice.org.uk			
				ık	
		5e Organisational aff	filiation of th	ne review	
		National Institute for Health and Care Excellence (NICE) and National Guideline Centre			
25.	Review team members	From the National Guideline Centre:			
		Gill Ritchie [Guideline lead]			
		Sedina Lewis [Senio	r systematio	c reviewer]	
		Audrius Stonkus [Sys	stematic rev	viewer]	
		Alexandra Bonnon [Health economist] Amber Hernaman [Project manager]		omist]	
				ager]	
		Joseph Runicles [Infe	ormation sp	ecialist]	
26.	Funding sources/sponsor	This systematic review is being completed by the National Guideline Centre which receives funding from NICE.			

27.	Conflicts of interest	All guideline committee members and anyone who has direct input into NICE guidelines (including the evidence review team and expert witnesses) must declare any potential conflicts of interest in line with NICE's code of practice for declaring and dealing with conflicts of interest. Any relevant interests, or changes to interests, will also be declared publicly at the start of each guideline committee meeting. Before each meeting, any potential conflicts of interest will be considered by the guideline committee Chair and a senior member of the development team. Any decisions to exclude a person from all or part of a meeting will be documented. Any changes to a member's declaration of interests will be recorded in the minutes of the meeting. Declarations of interests will be published with the final guideline.
28.	Collaborators	Development of this systematic review will be overseen by an advisory committee who will use the review to inform the development of evidence-based recommendations in line with section 3 of Developing NICE guidelines: the manual. Members of the guideline committee are available on the NICE website: https://www.nice.org.uk/
29.	Other registration details	[Give the name of any organisation where the systematic review title or protocol is registered (such as with The Campbell Collaboration, or The Joanna Briggs Institute) together with any unique identification number assigned. If extracted data will be stored and made available through a repository such as the Systematic Review Data Repository (SRDR), details and a link should be included here. If none, leave blank.]
30.	Reference/URL for published protocol	[Give the citation and link for the published protocol, if there is one.]
31.	Dissemination plans	NICE may use a range of different methods to raise awareness of the guideline. These include standard approaches such as:
		notifying registered stakeholders of publication
		publicising the guideline through NICE's newsletter and alerts
		issuing a press release or briefing as appropriate, posting news articles on the NICE website, using social media channels, and publicising the guideline within NICE. [
32.	Keywords	[Give words or phrases that best describe the review.]

33.	Details of existing review of same topic by same authors	[Give details of earlier versions of the systematic review if an update of an existing review is being registered, including full bibliographic reference if possible. NOTE: most NICE reviews will not constitute an update in PROSPERO language. To be an update it needs to be the same review question/search/methodology. If anything has changed it is a new review]	
34.	Current review status		Ongoing
			Completed but not published
			Completed and published
			Completed, published and being updated
			Discontinued
35	Additional information	[Provide any other information the review team feel is relevant to the registration of the review.]	
36.	Details of final publication	www.nice.org.uk	

1 Health economic review protocol

Review	All acceptance the other constraints and the constraints are constraints and the constraints and the constraints are constraints are constraints and the constraints are constraints are constraints and the constraints are constraints and the constraints are constraints and the constraints are constraints are constraints and the constraints are constraints and the constraints are constraints and constraints are const
question	All questions – health economic evidence
Objectives	To identify health economic studies relevant to any of the review questions.
Search criteria	 Populations, interventions and comparators must be as specified in the clinical review protocol above.
	 Studies must be of a relevant health economic study design (cost-utility analysis, cost-effectiveness analysis, cost-benefit analysis, cost-consequences analysis, comparative cost analysis).
	 Studies must not be a letter, editorial or commentary, or a review of health economic evaluations. (Recent reviews will be ordered although not reviewed. The bibliographies will be checked for relevant studies, which will then be ordered.)
	 Unpublished reports will not be considered unless submitted as part of a call for evidence.
	Studies must be in English.
Search strategy	A health economic study search will be undertaken using population-specific terms and a health economic study filter – see appendix B below.
Review strategy	Studies not meeting any of the search criteria above will be excluded. Studies published before 2005 abstract-only studies and studies from non-OECD countries or the USA will also be excluded.
	Each remaining study will be assessed for applicability and methodological limitations using the NICE economic evaluation checklist which can be found in appendix H of Developing NICE guidelines: the manual (2014).83
	Inclusion and exclusion criteria
	 If a study is rated as both 'Directly applicable' and with 'Minor limitations' then it will be included in the guideline. A health economic evidence table will be completed and it will be included in the health economic evidence profile.
	 If a study is rated as either 'Not applicable' or with 'Very serious limitations' then it will usually be excluded from the guideline. If it is excluded then a health economic evidence table will not be completed and it will not be included in the health economic evidence profile.
	• If a study is rated as 'Partially applicable', with 'Potentially serious limitations' or both then there is discretion over whether it should be included.
	Where there is discretion
	The health economist will make a decision based on the relative applicability and quality of the available evidence for that question, in discussion with the guideline committee if required. The ultimate aim is to include health economic studies that are helpful for decision-making in the context of the guideline and the current NHS setting. If several studies are considered of sufficiently high applicability and methodological quality that they could all be included, then the health economist, in discussion with the committee if required, may decide to include only the most applicable studies and to selectively exclude the remaining studies. All studies excluded on the basis of applicability or methodological limitations will be listed with explanation in the excluded health economic studies appendix below.
	The health economist will be guided by the following hierarchies. Setting:
	 UK NHS (most applicable). OECD countries with predominantly public health insurance systems (for example, France, Germany, Sweden).

- OECD countries with predominantly private health insurance systems (for example, Switzerland).
- Studies set in non-OECD countries or in the USA will be excluded before being assessed for applicability and methodological limitations.

Health economic study type:

- Cost–utility analysis (most applicable).
- Other type of full economic evaluation (cost–benefit analysis, cost-effectiveness analysis, cost–consequences analysis).
- Comparative cost analysis.
- Non-comparative cost analyses including cost-of-illness studies will be excluded before being assessed for applicability and methodological limitations.

Year of analysis:

- The more recent the study, the more applicable it will be.
- Studies published in 2005 or later but that depend on unit costs and resource data entirely or predominantly from before 2005 will be rated as 'Not applicable'.
- Studies published before 2005 will be excluded before being assessed for applicability and methodological limitations.

Quality and relevance of effectiveness data used in the health economic analysis:

• The more closely the clinical effectiveness data used in the health economic analysis match with the outcomes of the studies included in the clinical review the more useful the analysis will be for decision-making in the guideline.

Appendix B - Literature search strategies

- In people with gout (including people with gout and chronic kidney disease), which
 urate-lowering therapies (either alone or in combination with each other) are the most
 clinically and cost effective for first-line treatment?
- 5 The literature searches for this review are detailed below and complied with the methodology
- 6 outlined in Developing NICE guidelines: the manual.82
- 7 For more information, please see the Methodology review published as part of the
- 8 accompanying documents for this guideline.

B.19 Clinical search literature search strategy

- 10 Searches were constructed using a PICO framework where population (P) terms were
- 11 combined with Intervention (I) and in some cases Comparison (C) terms. Outcomes (O) are
- 12 rarely used in search strategies for interventions as these concepts may not be well
- 13 described in title, abstract or indexes and therefore difficult to retrieve. Search filters were
- 14 applied to the search where appropriate.

15 Table 24: Database date parameters and filters used

Database	Dates searched	Search filter used
Medline (OVID)	1946 – 06 July 2021	Randomised controlled trials Systematic review studies Observational studies Exclusions (animal studies, letters, comments)
Embase (OVID)	1974 – 06 July 2021	Randomised controlled trials Systematic review studies Observational studies Exclusions (animal studies, letters, comments)
The Cochrane Library (Wiley)	Cochrane Reviews to 2021 Issue 7 of 12 CENTRAL to 2021 Issue 7 of 12	None

16 Medline (Ovid) search terms

icamic (Cyta) couron termo	
1.	exp Gout/
2.	gout*.ti,ab.
3.	toph*.ti,ab.
4.	podagra.ti,ab.
5.	pseudogout.ti,ab.
6.	or/1-5
7.	letter/
8.	editorial/

9.	news/
10.	exp historical article/
11.	Anecdotes as Topic/
12.	comment/
13.	case report/
14.	(letter or comment*).ti.
15.	or/7-14
16.	randomized controlled trial/ or random*.ti,ab.
17.	15 not 16
18.	animals/ not humans/
19.	exp Animals, Laboratory/
20.	exp Animal Experimentation/
21.	exp Models, Animal/
22.	exp Rodentia/
23.	(rat or rats or mouse or mice).ti.
24.	or/17-23
25.	6 not 24
26.	Limit 25 to English language
27.	randomized controlled trial.pt.
28.	controlled clinical trial.pt.
29.	randomi#ed.ti,ab.
30.	placebo.ab.
31.	randomly.ti,ab.
32.	Clinical Trials as topic.sh.
33.	trial.ti.
34.	or/27-33
35.	Meta-Analysis/
36.	exp Meta-Analysis as Topic/
37.	(meta analy* or metanaly* or meta regression).ti,ab.
38.	((systematic* or evidence*) adj3 (review* or overview*)).ti,ab.
39.	(reference list* or bibliograph* or hand search* or manual search* or relevant journals).ab.
40.	(search strategy or search criteria or systematic search or study selection or data extraction).ab.
41.	(search* adj4 literature).ab.
42.	(medline or pubmed or cochrane or embase or psychlit or psyclit or psychinfo or psycinfo or cinahl or science citation index or bids or cancerlit).ab.
43.	cochrane.jw.
44.	((multiple treatment* or indirect or mixed) adj2 comparison*).ti,ab.
45.	or/35-44
46.	Epidemiologic studies/
47.	Observational study/
48.	exp Cohort studies/

49.	(cohort adj (study or studies or analys* or data)).ti,ab.
50.	((follow up or observational or uncontrolled or non randomi#ed or epidemiologic*) adj (study or studies or data)).ti,ab.
51.	((longitudinal or retrospective or prospective or cross sectional) and (study or studies or review or analys* or cohort* or data)).ti,ab.
52.	Controlled Before-After Studies/
53.	Historically Controlled Study/
54.	Interrupted Time Series Analysis/
55.	(before adj2 after adj2 (study or studies or data)).ti,ab.
56.	exp case control studies/
57.	case control*.ti,ab.
58.	Cross-sectional studies/
59.	(cross sectional and (study or studies or review or analys* or cohort* or data)).ti,ab.
60.	or/46-59
61.	26 and (34 or 45 or 60)

1 Embase (Ovid) search terms

1.	exp Gout/
2.	gout*.ti,ab.
3.	toph*.ti,ab.
4.	podagra.ti,ab.
5.	pseudogout.ti,ab.
6.	or/1-5
7.	letter.pt. or letter/
8.	note.pt.
9.	editorial.pt.
10.	case report/ or case study/
11.	(letter or comment*).ti.
12.	or/7-11
13.	randomized controlled trial/ or random*.ti,ab.
14.	12 not 13
15.	animal/ not human/
16.	nonhuman/
17.	exp Animal Experiment/
18.	exp Experimental Animal/
19.	animal model/
20.	exp Rodent/
21.	(rat or rats or mouse or mice).ti.
22.	or/14-21
23.	6 not 22
24.	Limit 23 to English language
25.	random*.ti,ab.
26.	factorial*.ti,ab.
27.	(crossover* or cross over*).ti,ab.

28.	((doubl* or singl*) adj blind*).ti,ab.
29.	(assign* or allocat* or volunteer* or placebo*).ti,ab.
30.	crossover procedure/
31.	single blind procedure/
32.	randomized controlled trial/
33.	double blind procedure/
34.	or/25-33
35.	systematic review/
36.	meta-analysis/
37.	(meta analy* or metanaly* or metaanaly* or meta regression).ti,ab.
38.	((systematic* or evidence*) adj3 (review* or overview*)).ti,ab.
39.	(reference list* or bibliograph* or hand search* or manual search* or relevant journals).ab.
40.	(search strategy or search criteria or systematic search or study selection or data extraction).ab.
41.	(search* adj4 literature).ab.
42.	(medline or pubmed or cochrane or embase or psychlit or psyclit or psychinfo or psycinfo or cinahl or science citation index or bids or cancerlit).ab.
43.	cochrane.jw.
44.	((multiple treatment* or indirect or mixed) adj2 comparison*).ti,ab.
45.	or/35-44
46.	Clinical study/
47.	Observational study/
48.	family study/
49.	longitudinal study/
50.	retrospective study/
51.	prospective study/
52.	cohort analysis/
53.	follow-up/
54.	cohort*.ti,ab.
55.	53 and 54
56.	(cohort adj (study or studies or analys* or data)).ti,ab.
57.	((follow up or observational or uncontrolled or non randomi#ed or epidemiologic*) adj (study or studies or data)).ti,ab.
58.	((longitudinal or retrospective or prospective or cross sectional) and (study or studies or review or analys* or cohort* or data)).ti,ab.
59.	(before adj2 after adj2 (study or studies or data)).ti,ab.
60.	exp case control study/
61.	case control*.ti,ab.
62.	cross-sectional study/
63.	(cross sectional and (study or studies or review or analys* or cohort* or data)).ti,ab.
64.	or/46-52,55-63
65.	24 and (34 or 45 or 64)

1 Cochrane Library (Wiley) search terms

#1.	MeSH descriptor: [Gout] explode all trees
#2.	gout*:ti,ab
#3.	toph*:ti,ab
#4.	podagra:ti,ab
#5.	pseudogout:ti,ab
#6.	(or #1-#5)

B.21 Health Economics literature search strategy

- 2 Health economic evidence was identified by conducting a broad search relating to a Gout
- 3 population in NHS Economic Evaluation Database (NHS EED this ceased to be updated
- 4 after March 2015) and the Health Technology Assessment database (HTA this ceased to
- 5 be updated after March 2018). NHS EED and HTA databases are hosted by the Centre for
- 6 Research and Dissemination (CRD). Additional searches were run on Medline and Embase
- 7 for health economics studies and quality of life studies.

8 Table 25: Database date parameters and filters used

Database	Dates searched	Search filter used
Medline	Health Economics 1 January 2014 – 14 June 2021 Quality of Life 1946 – 14 June 2021 Modelling 1946 – 14 June 2021	Health economics studies Quality of life studies Modelling Studies Exclusions (animal studies, letters, comments)
Embase	Health Economics 1 January 2014 – 14 June 2021 Quality of Life 1974 – 14 June 2021 Modelling 1974 – 14 June 2021	Health economics studies Quality of life studies Modelling Studies Exclusions (animal studies, letters, comments)
Centre for Research and Dissemination (CRD)	HTA - Inception – 31 March 2018 NHSEED - Inception to March 2015	None

9 Medline (Ovid) search terms

1.	exp Gout/
2.	gout*.ti,ab.
3.	toph*.ti,ab.
4.	Uric Acid/
5.	uric acids*.ti,ab.
6.	(urate adj (crystal* or sodium or mono sodium)).ti,ab.
7.	hyperuricemia/
8.	(hyperuric* or hyper uric*).ti,ab.

9.	podagra.ti,ab.
10.	or/1-9
11.	letter/
12.	editorial/
13.	news/
14.	exp historical article/
15.	Anecdotes as Topic/
16.	comment/
17.	case report/
18.	(letter or comment*).ti.
19.	or/11-18
20.	randomized controlled trial/ or random*.ti,ab.
21.	19 not 20
22.	animals/ not humans/
23.	exp Animals, Laboratory/
24.	exp Animal Experimentation/
25.	exp Models, Animal/
26.	exp Rodentia/
27.	(rat or rats or mouse or mice).ti.
28.	or/21-27
29.	10 not 28
30.	limit 29 to English language
31.	Economics/
32.	Value of life/
33.	exp "Costs and Cost Analysis"/
34.	exp Economics, Hospital/
35.	exp Economics, Medical/
36.	Economics, Nursing/
37.	Economics, Pharmaceutical/
38.	exp "Fees and Charges"/
39.	exp Budgets/
40.	budget*.ti,ab.
41.	cost*.ti.
42.	(economic* or pharmaco?economic*).ti.
43.	(price* or pricing*).ti,ab.
44.	(cost* adj2 (effective* or utilit* or benefit* or minimi* or unit* or estimat* or variable*)).ab.
45.	(financ* or fee or fees).ti,ab.

46.	(value adj2 (money or monetary)).ti,ab.
47.	or/31-46
48.	quality-adjusted life years/
49.	sickness impact profile/
50.	(quality adj2 (wellbeing or well being)).ti,ab.
51.	sickness impact profile.ti,ab.
52.	disability adjusted life.ti,ab.
53.	(qal* or qtime* or qwb* or daly*).ti,ab.
54.	(euroqol* or eq5d* or eq 5*).ti,ab.
55.	(qol* or hql* or hqol* or h qol* or hrqol* or hr qol*).ti,ab.
56.	(health utility* or utility score* or disutilit* or utility value*).ti,ab.
57.	(hui or hui1 or hui2 or hui3).ti,ab.
58.	(health* year* equivalent* or hye or hyes).ti,ab.
59.	discrete choice*.ti,ab.
60.	rosser.ti,ab.
61.	(willingness to pay or time tradeoff or time trade off or tto or standard gamble*).ti,ab.
62.	(sf36* or sf 36* or short form 36* or shortform 36* or shortform36*).ti,ab.
63.	(sf20 or sf 20 or short form 20 or shortform 20 or shortform20).ti,ab.
64.	(sf12* or sf 12* or short form 12* or shortform 12* or shortform12*).ti,ab.
65.	(sf8* or sf 8* or short form 8* or shortform 8* or shortform8*).ti,ab.
66.	(sf6* or sf 6* or short form 6* or shortform 6* or shortform6*).ti,ab.
67.	or/48-66
68.	exp models, economic/
69.	*Models, Theoretical/
70.	*Models, Organizational/
71.	markov chains/
72.	monte carlo method/
73.	exp Decision Theory/
74.	(markov* or monte carlo).ti,ab.
75.	econom* model*.ti,ab.
76.	(decision* adj2 (tree* or analy* or model*)).ti,ab.
77.	or/68-76
78.	30 and (47 or 67 or 77)

1 Embase (Ovid) search terms

1.	exp gout/
2.	gout*.ti,ab.
3.	toph*.ti,ab.
4.	exp uric acid/

5.	uric acid*.ti,ab.		
6.	(urate adj (crystal* or sodium or mono sodium)).ti,ab.		
7.	exp hyperuricemia/		
8.	(hyperuric* or hyper uric*).ti,ab.		
9.	podagra.ti,ab.		
10.	or/1-9		
11.	letter.pt. or letter/		
12.	note.pt.		
13.	editorial.pt.		
14.	Case report/ or Case study/		
15.	(letter or comment*).ti.		
16.	or/11-15		
17.	randomized controlled trial/ or random*.ti,ab.		
18.	16 not 17		
19.	animal/ not human/		
20.	Nonhuman/		
21.	exp Animal Experiment/		
22.	exp Experimental animal/		
23.	Animal model/		
24.	exp Rodent/		
25.	<u> </u>		
26.	or/18-25		
27.	10 not 26		
28.	limit 27 to English language		
29.	health economics/		
30.	exp economic evaluation/		
31.	exp health care cost/		
32.	exp fee/		
33.	budget/		
34.	funding/		
35.	budget*.ti,ab.		
36.	cost*.ti.		
37.	(economic* or pharmaco?economic*).ti.		
38.	(price* or pricing*).ti,ab.		
39.	(cost* adj2 (effective* or utilit* or benefit* or minimi* or unit* or estimat* or variable*)).ab.		
40.	(financ* or fee or fees).ti,ab.		
41.	(value adj2 (money or monetary)).ti,ab.		
42.	or/29-41		
43.	quality adjusted life year/		
44.	"quality of life index"/		
45.	short form 12/ or short form 20/ or short form 36/ or short form 8/		

46.	sickness impact profile/	
47.	(quality adj2 (wellbeing or well being)).ti,ab.	
48.	sickness impact profile.ti,ab.	
49.	disability adjusted life.ti,ab.	
50.	(qal* or qtime* or qwb* or daly*).ti,ab.	
51.	(euroqol* or eq5d* or eq 5*).ti,ab.	
52.	(qol* or hql* or hqol* or hrqol* or hr qol*).ti,ab.	
53.	(health utility* or utility score* or disutilit* or utility value*).ti,ab.	
54.	(hui or hui1 or hui2 or hui3).ti,ab.	
55.	(health* year* equivalent* or hye or hyes).ti,ab.	
56.	discrete choice*.ti,ab.	
57.	rosser.ti,ab.	
58.	(willingness to pay or time tradeoff or time trade off or tto or standard gamble*).ti,ab.	
59.	(sf36* or sf 36* or short form 36* or shortform 36* or shortform36*).ti,ab.	
60.	(sf20 or sf 20 or short form 20 or shortform 20 or shortform20).ti,ab.	
61.	(sf12* or sf 12* or short form 12* or shortform 12* or shortform12*).ti,ab.	
62.	(sf8* or sf 8* or short form 8* or shortform 8* or shortform8*).ti,ab.	
63.	(sf6* or sf 6* or short form 6* or shortform 6* or shortform6*).ti,ab.	
64.	or/43-63	
65.	statistical model/	
66.	exp economic aspect/	
67.	65 and 66	
68.	*theoretical model/	
69.	*nonbiological model/	
70.	stochastic model/	
71.	decision theory/	
72.	decision tree/	
73.	monte carlo method/	
74.	(markov* or monte carlo).ti,ab.	
75.	econom* model*.ti,ab.	
76.	(decision* adj2 (tree* or analy* or model*)).ti,ab.	
77.	or/67-76	
78.	28 and (42 or 64 or 77)	

1 NHS EED and HTA (CRD) search terms

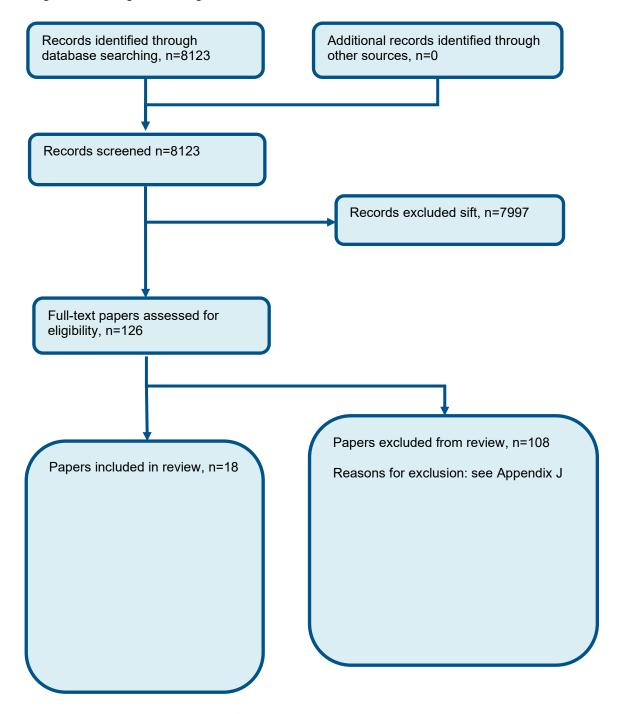
#1.	MeSH DESCRIPTOR Gout EXPLODE ALL TREES	
#2.	(gout*)	
#3.	(toph*)	
#4.	MeSH DESCRIPTOR Uric Acid EXPLODE ALL TREES	
#5.	(uric acid*)	
#6.	((urate near (crystal* or sodium or mono sodium)))	
#7.	MeSH DESCRIPTOR Hyperuricemia EXPLODE ALL TREES	
#8.	((hyperuric* or hyper uric*))	

#9.	(podagra)
#10.	#1 OR #2 OR #3 OR #4 OR #5 OR #6 OR #7 OR #8 OR #9

1 Appendix C - Effectiveness evidence study selection

2 Figure 1: Flow chart of clinical study selection for the review of urate lowering therapies for





4

5

1 Appendix D - Effectiveness evidence

I I	
Study	Poiley 2016 ⁹¹
Study type	RCT (Patient randomised; Parallel)
Number of studies (number of participants)	1 (n=248)
Countries and setting	Conducted in USA; Setting: Outpatient follow up
Line of therapy	2nd line
Duration of study	Intervention + follow up: 12 weeks
Method of assessment of guideline condition	Adequate method of assessment/diagnosis: People with gout according to the American College of Rheumatology criteria
Stratum	People without chronic kidney disease or people with CKD stages 1-2
Subgroup analysis within study	Not applicable
Inclusion criteria	People aged 18-75 years diagnosed as having gout according to the American College of Rheumatology criteria and who had experienced at least 3 flares during the 12 months before screening. People had to have a serum urate level of 7.5-12mg/dL and had not received any urate lowering therapy or colchicine for at least 2 weeks at screening.
Exclusion criteria	People with an estimated creatinine clearance of <60 mL/min/1.73 m², a fractional excretion of urate >10 %, or a history of kidney stones; liver function test results and creatine kinase levels at least 3x the upper limit of normal; people with secondary hyperuricaemia or xanthinuria; uncontrolled blood pressure; abnormal electrocardiograph; people with a body mass index of >42 kg/m²; people with a medical condition that could interfere with the conduct of the study
Recruitment/selection of patients	No additional information
Age, gender and ethnicity	Age - Mean (SD): 52.0 (10.4). Gender (M:F): 229:10. Ethnicity: White = 169, Black = 47, Asian = 13, Other = 10
Further population details	1. Age: < 65 years 2. Setting: Not stated / Unclear
Extra comments	Baseline serum urate (mean [SD]): 9.1 (1.50 mg/dL
Indirectness of population	No indirectness
Interventions	(n=55) Intervention 1: Xanthine oxidase inhibitor - Allopurinol for moderate gout 300-600mg. Allopurinol 300mg per day. Duration 12 weeks. Concurrent medication/care: People receiving medication known to affect serum urate levels were required to be receiving a stable dose for at least 2 weeks and to continue to receive the same dose during the study.

	Concomitant use of potent cytochrome 3A4 inhibitors, cytotoxic drugs, or anticoagulants were prohibited as were long term treatments with NSAIDs or systemic corticosteroids. Women of reproductive potential had to use accepted forms of contraception. Indirectness: No indirectness Further details: 1. Choice of drug (drugs within the class, based on the intervention arm only): Allopurinol 300mg
	(n=28) Intervention 2: Placebo. Duration 12 weeks. Concurrent medication/care: People receiving medication known to affect serum urate levels were required to be receiving a stable dose for at least 2 weeks and to continue to receive the same dose during the study. Concomitant use of potent cytochrome 3A4 inhibitors, cytotoxic drugs, or anticoagulants were prohibited as were long term treatments with NSAIDs or systemic corticosteroids. Women of reproductive potential had to use accepted forms of contraception. Indirectness: No indirectness Further details: 1. Choice of drug (drugs within the class, based on the intervention arm only): Placebo
Funding	Supported by CymaBay Therapeutics. Drs Steinberg, Choi, Martin, McWherter and Boudes own stock or stock options in CymaBay Therapeutics; Dr. McWherter, and Boudes own stock or stock options in CymaBay Therapeutics, Dr McWherter also is listed as an inventor on the CymaBay Therapeutics arhalofenate patents. Dr Davis received consulting fees from CymaBay Therapeutics for work on the current study (less than \$10,000).

RESULTS (NUMBERS ANALYSED) AND RISK OF BIAS FOR COMPARISON: ALLOPURINOL FOR MODERATE GOUT 300-600MG versus PLACEBO

Protocol outcome 1: Joint tenderness at medium-term (3 to 12 months)

- Actual outcome for Mixed population (people with chronic kidney disease and people without chronic kidney disease): Joint tenderness (Arthralgia) at 12 weeks; Group 1: 0/54, Group 2: 1/28

Risk of bias: All domain - High, Selection - High, Blinding - Low, Incomplete outcome data - Low, Outcome reporting - Low, Measurement - Low, Crossover - Low, Subgroups - Low, Other 1 - Low; Indirectness of outcome: No indirectness; Baseline details: Reported age, men, ethnicity, weight, BMI, serum urate, gout flares and patients with tophi; Group 1 Number missing: 7, Reason: 3 adverse event, 1 noncompliance, 1 lost to follow-up, 2 other; Group 2 Number missing: 5, Reason: 1 adverse event, 1 prohibited medication, 2 lost to follow-up, 1 patient decision

Protocol outcome 2: Adverse events – cardiovascular, renal and gastrointestinal (e.g. diarrhoea) at medium-term (3 to 12 months)

- Actual outcome for Mixed population (people with chronic kidney disease and people without chronic kidney disease): Cardiovascular (hypertension) adverse events at 12 weeks; Group 1: 1/54, Group 2: 2/28

Risk of bias: All domain - High, Selection - High, Blinding - Low, Incomplete outcome data - Low, Outcome reporting - Low, Measurement - Low, Crossover - Low, Subgroups - Low, Other 1 - Low; Indirectness of outcome: No indirectness; Baseline details: Reported age, men, ethnicity, weight, BMI, serum urate, gout flares and patients with tophi; Group 1 Number missing: 7, Reason: 3 adverse event, 1 noncompliance, 1 lost to follow-up, 2 other; Group 2 Number missing: 5, Reason: 1 adverse event, 1 prohibited medication, 2 lost to follow-up, 1 patient decision

Protocol outcome 3: Serum urate levels at medium-term (3 to 12 months)

- Actual outcome for Mixed population (people with chronic kidney disease and people without chronic kidney disease): Change in serum urate level from baseline at 12 weeks; Group 1: mean -28.8 % (SD 20.3); n=54, Group 2: mean -0.9 % (SD 14.8); n=28; Comments: Baseline allopurinol: 9.0 (1.4). Baseline placebo: 9.1 (1.4). Risk of bias: All domain High, Selection High, Blinding Low, Incomplete outcome data Low, Outcome reporting Low, Measurement Low, Crossover Low, Subgroups Low, Other 1 Low; Indirectness of outcome: No indirectness; Baseline details: Reported age, men, ethnicity, weight, BMI, serum urate, gout flares and patients with tophi; Group 1 Number missing: 7, Reason: 3 adverse event, 1 noncompliance, 1 lost to follow-up, 2 other; Group 2 Number missing: 5, Reason: 1 adverse event, 1 prohibited medication, 2 lost to follow-up, 1 patient decision
- Actual outcome for Mixed population (people with chronic kidney disease and people without chronic kidney disease): number of people achieving sUA <6mg/dL at 12 weeks; Group 1: 26/54, Group 2: 0/28

Risk of bias: All domain - High, Selection - High, Blinding - Low, Incomplete outcome data - Low, Outcome reporting - Low, Measurement - Low, Crossover - Low, Subgroups - Low, Other 1 - Low; Indirectness of outcome: No indirectness; Baseline details: Reported age, men, ethnicity, weight, BMI, serum urate, gout flares and patients with tophi; Group 1 Number missing: 7, Reason: 3 adverse event, 1 noncompliance, 1 lost to follow-up, 2 other; Group 2 Number missing: 5, Reason: 1 adverse event, 1 prohibited medication, 2 lost to follow-up, 1 patient decision

Protocol outcomes not reported by the study

Health-related quality of life at short-term (< 3 months); Health-related quality of life at medium-term (3 to 12 months); Health-related quality of life at long-term (>12 months); Pain at short-term (< 3 months); Pain at medium-term (3 to 12 months); Pain at long-term (>12 months); Joint swelling/joint inflammation at short-term (< 3 months); Joint swelling/joint inflammation at medium-term (3 to 12 months); Joint swelling/joint inflammation at long-term (> 12 months); Joint tenderness at short (< 3 months); Joint tenderness at long-term (> 12 months); Patient global assessment of treatment success (response to treatment) at short-term (< 3 months); Patient global assessment of treatment success (response to treatment) at medium-term (3 to 12 months); Patient global assessment of treatment success (response to treatment) at long-term (> 12 months); Adverse events – cardiovascular, renal and gastrointestinal (e.g. diarrhoea) at short-term (< 3 months); Adverse events – cardiovascular, renal and gastrointestinal (e.g. diarrhoea) at long-term (> 12 months); Admissions (hospital & A&E) at short-term (< 3 months); Admissions (hospital & A&E) at medium-term 3 to 12 months); Admissions (hospital & A&E) at long-term (> 12 months); Discontinuation of ULT at short-term (< 3 months); Discontinuation of ULT at medium-term (3 to 12 months); Discontinuation of ULT at long-term (> 12 months); Frequency of flares at short-term (< 3 months); Frequency of flares at medium-term (3 to 12 months); Frequency of flares at long-term (> 12 months); Serum urate levels at short-term (< 3 months); Serum urate levels at long-term (> 12 months); Adverse events and complications of gout (radiographic joint damage, renal stones, tophi) at short-term (< 3 months); Adverse events and complications of gout (radiographic joint damage, renal stones, tophi) at medium-term (3 to 12 months); Adverse events and complications of gout (radiographic joint damage, renal stones, tophi) at long-term (> 12 months)

1

Study	Becker 2005A ¹¹
Study type	RCT (Patient randomised; Parallel)
Number of studies (number of participants)	1 (n=153)
Countries and setting	Conducted in USA; Setting: Outpatient follow up
Line of therapy	Mixed line
Duration of study	Intervention + follow up: 28 days
Method of assessment of guideline condition	Adequate method of assessment/diagnosis: Fulfilling the American College of Rheumatology preliminary criteria for the classification of the acute arthritis of primary gout
Stratum	Mixed population (people with chronic kidney disease and people without chronic kidney disease)
Subgroup analysis within study	Not applicable:
Inclusion criteria	People fulfilling the American College of Rheumatology preliminary criteria for the classification of the acute arthritis of primary gout
Exclusion criteria	Serum creatinine level >1.5mg/dL (calculated creatinine clearance <50mL/minute); pregnancy or lactation; concurrent therapy with urate-lowering agents, azathioprine, 6-mercaptopurine, or medications containing aspirin (>325mg) or other salicylates; a body mass index >50kg/m²; a history of xanthinuria, active liver disease, or hepatic dysfunction; changes in thiazide or steroid therapy (within 1 month of study) or in hormone replacement/oral contraceptive therapy (within 3 months of study); or a history of alcohol abuse or intake of at least 14 alcohol containing drinks per week
Recruitment/selection of patients	This study was conducted at 24 centres in the US
Age, gender and ethnicity	Age - Mean (SD): 54.0 (12.8). Gender (M:F): 136:17. Ethnicity: Caucasian = 133, Otherwise not stated
Further population details	1. Age: < 65 years 2. Setting: Not stated / Unclear
Extra comments	Baseline serum urate (mean [SD]): 9.7 (1.2) mg/dL
Indirectness of population	No indirectness
Interventions	(n=40) Intervention 1: Xanthine oxidase inhibitor - Febuxostat 80mg. Febuxostat 80mg/day. Duration 28 days. Concurrent medication/care: Colchicine prophylaxis, 0.6mg twice daily, was provided during the washout period and the first 2 weeks of double-blind treatment. Acute flares of gout occurring after the prophylaxis phase were treated at the investigator's discretion. Indirectness: No indirectness Further details: 1. Choice of drug (drugs within the class, based on the intervention arm only): Febuxostat 80mg

	(n=38) Intervention 2: Xanthine oxidase inhibitor - Febuxostat 120mg. Febuxostat 120mg/day. Duration 28 days. Concurrent medication/care: Colchicine prophylaxis, 0.6mg twice daily, was provided during the washout period and the first 2 weeks of double-blind treatment. Acute flares of gout occurring after the prophylaxis phase were treated at the investigator's discretion. Indirectness: No indirectness Further details: 1. Choice of drug (drugs within the class, based on the intervention arm only): Febuxostat 120mg (n=38) Intervention 3: Placebo. Duration 28 days. Concurrent medication/care: Colchicine prophylaxis, 0.6mg twice daily, was provided during the washout period and the first 2 weeks of double-blind treatment. Acute flares of gout occurring after the prophylaxis phase were treated at the investigator's discretion. Indirectness: No indirectness Further details: 1. Choice of drug (drugs within the class, based on the intervention arm only): Placebo
Funding	Principal author funded by industry (Drs Becker, Schumacher and Wortmann have received consulting fees from TAP Pharmaceutical Products)

RESULTS (NUMBERS ANALYSED) AND RISK OF BIAS FOR COMPARISON: FEBUXOSTAT 80MG versus PLACEBO

Protocol outcome 1: Adverse events – cardiovascular, renal and gastrointestinal (e.g. diarrhoea) at short-term (< 3 months)

- Actual outcome for Mixed population (people with chronic kidney disease and people without chronic kidney disease): Gastrointestinal adverse events at 28 days; Group 1: 13/40, Group 2: 13/38; Comments: Febuxostat 80mg: Abdominal pain = 3%, diarrhoea = 10%. Placebo: Abdominal pain = 5%, diarrhoea = 8%. Risk of bias: All domain High, Selection High, Blinding Low, Incomplete outcome data Low, Outcome reporting Low, Measurement Low, Crossover Low, Subgroups Low, Other 1 Low; Indirectness of outcome: No indirectness; Baseline details: Reported age, gender, ethnicity, uric acid production, tophus present, comorbidities and baseline serum urate in the intention to treat population; Group 1 Number missing: 3, Reason: 2 adverse events, 1 noncompliance; Group 2 Number missing: 2, Reason: 1 adverse events, 1 gout flare
- Actual outcome for Mixed population (people with chronic kidney disease and people without chronic kidney disease): Gastrointestinal adverse events (abdominal pain) at 28 days; Group 1: 1/40, Group 2: 2/38; Comments: Febuxostat 80mg: Abdominal pain = 3%, diarrhoea = 10%. Placebo: Abdominal pain = 5%, diarrhoea = 8%. Risk of bias: All domain High, Selection High, Blinding Low, Incomplete outcome data Low, Outcome reporting Low, Measurement Low, Crossover Low, Subgroups Low, Other 1 Low; Indirectness of outcome: No indirectness; Baseline details: Reported age, gender, ethnicity, uric acid production, tophus present, comorbidities and baseline serum urate in the intention to treat population; Group 1 Number missing: 3, Reason: 2 adverse events, 1 noncompliance; Group 2 Number missing: 2, Reason: 1 adverse events, 1 gout flare
- Actual outcome for Mixed population (people with chronic kidney disease and people without chronic kidney disease): Gastrointestinal adverse events (diarrhoea) at 28 days; Group 1: 4/40, Group 2: 3/38; Comments: Febuxostat 80mg: Abdominal pain = 3%, diarrhoea = 10%. Placebo: Abdominal pain = 5%, diarrhoea = 8%. Risk of bias: All domain High, Selection High, Blinding Low, Incomplete outcome data Low, Outcome reporting Low, Measurement Low, Crossover Low, Subgroups Low, Other 1 Low; Indirectness of outcome: No indirectness; Baseline details: Reported age, gender, ethnicity, uric acid production, tophus present, comorbidities and baseline serum urate in the intention to treat population; Group 1 Number missing: 3, Reason: 2 adverse events, 1 noncompliance; Group 2 Number missing: 2, Reason: 1 adverse events, 1 gout flare

Protocol outcome 2: Frequency of flares at short-term (< 3 months)

- Actual outcome for Mixed population (people with chronic kidney disease and people without chronic kidney disease): Frequency of flares at 28 days; Group 1: 17/40, Group 2: 14/38; Comments: Reports percentages of the population who had events. Taken from 'Entire study period' group. Reported febuxostat 80mg: 43% (of 40) = 17. Reported placebo: 37% (of 38) = 14.

Risk of bias: All domain - High, Selection - High, Blinding - Low, Incomplete outcome data - Low, Outcome reporting - Low, Measurement - Low, Crossover - Low, Subgroups - Low, Other 1 - Low; Indirectness of outcome: No indirectness; Baseline details: Reported age, gender, ethnicity, uric acid production, tophus present, comorbidities and baseline serum urate in the intention to treat population; Group 1 Number missing: 3, Reason: 2 adverse events, 1 noncompliance; Group 2 Number missing: 2, Reason: 1 adverse events, 1 gout flare

Protocol outcome 3: Serum urate levels at medium-term (3 to 12 months)

- Actual outcome for Mixed population (people with chronic kidney disease and people without chronic kidney disease): number of people achieving sUA <6mg/dL at 28 days; Group 1: 28/37, Group 2: 0/35

Risk of bias: All domain - High, Selection - High, Blinding - Low, Incomplete outcome data - Low, Outcome reporting - Low, Measurement - Low, Crossover - Low, Subgroups - Low, Other 1 - Low; Indirectness of outcome: No indirectness; Baseline details: Reported age, gender, ethnicity, uric acid production, tophus present, comorbidities and baseline serum urate in the intention to treat population; Group 1 Number missing: 3, Reason: 2 adverse events, 1 noncompliance; Group 2 Number missing: 2, Reason: 1 adverse events, 1 gout flare

- Actual outcome for Mixed population (people with chronic kidney disease and people without chronic kidney disease): number of people achieving sUA <4mg/dL at 28 days; Group 1: 7/37, Group 2: 0/35

Risk of bias: All domain - High, Selection - High, Blinding - Low, Incomplete outcome data - Low, Outcome reporting - Low, Measurement - Low, Crossover - Low, Subgroups - Low, Other 1 - Low; Indirectness of outcome: No indirectness; Baseline details: Reported age, gender, ethnicity, uric acid production, tophus present, comorbidities and baseline serum urate in the intention to treat population; Group 1 Number missing: 3, Reason: 2 adverse events, 1 noncompliance; Group 2 Number missing: 2, Reason: 1 adverse events, 1 gout flare

- Actual outcome for Mixed population (people with chronic kidney disease and people without chronic kidney disease): number of people achieving sUA <5mg/dL at 28 days; Group 1: 18/37, Group 2: 0/35

Risk of bias: All domain - High, Selection - High, Blinding - Low, Incomplete outcome data - Low, Outcome reporting - Low, Measurement - Low, Crossover - Low, Subgroups - Low, Other 1 - Low; Indirectness of outcome: No indirectness; Baseline details: Reported age, gender, ethnicity, uric acid production, tophus present, comorbidities and baseline serum urate in the intention to treat population; Group 1 Number missing: 3, Reason: 2 adverse events, 1 noncompliance; Group 2 Number missing: 2, Reason: 1 adverse events, 1 gout flare

RESULTS (NUMBERS ANALYSED) AND RISK OF BIAS FOR COMPARISON: FEBUXOSTAT 120MG versus FEBUXOSTAT 80MG

Protocol outcome 1: Adverse events – cardiovascular, renal and gastrointestinal (e.g. diarrhoea) at short-term (< 3 months)

- Actual outcome for Mixed population (people with chronic kidney disease and people without chronic kidney disease): Gastrointestinal adverse events at 28 days; Group 1: 11/38, Group 2: 13/40; Comments: Febuxostat 120mg: Abdominal pain = 3, diarrhoea = 10. Total = 13.

Combined from individual events so unsure about denominator, be careful during analysis.

Risk of bias: All domain - High, Selection - High, Blinding - Low, Incomplete outcome data - Low, Outcome reporting - Low, Measurement - Low, Crossover - Low, Subgroups - Low, Other 1 - Low; Indirectness of outcome: No indirectness; Baseline details: Reported age, gender, ethnicity, uric acid production, tophus present, comorbidities and baseline serum urate in the intention to treat population; Group 1 Number missing: 2, Reason: 2 adverse events; Group 2 Number missing: 3, Reason: 2 adverse events, 1 noncompliance

Protocol outcome 2: Frequency of flares at short-term (< 3 months)

- Actual outcome for Mixed population (people with chronic kidney disease and people without chronic kidney disease): Frequency of flares at 28 days; Group 1: 21/38, Group 2: 17/40; Comments: Reports percentages of the population who had events. Taken from 'Entire study period' group. Reported febuxostat 120mg: 55% (of 38) = 21. Reported febuxostat 80mg: 43% (of 40) = 17.

Risk of bias: All domain - High, Selection - High, Blinding - Low, Incomplete outcome data - Low, Outcome reporting - Low, Measurement - Low, Crossover - Low, Subgroups - Low, Other 1 - Low; Indirectness of outcome: No indirectness; Baseline details: Reported age, gender, ethnicity, uric acid production, tophus present, comorbidities and baseline serum urate in the intention to treat population; Group 1 Number missing: 2, Reason: 2 adverse events; Group 2 Number missing: 3, Reason: 2 adverse events, 1 noncompliance

Protocol outcome 3: Serum urate levels at medium-term (3 to 12 months)

- Actual outcome for Mixed population (people with chronic kidney disease and people without chronic kidney disease): number of people achieving sUA <6mg/dL at 28 days; Group 1: 32/34, Group 2: 28/37

Risk of bias: All domain - High, Selection - High, Blinding - Low, Incomplete outcome data - Low, Outcome reporting - Low, Measurement - Low, Crossover - Low, Subgroups - Low, Other 1 - Low; Indirectness of outcome: No indirectness; Baseline details: Reported age, gender, ethnicity, uric acid production, tophus present, comorbidities and baseline serum urate in the intention to treat population; Group 1 Number missing: 2, Reason: 2 adverse events; Group 2 Number missing: 3, Reason: 2 adverse events, 1 noncompliance

- Actual outcome for Mixed population (people with chronic kidney disease and people without chronic kidney disease): number of people achieving sUA <4mg/dL at 28 days; Group 1: 19/34, Group 2: 7/37

Risk of bias: All domain - High, Selection - High, Blinding - Low, Incomplete outcome data - Low, Outcome reporting - Low, Measurement - Low, Crossover - Low, Subgroups - Low, Other 1 - Low; Indirectness of outcome: No indirectness; Baseline details: Reported age, gender, ethnicity, uric acid production, tophus present, comorbidities and baseline serum urate in the intention to treat population; Group 1 Number missing: 2, Reason: 2 adverse events; Group 2 Number missing: 3, Reason: 2 adverse events, 1 noncompliance

- Actual outcome for Mixed population (people with chronic kidney disease and people without chronic kidney disease): number of people achieving sUA <5mg/dL at 28 days; Group 1: 30/34, Group 2: 18/37

Risk of bias: All domain - High, Selection - High, Blinding - Low, Incomplete outcome data - Low, Outcome reporting - Low, Measurement - Low, Crossover - Low, Subgroups - Low, Other 1 - Low; Indirectness of outcome: No indirectness; Baseline details: Reported age, gender, ethnicity, uric acid production, to phus present, comorbidities and baseline serum urate in the intention to treat population; Group 1 Number missing: 2, Reason: 2 adverse events; Group 2 Number missing: 3, Reason: 2 adverse events, 1 noncompliance

RESULTS (NUMBERS ANALYSED) AND RISK OF BIAS FOR COMPARISON: FEBUXOSTAT 120MG versus PLACEBO

Protocol outcome 1: Adverse events – cardiovascular, renal and gastrointestinal (e.g. diarrhoea) at short-term (< 3 months)

- Actual outcome for Mixed population (people with chronic kidney disease and people without chronic kidney disease): Gastrointestinal adverse events at 28 days; Group 1: 11/38, Group 2: 13/38; Comments: Febuxostat 120mg: Abdominal pain = 3, diarrhoea = 8. Total = 11. Placebo: Abdominal pain = 5, diarrhoea = 8. Total = 13. Combined from individual events so unsure about denominator, be careful during analysis.

Risk of bias: All domain - High, Selection - High, Blinding - Low, Incomplete outcome data - Low, Outcome reporting - Low, Measurement - Low, Crossover - Low, Subgroups - Low, Other 1 - Low; Indirectness of outcome: No indirectness; Baseline details: Reported age, gender, ethnicity, uric acid production, tophus present, comorbidities and baseline serum urate in the intention to treat population; Group 1 Number missing: 2, Reason: 2 adverse events; Group 2 Number missing: 2, Reason: 1 adverse events, 1 gout flare

Protocol outcome 2: Frequency of flares at short-term (< 3 months)

- Actual outcome for Mixed population (people with chronic kidney disease and people without chronic kidney disease): Frequency of flares at 28 days; Group 1: 21/38, Group 2: 14/38; Comments: Reports percentages of the population who had events. Taken from 'Entire study period' group. Reported febuxostat 120mg: 55% (of 38) = 21. Reported placebo: 37% (of 38) = 14.

Risk of bias: All domain - High, Selection - High, Blinding - Low, Incomplete outcome data - Low, Outcome reporting - Low, Measurement - Low, Crossover - Low, Subgroups - Low, Other 1 - Low; Indirectness of outcome: No indirectness; Baseline details: Reported age, gender, ethnicity, uric acid production, tophus present, comorbidities and baseline serum urate in the intention to treat population; Group 1 Number missing: 2, Reason: 2 adverse events; Group 2 Number missing: 2, Reason: 1 adverse events, 1 gout flare

Protocol outcome 3: Serum urate levels at medium-term (3 to 12 months)

- Actual outcome for Mixed population (people with chronic kidney disease and people without chronic kidney disease): number of people achieving sUA <6mg/dL at 28 days; Group 1: 32/34, Group 2: 0/35

Risk of bias: All domain - High, Selection - High, Blinding - Low, Incomplete outcome data - Low, Outcome reporting - Low, Measurement - Low, Crossover - Low, Subgroups - Low, Other 1 - Low; Indirectness of outcome: No indirectness; Baseline details: Reported age, gender, ethnicity, uric acid production, tophus present, comorbidities and baseline serum urate in the intention to treat population; Group 1 Number missing: 2, Reason: 2 adverse events; Group 2 Number missing: 2, Reason: 1 adverse events, 1 gout flare

- Actual outcome for Mixed population (people with chronic kidney disease and people without chronic kidney disease): number of people achieving sUA <4mg/dL at 28 days; Group 1: 19/34, Group 2: 0/35

Risk of bias: All domain - High, Selection - High, Blinding - Low, Incomplete outcome data - Low, Outcome reporting - Low, Measurement - Low, Crossover - Low, Subgroups - Low, Other 1 - Low; Indirectness of outcome: No indirectness; Baseline details: Reported age, gender, ethnicity, uric acid production, tophus present, comorbidities and baseline serum urate in the intention to treat population; Group 1 Number missing: 2, Reason: 2 adverse events; Group 2 Number missing: 2, Reason: 1 adverse events, 1 gout flare

- Actual outcome for Mixed population (people with chronic kidney disease and people without chronic kidney disease): number of people achieving sUA <5mg/dL at 28 days; Group 1: 30/34, Group 2: 0/35

Risk of bias: All domain - High, Selection - High, Blinding - Low, Incomplete outcome data - Low, Outcome reporting - Low, Measurement - Low, Crossover - Low, Subgroups - Low, Other 1 - Low; Indirectness of outcome: No indirectness; Baseline details: Reported age, gender, ethnicity, uric acid production, tophus present, comorbidities and baseline serum urate in the intention to treat population; Group 1 Number missing: 2, Reason: 2 adverse events; Group 2 Number missing: 2, Reason: 1 adverse events, 1 gout flare

Protocol outcomes not reported by the study

Health-related quality of life at short-term (< 3 months); Health-related quality of life at medium-term (3 to 12 months); Health-related quality of life at long-term (>12 months); Pain at short-term (< 3 months); Pain at medium-term (3 to 12 months); Pain at long-term (>12 months); Joint swelling/joint inflammation at short-term (< 3 months); Joint swelling/joint inflammation at medium-term (3 to 12 months); Joint swelling/joint inflammation at long-term (> 12 months); Joint tenderness at short-term (< 3 months); Joint tenderness at medium-term (3 to 12 months); Joint tenderness at long-term (> 12 months); Patient global assessment of treatment success (response to treatment) at short-term (< 3 months); Patient global assessment of treatment success (response to treatment) at medium-term (3 to 12 months); Patient global assessment of treatment success (response to treatment) at long-term (> 12 months); Adverse events – cardiovascular, renal and gastrointestinal (e.g. diarrhoea) at medium-term (3 to 12 months); Adverse events – cardiovascular, renal and gastrointestinal (e.g. diarrhoea) at long-term (> 12 months); Admissions (hospital & A&E) at short-term (< 3 months); Admissions (hospital & A&E) at medium-term 3 to 12 months); Admissions (hospital & A&E) at long-term (> 12 months); Discontinuation of ULT at short-term (< 3 months); Discontinuation of ULT at medium-term (3 to 12 months); Discontinuation of ULT at long-term (> 12 months); Frequency of flares at medium-term (3 to 12 months); Frequency of flares at long-term (> 12 months); Serum urate levels at short-term (< 3 months); Serum urate levels at long-term (> 12 months); Adverse events and complications of gout (radiographic joint damage, renal stones, tophi) at short-term (< 3 months); Adverse events and complications of gout (radiographic joint damage, renal stones, tophi) at medium-term (3 to 12 months); Adverse events and complications of gout (radiographic joint damage, renal stones, tophi) at long-term (> 12 months)

Study	CONFIRMS trial: Becker 2010 ⁹
Study type	RCT (Patient randomised; Parallel)
Number of studies (number of participants)	1 (n=2269)
Countries and setting	Conducted in USA; Setting: Outpatient follow up
Line of therapy	Mixed line
Duration of study	Intervention + follow up: 6 months
Method of assessment of guideline condition	Adequate method of assessment/diagnosis: Diagnosis of gout fulfilling the American Rheumatology Association preliminary criteria and serum urate of at least 8.0mg/dL

Stratum	Mixed population (people with chronic kidney disease and people without chronic kidney disease)
Subgroup analysis within study	Not applicable
Inclusion criteria	Subjects aged 18 to 85 years with a diagnosis of gout fulfilling American Rheumatology Association preliminary criteria and $sUA \ge 8.0 \text{ mg/dL}$.
Exclusion criteria	Secondary hyperuricemia (for example, due to myeloproliferative disorder); xanthinuria; severe renal impairment (eCLcr <30 ml/minutes; alanine aminotransferase and aspartate aminotransferase values >1.5 times the upper limit of normal; consumption of more than 14 alcoholic drinks per week or a history of alcoholism or drug abuse within five years; or a medical condition that, in the investigator's opinion, would interfere with treatment, safety, or adherence to the protocol.
Recruitment/selection of patients	People were enrolled at 324 sites in the United States
Age, gender and ethnicity	Age - Mean (SD): 52.8 (11.7). Gender (M:F): Gender (M:F): 2141:128. Ethnicity: American Indian or Alaska Native = 22, Asian = 88, Black or African American = 228, Native Hawaiian or Other Pacific Islander = 32, White = 1863, Other = 34, Missing = 2
Further population details	1. Age: < 65 years 2. Setting: Secondary care
Extra comments	Serum urate level (mean [SD]): 9.6 (1.2)
Indirectness of population	No indirectness
Interventions	(n=756) Intervention 1: Xanthine oxidase inhibitor - Febuxostat 80mg. Febuxostat 80mg. Duration 6 months. Concurrent medication/care: During a 30-day washout period for subjects receiving prior urate lowering therapy and throughout the subsequent six month treatment period for all subjects, prophylaxis for gout flares was given either as colchicine 0.6mg daily or naproxen 250mg twice daily. All subjects receiving naproxen prophylaxis also received lansoprazole 15mg daily. People with eCLcr <50mL/min were not to receive naproxen. Indirectness: No indirectness Further details: 1. Choice of drug (drugs within the class, based on the intervention arm only): Febuxostat 80mg (n=756) Intervention 2: Xanthine oxidase inhibitor – Allopurinol mixed dose allopurinol 200-300 mg. Allopurinol 200mg-300mg
	(610 received 300mg, while 145 received 200mg). Duration 6 months. Concurrent medication/care: During a 30-day washout period for subjects receiving prior urate lowering therapy and throughout the subsequent six-month treatment period for all subjects, prophylaxis for gout flares was given either as colchicine 0.6mg daily or naproxen 250mg twice daily. All subjects receiving naproxen prophylaxis also received lansoprazole 15mg daily. People with eCLcr <50mL/min were not to receive naproxen. Indirectness: Serious indirectness; Indirectness comment: <20% of participants received allopurinol 200mg Further details: 1. Choice of drug (drugs within the class, based on the intervention arm only): Allopurinol 200-300 mg

Funding	Study funded by industry (This trial was completely funded by TAP Pharmaceutical Products, Inc., which is now a part of Takeda Global Research & Development Center, Inc., Deerfield, IL, USA. It is registered as NCT00430248 on clinicaltrials.gov.
	Assistance in manuscript preparation was provided by Meryl Gersh, PhD, of AlphabioCom, LLC., in Radnor, PA, USA, and was funded by Takeda Global Research & Development Center, Inc.)

RESULTS (NUMBERS ANALYSED) AND RISK OF BIAS FOR COMPARISON: FEBUXOSTAT 80MG versus ALLOPURINOL FOR MODERATE GOUT 300-600MG

Protocol outcome 1: Adverse events – cardiovascular, renal and gastrointestinal (e.g. diarrhoea) at medium-term (3 to 12 months)

- Actual outcome for Mixed population (people with chronic kidney disease and people without chronic kidney disease): Gastrointestinal adverse events (diarrhoea) at 6 months; Group 1: 47/756, Group 2: 57/756

Risk of bias: All domain - High, Selection - Low, Blinding - Low, Incomplete outcome data - High, Outcome reporting - Low, Measurement - Low, Crossover - Low, Subgroups - Low, Other 1 - Low; Indirectness of outcome: No indirectness; Baseline details: Reported gender, race, ethnicity, age, BMI, alcohol use, serum urate, years with gout, completed previous febuxostat study, renal function and medical history; Group 1 Number missing: 158, Reason: 61 adverse events, 2 protocol violation, 24 personal reasons, 33 loss to follow up, 1 therapeutic failure, 20 withdrew consent, 2 did not meet inclusion/exclusion criteria, 7 gout flare, 8 other; Group 2 Number missing: 135, Reason: 64 adverse events, 4 protocol violation, 9 personal reasons, 28 loss to follow up, 1 therapeutic failure, 16 withdrew consent, 0 did not meet inclusion/exclusion criteria, 2 gout flare, 11 other

- Actual outcome for Mixed population (people with chronic kidney disease and people without chronic kidney disease): Cardiovascular adverse events at 6 months; Group 1: 7/756, Group 2: 5/756; Comments: Have combined non-fatal MI (1, 1), coronary revascularisation (1, 0), TIA (1, 0), venous and peripheral arterial vascular thrombotic event (0, 2), congestive heart failure (1, 0), and arrhythmia (1, 4). Not including non-fatal stroke (0, 2) or CV death (2, 0).

Risk of bias: All domain - High, Selection - Low, Blinding - Low, Incomplete outcome data - High, Outcome reporting - Low, Measurement - Low, Crossover - Low, Subgroups - Low, Other 1 - Low; Indirectness of outcome: No indirectness; Baseline details: Reported gender, race, ethnicity, age, BMI, alcohol use, serum urate, years with gout, completed previous febuxostat study, renal function and medical history; Group 1 Number missing: 158, Reason: 61 adverse events, 2 protocol violation, 24 personal reasons, 33 loss to follow up, 1 therapeutic failure, 20 withdrew consent, 2 did not meet inclusion/exclusion criteria, 7 gout flare, 8 other; Group 2 Number missing: 135, Reason: 64 adverse events, 4 protocol violation, 9 personal reasons, 28 loss to follow up, 1 therapeutic failure, 16 withdrew consent, 0 did not meet inclusion/exclusion criteria, 2 gout flare, 11 other

Protocol outcome 2: Serum urate levels at medium (3 to 12 months)

- Actual outcome for Mixed population (people with chronic kidney disease and people without chronic kidney disease): Number of people achieving sUA <6mg/dL at 6 months; Group 1: 507/756, Group 2: 318/756

Risk of bias: All domain - High, Selection - Low, Blinding - Low, Incomplete outcome data - High, Outcome reporting - Low, Measurement - Low, Crossover - Low, Subgroups - Low, Other 1 - Low; Indirectness of outcome: No indirectness; Baseline details: Reported gender, race, ethnicity, age, BMI, alcohol use, serum urate, years with gout, completed previous febuxostat study, renal function and medical history; Group 1 Number missing: 158, Reason: 61 adverse events, 2 protocol violation, 24 personal reasons, 33 loss to follow up, 1 therapeutic failure, 20 withdrew consent, 2 did not meet inclusion/exclusion criteria, 7 gout flare, 8 other; Group 2 Number missing: 135, Reason: 64 adverse events, 4 protocol violation, 9 personal reasons, 28 loss to follow up, 1 therapeutic failure, 16 withdrew consent, 0 did not meet inclusion/exclusion

criteria, 2 gout flare, 11 other	
Protocol outcomes not reported by the study	Health-related quality of life at short (< 3 months); Health-related quality of life at medium (3 to 12 months); Health-related quality of life at long (>12 months); Pain at short (< 3 months); Pain at medium (3 to 12 months); Pain at long (>12 months); Joint swelling/joint inflammation at short (< 3 months); Joint swelling/joint inflammation at long (> 12 months); Joint tenderness at short (< 3 months); Joint tenderness at medium (3 to 12 months); Joint tenderness at long (> 12 months); Patient global assessment of treatment success (response to treatment) at short (< 3 months); Patient global assessment of treatment success (response to treatment) at medium (3 to 12 months); Patient global assessment of treatment success (response to treatment) at long (> 12 months); Adverse events — cardiovascular, renal and gastrointestinal (e.g. diarrhoea) at short (< 3 months); Adverse events — cardiovascular, renal and gastrointestinal (e.g. diarrhoea) at long (> 12 months); Admissions (hospital & A&E) at short (< 3 months); Admissions (hospital & A&E) at long (> 12 months); Discontinuation of ULT at short (< 3 months); Discontinuation of ULT at medium (3 to 12 months); Discontinuation of ULT at long (> 12 months); Frequency of flares at short (< 3 months); Frequency of flares at short (< 3 months); Frequency of flares at long (> 12 months); Adverse events and complications of gout (radiographic joint damage, renal stones, tophi) at short (< 3 months); Adverse events and complications of gout (radiographic joint damage, renal stones, tophi) at long (> 12 months); Adverse events and complications of gout (radiographic joint damage, renal stones, tophi) at long (> 12 months);

Study	FACT trial: Becker 2005B ¹⁰
Study type	RCT (Patient randomised; Parallel)
Number of studies (number of participants)	1 (n=762)
Countries and setting	Conducted in Canada, USA; Setting: Outpatient follow up
Line of therapy	Mixed line
Duration of study	Intervention + follow up: 12 months
Method of assessment of guideline condition	Adequate method of assessment/diagnosis: People meeting the American College of Rheumatology for acute arthritis of gout
Stratum	Mixed population (people with chronic kidney disease and people without chronic kidney disease)
Subgroup analysis within study	Not applicable

Inclusion criteria	Adults with gout and a serum urate concentration of at least 8.0mg/dL (480 micromol/L).
Exclusion criteria	A serum creatinine concentration of more than 1.5mg/dL (133 micromol/L) or an estimated creatinine clearance rate of less than 50mL/min/1.73m²; pregnancy or lactation; use of urate-lowering agents, azathioprine, 6-mercaptopurine, thiazide diuretics, or medications containing aspirin (more than 325mg daily) or other salicylates); a body mass index of more than 50; a history of xanthinuria, active liver disease or hepatic dysfunction; use of prednisone at more than 10mg per day; a change in hormone replacement therapy or oral-contraceptive therapy within the previous 3 months; a history of alcohol abuse or an alcohol intake of more than 14 drinks per week
Recruitment/selection of patients	This study was conducted at 112 centres in the United States and Canada
Age, gender and ethnicity	Age - Mean (SD): 51.8 (12.1). Gender (M:F): 729:31. Ethnicity: White = 587, Black = 62, Hispanic = 58, Asian = 25, Other = 28
Further population details	1. Age: < 65 years 2. Setting: Secondary care
Extra comments	Baseline serum urate (mean [SD]): 9.84 (1.25) mg/dL
Indirectness of population	No indirectness
Interventions	(n=257) Intervention 1: Xanthine oxidase inhibitor - Febuxostat 80mg. Febuxostat 80mg/day. Duration 12 months. Concurrent medication/care: Prophylaxis (250mg of naproxen twice daily or 0.6mg of colchicine once daily) was administered to all patients during the washout period and the first eight weeks of double-blind treatment. Subsequent flares of gout were treated at the investigators' discretion. Indirectness: No indirectness Further details: 1. Choice of drug (drugs within the class, based on the intervention arm only): Febuxostat 80mg (n=251) Intervention 2: Xanthine oxidase inhibitor - Febuxostat 120mg. Febuxostat 120mg/day. Duration 12 months. Concurrent medication/care: Prophylaxis (250mg of naproxen twice daily or 0.6mg of colchicine once daily) was administered to all patients during the washout period and the first eight weeks of double-blind treatment. Subsequent flares of gout were treated at the investigators' discretion. Indirectness: No indirectness Further details: 1. Choice of drug (drugs within the class, based on the intervention arm only): Febuxostat 120mg (n=254) Intervention 3: Xanthine oxidase inhibitor - Allopurinol for moderate gout 300-600mg. Allopurinol 300mg/day. Duration 12 months. Concurrent medication/care: Prophylaxis (250mg of naproxen twice daily or 0.6mg of colchicine once daily) was administered to all patients during the washout period and the first eight weeks of double-blind treatment. Subsequent flares of gout were treated at the investigators' discretion. Indirectness: No indirectness Further details: 1. Choice of drug (drugs within the class, based on the intervention arm only): Allopurinol 300mg
Funding	Study funded by industry (The study was designed by the academic investigators and the corporate sponsor (TAP Pharmaceutical Products).)

RESULTS (NUMBERS ANALYSED) AND RISK OF BIAS FOR COMPARISON: FEBUXOSTAT 80MG versus ALLOPURINOL FOR MODERATE GOUT 300-600MG

Protocol outcome 1: Adverse events – cardiovascular, renal and gastrointestinal (e.g. diarrhoea) at medium (3 to 12 months)

- Actual outcome for Mixed population (people with chronic kidney disease and people without chronic kidney disease): Gastrointestinal adverse events (diarrhoea) at 12 months; Group 1: 8/257, Group 2: 8/254; Comments: Values are combined so the denominator is unclear, be careful while analysing this data.
- Risk of bias: All domain Very high, Selection High, Blinding Low, Incomplete outcome data High, Outcome reporting Low, Measurement Low, Crossover Low, Subgroups Low, Other 1 Low; Indirectness of outcome: No indirectness; Baseline details: Reported age, sex, race, baseline serum urate, years with gout, history or presence of tophi, previous urate-lowering therapy and coexisting conditions; Group 1 Number missing: 89, Reason: 1 withdrew without receiving drug. 25 lost to follow up. 16 adverse events. 10 gout flare. 19 personal reasons. 7 protocol violation. 11 other reasons.; Group 2 Number missing: 67, Reason: 1 withdrew without receiving study drug. 21 lost to follow up, 8 adverse event, 9 gout flare, 13 personal reasons, 1 protocol violation, 14 other reasons
- Actual outcome for Mixed population (people with chronic kidney disease and people without chronic kidney disease): Gastrointestinal adverse events (Gastrointestinal atonic and hypomotility disorders) at 12 months; Group 1: 5/257, Group 2: 4/254; Comments: Values are combined so the denominator is unclear, be careful while analysing this data.
- Risk of bias: All domain Very high, Selection High, Blinding Low, Incomplete outcome data High, Outcome reporting Low, Measurement Low, Crossover Low, Subgroups Low, Other 1 Low; Indirectness of outcome: No indirectness; Baseline details: Reported age, sex, race, baseline serum urate, years with gout, history or presence of tophi, previous urate-lowering therapy and coexisting conditions; Group 1 Number missing: 89, Reason: 1 withdrew without receiving drug. 25 lost to follow up. 16 adverse events. 10 gout flare. 19 personal reasons. 7 protocol violation. 11 other reasons.; Group 2 Number missing: 67, Reason: 1 withdrew without receiving study drug. 21 lost to follow up, 8 adverse event, 9 gout flare, 13 personal reasons, 1 protocol violation, 14 other reasons
- Actual outcome for Mixed population (people with chronic kidney disease and people without chronic kidney disease): Gastrointestinal adverse events (nausea and vomiting symptoms) at 12 months; Group 1: 5/257, Group 2: 3/254; Comments: Values are combined so the denominator is unclear, be careful while analysing this data. Risk of bias: All domain Very high, Selection High, Blinding Low, Incomplete outcome data High, Outcome reporting Low, Measurement Low, Crossover Low, Subgroups Low, Other 1 Low; Indirectness of outcome: No indirectness; Baseline details: Reported age, sex, race, baseline serum urate, years with gout, history or presence of tophi, previous urate-lowering therapy and coexisting conditions; Group 1 Number missing: 89, Reason: 1 withdrew without receiving drug. 25 lost to follow up. 16 adverse events. 10 gout flare. 19 personal reasons. 7 protocol violation. 11 other reasons.; Group 2 Number missing: 67, Reason: 1 withdrew without receiving study drug. 21 lost to follow up, 8 adverse event, 9 gout flare, 13 personal reasons, 1 protocol violation, 14 other reasons
- Actual outcome for Mixed population (people with chronic kidney disease and people without chronic kidney disease): Gastrointestinal adverse events (Gastrointestinal signs and symptoms) at 12 months; Group 1: 5/257, Group 2: 1/254; Comments: Values are combined so the denominator is unclear, be careful while analysing this data. Risk of bias: All domain Very high, Selection High, Blinding Low, Incomplete outcome data High, Outcome reporting Low, Measurement Low, Crossover Low, Subgroups Low, Other 1 Low; Indirectness of outcome: No indirectness; Baseline details: Reported age, sex, race, baseline serum urate, years with gout, history or presence of tophi, previous urate-lowering therapy and coexisting conditions; Group 1 Number missing: 89, Reason: 1 withdrew without receiving drug. 25 lost to follow up. 16 adverse events. 10 gout flare. 19 personal reasons. 7 protocol violation. 11 other reasons.; Group 2 Number missing: 67, Reason: 1 withdrew without receiving study drug. 21 lost to follow up, 8 adverse event, 9 gout flare, 13 personal reasons, 1 protocol violation, 14 other reasons

- Actual outcome for Mixed population (people with chronic kidney disease and people without chronic kidney disease): number of people achieving sUA <6mg/dL at 12 months; Group 1: 185/253, Group 2: 88/242

Risk of bias: All domain - Very high, Selection - High, Blinding - Low, Incomplete outcome data - High, Outcome reporting - Low, Measurement - Low, Crossover - Low, Subgroups - Low, Other 1 - Low; Indirectness of outcome: No indirectness; Baseline details: Reported age, sex, race, baseline serum urate, years with gout, history or presence of tophi, previous urate-lowering therapy and coexisting conditions; Group 1 Number missing: 89, Reason: 1 withdrew without receiving drug. 25 lost to follow up. 16 adverse events. 10 gout flare. 19 personal reasons. 7 protocol violation. 11 other reasons.; Group 2 Number missing: 67, Reason: 1 withdrew without receiving study drug. 21 lost to follow up, 8 adverse event, 9 gout flare, 13 personal reasons, 1 protocol violation, 14 other reasons

Protocol outcome 2: Frequency of flares at medium (3 to 12 months)

- Actual outcome for Mixed population (people with chronic kidney disease and people without chronic kidney disease): Frequency of flares at 8 weeks; Group 1: 55/255, Group 2: 52/251; Comments: Day 1- week 8. I haven't extracted the other timepoints as they don't start from baseline

Risk of bias: All domain - Very high, Selection - High, Blinding - Low, Incomplete outcome data - High, Outcome reporting - Low, Measurement - Low, Crossover - Low, Subgroups - Low, Other 1 - Low; Indirectness of outcome: No indirectness; Baseline details: Reported age, sex, race, baseline serum urate, years with gout, history or presence of tophi, previous urate-lowering therapy and coexisting conditions; Group 1 Number missing: 89, Reason: 1 withdrew without receiving drug. 25 lost to follow up. 16 adverse events. 10 gout flare. 19 personal reasons. 7 protocol violation. 11 other reasons.; Group 2 Number missing: 67, Reason: 1 withdrew without receiving study drug. 21 lost to follow up, 8 adverse event, 9 gout flare, 13 personal reasons, 1 protocol violation, 14 other reasons

Protocol outcome 3: Serum urate levels at medium (3 to 12 months)

- Actual outcome for Mixed population (people with chronic kidney disease and people without chronic kidney disease): Serum urate level at 12 months; Group 1: mean - 44.73 % (SD 19.1); n=256, Group 2: mean -32.99 % (SD 15.33); n=253; Comments: Baseline febuxostat 80mg: 9.80 (1.24). Baseline allopurinol: 9.90 (1.23). Risk of bias: All domain - Very high, Selection - High, Blinding - Low, Incomplete outcome data - High, Outcome reporting - Low, Measurement - Low, Crossover - Low, Subgroups - Low, Other 1 - Low; Indirectness of outcome: No indirectness; Baseline details: Reported age, sex, race, baseline serum urate, years with gout, history or presence of tophi, previous urate-lowering therapy and coexisting conditions; Group 1 Number missing: 89, Reason: 1 withdrew without receiving drug. 25 lost to follow up. 16 adverse events. 10 gout flare. 19 personal reasons. 7 protocol violation. 11 other reasons.; Group 2 Number missing: 67, Reason: 1 withdrew without receiving study drug. 21 lost to follow up, 8 adverse event, 9 gout flare, 13 personal reasons, 1 protocol violation, 14 other reasons

Protocol outcome 4: Adverse events and complications of gout (radiographic joint damage, renal stones, tophi) at medium (3 to 12 months)

- Actual outcome for Mixed population (people with chronic kidney disease and people without chronic kidney disease): Tophus change at 12 months; Group 1: 33/257, Group 2: 35/254

Risk of bias: All domain - Very high, Selection - High, Blinding - Low, Incomplete outcome data - High, Outcome reporting - Low, Measurement - Low, Crossover - Low, Subgroups - Low, Other 1 - Low; Indirectness of outcome: No indirectness; Baseline details: Reported age, sex, race, baseline serum urate, years with gout, history or presence of tophi, previous urate-lowering therapy and coexisting conditions; Group 1 Number missing: 89, Reason: 1 withdrew without receiving drug. 25 lost to follow up. 16 adverse events. 10 gout flare. 19 personal reasons. 7 protocol violation. 11 other reasons.; Group 2 Number missing: 67, Reason: 1 withdrew without receiving study drug. 21 lost to follow up, 8 adverse event, 9 gout flare, 13 personal reasons, 1 protocol violation, 14 other reasons

RESULTS (NUMBERS ANALYSED) AND RISK OF BIAS FOR COMPARISON: FEBUXOSTAT 120MG versus FEBUXOSTAT 80MG

Protocol outcome 1: Adverse events – cardiovascular, renal and gastrointestinal (e.g. diarrhoea) at medium (3 to 12 months)

- Actual outcome for Mixed population (people with chronic kidney disease and people without chronic kidney disease): Gastrointestinal adverse events (diarrhoea) at 12 months; Group 1: 7/257, Group 2: 8/254; Comments: Values are combined so the denominator is unclear, be careful while analysing this data.
- Risk of bias: All domain Very high, Selection High, Blinding Low, Incomplete outcome data High, Outcome reporting Low, Measurement Low, Crossover Low, Subgroups Low, Other 1 Low; Indirectness of outcome: No indirectness; Baseline details: Reported age, sex, race, baseline serum urate, years with gout, history or presence of tophi, previous urate-lowering therapy and coexisting conditions; Group 1 Number missing: 89, Reason: 1 withdrew without receiving drug. 25 lost to follow up. 16 adverse events. 10 gout flare. 19 personal reasons. 7 protocol violation. 11 other reasons.; Group 2 Number missing: 67, Reason: 1 withdrew without receiving study drug. 21 lost to follow up, 8 adverse event, 9 gout flare, 13 personal reasons, 1 protocol violation, 14 other reasons
- Actual outcome for Mixed population (people with chronic kidney disease and people without chronic kidney disease): Gastrointestinal adverse events (Gastrointestinal atonic and hypomotility disorders) at 12 months; Group 1: 2/257, Group 2: 5/254; Comments: Values are combined so the denominator is unclear, be careful while analysing this data.
- Risk of bias: All domain Very high, Selection High, Blinding Low, Incomplete outcome data High, Outcome reporting Low, Measurement Low, Crossover Low, Subgroups Low, Other 1 Low; Indirectness of outcome: No indirectness; Baseline details: Reported age, sex, race, baseline serum urate, years with gout, history or presence of tophi, previous urate-lowering therapy and coexisting conditions; Group 1 Number missing: 89, Reason: 1 withdrew without receiving drug. 25 lost to follow up. 16 adverse events. 10 gout flare. 19 personal reasons. 7 protocol violation. 11 other reasons.; Group 2 Number missing: 67, Reason: 1 withdrew without receiving study drug. 21 lost to follow up, 8 adverse event, 9 gout flare, 13 personal reasons, 1 protocol violation, 14 other reasons
- Actual outcome for Mixed population (people with chronic kidney disease and people without chronic kidney disease): Gastrointestinal adverse events (nausea and vomiting symptoms) at 12 months; Group 1: 3/257, Group 2: 5/254; Comments: Values are combined so the denominator is unclear, be careful while analysing this data. Risk of bias: All domain Very high, Selection High, Blinding Low, Incomplete outcome data High, Outcome reporting Low, Measurement Low, Crossover Low, Subgroups Low, Other 1 Low; Indirectness of outcome: No indirectness; Baseline details: Reported age, sex, race, baseline serum urate, years with gout, history or presence of tophi, previous urate-lowering therapy and coexisting conditions; Group 1 Number missing: 89, Reason: 1 withdrew without receiving drug. 25 lost to follow up. 16 adverse events. 10 gout flare. 19 personal reasons. 7 protocol violation. 11 other reasons.; Group 2 Number missing: 67, Reason: 1 withdrew without receiving study drug. 21 lost to follow up, 8 adverse event, 9 gout flare, 13 personal reasons, 1 protocol violation, 14 other reasons
- Actual outcome for Mixed population (people with chronic kidney disease and people without chronic kidney disease): Gastrointestinal adverse events (Gastrointestinal signs and symptoms) at 12 months; Group 1: 1/257, Group 2: 5/254; Comments: Values are combined so the denominator is unclear, be careful while analysing this data. Risk of bias: All domain Very high, Selection High, Blinding Low, Incomplete outcome data High, Outcome reporting Low, Measurement Low, Crossover Low, Subgroups Low, Other 1 Low; Indirectness of outcome: No indirectness; Baseline details: Reported age, sex, race, baseline serum urate, years with gout, history or presence of tophi, previous urate-lowering therapy and coexisting conditions; Group 1 Number missing: 89, Reason: 1 withdrew without receiving drug. 25 lost to follow up. 16 adverse events. 10 gout flare. 19 personal reasons. 7 protocol violation. 11 other reasons.; Group 2 Number missing: 67, Reason: 1 withdrew without receiving study drug. 21 lost to follow up, 8 adverse event, 9 gout flare, 13 personal reasons, 1 protocol violation, 14 other reasons

- Actual outcome for Mixed population (people with chronic kidney disease and people without chronic kidney disease): number of people achieving sUA <6mg/dL at 12 months; Group 1: 193/242, Group 2: 185/249

Risk of bias: All domain - Very high, Selection - High, Blinding - Low, Incomplete outcome data - High, Outcome reporting - Low, Measurement - Low, Crossover - Low, Subgroups - Low, Other 1 - Low; Indirectness of outcome: No indirectness; Baseline details: Reported age, sex, race, baseline serum urate, years with gout, history or presence of tophi, previous urate-lowering therapy and coexisting conditions; Group 1 Number missing: 98, Reason: 18 lost to follow up, 23 adverse event, 28 gout flare, 13 personal reasons, 2 protocol violation, 14 other reasons; Group 2 Number missing: 89, Reason: 1 withdrew without receiving drug. 25 lost to follow up. 16 adverse events. 10 gout flare. 19 personal reasons. 7 protocol violation. 11 other reasons.

Protocol outcome 2: Frequency of flares at medium (3 to 12 months)

- Actual outcome for Mixed population (people with chronic kidney disease and people without chronic kidney disease): Frequency of flares at 8 weeks; Group 1: 90/250, Group 2: 55/255; Comments: Day 1- week 8. I haven't extracted the other timepoints as they don't start from baseline Risk of bias: All domain - Very high, Selection - High, Blinding - Low, Incomplete outcome data - High, Outcome reporting - Low, Measurement - Low, Crossover - Low, Subgroups - Low, Other 1 - Low; Indirectness of outcome: No indirectness; Baseline details: Reported age, sex, race, baseline serum urate, years with gout, history or presence of tophi, previous urate-lowering therapy and coexisting conditions; Group 1 Number missing: 98, Reason: 18 lost to follow up, 23 adverse event, 28 gout flare, 13 personal reasons, 2 protocol violation, 14 other reasons; Group 2 Number missing: 89, Reason: 1 withdrew without receiving drug. 25 lost to follow up. 16 adverse events. 10 gout flare. 19 personal reasons. 7 protocol violation. 11 other reasons.

Protocol outcome 3: Serum urate levels at medium (3 to 12 months)

- Actual outcome for Mixed population (people with chronic kidney disease and people without chronic kidney disease): Serum urate level at 12 months; Group 1: mean -51.52 % (SD 19.91); n=251, Group 2: mean -44.73 % (SD 19.1); n=256; Comments: Baseline febuxostat 120mg: 9.84 (1.26). Baseline febuxostat 80mg: 9.80 (1.24). Risk of bias: All domain - Very high, Selection - High, Blinding - Low, Incomplete outcome data - High, Outcome reporting - Low, Measurement - Low, Crossover - Low, Subgroups - Low, Other 1 - Low; Indirectness of outcome: No indirectness; Baseline details: Reported age, sex, race, baseline serum urate, years with gout, history or presence of tophi, previous urate-lowering therapy and coexisting conditions; Group 1 Number missing: 98, Reason: 18 lost to follow up, 23 adverse event, 28 gout flare, 13 personal reasons, 2 protocol violation, 14 other reasons; Group 2 Number missing: 89, Reason: 1 withdrew without receiving drug. 25 lost to follow up. 16 adverse events. 10 gout flare. 19 personal reasons. 7 protocol violation. 11 other reasons.

Protocol outcome 4: Adverse events and complications of gout (radiographic joint damage, renal stones, tophi) at medium (3 to 12 months)

- Actual outcome for Mixed population (people with chronic kidney disease and people without chronic kidney disease): Tophus change at 12 months; Group 1: 28/251, Group 2: 33/257

Risk of bias: All domain - Very high, Selection - High, Blinding - Low, Incomplete outcome data - High, Outcome reporting - Low, Measurement - Low, Crossover - Low, Subgroups - Low, Other 1 - Low; Indirectness of outcome: No indirectness; Baseline details: Reported age, sex, race, baseline serum urate, years with gout, history or presence of tophi, previous urate-lowering therapy and coexisting conditions; Group 1 Number missing: 98, Reason: 18 lost to follow up, 23 adverse event, 28 gout flare,

13 personal reasons, 2 protocol violation, 14 other reasons; Group 2 Number missing: 89, Reason: 1 withdrew without receiving drug. 25 lost to follow up. 16 adverse events. 10 gout flare. 19 personal reasons. 7 protocol violation. 11 other reasons.

RESULTS (NUMBERS ANALYSED) AND RISK OF BIAS FOR COMPARISON: FEBUXOSTAT 120MG versus ALLOPURINOL FOR MODERATE GOUT 300-600MG

Protocol outcome 1: Adverse events – cardiovascular, renal and gastrointestinal (e.g. diarrhoea) at medium (3 to 12 months)

- Actual outcome for Mixed population (people with chronic kidney disease and people without chronic kidney disease): Gastrointestinal adverse events (diarrhoea) at 12 months; Group 1: 7/257, Group 2: 8/254; Comments: Values are combined so the denominator is unclear, be careful while analysing this data.
- Risk of bias: All domain Very high, Selection High, Blinding Low, Incomplete outcome data High, Outcome reporting Low, Measurement Low, Crossover Low, Subgroups Low, Other 1 Low; Indirectness of outcome: No indirectness; Baseline details: Reported age, sex, race, baseline serum urate, years with gout, history or presence of tophi, previous urate-lowering therapy and coexisting conditions; Group 1 Number missing: 89, Reason: 1 withdrew without receiving drug. 25 lost to follow up. 16 adverse events. 10 gout flare. 19 personal reasons. 7 protocol violation. 11 other reasons.; Group 2 Number missing: 67, Reason: 1 withdrew without receiving study drug. 21 lost to follow up, 8 adverse event, 9 gout flare, 13 personal reasons, 1 protocol violation, 14 other reasons
- Actual outcome for Mixed population (people with chronic kidney disease and people without chronic kidney disease): Gastrointestinal adverse events (Gastrointestinal atonic and hypomotility disorders) at 12 months; Group 1: 2/257, Group 2: 4/254; Comments: Values are combined so the denominator is unclear, be careful while analysing this data.
- Risk of bias: All domain Very high, Selection High, Blinding Low, Incomplete outcome data High, Outcome reporting Low, Measurement Low, Crossover Low, Subgroups Low, Other 1 Low; Indirectness of outcome: No indirectness; Baseline details: Reported age, sex, race, baseline serum urate, years with gout, history or presence of tophi, previous urate-lowering therapy and coexisting conditions; Group 1 Number missing: 89, Reason: 1 withdrew without receiving drug. 25 lost to follow up. 16 adverse events. 10 gout flare. 19 personal reasons. 7 protocol violation. 11 other reasons.; Group 2 Number missing: 67, Reason: 1 withdrew without receiving study drug. 21 lost to follow up, 8 adverse event, 9 gout flare, 13 personal reasons, 1 protocol violation, 14 other reasons
- Actual outcome for Mixed population (people with chronic kidney disease and people without chronic kidney disease): Gastrointestinal adverse events (nausea and vomiting symptoms) at 12 months; Group 1: 3/257, Group 2: 3/254; Comments: Values are combined so the denominator is unclear, be careful while analysing this data. Risk of bias: All domain Very high, Selection High, Blinding Low, Incomplete outcome data High, Outcome reporting Low, Measurement Low, Crossover Low, Subgroups Low, Other 1 Low; Indirectness of outcome: No indirectness; Baseline details: Reported age, sex, race, baseline serum urate, years with gout, history or presence of tophi, previous urate-lowering therapy and coexisting conditions; Group 1 Number missing: 89, Reason: 1 withdrew without receiving drug. 25 lost to follow up. 16 adverse events. 10 gout flare. 19 personal reasons. 7 protocol violation. 11 other reasons.; Group 2 Number missing: 67, Reason: 1 withdrew without receiving study drug. 21 lost to follow up, 8 adverse event, 9 gout flare, 13 personal reasons, 1 protocol violation, 14 other reasons
- Actual outcome for Mixed population (people with chronic kidney disease and people without chronic kidney disease): Gastrointestinal adverse events (Gastrointestinal signs and symptoms) at 12 months; Group 1: 1/257, Group 2: 1/254; Comments: Values are combined so the denominator is unclear, be careful while analysing this data. Risk of bias: All domain Very high, Selection High, Blinding Low, Incomplete outcome data High, Outcome reporting Low, Measurement Low, Crossover Low, Subgroups Low, Other 1 Low; Indirectness of outcome: No indirectness; Baseline details: Reported age, sex, race, baseline serum urate, years with gout, history or presence of tophi, previous urate-lowering therapy and coexisting conditions; Group 1 Number missing: 89, Reason: 1 withdrew without receiving drug. 25 lost to follow

up. 16 adverse events. 10 gout flare. 19 personal reasons. 7 protocol violation. 11 other reasons.; Group 2 Number missing: 67, Reason: 1 withdrew without receiving study drug. 21 lost to follow up, 8 adverse event, 9 gout flare, 13 personal reasons, 1 protocol violation, 14 other reasons

- Actual outcome for Mixed population (people with chronic kidney disease and people without chronic kidney disease): number of people achieving sUA <6mg/dL at 12 months; Group 1: 193/242, Group 2: 88/242

Risk of bias: All domain - Very high, Selection - High, Blinding - Low, Incomplete outcome data - High, Outcome reporting - Low, Measurement - Low, Crossover - Low, Subgroups - Low, Other 1 - Low; Indirectness of outcome: No indirectness; Baseline details: Reported age, sex, race, baseline serum urate, years with gout, history or presence of tophi, previous urate-lowering therapy and coexisting conditions; Group 1 Number missing: 98, Reason: 18 lost to follow up, 23 adverse event, 28 gout flare, 13 personal reasons, 2 protocol violation, 14 other reasons; Group 2 Number missing: 67, Reason: 1 withdrew without receiving study drug. 21 lost to follow up, 8 adverse event, 9 gout flare, 13 personal reasons, 1 protocol violation, 14 other reasons

Protocol outcome 2: Frequency of flares at short (< 3 months)

- Actual outcome for Mixed population (people with chronic kidney disease and people without chronic kidney disease): Frequency of flares at 8 weeks; Group 1: 90/250, Group 2: 52/251; Comments: Day 1- week 8. I haven't extracted the other timepoints as they don't start from baseline

Risk of bias: All domain - Very high, Selection - High, Blinding - Low, Incomplete outcome data - High, Outcome reporting - Low, Measurement - Low, Crossover - Low, Subgroups - Low, Other 1 - Low; Indirectness of outcome: No indirectness; Baseline details: Reported age, sex, race, baseline serum urate, years with gout, history or presence of tophi, previous urate-lowering therapy and coexisting conditions; Group 1 Number missing: 98, Reason: 18 lost to follow up, 23 adverse event, 28 gout flare, 13 personal reasons, 2 protocol violation, 14 other reasons; Group 2 Number missing: 67, Reason: 1 withdrew without receiving study drug. 21 lost to follow up, 8 adverse event, 9 gout flare, 13 personal reasons, 1 protocol violation, 14 other reasons

Protocol outcome 3: Serum urate levels at medium (3 to 12 months)

- Actual outcome for Mixed population (people with chronic kidney disease and people without chronic kidney disease): Serum urate level at 12 months; Group 1: mean -51.52 % (SD 19.91); n=251, Group 2: mean -32.99 % (SD 15.33); n=253; Comments: Baseline febuxostat 120mg: 9.84 (1.26). Baseline allopurinol: 9.90 (1.23). Risk of bias: All domain - Very high, Selection - High, Blinding - Low, Incomplete outcome data - High, Outcome reporting - Low, Measurement - Low, Crossover - Low, Subgroups - Low, Other 1 - Low; Indirectness of outcome: No indirectness; Baseline details: Reported age, sex, race, baseline serum urate, years with gout, history or presence of tophi, previous urate-lowering therapy and coexisting conditions; Group 1 Number missing: 98, Reason: 18 lost to follow up, 23 adverse event, 28 gout flare, 13 personal reasons, 2 protocol violation, 14 other reasons; Group 2 Number missing: 67, Reason: 1 withdrew without receiving study drug. 21 lost to follow up, 8 adverse event, 9 gout flare, 13 personal reasons, 1 protocol violation, 14 other reasons

Protocol outcome 4: Adverse events and complications of gout (radiographic joint damage, renal stones, tophi) at medium (3 to 12 months)

- Actual outcome for Mixed population (people with chronic kidney disease and people without chronic kidney disease): Tophus change at 12 months; Group 1: 28/251, Group 2: 35/254

Risk of bias: All domain - Very high, Selection - High, Blinding - Low, Incomplete outcome data - High, Outcome reporting - Low, Measurement - Low, Crossover - Low, Subgroups - Low, Other 1 - Low; Indirectness of outcome: No indirectness; Baseline details: Reported age, sex, race, baseline serum urate, years with gout, history or

presence of tophi, previous urate-lowering therapy and coexisting conditions; Group 1 Number missing: 98, Reason: 18 lost to follow up, 23 adverse event, 28 gout flare, 13 personal reasons, 2 protocol violation, 14 other reasons; Group 2 Number missing: 67, Reason: 1 withdrew without receiving study drug. 21 lost to follow up, 8 adverse event, 9 gout flare, 13 personal reasons, 1 protocol violation, 14 other reasons

Protocol outcomes not reported by the study

Health-related quality of life at short (< 3 months); Health-related quality of life at medium (3 to 12 months); Health-related quality of life at long (>12 months); Pain at short (< 3 months); Pain at medium (3 to 12 months); Pain at long (>12 months); Joint swelling/joint inflammation at short (< 3 months); Joint swelling/joint inflammation at long (> 12 months); Joint tenderness at short (< 3 months); Joint tenderness at medium (3 to 12 months); Joint tenderness at long (> 12 months); Patient global assessment of treatment success (response to treatment) at short (< 3 months); Patient global assessment of treatment success (response to treatment) at medium (3 to 12 months); Patient global assessment of treatment success (response to treatment) at long (> 12 months); Adverse events — cardiovascular, renal and gastrointestinal (e.g. diarrhoea) at short (< 3 months); Adverse events — cardiovascular, renal and gastrointestinal (e.g. diarrhoea) at long (> 12 months); Admissions (hospital & A&E) at short (< 3 months); Discontinuation of ULT at short (< 3 months); Discontinuation of ULT at medium (3 to 12 months); Discontinuation of ULT at long (> 12 months); Frequency of flares at long (> 12 months); Serum urate levels at short (< 3 months); Serum urate levels at long (> 12 months); Adverse events and complications of gout (radiographic joint damage, renal stones, tophi) at long (> 12 months); Adverse events and complications of gout (radiographic joint damage, renal stones, tophi) at long (> 12 months)

1

Study	FORWARD- Intensive urate lowering therapy of febuxostat compared to allopurinol (EudraCT NUMBER 2914-005567-33) trial: Desideri 2021 ²⁸
Study type	RCT (Patient randomised; Parallel)
Number of studies (number of participants)	(n=197)
Countries and setting	Conducted in Germany, Italy, Netherlands, Poland, Romania, Serbia; Setting: Not stated
Line of therapy	Mixed line

Duration of study	Intervention + follow up: The study duration was 39 weeks, which included the: Run-in/screening period: 1 week (extendable up to a maximum of 30 days according to variability of SUA levels); Treatment period: 36 weeks; Safety follow-up period: 2 weeks.
Method of assessment of guideline condition	Adequate method of assessment/diagnosis: ? crystal proven diagnosis or anamnestic diagnosis according to Wallace et al.
Stratum	People without chronic kidney disease or people with CKD stages 1-2
Subgroup analysis within study	Not applicable
Inclusion criteria	Male or female patients 18 years and older, history of gout flare in the 4 weeks prior to study entry, history of crystal proven diagnosis or anamnestic diagnosis of gout according to Wallace et al. To be eligible, a patient had to present at least 6 of the following 12 clinical, laboratory and x-ray phenomena: 1. Maximum inflammation developed within 1 day, 2. More than one attack of acute arthritis, 3. Monoarticular arthritis attack, 4. Redness observed over joints, 5. First metatarsophalangeal (MTP) pain or swelling, 6. Unilateral first MTP joint attack, 7. Unilateral tarsal joint attack, 8. Suspected or proven tophus, 9. Hyperuricemia, 10. Asymmetric swelling within a joint on a X ray, 11. Subcortical cysts without erosions on X ray, 12. Negative organisms on culture of joint fluid; 4. Naive to ULT or previously treated with ULT, but with no ULT treatment in the last 1 month prior to study entry and only if reason for ULT interruption was not due to safety concerns. 5. Patients at study entry have elevated serum urate level >8 mg/dl. 6. Overall Cardiovascular (CV) risk based on the scoring proposed by the Joint Task Force of the European Society of Cardiology and other European Societies on cardiovascular disease prevention in clinical practice between 5 and 15-% (inclusive). Patients with diabetes mellitus type 2 could be included in the study if their CV risk score is calculated as ≤7%. 7. Allowed concomitant medications should be maintained stable during the last 2 weeks before randomisation. All patients had to be flare free at study entry. Patients had to be either naive to ULT or previously treated with ULT more than one month prior to study entry and only if the ULT discontinuation was not due to safety concerns. Additional criteria for inclusion were an SUA level of at least 8.0mg/dL at study entry.
Exclusion criteria	Severe chronic renal failure (creatinine clearance < 30 ml/min), Hepatic failure, active liver disease or hepatic dysfunction, defined as both alanine aminotransferase (ALT) and aspartate aminotransferase (AST) > 2 times the upper limit of normal, diabetes mellitus type1, life-threatening co-morbidity or with a significant medical condition and/or conditions that would interfere with the treatment, the safety or the compliance with the protocol, diagnosis of, or receiving treatment for malignancy (excluding basiloma skin cancer) in the previous 5 years, patients who have

experienced either myocardial infarction or stroke, patients with inflammatory based arthritis (e.g.: rheumatoid arthritis, etc.), patients with congestive heart failure, New York Heart Association (NYHA) Class III or IV, patients with untreated/uncontrolled thyroid function, patients with clinically severe peripheral arterial disease Concomitant administration of any of the following: azathioprine, mercaptopurine, theophylline, meclofenamate, sulfinpyrazone, trimethoprim-sulfamethoxazole, cyclophosphamide, benzbromarone, pyrazinamide, captopril and enalapril (for Allopurinol), tegafur, pegloticase and tacrolimus.

Hypersensitivity to any one of the active substances or to any of the excipients

Any contraindication to febuxostat or allopurinol (with reference to the summary of product characteristics). Subject is unable to take either of the protocol-required gout flare prophylactic medications (NSAID or colchicine) due to contraindications or intolerance, e.g. hypersensitivity, active gastric ulcer disease, renal impairment and/or changes in liver enzymes

Participation in another trial of an investigational drug or device within 30 days prior to screening, or prior treatment with investigational product(s)

Women of childbearing potential (WOCBP), including peri-menopausal women who have had a menstrual period within 1 year, not willing to use highly effective method of birth control throughout the study period and for 4 weeks after study completion defined as a method which results in a failure rate of less than 1% per year such as:

combined (oestrogen and progestogen containing) hormonal contraception associated with inhibition of ovulation (oral, intravaginal, transdermal),

progestogen-only hormonal contraception associated with inhibition of ovulation (oral, injectable, implantable), intrauterine device (IUD),

intrauterine hormone-releasing system (IUS),

bilateral tubal occlusion,

vasectomised partner (provided that partner is the sole sexual partner of the trial participant and that the vasectomised partner has received medical assessment of the surgical success),

sexual abstinence;

Severe psychiatric disorders/neurological disorders

Severe concurrent pathology, including terminal illness (cancer, AIDS, etc)

Abuse of alcohol, analgesics, or psychotropic drugs

Inability or unwillingness, in the investigator's opinion, to follow study procedures including, but not limited to the ability to obtain adequate PWV/Pulse Wave Analysis (PWA) recordings. Special attention was made to any physical abnormalities which could affect quality of PWV/PWA measurement:

Neck region- neck flexibility and accessibility of carotid artery,

Upper arm and thigh region- exclude any abnormalities which would prevent adequate placement of the cuff; Inability or unwillingness to issue informed consent

Recruitment/selection of patients	Not reported
Age, gender, and ethnicity	Age - Mean (range): 59.6 (30-83) years. Gender (M:F): 82.1% male. Ethnicity: NR
Further population details	1. Age: Not applicable 2. Setting: Not stated / Unclear
Extra comments	Population was naive to ULT or previously treated with ULT. Crystal proven diagnoses Febuxostat: 3, Allopurinol: 1 Amnestic diagnosis Febuxostat: 92, Allopurinol: 93 Other Febuxostat: 3, Allopurinol: 4
Indirectness of population	No indirectness
Interventions	(n=98) Intervention 1: Xanthine oxidase inhibitor - Allopurinol for moderate gout 300-600mg. Allopurinol 100 up to 600 mg/day Allopurinol 100/300 mg tablets. The initial daily allopurinol dose is 100 mg given orally, to be escalated of 100 mg every 2 weeks in patients with serum urate concentration >6 mg/dl, depending on kidney function and tolerability (permitted between week 2 and week 10 for patients who did not reach the target SUA of <6mg/dL). The maximum dose of allopurinol achievable in the study depended on kidney function and tolerability, but did not exceed 600 mg daily. Duration 36 weeks. Concurrent medication/care: To prevent flares in the initial stages of treatment, patients were treated with colchicine 0.5 - 1 mg QD or in case of colchicine intolerance, Naproxen 550 mg BID with Omeprazole (20-40 mg once daily), if indicated to be used, according to EULAR guidelines Indirectness: No indirectness Further details: 1. Choice of drug (drugs within the class, based on the intervention arm only): (n=99) Intervention 2: Xanthine oxidase inhibitor - Febuxostat 80mg. Febuxostat 80/120 mg/day Febuxostat 80/120 mg film coated tablets. The initial daily dose was 80 mg given orally. In case a patient had a serum urate level 6 mg/dl after 2 weeks of treatment the dose was escalated to 120 mg and if tolerated was maintained during the study treatment period. Duration 36 weeks. Concurrent medication/care: To prevent flares in the initial stages of treatment, patients were

	treated with colchicine 0.5 - 1 mg QD or in case of colchicine intolerance, Naproxen 550 mg BID with Omeprazole (20-40 mg once daily), if indicated to be used, according to EULAR guidelines Indirectness: No indirectness Further details: 1. Choice of drug (drugs within the class, based on the intervention arm only):
Funding	Study funded by industry (Menarini International Operations Luxembourg)

RESULTS (NUMBERS ANALYSED) AND RISK OF BIAS FOR COMPARISON: ALLOPURINOL 100-600MG versus FEBUXOSTAT 80-120MG

Protocol outcome 1: Serum urate levels at medium-term (3 to 12 months)

- Actual outcome for People without chronic kidney disease or people with CKD stages 1-2: Number of people achieving SUA concentrations of ≤6mg/dL at Week 36; Group 1: 55/90, Group 2: 72/92

Risk of bias: All domain - Low, Selection - Low, Blinding - Low, Incomplete outcome data - Low, Outcome reporting - Low, Measurement - Low, Crossover - Low, Subgroups - Low, Other 1 - Low; Indirectness of outcome: No indirectness; Baseline details: Difference in cardiovascular risk score:

Allopurinol group: 6.81 (3,24), Febuxostat: 7.34 (3.72); Blinding details: Open label trial. Outcome assessor blinded.; Group 1 Number missing: 12, Reason: Adverse events: 2, withdrew consent: 5, other: 2, protocol violation: 2, lost to follow-up: 0, study terminated by sponsor: 0, noncompliance with study drug: 1; Group 2 Number missing: 11, Reason: Adverse events: 0, withdrew consent: 4, other: 3, protocol violation: 1, lost to follow-up: 1, study terminated by sponsor: 1, noncompliance with study drug: 0

Protocol outcome 2: Adverse events and complications of gout (radiographic joint damage, renal stones, tophi) at medium-term (3 to 12 months)

- Actual outcome for People without chronic kidney disease or people with CKD stages 1-2: Treatment emergent adverse events at During 38 week period (36 weeks treatment plus 2 weeks follow-up); Group 1: 63/98, Group 2: 51/99

Risk of bias: All domain - High, Selection - Low, Blinding - High, Incomplete outcome data - Low, Outcome reporting - Low, Measurement - Low, Crossover - Low, Subgroups - Low, Other 1 - Low; Indirectness of outcome: No indirectness; Baseline details: Difference in cardiovascular risk score:

Allopurinol group: 6.81 (3,24), Febuxostat: 7.34 (3.72); Blinding details: Open label trial. Outcome assessor blinded.; Group 1 Number missing: 12, Reason: Adverse events: 2, withdrew consent: 5, other: 2, protocol violation: 2, lost to follow-up: 0, study terminated by sponsor: 0, noncompliance with study drug: 1; Group 2 Number missing: 11, Reason: Adverse events: 0, withdrew consent: 4, other: 3, protocol violation: 1, lost to follow-up: 1, study terminated by sponsor: 1, noncompliance with study drug: 0

Protocol outcomes not reported by the study

Health-related quality of life at short (< 3 months); Health-related quality of life at medium (3 to 12 months); Health-related quality of life at long (>12 months); Pain at short (< 3 months); Pain at medium (3 to 12 months); Pain at long (>12 months); Joint swelling/joint inflammation at short (< 3 months); Joint swelling/joint inflammation at long (> 12 months); Joint tenderness at short (< 3 months); Joint tenderness at medium (3 to 12 months); Joint tenderness at long (> 12 months); Patient global assessment of treatment success

(response to treatment) at short (< 3 months); Patient global assessment of treatment success (response to treatment) at medium (3 to 12 months); Patient global assessment of treatment success (response to treatment) at long (> 12 months); Adverse events – cardiovascular, renal and gastrointestinal (e.g. diarrhoea) at medium (3 to 12 months); Adverse events – cardiovascular, renal and gastrointestinal (e.g. diarrhoea) at long (> 12 months); Admissions (hospital & A&E) at short (< 3 months); Admissions (hospital & A&E) at medium 3 to 12 months); Admissions (hospital & A&E) at long (> 12 months); Discontinuation of ULT at medium (3 to 12 months); Discontinuation of ULT at long (> 12 months); Frequency of flares at short (< 3 months); Frequency of flares at long (> 12 months); Serum urate levels at short (< 3 months); Serum urate levels at long (> 12 months); Adverse events and complications of gout (radiographic joint damage, renal stones, tophi) at long (> 12 months)

2

Study	Gunawardhana 2018 ⁴²
Study type	RCT (Patient randomised; Parallel)
Number of studies (number of participants)	1 (n=189)
Countries and setting	Conducted in USA; Setting: Outpatient follow up
Line of therapy	1st line
Duration of study	Intervention + follow up: 3 months
Method of assessment of guideline condition	Adequate method of assessment/diagnosis: Presence of gout based on criteria defined by the American Rheumatism Association
Stratum	People with chronic kidney disease (stage 3)
Subgroup analysis within study	Not applicable
Inclusion criteria	Men and women (age at least 18 years) who: provided informed consent; had a history or presence of gout based on criteria defined by the American Rheumatism Association; had a serum urate level at least 8.0 mg/dL at the day -4 screening visit or at the retest visit; had moderate renal impairment as defined by an eGFR (modification of diet in renal disease) at least 30 and

	<60mL/min at screening visit on day -21 for patients on urate lowering therapy and on day -4 for people not on urate lowering
	therapy at the test visit; had a self-reported history of at least 1 gout flare within the 12 months prior to the screening visit
Exclusion criteria	Received an investigational compound within 30 days prior to screening; secondary hyperuricaemia; history of xanthuria, known hypersensitivity to febuxostat or any components in its formulations; known hypersensitivity to naproxen; any other nonsteroidal anti-inflammatory drug, aspirin, lansoprazole, colchicine, or any components in their formulation; had experienced either a myocardial infarction, stroke, hospitalised unstable angina, cardiac or cerebrovascular revascularisation procedure, or hospitalised transient ischaemic attack; history of cancer (other than basal cell carcinoma of the skin) within 5 years prior to the screening visit; history of drug or alcohol abuse; presence of rheumatoid arthritis; active peptic ulcer disease; any significant medical condition that would interfere with the treatment, safety or compliance with the protocol
Recruitment/selection of patients	No additional information
Age, gender, and ethnicity	Age - Mean (SD): 63.1 (11.5). Gender (M:F): 134:55. Ethnicity: White = 126, Black or African American = 46
Further population details	1. Age: < 65 years 2. Setting: Not stated / Unclear
Extra comments	Baseline serum urate level (mean [SD]): 9.7 (1.3) mg/dL
Indirectness of population	No indirectness
Interventions	(n=37) Intervention 1: Xanthine oxidase inhibitor - Febuxostat 80mg. Febuxostat 80mg immediate release. Duration 3 month Concurrent medication/care: All people systematically received gout flare prophylaxis for the duration of double-blind treatment from day 1 to the end of treatment, including colchicine 0.6mg every other day. However, if colchicine was contraindicated or not tolerated, naproxen (250mg BID) or other NSAIDs or prednisone were permitted at the investigator's discretion. Indirectness: No indirectness Further details: 1. Choice of drug (drugs within the class, based on the intervention arm only): Febuxostat 80mg
	(n=38) Intervention 2: Placebo. Duration 3 months. Concurrent medication/care: All people systematically received gout flare prophylaxis for the duration of double-blind treatment from day 1 to the end of treatment, including colchicine 0.6mg every other day. However, if colchicine was contraindicated or not tolerated, naproxen (250mg BID) or other NSAIDs or prednisone were permitted at the investigator's discretion. Indirectness: No indirectness Further details: 1. Choice of drug (drugs within the class, based on the intervention arm only): Placebo

Protocol outcome 1: Adverse events – cardiovascular, renal and gastrointestinal (e.g. diarrhoea) at medium (3 to 12 months) - Actual outcome for People with chronic kidney disease (stage 3): Gastrointestinal adverse events at 3 months; Group 1: 0/37, Group 2: 0/38 Risk of bias: All domain - Low, Selection - Low, Blinding - Low, Incomplete outcome data - Low, Outcome reporting - Low, Measurement - Low, Crossover - Low, Subgroups -Low, Other 1 - Low; Indirectness of outcome: No indirectness; Baseline details: Reported age, sex, race, BMI, baseline serum urate level, approximate gout flares during the last year, baseline eGFR; Group 1 Number missing: 6, Reason: Pre-treatment event/adverse event = 1, major protocol deviation = 2, lost to follow up = 1, voluntary withdrawal = 1, other = 1; Group 2 Number missing: 5, Reason: Pre-treatment event/adverse event = 1, major protocol deviation = 1, voluntary withdrawal = 3 - Actual outcome for People with chronic kidney disease (stage 3): Renal/urinary adverse events (renal failure, nephrolithiasis) at 3 months; Group 1: 0/37, Group 2: 2/38 Risk of bias: All domain - Low, Selection - Low, Blinding - Low, Incomplete outcome data - Low, Outcome reporting - Low, Measurement - Low, Crossover - Low, Subgroups -Low, Other 1 - Low; Indirectness of outcome: No indirectness; Baseline details: Reported age, sex, race, BMI, baseline serum urate level, approximate gout flares during the last year, baseline eGFR; Group 1 Number missing: 6, Reason: Pre-treatment event/adverse event = 1, major protocol deviation = 2, lost to follow up = 1, voluntary withdrawal = 1, other = 1; Group 2 Number missing: 5, Reason: Pre-treatment event/adverse event = 1, major protocol deviation = 1, voluntary withdrawal = 3 - Actual outcome for People with chronic kidney disease (stage 3): Cardiac adverse events (palpitations) at 3 months; Group 1: 0/37, Group 2: 0/38 Risk of bias: All domain - Low, Selection - Low, Blinding - Low, Incomplete outcome data - Low, Outcome reporting - Low, Measurement - Low, Crossover - Low, Subgroups -Low, Other 1 - Low; Indirectness of outcome: No indirectness; Baseline details: Reported age, sex, race, BMI, baseline serum urate level, approximate gout flares during the last year, baseline eGFR; Group 1 Number missing: 6, Reason: Pre-treatment event/adverse event = 1, major protocol deviation = 2, lost to follow up = 1, voluntary withdrawal = 1, other = 1; Group 2 Number missing: 5, Reason: Pre-treatment event/adverse event = 1, major protocol deviation = 1, voluntary withdrawal = 3 - Actual outcome for People with chronic kidney disease (stage 3): Vascular adverse events (hypertension) at 3 months; Group 1: 1/37, Group 2: 1/38 Risk of bias: All domain - Low, Selection - Low, Blinding - Low, Incomplete outcome data - Low, Outcome reporting - Low, Measurement - Low, Crossover - Low, Subgroups -Low, Other 1 - Low; Indirectness of outcome: No indirectness; Baseline details: Reported age, sex, race, BMI, baseline serum urate level, approximate gout flares during the last year, baseline eGFR; Group 1 Number missing: 6, Reason: Pre-treatment event/adverse event = 1, major protocol deviation = 2, lost to follow up = 1, voluntary withdrawal = 1, other = 1; Group 2 Number missing: 5, Reason: Pre-treatment event/adverse event = 1, major protocol deviation = 1, voluntary withdrawal = 3

Protocol outcome 2: Frequency of flares at medium (3 to 12 months)

- Actual outcome for People with chronic kidney disease (stage 3): Frequency of flares at 3 months; Group 1: 14/37, Group 2: 4/38

Risk of bias: All domain - Low, Selection - Low, Blinding - Low, Incomplete outcome data - Low, Outcome reporting - Low, Measurement - Low, Crossover - Low, Subgroups - Low, Other 1 - Low; Indirectness of outcome: No indirectness; Baseline details: Reported age, sex, race, BMI, baseline serum urate level, approximate gout flares during the last year, baseline eGFR; Group 1 Number missing: 6, Reason: Pre-treatment event/adverse event = 1, major protocol deviation = 2, lost to follow up = 1, voluntary withdrawal = 3

Protocol outcome 3: Serum urate levels at medium (3 to 12 months)

- Actual outcome for People with chronic kidney disease (stage 3): Number of people achieving sUA <6mg/dL at 3 months; Group 1: 22/37, Group 2: 0/38
Risk of bias: All domain - Low, Selection - Low, Blinding - Low, Incomplete outcome data - Low, Outcome reporting - Low, Measurement - Low, Crossover - Low, Subgroups - Low, Other 1 - Low; Indirectness of outcome: No indirectness; Baseline details: Reported age, sex, race, BMI, baseline serum urate level, approximate gout flares during the last year, baseline eGFR; Group 1 Number missing: 6, Reason: Pre-treatment event/adverse event = 1, major protocol deviation = 2, lost to follow up = 1, voluntary

withdrawal = 1, other = 1; Group 2 Number missing: 5, Reason: Pre-treatment event/adverse event = 1, major protocol deviation = 1, voluntary withdrawal = 3	
Protocol outcomes not reported by the study	Health-related quality of life at short (< 3 months); Health-related quality of life at medium (3 to 12 months); Health-related quality of life at long (>12 months); Pain at short (< 3 months); Pain at medium (3 to 12 months); Pain at long (>12 months); Joint swelling/joint inflammation at short (< 3 months); Joint swelling/joint inflammation at long (> 12 months); Joint tenderness at short (< 3 months); Joint tenderness at medium (3 to 12 months); Joint tenderness at medium (3 to 12 months); Joint tenderness at long (> 12 months); Patient global assessment of treatment success (response to treatment) at medium (3 to 12 months); Patient global assessment of treatment success (response to treatment) at medium (3 to 12 months); Patient global assessment of treatment success (response to treatment) at long (> 12 months); Adverse events — cardiovascular, renal and gastrointestinal (e.g. diarrhoea) at short (< 3 months); Adverse events — cardiovascular, renal and gastrointestinal (e.g. diarrhoea) at long (> 12 months); Admissions (hospital & A&E) at short (< 3 months); Admissions (hospital & A&E) at medium 3 to 12 months); Admissions (hospital & A&E) at long (> 12 months); Discontinuation of ULT at short (< 3 months); Discontinuation of ULT at medium (3 to 12 months); Discontinuation of ULT at long (> 12 months); Frequency of flares at short (< 3 months); Frequency of flares at long (> 12 months); Adverse events and complications of gout (radiographic joint damage, renal stones, tophi) at medium (3 to 12 months); Adverse events and complications of gout (radiographic joint damage, renal stones, tophi) at medium (3 to 12 months); Adverse events and complications of gout (radiographic joint damage, renal stones, tophi) at medium (3 to 12 months); Adverse events and complications of gout (radiographic joint damage, renal stones, tophi) at medium (3 to 12 months); Adverse events and complications of gout (radiographic joint damage, renal stones, tophi) at medium (3 to 12 months);

Study	Hill 2015 ⁴⁸
Study type	RCT (Patient randomised; Parallel)
Number of studies (number of participants)	1 (n=37)
Countries and setting	Conducted in USA; Setting: Outpatient follow up
Line of therapy	1st line
Duration of study	Intervention + follow up: 28 days
Method of assessment of guideline condition	Adequate method of assessment/diagnosis: People with crystal-proven gout by arthrocentesis presenting with an acute gout attack within 72 hours after initial therapy
Stratum	Mixed population (people with chronic kidney disease and people without chronic kidney disease)
Subgroup analysis within study	Not applicable

Inclusion criteria	People with an acute gout attack were considered if they met at least 1 of the following additional criteria for starting urate-lowering therapy: the presence of gouty tophi; more than 1 acute gout attack per year; a history of nephrolithiasis; urate overproduction (>1000mg in 24-hour urine collection)
Exclusion criteria	Glomerular filtration rate of less than 50mL/min; aspartate and alanine aminotransferases or alkaline phosphatase greater than 1.25 times the upper limit of normal; prior use of allopurinol in the past 6 months; history of an adverse reaction to allopurinol; ongoing cancer treatment; myelodysplastic syndrome; leukaemia; women of childbearing potential; concomitant use of azathioprine or cyclophosphamide; inability to return for repeated examinations; premorbid pain in the involved joint of more than 3 on a 10-point numerical rating scale; neurologic deficit causing decreased pain sensation around the involved joint
Recruitment/selection of patients	No additional information
Age, gender, and ethnicity	Age - Mean (range): 56.6 (31-84). Gender (M:F): 33:2. Ethnicity: Not stated
Further population details	1. Age: < 65 years 2. Setting: Secondary care
Extra comments	Baseline serum urate: Not stated
Indirectness of population	No indirectness
Interventions	(n=16) Intervention 1: Xanthine oxidase inhibitor - Allopurinol for mild gout 100-200mg. Allopurinol initiated at 100mg daily for the first 14 days, and then increased to 200mg daily for the next 14 days. Duration 28 days. Concurrent medication/care: People were treated for acute gout as deemed appropriate by their referring physician. Each person was treated with prophylactic oral colchicine 0.6mg daily for the first 2 days, then 0.6mg twice daily from days 3-28. Dose reductions to 0.6mg daily were made for concomitant statin use or gastrointestinal intolerance. People unable to take colchicine because of prior adverse reactions received 15mg oral meloxicam daily for prophylaxis during allopurinol initiation. Indirectness: No indirectness Further details: 1. Choice of drug (drugs within the class, based on the intervention arm only): Allopurinol for mild gout 100-200mg
	(n=19) Intervention 2: Placebo. Duration 27 days. Concurrent medication/care: People were treated for acute gout as deemed appropriate by their referring physician. Each person was treated with prophylactic oral colchicine 0.6mg daily for the first 2 days, then 0.6mg twice daily from days 3-28. Dose reductions to 0.6mg daily were made for concomitant statin use or gastrointestinal intolerance. People unable to take colchicine because of prior adverse reactions received 15mg oral meloxicam daily for prophylaxis during allopurinol initiation. Indirectness: No indirectness Further details: 1. Choice of drug (drugs within the class, based on the intervention arm only): Placebo
Funding	Funding not stated

RESULTS (NUMBERS ANALYSED) AND RISK OF BIAS FOR COMPARISON: ALLOPURINOL FOR MILD GOUT 100-200MG versus PLACEBO

Protocol outcome 1: Joint swelling/joint inflammation at short (< 3 months)

- Actual outcome for Mixed population (people with chronic kidney disease and people without chronic kidney disease): Joint inflammation at 28 days; Group 1: 1/16, Group 2: 0/19. Risk of bias: All domain - Low, Selection - Low, Blinding - Low, Incomplete outcome data - Low, Outcome reporting - Low, Measurement - Low, Crossover - Low, Subgroups - Low, Other 1 - Low; Indirectness of outcome: Serious indirectness, Comments: Dichotomous outcome rather than continuous; Baseline details: Reported age, gender, disease duration, previous attacks, nephrolithiasis, tophi, erosions and initial treatment; Group 1 Number missing: 2, Reason: 1 unable to make visits, 1 epistaxis; Group 2 Number missing: 2, Reason: 1 nausea and vomiting, 1 elevated liver enzymes

Protocol outcome 2: Joint tenderness at short (< 3 months)

- Actual outcome for Mixed population (people with chronic kidney disease and people without chronic kidney disease): Joint tenderness at 28 days; Group 1: 2/16, Group 2: 1/19. Risk of bias: All domain - Low, Selection - Low, Blinding - Low, Incomplete outcome data - Low, Outcome reporting - Low, Measurement - Low, Crossover - Low, Subgroups - Low, Other 1 - Low; Indirectness of outcome: Serious indirectness, Comments: Dichotomous outcome rather than continuous; Baseline details: Reported age, gender, disease duration, previous attacks, nephrolithiasis, tophi, erosions and initial treatment; Group 1 Number missing: 2, Reason: 1 unable to make visits, 1 epistaxis; Group 2 Number missing: 2, Reason: 1 nausea and vomiting, 1 elevated liver enzymes

Protocol outcome 3: Adverse events – cardiovascular, renal and gastrointestinal (e.g. diarrhoea) at short (< 3 months)

- Actual outcome for Mixed population (people with chronic kidney disease and people without chronic kidney disease): Withdrawal due to adverse events at 28 days; Group 1: 1/16, Group 2: 2/19. Risk of bias: All domain - Low, Selection - Low, Blinding - Low, Incomplete outcome data - Low, Outcome reporting - Low, Measurement - Low, Crossover - Low, Subgroups - Low, Other 1 - Low; Indirectness of outcome: Serious indirectness, Comments: Withdrawal outcome; Baseline details: Reported age, gender, disease duration, previous attacks, nephrolithiasis, tophi, erosions and initial treatment; Group 1 Number missing: 2, Reason: 1 unable to make visits, 1 epistaxis; Group 2 Number missing: 2, Reason: 1 nausea and vomiting, 1 elevated liver enzymes

Protocol outcomes not reported by the study

Health-related quality of life at short (< 3 months); Health-related quality of life at medium (3 to 12 months); Health-related quality of life at long (>12 months); Pain at short (< 3 months); Pain at medium (3 to 12 months); Pain at long (>12 months); Joint swelling/joint inflammation at long (> 12 months); Joint tenderness at medium (3 to 12 months); Joint tenderness at long (> 12 months); Patient global assessment of treatment success (response to treatment) at short (< 3 months); Patient global assessment of treatment success (response to treatment) at medium (3 to 12 months); Patient global assessment of treatment success (response to treatment) at long (> 12 months); Adverse events – cardiovascular, renal and gastrointestinal (e.g. diarrhoea) at medium (3 to 12 months); Adverse events – cardiovascular, renal and gastrointestinal (e.g. diarrhoea) at long (> 12 months); Admissions (hospital & A&E) at short (< 3 months); Admissions (hospital & A&E) at medium 3 to 12 months); Admissions (hospital & A&E) at long (> 12 months); Discontinuation of ULT at short (< 3 months); Discontinuation of ULT at medium (3 to 12 months); Discontinuation of ULT at

long (> 12 months); Frequency of flares at short (< 3 months); Frequency of flares at medium (3 to 12 months); Frequency of flares at long (> 12 months); Serum urate levels at short (< 3 months); Serum urate levels at medium (3 to 12 months); Serum urate levels at long (> 12 months); Adverse events and complications of gout (radiographic joint damage, renal stones, tophi) at short (< 3 months); Adverse events and complications of gout (radiographic joint damage, renal stones, tophi) at medium (3 to 12 months); Adverse events and complications of gout (radiographic joint damage, renal stones, tophi) at long (> 12 months)

Study	Huang 2014 ⁵³
Study type	RCT (Patient randomised; Parallel)
Number of studies (number of participants)	1 (n=516)
Countries and setting	Conducted in China; Setting: Outpatient follow up
Line of therapy	Mixed line
Duration of study	Intervention + follow up: 28 weeks
Method of assessment of guideline condition	Adequate method of assessment/diagnosis: People with a diagnosis of gout fulfilling the American College of Rheumatology Association's preliminary criteria with a serum urate level of at least 8.0mg/dL
Stratum	Mixed population (people with chronic kidney disease and people without chronic kidney disease)
Subgroup analysis within study	Not applicable
Inclusion criteria	People aged 18-70 years with a diagnosis of gout fulfilling the American Rheumatology Association's preliminary criteria and with serum urate of at least 8.0mg/dL
Exclusion criteria	A serum creatinine concentration of more than 1.5mg/dL (135 micromol/L); active liver disease or hepatic dysfunction (alanine aminotransferase and aspartate aminotransferase values >1.5 times the upper limit of normal); people developing gouty arthritis or recovering from gouty arthritis less than 2 weeks previously; known allergy to febuxostat, allopurinol, non-steroidal anti-inflammatory drugs, colchicine, or any ingredient of these prescriptions
Recruitment/selection of patients	Subjects were enrolled at 14 sites in China
Age, gender, and ethnicity	Age - Mean (SD): 46.7 (11.2). Gender (M:F): 504:12. Ethnicity: Not stated
Further population details	1. Age: > 65 years 2. Setting: Secondary care
Extra comments	Baseline serum urate (mean [SD]): 9.9 (1.4) mg/dL.
Indirectness of population	No indirectness
Interventions	(n=172) Intervention 1: Xanthine oxidase inhibitor - Febuxostat 80mg. Febuxostat 80mg/day. Duration 28 weeks. Concurrent medication/care: People previously on a urate lowering therapy underwent a 2-week washout period before undergoing randomisation. Indirectness: No indirectness Further details: 1. Choice of drug (drugs within the class, based on the intervention arm only): Febuxostat 80mg
	(n=172) Intervention 2: Xanthine oxidase inhibitor - Allopurinol for moderate gout 300-600mg. Allopurinol 300mg/day. Duration 28 weeks. Concurrent medication/care: People previously on a urate lowering therapy underwent a 2-week washout

period before undergoing randomisation. Indirectness: No indirectness

Further details: 1. Choice of drug (drugs within the class, based on the intervention arm only): Allopurinol 300mg

Funding

Study funded by industry (This study was supported by Wanbang Biopharmaceuticals (ChiCTR: 2009L08759, 2009L11564))

RESULTS (NUMBERS ANALYSED) AND RISK OF BIAS FOR COMPARISON: FEBUXOSTAT 80MG versus ALLOPURINOL FOR MODERATE GOUT 300-600MG

Protocol outcome 1: Adverse events – cardiovascular, renal and gastrointestinal (e.g. diarrhoea) at medium (3 to 12 months)

- Actual outcome for People without chronic kidney disease or people with CKD stages 1-2: Gastrointestinal disorders at 28 weeks; Group 1: 5/172, Group 2: 1/172 Risk of bias: All domain - Low, Selection - Low, Blinding - Low, Incomplete outcome data - Low, Outcome reporting - Low, Measurement - Low, Crossover - Low, Subgroups - Low, Other 1 - Low; Indirectness of outcome: No indirectness; Baseline details: Reported age, sex, height, weight, BMI, serum urate level, gouty tophus status and concurrent disease; Group 1 Number missing: 18, Reason: 7 lost to follow up, 10 adverse events, 1 personal reason; Group 2 Number missing: 21, Reason: 8 lost to follow up, 12 adverse event, 1 personal reason

Protocol outcome 2: Frequency of flares at medium (3 to 12 months)

- Actual outcome for People without chronic kidney disease or people with CKD stages 1-2: Gout flares (subjects requiring treatment for acute gout flares at 28 weeks; Group 1: 7/172, Group 2: 16/172. Risk of bias: All domain - Low, Selection - Low, Blinding - Low, Incomplete outcome data - Low, Outcome reporting - Low, Measurement - Low, Crossover - Low, Subgroups - Low, Other 1 - Low; Indirectness of outcome: No indirectness; Baseline details: Reported age, sex, height, weight, BMI, serum urate level, gouty tophus status and concurrent disease; Group 1 Number missing: 18, Reason: 7 lost to follow up, 10 adverse events, 1 personal reason; Group 2 Number missing: 21, Reason: 8 lost to follow up, 12 adverse event, 1 personal reason

Protocol outcome 3: Serum urate levels at medium (3 to 12 months)

- Actual outcome for People without chronic kidney disease or people with CKD stages 1-2: Reduction of serum urate level in the final visit against baseline at 28 weeks; Group 1: mean -4.17 mg/dL (SD 2.07); n=172, Group 2: mean -3.25 mg/dL (SD 2.11); n=172; Comments: Reported change scores and 95% confidence intervals. Reported febuxostat: -4.17 (-4.48, -3.86). Reported allopurinol: -3.25 (-3.57,-2.94). Baseline febuxostat: 9.98 (1.39). Baseline allopurinol: 9.95 (1.35). Risk of bias: All domain - Low, Selection - Low, Blinding - Low, Incomplete outcome data - Low, Outcome reporting - Low, Measurement - Low, Crossover - Low, Subgroups - Low, Other 1 - Low; Indirectness of outcome: No indirectness; Baseline details: Reported age, sex, height, weight, BMI, serum urate level, gouty tophus status and concurrent disease; Group 1 Number missing: 18, Reason: 7 lost to follow up, 10 adverse events, 1 personal reason; Group 2 Number missing: 21, Reason: 8 lost to follow up, 12 adverse event, 1 personal reason

Protocol outcome 4: Adverse events and complications of gout (radiographic joint damage, renal stones, tophi) at medium (3 to 12 months)

- Actual outcome for People without chronic kidney disease or people with CKD stages 1-2: Change in number of Tophi from baseline at 28 weeks; Group 1: mean -0.28 (SD 1.17); n=172, Group 2: mean -0.15 (SD 1.17); n=172. Risk of bias: All domain - Low, Selection - Low, Blinding - Low, Incomplete outcome data - Low, Outcome reporting - Low, Measurement - Low, Crossover - Low, Subgroups - Low, Other 1 - Low; Indirectness of outcome: No indirectness; Baseline details: Reported age, sex, height, weight,

BMI, serum urate level, gouty tophus status and concurrent disease; Group 1 Number missing: 18, Reason: 7 lost to follow up, 10 adverse events, 1 personal reason; Group 2 Number missing: 21, Reason: 8 lost to follow up, 12 adverse event, 1 personal reason.

- Actual outcome for People without chronic kidney disease or people with CKD stages 1-2: renal adverse events at 28 weeks; Group 1: 4/172, Group 2: 2/172 Risk of bias: All domain - Low, Selection - Low, Blinding - Low, Incomplete outcome data - Low, Outcome reporting - Low, Measurement - Low, Crossover - Low, Subgroups - Low, Other 1 - Low; Indirectness of outcome: No indirectness; Baseline details: Reported age, sex, height, weight, BMI, serum urate level, gouty tophus status and concurrent disease; Group 1 Number missing: 18, Reason: 7 lost to follow up, 10 adverse events, 1 personal reason; Group 2 Number missing: 21, Reason: 8 lost to follow up, 12 adverse event, 1 personal reason.

Protocol outcomes not reported by the study

Health-related quality of life at short (< 3 months); Health-related quality of life at medium (3 to 12 months); Health-related quality of life at long (>12 months); Pain at short (< 3 months); Pain at medium (3 to 12 months); Pain at long (>12 months); Joint swelling/joint inflammation at short (< 3 months); Joint swelling/joint inflammation at long (> 12 months); Joint tenderness at short (< 3 months); Joint tenderness at medium (3 to 12 months); Joint tenderness at long (> 12 months); Patient global assessment of treatment success (response to treatment) at short (< 3 months); Patient global assessment of treatment success (response to treatment) at medium (3 to 12 months); Patient global assessment of treatment success (response to treatment) at long (> 12 months); Adverse events — cardiovascular, renal and gastrointestinal (e.g. diarrhoea) at short (< 3 months); Adverse events — cardiovascular, renal and gastrointestinal (e.g. diarrhoea) at long (> 12 months); Admissions (hospital & A&E) at short (< 3 months); Admissions (hospital & A&E) at medium 3 to 12 months); Admissions (hospital & A&E) at long (> 12 months); Discontinuation of ULT at short (< 3 months); Discontinuation of ULT at medium (3 to 12 months); Discontinuation of ULT at long (> 12 months); Frequency of flares at short (< 3 months); Frequency of flares at long (> 12 months); Serum urate levels at short (< 3 months); Adverse events and complications of gout (radiographic joint damage, renal stones, tophi) at short (< 3 months); Adverse events and complications of gout (radiographic joint damage, renal stones, tophi) at short (< 3 months)

Study	Huang 2020 ⁵⁴
Study type	RCT (Patient randomised; Parallel)
Number of studies (number of participants)	1 (n=156)
Countries and setting	Conducted in China; Setting: Outpatient follow up

Line of therapy	Mixed line
Duration of study	Intervention + follow up: 24 weeks
Method of assessment of guideline condition	Adequate method of assessment/diagnosis: Gout was diagnosed by the treating physician from the person's history and available laboratory data
Stratum	People without chronic kidney disease or people with CKD stages 1-2
Subgroup analysis within study	Not applicable
Inclusion criteria	Gout and hyperuricaemia (serum urate at least 8mg/dL); observation follow-up of at least 24 weeks; age between 17 and 70 years.
Exclusion criteria	A history of other autoimmune disease; people with nephropathy; people with cancer; people with haematopathy
Recruitment/selection of patients	People were recruited in the Department of Rheumatology, First Hospital of Jilin university, Changchun, Jilin Province, China
Age, gender, and ethnicity	Age - Mean (SD): 43.1 (10.9). Gender (M:F): Not stated. Ethnicity: All participants were Han Chinese
Further population details	1. Age: < 65 years 2. Setting: Secondary care
Extra comments	Baseline serum urate (mean [SD]): 594.6 (89.2) micromol/L
Indirectness of population	No indirectness
Interventions	(n=78) Intervention 1: Xanthine oxidase inhibitor - Febuxostat 80mg. Febuxostat 80mg dissolved in 200mL water once daily in the morning after breakfast for 24 weeks. Duration 24 weeks. Concurrent medication/care: No additional information. Indirectness: No indirectness Further details: 1. Choice of drug (drugs within the class, based on the intervention arm only): Febuxostat 80mg
	(n=78) Intervention 2: Placebo once a day in the morning for 24 weeks. Duration 24 weeks. Concurrent medication/care: No additional information. Indirectness: No indirectness

	Further details: 1. Choice of drug (drugs within the class, based on the intervention arm only): Placebo
Funding	Study funded by industry (This study was supported by funding from The National Natural Science Foundation of China (no. 81501343), The Bethune Plan Project of Jilin University (no. 2015410) and The Jilin Scientific and Technological Development Programme (no. 20170520010JH; no. 20150101152JC).)

RESULTS (NUMBERS ANALYSED) AND RISK OF BIAS FOR COMPARISON: FEBUXOSTAT 80MG versus PLACEBO

Protocol outcome 1: Serum urate levels at short (< 3 months)

- Actual outcome for People without chronic kidney disease or people with CKD stages 1-2: number of people achieving sUA <6mg/dL at 2 months; Group 1: 22/78, Group 2: 0/78

Risk of bias: All domain - Low, Selection - Low, Blinding - Low, Incomplete outcome data - Low, Outcome reporting - Low, Measurement - Low, Crossover - Low; Indirectness of outcome: No indirectness; Group 1 Number missing:0; Group 2 Number missing:0

- Actual outcome for People without chronic kidney disease or people with CKD stages 1-2: number of people achieving sUA <5mg/dL at 2 months; Group 1: 9/78, Group 2: 0/78

Risk of bias: All domain - Low, Selection - Low, Blinding - Low, Incomplete outcome data - Low, Outcome reporting - Low, Measurement - Low, Crossover - Low; Indirectness of outcome: No indirectness; Group 1 Number missing: 0; Group 2 Number missing: 0

Protocol outcome 2: Serum urate levels at medium (3 to 12 months)

- Actual outcome for People without chronic kidney disease or people with CKD stages 1-2: number of people achieving sUA <5mg/dL at 6 months; Group 1: 12/78, Group 2: 0/78

Risk of bias: All domain - Low, Selection - Low, Blinding - Low, Incomplete outcome data - Low, Outcome reporting - Low, Measurement - Low, Crossover - Low; Indirectness of outcome: No indirectness; Group 1 Number missing:0; Group 2 Number missing:0

- Actual outcome for People without chronic kidney disease or people with CKD stages 1-2: number of people achieving sUA <6mg/dL at 6 months; Group 1: 25/78, Group 2: 0/78

Risk of bias: All domain - Low, Selection - Low, Blinding - Low, Incomplete outcome data - Low, Outcome reporting - Low, Measurement - Low, Crossover - Low; Indirectness of outcome: No indirectness; Group 1 Number missing: 0

Protocol outcomes not reported by the study

Health-related quality of life at short (< 3 months); Health-related quality of life at medium (3 to 12 months); Health-related quality of life at long (>12 months); Pain at short (< 3 months); Pain at medium (3 to 12 months); Pain at long (>12 months); Joint swelling/joint inflammation at short (< 3 months); Joint swelling/joint inflammation at medium (3 to 12 months);

swelling/joint inflammation at long (> 12 months); Joint tenderness at short (< 3 months); Joint tenderness at medium (3 to 12 months); Joint tenderness at long (> 12 months); Patient global assessment of treatment success (response to treatment) at short (< 3 months); Patient global assessment of treatment success (response to treatment) at long (> 12 months); Adverse events — cardiovascular, renal and gastrointestinal (e.g. diarrhoea) at short (< 3 months); Adverse events — cardiovascular, renal and gastrointestinal (e.g. diarrhoea) at medium (3 to 12 months); Adverse events — cardiovascular, renal and gastrointestinal (e.g. diarrhoea) at long (> 12 months); Admissions (hospital & A&E) at short (< 3 months); Admissions (hospital & A&E) at medium 3 to 12 months); Admissions (hospital & A&E) at long (> 12 months); Discontinuation of ULT at short (< 3 months); Discontinuation of ULT at medium (3 to 12 months); Discontinuation of ULT at long (> 12 months); Frequency of flares at short (< 3 months); Frequency of flares at medium (3 to 12 months); Frequency of flares at long (> 12 months); Serum urate levels at long (> 12 months); Adverse events and complications of gout (radiographic joint damage, renal stones, tophi) at short (< 3 months); Adverse events and complications of gout (radiographic joint damage, renal stones, tophi) at long (> 12 months)

Study	Kim 2014 ⁶⁵
Study type	RCT (Patient randomised; Parallel)
Number of studies (number of participants)	1 (n=179)
Countries and setting	Conducted in South Korea; Setting: Outpatient follow up
Line of therapy	Mixed line
Duration of study	Intervention + follow up: 4 weeks
Method of assessment of guideline condition	Adequate method of assessment/diagnosis: Meeting the American College of Rheumatology criteria for gout
Stratum	Mixed population (people with chronic kidney disease and people without chronic kidney disease)
Subgroup analysis within study	Not applicable

Inclusion criteria	Meeting the preliminary criteria for the American College of Rheumatology for gout and had serum urate concentration of at least 8.0mg/dL at screening
Exclusion criteria	Serum creatinine concentration >1.5mg/dL (133 micromol/L); use of thiazide diuretics or medications containing aspirin or other salicylates; active liver disease; an alcohol intake of more than 14 drinks/week
Recruitment/selection of patients	The study was performed at 10 university affiliated hospitals in Korea
Age, gender, and ethnicity	Age - Mean (SD): 50.0 (11.8). Gender (M:F): 179:0. Ethnicity: Not stated
Further population details	1. Age: < 65 years 2. Setting: Secondary care
Extra comments	Baseline serum urate level (mean [SD]): 9.6 (1.2) mg/dL
Indirectness of population	No indirectness
Interventions	(n=36) Intervention 1: Xanthine oxidase inhibitor - Febuxostat 80mg. Febuxostat 80mg/day. Duration 4 weeks. Concurrent medication/care: No additional information. Indirectness: No indirectness Further details: 1. Choice of drug (drugs within the class, based on the intervention arm only): Febuxostat 80mg (n=38) Intervention 2: Xanthine oxidase inhibitor - Febuxostat 120mg. Febuxostat 120mg/day. Duration 4 weeks. Concurrent medication/care: No additional information. Indirectness: No indirectness Further details: 1. Choice of drug (drugs within the class, based on the intervention arm only): Febuxostat 120mg (n=38) Intervention 3: Xanthine oxidase inhibitor - Allopurinol for moderate gout 300-600mg. Allopurinol 300mg/day. Duration 4 weeks. Concurrent medication/care: No additional information. Indirectness: No indirectness Further details: 1. Choice of drug (drugs within the class, based on the intervention arm only): Allopurinol 300mg (n=39) Intervention 4: Placebo. Duration 4 weeks. Concurrent medication/care: No additional information. Indirectness: No indirectness Further details: 1. Choice of drug (drugs within the class, based on the intervention arm only):

Funding	Academic or government funding (This study was supported by a grant from Hallym University Medical Center Research Fun (01-2010-12))
	(01-2010-12))

RESULTS (NUMBERS ANALYSED) AND RISK OF BIAS FOR COMPARISON: FEBUXOSTAT 80MG versus ALLOPURINOL FOR MODERATE GOUT 300-600MG

Protocol outcome 1: Serum urate levels at short-term (< 3 months)

- Actual outcome for People without chronic kidney disease or people with CKD stages 1-2: Serum urate levels at 4 weeks; Group 1: mean -3.76 mg/dL (SD 1.42); n=36, Group 2: mean -4.61 mg/dL (SD 1.38); n=35; Comments: Baseline febuxostat 80mg: 9.5 (1.3). Baseline allopurinol: 9.5 (1.0).

Risk of bias: All domain - High, Selection - High, Blinding - Low, Incomplete outcome data - Low, Outcome reporting - Low, Measurement - Low, Crossover - Low, Subgroups - Low, Other 1 - Low; Indirectness of outcome: No indirectness; Baseline details: Reported, age, BMI, blood pressure, BUN, creatinine, eGFR, uric acid, cholesterol, triglyceride, fasting glucose, AST, ALT and smoking status; Group 1 Number missing: 1, Reason: 1 missed a follow up or withdrew prematurely after week 2; Group 2 Number missing: 2, Reason: 2 missed a follow up or withdrew prematurely after week 2

RESULTS (NUMBERS ANALYSED) AND RISK OF BIAS FOR COMPARISON: FEBUXOSTAT 80MG versus PLACEBO

Protocol outcome 1: Serum urate levels at short-term (< 3 months)

- Actual outcome for People without chronic kidney disease or people with CKD stages 1-2: Serum urate levels at 4 weeks; Group 1: mean -4.61 mg/dL (SD 1.38); n=35, Group 2: mean 0.07 mg/dL (SD 1.36); n=37; Comments: Baseline febuxostat 80mg: 9.5 (1.3). Baseline placebo: 9.7 (1.3).

Risk of bias: All domain - High, Selection - High, Blinding - Low, Incomplete outcome data - Low, Outcome reporting - Low, Measurement - Low, Crossover - Low, Subgroups - Low, Other 1 - Low; Indirectness of outcome: No indirectness; Baseline details: Reported, age, BMI, blood pressure, BUN, creatinine, eGFR, uric acid, cholesterol, triglyceride, fasting glucose, AST, ALT and smoking status; Group 1 Number missing: 1, Reason: 1 missed a follow up or withdrew prematurely after week 2; Group 2 Number missing: 2, Reason: 2 missed a follow up or withdrew prematurely after week 2

RESULTS (NUMBERS ANALYSED) AND RISK OF BIAS FOR COMPARISON: FEBUXOSTAT 120MG versus FEBUXOSTAT 80MG

Protocol outcome 1: Serum urate levels at short-term (< 3 months)

- Actual outcome for People without chronic kidney disease or people with CKD stages 1-2: Serum urate levels at 4 weeks; Group 1: mean -5.26 mg/dL (SD 1.91); n=36, Group 2: mean -4.61 mg/dL (SD 1.38); n=35; Comments: Baseline febuxostat 120mg; 9.5 (1.0). Baseline febuxostat 80mg; 9.5 (1.3).

Risk of bias: All domain - High, Selection - High, Blinding - Low, Incomplete outcome data - Low, Outcome reporting - Low, Measurement - Low, Crossover - Low, Subgroups - Low, Other 1 - Low; Indirectness of outcome: No indirectness; Baseline details: Reported, age, BMI, blood pressure, BUN, creatinine, eGFR, uric acid, cholesterol, triglyceride, fasting glucose, AST, ALT and smoking status; Group 1 Number missing: 2, Reason: 2 missed a follow up or withdrew prematurely after week 2; Group 2 Number missing: 1, Reason: 1 missed a follow up or withdrew prematurely after week 2

RESULTS (NUMBERS ANALYSED) AND RISK OF BIAS FOR COMPARISON: FEBUXOSTAT 120MG versus ALLOPURINOL FOR MODERATE GOUT 300-600MG

Protocol outcome 1: Serum urate levels at short-term (< 3 months)

- Actual outcome for People without chronic kidney disease or people with CKD stages 1-2: Serum urate levels at 4 weeks; Group 1: mean -5.26 mg/dL (SD 1.91); n=36, Group 2: mean -3.76 mg/dL (SD 1.42); n=36; Comments: Baseline febuxostat 120mg: 9.5 (1.0). Baseline allopurinol: 9.5 (1.0).

Risk of bias: All domain - High, Selection - High, Blinding - Low, Incomplete outcome data - Low, Outcome reporting - Low, Measurement - Low, Crossover - Low, Subgroups - Low, Other 1 - Low; Indirectness of outcome: No indirectness; Baseline details: Reported, age, BMI, blood pressure, BUN, creatinine, eGFR, uric acid, cholesterol, triglyceride, fasting glucose, AST, ALT and smoking status; Group 1 Number missing: 2, Reason: 2 missed a follow up or withdrew prematurely after week 2; Group 2 Number missing: 2, Reason: 2 missed a follow up or withdrew prematurely after week 2

RESULTS (NUMBERS ANALYSED) AND RISK OF BIAS FOR COMPARISON: FEBUXOSTAT 120MG versus PLACEBO

Protocol outcome 1: Serum urate levels at short-term (< 3 months)

- Actual outcome for People without chronic kidney disease or people with CKD stages 1-2: Serum urate levels at 4 weeks; Group 1: mean -5.26 mg/dL (SD 1.91); n=36, Group 2: mean 0.07 mg/dL (SD 1.36); n=37; Comments: Baseline febuxostat 120mg: 9.5 (1.0). Baseline placebo: 9.7 (1.3).

Risk of bias: All domain - High, Selection - High, Blinding - Low, Incomplete outcome data - Low, Outcome reporting - Low, Measurement - Low, Crossover - Low, Subgroups - Low, Other 1 - Low; Indirectness of outcome: No indirectness; Baseline details: Reported, age, BMI, blood pressure, BUN, creatinine, eGFR, uric acid, cholesterol, triglyceride, fasting glucose, AST, ALT and smoking status; Group 1 Number missing: 2, Reason: 2 missed a follow up or withdrew prematurely after week 2; Group 2 Number missing: 2, Reason: 2 missed a follow up or withdrew prematurely after week 2

RESULTS (NUMBERS ANALYSED) AND RISK OF BIAS FOR COMPARISON: ALLOPURINOL FOR MODERATE GOUT 300-600MG versus PLACEBO

Protocol outcome 1: Serum urate levels at short-term (< 3 months)

- Actual outcome for People without chronic kidney disease or people with CKD stages 1-2: Serum urate levels at 4 weeks; Group 1: mean -3.76 mg/dL (SD 1.42); n=36, Group 2: mean 0.07 mg/dL (SD 1.36); n=37; Comments: Baseline allopurinol: 9.5 (1.0). Baseline placebo: 9.7 (1.3).

Risk of bias: All domain - High, Selection - High, Blinding - Low, Incomplete outcome data - Low, Outcome reporting - Low, Measurement - Low, Crossover - Low, Subgroups - Low, Other 1 - Low; Indirectness of outcome: No indirectness; Baseline details: Reported, age, BMI, blood pressure, BUN, creatinine, eGFR, uric acid, cholesterol, triglyceride, fasting glucose, AST, ALT and smoking status; Group 1 Number missing: 2, Reason: 2 missed a follow up or withdrew prematurely after week 2; Group 2 Number missing: 2, Reason: 2 missed a follow up or withdrew prematurely after week 2

Protocol outcomes not reported by the study

Health-related quality of life at short (< 3 months); Health-related quality of life at medium (3 to 12 months); Health-related quality of life at long (>12 months); Pain at short (< 3 months); Pain at medium (3 to 12 months); Pain at long (>12 months); Joint swelling/joint inflammation at short (< 3 months); Joint swelling/joint inflammation at long (> 12 months); Joint tenderness at short (< 3 months); Joint tenderness at medium (3 to 12

months); Joint tenderness at long (> 12 months); Patient global assessment of treatment success (response to treatment) at short (< 3 months); Patient global assessment of treatment success (response to treatment) at medium (3 to 12 months); Patient global assessment of treatment success (response to treatment) at long (> 12 months); Adverse events — cardiovascular, renal and gastrointestinal (e.g. diarrhoea) at short (< 3 months); Adverse events — cardiovascular, renal and gastrointestinal (e.g. diarrhoea) at long (> 12 months); Admissions (hospital & A&E) at short (< 3 months); Admissions (hospital & A&E) at medium 3 to 12 months); Admissions (hospital & A&E) at long (> 12 months); Discontinuation of ULT at short (< 3 months); Discontinuation of ULT at medium (3 to 12 months); Discontinuation of ULT at long (> 12 months); Frequency of flares at short (< 3 months); Frequency of flares at medium (3 to 12 months); Frequency of flares at long (> 12 months); Serum urate levels at medium (3 to 12 months); Serum urate levels at long (> 12 months); Adverse events and complications of gout (radiographic joint damage, renal stones, tophi) at medium (3 to 12 months); Adverse events and complications of gout (radiographic joint damage, renal stones, tophi) at long (> 12 months)

Study	Mackenzie 2020 ⁷⁸
Study type	RCT (Patient randomised; Parallel)
Number of studies (number of participants)	1 (n=6128)
Countries and setting	Conducted in Denmark, Sweden, United Kingdom; Setting: Primary care
Line of therapy	2nd line
Duration of study	Intervention + follow up: Median follow-up time was 1467 days (IQR 1029–2052) and median on-treatment follow-up was 1324 days (IQR 870–1919).
Method of assessment of guideline condition	Adequate method of assessment/diagnosis

Stratum	Mixed population (people with chronic kidney disease and people without chronic kidney disease)
Subgroup analysis within study	Not applicable
Inclusion criteria	Eligible patients were aged 60 years or older, had gout, and, in the opinion of the recruiting physician, required urate-lowering therapy. No patients with asymptomatic hyperuricaemia were recruited to the study. Eligible participants also had at least one additional cardiovascular risk factor and were already receiving allopurinol therapy.
Exclusion criteria	Patients with a history of myocardial infarction or stroke in the previous 6 months and those with congestive heart failure (New York Heart Association [NYHA] class III or IV) or severe renal impairment were excluded.
Age, gender and ethnicity	Age - Mean (SD): 71 (6.4). Gender (M:F): 5225/903. Ethnicity: Allopurinol group — white 3036 (99.1%), Asian 14 (0.5%), Afro-Caribbean 8 (0.3%), Oriental 1 (<0.1%), Other 6 (0.2%) Febuxostat group - white 3034 (99.1%), Asian 11 (0.4%), Afro-Caribbean 10 (0.3%), Oriental 2 (0.1%), Other 6 (0.2%)
Further population details	1. Age: > 65 years (Allopurinol group 70.9(6.5), Febuxostat 71(6.4)). 2. Setting: Primary care
Indirectness of population	No indirectness
Interventions	(n=3065) Intervention 1: Xanthine oxidase inhibitor - Allopurinol for moderate gout 300-600mg. Allopurinol mixed severity dose mean: 279 mg. (100mg -10% of patients, 200mg - 23.3% of patients, 300mg - 50.9%, 400mg - 11.9%, 500-900 mg - 3.9% of patients). Patients in the allopurinol group were given allopurinol orally (100 mg or 300 mg tablets; Salutas Pharma [Barleben, Germany] or Teva Pharmaceutical Works[Debrecen, Hungary]) at the optimised dose determined prerandomisation If serum urate was not controlled to the European League Against Rheumatism (EULAR)target of less than 0·357 mmol/L (<6 mg/dL)12 on the patient's pre-study allopurinol dose, the patient commenced a lead-in phase in which the dose was increased by 100 mg/day every 2 weeks until the patient's urate concentration was at target or until they reached the maximum licensed dose (900 mg/day) or maximum tolerated dose of allopurinol. This dose increase was done because 80 mg febuxostat is a more potent urate-lowering therapy than low-dose allopurinol. Patients could continue in the study even if the target urate concentration had not been reached after the maximum dose increase. Duration median on treatment follow up 1324 days. Concurrent medication/care: 6months of prophylaxis against gout flares was offered to all patients at the start of their randomly allocated therapy. First-line gout flare prophylaxis was with colchicine (0·5 mg once or twice daily), and

second-line alternatives were non-steroidal anti-inflammatory drugs (NSAIDs; naproxen, diclofenac, ormeloxicam) with gastric protection (omeprazole or ranitidine). Patients could decline or discontinue gout flare prophylaxis at any time. Indirectness: No indirectness

Further details: 1. Choice of drug (drugs within the class, based on the intervention arm only): Allopurinol mixed severity dose mean: 279 mg

(n=3063) Intervention 2: Xanthine oxidase inhibitor - Febuxostat 80mg. Febuxostat mixed dose, mean 81 mg. (97.5% of patients were on 80 mg, 2.5 % were on 120mg). Patients in the febuxostat group were given febuxostat orally (80 mg and 120 mg tablets; Patheon France [Bourgoin Jallieu, France] or Menarini [Dresden, Germany]) at 80 mg daily for the first 2 weeks after randomisation. After 2weeks, serum urate concentration was measured and, if not controlled to the EULAR target, the febuxostat dose was increased to 120 mg daily. Duration median on treatment follow up 1324. Concurrent medication/care: 6months of prophylaxis against gout flares was offered to all patients at the start of their randomly allocated therapy. First-line gout flare prophylaxis was with colchicine (0·5 mg once or twice daily), and second-line alternatives were non-steroidal anti-inflammatory drugs (NSAIDs; naproxen, diclofenac, ormeloxicam) with gastric protection (omeprazole or ranitidine). Patients could decline or discontinue gout flare prophylaxis at any time. Indirectness: No indirectness Further details: 1. Choice of drug (drugs within the class, based on the intervention arm only): Febuxostat 80mg

Funding

Other author(s) funded by industry (Menarini, Ipsen, and Teijin Pharma Ltd.

RESULTS (NUMBERS ANALYSED) AND RISK OF BIAS FOR COMPARISON: ALLOPURINOL FOR MODERATE GOUT 300-600MG versus FEBUXOSTAT 80MG

Protocol outcome 1: Adverse events – cardiovascular, renal and gastrointestinal (e.g. diarrhoea) at long (> 12 months)

- Actual outcome for Mixed population (people with chronic kidney disease and people without chronic kidney disease): Cardiovascular adverse events at >12 months; Group 1: 601/3050, Group 2: 570/3001

Risk of bias: All domain - Low, Selection - Low, Blinding - Low, Incomplete outcome data - Low, Outcome reporting - Low, Measurement - Low, Crossover - Low; Indirectness of outcome: No indirectness; Group 1 Number missing: 0; Group 2 Number missing: 0

- Actual outcome for Mixed population (people with chronic kidney disease and people without chronic kidney disease): Renal and urinary adverse events at >12 months; Group 1: 135/3050, Group 2: 129/3001

Risk of bias: All domain - Low, Selection - Low, Blinding - Low, Incomplete outcome data - Low, Outcome reporting - Low, Measurement - Low, Crossover - Low; Indirectness of outcome: No indirectness; Group 1 Number missing: 0; Group 2 Number missing: 0

- Actual outcome for Mixed population (people with chronic kidney disease and people without chronic kidney disease): Gastrointestinal adverse events at >12 months; Group 1: 285/3050, Group 2: 256/3001

Risk of bias: All domain - Low, Selection - Low, Blinding - Low, Incomplete outcome data - Low, Outcome reporting - Low, Measurement - Low, Crossover - Low; Indirectness

of outcome: No indirectness; Group 1 Number missing: 0; Group 2 Number missing: 0

Protocol outcome 2: Admissions (hospital & A&E) at long (> 12 months)

- Actual outcome for Mixed population (people with chronic kidney disease and people without chronic kidney disease): Hospitalisation at >12 months; Group 1: 435/3065, Group 2: 424/3063

Risk of bias: All domain - Low, Selection - Low, Blinding - Low, Incomplete outcome data - Low, Outcome reporting - Low, Measurement - Low, Crossover - Low; Indirectness of outcome: No indirectness; Group 1 Number missing: 0; Group 2 Number missing: 0

Protocol outcome 3: Serum urate levels at long (> 12 months)

- Actual outcome for Mixed population (people with chronic kidney disease and people without chronic kidney disease): Number of people achieving sUA <6 mg/dL at 1 year; Group 1: 2362/2751, Group 2: 2237/2306

Risk of bias: All domain - High, Selection - Low, Blinding - Low, Incomplete outcome data - High, Outcome reporting - Low, Measurement - Low, Crossover - Low; Indirectness of outcome: No indirectness; Group 1 Number missing: 314; Group 2 Number missing: 757

- Actual outcome for Mixed population (people with chronic kidney disease and people without chronic kidney disease): Number of people achieving sUA <6 mg/dL at 2 years; Group 1: 2192/2547, Group 2: 2060/2121

Risk of bias: All domain - High, Selection - Low, Blinding - Low, Incomplete outcome data - High, Outcome reporting - Low, Measurement - Low, Crossover - Low; Indirectness of outcome: No indirectness; Group 1 Number missing: 518; Group 2 Number missing: 942

- Actual outcome for Mixed population (people with chronic kidney disease and people without chronic kidney disease): Number of people achieving sUA <6 mg/dL at 3 years; Group 1: 1622/1851, Group 2: 1464/1505

Risk of bias: All domain - Very high, Selection - Low, Blinding - Low, Incomplete outcome data - Very high, Outcome reporting - Low, Measurement - Low, Crossover - Low; Indirectness of outcome: No indirectness; Group 1 Number missing: 1214; Group 2 Number missing: 1558

- Actual outcome for Mixed population (people with chronic kidney disease and people without chronic kidney disease): Number of people achieving sUA <6 mg/dL at 4 years; Group 1: 1065/1223, Group 2: 1004/1034

Risk of bias: All domain - Very high, Selection - Low, Blinding - Low, Incomplete outcome data - Very high, Outcome reporting - Low, Measurement - Low, Crossover - Low; Indirectness of outcome: No indirectness; Group 1 Number missing: 1842; Group 2 Number missing: 2029

- Actual outcome for Mixed population (people with chronic kidney disease and people without chronic kidney disease): Number of people achieving sUA <6 mg/dL at 5 years; Group 1: 692/799, Group 2: 676/695

Risk of bias: All domain - Very high, Selection - Low, Blinding - Low, Incomplete outcome data - Very high, Outcome reporting - Low, Measurement - Low, Crossover - Low; Indirectness of outcome: No indirectness; Group 1 Number missing: 2266; Group 2 Number missing: 2368

- Actual outcome for Mixed population (people with chronic kidney disease and people without chronic kidney disease): Number of people achieving sUA <6 mg/dL at 6 years; Group 1: 360/406, Group 2: 335/347

Risk of bias: All domain - Very high, Selection - Low, Blinding - Low, Incomplete outcome data - Very high, Outcome reporting - Low, Measurement - Low, Crossover - Low; Indirectness of outcome: No indirectness; Group 1 Number missing: 2659; Group 2 Number missing: 2716

- Actual outcome for Mixed population (people with chronic kidney disease and people without chronic kidney disease): Number of people achieving sUA <6 mg/dL at 7 years; Group 1: 76/85, Group 2: 81/83

Risk of bias: All domain - Very high, Selection - Low, Blinding - Low, Incomplete outcome data - Very high, Outcome reporting - Low, Measurement - Low, Crossover - Low; Indirectness of outcome: No indirectness; Group 1 Number missing: 2980; Group 2 Number missing: 2980

- Actual outcome for Mixed population (people with chronic kidney disease and people without chronic kidney disease): Number of people achieving sUA <5 mg/dL at 1 year; Group 1: 1270/2751, Group 2: 2057/2306

Risk of bias: All domain - High, Selection - Low, Blinding - Low, Incomplete outcome data - High, Outcome reporting - Low, Measurement - Low, Crossover - Low; Indirectness of outcome: No indirectness; Group 1 Number missing: 314; Group 2 Number missing: 757

- Actual outcome for Mixed population (people with chronic kidney disease and people without chronic kidney disease): Number of people achieving sUA <5 mg/dL at 2 years; Group 1: 1246/2547, Group 2: 1936/2121

Risk of bias: All domain - High, Selection - Low, Blinding - Low, Incomplete outcome data - High, Outcome reporting - Low, Measurement - Low, Crossover - Low; Indirectness of outcome: No indirectness; Group 1 Number missing: 518; Group 2 Number missing: 942

- Actual outcome for Mixed population (people with chronic kidney disease and people without chronic kidney disease): Number of people achieving sUA <5 mg/dL at 3 years; Group 1: 948/1851, Group 2: 1378/1505

Risk of bias: All domain - Very high, Selection - Low, Blinding - Low, Incomplete outcome data - Very high, Outcome reporting - Low, Measurement - Low, Crossover - Low; Indirectness of outcome: No indirectness; Group 1 Number missing: 1214; Group 2 Number missing: 1558

- Actual outcome for Mixed population (people with chronic kidney disease and people without chronic kidney disease): Number of people achieving sUA <5 mg/dL at 4 years; Group 1: 647/1223, Group 2: 937/1034

Risk of bias: All domain - Very high, Selection - Low, Blinding - Low, Incomplete outcome data - Very high, Outcome reporting - Low, Measurement - Low, Crossover - Low; Indirectness of outcome: No indirectness; Group 1 Number missing: 1842; Group 2 Number missing: 2029

- Actual outcome for Mixed population (people with chronic kidney disease and people without chronic kidney disease): Number of people achieving sUA <5 mg/dL at 5 years; Group 1: 429/799, Group 2: 635/695

Risk of bias: All domain - Very high, Selection - Low, Blinding - Low, Incomplete outcome data - Very high, Outcome reporting - Low, Measurement - Low, Crossover - Low; Indirectness of outcome: No indirectness; Group 1 Number missing: 2266; Group 2 Number missing: 2368

- Actual outcome for Mixed population (people with chronic kidney disease and people without chronic kidney disease): Number of people achieving sUA <5 mg/dL at 6 years; Group 1: 229/406, Group 2: 317/347

Risk of bias: All domain - Very high, Selection - Low, Blinding - Low, Incomplete outcome data - Very high, Outcome reporting - Low, Measurement - Low, Crossover - Low; Indirectness of outcome: No indirectness; Group 1 Number missing: 2659; Group 2 Number missing: 2716

- Actual outcome for Mixed population (people with chronic kidney disease and people without chronic kidney disease): Number of people achieving sUA <5 mg/dL at 7 years; Group 1: 55/85, Group 2: 75/83

Risk of bias: All domain - Very high, Selection - Low, Blinding - Low, Incomplete outcome data - Very high, Outcome reporting - Low, Measurement - Low, Crossover - Low; Indirectness of outcome: No indirectness; Group 1 Number missing: 2980; Group 2 Number missing: 2980

Protocol outcomes not reported by the study

Health-related quality of life at short (< 3 months); Health-related quality of life at medium (3 to 12 months); Health-related quality of life at long (>12 months); Pain at short (< 3 months); Pain at medium (3 to 12 months); Pain at long (>12 months); Joint swelling/joint inflammation at short (< 3 months); Joint swelling/joint inflammation at medium (3 to 12 months);

swelling/joint inflammation at long (> 12 months); Joint tenderness at short (< 3 months); Joint tenderness at medium (3 to 12 months); Joint tenderness at long (> 12 months); Patient global assessment of treatment success (response to treatment) at short (< 3 months); Patient global assessment of treatment success (response to treatment) at long (> 12 months); Adverse events — cardiovascular, renal and gastrointestinal (e.g. diarrhoea) at short (< 3 months); Adverse events — cardiovascular, renal and gastrointestinal (e.g. diarrhoea) at medium (3 to 12 months); Admissions (hospital & A&E) at short (< 3 months); Admissions (hospital & A&E) at medium 3 to 12 months); Discontinuation of ULT at short (< 3 months); Discontinuation of ULT at long (> 12 months); Frequency of flares at short (< 3 months); Frequency of flares at medium (3 to 12 months); Frequency of flares at long (> 12 months); Serum urate levels at short (< 3 months); Serum urate levels at medium (3 to 12 months); Adverse events and complications of gout (radiographic joint damage, renal stones, tophi) at short (< 3 months); Adverse events and complications of gout (radiographic joint damage, renal stones, tophi) at long (> 12 months); Adverse events and complications of gout (radiographic joint damage, renal stones, tophi) at long (> 12 months);

Study	Saag 2019 ⁹⁶
Study type	RCT (Patient randomised; Parallel)
Number of studies (number of participants)	1 (n=1783)
Countries and setting	Conducted in USA; Setting: Outpatient follow up
Line of therapy	Mixed line
Duration of study	Intervention + follow up: 3 months
Method of assessment of guideline condition	Adequate method of assessment/diagnosis: Gout defined as fulfilling the American College of Rheumatology gout classification criteria
Stratum	Mixed population (people with chronic kidney disease and people without chronic kidney disease)
Subgroup analysis within study	Not applicable
Inclusion criteria	Age at least 18 years; a history or presence of gout; a serum urate level of at least 8.0 mg/dL on the day -4 screening visit; at least 1 gout flare within 12 months prior to screening; eGFR of at least 15mL/min at screening, and at least 30^ should have moderate-to-severe renal impairment.
Exclusion criteria	Secondary hyperuricaemia; history of xanthuria; known hypersensitivity to febuxostat; or any components in its formulations; know hypersensitivity to naproxen, any other NSAID, aspirin, lansoprazole, colchicine, or any components in their formulation; history of cardiovascular disease, including myocardial infarction, stroke, hospitalised unstable angina, cardiac or cerebrovascular revascularisation procedure, or hospitalised transient ischaemic attack (except in patients who had severe renal impairment); history of cancer (other than basal cell carcinoma of the skin) within 5 years prior to the screening visit; history of drug/alcohol abuse or consumption of >14 alcoholic beverages/week; presence of rheumatoid arthritis; active peptic ulcer disease; any significant medical condition that, in the investigator's opinion, would interfere with the treatment,

	safety, or compliance with the protocol. People with severe renal impairment who had a myocardial infarction or stroke within 90 days prior to screening or randomization were also excluded.
Recruitment/selection of patients	Multicentre trial conducted from April 18th 2015 to November 18th 2016
Age, gender, and ethnicity	Age - Mean (SD): 55.1 (11.7). Gender (M:F): 1577:206. Ethnicity: White = 1147, Black/African American = 474
Further population details	1. Age: < 65 years 2. Setting: Not stated / Unclear
Extra comments	Baseline serum urate level (mean [SD]): 9.6 (1.3) mg/dL. Renal function: Severely impaired = 100, moderately impaired = 483, mildly impaired = 965, normal = 235
Indirectness of population	No indirectness
Interventions	(n=357) Intervention 1: Xanthine oxidase inhibitor - Febuxostat 80mg. Febuxostat 80mg immediate release orally once daily for 3 months. Duration 3 months. Concurrent medication/care: No additional information. Indirectness: No indirectness Further details: 1. Choice of drug (drugs within the class, based on the intervention arm only): Febuxostat 80mg (n=357) Intervention 2: Placebo orally once a day for 3 months. Duration 3 months. Concurrent medication/care: No additional information. Indirectness: No indirectness Further details: 1. Choice of drug (drugs within the class, based on the intervention arm only): Placebo
Funding	Study funded by industry (Supported by Takeda Pharmaceuticals International)

RESULTS (NUMBERS ANALYSED) AND RISK OF BIAS FOR COMPARISON: FEBUXOSTAT 80MG versus PLACEBO

Protocol outcome 1: Adverse events – cardiovascular, renal and gastrointestinal (e.g. diarrhoea) at medium-term (3 to 12 months)

Risk of bias: All domain - Low, Selection - Low, Blinding - Low, Incomplete outcome data - Low, Outcome reporting - Low, Measurement - Low, Crossover - Low, Subgroups - Low, Other 1 - Low; Indirectness of outcome: No indirectness; Baseline details: Reported age, sex, race, BMI, baseline urate level, approximate gout flares during the past year and renal function at baseline; Group 1 Number missing: 68, Reason: 13 pre-treatment event/adverse event, 12 major protocol development, 18 lost to follow up, 15

⁻ Actual outcome for Mixed population (people with chronic kidney disease and people without chronic kidney disease): Vascular adverse events - hypertension at 3 months; Group 1: 8/357, Group 2: 10/356

voluntary withdrawal, 1 lack of efficacy, 9 other; Group 2 Number missing: 62, Reason: 9 pre-treatment event/adverse event, 9 major protocol deviation, 13 lost to follow up, 20 voluntary withdrawal, 1 gout flare, 10 other

- Actual outcome for Mixed population (people with chronic kidney disease and people without chronic kidney disease): Gastrointestinal adverse events at 3 months; Group 1: 21/357, Group 2: 13/356

Risk of bias: All domain - Low, Selection - Low, Blinding - Low, Incomplete outcome data - Low, Outcome reporting - Low, Measurement - Low, Crossover - Low, Subgroups - Low, Other 1 - Low; Indirectness of outcome: No indirectness; Baseline details: Reported age, sex, race, BMI, baseline urate level, approximate gout flares during the past year and renal function at baseline; Group 1 Number missing: 68, Reason: 13 pre-treatment event/adverse event, 12 major protocol development, 18 lost to follow up, 15 voluntary withdrawal, 1 lack of efficacy, 9 other; Group 2 Number missing: 62, Reason: 9 pre-treatment event/adverse event, 9 major protocol deviation, 13 lost to follow up, 20 voluntary withdrawal, 1 gout flare, 10 other

Protocol outcome 2: Frequency of flares at medium-term (3 to 12 months)

- Actual outcome for Mixed population (people with chronic kidney disease and people without chronic kidney disease): Frequency of flares at 3 months; Group 1: 97/357, Group 2: 74/357

Risk of bias: All domain - Low, Selection - Low, Blinding - Low, Incomplete outcome data - Low, Outcome reporting - Low, Measurement - Low, Crossover - Low, Subgroups - Low, Other 1 - Low; Indirectness of outcome: No indirectness; Baseline details: Reported age, sex, race, BMI, baseline urate level, approximate gout flares during the past year and renal function at baseline; Group 1 Number missing: 68, Reason: 13 pre-treatment event/adverse event, 12 major protocol development, 18 lost to follow up, 15 voluntary withdrawal, 1 lack of efficacy, 9 other; Group 2 Number missing: 62, Reason: 9 pre-treatment event/adverse event, 9 major protocol deviation, 13 lost to follow up, 20 voluntary withdrawal, 1 gout flare, 10 other

Protocol outcome 3: Serum urate levels at medium-term (3 to 12 months)

- Actual outcome for Mixed population (people with chronic kidney disease and people without chronic kidney disease): number of people achieving sUA <6mg/dL at 3 months; Group 1: 206/357, Group 2: 2/357

Risk of bias: All domain - Low, Selection - Low, Blinding - Low, Incomplete outcome data - Low, Outcome reporting - Low, Measurement - Low, Crossover - Low, Subgroups - Low, Other 1 - Low; Indirectness of outcome: No indirectness; Baseline details: Reported age, sex, race, BMI, baseline urate level, approximate gout flares during the past year and renal function at baseline; Group 1 Number missing: 68, Reason: 13 pre-treatment event/adverse event, 12 major protocol development, 18 lost to follow up, 15 voluntary withdrawal, 1 lack of efficacy, 9 other; Group 2 Number missing: 62, Reason: 9 pre-treatment event/adverse event, 9 major protocol deviation, 13 lost to follow up, 20 voluntary withdrawal, 1 gout flare, 10 other

- Actual outcome for Mixed population (people with chronic kidney disease and people without chronic kidney disease): number of people achieving sUA <5mg/dL at 3 months; Group 1: 152/357, Group 2: 1/357

Risk of bias: All domain - Low, Selection - Low, Blinding - Low, Incomplete outcome data - Low, Outcome reporting - Low, Measurement - Low, Crossover - Low, Subgroups - Low, Other 1 - Low; Indirectness of outcome: No indirectness; Baseline details: Reported age, sex, race, BMI, baseline urate level, approximate gout flares during the past year and renal function at baseline; Group 1 Number missing: 68, Reason: 13 pre-treatment event/adverse event, 12 major protocol development, 18 lost to follow up, 15 voluntary withdrawal, 1 lack of efficacy, 9 other; Group 2 Number missing: 62, Reason: 9 pre-treatment event/adverse event, 9 major protocol deviation, 13 lost to follow up, 20 voluntary withdrawal, 1 gout flare, 10 other

Protocol outcomes not reported by the
study

Health-related quality of life at short (< 3 months); Health-related quality of life at medium (3 to 12 months); Health-related quality of life at long (>12 months); Pain at short (< 3 months); Pain at medium (3 to 12 months); Pain at long (>12 months); Joint swelling/joint inflammation at short (< 3 months); Joint swelling/joint inflammation at medium (3 to 12 months); Joint swelling/joint inflammation at long (> 12 months); Joint tenderness at short (< 3 months); Joint tenderness at medium (3 to 12 months); Joint tenderness at long (> 12 months); Patient global assessment of treatment success (response to treatment) at short (< 3 months); Patient global assessment of treatment success (response to treatment) at medium (3 to 12 months); Patient global assessment of treatment success (response to treatment) at long (> 12 months); Adverse events – cardiovascular, renal and gastrointestinal (e.g. diarrhoea) at short (< 3 months); Adverse events – cardiovascular, renal and gastrointestinal (e.g. diarrhoea) at long (> 12 months); Admissions (hospital & A&E) at short (< 3 months); Admissions (hospital & A&E) at medium 3 to 12 months); Admissions (hospital & A&E) at long (> 12 months); Discontinuation of ULT at short (< 3 months); Discontinuation of ULT at medium (3 to 12 months); Discontinuation of ULT at long (> 12 months); Frequency of flares at short (< 3 months); Frequency of flares at long (> 12 months); Serum urate levels at short (< 3 months); Serum urate levels at long (> 12 months); Adverse events and complications of gout (radiographic joint damage, renal stones, tophi) at short (< 3 months); Adverse events and complications of gout (radiographic joint damage, renal stones, tophi) at medium (3 to 12 months); Adverse events and complications of gout (radiographic joint damage, renal stones, tophi) at long (> 12 months)

Study	Schumacher 2008 ¹⁰⁰
Study type	RCT (Patient randomised; Parallel)
Number of studies (number of participants)	1 (n=1072)
Countries and setting	Conducted in USA; Setting: Outpatient follow up
Line of therapy	Mixed line
Duration of study	Intervention + follow up: 28 weeks
Method of assessment of guideline condition	Adequate method of assessment/diagnosis: Gout defined by the American College of Rheumatology

Stratum	Mixed population (people with chronic kidney disease and people without chronic kidney disease)
Subgroup analysis within study	Not applicable
Inclusion criteria	People of either sex and 18-85 years of age, inclusive, with gout (defined by the American College of Rheumatology preliminary criteria), hyperuricemia (defined for this study as a serum urate level of at least 8.0mg/dL) and normal (serum creatinine level no more than 1.5mg/dL) or impaired (serum creatinine level >1.5 to no more than 2.0mg/dL) renal function at day -2
Exclusion criteria	Intolerance to allopurinol, naproxen, or colchicine; history of renal calculi; alcohol intake of at least 14 drinks/week; hepatic dysfunction with alanine aminotransferase and aspartate aminotransferase both >1.5 times the upper limit of normal; or any other significant medical conditions
Recruitment/selection of patients	Multicentre trial
Age, gender, and ethnicity	Age - Mean (SD): 51.8 (12.2). Gender (M:F): 1005:67. Ethnicity: White = 835, Minority = 237
Further population details	1. Age: < 65 years 2. Setting: Primary care (The majority of investigators were primary care physicians).
Extra comments	Serum urate level: Not stated. Mild to moderate renal impairment: 40
Indirectness of population	No indirectness
Interventions	(n=267) Intervention 1: Xanthine oxidase inhibitor - Febuxostat 80mg. Febuxostat 80mg a day. Duration 28 weeks. Concurrent medication/care: A washout of previous therapy for a period of 2 weeks was achieved with people being offered either colchicine 0.6mg once daily or naproxen 250mg twice daily during the period. They were continued for the first 8 weeks of the study. Indirectness: No indirectness Further details: 1. Choice of drug (drugs within the class, based on the intervention arm only): Febuxostat 80mg
	(n=269) Intervention 2: Xanthine oxidase inhibitor - Febuxostat 120mg. Febuxostat 120mg a day. Duration 28 weeks. Concurrent medication/care: A washout of previous therapy for a period of 2 weeks was achieved with people being offered either colchicine 0.6mg once daily or naproxen 250mg twice daily during the period. They were continued for the first 8 weeks of the study. Indirectness: No indirectness

Further details: 1. Choice of drug (drugs within the class, based on the intervention arm only): Febuxostat 120mg

(n=268) Intervention 3: Xanthine oxidase inhibitor - Allopurinol for moderate gout 300-600mg. Allopurinol 300mg a day. Duration 28 weeks. Concurrent medication/care: A washout of previous therapy for a period of 2 weeks was achieved with people being offered either colchicine 0.6mg once daily or naproxen 250mg twice daily during the period. They were continued for the first 8 weeks of the study. Indirectness: No indirectness

Further details: 1. Choice of drug (drugs within the class, based on the intervention arm only): Allopurinol 300mg

(n=134) Intervention 4: Placebo each day. Duration 28 weeks. Concurrent medication/care: A washout of previous therapy for a period of 2 weeks was achieved with people being offered either colchicine 0.6mg once daily or naproxen 250mg twice daily during the period. They were continued for the first 8 weeks of the study. Indirectness: No indirectness Further details: 1. Choice of drug (drugs within the class, based on the intervention arm only): Placebo

Study funded by industry (Supported by Takeda Global Research & Development Center, Inc., Deerfield, Illinois. Dr. Schumacher's work was supported by grants from Takeda Global Research & Development Center, Inc.)

RESULTS (NUMBERS ANALYSED) AND RISK OF BIAS FOR COMPARISON: FEBUXOSTAT 80MG versus ALLOPURINOL FOR MODERATE GOUT 300-600MG

Protocol outcome 1: Adverse events – cardiovascular, renal and gastrointestinal (e.g. diarrhoea) at medium (3 to 12 months)

- Actual outcome for Mixed population (people with chronic kidney disease and people without chronic kidney disease): Cardiovascular adverse events at 28 weeks; Group 1: 5/267, Group 2: 1/268

Risk of bias: All domain - Very high, Selection - High, Blinding - Low, Incomplete outcome data - High, Outcome reporting - Low, Measurement - Low, Crossover - Low, Subgroups - Low, Other 1 - Low; Indirectness of outcome: No indirectness; Baseline details: Reported age, gender, race, BMI, hypercholesterolemia, hyperlipidaemia, hypertension, cardiovascular disease, gout history, history/presence of tophi, recent use of allopurinol, low-dose aspirin use, mild to moderate renal impairment; Group 1 Number missing: 93, Reason: Febuxostat 80mg: 93 withdrew. 18 adverse events. 6 protocol violation. 16 personal reasons. 19 lost to follow up. 6 therapeutic failure. 13 gout flare. 15 others; Group 2 Number missing: 57, Reason: Allopurinol: 57 withdrew. 18 adverse events. 6 protocol violation. 9 personal reasons. 17 lost to follow up. 1 therapeutic failure. 1 gout flare. 5 other.

- Actual outcome for Mixed population (people with chronic kidney disease and people without chronic kidney disease): Gastrointestinal adverse events (diarrhoea) at 28 weeks; Group 1: 16/267, Group 2: 17/268 - denominator unclear. Use with caution). Risk of bias: All domain - Very high, Selection - High, Blinding - Low, Incomplete

outcome data - High, Outcome reporting - Low, Measurement - Low, Crossover - Low, Subgroups - Low, Other 1 - Low; Indirectness of outcome: No indirectness; Baseline details: Reported age, gender, race, BMI, hypercholesterolemia, hyperlipidaemia, hypertension, cardiovascular disease, gout history, history/presence of tophi, recent use of allopurinol, low-dose aspirin use, mild to moderate renal impairment; Group 1 Number missing: 93, Reason: Febuxostat 80mg: 93 withdrew. 18 adverse events. 6 protocol violation. 16 personal reasons. 19 lost to follow up. 6 therapeutic failure. 13 gout flare. 15 other; Group 2 Number missing: 57, Reason: Allopurinol: 57 withdrew. 18 adverse events. 6 protocol violation. 9 personal reasons. 17 lost to follow up. 1 therapeutic failure. 1 gout flare. 5 other.

- Actual outcome for Mixed population (people with chronic kidney disease and people without chronic kidney disease): Gastrointestinal adverse events (nausea and vomiting symptoms) at 28 weeks; Group 1: 12/267, Group 2: 6/268; denominator unclear. Use with caution).

 Risk of bias: All domain Very high, Selection High, Blinding Low, Incomplete outcome data High, Outcome reporting Low, Measurement Low, Crossover Low, Subgroups Low, Other 1 Low; Indirectness of outcome: No indirectness; Baseline details: Reported age, gender, race, BMI, hypercholesterolemia, hyperlipidaemia, hypertension, cardiovascular disease, gout history, history/presence of tophi, recent use of allopurinol, low-dose aspirin use, mild to moderate renal impairment; Group 1 Number missing: 93, Reason: Febuxostat 80mg: 93 withdrew. 18 adverse events. 6 protocol violation. 16 personal reasons. 19 lost to follow up. 6 therapeutic failure. 13 gout flare. 15 other; Group 2 Number missing: 57, Reason: Allopurinol: 57 withdrew. 18 adverse events. 6 protocol violation. 9 personal reasons. 17 lost to follow up. 1 therapeutic failure. 1 gout flare. 5 other.
- Actual outcome for Mixed population (people with chronic kidney disease and people without chronic kidney disease): Gastrointestinal adverse events (gastrointestinal and abdominal pains) at 28 weeks; Group 1: 6/267, Group 2: 6/268; denominator unclear. Use with caution).

Risk of bias: All domain - Very high, Selection - High, Blinding - Low, Incomplete outcome data - High, Outcome reporting - Low, Measurement - Low, Crossover - Low, Subgroups - Low, Other 1 - Low; Indirectness of outcome: No indirectness; Baseline details: Reported age, gender, race, BMI, hypercholesterolemia, hyperlipidaemia, hypertension, cardiovascular disease, gout history, history/presence of tophi, recent use of allopurinol, low-dose aspirin use, mild to moderate renal impairment; Group 1 Number missing: 93, Reason: Febuxostat 80mg: 93 withdrew. 18 adverse events. 6 protocol violation. 16 personal reasons. 19 lost to follow up. 6 therapeutic failure. 13 gout flare. 15 other; Group 2 Number missing: 57, Reason: Allopurinol: 57 withdrew. 18 adverse events. 6 protocol violation. 9 personal reasons. 17 lost to follow up. 1 therapeutic failure. 1 gout flare. 5 other.

Protocol outcome 2: Frequency of flares at short (< 3 months)

- Actual outcome for Mixed population (people with chronic kidney disease and people without chronic kidney disease): People requiring treatment for gout flare at 8 weeks; Group 1: 73/267, Group 2: 61/268

Risk of bias: All domain - Very high, Selection - High, Blinding - Low, Incomplete outcome data - High, Outcome reporting - Low, Measurement - Low, Crossover - Low, Subgroups - Low, Other 1 - Low; Indirectness of outcome: No indirectness; Baseline details: Reported age, gender, race, BMI, hypercholesterolemia, hyperlipidaemia, hypertension, cardiovascular disease, gout history, history/presence of tophi, recent use of allopurinol, low-dose aspirin use, mild to moderate renal impairment; Group 1 Number missing: 93, Reason: Febuxostat 80mg: 93 withdrew. 18 adverse events. 6 protocol violation. 16 personal reasons. 19 lost to follow up. 6 therapeutic failure. 13 gout flare. 15 other; Group 2 Number missing: 57, Reason: Allopurinol: 57 withdrew. 18 adverse events. 6 protocol violation. 9 personal reasons. 17 lost to follow up. 1 therapeutic failure. 1 gout flare. 5 other.

Protocol outcome 3: Serum urate levels at medium (3 to 12 months)

- Actual outcome for Mixed population (people with chronic kidney disease and people without chronic kidney disease): Number of people achieving sUA <6mg/dL at 28 weeks; Group 1: 183/253, Group 2: 102/263

Risk of bias: All domain - Very high, Selection - High, Blinding - Low, Incomplete outcome data - High, Outcome reporting - Low, Measurement - Low, Crossover - Low, Subgroups - Low, Other 1 - Low; Indirectness of outcome: No indirectness; Baseline details: Reported age, gender, race, BMI, hypercholesterolemia, hyperlipidaemia, hypertension, cardiovascular disease, gout history, history/presence of tophi, recent use of allopurinol, low-dose aspirin use, mild to moderate renal impairment; Group 1 Number missing: 93, Reason: Febuxostat 80mg: 93 withdrew. 18 adverse events. 6 protocol violation. 16 personal reasons. 19 lost to follow up. 6 therapeutic failure. 13 gout flare. 15 other; Group 2 Number missing: 57, Reason: Allopurinol: 57 withdrew. 18 adverse events. 6 protocol violation. 9 personal reasons. 17 lost to follow up. 1 therapeutic failure. 1 gout flare. 5 other.

RESULTS (NUMBERS ANALYSED) AND RISK OF BIAS FOR COMPARISON: FEBUXOSTAT 80MG versus PLACEBO

Protocol outcome 1: Adverse events – cardiovascular, renal and gastrointestinal (e.g. diarrhoea) at medium-term (3 to 12 months)

- Actual outcome for Mixed population (people with chronic kidney disease and people without chronic kidney disease): Cardiovascular adverse events at 28 weeks; Group 1: 5/267, Group 2: 1/134

Risk of bias: All domain - Very high, Selection - High, Blinding - Low, Incomplete outcome data - High, Outcome reporting - Low, Measurement - Low, Crossover - Low, Subgroups - Low, Other 1 - Low; Indirectness of outcome: No indirectness; Baseline details: Reported age, gender, race, BMI, hypercholesterolemia, hyperlipidaemia, hypertension, cardiovascular disease, gout history, history/presence of tophi, recent use of allopurinol, low-dose aspirin use, mild to moderate renal impairment; Group 1 Number missing: 93, Reason: Febuxostat 80mg: 93 withdrew. 18 adverse events. 6 protocol violation. 16 personal reasons. 19 lost to follow up. 6 therapeutic failure. 13 gout flare. 15 other; Group 2 Number missing: 33, Reason: Placebo: 33 withdrew. 5 adverse events. 3 protocol violation. 9 personal reasons. 10 lost to follow up. 3 therapeutic failure. 0 gout flare. 3 other.

- Actual outcome for Mixed population (people with chronic kidney disease and people without chronic kidney disease): Gastrointestinal adverse events (diarrhoea) at 28 weeks; Group 1: 16/267, Group 2: 11/134; Comments: - denominator unclear. Use with caution.

Risk of bias: All domain - Very high, Selection - High, Blinding - Low, Incomplete outcome data - High, Outcome reporting - Low, Measurement - Low, Crossover - Low, Subgroups - Low, Other 1 - Low; Indirectness of outcome: No indirectness; Baseline details: Reported age, gender, race, BMI, hypercholesterolemia, hyperlipidaemia, hypertension, cardiovascular disease, gout history, history/presence of tophi, recent use of allopurinol, low-dose aspirin use, mild to moderate renal impairment; Group 1 Number missing: 93, Reason: Febuxostat 80mg: 93 withdrew. 18 adverse events. 6 protocol violation. 16 personal reasons. 19 lost to follow up. 6 therapeutic failure. 13 gout flare. 15 other; Group 2 Number missing: 33, Reason: Placebo: 33 withdrew. 5 adverse events. 3 protocol violation. 9 personal reasons. 10 lost to follow up. 3 therapeutic failure. 0 gout flare. 3 other.

- Actual outcome for Mixed population (people with chronic kidney disease and people without chronic kidney disease): Gastrointestinal adverse events (nausea and vomiting symptoms) at 28 weeks; Group 1: 12/267, Group 2: 5/134; Comments: denominator unclear. Use with caution). Placebo: Diarrhoea = 11, nausea and vomiting symptoms = 5, gastrointestinal and abdominal pains = 3 (19 - denominator unclear. Use with caution).

Risk of bias: All domain - Very high, Selection - High, Blinding - Low, Incomplete outcome data - High, Outcome reporting - Low, Measurement - Low, Crossover - Low, Subgroups - Low, Other 1 - Low; Indirectness of outcome: No indirectness; Baseline details: Reported age, gender, race, BMI, hypercholesterolemia, hyperlipidaemia, hypertension, cardiovascular disease, gout history, history/presence of tophi, recent use of allopurinol, low-dose aspirin use, mild to moderate renal impairment; Group 1

Number missing: 93, Reason: Febuxostat 80mg: 93 withdrew. 18 adverse events. 6 protocol violation. 16 personal reasons. 19 lost to follow up. 6 therapeutic failure. 13 gout flare. 15 other; Group 2 Number missing: 33, Reason: Placebo: 33 withdrew. 5 adverse events. 3 protocol violation. 9 personal reasons. 10 lost to follow up. 3 therapeutic failure. 0 gout flare. 3 other.

- Actual outcome for Mixed population (people with chronic kidney disease and people without chronic kidney disease): Gastrointestinal adverse events (gastrointestinal and abdominal pains) at 28 weeks; Group 1: 6/267, Group 2: 3/134; Comments: denominator unclear. Use with caution).

Risk of bias: All domain - Very high, Selection - High, Blinding - Low, Incomplete outcome data - High, Outcome reporting - Low, Measurement - Low, Crossover - Low, Subgroups - Low, Other 1 - Low; Indirectness of outcome: No indirectness; Baseline details: Reported age, gender, race, BMI, hypercholesterolemia, hyperlipidaemia, hypertension, cardiovascular disease, gout history, history/presence of tophi, recent use of allopurinol, low-dose aspirin use, mild to moderate renal impairment; Group 1 Number missing: 93, Reason: Febuxostat 80mg: 93 withdrew. 18 adverse events. 6 protocol violation. 16 personal reasons. 19 lost to follow up. 6 therapeutic failure. 13 gout flare. 15 other; Group 2 Number missing: 33, Reason: Placebo: 33 withdrew. 5 adverse events. 3 protocol violation. 9 personal reasons. 10 lost to follow up. 3 therapeutic failure. 0 gout flare. 3 other.

Protocol outcome 2: Frequency of flares at short (< 3 months)

- Actual outcome for Mixed population (people with chronic kidney disease and people without chronic kidney disease): People requiring treatment for gout flare at 8 weeks; Group 1: 73/267, Group 2: 27/134

Risk of bias: All domain - Very high, Selection - High, Blinding - Low, Incomplete outcome data - High, Outcome reporting - Low, Measurement - Low, Crossover - Low, Subgroups - Low, Other 1 - Low; Indirectness of outcome: No indirectness; Baseline details: Reported age, gender, race, BMI, hypercholesterolemia, hyperlipidaemia, hypertension, cardiovascular disease, gout history, history/presence of tophi, recent use of allopurinol, low-dose aspirin use, mild to moderate renal impairment; Group 1 Number missing: 93, Reason: Febuxostat 80mg: 93 withdrew. 18 adverse events. 6 protocol violation. 16 personal reasons. 19 lost to follow up. 6 therapeutic failure. 13 gout flare. 15 other; Group 2 Number missing: 33, Reason: Placebo: 33 withdrew. 5 adverse events. 3 protocol violation. 9 personal reasons. 10 lost to follow up. 3 therapeutic failure. 0 gout flare. 3 other.

Protocol outcome 3: Serum urate levels at medium (3 to 12 months)

- Actual outcome for Mixed population (people with chronic kidney disease and people without chronic kidney disease): Number of people achieving sUA <6mg/dL at 28 weeks; Group 1: 183/253, Group 2: 1/127

Risk of bias: All domain - Very high, Selection - High, Blinding - Low, Incomplete outcome data - High, Outcome reporting - Low, Measurement - Low, Crossover - Low, Subgroups - Low, Other 1 - Low; Indirectness of outcome: No indirectness; Baseline details: Reported age, gender, race, BMI, hypercholesterolemia, hyperlipidaemia, hypertension, cardiovascular disease, gout history, history/presence of tophi, recent use of allopurinol, low-dose aspirin use, mild to moderate renal impairment; Group 1 Number missing: 93, Reason: Febuxostat 80mg: 93 withdrew. 18 adverse events. 6 protocol violation. 16 personal reasons. 19 lost to follow up. 6 therapeutic failure. 13 gout flare. 15 other; Group 2 Number missing: 33, Reason: Placebo: 33 withdrew. 5 adverse events. 3 protocol violation. 9 personal reasons. 10 lost to follow up. 3 therapeutic failure. 0 gout flare. 3 other.

RESULTS (NUMBERS ANALYSED) AND RISK OF BIAS FOR COMPARISON: FEBUXOSTAT 120MG versus FEBUXOSTAT 80MG

Protocol outcome 1: Adverse events – cardiovascular, renal and gastrointestinal (e.g. diarrhoea) at medium (3 to 12 months)

- Actual outcome for Mixed population (people with chronic kidney disease and people without chronic kidney disease): Cardiovascular adverse events at 28 weeks; Group 1: 5/269, Group 2: 5/267

Risk of bias: All domain - Very high, Selection - High, Blinding - Low, Incomplete outcome data - High, Outcome reporting - Low, Measurement - Low, Crossover - Low, Subgroups - Low, Other 1 - Low; Indirectness of outcome: No indirectness; Baseline details: Reported age, gender, race, BMI, hypercholesterolemia, hyperlipidaemia, hypertension, cardiovascular disease, gout history, history/presence of tophi, recent use of allopurinol, low-dose aspirin use, mild to moderate renal impairment; Group 1 Number missing: 69, Reason: Febuxostat 120mg: 69 withdrew. 16 adverse events. 3 protocol violation. 16 personal reasons. 17 lost to follow up. 3 therapeutic failure. Gout flare 6. Other 8.; Group 2 Number missing: 93, Reason: Febuxostat 80mg: 93 withdrew. 18 adverse events. 6 protocol violation. 16 personal reasons. 19 lost to follow up. 6 therapeutic failure. 13 gout flare. 15 other.

- Actual outcome for Mixed population (people with chronic kidney disease and people without chronic kidney disease): Gastrointestinal adverse events (diarrhoea) at 28 weeks; Group 1: 19/269, Group 2: 16/267; Comments: denominator unclear. Use with caution.
- Risk of bias: All domain Very high, Selection High, Blinding Low, Incomplete outcome data High, Outcome reporting Low, Measurement Low, Crossover Low, Subgroups Low, Other 1 Low; Indirectness of outcome: No indirectness; Baseline details: Reported age, gender, race, BMI, hypercholesterolemia, hyperlipidaemia, hypertension, cardiovascular disease, gout history, history/presence of tophi, recent use of allopurinol, low-dose aspirin use, mild to moderate renal impairment; Group 1 Number missing: 69, Reason: Febuxostat 120mg: 69 withdrew. 16 adverse events. 3 protocol violation. 16 personal reasons. 17 lost to follow up. 3 therapeutic failure. Gout flare 6. Other 8.; Group 2 Number missing: 93, Reason: Febuxostat 80mg: 93 withdrew. 18 adverse events. 6 protocol violation. 16 personal reasons. 19 lost to follow up. 6 therapeutic failure. 13 gout flare. 15 other.
- Actual outcome for Mixed population (people with chronic kidney disease and people without chronic kidney disease): Gastrointestinal adverse events (nausea and vomiting symptoms) at 28 weeks; Group 1: 10/269, Group 2: 12/267; Comments: denominator unclear. Use with caution.

 Risk of bias: All domain Very high, Selection High, Blinding Low, Incomplete outcome data High, Outcome reporting Low, Measurement Low, Crossover Low, Subgroups Low, Other 1 Low; Indirectness of outcome: No indirectness; Baseline details: Reported age, gender, race, BMI, hypercholesterolemia, hyperlipidaemia, hypertension, cardiovascular disease, gout history, history/presence of tophi, recent use of allopurinol, low-dose aspirin use, mild to moderate renal impairment; Group 1

 Number missing: 69, Reason: Febuxostat 120mg: 69 withdrew. 16 adverse events. 3 protocol violation. 16 personal reasons. 17 lost to follow up. 3 therapeutic failure. Gout flare 6. Other 8.; Group 2 Number missing: 93, Reason: Febuxostat 80mg: 93 withdrew. 18 adverse events. 6 protocol violation. 16 personal reasons. 19 lost to follow up. 6
- Actual outcome for Mixed population (people with chronic kidney disease and people without chronic kidney disease): Gastrointestinal adverse events(gastrointestinal and abdominal pains) at 28 weeks; Group 1: 7/269, Group 2: 6/267; Comments: denominator unclear. Use with caution.

 Risk of bias: All domain Very high, Selection High, Blinding Low, Incomplete outcome data High, Outcome reporting Low, Measurement Low, Crossover Low, Subgroups Low, Other 1 Low; Indirectness of outcome: No indirectness; Baseline details: Reported age, gender, race, BMI, hypercholesterolemia, hyperlipidaemia, hypertension, cardiovascular disease, gout history, history/presence of tophi, recent use of allopurinol, low-dose aspirin use, mild to moderate renal impairment; Group 1

therapeutic failure. 13 gout flare. 15 other.

Number missing: 69, Reason: Febuxostat 120mg: 69 withdrew. 16 adverse events. 3 protocol violation. 16 personal reasons. 17 lost to follow up. 3 therapeutic failure. Gout flare 6. Other 8.; Group 2 Number missing: 93, Reason: Febuxostat 80mg: 93 withdrew. 18 adverse events. 6 protocol violation. 16 personal reasons. 19 lost to follow up. 6 therapeutic failure. 13 gout flare. 15 other.

Protocol outcome 2: Frequency of flares at short (< 3 months)

- Actual outcome for Mixed population (people with chronic kidney disease and people without chronic kidney disease): People requiring treatment for gout flare at 8 weeks; Group 1: 97/269, Group 2: 73/267

Risk of bias: All domain - Very high, Selection - High, Blinding - Low, Incomplete outcome data - High, Outcome reporting - Low, Measurement - Low, Crossover - Low, Subgroups - Low, Other 1 - Low; Indirectness of outcome: No indirectness; Baseline details: Reported age, gender, race, BMI, hypercholesterolemia, hyperlipidaemia, hypertension, cardiovascular disease, gout history, history/presence of tophi, recent use of allopurinol, low-dose aspirin use, mild to moderate renal impairment; Group 1 Number missing: 69, Reason: Febuxostat 120mg: 69 withdrew. 16 adverse events. 3 protocol violation. 16 personal reasons. 17 lost to follow up. 3 therapeutic failure. Gout flare 6. Other 8.; Group 2 Number missing: 93, Reason: Febuxostat 80mg: 93 withdrew. 18 adverse events. 6 protocol violation. 16 personal reasons. 19 lost to follow up. 6 therapeutic failure. 13 gout flare. 15 other.

Protocol outcome 3: Serum urate levels at medium (3 to 12 months)

- Actual outcome for Mixed population (people with chronic kidney disease and people without chronic kidney disease): Number of people achieving sUA <6mg/dL at 28 weeks; Group 1: 209/265, Group 2: 183/253

Risk of bias: All domain - Very high, Selection - High, Blinding - Low, Incomplete outcome data - High, Outcome reporting - Low, Measurement - Low, Crossover - Low, Subgroups - Low, Other 1 - Low; Indirectness of outcome: No indirectness; Baseline details: Reported age, gender, race, BMI, hypercholesterolemia, hyperlipidaemia, hypertension, cardiovascular disease, gout history, history/presence of tophi, recent use of allopurinol, low-dose aspirin use, mild to moderate renal impairment; Group 1 Number missing: 69, Reason: Febuxostat 120mg: 69 withdrew. 16 adverse events. 3 protocol violation. 16 personal reasons. 17 lost to follow up. 3 therapeutic failure. Gout flare 6. Other 8.; Group 2 Number missing: 93, Reason: Febuxostat 80mg: 93 withdrew. 18 adverse events. 6 protocol violation. 16 personal reasons. 19 lost to follow up. 6 therapeutic failure. 13 gout flare. 15 other.

RESULTS (NUMBERS ANALYSED) AND RISK OF BIAS FOR COMPARISON: FEBUXOSTAT 120MG versus ALLOPURINOL FOR MODERATE GOUT 300-600MG

Protocol outcome 1: Adverse events – cardiovascular, renal and gastrointestinal (e.g. diarrhoea) at medium (3 to 12 months)

- Actual outcome for Mixed population (people with chronic kidney disease and people without chronic kidney disease): Cardiovascular adverse events at 28 weeks; Group 1: 5/269, Group 2: 1/268

Risk of bias: All domain - Very high, Selection - High, Blinding - Low, Incomplete outcome data - High, Outcome reporting - Low, Measurement - Low, Crossover - Low,

Subgroups - Low, Other 1 - Low; Indirectness of outcome: No indirectness; Baseline details: Reported age, gender, race, BMI, hypercholesterolemia, hyperlipidaemia, hypertension, cardiovascular disease, gout history, history/presence of tophi, recent use of allopurinol, low-dose aspirin use, mild to moderate renal impairment; Group 1 Number missing: 69, Reason: Febuxostat 120mg: 69 withdrew. 16 adverse events. 3 protocol violation. 16 personal reasons. 17 lost to follow up. 3 therapeutic failure. Gout flare 6. Other 8.; Group 2 Number missing: 57, Reason: Allopurinol: 57 withdrew. 18 adverse events. 6 protocol violation. 9 personal reasons. 17 lost to follow up. 1 therapeutic failure. 1 gout flare. 5 other.

- Actual outcome for Mixed population (people with chronic kidney disease and people without chronic kidney disease): Gastrointestinal adverse events (diarrhoea) at 28 weeks; Group 1: 19/269, Group 2: 17/267; Comments: denominator unclear. Use with caution).
- Risk of bias: All domain Very high, Selection High, Blinding Low, Incomplete outcome data High, Outcome reporting Low, Measurement Low, Crossover Low, Subgroups Low, Other 1 Low; Indirectness of outcome: No indirectness; Baseline details: Reported age, gender, race, BMI, hypercholesterolemia, hyperlipidaemia, hypertension, cardiovascular disease, gout history, history/presence of tophi, recent use of allopurinol, low-dose aspirin use, mild to moderate renal impairment; Group 1 Number missing: 69, Reason: Febuxostat 120mg: 69 withdrew. 16 adverse events. 3 protocol violation. 16 personal reasons. 17 lost to follow up. 3 therapeutic failure. Gout flare 6. Other 8.; Group 2 Number missing: 93, Reason: Febuxostat 80mg: 93 withdrew. 18 adverse events. 6 protocol violation. 16 personal reasons. 19 lost to follow up. 6 therapeutic failure. 13 gout flare. 15 other.
- Actual outcome for Mixed population (people with chronic kidney disease and people without chronic kidney disease): Gastrointestinal adverse events (nausea and vomiting symptoms) at 28 weeks; Group 1: 10/269, Group 2: 16/267; Comments: denominator unclear. Use with caution.

 Risk of bias: All domain Very high, Selection High, Blinding Low, Incomplete outcome data High, Outcome reporting Low, Measurement Low, Crossover Low, Subgroups Low, Other 1 Low; Indirectness of outcome: No indirectness; Baseline details: Reported age, gender, race, BMI, hypercholesterolemia, hyperlipidaemia, hypertension, cardiovascular disease, gout history history/presence of tophi, recent use of alloquinol, low-dose aspiringuse, mild to moderate renal impairment: Group
- hypertension, cardiovascular disease, gout history, history/presence of tophi, recent use of allopurinol, low-dose aspirin use, mild to moderate renal impairment; Group 1 Number missing: 69, Reason: Febuxostat 120mg: 69 withdrew. 16 adverse events. 3 protocol violation. 16 personal reasons. 17 lost to follow up. 3 therapeutic failure. Gout flare 6. Other 8.; Group 2 Number missing: 93, Reason: Febuxostat 80mg: 93 withdrew. 18 adverse events. 6 protocol violation. 16 personal reasons. 19 lost to follow up. 6 therapeutic failure. 13 gout flare. 15 other.
- Actual outcome for Mixed population (people with chronic kidney disease and people without chronic kidney disease): Gastrointestinal adverse events(gastrointestinal and abdominal pains) at 28 weeks; Group 1: 7/269, Group 2: 6/267; Comments: denominator unclear. Use with caution).
- Risk of bias: All domain Very high, Selection High, Blinding Low, Incomplete outcome data High, Outcome reporting Low, Measurement Low, Crossover Low, Subgroups Low, Other 1 Low; Indirectness of outcome: No indirectness; Baseline details: Reported age, gender, race, BMI, hypercholesterolemia, hyperlipidaemia, hypertension, cardiovascular disease, gout history, history/presence of tophi, recent use of allopurinol, low-dose aspirin use, mild to moderate renal impairment; Group 1 Number missing: 69, Reason: Febuxostat 120mg: 69 withdrew. 16 adverse events. 3 protocol violation. 16 personal reasons. 17 lost to follow up. 3 therapeutic failure. Gout flare 6. Other 8.; Group 2 Number missing: 93, Reason: Febuxostat 80mg: 93 withdrew. 18 adverse events. 6 protocol violation. 16 personal reasons. 19 lost to follow up. 6 therapeutic failure. 13 gout flare. 15 other.

Protocol outcome 2: Frequency of flares at short (< 3 months)

- Actual outcome for Mixed population (people with chronic kidney disease and people without chronic kidney disease): People requiring treatment for gout flare at 8 weeks; Group 1: 97/269, Group 2: 61/268

Risk of bias: All domain - Very high, Selection - High, Blinding - Low, Incomplete outcome data - High, Outcome reporting - Low, Measurement - Low, Crossover - Low, Subgroups - Low, Other 1 - Low; Indirectness of outcome: No indirectness; Baseline details: Reported age, gender, race, BMI, hypercholesterolemia, hyperlipidaemia, hypertension, cardiovascular disease, gout history, history/presence of tophi, recent use of allopurinol, low-dose aspirin use, mild to moderate renal impairment; Group 1 Number missing: 69, Reason: Febuxostat 120mg: 69 withdrew. 16 adverse events. 3 protocol violation. 16 personal reasons. 17 lost to follow up. 3 therapeutic failure. Gout flare 6. Other 8.; Group 2 Number missing: 57, Reason: Allopurinol: 57 withdrew. 18 adverse events. 6 protocol violation. 9 personal reasons. 17 lost to follow up. 1 therapeutic failure. 1 gout flare. 5 other.

Protocol outcome 3: Serum urate levels at medium-term (3 to 12 months)

- Actual outcome for Mixed population (people with chronic kidney disease and people without chronic kidney disease): Number of people achieving sUA <6mg/dL at 28 weeks; Group 1: 209/265, Group 2: 102/263

Risk of bias: All domain - Very high, Selection - High, Blinding - Low, Incomplete outcome data - High, Outcome reporting - Low, Measurement - Low, Crossover - Low, Subgroups - Low, Other 1 - Low; Indirectness of outcome: No indirectness; Baseline details: Reported age, gender, race, BMI, hypercholesterolemia, hyperlipidaemia, hypertension, cardiovascular disease, gout history, history/presence of tophi, recent use of allopurinol, low-dose aspirin use, mild to moderate renal impairment; Group 1 Number missing: 69, Reason: Febuxostat 120mg: 69 withdrew. 16 adverse events. 3 protocol violation. 16 personal reasons. 17 lost to follow up. 3 therapeutic failure. Gout flare 6. Other 8.; Group 2 Number missing: 57, Reason: Allopurinol: 57 withdrew. 18 adverse events. 6 protocol violation. 9 personal reasons. 17 lost to follow up. 1 therapeutic failure. 1 gout flare. 5 other.

RESULTS (NUMBERS ANALYSED) AND RISK OF BIAS FOR COMPARISON: FEBUXOSTAT 120MG versus PLACEBO

Protocol outcome 1: Adverse events – cardiovascular, renal and gastrointestinal (e.g. diarrhoea) at medium (3 to 12 months)

- Actual outcome for Mixed population (people with chronic kidney disease and people without chronic kidney disease): Cardiovascular adverse events at 28 weeks; Group 1: 5/269, Group 2: 1/134

Risk of bias: All domain - Very high, Selection - High, Blinding - Low, Incomplete outcome data - High, Outcome reporting - Low, Measurement - Low, Crossover - Low, Subgroups - Low, Other 1 - Low; Indirectness of outcome: No indirectness; Baseline details: Reported age, gender, race, BMI, hypercholesterolemia, hyperlipidaemia, hypertension, cardiovascular disease, gout history, history/presence of tophi, recent use of allopurinol, low-dose aspirin use, mild to moderate renal impairment; Group 1 Number missing: 69, Reason: Febuxostat 120mg: 69 withdrew. 16 adverse events. 3 protocol violation. 16 personal reasons. 17 lost to follow up. 3 therapeutic failure. Gout flare 6. Other 8.; Group 2 Number missing: 33, Reason: Placebo: 33 withdrew. 5 adverse events. 3 protocol violation. 9 personal reasons. 10 lost to follow up. 3 therapeutic failure. 0 gout flare. 3 other.

- Actual outcome for Mixed population (people with chronic kidney disease and people without chronic kidney disease): Gastrointestinal adverse events(diarrhoea) at 28 weeks; Group 1: 19/269, Group 2: 11/267; Comments: denominator unclear. Use with caution.
- Risk of bias: All domain Very high, Selection High, Blinding Low, Incomplete outcome data High, Outcome reporting Low, Measurement Low, Crossover Low, Subgroups Low, Other 1 Low; Indirectness of outcome: No indirectness; Baseline details: Reported age, gender, race, BMI, hypercholesterolemia, hyperlipidaemia, hypertension, cardiovascular disease, gout history, history/presence of tophi, recent use of allopurinol, low-dose aspirin use, mild to moderate renal impairment; Group 1 Number missing: 69, Reason: Febuxostat 120mg: 69 withdrew. 16 adverse events. 3 protocol violation. 16 personal reasons. 17 lost to follow up. 3 therapeutic failure. Gout flare 6. Other 8.; Group 2 Number missing: 93, Reason: Febuxostat 80mg: 93 withdrew. 18 adverse events. 6 protocol violation. 16 personal reasons. 19 lost to follow up. 6 therapeutic failure. 13 gout flare. 15 other.
- Actual outcome for Mixed population (people with chronic kidney disease and people without chronic kidney disease): Gastrointestinal adverse events (nausea and vomiting symptoms) at 28 weeks; Group 1: 10/269, Group 2: 5/267; Comments: denominator unclear. Use with caution.

 Risk of bias: All domain Very high, Selection High, Blinding Low, Incomplete outcome data High, Outcome reporting Low, Measurement Low, Crossover Low, Subgroups Low, Other 1 Low; Indirectness of outcome: No indirectness; Baseline details: Reported age, gender, race, BMI, hypercholesterolemia, hyperlipidaemia, hypertension, cardiovascular disease, gout history, history/presence of tophi, recent use of allopurinol, low-dose aspirin use, mild to moderate renal impairment; Group 1

 Number missing: 69, Reason: Febuxostat 120mg: 69 withdrew. 16 adverse events. 3 protocol violation. 16 personal reasons. 17 lost to follow up. 3 therapeutic failure. Gout flare 6. Other 8.; Group 2 Number missing: 93, Reason: Febuxostat 80mg: 93 withdrew. 18 adverse events. 6 protocol violation. 16 personal reasons. 19 lost to follow up. 6
- Actual outcome for Mixed population (people with chronic kidney disease and people without chronic kidney disease): Gastrointestinal adverse events (gastrointestinal and abdominal pains) at 28 weeks; Group 1: 7/269, Group 2: 3/267; Comments: denominator unclear. Use with caution.

 Risk of bias: All domain Very high, Selection High, Blinding Low, Incomplete outcome data High, Outcome reporting Low, Measurement Low, Crossover Low, Subgroups Low, Other 1 Low; Indirectness of outcome: No indirectness; Baseline details: Reported age, gender, race, BMI, hypercholesterolemia, hyperlipidaemia, hypertension, cardiovascular disease, gout history, history/presence of tophi, recent use of allopurinol, low-dose aspirin use, mild to moderate renal impairment; Group 1

 Number missing: 69, Reason: Febuxostat 120mg: 69 withdrew. 16 adverse events. 3 protocol violation. 16 personal reasons. 17 lost to follow up. 3 therapeutic failure. Gout flare 6. Other 8.; Group 2 Number missing: 93, Reason: Febuxostat 80mg: 93 withdrew. 18 adverse events. 6 protocol violation. 16 personal reasons. 19 lost to follow up. 6 therapeutic failure. 13 gout flare. 15 other.

Protocol outcome 2: Frequency of flares at short (< 3 months)

therapeutic failure. 13 gout flare. 15 other.

- Actual outcome for Mixed population (people with chronic kidney disease and people without chronic kidney disease): People requiring treatment for gout flare at 8 weeks; Group 1: 97/269, Group 2: 27/134

Risk of bias: All domain - Very high, Selection - High, Blinding - Low, Incomplete outcome data - High, Outcome reporting - Low, Measurement - Low, Crossover - Low, Subgroups - Low, Other 1 - Low; Indirectness of outcome: No indirectness; Baseline details: Reported age, gender, race, BMI, hypercholesterolemia, hyperlipidaemia, hypertension, cardiovascular disease, gout history, history/presence of tophi, recent use of allopurinol, low-dose aspirin use, mild to moderate renal impairment; Group 1

Number missing: 93, Reason: Febuxostat 80mg: 93 withdrew. 18 adverse events. 6 protocol violation. 16 personal reasons. 19 lost to follow up. 6 therapeutic failure. 13 gout flare. 15 other; Group 2 Number missing: 33, Reason: Placebo: 33 withdrew. 5 adverse events. 3 protocol violation. 9 personal reasons. 10 lost to follow up. 3 therapeutic failure. 0 gout flare. 3 other.

Protocol outcome 3: Serum urate levels at medium (3 to 12 months)

- Actual outcome for Mixed population (people with chronic kidney disease and people without chronic kidney disease): Number of people achieving sUA <6mg/dL at 28 weeks; Group 1: 209/265, Group 2: 1/127

Risk of bias: All domain - Very high, Selection - High, Blinding - Low, Incomplete outcome data - High, Outcome reporting - Low, Measurement - Low, Crossover - Low, Subgroups - Low, Other 1 - Low; Indirectness of outcome: No indirectness; Baseline details: Reported age, gender, race, BMI, hypercholesterolemia, hyperlipidaemia, hypertension, cardiovascular disease, gout history, history/presence of tophi, recent use of allopurinol, low-dose aspirin use, mild to moderate renal impairment; Group 1 Number missing: 69, Reason: Febuxostat 120mg: 69 withdrew. 16 adverse events. 3 protocol violation. 16 personal reasons. 17 lost to follow up. 3 therapeutic failure. Gout flare 6. Other 8.; Group 2 Number missing: 33, Reason: Placebo: 33 withdrew. 5 adverse events. 3 protocol violation. 9 personal reasons. 10 lost to follow up. 3 therapeutic failure. 0 gout flare. 3 other.

RESULTS (NUMBERS ANALYSED) AND RISK OF BIAS FOR COMPARISON: ALLOPURINOL FOR MODERATE GOUT 300-600MG versus PLACEBO

Protocol outcome 1: Adverse events – cardiovascular, renal and gastrointestinal (e.g. diarrhoea) at medium (3 to 12 months)

- Actual outcome for Mixed population (people with chronic kidney disease and people without chronic kidney disease): Cardiovascular adverse events at 28 weeks; Group 1: 1/268, Group 2: 1/134

Risk of bias: All domain - Very high, Selection - High, Blinding - Low, Incomplete outcome data - High, Outcome reporting - Low, Measurement - Low, Crossover - Low, Subgroups - Low, Other 1 - Low; Indirectness of outcome: No indirectness; Baseline details: Reported age, gender, race, BMI, hypercholesterolemia, hyperlipidaemia, hypertension, cardiovascular disease, gout history, history/presence of tophi, recent use of allopurinol, low-dose aspirin use, mild to moderate renal impairment; Group 1 Number missing: 57, Reason: Allopurinol: 57 withdrew. 18 adverse events. 6 protocol violation. 9 personal reasons. 17 lost to follow up. 1 therapeutic failure. 1 gout flare. 5 other; Group 2 Number missing: 33, Reason: Placebo: 33 withdrew. 5 adverse events. 3 protocol violation. 9 personal reasons. 10 lost to follow up. 3 therapeutic failure. 0 gout flare. 3 other.

- Actual outcome for Mixed population (people with chronic kidney disease and people without chronic kidney disease): Gastrointestinal adverse events (diarrhoea) at 28 weeks; Group 1: 17/269, Group 2: 11/267; Comments: denominator unclear. Use with caution.

Risk of bias: All domain - Very high, Selection - High, Blinding - Low, Incomplete outcome data - High, Outcome reporting - Low, Measurement - Low, Crossover - Low, Subgroups - Low, Other 1 - Low; Indirectness of outcome: No indirectness; Baseline details: Reported age, gender, race, BMI, hypercholesterolemia, hyperlipidaemia, hypertension, cardiovascular disease, gout history, history/presence of tophi, recent use of allopurinol, low-dose aspirin use, mild to moderate renal impairment; Group 1 Number missing: 69, Reason: Febuxostat 120mg: 69 withdrew. 16 adverse events. 3 protocol violation. 16 personal reasons. 17 lost to follow up. 3 therapeutic failure. Gout flare 6. Other 8.; Group 2 Number missing: 93, Reason: Febuxostat 80mg: 93 withdrew. 18 adverse events. 6 protocol violation. 16 personal reasons. 19 lost to follow up. 6 therapeutic failure. 13 gout flare. 15 other.

therapeutic failure. 13 gout flare. 15 other.

- Actual outcome for Mixed population (people with chronic kidney disease and people without chronic kidney disease): Gastrointestinal adverse events (nausea and vomiting symptoms) at 28 weeks; Group 1: 6/269, Group 2: 5/267; Comments: denominator unclear. Use with caution.

 Risk of bias: All domain Very high, Selection High, Blinding Low, Incomplete outcome data High, Outcome reporting Low, Measurement Low, Crossover Low, Subgroups Low, Other 1 Low; Indirectness of outcome: No indirectness; Baseline details: Reported age, gender, race, BMI, hypercholesterolemia, hyperlipidaemia, hypertension, cardiovascular disease, gout history, history/presence of tophi, recent use of allopurinol, low-dose aspirin use, mild to moderate renal impairment; Group 1

 Number missing: 69, Reason: Febuxostat 120mg: 69 withdrew. 16 adverse events. 3 protocol violation. 16 personal reasons. 17 lost to follow up. 3 therapeutic failure. Gout flare 6. Other 8.; Group 2 Number missing: 93, Reason: Febuxostat 80mg: 93 withdrew. 18 adverse events. 6 protocol violation. 16 personal reasons. 19 lost to follow up. 6
- Actual outcome for Mixed population (people with chronic kidney disease and people without chronic kidney disease): Gastrointestinal adverse events (gastrointestinal and abdominal pains) at 28 weeks; Group 1: 6/269, Group 2: 3/267; Comments: denominator unclear. Use with caution.

 Risk of bias: All domain Very high, Selection High, Blinding Low, Incomplete outcome data High, Outcome reporting Low, Measurement Low, Crossover Low, Subgroups Low, Other 1 Low; Indirectness of outcome: No indirectness; Baseline details: Reported age, gender, race, BMI, hypercholesterolemia, hyperlipidaemia, hypertension, cardiovascular disease, gout history, history/presence of tophi, recent use of allopurinol, low-dose aspirin use, mild to moderate renal impairment; Group 1 Number missing: 69, Reason: Febuxostat 120mg: 69 withdrew. 16 adverse events. 3 protocol violation. 16 personal reasons. 17 lost to follow up. 3 therapeutic failure. Gout flare 6. Other 8.; Group 2 Number missing: 93, Reason: Febuxostat 80mg: 93 withdrew. 18 adverse events. 6 protocol violation. 16 personal reasons. 19 lost to follow up. 6 therapeutic failure. 13 gout flare. 15 other.

Protocol outcome 2: Frequency of flares at short (< 3 months)

- Actual outcome for Mixed population (people with chronic kidney disease and people without chronic kidney disease): People requiring treatment for gout flare at 8 weeks; Group 1: 61/268, Group 2: 27/134

Risk of bias: All domain - Very high, Selection - High, Blinding - Low, Incomplete outcome data - High, Outcome reporting - Low, Measurement - Low, Crossover - Low, Subgroups - Low, Other 1 - Low; Indirectness of outcome: No indirectness; Baseline details: Reported age, gender, race, BMI, hypercholesterolemia, hyperlipidaemia, hypertension, cardiovascular disease, gout history, history/presence of tophi, recent use of allopurinol, low-dose aspirin use, mild to moderate renal impairment; Group 1 Number missing: 57, Reason: Allopurinol: 57 withdrew. 18 adverse events. 6 protocol violation. 9 personal reasons. 17 lost to follow up. 1 therapeutic failure. 1 gout flare. 5 other; Group 2 Number missing: 33, Reason: Placebo: 33 withdrew. 5 adverse events. 3 protocol violation. 9 personal reasons. 10 lost to follow up. 3 therapeutic failure. 0 gout flare. 3 other.

Protocol outcome 3: Serum urate levels at medium (3 to 12 months)

- Actual outcome for Mixed population (people with chronic kidney disease and people without chronic kidney disease): Number of people achieving sUA <6mg/dL at 28 weeks; Group 1: 102/263, Group 2: 1/127

Risk of bias: All domain - Very high, Selection - High, Blinding - Low, Incomplete outcome data - High, Outcome reporting - Low, Measurement - Low, Crossover - Low, Subgroups - Low, Other 1 - Low; Indirectness of outcome: No indirectness; Baseline details: Reported age, gender, race, BMI, hypercholesterolemia, hyperlipidaemia,

hypertension, cardiovascular disease, gout history, history/presence of tophi, recent use of allopurinol, low-dose aspirin use, mild to moderate renal impairment; Group 1 Number missing: 57, Reason: Allopurinol: 57 withdrew. 18 adverse events. 6 protocol violation. 9 personal reasons. 17 lost to follow up. 1 therapeutic failure. 1 gout flare. 5 other; Group 2 Number missing: 33, Reason: Placebo: 33 withdrew. 5 adverse events. 3 protocol violation. 9 personal reasons. 10 lost to follow up. 3 therapeutic failure. 0 gout flare. 3 other.

Protocol outcomes not reported by the study

Health-related quality of life at short (< 3 months); Health-related quality of life at medium (3 to 12 months); Health-related quality of life at long (>12 months); Pain at short (< 3 months); Pain at medium (3 to 12 months); Pain at long (>12 months); Joint swelling/joint inflammation at short (< 3 months); Joint swelling/joint inflammation at medium (3 to 12 months); Joint swelling/joint inflammation at long (> 12 months); Joint tenderness at short (< 3 months); Joint tenderness at medium (3 to 12 months); Joint tenderness at long (> 12 months); Patient global assessment of treatment success (response to treatment) at short (< 3 months); Patient global assessment of treatment success (response to treatment) at medium (3 to 12 months); Patient global assessment of treatment success (response to treatment) at long (> 12 months); Adverse events – cardiovascular, renal and gastrointestinal (e.g. diarrhoea) at short (< 3 months); Adverse events – cardiovascular, renal and gastrointestinal (e.g. diarrhoea) at long (> 12 months); Admissions (hospital & A&E) at short (< 3 months); Admissions (hospital & A&E) at medium 3 to 12 months); Admissions (hospital & A&E) at long (> 12 months); Discontinuation of ULT at short (< 3 months); Discontinuation of ULT at medium (3 to 12 months); Discontinuation of ULT at long (> 12 months); Frequency of flares at medium (3 to 12 months); Frequency of flares at long (> 12 months); Serum urate levels at short (< 3 months); Serum urate levels at long (> 12 months); Adverse events and complications of gout (radiographic joint damage, renal stones, tophi) at short (< 3 months); Adverse events and complications of gout (radiographic joint damage, renal stones, tophi) at medium (3 to 12 months); Adverse events and complications of gout (radiographic joint damage, renal stones, tophi) at long (> 12 months)

Study	Taylor 2012 ¹¹⁹
Study type	RCT (Patient randomised; Parallel)
Number of studies (number of participants)	(n=57)
Countries and setting	Conducted in USA
Line of therapy	1st line
Duration of study	Intervention + follow up: 30 days
Method of assessment of guideline condition	Adequate method of assessment/diagnosis
Stratum	People without chronic kidney disease or people with CKD stages 1-2
Subgroup analysis within study	Not applicable
Inclusion criteria	Patients presenting within 7 days of onset of an acute gout attack were evaluated, and American College of Rheumatology criteria for acute arthritis of gout were met, including the presence of monosodium urate crystals on arthrocentesis of the primary joint on the day of study entry
Exclusion criteria	Exclusion criteria included secondary gout (because it is dependent on the treatment of the underlying disease); the presence of tophaceous gout (because of concern that tophi could make evaluation of resolution and exacerbations difficult); a history of congestive heart failure; anticoagulant use; a recent serum creatinine greater than 1.3 mg/dL (because these patients should not receive indomethacin); or the use of steroids, colchicine, allopurinol, uricosuric drugs, chemotherapy, or immunosuppressive therapy in the past 6 months. Although all subjects brought to the attention of the principal investigator were screened consecutively, primary providers also made decisions regarding eligibility and subjects were highly selected by study criteria; thus, information regarding the number and characteristics of those excluded could not be reliably tracked.

Age, gender, and ethnicity	Age - Mean (SD): Allopurinol 57(14); Placebo 61(11). Gender (M:F): male 51 (100%). Ethnicity:
Further population details	1. Age: < 65 years 2. Setting: Primary care
Indirectness of population	No indirectness
Interventions	(n=31) Intervention 1: Xanthine oxidase inhibitor - Allopurinol for moderate gout 300-600mg. Allopurinol 300mg. Duration 10 days. Concurrent medication/care: In addition to the 10-day course of allopurinol or placebo, all patients received indomethacin 50 mg 3 times per day for 10 days and colchicine 0.6 mg 2 times per day for 90 days. All patients were started on open-label allopurinol 300 mg daily on day 11 and followed for 30 days. Indirectness: No indirectness Further details: 1. Choice of drug (drugs within the class, based on the intervention arm only): Allopurinol 300mg. (n=26) Intervention 2: Placebo. Duration 10 days. Concurrent medication/care: In addition to the 10-day course of allopurinol or placebo, all patients received indomethacin 50 mg 3 times per day for 10 days and colchicine 0.6 mg 2 times per day for 90 days. All patients were started on open-label allopurinol 300 mg daily on day 11 and followed for 30 days. Indirectness: No indirectness Further details: 1. Choice of drug (drugs within the class, based on the intervention arm only): Placebo
Funding	No funding

RESULTS (NUMBERS ANALYSED) AND RISK OF BIAS FOR COMPARISON: ALLOPURINOL FOR MODERATE GOUT 300-600MG versus Placebo

Protocol outcome 1: Adverse events – cardiovascular, renal and gastrointestinal (e.g. diarrhoea) at short (< 3 months)

- Actual outcome for People without chronic kidney disease or people with CKD stages 1-2: Adverse events (colchicine reductions due to gastrointestinal symptoms) at 30 days; Group 1: 8/26, Group 2: 12/25

Risk of bias: All domain - Low, Selection - Low, Blinding - Low, Incomplete outcome data - Low, Outcome reporting - Low, Measurement - Low, Crossover - Low; Indirectness of outcome: No indirectness; Group 1 Number missing: 5; Group 2 Number missing: 1

Protocol outcome 2: Frequency of flares at short (< 3 months)

- Actual outcome for People without chronic kidney disease or people with CKD stages 1-2: New or recurrent flares at 30 days; Group 1: 2/26, Group 2: 3/25
Risk of bias: All domain - Low, Selection - Low, Blinding - Low, Incomplete outcome data - Low, Outcome reporting - Low, Measurement - Low, Crossover - Low; Indirectness

of outcome: No indirectness; Group 1 Number missing: 5; Group 2 Number missing: 1

Protocol outcomes not reported by the study

Health-related quality of life at short (< 3 months); Health-related quality of life at medium (3 to 12 months); Health-related quality of life at long (>12 months); Pain at short (< 3 months); Pain at medium (3 to 12 months); Pain at long (>12 months); Joint swelling/joint inflammation at short (< 3 months); Joint swelling/joint inflammation at medium (3 to 12 months); Joint swelling/joint inflammation at long (> 12 months); Joint tenderness at short (< 3 months); Joint tenderness at medium (3 to 12 months); Joint tenderness at long (> 12 months); Patient global assessment of treatment success (response to treatment) at short (< 3 months); Patient global assessment of treatment success (response to treatment) at medium (3 to 12 months); Patient global assessment of treatment success (response to treatment) at long (> 12 months); Adverse events – cardiovascular, renal and gastrointestinal (e.g. diarrhoea) at medium (3 to 12 months); Adverse events – cardiovascular, renal and gastrointestinal (e.g. diarrhoea) at long (> 12 months); Admissions (hospital & A&E) at short (< 3 months); Admissions (hospital & A&E) at medium 3 to 12 months); Admissions (hospital & A&E) at long (> 12 months); Discontinuation of ULT at short (< 3 months); Discontinuation of ULT at medium (3 to 12 months); Discontinuation of ULT at long (> 12 months); Frequency of flares at medium (3 to 12 months); Frequency of flares at long (> 12 months); Serum urate levels at short (< 3 months); Serum urate levels at medium (3 to 12 months); Serum urate levels at long (> 12 months); Adverse events and complications of gout (radiographic joint damage, renal stones, tophi) at short (< 3 months); Adverse events and complications of gout (radiographic joint damage, renal stones, tophi) at medium (3 to 12 months); Adverse events and complications of gout (radiographic joint damage, renal stones, tophi) at long (> 12 months)

1

Study	Wang 2018 ¹²²
Study type	RCT (Patient randomised; Parallel)
Number of studies (number of participants)	1 (n=160)
Countries and setting	Conducted in China; Setting: Outpatient follow up
Line of therapy	1st line
Duration of study	Intervention + follow up: 6 months
Method of assessment of guideline condition	Adequate method of assessment/diagnosis: Diagnosed with gout and hyperuricemia in their hospital meeting the diagnostic criteria for acute gouty arthritis of the American College of Rheumatology with a history of gout attack
Stratum	People without chronic kidney disease or people with CKD stages 1-2
Subgroup analysis within study	Not applicable
Inclusion criteria	Meeting the diagnostic criteria of acute gouty arthritis of the American College of Rheumatology, history of gout attack; in the gout remission period before admission; signed formal informed consent
Exclusion criteria	Liver and kidney dysfunction; contraindications to the use of febuxostat or allopurinol; severe abnormality in white blood cells or platelet counts; coagulation disorder
Recruitment/selection of patients	Patients at the study hospital
Age, gender, and ethnicity	Age - Mean (SD): 61.7 (3.7). Gender (M:F): 88:72. Ethnicity: Not stated
Further population details	1. Age: < 65 years 2. Setting: Secondary care
Extra comments	Baseline urate level: 617.5 (79.2) micromol/L
Indirectness of population	No indirectness
Interventions	(n=80) Intervention 1: Xanthine oxidase inhibitor - Febuxostat 80mg. Febuxostat 80mg once a day. Duration 6 months. Concurrent medication/care: Both groups were given information with health publicity and education, including a diet program, advice on quitting smoking and alcohol, reducing the intake of high purine foods, such as animal organs, seafood, and soy products, avoiding excessive exercise, and maintaining good sleep. Indirectness: No indirectness Further details: 1. Choice of drug (drugs within the class, based on the intervention arm only): Febuxostat 80mg (n=80) Intervention 2: Xanthine oxidase inhibitor - Allopurinol for moderate gout 300-600mg. Allopurinol 100mg three times a day. Duration 6 months. Concurrent medication/care: Both groups were given information with health publicity and education, including a diet program, advice on quitting smoking and alcohol, reducing the intake of high purine foods, such as

	animal organs, seafood, and soy products, avoiding excessive exercise, and maintaining good sleep. Indirectness: No indirectness Further details: 1. Choice of drug (drugs within the class, based on the intervention arm only): Allopurinol 300mg
Funding	Funding not stated

RESULTS (NUMBERS ANALYSED) AND RISK OF BIAS FOR COMPARISON: FEBUXOSTAT 80MG versus ALLOPURINOL FOR MODERATE GOUT 300-600MG

Protocol outcome 1: Adverse events – cardiovascular, renal and gastrointestinal (e.g. diarrhoea) at medium-term (3 to 12 months)

- Actual outcome for People without chronic kidney disease or people with CKD stages 1-2: Gastrointestinal adverse events (digestive tract symptom) at 6 months; Group 1: 1/80, Group 2: 4/80

Risk of bias: All domain - High, Selection - High, Blinding - Low, Incomplete outcome data - Low, Outcome reporting - Low, Measurement - Low, Crossover - Low, Subgroups - Low, Other 1 - Low; Indirectness of outcome: No indirectness; Baseline details: Reported baseline values of gender, age and blood uric acid levels; Group 1 Number missing: 0; Group 2 Number missing: 0

Protocol outcome 2: Frequency of flares at medium-term (3 to 12 months)

- Actual outcome for People without chronic kidney disease or people with CKD stages 1-2: Acute gout attack rate at 6 months; Group 1: 3/80, Group 2: 10/80 Risk of bias: All domain - High, Selection - High, Blinding - Low, Incomplete outcome data - Low, Outcome reporting - Low, Measurement - Low, Crossover - Low, Subgroups - Low, Other 1 - Low; Indirectness of outcome: No indirectness; Baseline details: Reported baseline values of gender, age and blood uric acid levels; Group 1 Number missing: 0; Group 2 Number missing: 0

Protocol outcome 3: Serum urate levels at short-term (< 3 months)

- Actual outcome for People without chronic kidney disease or people with CKD stages 1-2: Blood uric acid at 3 months; Group 1: mean 467.89 micromol/L (SD 92.03); n=80, Group 2: mean 420.57 micromol/L (SD 90.58); n=80; Comments: Baseline febuxostat: 614.39 (80.13). Baseline allopurinol: 620.55 (78.05).
- Risk of bias: All domain High, Selection High, Blinding Low, Incomplete outcome data Low, Outcome reporting Low, Measurement Low, Crossover Low, Subgroups Low, Other 1 Low; Indirectness of outcome: No indirectness; Baseline details: Reported baseline values of gender, age and blood uric acid levels; Group 1 Number missing: 0; Group 2 Number missing: 0
- Actual outcome for People without chronic kidney disease or people with CKD stages 1-2: Number of people achieving <6mg/dL at 1 month; Group 1: 45/60, Group 2: 60/80. Risk of bias: All domain High, Selection High, Blinding Low, Incomplete outcome data Low, Outcome reporting Low, Measurement Low, Crossover Low, Subgroups Low, Other 1 Low; Indirectness of outcome: No indirectness; Baseline details: Reported baseline values of gender, age and blood uric acid levels; Group 1 Number missing: 0; Group 2 Number missing: 0
- Actual outcome for People without chronic kidney disease or people with CKD stages 1-2: Number of people achieving <6mg/dL at 6 months; Group 1: 70/80, Group 2: 80/80. Risk of bias: All domain High, Selection High, Blinding Low, Incomplete outcome data Low, Outcome reporting Low, Measurement Low, Crossover Low, Subgroups Low, Other 1 Low; Indirectness of outcome: No indirectness; Baseline details: Reported baseline values of gender, age and blood uric acid levels; Group 1

Number missing: 0; Group 2 Number missing: 0

Protocol outcome 4: Serum urate levels at medium-term (3 to 12 months)

- Actual outcome for People without chronic kidney disease or people with CKD stages 1-2: Blood uric acid at 6 months; Group 1: mean 400.03 micrmol/L (SD 75.48); n=80, Group 2: mean 372.06 micrmol/L (SD 76.46); n=80; Comments: Baseline febuxostat: 614.39 (80.13). Baseline allopurinol: 620.55 (78.05).

Risk of bias: All domain - High, Selection - High, Blinding - Low, Incomplete outcome data - Low, Outcome reporting - Low, Measurement - Low, Crossover - Low, Subgroups - Low, Other 1 - Low; Indirectness of outcome: No indirectness; Baseline details: Reported baseline values of gender, age, and blood uric acid levels; Group 1 Number missing: 0; Group 2 Number missing: 0

Protocol outcomes not reported by the study

Health-related quality of life at short (< 3 months); Health-related quality of life at medium (3 to 12 months); Health-related quality of life at long (>12 months); Pain at short (< 3 months); Pain at medium (3 to 12 months); Pain at long (>12 months); Joint swelling/joint inflammation at short (< 3 months); Joint swelling/joint inflammation at long (> 12 months); Joint tenderness at short (< 3 months); Joint tenderness at medium (3 to 12 months); Joint tenderness at long (> 12 months); Patient global assessment of treatment success (response to treatment) at short (< 3 months); Patient global assessment of treatment success (response to treatment) at medium (3 to 12 months); Patient global assessment of treatment success (response to treatment) at long (> 12 months); Adverse events — cardiovascular, renal and gastrointestinal (e.g. diarrhoea) at short (< 3 months); Adverse events — cardiovascular, renal and gastrointestinal (e.g. diarrhoea) at long (> 12 months); Admissions (hospital & A&E) at short (< 3 months); Admissions (hospital & A&E) at long (> 12 months); Discontinuation of ULT at short (< 3 months); Discontinuation of ULT at medium (3 to 12 months); Discontinuation of ULT at long (> 12 months); Frequency of flares at short (< 3 months); Frequency of flares at long (> 12 months); Serum urate levels at long (> 12 months); Adverse events and complications of gout (radiographic joint damage, renal stones, tophi) at short (< 3 months); Adverse events and complications of gout (radiographic joint damage, renal stones, tophi) at long (> 12 months); Adverse events and complications of gout (radiographic joint damage, renal stones, tophi) at long (> 12 months)

Study	Xu 2015 ¹²⁹
Study type	RCT (Patient randomised; Parallel)
Number of studies (number of participants)	1 (n=504)
Countries and setting	Conducted in China; Setting: Outpatient follow up
Line of therapy	1st line

Duration of study	Intervention + follow up: 24 weeks
Method of assessment of guideline condition	Adequate method of assessment/diagnosis: Gout defined by the American Rheumatism Association criteria
Stratum	People without chronic kidney disease or people with CKD stages 1-2
Subgroup analysis within study	Not applicable
Inclusion criteria	People of either sex and 18-70 years of age, inclusive, with gout, hyperuricemia (defined for the study as a serum urate level at least 480 micromol/L), normal renal function (serum creatinine concentration no more than 135 micromol/L) and free of gout flare 2 weeks beforehand and during the 2 week run-in period
Exclusion criteria	Pregnancy or lactation; concurrent therapy with azathioprine, 6-mercaptopurine, thiazide diuretics, or medications containing aspirin (>325mg) or other salicylates; a history of active liver disease, or hepatic dysfunction (alanine aminotransferase and aspartate aminotransferase values >1.5 times the upper limit of normal); a history of bronchial asthma; a history of renal calculi or thyroid disease; secondary gout joint diseases induced by rheumatoid arthritis, psoriatic arthritis and bone tumour; intolerance to allopurinol and ibuprofen; alcohol intake of at least 14 drinks/week; clinically significant medical conditions
Recruitment/selection of patients	Multicentre trial
Age, gender, and ethnicity	Age - Mean (SD): 46.8 (11.6). Gender (M:F): 453:24. Ethnicity: Not stated
Further population details	1. Age: < 65 years 2. Setting: Not stated / Unclear
Extra comments	Serum urate level:
Indirectness of population	No indirectness
Interventions	(n=168) Intervention 1: Xanthine oxidase inhibitor - Febuxostat 80mg. Febuxostat 80mg/day at a fixed dose for 24 weeks. Duration 24 weeks. Concurrent medication/care: No additional information. Indirectness: No indirectness. Further details: 1. Choice of drug (drugs within the class, based on the intervention arm only): Febuxostat 80mg (n=168) Intervention 2: Xanthine oxidase inhibitor - Allopurinol for moderate gout 300-600mg. Allopurinol 300mg/day at a
	fixed dose for 24 weeks. Duration 24 weeks. Concurrent medication/care: No additional information. Indirectness: No indirectness. Further details: 1. Choice of drug (drugs within the class, based on the intervention arm only): Allopurinol 300mg
Funding	Study funded by industry (The study was funded by Qingdao Shengbang Pharmaceutical Corporation Limited, Shandong, China)

RESULTS (NUMBERS ANALYSED) AND RISK OF BIAS FOR COMPARISON: FEBUXOSTAT 80MG versus ALLOPURINOL FOR MODERATE GOUT 300-600MG

Protocol outcome 1: Adverse events – cardiovascular, renal and gastrointestinal (e.g. diarrhoea) at medium (3 to 12 months)

- Actual outcome for People without chronic kidney disease or people with CKD stages 1-2: Cardiovascular adverse events (abnormal electrocardiograph) at 24 weeks; Group 1: 0/168, Group 2: 1/168

Risk of bias: All domain - High, Selection - Low, Blinding - Low, Incomplete outcome data - High, Outcome reporting - Low, Measurement - Low, Crossover - Low, Subgroups - Low, Other 1 - Low; Indirectness of outcome: No indirectness; Baseline details: Reported age, sex, height, body mass, BMI, systolic and diastolic blood pressure, serum urate level, time with gout, history of presence of tophi, previous urate-lowering therapy, drug allergy and coexisting conditions; Group 1 Number missing: 27, Reason: 27 discontinued. 11 lost to follow-up, 3 adverse events, 1 gout flare, 4 protocol violation, 2 personal reason, 5 other reason; Group 2 Number missing: 36, Reason: 36 discontinued. 17 lost to follow up, 3 adverse event, 4 gout flare, 3 protocol violation, 7 personal reason, 1 other reason

- Actual outcome for People without chronic kidney disease or people with CKD stages 1-2: Renal adverse events (renal function test abnormality) at 24 weeks; Group 1: 7/168, Group 2: 2/168

Risk of bias: All domain - High, Selection - Low, Blinding - Low, Incomplete outcome data - High, Outcome reporting - Low, Measurement - Low, Crossover - Low, Subgroups - Low, Other 1 - Low; Indirectness of outcome: No indirectness; Baseline details: Reported age, sex, height, body mass, BMI, systolic and diastolic blood pressure, serum urate level, time with gout, history of presence of tophi, previous urate-lowering therapy, drug allergy and coexisting conditions; Group 1 Number missing: 27, Reason: 27 discontinued. 11 lost to follow-up, 3 adverse events, 1 gout flare, 4 protocol violation, 2 personal reason, 5 other reason; Group 2 Number missing: 36, Reason: 36 discontinued. 17 lost to follow up, 3 adverse event, 4 gout flare, 3 protocol violation, 7 personal reason, 1 other reason

- Actual outcome for People without chronic kidney disease or people with CKD stages 1-2: Gastrointestinal adverse events at 24 weeks; Group 1: 2/168, Group 2: 4/168 Risk of bias: All domain - High, Selection - Low, Blinding - Low, Incomplete outcome data - High, Outcome reporting - Low, Measurement - Low, Crossover - Low, Subgroups - Low, Other 1 - Low; Indirectness of outcome: No indirectness; Baseline details: Reported age, sex, height, body mass, BMI, systolic and diastolic blood pressure, serum urate level, time with gout, history of presence of tophi, previous urate-lowering therapy, drug allergy and coexisting conditions; Group 1 Number missing: 27, Reason: 27 discontinued. 11 lost to follow-up, 3 adverse events, 1 gout flare, 4 protocol violation, 2 personal reason, 5 other reason; Group 2 Number missing: 36, Reason: 36 discontinued. 17 lost to follow up, 3 adverse event, 4 gout flare, 3 protocol violation, 7 personal reason, 1 other reason

Protocol outcome 2: Serum urate levels at medium-term (3 to 12 months)

- Actual outcome for People without chronic kidney disease or people with CKD stages 1-2: Serum urate levels at 24 weeks; Group 1: mean -216 micromol/L (SD 137.2); n=158, Group 2: mean -170.4 micromol/L (SD 132.6); n=159; Comments: Baseline febuxostat: 565.1 (75.5). Baseline allopurinol: 574.2 (77.8).
- Risk of bias: All domain High, Selection Low, Blinding Low, Incomplete outcome data High, Outcome reporting Low, Measurement Low, Crossover Low, Subgroups Low, Other 1 Low; Indirectness of outcome: No indirectness; Baseline details: Reported age, sex, height, body mass, BMI, systolic and diastolic blood pressure, serum urate level, time with gout, history of presence of tophi, previous urate-lowering therapy, drug allergy and coexisting conditions; Group 1 Number missing: 27, Reason: 27 discontinued. 11 lost to follow-up, 3 adverse events, 1 gout flare, 4 protocol violation, 2 personal reason, 5 other reason; Group 2 Number missing: 36, Reason: 36 discontinued. 17 lost to follow up, 3 adverse event, 4 gout flare, 3 protocol violation, 7 personal reason, 1 other reason
- Actual outcome for People without chronic kidney disease or people with CKD stages 1-2: Number of people achieving sUA <6mg/dL at 24 weeks; Group 1: 55/159, Group 2: 93/158

Risk of bias: All domain - High, Selection - Low, Blinding - Low, Incomplete outcome data - High, Outcome reporting - Low, Measurement - Low, Crossover - Low, Subgroups - Low, Other 1 - Low; Indirectness of outcome: No indirectness; Baseline details: Reported age, sex, height, body mass, BMI, systolic and diastolic blood pressure, serum urate level, time with gout, history of presence of tophi, previous urate-lowering therapy, drug allergy and coexisting conditions; Group 1 Number missing: 27, Reason: 27 discontinued. 11 lost to follow-up, 3 adverse events, 1 gout flare, 4 protocol violation, 2 personal reason, 5 other reason; Group 2 Number missing: 36, Reason: 36 discontinued. 17 lost to follow up, 3 adverse event, 4 gout flare, 3 protocol violation, 7 personal reason, 1 other reason.

Protocol outcomes not reported by the study

Health-related quality of life at short (< 3 months); Health-related quality of life at medium (3 to 12 months); Health-related quality of life at long (>12 months); Pain at short (< 3 months); Pain at medium (3 to 12 months); Pain at long (>12 months); Joint swelling/joint inflammation at short (< 3 months); Joint swelling/joint inflammation at medium (3 to 12 months); Joint swelling/joint inflammation at long (> 12 months); Joint tenderness at short (< 3 months); Joint tenderness at medium (3 to 12 months); Joint tenderness at long (> 12 months); Patient global assessment of treatment success (response to treatment) at short (< 3 months); Patient global assessment of treatment success (response to treatment) at medium (3 to 12 months); Patient global assessment of treatment success (response to treatment) at long (> 12 months); Adverse events cardiovascular, renal and gastrointestinal (e.g. diarrhoea) at short (< 3 months); Adverse events – cardiovascular, renal and gastrointestinal (e.g. diarrhoea) at long (> 12 months); Admissions (hospital & A&E) at short (< 3 months); Admissions (hospital & A&E) at medium 3 to 12 months); Admissions (hospital & A&E) at long (> 12 months); Discontinuation of ULT at short (< 3 months); Discontinuation of ULT at medium (3 to 12 months); Discontinuation of ULT at long (> 12 months); Frequency of flares at short (< 3 months); Frequency of flares at medium (3 to 12 months); Frequency of flares at long (> 12 months); Serum urate levels at short (< 3 months); Serum urate levels at long (> 12 months); Adverse events and complications of gout (radiographic joint damage, renal stones, tophi) at short (< 3 months); Adverse events and complications of gout (radiographic joint damage, renal stones, tophi) at medium (3 to 12 months); Adverse events and complications of gout (radiographic joint damage, renal stones, tophi) at long (> 12 months)

Study	Yu 2016 ¹³⁶
Study type	RCT (Patient randomised; Parallel)
Number of studies (number of participants)	1 (n=109)
Countries and setting	Conducted in Taiwan; Setting: Outpatient follow up
Line of therapy	Mixed line
Duration of study	Intervention + follow up: 12 weeks
Method of assessment of guideline condition	Adequate method of assessment/diagnosis: Gout based on the American College of Rheumatology criteria
Stratum	Mixed population (people with chronic kidney disease and people without chronic kidney disease)
Subgroup analysis within study	Not applicable
Inclusion criteria	$20\text{-}65\ years\ old;\ diagnosed\ with\ gout\ based\ on\ the\ American\ College\ of\ Rheumatology\ criteria;\ were\ not\ taking\ urate-lowering\ agents\ with\ serum\ urate\ levels\ of\ at\ least\ 8.0mg/dL$
Exclusion criteria	Breastfeeding or pregnancy; history of xanthinuria; allopurinol intolerance (i.e. hypersensitivity, Stevens-Johnson syndrome, topic epidermal necrolysis); use of allopurinol at >300mg/day and serum urate level >8mg/dL at the screening visit; presence of the HLA-B*5801 allele; use of thiazide diuretic therapy; secondary hyperuricaemia; requirement for concurrent therapy with any systemic or topical medication (prescribed or non-prescribed) that contained aspirin or other salicylates at the screening visit or during the study (although stable, low-dose aspirin 325mg/day was allowed); requirement for therapy with prednisone of at least 10mg/day during the study period; change in hormone replacement or oral contraceptive therapy within 3 months of the screening visit; alcohol intake of 14 or more drinks per week or alcohol abuse within the previous 5 years; requirement for concurrent therapy with any urate-lowering agent; active liver disease or hepatic dysfunction (ALT and AST more than 1.5 times the upper limits of normal); serum creatinine of 1.5mg/dL or more at the screening visit; inability to take the protocol-required gout flare prophylactic medication of colchicine due to intolerance; hypersensitivity; active gastric ulcer disease; renal impairment; changes in liver enzymes; presence of any other significant medical condition that would interfere with treatment, safety or compliance; history of cancer (other than basal cell carcinoma); use of any systemic cancer chemotherapy within 6 years prior to the screening visit; participation in a clinical study in which febuxostat was administered; participation in another investigational trial in the 30 days prior to the screening visit
Recruitment/selection of patients	Multicentre trial
Age, gender, and ethnicity	Age - Mean (SD): 45.6 (11.5). Gender (M:F): 106:3. Ethnicity: Han Chinese patients
Further population details	1. Age: < 65 years 2. Setting: Secondary care

Extra comments	Serum urate level: Not stated
Indirectness of population	No indirectness
Interventions	(n=54) Intervention 1: Xanthine oxidase inhibitor - Febuxostat 80mg. Febuxostat 80mg once a day for 12 weeks. Duration 12 weeks. Concurrent medication/care: Colchicine 0.5mg twice a day was used for prophylaxis of gout flares. Indirectness: No indirectness Further details: 1. Choice of drug (drugs within the class, based on the intervention arm only): Febuxostat 80mg (n=55) Intervention 2: Xanthine oxidase inhibitor - Allopurinol for moderate gout 300-600mg. Allopurinol 300mg once a day. Duration 12 weeks. Concurrent medication/care: Colchicine 0.5mg twice a day was used for prophylaxis of gout flares. Indirectness: No indirectness Further details: 1. Choice of drug (drugs within the class, based on the intervention arm only): Allopurinol 300mg
Funding	Academic or government funding (This study was funded by Astellas Pharma Taiwan, inc and is registered as NCT01736514 on clinicaltrials.gov.)

RESULTS (NUMBERS ANALYSED) AND RISK OF BIAS FOR COMPARISON: FEBUXOSTAT 80MG versus ALLOPURINOL FOR MODERATE GOUT 300-600MG

Protocol outcome 1: Adverse events – cardiovascular, renal and gastrointestinal (e.g. diarrhoea) at medium (3 to 12 months)

- Actual outcome for Mixed population (people with chronic kidney disease and people without chronic kidney disease): Total adverse events at 3 months (12 weeks); Group 1: 38/54, Group 2: 35/55

Risk of bias: All domain - High, Selection - High, Blinding - Low, Incomplete outcome data - Low, Outcome reporting - Low, Measurement - Low, Crossover - Low, Subgroups - Low, Other 1 - Low; Indirectness of outcome: No indirectness; Baseline details: Reported age, gender, palpable tophus, height, weight, BMI, alcohol use, concentration of preferred alcoholic beverage, tobacco use, caffeine use, previous urate-lowering therapy, uric acid in urine, urine creatinine, chromium chloride; Group 1 Number missing: 0, Reason: Unclear, stated that it included this number of participants, but not if any people withdrew from the trial; Group 2 Number missing: 0

Protocol outcome 2: Frequency of flares at medium (3 to 12 months)

- Actual outcome for Mixed population (people with chronic kidney disease and people without chronic kidney disease): Frequency of flares at 3 months (12 weeks); Group 1: 22/54, Group 2: 19/55

Risk of bias: All domain - High, Selection - High, Blinding - Low, Incomplete outcome data - Low, Outcome reporting - Low, Measurement - Low, Crossover - Low, Subgroups - Low, Other 1 - Low; Indirectness of outcome: No indirectness; Baseline details: Reported age, gender, palpable tophus, height, weight, BMI, alcohol use, concentration of preferred alcoholic beverage, tobacco use, caffeine use, previous urate-lowering therapy, uric acid in urine, urine creatinine, chromium chloride; Group 1 Number missing: 0, Reason: Unclear, stated that it included this number of participants, but not if any people withdrew from the trial; Group 2 Number missing: 0

Protocol outcome 3: Serum urate levels at short (< 3 months)

- Actual outcome for Mixed population (people with chronic kidney disease and people without chronic kidney disease): Number of people achieving sUA <6mg/dL at 2 months (8 weeks); Group 1: 38/54, Group 2: 13/55

Risk of bias: All domain - High, Selection - High, Blinding - Low, Incomplete outcome data - Low, Outcome reporting - Low, Measurement - Low, Crossover - Low, Subgroups - Low, Other 1 - Low; Indirectness of outcome: No indirectness; Baseline details: Reported age, gender, palpable tophus, height, weight, BMI, alcohol use, concentration of preferred alcoholic beverage, tobacco use, caffeine use, previous urate-lowering therapy, uric acid in urine, urine creatinine, chromium chloride; Group 1 Number missing: 0, Reason: Unclear, stated that it included this number of participants, but not if any people withdrew from the trial; Group 2 Number missing: 0

Protocol outcome 4: Serum urate levels at medium (3 to 12 months)

- Actual outcome for Mixed population (people with chronic kidney disease and people without chronic kidney disease): Number of people achieving sUA <6mg/dL at 3 months (12 weeks); Group 1: 32/54, Group 2: 6/55

Risk of bias: All domain - High, Selection - High, Blinding - Low, Incomplete outcome data - Low, Outcome reporting - Low, Measurement - Low, Crossover - Low, Subgroups - Low, Other 1 - Low; Indirectness of outcome: No indirectness; Baseline details: Reported age, gender, palpable tophus, height, weight, BMI, alcohol use, concentration of preferred alcoholic beverage, tobacco use, caffeine use, previous urate-lowering therapy, uric acid in urine, urine creatinine, chromium chloride; Group 1 Number missing: 0, Reason: Unclear, stated that it included this number of participants, but not if any people withdrew from the trial; Group 2 Number missing: 0

Protocol outcomes not reported by the study

Health-related quality of life at short (< 3 months); Health-related quality of life at medium (3 to 12 months); Health-related quality of life at long (>12 months); Pain at short (< 3 months); Pain at medium (3 to 12 months); Pain at long (>12 months); Joint swelling/joint inflammation at short (< 3 months); Joint swelling/joint inflammation at long (> 12 months); Joint tenderness at short (< 3 months); Joint tenderness at medium (3 to 12 months); Joint tenderness at long (> 12 months); Patient global assessment of treatment success (response to treatment) at short (< 3 months); Patient global assessment of treatment success (response to treatment) at medium (3 to 12 months); Patient global assessment of treatment success (response to treatment) at long (> 12 months); Adverse events — cardiovascular, renal and gastrointestinal (e.g. diarrhoea) at short (< 3 months); Adverse events — cardiovascular, renal and gastrointestinal (e.g. diarrhoea) at long (> 12 months); Adverse events — cardiovascular, renal and gastrointestinal (e.g. diarrhoea) at long (> 12 months); Admissions (hospital & A&E) at short (< 3 months); Admissions (hospital & A&E) at long (> 12 months); Discontinuation of ULT at short (< 3 months); Discontinuation of ULT at medium (3 to 12 months); Discontinuation of ULT at long (> 12 months); Frequency of flares at short (< 3 months); Frequency of flares at long (> 12 months); Serum urate levels at long (> 12 months); Adverse events and complications of gout (radiographic joint damage, renal stones, tophi) at short (< 3 months); Adverse events and complications of gout (radiographic joint damage, renal stones, tophi) at long (> 12 months); Adverse events and complications of gout (radiographic joint damage, renal stones, tophi) at long (> 12 months)

ı

Study Zhang 2019¹³⁷

Study type	RCT (Patient randomised; Parallel)
Number of studies (number of participants)	1 (n=599)
Countries and setting	Conducted in China; Setting: Outpatient follow up
Line of therapy	1st line
Duration of study	Intervention + follow up: 24 weeks
Method of assessment of guideline condition	Adequate method of assessment/diagnosis: Serum urate levels of >7.0mg/dL with a history of gout or serum urate levels of at least 8.0mg/dL with complications or serum urate levels of at least 9mg/dL without complications
Stratum	People without chronic kidney disease or people with CKD stages 1-2
Subgroup analysis within study	Not applicable
Inclusion criteria	Men or women aged between 18 and 85 years, with serum urate levels of >7.0mg/dL with a history of gout, serum urate levels of at least 8.0mg/dL with complications 9defined as the need for pharmacologic or other treatment for lithangiuria, hypertension, hyperlipidaemia, or abnormal glucose tolerance) or serum urate levels of at least 9.0mg/dL without complications
Exclusion criteria	Reported an acute attack of gouty arthritis at the screening visit or the randomisation visit (day -1) or if they had recovered for less than 2 weeks from a previous gouty arthritis attack; had been routinely receiving no-steroidal anti-inflammatory drugs or corticosteroids (not including topical application) for a disease other than gouty arthritis; had a medical condition that would interfere with treatment, safety or adherence to the protocol; were pregnant or lactating; had a history of drug-induced allergy or hypersensitivity; had renal dysfunction (serum creatinine at least 1.5mg/dL or 133 micromol/L); had severe hypertension (systolic blood pressure at least 180mmHg or diastolic blood pressure at least 110mmHg) or blood pressure that was not well controlled with antihypertensive agents; or had received any investigational product within 90 days prior to the start of screening
Recruitment/selection of patients	Multicentre trial
Age, gender, and ethnicity	Age - Mean (SD): 47.3 (12.7). Gender (M:F): 546:7. Ethnicity: All subjects were of Asian race
Further population details	1. Age: < 65 years 2. Setting: Not stated / Unclear
Extra comments	Serum urate at baseline (mean [SD]): 9.7 (1.5)
Indirectness of population	No indirectness: 12 people did not have gout, but this was less than 10% and so was not downgraded for indirectness
Interventions	(n=201) Intervention 1: Xanthine oxidase inhibitor - Febuxostat 80mg. Febuxostat 80mg (up-titrated from 20mg/day during weeks 1-4, 40mg/day weeks 5-8, 60mg/day weeks 9-16 and finally 80mg/day weeks 17-24). Duration 24 weeks (7 weeks at target dose). Concurrent medication/care: Subjects were prohibited from taking any uric acid-reducing medication or any

drugs for the prophylaxis of gout flares, such as colchicine, during the study. Subjects who took one or more prohibited medications during the 2 weeks prior to providing informed consent underwent a washout period of at least 2 weeks prior to randomisation. Indirectness: No indirectness

Further details: 1. Choice of drug (drugs within the class, based on the intervention arm only):

(n=200) Intervention 2: Xanthine oxidase inhibitor - Allopurinol for moderate gout 300-600mg. Allopurinol 300mg (up-titrated with 100mg/day for weeks 1-2, 200mg/day for weeks 3-4, and 300mg/day from weeks 5-24). Duration 24 weeks (19 weeks at target dose). Concurrent medication/care: Subjects were prohibited from taking any uric acid-reducing medication or any drugs for the prophylaxis of gout flares, such as colchicine, during the study. Subjects who took one or more prohibited medications during the 2 weeks prior to providing informed consent underwent a washout period of at least 2 weeks prior to randomisation. Indirectness: No indirectness

Further details: 1. Choice of drug (drugs within the class, based on the intervention arm only): Allopurinol 300mg

Funding

Study funded by industry (Astellas Pharma Global Development, inc. funded this work and the journal's Rapid Service Fee)

RESULTS (NUMBERS ANALYSED) AND RISK OF BIAS FOR COMPARISON: FEBUXOSTAT 80MG versus ALLOPURINOL FOR MODERATE GOUT 300-600MG

Protocol outcome 1: Adverse events – cardiovascular, renal and gastrointestinal (e.g. diarrhoea) at medium (3 to 12 months)

- Actual outcome for Mixed population (people with chronic kidney disease and people without chronic kidney disease): Renal adverse events (renal and urinary disorders) at 24 weeks; ; Group 1: 6/197, Group 2: 16/200

Risk of bias: All domain - High, Selection - Low, Blinding - Low, Incomplete outcome data - High, Outcome reporting - Low, Measurement - Low, Crossover - Low, Subgroups - Low, Other 1 - Low; Indirectness of outcome: No indirectness; Baseline details: Reported gender, age, ethnicity, BMI, alcohol abuse, serum urate level and clinical diagnosis; Group 1 Number missing: 38, Reason: 38 discontinued. 14 withdrew consent, 11 serum urate no more than 7.0mg/dL at Day-1, 8 investigator/sub-investigator decision, 2 lost to follow-up, 1 failed to meet inclusion/exclusion criteria, 2 other; Group 2 Number missing: 43, Reason: 43 discontinued. 10 withdrew consent, 8 serum urate no more than 7.0 mg/dL at day -1, 6 lost to follow up, 3 failed to meet inclusion/exclusion criteria, 4 other

Protocol outcome 2: Frequency of flares at medium (3 to 12 months)

- Actual outcome for Mixed population (people with chronic kidney disease and people without chronic kidney disease): Frequency of flares at 24 weeks; Group 1: 101/197, Group 2: 102/200

Risk of bias: All domain - High, Selection - Low, Blinding - Low, Incomplete outcome data - High, Outcome reporting - Low, Measurement - Low, Crossover - Low, Subgroups - Low, Other 1 - Low; Indirectness of outcome: No indirectness; Baseline details: Reported gender, age, ethnicity, BMI, alcohol abuse, serum urate level and clinical diagnosis; Group 1 Number missing: 38, Reason: 38 discontinued. 14 withdrew consent, 11 serum urate no more than 7.0mg/dL at Day-1, 8 investigator/sub-investigator decision, 2 lost to follow-up, 1 failed to meet inclusion/exclusion criteria, 2 other; Group 2 Number missing: 43, Reason: 43 discontinued. 10 withdrew consent, 8 serum

urate no more than 7.0 mg/dL at day -1, 6 lost to follow up, 3 failed to meet inclusion/exclusion criteria, 4 other

Protocol outcomes not reported by the study

Health-related quality of life at short (< 3 months); Health-related quality of life at medium (3 to 12 months); Health-related quality of life at long (>12 months); Pain at short (< 3 months); Pain at medium (3 to 12 months); Pain at long (>12 months); Joint swelling/joint inflammation at short (< 3 months); Joint swelling/joint inflammation at medium (3 to 12 months); Joint swelling/joint inflammation at long (> 12 months); Joint tenderness at short (< 3 months); Joint tenderness at medium (3 to 12 months); Joint tenderness at long (> 12 months); Patient global assessment of treatment success (response to treatment) at short (< 3 months); Patient global assessment of treatment success (response to treatment) at medium (3 to 12 months); Patient global assessment of treatment success (response to treatment) at long (> 12 months); Adverse events – cardiovascular, renal and gastrointestinal (e.g. diarrhoea) at short (< 3 months); Adverse events – cardiovascular, renal and gastrointestinal (e.g. diarrhoea) at long (> 12 months); Admissions (hospital & A&E) at short (< 3 months); Admissions (hospital & A&E) at medium 3 to 12 months); Admissions (hospital & A&E) at long (> 12 months); Discontinuation of ULT at short (< 3 months); Discontinuation of ULT at medium (3 to 12 months); Discontinuation of ULT at long (> 12 months); Frequency of flares at short (< 3 months); Frequency of flares at long (> 12 months); Serum urate levels at short (< 3 months); Serum urate levels at medium (3 to 12 months); Serum urate levels at long (> 12 months); Adverse events and complications of gout (radiographic joint damage, renal stones, tophi) at short (< 3 months); Adverse events and complications of gout (radiographic joint damage, renal stones, tophi) at medium (3 to 12 months); Adverse events and complications of gout (radiographic joint damage, renal stones, tophi) at long (> 12 months)

1

Appendix E - Forest plots

E.1₂ First-line treatment

Figure 2: non-CKD population – allopurinol 300mg versus placebo – Flares (new or recurrent) at <3 months (30 days)

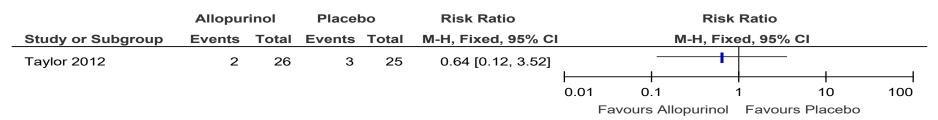


Figure 3: non-CKD population – allopurinol 300mg vs placebo – Gastrointestinal adverse events (colchicine reductions due to gastrointestinal symptoms) at <3 months (30 days)

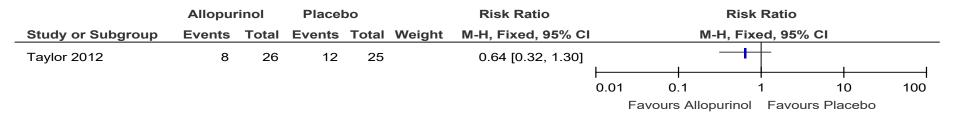


Figure 4: non-CKD population – allopurinol 300mg versus febuxostat 80 mg – Frequency of flares (acute gout attack rate) at 3 – 12 months (24 weeks)

	Allopurinol (mod	lerate)	Febuxostat	80mg		Risk Ratio	Risk Ratio
Study or Subgroup	Events	Total	Events	Total	Weight	M-H, Random, 95% CI	M-H, Random, 95% CI
Wang 2018	10	80	3	80	36.7%	3.33 [0.95, 11.66]	-
Zhang 2019	101	197	102	200	63.3%	1.01 [0.83, 1.22]	
Total (95% CI)		277		280	100.0%	1.56 [0.49, 4.96]	
Total events	111		105				
Heterogeneity: Tau² = Test for overall effect:		-	= 0.06); I² = 7	2%			0.05 0.2 1 5 20 Favours allopurinol (moderate) Favours febuxostat 80mg

Figure 5: non-CKD population – allopurinol 300mg versus febuxostat 80mg – Renal adverse events (renal and urinary disorders) at 3 – 12 months (24 weeks)

	Allopurinol (moderate) Febuxostat 80mg				Risk Ratio		Risk Ratio					
Study or Subgroup	Events	Total	Events	Total Weig	ht M-H, Fixed, 95% CI	l	M-H, F	ixed, 95%	CI			
Zhang 2019	6	197	16	200	0.38 [0.15, 0.95]		. —					
							<u> </u>	-				
						0.01	0.1	1	10	100		
						Favou	rs allopurinol (moderate) Favour	s febuxostat 80mg			

Figure 6: non-CKD population – allopurinol 300mg versus febuxostat 80mg - Gastrointestinal adverse events at 3 – 12 months (6 months)

	Allopurinol (mod	derate)	Febuxostat	80mg		Risk Ratio						
Study or Subgroup	Events	Total	Events	Total	Weight	M-H, Fixed, 95% Cl	l	M-H, Fixed, 95% CI				
Wang 2018	4	80	1	80	100.0%	4.00 [0.46, 35.01]					_	
Total (95% CI)		80		80	100.0%	4.00 [0.46, 35.01]					-	
Total events	4		1									
Heterogeneity: Not ap	plicable						0.04	0.4		10	400	
Test for overall effect:	Z = 1.25 (P = 0.21)						0.01 Favou	0.1 rs allopurinol (mod	lerate) Favours	10 febuxostat 80mg	100	

Figure 7: non-CKD population – allopurinol 300mg versus febuxostat 80 mg – Serum urate level (final value) at <3 months (1 month post-treatment)

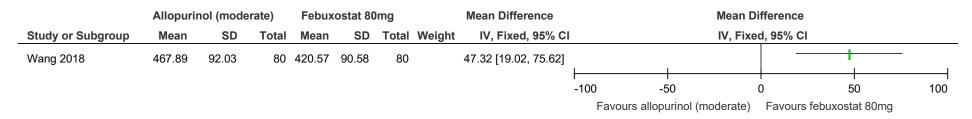


Figure 8: non-CKD population – allopurinol 300mg versus febuxostat 80mg – Serum urate level (final value) at 3 - 12 months (6 months post-treatment)

	Allopurinol (moderate) Febuxostat 80mg					mg		Mean Difference		Mean Difference					
Study or Subgroup	Mean	SD	Total	Mean	SD	Total	Weight	IV, Fixed, 95% CI	ixed, 95% CI IV, Fixed, 95% CI						
Wang 2018	400.03	75.48	80	372.06	76.46	80		27.97 [4.43, 51.51]							
									-100	-50	0	50	100		
									Favo	urs allopurinol (mode	rate) Favo	ours febuxostat 80mg			

Figure 9: non-CKD population – allopurinol 300mg versus febuxostat 80mg – Serum urate level (number of patients reaching sUA of <6mg/dL) at <3 months (1 month post-treatment)

	Allopurinol (mo	rinol (moderate) Febuxostat 80mg			Risk Ratio		Risk Ratio					
Study or Subgroup	Events	Total	Events	Total Weight	M-H, Fixed, 95% CI			M-H,	Fixed, 95	% CI		
Wang 2018	45	80	60	80	0.75 [0.60, 0.94]	-						
									+			
						0.1	0.2	0.5	1	2	5	10
							Favours 1	febuxostat 80 r	ng Favo	urs allopurin	ol (moderate	e)

Figure 10: non-CKD population – allopurinol 300mg versus febuxostat 80 mg – Serum urate level (number of patients reaching sUA of <6mg/dL) at 3 – 12 months (6 months post-treatment)

	Allopurinol (mo	(moderate) Febuxostat 80mg			Risk Ratio	Risk Ratio						
Study or Subgroup	Events	Total	Events	Total Weight	M-H, Random, 95% CI	M-H, Random, 95% CI						
Wang 2018	70	80	80	80	0.88 [0.80, 0.95]				+			
						<u> </u>						$\overline{}$
						0.1	0.2	0.5	1	2	5	10
							Favours	febuxostat 80	mg Favo	urs allopurin	ol (moderate	e)

Figure 11: non-CKD population – febuxostat 80mg versus placebo - Serum urate level (number of patients reaching sUA of <6mg/dL) at <3 months (8 weeks)

	Febuxostat 80mg Placebo			bo	Peto Odds Ratio			Peto Odds Ratio				
Study or Subgroup	Events	Total	Events	Total	Weight	Peto, Fixed, 95% CI		Peto, Fixed, 95% CI				
Huang 2020	22	78	0	78		10.11 [4.11, 24.84]						
							0.01	0.1	1	10	100	
								Favours place	oo Fa	avours febuxostat	80 mg	

Figure 12: non-CKD population – febuxostat 80mg versus placebo - Serum urate level (number of patients reaching sUA of <6mg/dL) at 3 -12 months (24 weeks)

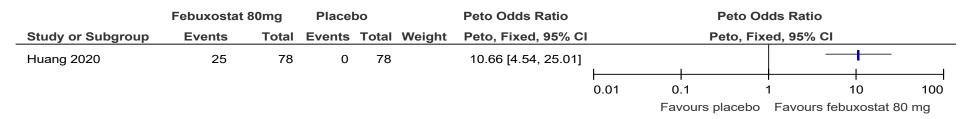


Figure 13: non-CKD population – febuxostat 80 mg versus placebo - Serum urate level (number of patients reaching sUA of <5mg/dL) at <3 months (8 weeks)

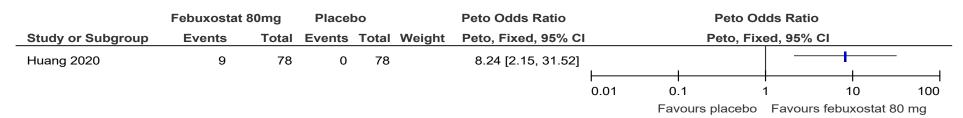


Figure 14: non-CKD population – febuxostat 80 mg versus placebo - Serum urate level (number of patients reaching sUA of <5mg/dL) at 3 - 12 months (24 weeks)

	Febuxostat 80mg Placebo			bo	Peto Odds Ratio			Peto Odds Ratio				
Study or Subgroup	Events Total Events Total				Weight	Peto, Fixed, 95% CI		Peto, Fixed, 95% CI				
Huang 2020	12	78	0	78		8.61 [2.66, 27.85]						
							0.01	0.1	1	10	100	
								Favours place	cebo Fa	avours febuxos	stat 80 mg	

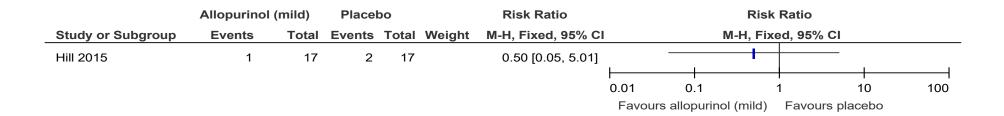
Figure 15: mixed CKD population – allopurinol 100 - 200mg versus placebo - Joint inflammation at <3 months (28 days)

	Allopurinol (mild) Placebo			bo		Peto Odds Ratio	Peto Odds Ratio				
Study or Subgroup	Events	Total	Events	Total	Weight	Peto, Fixed, 95% CI		Peto, Fixed, 95% CI			
Hill 2015	1	17	0	17		7.39 [0.15, 372.38]	1			 	
							0.001).1	1	10	1000
							Favours allopurin	ol (mild)	Favour	s placebo	

Figure 16: mixed CKD population – allopurinol 100 - 200mg vs placebo – Joint tenderness at <3 months (28 days)

	Allopurinol	Placel	00		Risk Ratio						
Study or Subgroup	Events	Total	Events	Total	Weight	M-H, Fixed, 95% CI		M-	H, Fixed, 95%	6 CI	
Hill 2015	2	17	1	17		2.00 [0.20, 20.04]			+		
							0.01	0.1	1	10	100
							Favou	rs allopurinol ((mild) Favou	ırs placebo	

Figure 17: mixed CKD population – allopurinol 100 - 200mg versus placebo – Adverse events (withdrawal due to AE) at <3 months (28 days)



Unclear or mixed treatment line

Figure 18: Stage 3 CKD population - febuxostat 80 mg versus placebo – Frequency of flares (number of participants with 1 or more flares) at 3-12 months (3 months)

	Febuxostat 80mg		Placel	bo		Risk Ratio			Risk Ratio		
Study or Subgroup	Events	Total	Events	Total	Weight	M-H, Fixed, 95% CI		M-	H, Fixed, 95%	CI	
Gunawardhana 2018	14	37	4	38		3.59 [1.30, 9.92]					
							——				
							0.01	0.1	1	10	100
							Favo	urs febuxostat 8	30mg Favou	rs placebo	

Figure 19: Stage 3 CKD population - febuxostat 80mg versus placebo – Cardiovascular adverse events (hypertension) at 3 - 12 months (3 months)

	Febuxostat	Placel	bo		Risk Ratio			Risk Ratio			
Study or Subgroup	Events	Total	Events	Total	Weight	M-H, Fixed, 95% CI		M-	H, Fixed, 95%	CI	
Gunawardhana 2018	1	37	1	38		1.03 [0.07, 15.82]	1				ı
							0.01	0.1	1	10	100
							Favou	ırs febuxostat	80mg Favou	rs placebo	

Figure 20: Stage 3 CKD population - febuxostat 80mg versus placebo – Renal adverse events (renal failure) at 3 – 12 months (3 months)

	Febuxostat		Place	bo		Peto Odds Ratio		Peto (Odds F	Ratio	
Study or Subgroup	Events	Total	Events	Events Total Weig		Peto, Fixed, 95% CI		Peto, F	ixed, 9	95% CI	
Gunawardhana 2018	0	37	2	38		0.14 [0.01, 2.20]	_	+	_		
									-		——
							0.001	0.1	1	10	1000
							Fav	vours febuxosta	at Fa	vours placeb	00

Figure 21: Stage 3 CKD population - febuxostat 80mg versus placebo – Gastrointestinal adverse events at 3 – 12 months (3 months)

	Febuxostat	80mg	Place	bo		Risk Difference		R	isk Differenc	е	
Study or Subgroup	Events	nts Total Events Total We		Weight	M-H, Fixed, 95% CI		M-I	H, Fixed, 95%	6 CI		
Gunawardhana 2018	0	37	0	38		0.00 [-0.05, 0.05]	+				
							-1	-0.5	0	0.5	1
						Favo	ours febuxostat 8	30mg Favou	ırs placebo		

Figure 22: Stage 3 CKD population - febuxostat 80mg versus placebo – number of people achieving serum urate level <6mg/dL at 3-12 months (3 months)

	Febuxostat Placebo			bo		Peto Odds Ratio			Peto O	d d	ls Ratio		
Study or Subgroup	Events	Total	Events	Total	Weight	Peto, Fixed, 95% CI			Peto, Fi	xe	d, 95% CI		
Gunawardhana 2018	22	37	0	38		16.95 [6.31, 45.50]			1			-	-
							0.01	0	.1	1	10	ı	100
								Favo	urs placebo)	Favours febu	xostat	

Figure 23: non-CKD population – allopurinol 300mg versus febuxostat 80mg – Cardiovascular adverse events at 3 - 12 months

	Allopurinol (moderate)		Febuxostat	80 mg		Peto Odds Ratio		Peto C	dds Ratio	
Study or Subgroup	Events Total		Events	Total	Weight	Peto, Fixed, 95% CI		Peto, Fi	xed, 95% C	
Xu 2015	1	168	0	168		7.39 [0.15, 372.38]	1		 	
							0.001	0.1	1 10	0 1000
							Favo	urs Allopurino	I Favours	Febuxostat

Figure 24: non-CKD population – allopurinol 300mg versus febuxostat 80mg – Renal adverse events at 3 - 12 months (24 weeks)

	Allopurinol (moderate)		Febuxostat	80mg	Risk Ratio			Risk Ratio		
Study or Subgroup	Events	Total	Events	Total Weight	M-H, Fixed, 95% CI		M-l	H, Fixed, 95%	CI	
Xu 2015	2 168		7	168	0.29 [0.06, 1.36]		-			
						-				
						0.01	0.1	1	10	100
							Favours Allopu	urinol Favou	rs Febuxost	at

Figure 25: non-CKD population – allopurinol 300mg versus febuxostat 80mg – Gastrointestinal adverse events at 3 - 12 months (24 weeks)

	Allopurinol (moderate)		Febuxostat	: 80mg		Risk Ratio			Risk Ratio		
Study or Subgroup	Events	Total	Events	Total \	Weight	M-H, Fixed, 95% CI		M-H	l, Fixed, 95%	CI	
Xu 2015	4 168		2	168		2.00 [0.37, 10.77]			+		1
							0.01	0.1	1	10	100
								Favours Allopu	rinol Favou	rs Febuxost	at

Figure 26: non-CKD population – allopurinol 300mg versus febuxostat 80mg – Serum urate level, change score at 3 - 12 months (24 weeks)

	Allopurinol (moderate)		rate)	Febux	ostat 80)mg		Mean Difference			Mean Differ	rence	
Study or Subgroup	Mean	SD	Total	Mean	SD	Total	otal Weight IV, Fixed, 95% CI				IV, Fixed, 9	5% CI	
Xu 2015	-170.4	132.6	159	-216	137.2	158		45.60 [15.89, 75.31]				- 	
									-100	-50	0	50	100
									Favou	ırs allopurinol (mo	derate) Fa	avours febuxostat	80mg

Figure 27: non-CKD population – allopurinol 300mg versus febuxostat 80mg – Serum urate level, number of patients achieving serum urate level of 6mg/dL at 3 - 12 months (24 weeks)

	Allopurinol (moderate)		Febuxosta	t 80mg		Risk Ratio			Risk	Ratio		
Study or Subgroup	Events Total		Events	Total	Weight	M-H, Fixed, 95% CI			M-H, Fix	ed, 95% (CI	
Xu 2015	55 159		93	158		0.59 [0.46, 0.75]		,	+			
							0.01	0.	1	1	10	100
								Favours	s Allopurinol	Favours	s Febuxosta	t

Figure 28: non-CKD population – allopurinol 300mg versus febuxostat 80mg - Number of people achieving SUA concentrations of ≤6mg/dL at Week 36 – treat-to-target



Figure 29: no CKD population – allopurinol 300mg versus placebo - Treatment emergent adverse events (during 36 week treatment period and 2 week follow-up) – treat-to-target

	Allopurinol		Febuxo	stat	Risk Ratio			Risk Ratio		
Study or Subgroup			Total	M-H, Fixed, 95% CI		M-H	H, Fixed, 95°	% CI		
Desideri, 2021	63	98	51	99	1.25 [0.98, 1.59]	9]			1	
						0.01	0.1	1	10	100
							Favours Allopu	ırinol Favo	urs Febuxosta	at

Figure 30: mixed CKD population – allopurinol 300mg versus placebo – Frequency of flares at <3 months (28 weeks)

	Allopurinol (moderate)		Place	bo		Risk Ratio			F	Risk Ratio	o		
Study or Subgroup	Events	Total	Events	Total	Weight	M-H, Fixed, 95% CI			M-H,	Fixed, 9	5% CI		
Schumacher 2008	61	268	27	134		1.13 [0.76, 1.69]				+			
							_	+		_	+	- 	
							0.1	0.2	0.5	1	2	5	10
							Favou	rs allopurir	nol (moderat	te) Fav	ours placeb	00	

Figure 31: mixed CKD population – allopurinol 300mg versus placebo – Cardiovascular adverse events at 3-12 months (28 weeks)

	Allopurinol (mod	derate)	Placel	00		Risk Ratio		R	isk Ratio		
Study or Subgroup	Events	Total	Events	Total	Weight	M-H, Fixed, 95% C	l	M-H,	Fixed, 95	5% CI	
Schumacher 2008	1	268	1	134		0.50 [0.03, 7.93]	ı		-		1
							0.001	0.1	1	10	1000
							Favours allop	urinol (moderat	e) Fav	ours placebo	

Figure 32: mixed CKD population – allopurinol 300mg versus placebo – Gastrointestinal adverse events (diarrhoea) at 3-12 months (28 weeks)

	Allopurinol (mo	derate)	Placel	00	Risk Ratio			Risk Ratio		
Study or Subgroup	Events	Total	Events	Total	M-H, Fixed, 95% CI		M-H	, Fixed, 95	% CI	
Schumacher 2008	17	268	11	134	0.77 [0.37, 1.60]		1	+		,
						0.01	0.1	1	10	100
						Fav	vours Allopu	rinol Favo	urs placebo	

Figure 33: mixed CKD population – allopurinol 300mg versus placebo – Gastrointestinal adverse events (nausea and vomiting) at 3-12 months (28 weeks)

	Allopurinol (mo	derate)	Placel	00	Risk Ratio			Risk Ratio		
Study or Subgroup	Events	Total	Events	Total	M-H, Fixed, 95% CI		M-H	H, Fixed, 95	% CI	
Schumacher 2008	6	268	5	134	0.60 [0.19, 1.93]	1	_	+	ı	
						0.01	0.1	1	10	100
						Fa	vours Allopu	urinol Favo	urs placebo	

Figure 34: mixed CKD population – allopurinol 300mg versus placebo – Gastrointestinal adverse events (diarrhoea) at 3-12 months (28 weeks)

	Allopurinol (mo	derate)	Placel	00	Risk Ratio			Risk Ratio		
Study or Subgroup	Events	Total	Events	Total	M-H, Fixed, 95% CI		M-H	I, Fixed, 95°	% CI	
Schumacher 2008	6	268	3	134	1.00 [0.25, 3.94]	<u> </u>	_			
						0.01	0.1	1	10	100
						Fa	vours Allopu	ırinol Favo	urs placebo	

Figure 35: mixed CKD population – allopurinol 300mg versus placebo – serum urate level (change from baseline) at <3 months

	Allopurin	ol (mode	erate)	PI	acebo)	Mean Difference		Mear	Difference)	
Study or Subgroup	Mean	SD	Total	Mean	SD	Total	Weight IV, Fixed, 95% CI		IV, F	xed, 95% C	SI .	
Kim 2014	-3.76	1.42	36	0.07	1.36	37	-3.83 [-4.47, -3.19]		+			
								-10	-5	0	5	10
								Favours	allopurinol (moderate	e) Favour	s placebo	

Figure 36: mixed CKD population – allopurinol 300mg versus placebo – serum urate level (number of people achieving sUA <6mg/dL) at 3 - 12 months

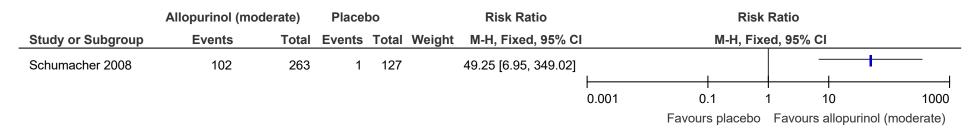


Figure 37: mixed CKD population – allopurinol 300mg versus febuxostat 80mg – Frequency of flares at <3 months

Study or Subgroup	Allopurinol (mod Events	derate) Total	Febuxostat Events		Weight	Risk Ratio M-H, Fixed, 95% CI	Risk Ratio M-H, Fixed, 95% CI	
Becker 2005B	52	251	55	255	42.5%	0.96 [0.69, 1.35]		
Schumacher 2008	61	268	73	262	57.5%	0.82 [0.61, 1.10]		
Total (95% CI)		519		517	100.0%	0.88 [0.70, 1.10]	•	
Total events	113		128					
Heterogeneity: Chi² = Test for overall effect)%				0.1 0.2 0.5 1 2 5 Favours allopurinol (moderate) Favours febuxostat 80mg	10

Figure 38: mixed CKD population – allopurinol 300mg versus febuxostat 80mg – Frequency of flares at 3 - 12 months

	Allopurinol (mod	lerate)	Febuxostat	80mg		Risk Ratio	Risk Ratio
Study or Subgroup	Events	Total	Events	Total	Weight	M-H, Random, 95% CI	M-H, Random, 95% CI
Huang 2014	16	172	7	172	43.6%	2.29 [0.96, 5.42]	-
Yu 2016	19	55	22	54	56.4%	0.85 [0.52, 1.38]	
Total (95% CI)		227		226	100.0%	1.31 [0.48, 3.52]	
Total events	35		29				
Heterogeneity: Tau² = Test for overall effect:			= 0.04); l² = 7	5%			0.01 0.1 10 100 Favours allopurinol (moderate) Favours febuxostat 80mg

Figure 39: mixed CKD population – allopurinol 300mg versus febuxostat 80mg – Cardiovascular adverse events at 3-12 months

	Allopurinol (mod	lerate)	Febuxostat	80mg		Risk Ratio	Risk Ratio
Study or Subgroup	Events	Total	Events	Total	Weight	M-H, Fixed, 95% CI	M-H, Fixed, 95% CI
Becker 2010	5	756	7	756	58.3%	0.71 [0.23, 2.24]	
Schumacher 2008	1	268	5	267	41.7%	0.20 [0.02, 1.69]	
Total (95% CI)		1024		1023	100.0%	0.50 [0.19, 1.33]	
Total events	6		12				
Heterogeneity: Chi² = Test for overall effect:			3%				0.01 0.1 100 100 Favours allopurinol (moderate) Favours febuxostat 80mg

Figure 40: mixed CKD population – allopurinol 300mg versus febuxostat 80mg – Renal adverse events at 3 – 12 months

	Allopurinol (mo	derate)	Febuxostat	80mg		Risk Ratio			Risk Ratio		
Study or Subgroup	Events	Total	Events	Total	Weight	M-H, Fixed, 95% CI	l	M	-H, Fixed, 95% C	;i	
Huang 2014	2	172	4	172	100.0%	0.50 [0.09, 2.69]					
Total (95% CI)		172		172	100.0%	0.50 [0.09, 2.69]					
Total events	2		4								
Heterogeneity: Not ap	plicable						0.04		1	10	400
Test for overall effect:	Z = 0.81 (P = 0.42))					0.01 Favou	0.1 rs allopurinol (mod	erate) Favours	10 febuxostat 80mg	100

Figure 41: mixed CKD population – allopurinol 300mg versus febuxostat 80mg – Gastrointestinal adverse events (diarrhoea) at 3 – 12 months

	Allopurinol (mo	derate)	Febuxostat	80mg		Risk Ratio		Risk	Ratio	
Study or Subgroup	Events	Total	Events	Total	Weight	M-H, Fixed, 95% CI		M-H, Fix	ed, 95% CI	
Becker 2005B	8	253	8	256	11.2%	1.01 [0.39, 2.65]				
Becker 2010	57	756	47	756	66.2%	1.21 [0.84, 1.76]		-	 	
Schumacher 2008	17	268	16	267	22.6%	1.06 [0.55, 2.05]				
Total (95% CI)		1277		1279	100.0%	1.16 [0.85, 1.57]				
Total events	82		71							
Heterogeneity: Chi ² =	0.20, df = 2 (P = 0.5	90); I² = 0°	%				0.01	0.1	1 10	100
Test for overall effect:	Z = 0.92 (P = 0.36))						rs allopurinol (moderate)	Favours febuxostat	

Figure 42: mixed CKD population – allopurinol 300mg versus febuxostat 80mg – Gastrointestinal adverse events (nausea and vomiting) at 3 – 12 months

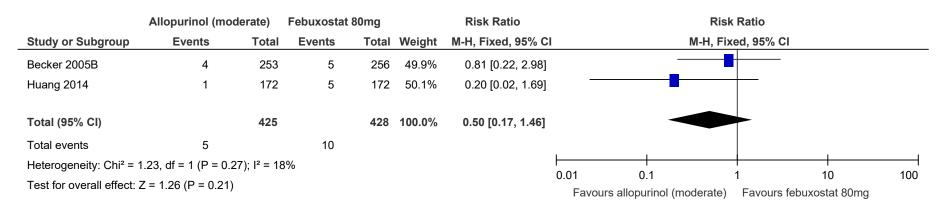
	Allopurinol (mo	derate)	Febuxostat	80mg		Risk Ratio			Risk F	Ratio		
Study or Subgroup	Events	Total	Events	Total	Weight	M-H, Fixed, 95% Cl	I		M-H, Fixe	d, 95% CI		
Becker 2005B	3	253	5	256	29.3%	0.61 [0.15, 2.51]			_			
Schumacher 2008	6	268	12	267	70.7%	0.50 [0.19, 1.31]				_		
Total (95% CI)		521		523	100.0%	0.53 [0.24, 1.18]		-		-		
Total events	9		17									
Heterogeneity: Chi ² = 0	0.05, df = 1 (P = 0.8	32); I² = 0°	%				0.01	0.1	 1		 10	100
Test for overall effect: 2	Z = 1.56 (P = 0.12)							s allopurinol (mo	derate)	Favours febu	uxostat 80mg	.00

Figure 43: mixed CKD population – allopurinol 300mg versus febuxostat 80mg – Gastrointestinal adverse events (pain and discomfort) at 3 – 12 months

	Allopurinol (mo	derate)	Febuxostat	80mg		Risk Ratio			Risk Ratio		
Study or Subgroup	Events	Total	Events	Total	Weight	M-H, Fixed, 95% C	I	M-	H, Fixed, 95%	CI	
Becker 2005B	1	253	5	256	45.3%	0.20 [0.02, 1.72]	_				
Schumacher 2008	6	268	6	267	54.7%	1.00 [0.33, 3.05]		_	•	_	
Total (95% CI)		521		523	100.0%	0.64 [0.25, 1.63]		•			
Total events	7		11								
Heterogeneity: Chi ² =	1.72, df = 1 (P = 0.	19); I² = 42	2%				0.01	0.1	1	 10	100
Test for overall effect:	Z = 0.94 (P = 0.35))						rs allopurinol (mode	erate) Favou	rs febuxostat 80mg	

One study (Becker 2005B) included signs and symptoms (epigastric and stomach discomfort) and the other (Schumacher 2008) included gastro and abdominal pain (excluding oral and throat).

Figure 44: mixed CKD population – allopurinol 300mg versus febuxostat 80mg – Gastrointestinal adverse events (disorders) at 3 – 12 months



One study (Huang 2014) reported 'gastrointestinal disorders' whereas the other (Becker 2005B) included gastrointestinal and hypomotility disorders (constipation, gastro-oesophageal reflux disease).

Figure 45: mixed CKD population – allopurinol 300mg versus febuxostat 80 mg – Total adverse events at 3 – 12 months

	Allopurinol (mod	derate)	Febuxostat	80mg		Risk Ratio			Ri	sk Ratio)		
Study or Subgroup	Events	Total	Events	Total	Weight	M-H, Fixed, 95% C	<u> </u>		М-Н, Г	ixed, 95	% CI		
Yu 2016	35	55	38	54	100.0%	0.90 [0.69, 1.18]			_				
Total (95% CI)		55		54	100.0%	0.90 [0.69, 1.18]			•				
Total events	35		38										
Heterogeneity: Not ap	•						0.1	0.2	0.5	1	2	 5	10
lest for overall effect:	st for overall effect: Z = 0.75 (P = 0.46)						F	avours allopu	rinol (moderate	e) Favo	ours febuxos	tat 80mg	

Figure 46: mixed CKD population – allopurinol 300mg versus febuxostat 80mg – Tophi at 3 – 12 months

	Allopurinol (mo	derate)	Febuxostat	80mg	Risk Ratio		Risl	Ratio	
Study or Subgroup	Events	Total	Events	Total Weight	M-H, Fixed, 95% CI		M-H, Fix	red, 95% CI	
Becker 2005B	35	254	33	257	1.07 [0.69, 1.67]	_		1	
						0.01	0.1	1 10) 100
						Favour	rs allopurinol (moderate)	Favours febuxosta	at 80mg

Figure 47: mixed CKD population – allopurinol 300mg versus febuxostat 80mg – Tophi (change from baseline) at 3 – 12 months

	Allopurin	ol (mode	rate)	Febux	ostat 80	0mg		Mean Difference			Mean D	ifference		
Study or Subgroup	Mean	SD	Total	Mean	SD	Total \	Weight	IV, Fixed, 95% CI			IV, Fixe	d, 95% CI		
Huang 2014	-0.15	1.17	172	-0.28	1.17	172		0.13 [-0.12, 0.38]				+	-	
									\vdash			+		
									-1	-0	.5	0	0.5	1
										Favours allopu	rinol (moderate)	Favours feb	uxostat 80mg	

Figure 48: mixed CKD population – allopurinol 300mg versus febuxostat 80mg – Serum urate level (change score) at 3 – 12 months




Figure 49: mixed CKD population – allopurinol 300mg versus febuxostat 80mg – Serum urate level (% change) at 3 – 12 months

	Allopurir	nol (mode	rate)	Febux	ostat 80)mg		Mean Difference		r	Mean Difference		
Study or Subgroup	Mean	SD	Total	Mean	SD	Total	Weight	IV, Fixed, 95% CI		1	V, Fixed, 95% C	I	
Becker 2005B	-32.99	15.33	253	-44.73	19.1	256		11.74 [8.73, 14.75]				H	
									<u> </u>				
									-50	-25	0	25	50
									Fav	ours allopurinol (mod	erate) Favours	febuxostat 80mg	

Figure 50: mixed CKD population – allopurinol 300mg versus febuxostat 80mg – Serum urate level (change score) at 3 – 12 months

	Allopurin	ol (mode	rate)	Febux	xostat 80mg Mean Difference				Me	an Difference	•	
Study or Subgroup	Mean	SD	Total	Mean	SD	Total Weight	IV, Fixed, 95% CI		IV	Fixed, 95% (CI	
Huang 2014	-3.25	2.11	172	-4.17	2.07	172	0.92 [0.48, 1.36]	+				
							_					
								-4	-2	0	2	4
								Favours all	opurinol (moder	ate) Favour	s febuxostat 8	0mg

Figure 51: mixed CKD population – allopurinol 300mg versus febuxostat 80mg – Serum urate level (number of people achieving sUA <6.0 mg/dL) at <3 months (8 weeks)




Figure 52: mixed CKD population – allopurinol 300mg versus febuxostat 80mg – Serum urate level (number of people achieving sUA <6.0 mg/dL) at 3 – 12 months

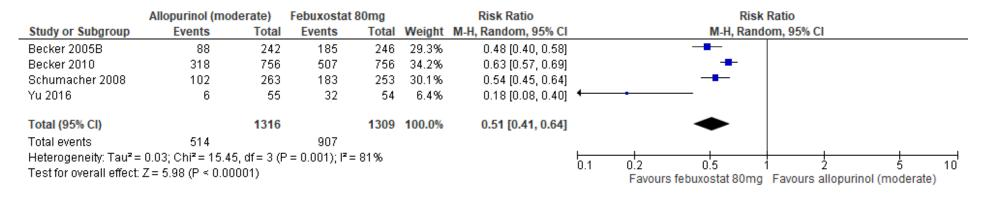


Figure 53: mixed CKD population – allopurinol 300mg versus febuxostat 120 mg – Frequency of flares at <3 months

	Allopurinol (mod	lerate)	Febuxostat	120mg		Risk Ratio	Risk Ratio	
Study or Subgroup	Events	Total	Events	Total	Weight	M-H, Fixed, 95% CI	I M-H, Fixed, 95% CI	
Becker 2005B	52	251	90	250	48.2%	0.58 [0.43, 0.77]		
Schumacher 2008	61	268	97	269	51.8%	0.63 [0.48, 0.83]	─ ─	
Total (95% CI)		519		519	100.0%	0.60 [0.50, 0.74]	•	
Total events	113		187					
Heterogeneity: Chi² = Test for overall effect:			1%				0.1 0.2 0.5 1 2 5 Favours allopurinol (moderate) Favours febuxostat 120mg	10

Figure 54: mixed CKD population – allopurinol 300mg versus febuxostat 120 mg – Cardiovascular adverse events at 3 – 12 months

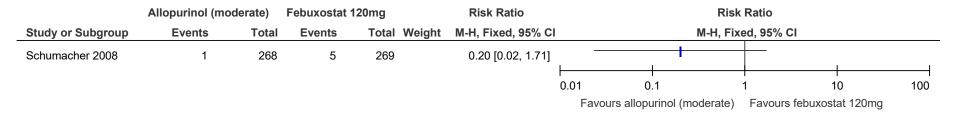


Figure 55: mixed CKD population – allopurinol 300mg versus febuxostat 120 mg – Gastrointestinal adverse events (diarrhoea) at 3-12 months

	Allopurinol (mo	derate)	Febuxostat '	120mg		Risk Ratio			R	isk Ratio			
Study or Subgroup	Events	Total	Events	Total	Weight	M-H, Fixed, 95% C	ı		M-H,	Fixed, 95	% CI		
Becker 2005B	8	253	7	251	27.0%	1.13 [0.42, 3.08]				_			
Schumacher 2008	17	268	19	269	73.0%	0.90 [0.48, 1.69]							
Total (95% CI)		521		520	100.0%	0.96 [0.56, 1.64]					-		
Total events	25		26										
Heterogeneity: Chi ² =	0.15, df = 1 (P = 0.7	70); I ² = 0°	%				0.1	0.2	0.5				10
Test for overall effect:	Z = 0.14 (P = 0.89))					0.1 F	0.2 avours allopเ	0.5 ırinol (moderate	e) Favo	z ours febuxost	5 tat 120mg	10

Figure 56: mixed CKD population – allopurinol 300mg versus febuxostat 120 mg – Gastrointestinal adverse events (nausea and vomiting) at 3-12 months

	Allopurinol (mo	derate)	Febuxostat '	120mg		Risk Ratio			F	Risk Ratio	•		
Study or Subgroup	Events	Total	Events	Total	Weight	M-H, Fixed, 95% C	I		M-H,	Fixed, 95	5% CI		
Becker 2005B	3	253	3	251	23.2%	0.99 [0.20, 4.87]				+			
Schumacher 2008	6	268	10	269	76.8%	0.60 [0.22, 1.63]					_		
Total (95% CI)		521		520	100.0%	0.69 [0.30, 1.60]		-			_		
Total events	9		13										
Heterogeneity: Chi ² =	0.27, df = 1 (P = 0.	60); I ² = 09	%				0.4		0.5	+		 	40
Test for overall effect:	Z = 0.86 (P = 0.39))					0.1 Fa	0.2 avours allopu	0.5 rinol (moderat	e) Favo	z ours febuxos	tat 120mg	10

Figure 57: mixed CKD population – allopurinol 300mg versus febuxostat 120 mg – Gastrointestinal adverse events (gastro and abdominal pain) at 3-12 months

	Allopurinol (mo	derate)	Febuxostat	120mg		Risk Ratio			R	isk Ratio			
Study or Subgroup	Events	Total	Events	Total	Weight	M-H, Fixed, 95% C	I		М-Н, І	ixed, 95	% CI		
Becker 2005B	1	253	1	251	12.6%	0.99 [0.06, 15.77]	—						→
Schumacher 2008	6	268	7	269	87.4%	0.86 [0.29, 2.53]		_					
Total (95% CI)		521		520	100.0%	0.88 [0.32, 2.39]							
Total events	7		8										
Heterogeneity: Chi ² = 0	0.01, df = 1 (P = 0.9	93); I² = 0°	%						0.5	 	 		
Test for overall effect:	Z = 0.26 (P = 0.80))					0.1 F	0.2 avours allopu	0.5 rinol (moderate	e) Favo	urs febuxos	tat 120mg	10

Figure 58: mixed CKD population – allopurinol 300mg versus febuxostat 120 mg – Tophi at 3 – 12 months

	Allopurinol (mo	derate)	Febuxostat	120mg	Risk Ratio			Risl	k Ratio)		
Study or Subgroup	Events	Total	Events	Total Weight	M-H, Fixed, 95% CI			M-H, Fix	ced, 95	5% CI		
Becker 2005B	33	257	35	254	0.93 [0.60, 1.45]				+	_		
						<u> </u>			+			
						0.1	0.2	0.5	1	2	5	10
							Favours allopu	rinol (moderate)	Favo	ours febuxost	at 120mg	

Figure 59: mixed CKD population – allopurinol 300mg versus febuxostat 120mg – Serum urate level (change score) at <3 months

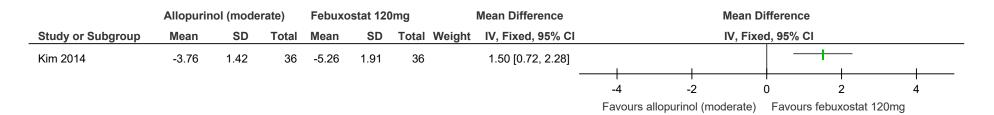


Figure 60: mixed CKD population – allopurinol 300mg versus febuxostat 120mg – Serum urate level (change score) at 3 – 12 months

	Allopurir	nol (mode	rate)	Febux	ostat 120)mg		Mean Difference			M	ean Dif	ference		
Study or Subgroup	Mean	SD	Total	Mean	SD	Total	Weight	IV, Fixed, 95% CI			I۱	, Fixed	l, 95% CI		
Becker 2005B	-32.99	15.33	253	-15.52	19.91	251		-17.47 [-20.57, -14.37]							
									-50	-2	 	0		 25	—— 50
										Favours allop	urinol (mode	rate)	Favours febuxos	tat 120mg	

Figure 61: mixed CKD population – allopurinol 300mg versus febuxostat 120 mg – Serum urate level (number of people achieving sUA <6mg/dL) at 3 – 12 months

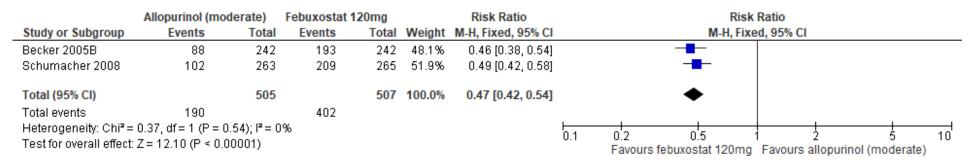


Figure 62: mixed CKD population – febuxostat 80 mg versus placebo – Frequency of flares at <3 months

	Febuxostat 8	80mg	Place	bo		Risk Ratio	Risk Ratio
Study or Subgroup	Events	Total	Events	Total	Weight	M-H, Fixed, 95% CI	M-H, Fixed, 95% CI
Becker 2005A	17	40	14	38	28.7%	1.15 [0.67, 2.00]	
Schumacher 2008	73	262	27	134	71.3%	1.38 [0.94, 2.04]	
Total (95% CI)		302		172	100.0%	1.32 [0.96, 1.81]	
Total events	90		41				
Heterogeneity: Chi²=	0.28, df = 1 (P	= 0.59);	$I^2 = 0\%$				01 02 05 1 2 5 10
Test for overall effect:	Z = 1.68 (P = 0)	0.09)					0.1 0.2 0.5 1 2 5 10 Favours febuxostat 80mg Favours placebo

Figure 63: mixed CKD population – febuxostat 80mg versus placebo – Frequency of flares at 3-12 months

	Febuxostat 80 mg			bo		Risk Ratio			Ris	k Rati	io		
Study or Subgroup	Events	Total	Events	Total	Weight	M-H, Fixed, 95% CI			M-H, F	xed, 9	5% CI		
Saag 2019	97	357	74	357		1.31 [1.01, 1.71]				\vdash			
							0.1	0.2	0.5	1	2	5	10
							Fav	ours Feb	uxostat 80m	g Fav	vours Place	ebo	

Figure 64: mixed CKD population – febuxostat 80mg versus placebo – Cardiovascular adverse events at 3 – 12 months

	Febuxostat 8	80mg	Place	bo		Risk Ratio	Risk Ratio	
Study or Subgroup	Events	Total	Events	Total	Weight	M-H, Fixed, 95% CI	M-H, Fixed, 95% CI	
Saag 2019	8	357	10	356	88.3%	0.80 [0.32, 2.00]		_
Schumacher 2008	5	267	1	134	11.7%	2.51 [0.30, 21.26]		
Total (95% CI)		624		490	100.0%	1.00 [0.44, 2.28]	-	
Total events	13		11					
Heterogeneity: Chi²=	0.94, df = 1 (P	= 0.33);	$I^2 = 0\%$				100 d d d d d d d d d d d d d d d d d d	400
Test for overall effect:	Z = 0.00 (P = 1)	1.00)					0.01 0.1 1 10 Favours febuxostat 80mg Favours placebo	100

Figure 65: mixed CKD population – febuxostat 80 mg versus placebo – Gastrointestinal adverse events (abdominal pain) at <3 months

	Febuxostat (80mg	Place	bo		Risk Ratio				Ratio			
Study or Subgroup	Events	Total	Events	Total	Weight	M-H, Fixed, 95% CI	M-H, Fixed, 95% CI						
Becker 2005A	1	40	2	38		0.47 [0.04, 5.03]	-		+			_	
							0.1	П 2	0.5	1 .	 		10
							Favours febuxostat 80mg Favours placebo)			

Figure 59: mixed CKD population – febuxostat 80 mg versus placebo – Gastrointestinal adverse events (diarrhoea) at <3 months

	Febuxostat	80mg	Place	bo		Risk Ratio	Risk Ratio			Ratio			
Study or Subgroup	Events	Total	Events	Total	Weight	M-H, Fixed, 95% CI	I M-H, Fixed, 95% CI						
Becker 2005A	4	40	3	38		1.27 [0.30, 5.29]							
							0.1	0.2	0.5	1	2		10
							Fa	vours fe	buxostat 80mg	Favou	rs placeb	00	

Figure 66: mixed CKD population – febuxostat 80mg versus placebo – Gastrointestinal adverse events (diarrhoea) at 3 - 12 months

	Febuxostat 8	30mg	Place	bo	Risk Ratio				Risk	Ratio			
Study or Subgroup	Events	Total	Events	Total	Weight	M-H, Fixed, 95% C	I		M-H, Fix	ed, 95%	CI		
Saag 2019	21	357	13	356	47.1%	1.61 [0.82, 3.17]			_				
Schumacher 2008	16	267	11	134	52.9%	0.73 [0.35, 1.53]							
Total (95% CI)		624		490	100.0%	1.14 [0.70, 1.87]			•				
Total events	37		24										
Heterogeneity: Chi ² = 2	2.40, df = 1 (P =	= 0.12);	I ² = 58%				0.1		0.5	 			
Test for overall effect:	Z = 0.54 (P = 0	.59)					0.1 Fav	0.2 ours febu	0.5 uxostat 80mg	Favours	2 s placel	5 00	10

Figure 67: mixed CKD population – febuxostat 80mg versus placebo – Gastrointestinal adverse events (nausea and vomiting) at 3 - 12 months (28 weeks)

	Febuxostat	buxostat 80mg Placebo			Risk Ratio			Risk	Ratio			
Study or Subgroup	Events	Total	Events	Total	M-H, Fixed, 95% CI	M-H, Fixed, 95% CI						
Schumacher 2008	12	267	5	134	1.20 [0.43, 3.35]							
						0.1	0.2	0.5	1 :	2	5	10
						Favours febuxostat 80mg Favours placebo						

Figure 68: mixed CKD population – febuxostat 80mg versus placebo – Gastrointestinal adverse events (nausea and vomiting) at 3 - 12 months (28 weeks)

	Febuxostat	Place	bo	Risk Ratio			R	isk Rati	o			
Study or Subgroup	Events	Total	Events	Total	M-H, Fixed, 95% CI			M-H,	Fixed, 9	5% CI		
Schumacher 2008	6	267	3	134	1.00 [0.25, 3.95]		_					
						-	+	+		+	-	
						0.1	0.2	0.5	1	2	5	10
						Favours febuxostat 80mg Favours placebo						

Figure 69: mixed CKD population – febuxostat 80mg versus placebo – Serum urate level (change score) at <3 months

	Febuxostat 80mg			PI	acebo)		Mean Difference		Me	ean Difference)	
Study or Subgroup	Mean	SD	Total	Mean	SD	Total	Weight	IV, Fixed, 95% CI		IV, Fixed, 95% CI			
Kim 2014	-4.61	1.38	35	0.07	1.36	37		-4.68 [-5.31, -4.05]	+				
									-10	-5	0	5	10
									Favours febuxostat 80mg Favours placebo				

Figure 70: mixed CKD population – febuxostat 80mg versus placebo – Serum urate level (number of patients achieving sUA <6 mg/dL) at 3 - 12 months

	Febuxostat	80mg	Place	bo	Risk Ratio			Risk Ratio	
Study or Subgroup	Events	Total	Events	Total	Weight	M-H, Fixed, 95% CI		M-H, Fixed, 95% CI	
Becker 2005A	28	37	0	35	13.4%	54.00 [3.42, 852.00]			-
Saag 2019	206	357	2	357	52.0%	103.00 [25.79, 411.41]		_	
Schumacher 2008	183	253	1	127	34.6%	91.86 [13.02, 648.07]			_
Total (95% CI)		647		519	100.0%	92.60 [32.28, 265.61]		-	•
Total events	417		3						
Heterogeneity: Chi ² =	0.17, df = 2 (P	= 0.92);	$I^2 = 0\%$				0.004	014 1 10	1000
Test for overall effect	: Z= 8.42 (P < I	0.00001))				0.001	0.1 1 10 Favours placebo Favours febuxo	

Figure 71: mixed CKD population – febuxostat 80mg versus placebo – Serum urate level (number of patients achieving sUA <5 mg/dL) at 3 - 12 months

	Febuxostat	80mg	Place	bo		Risk Ratio		Risk	Ratio	
Study or Subgroup	Events	Total	Events	Total	Weight	M-H, Fixed, 95% CI		M-H, Fixe	d, 95% CI	
Becker 2005A	18	37	0	35	33.9%	35.05 [2.19, 560.39]				-
Saag 2019	152	357	1	357	66.1%	152.00 [21.39, 1080.09]			-	—
Total (95% CI)		394		392	100.0%	112.32 [22.77, 554.17]				~
Total events	170		1							
Heterogeneity: Chi²=	0.77, df = 1 (P	' = 0.38);	$I^2 = 0\%$				0.004		10	4000
Test for overall effect:	Z= 5.80 (P <	0.00001))				0.001	U.1 Favours placebo	10 Favours febu	1000 xostat 80mg

Figure 72: mixed CKD population – febuxostat 80mg versus placebo – Serum urate level (number of patients achieving sUA <4 mg/dL) at 3 - 12 months

	Febuxostat 80mg		Placel	bo		Peto Odds Ratio		Pe	to Odds Rat	io	
Study or Subgroup	Events Total Events Total			Total	Weight	Peto, Fixed, 95% CI		Pet	o, Fixed, 95%	6 CI	
Becker 2005A	7	37	0	35		8.38 [1.78, 39.43]					
							0.01	0.1	1	10	100
								Favours pla	cebo Favou	rs febuxostat	80mg

Figure 73: mixed CKD population – febuxostat 120mg versus placebo – Frequency of flares at <3months

	Febuxostat 12	20mg	Place	bo		Risk Ratio	Risk Ratio	
Study or Subgroup	Events	Total	Events	Total	Weight	M-H, Fixed, 95% CI	M-H, Fixed, 959	% CI
Becker 2005A	21	38	14	38	28.0%	1.50 [0.91, 2.49]	+-	
Schumacher 2008	97	269	27	134	72.0%	1.79 [1.23, 2.60]	-	
Total (95% CI)		307		172	100.0%	1.71 [1.26, 2.32]	•	
Total events	118		41					
Heterogeneity: Chi²=	0.31, $df = 1$ (P =	0.57);1	² =0%				0.001 0.1 1	10 1000
Test for overall effect:	Z = 3.44 (P = 0.	0006)					Favours febuxostat 120mg Favo	

Figure 74: mixed CKD population – febuxostat 120mg versus placebo – Cardiovascular adverse events at 3 – 12 months

	Febuxostat 1	20mg	Place	bo		Risk Ratio	Risk	Ratio	
Study or Subgroup	Events	Total	Events	Total	Weight	M-H, Fixed, 95% CI	M-H, Fixe	d, 95% CI	
Becker 2005A	18	37	0	35	27.8%	35.05 [2.19, 560.39]		-	
Schumacher 2008	5	269	1	134	72.2%	2.49 [0.29, 21.11]		_	
Total (95% CI)		306		169	100.0%	11.54 [2.52, 52.84]			
Total events	23		1						
Heterogeneity: Chi ² =			²= 61%				0.001 0.1 1	10	1000
Test for overall effect: Z = 3.15 (P = 0.002)						Favours febuxostat 120mg	Favours placebo		

Figure 75: mixed CKD population – febuxostat 120mg versus placebo – Gastrointestinal adverse events (abdominal pain)at <3 months

	Febuxostat 120mg		Place	bo	Risk Ratio			Risk Ratio				
Study or Subgroup	Events	Total	Events	Total	Weight	M-H, Fixed, 95% CI			M-H, Fixe	ed, 95% CI		
Becker 2005A	1	38	2	38		0.50 [0.05, 5.28]	+ +					
							0.1	0.2	0.5	1 2	5	10
							Fav	ours febu	xostat 120mg	Favours place	bo	

Figure 67: mixed CKD population – febuxostat 120mg versus placebo – Gastrointestinal adverse events (diarrhoea)at <3 months

	Febuxostat 120mg		g Placebo		Risk Ratio			Risk Ratio					
Study or Subgroup	Events	Total	Events	Total	Weight	M-H, Fixed, 95% CI			M-H, Fix	ced, 959	6 CI		
Becker 2005A	3	38	3	38		1.00 [0.22, 4.65]		. —					
							0.1	0.2	0.5	1	2	5	10
							Fav	ours febu	ixostat 120m	g Favo	urs plac	ebo	

Figure 76: mixed CKD population – febuxostat 120mg versus placebo – Gastrointestinal adverse events at 3 – 12 months

	Febuxostat 120mg		ostat 120mg Placebo		Risk Ratio	Risk Ratio				Risk Ratio				
Study or Subgroup	Events	Total	Events	Total	M-H, Fixed, 95% CI			M-H, I	Fixed, 9	5% CI				
Schumacher 2008	36	269	19	134	0.94 [0.56, 1.58]				+	_				
						0.1	0.2	0.5	1	2		—— 10		
								vostat 120n	ng Fav	∠ ∕ours place	ebo	10		

Figure 77: mixed CKD population – febuxostat 120mg versus placebo – Serum urate level, change from baseline at <3 months

	Febuxostat 120mg			PI	acebo)	Mean Difference	Mean Difference				
Study or Subgroup	Mean SD Total		Mean	SD	Total	IV, Fixed, 95% CI		ľ	V, Fixed, 95% (CI		
Kim 2014	-5.26	1.91	36	0.07	1.36	37	-5.33 [-6.09, -4.57]		+			,
								-10		0		10
								-	ırs febuxostat 1	20mg Favour	rs placebo	. •

Figure 78: mixed CKD population – febuxostat 120mg versus placebo – Serum urate level (number of people achieving sUA <6 mg/dL) at 3 – 12 months

	Febuxostat 120mg Placeb			bo		Risk Ratio		Risk Ratio	
Study or Subgroup	Events	Total	Events	Total	Weight	M-H, Fixed, 95% CI		M-H, Fixed, 95% Cl	
Becker 2005A	32	34	0	35	26.7%	66.86 [4.26, 1050.04]		_	-
Schumacher 2008	209	265	1	127	73.3%	100.16 [14.20, 706.28]			
Total (95% CI)		299		162	100.0%	91.26 [17.95, 464.13]			
Total events	241		1						
Heterogeneity: Chi²=	: 0.06, df = 1 (P :	= 0.81); I	²= 0%				0.001	0.1 1 10	1000
Test for overall effect: Z = 5.44 (P < 0.00001)						0.001	Favours placebo Favours fo		

Figure 79: mixed CKD population – febuxostat 120mg versus placebo – Serum urate level (number of people achieving sUA <5 mg/dL) at 3 – 12 months

	Febuxostat 120mg		Placel	oo	Peto Odds Ratio		Peto O	dds Rat	tio	
Study or Subgroup			Events	Total	Peto, Fixed, 95% CI		Peto, Fix	ked, 95%	% CI	
Becker 2005A	30	34	0	35	34.41 [13.37, 88.55]	_				+
						0.01	0.1	1	10	100
						Favours placebo Favours febuxostat 120r			120mg	

Figure 80: mixed CKD population – febuxostat 120mg versus placebo – Serum urate level (number of people achieving sUA <4 mg/dL) at 3 – 12 months

	Febuxostat 120mg		Placebo		Peto Odds Ratio Peto Od			Odds Ratio		
Study or Subgroup	Events Total		Events	Total	Peto, Fixed, 95% CI		Peto, Fix	ed, 95% CI		
Becker 2005A	19	34	0	35	15.80 [5.54, 45.10]	L	1		 	
						0.01	0.1	1 1	0 1	100
							Favours placebo	Favours febux	costat 120mc	a

E.21 Second-line treatment

2 Figure 81: No CKD population – allopurinol 300mg versus placebo – Joint tenderness (arthralgia) at 3 -12 months

	Allopurinol (mo	derate)	Placel	bo	Peto Odds Ratio		Peto	Odds Ra	atio	
Study or Subgroup	Events	Total	Events	Total	Peto, Fixed, 95% CI		Peto,	ixed, 95	5% CI	
Poiley 2016	0	54	1	28	0.05 [0.00, 3.34]	1			_	
							+		 	
						0.001	0.1	1	10	1000
					Favou	irs allopurinol a	Illopurinol (moderate) Favo	ours placebo	

4 Figure 82: No CKD population – allopurinol 300mg versus placebo – Cardiovascular adverse events at 3 – 12 months

	Allopurinol (moderate)		Place	bo	Risk Ratio					
Study or Subgroup	Events Total		Events	Total	M-H, Fixed, 95% C	I	N	/I-H, Fixed, 95%	CI	
Poiley 2016	1	54	2	28	0.26 [0.02, 2.74]	_	 			
						0.01	0.1	1 1	10	100
						Favours a	llopurinol (mod	derate) Favou	rs placebo	

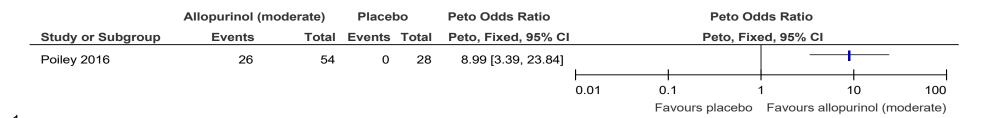
6 Figure 83: No CKD population – allopurinol 300mg versus placebo – Serum urate level (change score) at 3 – 12 months

	Allopurinol (moderate)			PI	acebo)	Mean Difference	Mean Difference				
Study or Subgroup	Mean SD Total		Mean	SD	Total	IV, Fixed, 95% CI		IV	, Fixed, 95% (CI		
Poiley 2016	-28.8	20.3	54	-0.9	14.8	28	-27.90 [-35.60, -20.20]				ı	
								-50	-25	0	25	50
								Favour	s allopurinol (mode	rate) Favour	s placebo	

- 8 Figure 84: No CKD population allopurinol 300mg versus placebo Serum urate level (number of patients sUA <6mg/dL) at 3 12
- 9 months

3

5



3 Figure 85: Mixed CKD population – allopurinol (mixed dose 279 mg on average) versus febuxostat (mixed dose 81 mg on average) -

4 Cardiovascular disorders (number of patients with at least 1 event) at >12 months

	Allopurinol		l Febuxostat		Risk Ratio	Ris			isk Rati	sk Ratio			
Study or Subgroup	Events	Total	Events	Total	M-H, Fixed, 95% CI			М-Н, Г	Fixed, 9	5% CI			
Mackenzie 2020	601	3050	570	3001	1.04 [0.94, 1.15]	#-			1				
						0.1	0.2	0.5	1	2	5	10	
					Favours Allopurinol Favours Febuxostat								

7

This was reported separately in the study as cardiac disorders and vascular disorders, numbers were patients with at least one event (overall and within each system organ class).

8

9 Figure 86: Mixed CKD population – allopurinol (mixed dose 279 mg on average) versus febuxostat (mixed dose 81 mg on average) - 10 Renal and urinary disorders (number of patients with at least 1 event) at >12 months

	Allopurinol		Febuxo	stat	Risk Ratio			Ri	isk Rati	0		
Study or Subgroup	Events	Total	Events	Total	M-H, Fixed, 95% CI			М-Н, Г	ixed, 9	5% CI		
Mackenzie 2020	135	3050	129	3001	1.03 [0.81, 1.30]				+			
						0.1	0.2	0.5	1	2	5	10
						Favours Allopurinal Favours Febuxostat				ouxostat		

6

- 1 Figure 87: Mixed CKD population allopurinol (mixed dose 279 mg on average) versus febuxostat (mixed dose 81 mg on average) -
- 2 Gastrointestinal disorders (number of patients with at least 1 event) at >12 months

	Allopurinol		Febuxo	stat	Risk Ratio			Ri	sk Rati	0		
Study or Subgroup	Events Total Events Total				M-H, Fixed, 95% CI			М-Н, Б	ixed, 9	5% CI		
Mackenzie 2020	285	3050	256	3001	1.10 [0.93, 1.29]				+			
						-						
						0.1	0.2	0.5	1	2	5	10
						Favours Allopurinol Favours Febuxost					ouxostat	

- 4 Figure 88: Mixed CKD population allopurinol (mixed dose 279 mg on average) versus febuxostat (mixed dose 81 mg on average) -
- 5 Number of people achieving sUA <6 mg/dL at 1 year

	Allopui	rinol	Febuxo	stat	Risk Ratio			Risk	Ratio		
Study or Subgroup	Events	Total	Events	Total	M-H, Fixed, 95% CI			M-H, Fix	ed, 95% CI		
Mackenzie 2020	2362	2751	2237	2306	0.89 [0.87, 0.90]						
						0.85	5 0	.9	1	1.1	1.2
						Favours Febuxostat Favours Allopurinol					l

- 7 Figure 89: Mixed CKD population allopurinol (mixed dose 279 mg on average) versus febuxostat (mixed dose 81 mg on average) -
- 8 Number of people achieving sUA <6 mg/dL at 2 years

	•		Febuxo	stat	Risk Ratio				Risk	Rati	io	
Study or Subgroup	Events	Total	Events	Total	M-H, Fixed, 95% CI					ed, 9	95% CI	
Mackenzie 2020	2192	2547	2060	2121	0.89 [0.87, 0.90]	+						
						 	35	0.9		1	1.1	1.2
						Favours Febuxostat Favours Allopurinol						

- 10 Figure 90: Mixed CKD population allopurinol (mixed dose 279 mg on average) versus febuxostat (mixed dose 81 mg on average) -
- 11 Number of people achieving sUA <6 mg/dL at 3 years

	Allopur	inol	Febuxo	stat	Risk Ratio			Risk Ratio		
Study or Subgroup	Events	Total	Events	Total	M-H, Fixed, 95% CI		N	1-H, Fixed, 95	% CI	
Mackenzie 2020	1622	1851	1464	1505	0.90 [0.88, 0.92]	•				
						0.85		1	1.1	1.2
						Favours Febuxostat Favours Allopurinol				

- 2 Figure 91: Mixed CKD population allopurinol (mixed dose 279 mg on average) versus febuxostat (mixed dose 81 mg on average) -
- 3 Number of people achieving sUA <6 mg/dL at 4 years

	Allopurinol		Febuxo	stat	Risk Ratio			Risk	Ratio		
Study or Subgroup	Events	Total	Events	Total	M-H, Fixed, 95% CI			M-H, Fixe	ed, 95% CI		
Mackenzie 2020	1065	1223	1004	1034	0.90 [0.88, 0.92]					1	
						0.85	0.9)	1 1 1	.1	1.2
						Favours Febuxostat Favours Allopurinol					

- 5 Figure 92: Mixed CKD population allopurinol (mixed dose 279 mg on average) versus febuxostat (mixed dose 81 mg on average) -
- 6 Number of people achieving sUA <6 mg/dL at 5 years

	Allopurinol Febuxostat Risk Ratio							Risk	Ratio			
Study or Subgroup	Events	Total	Events	Total	M-H, Fixed, 95% CI				M-H, Fix	ed, 95% CI		
Mackenzie 2020	692	799	676	695	0.89 [0.86, 0.92]						ı	
						0.85	5 ().9		1 1	1.1	1.2
						Favours Febuxostat Favours Allopurinol						

- 8 Figure 93: Mixed CKD population allopurinol (mixed dose 279 mg on average) versus febuxostat (mixed dose 81 mg on average) -
- 9 Number of people achieving sUA <6 mg/dL at 6 years

	Allopur	inol	Febuxo	stat	Risk Ratio			Risk Ratio			
Study or Subgroup	Events	Total	Events	Total	M-H, Fixed, 95% CI		M	-H, Fixed, 95	% CI		
Mackenzie 2020	360	406	335	347	0.92 [0.88, 0.96]	•					
						0.85	0.9	1 1	1.1	1.2	
						Favours Febuxostat Favours Allopurinol					

- 2 Figure 94: Mixed CKD population allopurinol (mixed dose 279 mg on average) versus febuxostat (mixed dose 81 mg on average) -
- 3 Number of people achieving sUA <6 mg/dL at 7 years

	Allopur	rinol	Febuxo	stat	Risk Ratio			Risk	Ratio		
Study or Subgroup	Events	Total	Events	Total	M-H, Fixed, 95% CI			M-H, Fixe	ed, 95% CI		
Mackenzie 2020	76	85	81	83	0.92 [0.85, 0.99]					l	
						0.85	0.9	,	1	.1	1.2
						Favours Febuxostat Favours Allopurinol					

- 5 Figure 95: Mixed CKD population allopurinol (mixed dose 279 mg on average) versus febuxostat (mixed dose 81 mg on average) -
- 6 Number of people achieving sUA <5mg/dL at 1 year

	Allopurinol		Febuxo	stat	Risk Ratio			Ris	k Rat	io		
Study or Subgroup	Events	,,						M-H, Fi	xed, 9	5% CI		
Mackenzie 2020	1270	2751	2057	2306	0.52 [0.50, 0.54]			t				
						\vdash			_			
						0.1	0.2	0.5	1	2	5	10
			Favours Febuxostat Favours Allopuring						purinol			

- 8 Figure 96: Mixed CKD population allopurinol (mixed dose 279 mg on average) versus febuxostat (mixed dose 81 mg on average) -
- 9 Number of people achieving sUA <5mg/dL at 2 years

	Allopui	inol	Febuxo	stat	Risk Ratio			Ris	k Rat	io		
Study or Subgroup	Events	Total	Events	Total	M-H, Fixed, 95% CI			M-H, Fi	xed, 9	95% CI		
Mackenzie 2020	1246	2547	1936	2121	0.54 [0.51, 0.56]	6] †						
						-			-	-		
						0.1	0.2	0.5	1	2	5	10
						Favours Febuxostat Favours Allopurinol						

- 2 Figure 97: Mixed CKD population allopurinol (mixed dose 279 mg on average) versus febuxostat (mixed dose 81 mg on average) -
- 3 Number of people achieving sUA <5mg/dL at 3 years

	Allopurinol		Febuxo	stat	Risk Ratio			Ri	sk Rati	0		
Study or Subgroup	Events	Total	Events	Total	M-H, Fixed, 95% C	<u> </u>		M-H, F	ixed, 9	5% CI		
Mackenzie 2020	948	1851	1378	1505	0.56 [0.53, 0.59])						
						\vdash	+	+	-+	- 	- 	$\overline{}$
						0.1	0.2	0.5	1	2	5	10
						Favours Febuxostat Favours Allopurinol						

- 5 Figure 98: Mixed CKD population allopurinol (mixed dose 279 mg on average) versus febuxostat (mixed dose 81 mg on average) -
- 6 Number of people achieving sUA <5mg/dL at 4 years

	Allopur	rinol	Febuxo	stat	Risk Ratio			Ri	sk Rati	0		
Study or Subgroup	Events	Total	Events	Total	M-H, Fixed, 95% CI	M-H, Fix		ixed, 9	5% CI			
Mackenzie 2020	647	1223	937	1034	0.58 [0.55, 0.62]	2] +		+				
									-+	- 		
						0.1	0.2	0.5	1	2	5	10
						Favours Febuxostat Favours Allopurinol						

- 8 Figure 99: Mixed CKD population allopurinol (mixed dose 279 mg on average) versus febuxostat (mixed dose 81 mg on average) -
- 9 Number of people achieving sUA <5mg/dL at 5 years

	Allopui	inol	Febuxo	stat	Risk Ratio			Risk	Ratio			
Study or Subgroup	Events Total Events Total M-H, Fixed, 95% CI M-H, Fix					ed, 95	5% CI					
Mackenzie 2020	429	799	635	695	0.59 [0.55, 0.63]							
						—			+	+		——
						0.1	0.2	0.5	1	2	5	10
						Favours Febuxostat Favours Allop				opurinol		

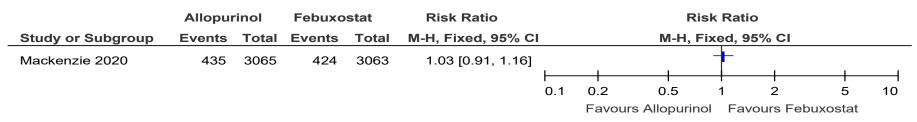
- 2 Figure 100: Mixed CKD population allopurinol (mixed dose 279 mg on average) versus febuxostat (mixed dose 81 mg on average) -
- 3 Number of people achieving sUA <5mg/dL at 6 years

	Allopui	rinol	Febuxo	stat	Risk Ratio			Risk	Ratio			
Study or Subgroup	Events	Total	Events	Total	M-H, Fixed, 95% CI			M-H, Fixe	ed, 95%	CI		
Mackenzie 2020	229	406	317	347	0.62 [0.56, 0.68]	68] +						
						\vdash	-+	- 	ļ	+	- 	
						0.1	0.2	0.5	1	2	5	10
						Favours Febuxostat Favours Allop				lopurinol		

- 5 Figure 101: Mixed CKD population allopurinol (mixed dose 279 mg on average) versus febuxostat (mixed dose 81 mg on average) -
- 6 Number of people achieving sUA <5mg/dL at 7 years

	Allopui	rinol	Febuxo	stat	Risk Ratio			Risk	Rati	io		
Study or Subgroup	Events	Total	Events	Total	M-H, Fixed, 95% CI	M-H, Fi		ed, 9	5% CI			
Mackenzie 2020	55	85	75	83	0.72 [0.60, 0.85]	5] +						
						0.1	0.2	0.5	1	2	5	10
						Favours Febuxostat Favours A			vours Allo	purinol		

- 8 Figure 102: Mixed CKD population allopurinol (mixed dose 279 mg on average) versus febuxostat (mixed dose 81 mg on average) -
- 9 Hospitalisation at >12 months



This is a sum of all hospitalisations reported in the study: hospitalisation for non-fatal myocardial infarction or biomarker-positive acute coronary syndrome; hospitalisation for heart failure; hospitalisation for unstable, new or worsening angina; hospitalisation for coronary revascularisation; hospitalisation for cerebrovascular revascularisation; hospitalisation for transient ischaemic attack; hospitalisation for non-fatal cardiac arrest; hospitalisation for venous and peripheral arterial vascular thrombotic event; hospitalisation for arrhythmia with no evidence of ischaemia.

7 Appendix F - GRADE tables

9 First-line treatment

6

10 Table 26: Clinical evidence summary: non-CKD population – allopurinol 300mg vs placebo

			Certainty a	ssessment			№ of p	atients	Effec	t	Containt	
№ of studies	Study design	Risk of bias	Inconsistency	Indirectness	Imprecision	Other considerations	Allopurinol 300mg	Placebo	Relative (95% CI)	Absolute (95% CI)	Certainty	Importance
Flares (new o	or recurrent flares)										
1	randomised trials	not serious	not serious	not serious	very serious ^a	none	2/26 (7.7%)	3/25 (12.0%)	RR 0.64 (0.12 to 3.52)	43 fewer per 1,000 (from 106 fewer to 302 more)	ФФС Low	CRITICAL

Adverse events (Colchicine reductions due to gastrointestinal symptoms)

			Certainty a	ssessment			Nº of p	atients	Effec	t	Contribute	l
№ of studies	Study design	Risk of bias	Inconsistency	Indirectness	Imprecision	Other considerations	Allopurinol 300mg	Placebo	Relative (95% CI)	Absolute (95% CI)	Certainty	Importance
1	randomised trials	not serious	not serious	not serious	very serious ^a	none	8/26 (30.8%)	12/25 (48.0%)	RR 0.64 (0.32 to 1.30)	173 fewer per 1,000 (from 326 fewer to 144 more)	ФФСС	CRITICAL

a. Downgraded by 1 increment if the confidence interval crossed one MID or by 2 increments if the confidence interval crossed both MIDs. Established MIDs for SF-36 physical/mental- 3.75; GAQ - 6.5; GIS: gout concern overall – 7.2, GIS: unmet gout treatment need – 6.9, GIS: gout well-being during attack – 5.2 and GIS: gout concern during attack – 7.6; SF-6D – 0.041; MOS 20 – 20% change in scores; AIMS – 20% change in scores, HAQ-DI – 0.22; GRADE default MIDs used for all other outcomes. For dichotomous outcomes MIDs were taken to be RRs of 0.8 and 1.25.

6 Table 27: Clinical evidence summary: non-CKD population – allopurinol (300mg) vs febuxostat (80 mg)

I able 2	27. Cillino	ai evideii	ce Sullillia	ily. Holl-C	ND popul	ation – aliopun	iioi (Sooilig) vs lebuxu	Stat (ou mi	<u> </u>		
			Certainty a	ssessment			Nº of p	atients	Effec	t	Certainty	luurantanaa
№ of studies	Study design	Risk of bias	Inconsistency	Indirectness	Imprecision	Other considerations	Allopurinol 300mg	Febuxostat 80 mg	Relative (95% CI)	Absolute (95% CI)	Gertainty	Importance
Frequency of	f flares at 3-12 mo	onths										
2	randomised trials	serious ^a	serious ^b	not serious	very serious °	none	111/277 (40.1%)	105/280 (37.5%)	RR 1.56 (0.49 to 4.96)	210 more per 1,000 (from 191 fewer to 1,000 more)	⊕⊖⊖ VERY LOW	CRITICAL
Renal advers	se events at 3-12 r	months										
1	randomised trials	serious ^a	not serious	not serious	not serious	none	8/365 (2.2%)	23/368 (6.3%)	RR 0.35 (0.16 to 0.77)	41 fewer per 1,000 (from 53 fewer to 14 fewer)	⊕⊕⊕⊖ MODERATE	CRITICAL

Gastrointestinal adverse events at 3-12 months

			Certainty a	ssessment			№ of p	atients	Effec	:t		
№ of studies	Study design	Risk of bias	Inconsistency	Indirectness	Imprecision	Other considerations	Allopurinol 300mg	Febuxostat 80 mg	Relative (95% CI)	Absolute (95% CI)	Certainty	Importance
1	randomised trials	serious ^a	not serious	not serious	very serious °	none	4/80 (5.0%)	1/80 (1.3%)	RR 4.00 (0.46 to 35.01)	38 more per 1,000 (from 7 fewer to 425 more)	⊕⊖⊖⊖ VERY LOW	CRITICAL
erum urate	level, final value (high is poor) at <3 ı	nonths							! !	<u> </u>	
1	randomised trials	serious ^a	not serious	not serious	serious °	none	80	80	-	MD 47.32 higher (19.02 higher to 75.62 higher)	⊕⊕⊖⊖ _{Low}	CRITICAL
hanged Sei	rum urate level, fir	nal value (high is po	or) at 3-12 months							1		
1	randomised trials	serious a	not serious	not serious	serious °	none	80	80	-	MD 27.97 higher (4.43 higher to 51.51 higher)	ФФСС	CRITICAL
erum urate	level number of p	atients reaching 6m	ıg/dL(<360micromol)/L at <3 months			<u> </u>					
1	randomised trials	serious a	not serious	not serious	serious °	none	45/80 (56.3%)	60/80 (75.0%)	RR 0.75 (0.60 to 0.94)	188 fewer per 1,000 (from 300 fewer to 45 fewer)	ФФСС	CRITICAL
erum urate	level number of p	atients reaching 6m	g/dL(<360micromol)/L at 3-12 months						<u> </u>		
1	randomised trials	serious ^a	not serious	not serious	not serious	none	70/80 (87.5%)	80/80 (100.0%)	RR 0.88 (0.80 to 0.95)	120 fewer per 1,000 (from 200 fewer to 50 fewer)	⊕⊕⊕○ MODERATE	CRITICAL

² a. Downgraded by 1 increment if the majority of the evidence was at high risk of bias, and downgraded by 2 increments if the majority of the evidence was at very high risk of bias

³ b. Downgraded by 1 or 2 increments because: The point estimate varies widely across studies, subgroup analysis could not be performed

1 c. Downgraded by 1 increment if the confidence interval crossed one MID or by 2 increments if the confidence interval crossed both MIDs. GRADE default MIDs used for all outcomes. For dichotomous outcomes MIDs were taken to be RRs of 0.8 and 1.25. For continuous outcomes 0.5 x baseline SD was calculated, serum urate level: 39 μmol/L.

3

4 Table 28: Clinical evidence summary: non-CKD population – febuxostat 80 mg vs placebo

			Certainty a	ssessment			Nº of pa	atients	Effec	t		
№ of studies	Study design	Risk of bias	Inconsistency	Indirectness	Imprecision	Other considerations	First line - no CKD - Febuxostat (80mg)	placebo	Relative (95% CI)	Absolute (95% CI)	Certainty	Importance
Serum urate	levels (number of	patients achieving	sUA 6mg/dL; 2 mon	ths)								
1	randomised trials	not serious	not serious	not serious	not serious	none	22/78 (28.2%)	0/78 (0.0%)	Peto OR 10.11 (4.11 to 24.84)	280 more per 1,000 (from 180 more to 380 more)	⊕⊕⊕⊕ HIGHª	CRITICAL
Serum urate	levels (number of	patients achieving	sUA 6mg/dL; 3-12 n	nonths)			-			•		
1	randomised trials	not serious	not serious	not serious	not serious	none	25/78 (32.1%)	0/78 (0.0%)	Peto OR 10.66 (4.54 to 25.01)	320 more per 1,000 (from 220 more to 430 more)	⊕⊕⊕⊕ HIGH®	CRITICAL
Serum urate	levels (number of	patients achieving	sUA 5mg/dL; 2 mon	ths)								
1	randomised trials	not serious	not serious	not serious	not serious	none	9/78 (11.5%)	0/78 (0.0%)	Peto OR 8.24 (2.15 to 31.52)	120 more per 1,000 (from 40 more to 190 more)	⊕⊕⊕⊕ нідн _°	CRITICAL
Serum urate	levels (number of	f patients achieving	sUA 5mg/dL; 3-12 n	nonths)			<u> </u>		<u> </u>	I		
1	randomised trials	not serious	not serious	not serious	not serious	none	12/78 (15.4%)	0/78 (0.0%)	Peto OR 8.61 (2.66 to 27.85)	150 more per 1,000 (from 70 more to 240 more)	⊕⊕⊕⊕ HIGH ^a	CRITICAL

⁵ a. GRADE default MIDs used for all outcomes. For dichotomous outcomes MIDs were taken to be RRs of 0.8 and 1.25.

5

6

8

1 Table 29: Clinical evidence summary: mixed CKD population – allopurinol (mild severity dose 100 - 200mg) vs placebo

			Certainty a	ssessment			№ of p	atients	Effec	t		
№ of studies	Study design	Risk of bias	Inconsistency	Indirectness	Imprecision	Other considerations	First line - Mixed CKD - Allopurinol (mild 100-200mg)	placebo	Relative (95% CI)	Absolute (95% CI)	Certainty	Importance
Joint inflamr	nation (evidence	of new joint inflamm	nation, <3 months)									
1	randomised trials	not serious	not serious	not serious	very serious ^a	none	1/17 (5.9%)	0/17 (0.0%)	OR 7.39 (0.15 to 372.38)	60 more per 1,000 (from 90 fewer to 210 more)	ФФС	CRITICAL
Joint tenderr	ness (pain in a ne	w joint, <3 months)										
1	randomised trials	not serious	not serious	not serious	very serious ^a	none	2/17 (11.8%)	1/17 (5.9%)	RR 2.00 (0.20 to 20.04)	59 more per 1,000 (from 47 fewer to 1,000 more)	ФФСС	CRITICAL
Adverse eve	nts (withdrawal d	ue to AE, <3 months	s)									
1	randomised trials	not serious	not serious	not serious	very serious ^a	none	1/17 (5.9%)	2/17 (11.8%)	RR 0.50 (0.05 to 5.01)	59 fewer per 1,000 (from 112 fewer to 472 more)	ФФСС	CRITICAL

³ a. Downgraded by 1 increment if the confidence interval crossed one MID or by 2 increments if the confidence interval crossed both MIDs. GRADE default MIDs used for all outcomes. For dichotomous outcomes MIDs were taken to be RRs of 0.8 and 1.25.

3 Unclear/mixed treatment line

4 Table 30: Clinical evidence summary: stage 3 CKD population - febuxostat 80 mg vs placebo

			Certainty a	ssessment			Nº of pa	atients	Effe	ct		
№ of studies	Study design	Risk of bias	Inconsistency	Indirectness	Imprecision	Other considerations	First line - Stage 3 CKD - Febuxostat (80mg)	placebo	Relative (95% CI)	Absolute (95% CI)	Certainty	Importance
equency o	f flares (number o	f participants with 1	or more flares; 3 m	onths)								
1	randomised trials	not serious	not serious	not serious	not serious	none	14/37 (37.8%)	4/38 (10.5%)	RR 3.59 (1.30 to 9.92)	273 more per 1,000 (from 32 more to 939 more)	⊕⊕⊕ ніgн	CRITICAL
dverse eve	nts (Cardiovascul	ar [hypertension]; >	3 months)	<u> </u>						I I		
1	randomised trials	not serious	not serious	not serious	very serious ^a	none	1/38 (2.6%)	1/38 (2.6%)	RR 1.00 (0.06 to 15.41)	0 fewer per 1,000 (from 25 fewer to 379 more)	⊕⊕⊖⊖ _{Low}	CRITICAL
dverse eve	nts (renal/urinary	[renal failure, nephi	olithiasis (kidney st	ones)]; >3 months)			!		ļ.	<u> </u>		
1	randomised trials	not serious	not serious	not serious	very serious a	none	0/38 (0.0%)	2/38 (5.3%)	OR 0.13 (0.01 to 2.15)	45 fewer per 1,000 (from 52 fewer to 54 more)	⊕⊕⊖⊖ _{Low}	CRITICAL
Adverse eve	nts (gastrointestin	nal; >3 months)		<u> </u>					1	<u> </u>		
1	randomised trials	not serious	not serious	not serious	not serious	none	0/38 (0.0%)	0/38 (0.0%)	not estimable	0 fewer per 1,000 (from 50 fewer to 50 more)	нісн	CRITICAL

			Certainty a	ssessment			№ of p	atients	Effec	t		
№ of studies	Study design	Risk of bias	Inconsistency	Indirectness	Imprecision	Other considerations	First line - Stage 3 CKD - Febuxostat (80mg)	placebo	Relative (95% CI)	Absolute (95% CI)	Certainty	Importance
Serum urate	urate levels (number of patients achieving sUA 6mg/dL; 3 months)											
1	randomised trials	not serious	not serious	not serious	not serious	none	22/37 (59.5%)	0/38 (0.0%)	OR 16.95 (6.31 to 45.50)	590 more per 1,000 (from 430 more to 750 more)	ФФФ нібн	CRITICAL

a. Downgraded by 1 increment if the confidence interval crossed one MID or by 2 increments if the confidence interval crossed both MIDs. GRADE default MIDs used for all outcomes. For dichotomous outcomes MIDs were taken to be RRs of 0.8 and 1.25.

2 Table 31: Clinical evidence summary: non-CKD population – allopurinol 300mg vs febuxostat 80 mg

			Certainty a	ssessment	•		№ of p	atients	Effec	t	Contribute	
№ of studies	Study design	Risk of bias	Inconsistency	Indirectness	Imprecision	Other considerations	Allopurinol 300mg	febuxostat 80mg	Relative (95% CI)	Absolute (95% CI)	Certainty	Importance
Cardiovascu	ılar adverse event	s at 3-12 months										
1	randomised trials	serious a	not serious	not serious	very serious b	none	1/168 (0.6%)	0/168 (0.0%)	OR 7.39 (0.15 to 372.38)	10 more per 1,000 (from 10 fewer to 20 more)	⊕⊖⊖ VERY LOW	CRITICAL
Renal advers	se events at 3-12 i	nonths								-		
1	randomised trials	serious a	not serious	not serious	very serious ^b	none	2/168 (1.2%)	7/168 (4.2%)	RR 0.29 (0.06 to 1.36)	30 fewer per 1,000 (from 39 fewer to 15 more)	⊕⊖⊖ VERY LOW	CRITICAL
Gastrointest	tinal adverse even	ts at 3-12 months								-		
1	randomised trials	serious ª	not serious	not serious	very serious ^b	none	4/168 (2.4%)	2/168 (1.2%)	RR 2.00 (0.37 to 10.77)	12 more per 1,000 (from 8 fewer to 116 more)	⊕⊖⊖ VERY LOW	CRITICAL

			Certainty a	ssessment			№ of p	atients	Effec	t	0.434	Laure de la constante de la co
№ of studies	Study design	Risk of bias	Inconsistency	Indirectness	Imprecision	Other considerations	Allopurinol 300mg	febuxostat 80mg	Relative (95% CI)	Absolute (95% CI)	Certainty	Importance
Serum urate	level, change sco	ore (high is poor) at	3-12 months									
1	randomised trials	serious ^a	not serious	not serious	serious ^b	none	159	158	-	MD 45.6 higher (15.89 higher to 75.31 higher)	ФФСС	CRITICAL
Serum urate	level number of p	patients reaching 6n	ng/dL(<360micromol) at 3 -12 months								
1	randomised trials	serious ª	not serious	not serious	not serious	none	55/159 (34.6%)	93/158 (58.9%)	RR 0.59 (0.46 to 0.75)	241 fewer per 1,000 (from 318 fewer to 147 fewer)	⊕⊕⊕⊖ MODERATE	CRITICAL

¹ a. Downgraded by 1 increment if the majority of the evidence was at high risk of bias, and downgraded by 2 increments if the majority of the evidence was at very high risk of bias

5 Table 32: Clinical evidence summary: mixed CKD population – allopurinol 300mg vs placebo

			Certainty a	ssessment			Nº of pa	atients	Effec	t		
№ of studies	Study design	Risk of bias	Inconsistency	Indirectness	Imprecision	Other considerations	Allopurinol 300mg	placebo	Relative (95% CI)	Absolute (95% CI)	Certainty	Importance
requency o	f flares at <3 mont	ths										
1	randomised trials	very serious ^a	not serious	not serious	very serious ^b	none	61/268 (22.8%)	27/134 (20.1%)	RR 1.13 (0.76 to 1.69)	26 more per 1,000 (from 48 fewer to 139 more)	⊕⊖⊖⊖ VERY LOW	CRITICAL

Cardiovascular adverse events at 3-12 months

b. Downgraded by 1 increment if the confidence interval crossed one MID or by 2 increments if the confidence interval crossed both MIDs. GRADE default MIDs used for all outcomes. For dichotomous outcomes MIDs were taken to be RRs of 0.8 and 1.25. For continuous outcomes 0.5 x baseline SD was calculated, serum urate level: 68.6.

			Certainty a	ssessment			Nº of p	atients	Effect	t		
№ of studies	Study design	Risk of bias	Inconsistency	Indirectness	Imprecision	Other considerations	Allopurinol 300mg	placebo	Relative (95% CI)	Absolute (95% CI)	Certainty	Importance
1	randomised trials	very serious ^a	not serious	not serious	very serious ^b	none	1/268 (0.4%)	1/134 (0.7%)	RR 0.50 (0.03 to 7.93)	4 fewer per 1,000 (from 7 fewer to 52 more)	⊕⊖⊖⊖ VERY LOW	CRITICAL
Gastrointest	inal adverse even	ts (diarrhoea) at 3-1	2 months							<u> </u>		
1	randomised trials	very serious ^a	not serious	not serious	very serious ^b	none	17/268 (6.3%)	11/134 (8.2%)	RR 0.77 (0.37 to 1.6)	19 fewer per 1000 (from 52 fewer to 49 more)	⊕⊖⊖⊖ VERY LOW	CRITICAL
Gastrointest	inal adverse even	ts (nausea and vom	iting) at 3-12 months	3					L			
1	randomised trials	Very serious ^a	not serious	not serious	very serious ^b	none	6/268 (2.2%)	5/134 (3.7%)	RR 0.6 (0.19 to 1.93)	15 fewer per 1000 (from 30 fewer to 34 more)	⊕⊖⊖⊖ VERY LOW	CRITICAL
Gastrointest	inal adverse even	ts (gastro and abdo	minal pain) at 3-12 n	nonths								
1	randomised trials	Very serious ^a	not serious	not serious	very serious ^b	none	6/268 (2.2%)	3/134 (2.2%)	RR 1 (0.25 to 3.94))	0 fewer per 1000 (from 17 fewer to 66 more)	⊕⊖⊖⊖ VERY LOW	CRITICAL
Serum urate	level (change from	n baseline; mg/dL;	<3 months)				<u> </u>		1	<u> </u>		
1	randomised trials	serious ^a	not serious	not serious	not serious	none	36	37	-	MD 3.83 lower (4.47 lower to 3.19 lower)	⊕⊕⊕⊖ MODERATE	CRITICAL

Number of people achieving sUA <6.0 mg/dL at 3-12 months

			Certainty a	ssessment			№ of p	atients	Effec	t	Certainty	les es estados es
№ of studies	Study design	Risk of bias	Inconsistency	Indirectness	Imprecision	Other considerations	Allopurinol 300mg	placebo	Relative (95% CI)	Absolute (95% CI)	Gertainty	Importance
1	randomised trials	very serious ^a	not serious	not serious	not serious	none	102/263 (38.8%)	1/127 (0.8%)	RR 49.25 (6.95 to 349.02)	380 more per 1,000 (from 47 more to 1,000 more)	⊕⊕⊖ Low	CRITICAL

² a. Downgraded by 1 increment if the majority of the evidence was at high risk of bias, and downgraded by 2 increments if the majority of the evidence was at very high risk of bias

6 Table 33: Clinical evidence summary: mixed CKD population – allopurinol 300mg vs febuxostat 80 mg

				ssessment			№ of p		Effec			
№ of studies	Study design	Risk of bias	Inconsistency	Indirectness	Imprecision	Other considerations	Allopurinol 300mg	febuxostat 80mg	Relative (95% CI)	Absolute (95% CI)	Certainty	Importance
Frequency of	f flares at <3 mon	ths										
2	randomised trials	very serious ^a	not serious	not serious	serious ^b	none	113/519 (21.8%)	128/517 (24.8%)	RR 0.88 (0.70 to 1.10)	30 fewer per 1,000 (from 74 fewer to 25 more)	⊕⊖⊖ VERY LOW	CRITICAL
Frequency of	f flares at 3-12 mo	onths (1 study - YU 2	2016 reported outcom	mes at 3 months exa	actly)					-		
2	randomised trials	very serious ª	very serious °	not serious	very serious ^b	none	35/227 (15.4%)	29/226 (12.8%)	RR 1.31 (0.48 to 3.52)	40 more per 1,000 (from 67 fewer to 323 more)	⊕⊖⊖ VERY LOW	CRITICAL

Cardiovascular adverse events at 3-12 months

b. Downgraded by 1 increment if the confidence interval crossed one MID or by 2 increments if the confidence interval crossed both MIDs. GRADE default MIDs used for all outcomes For dichotomous outcomes MIDs were taken to be RRs of 0.8 and 1.25. For continuous outcomes 0.5 x baseline SD was calculated, serum urate level: 0.55.

			Certainty a	ssessment			№ of p	atients	Effec	t		
№ of studies	Study design	Risk of bias	Inconsistency	Indirectness	Imprecision	Other considerations	Allopurinol 300mg	febuxostat 80mg	Relative (95% CI)	Absolute (95% CI)	Certainty	Importance
2	randomised trials	serious ^a	not serious	not serious	very serious ^b	none	6/1024 (0.6%)	12/1023 (1.2%)	RR 0.50 (0.19 to 1.33)	6 fewer per 1,000 (from 10 fewer to 4 more)	⊕⊖⊖⊖ VERY LOW	CRITICAL
enal advers	se events at 3-12 i	months	!		!					!		
1	randomised trials	not serious	not serious	not serious	very serious ^b	none	2/172 (1.2%)	4/172 (2.3%)	RR 0.50 (0.09 to 2.69)	12 fewer per 1,000 (from 21 fewer to 39 more)	⊕⊕⊖ Low	CRITICAL
Sastrointestin	nal adverse events	(diarrhoea) at 3-12 m	nonths		l							
3	randomised trials	serious a	not serious	not serious	serious ^b	none	82/1277 (6.4%)	71/1279 (5.6%)	RR 1.16 (0.85 to 1.57)	10 more per 1000 (from 9 fewer to 34 more)	ФФОО	CRITICAL
Sastrointestin	l nal adverse events	(nausea and vomiting	g) at 3-12 months									
2	randomised trials	very serious ^a	not serious	not serious	serious ^b	none	9/521 (1.7%)	17/523 (3.3%)	RR 0.53 (0.24 to 1.18)	15 fewer per 1000 (from 24 fewer to 6 more)	⊕⊖⊖⊖ VERY LOW	CRITICAL
Sastrointestin	nal adverse events	(pain/discomfort) at 3	3-12 months		L							
2	randomised trials	very serious ^a	not serious	not serious	serious ^b	none	7/521 (1.3%)	11/523 (2.1%)	RR 0.64 (0.25 to 1.63)	8 fewer per 1000 (from 16 fewer to 13 more)	⊕⊖⊖⊖ VERY LOW	CRITICAL

			Certainty a	ssessment			№ of p	atients	Effec	:t		
№ of studies	Study design	Risk of bias	Inconsistency	Indirectness	Imprecision	Other considerations	Allopurinol 300mg	febuxostat 80mg	Relative (95% CI)	Absolute (95% CI)	Certainty	Importance
2	randomised trials	very serious ^a	not serious	not serious	serious ^b	none	5/425 (1.2%	10/428 (2.3%)	RR 0.5 (0.17 to 1.46)	12 fewer per 1000 (from 20 fewer to 11 more)	⊕⊖⊖ VERY LOW	CRITICAL
Total adverse	e events at 3-12 m	nonths (1 study - YU	2016 reported outc	omes at 3 months e	xactly)							
1	randomised trials	serious ^a	not serious	not serious	serious ^b	none	35/55 (63.6%)	38/54 (70.4%)	RR 0.90 (0.69 to 1.18)	70 fewer per 1,000 (from 218 fewer to 127 more)	ФФО	CRITICAL
Tophi at 3-12	months											
1	randomised trials	very serious ^a	not serious	not serious	very serious ^b	none	35/254 (13.8%)	33/257 (12.8%)	RR 1.07 (0.69 to 1.67)	9 more per 1,000 (from 40 fewer to 86 more)	⊕⊖⊖⊖ VERY LOW	CRITICAL
Tophi - (char	ge in number of	Tophi from baseline) at 3 - 12 months							<u> </u>		
1	randomised trials	not serious	not serious	not serious	not serious	none	172	172	-	MD 0.13 higher (0.12 lower to 0.38 higher)	⊕⊕⊕⊕ нісн	CRITICAL
Serum urate	levels (change fro	om baseline; <3 mor	nths)									
1	randomised trials	serious a	not serious	not serious	serious ^b	none	36	35	-	MD 0.85 higher (0.2 higher to 1.5 higher)	ФФОО	CRITICAL

Serum urate level, % change at 3-12 months

			Certainty a	ssessment			№ of p	atients	Effec	t	• • • • •	
№ of studies	Study design	Risk of bias	Inconsistency	Indirectness	Imprecision	Other considerations	Allopurinol 300mg	febuxostat 80mg	Relative (95% CI)	Absolute (95% CI)	Certainty	Importance
1	randomised trials	very serious ^a	not serious	not serious	serious ^b	none	253	256	-	MD 11.74 higher (8.73 higher to 14.75 higher)	⊕⊖⊖ VERY LOW	CRITICAL
Serum urate	level, change sco	re (high is poor) at	3-12 months									
1	randomised trials	not serious	not serious	not serious	serious ^b	none	172	172	-	MD 0.92 higher (0.48 higher to 1.36 higher)	⊕⊕⊕⊖ MODERATE	CRITICAL
Number of pa	atients with sUA <	<6mg/dL at <3 mont	hs									
1	randomised trials	serious a	not serious	not serious	not serious	none	13/55 (23.6%)	38/54 (70.4%)	RR 0.34 (0.20 to 0.56)	464 fewer per 1,000 (from 563 fewer to 310 fewer)	⊕⊕⊕○ MODERATE	CRITICAL
Number of p	eople achieving s	UA <6.0 mg/dL at 3-	12 months (1 study	- YU 2016 reported o	outcomes at 3 month	hs exactly)				!		
4	randomised trials	very serious ^a	very serious °	not serious	not serious	none	514/1316 (39.1%)	907/1309 (69.3%)	RR 0.51 (0.41 to 0.64)	340 fewer per 1,000 (from 409 fewer to 249 fewer)	⊕⊖⊖ VERY LOW	CRITICAL

² a. Downgraded by 1 increment if the majority of the evidence was at high risk of bias, and downgraded by 2 increments if the majority of the evidence was at very high risk of bias

b. Downgraded by 1 increment if the confidence interval crossed one MID or by 2 increments if the confidence interval crossed both MIDs.; GRADE default MIDs used for all other outcomes. For dichotomous outcomes MIDs were taken to be RRs of 0.8 and 1.25. For continuous outcomes 0.5 x baseline SD was calculated: serum urate level 0.62, tophi 3.29. c. Downgraded by 1 or 2 increments because: The point estimate varies widely across studies, could not be explained by subgroup analysis

1 Table 34: Clinical evidence summary: mixed CKD population – allopurinol 300mg vs febuxostat 120mg

			Certainty a	ssessment			№ of p	atients	Effe	ct	• • • •	
№ of studies	Study design	Risk of bias	Inconsistency	Indirectness	Imprecision	Other considerations	Allopurinol 300mg	febuxostat 120mg	Relative (95% CI)	Absolute (95% CI)	Certainty	Importance
Frequency o	f flares at <3 mon	ths										
2	randomised trials	very serious ^a	not serious	not serious	not serious	none	113/519 (21.8%)	187/519 (36.0%)	RR 0.60 (0.50 to 0.74)	144 fewer per 1,000 (from 180 fewer to 94 fewer)	⊕⊕⊖ Low	CRITICAL
Cardiovascu	ılar adverse event	s at 3-12 months	<u> </u>							1		
1	randomised trials	very serious ^a	not serious	not serious	very serious ^b	none	1/268 (0.4%)	5/269 (1.9%)	RR 0.20 (0.02 to 1.71)	15 fewer per 1,000 (from 18 fewer to 13 more)	⊕⊖⊖⊖ VERY LOW	CRITICAL
Gastrointestin	nal adverse events	(diarrhoea) at 3-12 n	nonths							<u>l</u>		
1	randomised trials	very serious ^a	not serious	not serious	very serious ^b	none	25/521 (4.8%)	26/520 (5%)	RR 0.96 (0.56 to 1.64)	2 fewer per 1,000 (from 22 fewer to 31 more)	⊕⊖⊖⊖ VERY LOW	CRITICAL
Gastrointestin	nal adverse events	(nausea and vomiting	g) at 3-12 months									
1	randomised trials	very serious ^a	not serious	not serious	very serious ^b	none	9/521 (1.7%)	13/520 (2.5%)	RR 0.69 (0.3 to 1.6)	25 fewer per 1,000 (from 18 fewer to 15 more)	⊕⊖⊖⊖ VERY LOW	CRITICAL
Gastrointestin	nal adverse events	(gastro and abdomin	I al pain) at 3-12 month	ns	l		<u> </u>			1		
1	randomised trials	very serious ^a	not serious	not serious	very serious ^b	none	7/521 (1.3%)	8/520 (1.5%)	RR 0.88 (0.32 to 2.39)	2 fewer per 1,000 (from 10 fewer to 21 more)	⊕⊖⊖⊖ VERY LOW	CRITICAL
	l		ļ		ļ		1					

Tophi 3 -12 months

			Certainty a	ssessment			№ of p	atients	Effec	t	• • • • •	
№ of studies	Study design	Risk of bias	Inconsistency	Indirectness	Imprecision	Other considerations	Allopurinol 300mg	febuxostat 120mg	Relative (95% CI)	Absolute (95% CI)	Certainty	Importance
1	randomised trials	very serious ^a	not serious	not serious	very serious ^b	none	33/257 (12.8%)	35/254 (13.8%)	RR 0.93 (0.60 to 1.45)	10 fewer per 1,000 (from 55 fewer to 62 more)	⊕⊖⊖ VERY LOW	CRITICAL
Serum urate	levels (change fro	om baseline; <3 moi	nths)							'		
1	randomised trials	serious ^a	not serious	not serious	serious ^b	none	36	36	-	MD 1.5 higher (0.72 higher to 2.28 higher)	⊕⊕⊕⊖ MODERATE	CRITICAL
Serum urate	level, change sco	re (high is poor) at	3-12 months							<u> </u>		
1	randomised trials	very serious ^a	not serious	not serious	not serious	none	253	251	-	MD 17.47 lower (20.57 lower to 14.37 lower)	⊕⊕⊖ Low	CRITICAL
Number of p	eople achieving s	UA <6.0 mg/dL at 3-	12 months									
2	randomised trials	very serious ^a	not serious	not serious	not serious	none	190/505 (37.6%)	402/507 (79.3%)	RR 0.47 (0.42 to 0.54)	420 fewer per 1,000 (from 460 fewer to 365 fewer)	ФФСО	CRITICAL

² a. Downgraded by 1 increment if the majority of the evidence was at high risk of bias, and downgraded by 2 increments if the majority of the evidence was at very high risk of bias

b. Downgraded by 1 increment if the confidence interval crossed one MID or by 2 increments if the confidence interval crossed both MIDs. Established MIDs for SF-36 physical/mental- 3.75; GAQ - 6.5; GIS: gout concern overall - 7.2, GIS: unmet gout treatment need - 6.9, GIS: gout concern during attack - 5.2 and GIS: gout concern during attack - 7.6; SF-6D - 0.041; MOS 20 - 20% change in scores; AIMS - 20% change in scores, HAQ-DI - 0.22; GRADE default MIDs used for all other outcomes. For dichotomous outcomes MIDs were taken to be RRs of 0.8 and 1.25. For continuous outcomes 0.5 x baseline SD was calculated, serum urate level: 0.56.

1 Table 35: Clinical evidence summary: mixed CKD population – febuxostat 80 mg vs placebo

			Certainty a	ssessment			№ of p	atients	Effec	t		
№ of studies	Study design	Risk of bias	Inconsistency	Indirectness	Imprecision	Other considerations	Febuxostat 80mg	placebo	Relative (95% CI)	Absolute (95% CI)	Certainty	Importance
Frequency of	f flares at <3 mont	ths										
2	randomised trials	very serious ^b	not serious	not serious	serious a	none	90/302 (29.8%)	41/172 (23.8%)	RR 1.32 (0.96 to 1.81)	76 more per 1,000 (from 10 fewer to 193 more)	⊕⊖⊖ VERY LOW	CRITICAL
Frequency of	f flares at 3-12 mo	nths			<u>I</u>		<u> </u>			· · · · · · · · · · · · · · · · · · ·		
1	randomised trials	not serious	not serious	not serious	serious a	none	97/357 (27.2%)	74/357 (20.7%)	RR 1.31 (1.01 to 1.71)	64 more per 1,000 (from 2 more to 147 more)	⊕⊕⊕⊖ MODERATE	CRITICAL
Cardiovascu	lar adverse events	s at 3-12 months										
2	randomised trials	not serious	not serious	not serious	very serious ^a	none	13/624 (2.1%)	11/490 (2.2%)	RR 1.00 (0.44 to 2.28)	0 fewer per 1,000 (from 13 fewer to 29 more)	⊕⊕⊖ _{Low}	CRITICAL
Gastrointest	inal adverse even	ts (abdominal pain)	at <3 months					<u> </u>	<u> </u>	1		
1	randomised trials	serious ª	not serious	not serious	very serious ^b	none	1/40 (2.5%)	2/38 (5.3%)	RR 0.47 (0.04 to 5.03)	28 fewer per 1,000 (from 51 fewer to 212 more)	⊕⊖⊖ VERY LOW	CRITICAL
Gastrointest	inal adverse even	ts (diarrhoea) at <3	months							•		
1	randomised trials	serious ^a	not serious	not serious	very serious ^b	none	4/40 (10.0%)	3/38 (7.9%)	RR 1.27 (0.30 to 5.29)	21 more per 1,000 (from 55 fewer to 339 more)	⊕⊖⊖⊖ VERY LOW	CRITICAL
Gastrointestin	al adverse events	(diarrhoea) at 3-12 m	nonths					<u> </u>				

			Certainty a	ssessment			№ of p	atients	Effec	t	0.424	
№ of studies	Study design	Risk of bias	Inconsistency	Indirectness	Imprecision	Other considerations	Febuxostat 80mg	placebo	Relative (95% CI)	Absolute (95% CI)	Certainty	Importance
2	randomised trials	very serious ^b	not serious	not serious	serious a	none	37/624 (5.9%)	24/490 (4.9%)	RR 1.14 (0.7 to 1.87)	8 more per 1,000 (from 18 fewer to 51 more)	⊕⊖⊖ VERY LOW	CRITICAL
Gastrointestin	nal adverse events	(nausea and vomiting) at 3-12 months									
1	randomised trials	very serious ^b	not serious	not serious	serious ^a	none	12/267 (4.5%)	5/134 (3.7%)	RR 1.2 (0.43 to 3.35)	7 more per 1,000 (from 21 fewer to 87 more)	⊕⊖⊖⊖ VERY LOW	CRITICAL
Gastrointestin	nal adverse events	(gastro and abdomina	al pain) at 3-12 month	ıs								
1	randomised trials	very serious ^b	not serious	not serious	serious ^a	none	6/267 (2.2%)	3/134 (2.2%)	RR 1 (0.25 to 3.95)	0 fewer per 1,000 (from 16 fewer to 65 more)	⊕⊖⊖⊖ VERY LOW	CRITICAL
Serum urate	levels (change fro	om baseline; mg/dL;	<3 months)									
1	randomised trials	serious ^b	not serious	not serious	not serious	none	35	37	-	MD 4.68 lower (5.31 lower to 4.05 lower)	⊕⊕⊕⊖ MODERATE	CRITICAL
Number of p	eople achieving s	UA <6.0 mg/dL at 3-	12 months						1	<u> </u>		
3	randomised trials	not serious	not serious	not serious	not serious	none	417/647 (64.5%)	3/519 (0.6%)	RR 92.60 (32.28 to 265.61)	529 more per 1,000 (from 181 more to 1,000 more)	⊕⊕⊕⊕ ніGн	CRITICAL

Number of people achieving sUA <5.0 mg/dL at 3-12 months

			Certainty a	ssessment			№ of p	atients	Effec	t		
№ of studies	Study design	Risk of bias	Inconsistency	Indirectness	Imprecision	Other considerations	Febuxostat 80mg	placebo	Relative (95% CI)	Absolute (95% CI)	Certainty	Importance
2	randomised trials	not serious	not serious	not serious	not serious	none	170/394 (43.1%)	1/392 (0.3%)	RR 112.32 (22.77 to 554.17)	284 more per 1,000 (from 56 more to 1,000 more)	ФФФФ нібн	CRITICAL
Number of po	eople achieving s	UA <4.0 mg/dL at 3-	12 months									
1	randomised trials	serious ^b	not serious	not serious	not serious	none	7/37 (18.9%)	0/35 (0.0%)	OR 8.38 (1.78 to 39.43)	190 more per 1,000 (from 60 more to 320 more)	⊕⊕⊕○ MODERATE	CRITICAL

a. Downgraded by 1 increment if the confidence interval crossed one MID or by 2 increments if the confidence interval crossed both MIDs. Established MIDs for SF-36 physical/mental- 3.75; GAQ - 6.5; GIS: gout concern overall - 7.2, GIS: unmet gout treatment need - 6.9, GIS: gout well-being during attack - 5.2 and GIS: gout concern during attack - 7.6; SF-6D - 0.041; MOS 20 - 20% change in scores; AIMS - 20% change in scores, HAQ-DI - 0.22; GRADE default MIDs used for all other outcomes. For dichotomous outcomes MIDs were taken to be RRs of 0.8 and 1.25. For continuous outcomes 0.5 x baseline SD was calculated, serum urate level: 0.65.

5 b. Downgraded by 1 increment if the majority of the evidence was at high risk of bias, and downgraded by 2 increments if the majority of the evidence was at very high risk of bias

7 Table 36: Clinical evidence summary: mixed CKD population – febuxostat 120 mg vs placebo

			Certainty a	ssessment			Nº of p	atients	Effec	t		
№ of studies	Study design	Risk of bias	Inconsistency	Indirectness	Imprecision	Other considerations	Febuxostat 120mg	placebo	Relative (95% CI)	Absolute (95% CI)	Certainty	Importance
Frequency of	f flares at <3 mon	ths										
2	randomised trials	very serious ^a	not serious	not serious	not serious	none	118/307 (38.4%)	41/172 (23.8%)	RR 1.71 (1.26 to 2.32)	169 more per 1,000 (from 62 more to 315 more)	⊕⊕⊖⊖ Low	CRITICAL

Cardiovascular adverse events at 3-12 months

			Certainty a	ssessment			Nº of p	atients	Effec	t	•	
№ of studies	Study design	Risk of bias	Inconsistency	Indirectness	Imprecision	Other considerations	Febuxostat 120mg	placebo	Relative (95% CI)	Absolute (95% CI)	Certainty	Importance
2	randomised trials	very serious ^a	not serious	not serious	not serious	none	23/306 (7.5%)	1/169 (0.6%)	RR 11.54 (2.52 to 52.84)	62 more per 1,000 (from 9 more to 307 more)	⊕⊕⊖ Low	CRITICAL
Gastrointest	inal adverse even	ts (abdominal pain)	at <3 months				•			•		
1	randomised trials	serious ^a	not serious	not serious	very serious ^b	none	1/38 (2.6%)	2/38 (5.3%)	RR 0.50 (0.05 to 5.28)	26 fewer per 1,000 (from 50 fewer to 225 more)	⊕⊖⊖⊖ VERY LOW	CRITICAL
Gastrointest	inal adverse even	ts (diarrhoea) at <3	months									
1	randomised trials	serious ^a	not serious	not serious	very serious ^b	none	3/38 (7.9%)	3/38 (7.9%)	RR 1.00 (0.22 to 4.65)	0 fewer per 1,000 (from 62 fewer to 288 more)	⊕⊖⊖⊖ VERY LOW	CRITICAL
Serum urate	levels (change fro	om baseline mg/dl; <	<3 months)							!!		
1	randomised trials	serious a	not serious	not serious	not serious	none	36	37	-	MD 5.33 lower (6.09 lower to 4.57 lower)	⊕⊕⊕○ MODERATE	CRITICAL
Number of p	eople achieving s	UA <6.0 mg/dL at 3-	12 months							ı		
2	randomised trials	very serious ^a	not serious	not serious	not serious	none	241/299 (80.6%)	1/162 (0.6%)	RR 91.26 (17.95 to 464.13)	557 more per 1,000 (from 105 more to 1,000 more)	ФФСО LOW	CRITICAL

Number of people achieving sUA <5.0 mg/dL at 3-12 months

			Certainty a	ssessment			№ of p	atients	Effec	t	•	
№ of studies	Study design	Risk of bias	Inconsistency	Indirectness	Imprecision	Other considerations	Febuxostat 120mg	placebo	Relative (95% CI)	Absolute (95% CI)	Certainty	Importance
1	randomised trials	serious ^a	not serious	not serious	not serious	none	30/34 (88.2%)	0/35 (0.0%)	OR 34.41 (13.37 to 88.55)	880 more per 1,000 (from 770 more to 1,000 more)	⊕⊕⊕⊖ MODERATE	CRITICAL
Number of po	eople achieving s	UA <4.0 mg/dL at 3-	12 months									
1	randomised trials	serious ^a	not serious	not serious	not serious	none	19/34 (55.9%)	0/35 (0.0%)	OR 15.80 (5.54 to 45.10)	560 more per 1,000 (from 390 more to 730 more)	⊕⊕⊕○ MODERATE	CRITICAL

2 a. Downgraded by 1 increment if the majority of the evidence was at high risk of bias, and downgraded by 2 increments if the majority of the evidence was at very high risk of bias

b. Downgraded by 1 increment if the confidence interval crossed one MID or by 2 increments if the confidence interval crossed both MIDs. Established MIDs for SF-36 physical/mental- 3.75; GAQ - 6.5; GIS: gout concern overall – 7.2, GIS: unmet gout treatment need – 6.9, GIS: gout well-being during attack – 5.2 and GIS: gout concern during attack – 7.6; SF-6D – 0.041; MOS 20 – 20% change in scores; AIMS – 20% change in scores, HAQ-DI – 0.22; GRADE default MIDs used for all other outcomes. For dichotomous outcomes MIDs were taken to be RRs of 0.8 and 1.25. For continuous outcomes 0.5 x baseline SD for continuous outcomes was calculated, serum urate level: 0.58.

7 Treat-to-target

6

8 Table 37: Non-CKD population – treat-to-target Allopurinol 300mg versus febuxostat 80 mg or 120mg

I GIOTO	77 . 11011	onto popu	iation ti	out to tui	jot Allopa	illioi soonig ve	TOUG TODUX	ootat oo mg	or izomg			
			Certainty a	ssessment			№ of p	patients	Effec	t		
№ of studies	Study design	Risk of bias	Inconsistency	Indirectness	Imprecision	Other considerations	Allopurinol	Febuxostat	Relative (95% CI)	Absolute (95% CI)	Certainty	Importance
number of pa	atients with SUA	< or equal to 6mg/dl	L (follow up: 36 weel	ks)								
1	randomised trials	not serious	not serious	not serious	serious ^b	none	55/90 (61.1%)	72/92 (78.3%)	RR 0.78 (0.64 to 0.95)	172 fewer per 1,000 (from 282 fewer to 39 fewer)	⊕⊕⊕ MODERATE	CRITICAL

			Certainty a	ssessment			№ of p	atients	Effec	i		
№ of studies	Study design	Risk of bias	Inconsistency	Indirectness	Imprecision	Other considerations	Allopurinol	Febuxostat	Relative (95% CI)	Absolute (95% CI)	Certainty	Importance
Treatment er	mergent adverse e	events (follow up: 38	B weeks)									
1	randomised trials	serious ^a	not serious	not serious	serious ^b	none	63/98 (64.3%)	51/99 (51.5%)	RR 1.25 (0.98 to 1.59)	129 more per 1,000 (from 10 fewer to 304 more)	⊕⊕⊖⊖ Low	CRITICAL

¹ a. Downgraded by 1 increment if the majority of the evidence was at high risk of bias, and downgraded by 2 increments if the majority of the evidence was at very high risk of bias

4 Second-line treatment

3

5 Table 38: Clinical evidence summary: Non-CKD population – allopurinol300 mg) vs placebo

			Certainty a	ssessment			Nº of pa	atients	Effec	t	Contribute	
№ of studies	Study design	Risk of bias	Inconsistency	Indirectness	Imprecision	Other considerations	Allopurinol 300mg	placebo	Relative (95% CI)	Absolute (95% CI)	Certainty	Importance
Joint tender	ness (arthralgia, 3	months)										
1	randomised trials	serious a	not serious	not serious	very serious ^b	none	0/54 (0.0%)	1/28 (3.6%)	OR 0.05 (0.00 to 3.34)	34 fewer per 1,000 (from to 74 more)	⊕⊖⊖⊖ VERY LOW	CRITICAL
Adverse eve	nts (Cardiovascul	ar [hypertension]; 3	months)							•		
1	randomised trials	serious a	not serious	not serious	very serious ^b	none	1/54 (1.9%)	2/28 (7.1%)	RR 0.26 (0.02 to 2.74)	53 fewer per 1,000 (from 70 fewer to 124 more)	⊕⊖⊖⊖ VERY LOW	CRITICAL

² b. Downgraded by 1 increment if the confidence interval crossed one MID or by 2 increments if the confidence interval crossed both MIDs. GRADE default MIDs used for all outcomes.

			Certainty a	ssessment			Nº of p	atients	Effec	t	Certainty	
№ of studies	Study design	Risk of bias	Inconsistency	Indirectness	Imprecision	Other considerations	Allopurinol 300mg	placebo	Relative (95% CI)	Absolute (95% CI)	Certainty	Importance
Serum urate	level (change from	m baseline; %;										
1	randomised trials	serious ^a	not serious	not serious	not serious	none	54	28	-	MD 27.9 lower (35.6 lower to 20.2 lower)	⊕⊕⊕⊖ MODERATE	CRITICAL
Serum urate	level (patients wit	th sUA <6mg/dL; 3 r	months)									
1	randomised trials	serious ^a	not serious	not serious	not serious	none	26/54 (48.1%)	0/28 (0.0%)	OR 8.99 (3.39 to 23.84)	480 more per 1,000 (from 340 more to 620 more)	⊕⊕⊕⊖ MODERATE	CRITICAL

² a. Downgraded by 1 increment if the majority of the evidence was at high risk of bias, and downgraded by 2 increments if the majority of the evidence was at very high risk of bias

9 Mixed CKD population treat-to-target

10 Table 39: Clinical evidence summary: Mixed CKD population – allopurinol (mixed dose, mean 279 mg) vs febuxostat (mixed dose, mean 11 81 mg)

12

6

b. Downgraded by 1 increment if the confidence interval crossed one MID or by 2 increments if the confidence interval crossed both MIDs. Established MIDs for SF-36 physical/mental- 3.75; GAQ - 6.5; GIS: gout concern overall – 7.2, GIS: unmet gout treatment need – 6.9, GIS: gout well-being during attack – 5.2 and GIS: gout concern during attack – 7.6; SF-6D – 0.041; MOS 20 – 20% change in scores; AIMS – 20% change in scores, HAQ-DI – 0.22; GRADE default MIDs used for all other outcomes. For dichotomous outcomes MIDs were taken to be RRs of 0.8 and 1.25. For continuous outcomes 0.5 x baseline SD for continuous outcomes was calculated, serum urate level: 0.7.

			Certainty a	ssessment			№ of p	atients	Effe	ct		
№ of studies	Study design	Risk of bias	Inconsistency	Indirectness	Imprecision	Other considerations	Allopurinol(mixed dose 279 mg on average)	febuxostat (mixed dose 81 mg on average)	Relative (95% CI)	Absolute (95% CI)	Certainty	Importance
Cardiovascu	lar disorders (nun	nber of patients wit	h at least 1 event) at	>12 months								
1	randomised trials	not serious	not serious	serious ^a	not serious	none	601/3050 (19.7%)	570/3001 (19.0%)	RR 1.04 (0.94 to 1.15)	8 more per 1,000 (from 11 fewer to 28 more)	⊕⊕⊕⊖ MODERATE	CRITICAL
Renal and ur	rinary disorders (n	umber of patients v	vith at least 1 event)	at >12 months			1					
1	randomised trials	not serious	not serious	serious ^a	serious ^b	none	135/3050 (4.4%)	129/3001 (4.3%)	RR 1.03 (0.81 to 1.30)	1 more per 1,000 (from 8 fewer to 13 more)	⊕⊕⊖⊖ _{Low}	CRITICAL
Gastrointest	inal disorders (nu	mber of patients wi	th at least 1 event) a	t >12 months			<u> </u>					
1	randomised trials	not serious	not serious	serious ^a	serious ^b	none	285/3050 (9.3%)	256/3001 (8.5%)	RR 1.10 (0.93 to 1.29)	9 more per 1,000 (from 6 fewer to 25 more)	$\bigoplus_{Low} \bigcirc$	CRITICAL
Number of p	eople achieving s	UA <6 mg/dL at 1 ye	ear							<u> </u>		
1	randomised trials	serious °	not serious	serious ª	not serious	none	2362/2751 (85.9%)	2237/2306 (97.0%)	RR 0.89 (0.87 to 0.90)	107 fewer per 1,000 (from 126 fewer to 97 fewer)	⊕⊕⊖⊖ _{Low}	CRITICAL
Number of p	eople achieving s	UA <6 mg/dL at 2 ye	ears			<u> </u>	1			1		
1	randomised trials	serious °	not serious	serious ^a	not serious	none	2192/2547 (86.1%)	2060/2121 (97.1%)	RR 0.89 (0.87 to 0.90)	107 fewer per 1,000 (from 126 fewer to 97 fewer)	\bigoplus_{Low}	CRITICAL

Number of people achieving sUA <6 mg/dL at 3 years

			Certainty a	ssessment			№ of p	atients	Effe	ct		
№ of studies	Study design	Risk of bias	Inconsistency	Indirectness	Imprecision	Other considerations	Allopurinol(mixed dose 279 mg on average)	febuxostat (mixed dose 81 mg on average)	Relative (95% CI)	Absolute (95% CI)	Certainty	Importance
1	randomised trials	very serious °	not serious	serious ^a	not serious	none	1622/1851 (87.6%)	1464/1505 (97.3%)	RR 0.90 (0.88 to 0.92)	97 fewer per 1,000 (from 117 fewer to 78 fewer)	⊕⊖⊖ VERY LOW	CRITICAL
Number of p	eople achieving s	UA <6 mg/dL at 4 ye	ears			l						
1	randomised trials	very serious ^c	not serious	serious ^a	not serious	none	1065/1223 (87.1%)	1004/1034 (97.1%)	RR 0.90 (0.88 to 0.92)	97 fewer per 1,000 (from 117 fewer to 78 fewer)	⊕⊖⊖⊖ VERY LOW	CRITICAL
Number of p	eople achieving s	UA <6 mg/dL at 5 ye	ears							1		
1	randomised trials	very serious °	not serious	serious ^a	not serious	none	692/799 (86.6%)	676/695 (97.3%)	RR 0.89 (0.86 to 0.92)	107 fewer per 1,000 (from 136 fewer to 78 fewer)	⊕⊖⊖⊖ VERY LOW	CRITICAL
Number of p	eople achieving s	UA <6 mg/dL at 6 ye	ears									
1	randomised trials	very serious °	not serious	serious ^a	not serious	none	360/406 (88.7%)	335/347 (96.5%)	RR 0.92 (0.88 to 0.96)	77 fewer per 1,000 (from 116 fewer to 39 fewer)	⊕⊖⊖ VERY LOW	CRITICAL
Number of p	eople achieving s	UA <6 mg/dL at 7 ye	ears									
1	randomised trials	very serious °	not serious	serious a	not serious	none	76/85 (89.4%)	81/83 (97.6%)	RR 0.92 (0.85 to 0.99)	78 fewer per 1,000 (from 146 fewer to 10 fewer)	⊕⊖⊖⊖ VERY LOW	CRITICAL

Number of people achieving sUA <5mg/dL at 1 year

			Certainty a	ssessment			Nº of p	atients	Effec	et		
№ of studies	Study design	Risk of bias	Inconsistency	Indirectness	Imprecision	Other considerations	Allopurinol(mixed dose 279 mg on average)	febuxostat (mixed dose 81 mg on average)	Relative (95% CI)	Absolute (95% CI)	Certainty	Importance
1	randomised trials	serious °	not serious	serious ^a	not serious	none	1270/2751 (46.2%)	2057/2306 (89.2%)	RR 0.52 (0.50 to 0.54)	428 fewer per 1,000 (from 446 fewer to 410 fewer)	⊕⊕⊖⊖ _{Low}	CRITICAL
Number of p	eople achieving s	UA <5mg/dL at 2 ye	ars			l				l		
1	randomised trials	serious °	not serious	serious ^a	not serious	none	1246/2547 (48.9%)	1936/2121 (91.3%)	RR 0.54 (0.51 to 0.56)	420 fewer per 1,000 (from 447 fewer to 402 fewer)	⊕⊕⊖⊖ _{Low}	CRITICAL
Number of p	eople achieving s	UA <5mg/dL at 3 ye	ars							1		
1	randomised trials	very serious ^c	not serious	serious ^a	not serious	none	948/1851 (51.2%)	1378/1505 (91.6%)	RR 0.56 (0.53 to 0.59)	403 fewer per 1,000 (from 430 fewer to 375 fewer)	⊕⊖⊖⊖ VERY LOW	CRITICAL
Number of p	eople achieving s	UA <5mg/dL at 4 ye	ars									
1	randomised trials	very serious ^c	not serious	serious ^a	not serious	none	647/1223 (52.9%)	937/1034 (90.6%)	RR 0.58 (0.55 to 0.62)	381 fewer per 1,000 (from 408 fewer to 344 fewer)	⊕⊖⊖⊖ VERY LOW	CRITICAL
Number of p	l eople achieving s	UA <5mg/dL at 5 ye	ars				<u> </u>					
1	randomised trials	very serious °	not serious	serious ^a	not serious	none	429/799 (53.7%)	635/695 (91.4%)	RR 0.59 (0.55 to 0.63)	375 fewer per 1,000 (from 411 fewer to 338 fewer)	⊕⊖⊖⊖ VERY LOW	CRITICAL

Number of people achieving sUA <5mg/dL at 6 years

Certainty assessment			№ of p	atients	Effect							
№ of studies	Study design	Risk of bias	Inconsistency	Indirectness	Imprecision	Other considerations	Allopurinol(mixed dose 279 mg on average)	febuxostat (mixed dose 81 mg on average)	Relative (95% CI)	Absolute (95% CI)	Certainty	Importance
1	randomised trials	very serious °	not serious	serious ^a	not serious	none	229/406 (56.4%)	317/347 (91.4%)	RR 0.62 (0.56 to 0.68)	347 fewer per 1,000 (from 402 fewer to 292 fewer)	⊕⊖⊖⊖ VERY LOW	CRITICAL
Number of pe	eople achieving s	UA <5mg/dL at 7 year	ars									
1	randomised trials	very serious °	not serious	serious ^a	serious ^b	none	55/85 (64.7%)	75/83 (90.4%)	RR 0.72 (0.60 to 0.85)	253 fewer per 1,000 (from 361 fewer to 136 fewer)	⊕⊖⊖⊖ VERY LOW	CRITICAL
Hospitalisatio	on at >12 months						l					
1	randomised trials	not serious	not serious	serious ^a	not serious	none	435/3065 (14.2%)	424/3063 (13.8%)	RR 1.03 (0.91 to 1.16)	4 more per 1,000 (from 12 fewer to 22 more)	⊕⊕⊕⊖ MODERATE	CRITICAL

a. Downgraded by 1 or 2 increments because the majority of the evidence included an indirect or very indirect interventions respectively. Mixed dose Allopurinol (279 mg on average) and mixed dose Febuxostat (81 mg on average)

7 Appendix G – Economic evidence tables

Study NICE 2008, Stevenson 2009, Stevenson 2011, Ipsen 2008 ^{56, 80, 111, 112}

5 6

b. Downgraded by 1 increment if the confidence interval crossed one MID or by 2 increments if the confidence interval crossed both MIDs. GRADE default MIDs used for all outcomes. For dichotomous outcomes MIDs were taken to be RRs of 0.8 and 1.25.

⁴ c. Downgraded by 1 increment if the majority of the evidence was at high risk of bias, and downgraded by 2 increments if the majority of the evidence was at very high risk of bias.

Study details	Population & interventions	Costs	Health outcomes	Cost effectiveness
Economic analysis: CUA (health outcome: QALYs) Study design: Probabilistic decision analytic model. Approach to analysis: Decision tree. The model was split into two time periods because of the initial flare-triggering period: 1. An initial period of 3 months, during which patients may, or may not, suffer from a treatment-initiated flare. 2. A treatment maintenance period from months 4 to 24, during which patients were grouped into four subgroups according the clinical effect achieved i.e., sUA level: - ≤ 360 μmol/L (6 mg/dL) - > 360 μmol/L (6 mg/dL) and ≤ 480 μmol/L (8 mg/dL)	Population: Adults with hyperuricaemia in whom urate deposition has already occurred (including a history or presence of, tophus and/or gouty arthritis). sUA levels of at least 8 mg/dl (0.48 mmol/l). Cohort settings: Start age: 61.4 Male: 78% Intervention 1: fixed-dose allopurinol, 300 mg once daily Intervention 2: Febuxostat, 80 mg or 120 mg once daily Patients on 80 mg/d febuxostat treatment assumed to have a dose increase to 120 mg/d if the sUA level was not ≤360 µmol/L (6 mg/dL) after the initial 3 months of febuxostat treatment. The sUA levels of patients	Total costs (mean per patient): Intervention 1: £2,606 Intervention 2: £3,145 Incremental (2-1): £539 (95% CI: £347, £776 p=NR) Currency & cost year: 2006 UK pounds Cost components incorporated: Cost of flares (hospitalisation, diagnostics and outpatient visits), maintenance cost of gout treatment (outpatient visits, diagnostic laboratory tests, procedures and hospitalisation due to complications of gout) and drug costs (febuxostat 80mg or 120 mg was £0.87 per day and allopurinol 300mg was £0.065 per day).	QALYs (mean per patient): Intervention 1: 1.399 Intervention 2: 1.432 Incremental (2-1): 0.033 (95% CI: -0.017, 0.083; p=NR)	ICER (Intervention 2 versus Intervention 1): £16,324 per QALY gained (pa) 95% CI: £6,281, £239,928 Probability Intervention 2 cost effective (£20K): 63% Analysis of uncertainty: Univariate sensitivity analyses undertaken: - time horizon (3,4 and 5 years) - protective effect provided by colchicine prophylaxis (0% and 100%) - discount rates (0% and 6%) - the assumed cost of febuxostat (£0.5/day and £1.25 per day) - the disutility associated with each incremental level of sUA (0.02 and 0.05) - the proportion of patients < 360 μmol/L in months 4 to 24 for febuxostat (when increased to £1.25, ICER = £23,386 per QALY) - the disutility associated with each incremental level of sUA (0.02, ICER = £26,018) - the proportion of patients < 360 μmol/L in months 4 to 24 for febuxostat (0.7, ICER = £24,645).

- > 480 μmol/L (8 mg/dL) and ≤ 600 μmol/L (10 mg/dL) - > 600 μmol/L (10 mg/dL).

After 3 months, the incidence of flares is dependent on the sUA level.

QOL gains were assumed to be achieved through the reduction of flares (decreased utility) and in a long-term increase in utility associated with improved sUA categorization.

Perspective: UK NHS Time horizon: 2 years Treatment effect duration: (a) n/a Discounting: Costs: 3.5%; Outcomes: 3.5% who changed dose from 80 mg/d to 120 mg/d were assumed to be identical to a cohort of patients that had been prescribed 120 mg/d from the initiation of treatment.

Dose titration of allopurinol was not permitted, regardless of the sUA level of the patient. Exploratory modelling done by manufacturer following appraisal consultation document, whereby the model explicitly included a comparison of febuxostat versus placebo in a population contraindicated to allopurinol. The ICER was £3,727 per QALY. The process timelines for this appraisal did not permit an assessment of this exploratory modelling by the ERG.

Data sources

Health outcomes: Baseline sUA level based on two RCTs (FACT [Becker 2005]¹⁰ and APEX [Schumacher 2008]¹⁰⁰). Other cohort settings listed above based on IMS observational study (unpublished) of primary care gout patients in UK, France and Germany as part of manufacturer's submission. First 3 months number of gout flares based on two RCTs (FACT [Becker 2005]¹⁰ and APEX [Schumacher 2008]¹⁰⁰). Data pooled rather than meta-analysed. In the initial 3-months an assumption that prophylactic colchicine treatment reduced the incidence of flares by 78% was applied (Borstad 2004 and Paulus 1974). IMS observational study bivariate analysis used to link sUA levels to number of gout flares. Model assumed sUA levels constant between 4 and 24 months. Mortality was not accounted for since the time horizon is only 2 years and there is no increased mortality related with gout. The mortality was assumed to be the same in both treatment groups. Adverse events of drugs assumed to be similar between groups and not accounted for. **Quality-of-life weights:** The utility data applied in the model were derived from IMS observational study. EQ-5D quality-of life data from study participants (patients with

gout from France, UK and Germany), with UK tariff applied (values commercial in confidence and therefore not resented). The model assigned a utility penalty associated with experiencing one flare and a baseline utility per sUA level. **Cost sources:** Resource use from IMS observational UK data. The maintenance costs of gout were assumed to be the same regardless of disease severity and uric acid level. National Health Service Diagnosis Related Group unit costs used for hospitalisation, laboratory, and diagnostic procedures. Unit costs for allopurinol from BNF, unit cost of febuxostat based on anticipated daily price estimated by manufacturer. Drug costs applied to all patients as model assumed no attrition over 2 years.

Comments

Source of funding: Manufacturer of febuxostat. Limitations: No subgrouping for renal impairment. First line comparison only and does not include allopurinol given in a titrated regimen, model uses a fixed dose of 300mg which is not best practice. Does not include other comparators or treatment sequences. ERG had concerns regarding QoL assumptions that lower sUA levels would produce utility gains independently of the incidence of gout flares. In addition, it noted that EQ-5D values from some patients were not plausible, with some without a flare rating their utility as worse than death. Model structure and comparators do not allow for sequential treatment or treatment discontinuation. Clinical data pooled not meta-analysed. Concern regarding use of serum uric acid concentration as a surrogate outcome for gout flares. Model based on bivariate analysis that did not include other confounders rather than multivariate analysis. The NICE appraisal committee concluded that the relationship was not fully understood, but it was accepted that as sUA concentration levels increased above 6mg/100mL it was likely that symptoms would be more frequent. ERG raised concerns with reasons why manufacturer discarded 77% of the UK data set, and 51% of the overall data set from IMS observational study, which was used to link sUA levels and number of gout flares expected. Impact of prophylactic colchicine treatment on reduction of incidence of flares overestimated in model due to calculation error. Concerns regarding inputs included (costs of intervention)/excluded (prophylaxis success rate) in PSA, contributing to uncertainty in results presented. Model does not include monitoring of theophylline levels for febuxostat as per SPC. Other: ERG recommend manufacturer amend model to include treatment strategies, but this was declined by manufacturer. ERG was unable to undertake any of their own analyses as the deemed the model so fundamentally flawed that there was insufficient time to undertake modifications. They did calculate what proportion of QALY gain was associated with the incidence of gout flares (first 3 months of model) versus the long-term utility gain associated with a lower sUA category. The latter was 5 times greater than the former. The QALY gain was largely driven by this. Concerns raised as to accuracy of ICER given the relationship between sUA and gout flares is not clearly established.

Overall applicability: Partially applicable^(a) Overall quality: Potentially serious limitations^(b)

Abbreviations: 95% CI= 95% confidence interval; CUA= cost_utility analysis; EQ-5D= Euroqol 5 dimensions (scale: 0.0 [death] to 1.0 [full health], negative values mean worse than death); ERG = evidence review group; ICER= incremental cost-effectiveness ratio; NR= not reported; pa= probabilistic analysis; PSA = probabilistic sensitivity analysis; QALYs= quality-adjusted life years; SPC = summary of product characteristics; sUA = serum uric acid

(a) Directly applicable / Partially applicable / Not applicable

(b) Minor limitations / Potentially serious limitations / Very serious limitations

6

Study	Beard 2013 ⁵			
Study details	Population & interventions	Costs	Health outcomes	Cost effectiveness

Economic analysis:CUA (health outcome: QALYs)

Study design:

Probabilistic decision analytic model.

Approach to analysis: Decision tree and Markov model.

- Initial treatment: The first 3 months of treatment, which included an assessment of sUA response and the flare triggering effect of initiating ULT (decision tree)
- Maintenance treatment: A period used to estimate the costs and outcomes over a longer time horizon (represented as a Markov 3-month time cycle health-state structure). Health states included:
- sUA response (defined as achieving an sUA level of 6 mg/dl (0.36 mmol/l) or less)
- sUA non-response which was split into three non-response sUA groups (>6 to ≤8 mg/dl),

Population:

Adults with chronic gout and established hyperuricaemia who are typically treated with allopurinol (300mg once daily). sUA levels of at least 8 mg/dl (0.48 mmol/l).

Cohort settings:

Start age: NR Male: NR

Intervention 1:

Base case no treatment (NT)

Intervention 2:

Sequence 1: allopurinol 300 mg → febuxostat 80 mg → febuxostat 120 mg → NT

Intervention 3:

Sequence 2: febuxostat 80 mg → febuxostat 120 mg → allopurinol 300 mg → NT

Intervention 4:

Sequence 3: allopurinol 300 mg →NT Intervention 5:

Total costs (mean per patient):

See full incremental analysis.

Currency & cost year: 2009 UK pounds

Cost components incorporated:

Cost of flares (hospitalisation, diagnostics and outpatient visits: £295.60), maintenance cost of gout treatment (outpatient visits, diagnostic laboratory tests, procedures and hospitalisation due to complications of gout, total monthly cost: £89.52) and drug costs (febuxostat 80mg or 120 mg was £0.87 per day and allopurinol 300mg was £0.047 per day).

QALYs (mean per patient):

See full incremental analysis.

Full incremental analysis (pa):(c) (d)

Int	Cost (e)	QALY	Inc cost	Inc QALY	ICER
1	£6,821	3.016	Baseline		
4	£7,043	3.090	£222	0.073	£3,020
5	£7,721	3.198	Dominated by 2		
3	£7,808	3.238	Dominated by 2		
2	£7,578	3.239	£535	0.149	£3,591

Probability second line febuxostat cost effective (£20K threshold): ~98% (read from graph)

Analysis of uncertainty:

Subgroup analyses undertaken:

- patients unresponsive to first-line allopurinol (ICER £5,529 compared with no treatment)
- mild to moderate renal impairment using allopurinol 100 or 200mg (ICER £3,613 compared with allopurinol 100mg or 200mg)

Univariate sensitivity analyses undertaken, ICERs for second line treatment with febuxostat following allopurinol compared with allopurinol alone:

- Lifetime time horizon £3,290
- 1-year time horizon £7,165
- Utility drop: 50 % of default (0.017) at all levels £7.032
- Utility drop: 25 % of default (0.0085) at all levels £14.348
- Baseline sUA level (disease severity) <9 mg/dl £3,621

(>8 to≤10 mg/dl), and	Sequence 4: febuxostat		- Baseline sUA level (disease severity) ≥9 and <10
(>10 mg/dl).	80 mg → febuxostat 120		mg/dl £3,237
In each of the sUA	mg → NT		- Baseline sUA level (disease severity) ≥10 mg/dL
categories there was a			£3,886
probability of having an			- sUA response threshold <5 mg/dL £3,776
acute flare (1 week			- Low-dose (300 mg efficacy and 100 mg cost)
duration). When patients			allopurinol titration and initial flare rate of 0 %
failed to gain an			for first 3-month cycle £2,555
adequate sUA response			- High-dose (600 mg efficacy with 80 % response
or lost a previously			rate and 600 mg cost) allopurinol titration £3,681
attained response			- High-dose (900 mg efficacy with 100 % response
because of treatment dropout, the model			rate and limited to 600 mg cost) allopurinol titration
switched patients to the			£3,764
next treatment in the			
sequence. Patients at			- Low-dose (100–200 mg) and high-dose (600 mg) allopurinol titration £2,567
the end of the treatment			- Low-dose (100–200 mg) and high-dose (900 mg)
sequence were			allopurinol titration £2,578
distributed across the			
sUA levels associated			- Extended prophylaxis in initial 3-month flares,
with the no treatment			avoiding all treatment-initiated flares, according
health state.			to CONFIRMS £2,550
			- Long-term dropouts are lost to further treatment
QOL gains were			for the remaining model time horizon £3,573
assumed to be achieved			
through the reduction of			
flares and in a long-term			
increase in utility			
associated with			
improved sUA			
categorization.			
Perspective: Scottish			
NHS			
Time horizon: 5 years			

Treatment effect duration: ^(a) n/a			
Discounting: Costs: 3.5%; Outcomes: 3.5%			

Data sources

Health outcomes: Cohort settings (age, gender) unclear. Source used for baseline sUA unclear, likely to be from two RCTs (FACT [Becker 2005] 10 and APEX [Schumacher 2008]¹⁰⁰). General age-related mortality rates were derived from the Office for National Statistics. First 3 months number of gout flares based on two RCTs (FACT [Becker 2005]¹⁰ and APEX [Schumacher 2008]¹⁰⁰). Data pooled rather than meta-analysed. In the initial 3-months an assumption that prophylactic colchicine treatment given for 8 weeks to reduce the incidence of flares (adapted from Borstad 2004). Probability of experiencing flare after first 3 months by sUA category taken from IMS observational study (unpublished) of primary care gout patients in UK, France and Germany. Proportion of non-responsive patients in each sUA category from APEX¹⁰⁰ and FACT¹⁰ studies. Drop out and discontinuation rates taken from APEX¹⁰⁰ and FACT¹⁰ and from EXCEL¹² (non-randomised long term study) after first 12 months of treatment. CONFIRMS⁹ study used for subgroup analysis of a population with renal impairment. Quality-of-life weights: The model assigned a utility penalty associated with experiencing one flare and a baseline utility per sUA level. The utility data by sUA level was derived from a multivariate analysis of the IMS observational study (unpublished) evaluating the impact of sUA on EQ-5D. An sUA level of 6 mg/dl (360 µmol/l) or less had an EQ-5D value of 0.746 (95 % CI 0.703-0.789). For sUA levels above 6 mg/dl (360 µmol/l), each 2-mg/dl (120-µmol/l) increase correspondingly decreased the EQ-5D value by 0.034. The same study provided an estimate of overall utility loss per acute flare (0.0097). Study participants were patients with gout from France, UK and Germany. UK tariff applied. Cost sources: Resource use from IMS observational UK data (unpublished). The maintenance costs of gout were assumed to be the same regardless of disease severity and uric acid level. National Health Service Diagnosis Related Group unit costs used for hospitalisation, laboratory, and diagnostic procedures, these were inflated from 2007 to 2009 using Hospital and Community Health Services Pay index. Unit costs for allopurinol from BNF, unit cost of febuxostat based on anticipated daily price estimated by manufacturer.

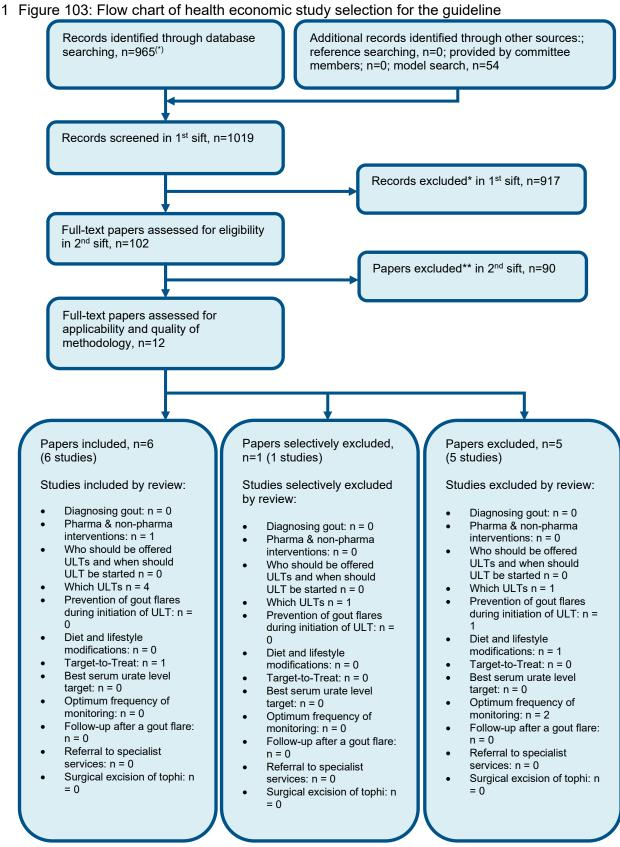
Comments

Source of funding: Manufacturer of febuxostat. **Limitations:** Model uses a fixed dose of 300mg which is not best practice. Concerns had been raised by NICE TA regarding QoL assumptions that lower sUA levels would produce utility gains independently of the incidence of gout flares and that EQ-5D values from some patients were not plausible, with some without a flare rating their utility as worse than death. Sensitivity analyses in this model explored the utility weights. Clinical data pooled not meta-analysed. Concern regarding use of serum uric acid concentration as a surrogate outcome for gout flares. Correlation between sUA and gout flares and QoL data based on unpublished IMS observational study sponsored by manufacturer. Note, ERG for NICE TA raised concerns with reasons why manufacturer discarded 77% of the UK data set, and 51% of the overall data set from this unpublished IMS observational study, unclear if this was addressed in this analysis. Furthermore, concern that the link between sUA gout flares based on bivariate rather than multivariate analysis, unclear if this was addressed in this analysis. SMC highlighted following weaknesses in the model: basecase time horizon (lifetime preferrable), lack of data to estimate the impact of potential dose titration above 300mg/day for allopurinol, uncertainty over the impact of prophylaxis on short term flare rates, and uncertainty over the quality of life impact (and disutility) associated with sUA level.

Overall applicability: Partially applicable^(a) Overall quality: Potentially serious limitations^(b)

- 1 Abbreviations: 95% CI= 95% confidence interval; CUA= cost—utility analysis; EQ-5D= Euroqol 5 dimensions (scale: 0.0 [death] to 1.0 [full health], negative values mean worse than
- 2 death); ERG = evidence review group; ICER= incremental cost-effectiveness ratio; NR= not reported; pa= probabilistic analysis; PSA = probabilistic sensitivity analysis; QALYs= quality-adjusted life years; SMC = Scottish Medicines Consortium; SPC = summary of product characteristics; sUA = serum uric acid
 4 (a) Directly applicable / Partially applicable / Not applicable
 5 (b) Minor limitations / Potentially serious limitations / Very serious limitations

1 Appendix H - Economic evidence study selection



^{*} excludes conference abstracts (n=280)

^{**}Non-relevant population, intervention, comparison, design or setting; non-English language

Appendix I – Health economic model

3 No original economic modelling was undertaken for this review question, but a costing

4 analysis was developed to aid consideration of cost effectiveness.

5 Overview of the analysis

- 6 The costing analysis had a one-year time horizon and assessed the differences in costs
- 7 between allopurinol and febuxostat using a treat-to-target management strategy. For the
- 8 proportion of people receiving higher doses of allopurinol and febuxostat than the initial dose
- 9 (100mg allopurinol and 80mg febuxostat) a treat-to-target management strategy was
- 10 assumed whereby people were up titrated to higher doses of their ULT monthly. The costing
- 11 analysis included the costs of:

12

2

- 13 ULT
- 14 Prophylaxis
- Initiation of ULT
- Up-titration of ULT
- Flares from initiating ULT (in the first 3 months)
- Flares from up-titrating ULT
- Flares post initiation / up titration for the remainder of the year

20

21 The costing analysis had 21 different scenarios.

22 Data inputs

23 The proportion of people receiving each ULT

- 24 In the base case analysis data from the FAST trial⁷⁸ was used to obtain the proportion of
- 25 people receiving each ULT and the proportion of people achieving target serum urate levels.
- 26 Data on the proportion of people receiving each ULT was also identified in the FORWARD²⁸
- 27 and Doherty²⁹ trials. However, data was only available on the proportion of people receiving
- 28 allopurinol in the Doherty trial because this was a treat-to-target study where the majority of
- 29 trial participants received allopurinol. This study was therefore used in sensitivity analyses to
- 30 alter the proportion of people receiving different doses of allopurinol.

31

- 32 The FAST trial⁷⁸ was selected as the base case over the FORWARD²⁸ trial because
- 33 participants were recruited from primary care (in the UK, Sweden, and Denmark) and
- 34 therefore more reflective of how the majority of the gout population are treated compared to
- 35 those recruited in the FORWARD²⁸ trial. In the FORWARD²⁸ trial, participants were recruited
- 36 from twenty-nine secondary care centres across Europe. The FAST trial also had a larger
- 37 population size (6,128 compared with 197) and the committee noted the manufacturer of
- 38 febuxostat (Menarini) were the sole sponsors of the FORWARD trial.

- 40 Of note, the FAST trial⁷⁸ stipulated that 3.9% of people in the trial received a dose of
- 41 allopurinol of 500mg or more. It was assumed 70% of the 3.9% of people received 500mg of
- 42 allopurinol, 11% received 600mg, 9% received 700mg, 6% received 800mg, and 4%
- 43 received 900mg. The proportion of people receiving the respective doses of allopurinol and
- 44 febuxostat are presented in Table 40.

1 Table 40: The proportion of people receiving allopurinol and febuxostat from the FAST trial

Drug and drug dosage	Proportion of people receiving each drug
Allopurinol 100mg	10.0%
Allopurinol 200mg	23.30%
Allopurinol 300mg	50.90%
Allopurinol 400mg	11.90%
Allopurinol 500mg	2.73%
Allopurinol 600mg	0.43%
Allopurinol 700mg	0.35%
Allopurinol 800mg	0.23%
Allopurinol 900mg	0.16%
Febuxostat 80mg	97.50%
Febuxostat 120mg	2.50%

3 Source: FAST trial⁷⁸. 3.9% of people received a dose of 500mg or more. It was assumed 70% of the 3.9% of people received 500mg of allopurinol, 11% received 600mg, 9% received 700mg, 6% received 800mg, and 4% received 900mg

6

- 7 Overall, 86% of people receiving allopurinol in the FAST trial⁷⁸ achieved target serum urate
- 8 levels and 97% of people receiving febuxostat (80mg & 120mg combined) achieved target
- 9 serum urate levels.

10 The cost of ULT

- 11 The ULT costs for one year were estimated for different drug dosages. It was assumed
- 12 people would be up titrated to the next dose of their drug monthly. The unit costs for ULTs
- 13 are presented in Table 41.

14 Table 41: Cost of ULTs

Drug	Cost per pack	Units per pack	Cost per unit
Allopurinol 100mg	£1.06	28	£0.04
Allopurinol 300mg	£1.54	28	£0.06
Febuxostat 80mg	£2.85	28	£0.10
Febuxostat 120mg	£24.36	28	£0.87

15 Source: British National Formulary (BNF)¹⁵; Accessed 23/09/21

16

17 Based on the unit costs presented in Table 41 the total cost for each drug dose was
18 estimated for one year assuming 100% adherence to medication. 100% adherence was
19 assumed throughout the costing analysis due to lack of supporting evidence on the
20 relationship between adherence and the effect on serum urate levels.

- 22 The yearly cost for each final drug dose includes the lower drugs doses received as part of 23 monthly up titration. For example, the cost for those who eventually received 400mg of
- 24 allopurinol included the cost of: one month of receiving 100mg of allopurinol, one month of
- 25 receiving 200mg allopurinol, one month of receiving 300mg of allopurinol, and the cost of
- 26 receiving 400mg allopurinol for the remainder of the year (9 months).

1 The cost of prophylaxis

- 2 Based on committee opinion, it was assumed people would also receive prophylaxis for one
- 3 month for each drug dose they received. For example, someone who was up titrated to
- 4 400mg of allopurinol, and remained on this dose for the rest of the year, would receive 4
- 5 months of prophylaxis.
- 6 It was assumed people receiving prophylaxis would receive 1mg of colchicine per day (£0.12
- 7 per day). Unit costs for colchicine are presented in Table 42.

8 Table 42: Cost of Colchicine

Cost per pack	Units per pack	mg per unit	Cost per unit	No. tablets per day	Cost per day
£6.07	100	0.5	£0.06	2	£0.12

9 Source: British National Formulary (BNF)¹⁵; Accessed 02/08/21

10

- 11 The cost of prophylaxis and the cost for ULTs for each drug dosage was multiplied by the
- 12 proportion of people receiving each drug dosage as reported in Table 40 to obtain the total
- 13 drug costs for one year of treatment.

14 The cost of initiating ULT

- 15 Initiation of ULT costs were included for all people. The cost of initiating ULT included the
- 16 cost of nurse and GP time, the cost of a blood test to measure serum urate levels, and the
- 17 cost of a renal function test. Unit costs for initiating ULT are presented in Table 43.

18 Table 43: Cost of initiating ULT

Resource	Cost per hour	Cost per min	Time (mins)	Cost
Nurse (Band 5) ^(a)	£42	£0.70	7.5 ^(b)	£5.25
GP ^(a)	£238	£3.96	5 ^(b)	£19.82
Blood test(c)	-	-	-	£3.10
Renal function test(d)	-	-	-	£6.00
Total cost				£34.17

- 19 Sources:(a) PSSRU 2020¹³, including qualification costs (excluding individual and productivity costs)
- 20 (b) Based on committee opinion
- 21 (c) NHS reference costs 2019/2084
- 22 (d) NICE guidance, Chronic kidney disease 201481

23 The cost of up titrating ULT

- 24 Up-titration costs included nurse and GP time, and the cost of a blood test to measure serum
- 25 urate levels. The cost of up-titration was included for all people receiving a drug dose greater
- 26 than 100mg allopurinol and 80mg of febuxostat. The total cost of up-titration for each drug
- 27 dosage was dependent on how many times a person up-titrated. For example, someone
- 28 receiving 300mg of allopurinol incurs the cost of up titrating ULT twice and the cost of
- 29 initiating ULT once. Unit costs for up titrating ULT are presented in Table 44.

30

31 Table 44: Cost of up titrating ULT

Resource	Cost per hour	Cost per min	Time (mins)	Cost
Nurse (Band 5) ^(a)	£42	£0.70	5 ^(b)	£3.50
GP ^(a)	£238	£3.96	2 ^(b)	£7.93

Gout: Diagnosis and Management December 2021

Resource	Cost per hour	Cost per min	Time (mins)	Cost
Blood test(c)	-	-	-	£3.10
Total cost				£14.53

- 1 Sources:(a) PSSRU 2020¹³, including qualification costs (excluding individual and productivity costs)
- 2 (b) Based on committee opinion
 - (c) NHS reference costs 2019/2084

3 4

5 The cost of initiating and up titrating ULT for each drug dosage was multiplied the proportion of people receiving each drug dosage and presented in one column in the results section.

7 The cost of a gout flare

8 The cost of a gout flare was estimated by calculating the cost of a:

9

- 10 Hospital treated gout flare
- 11 GP visit treated gout flare
- 12 Repeat prescription (via telephone or online)
- 13 Self-managed gout flare

14

15 The estimated cost of a gout flare was subsequently used in calculations for calculating the 16 cost of flares associated with initiating ULT, the cost of flares for up titrating ULT, and the 17 cost of flares based on the probability of having a gout flare for the remainder of the one-year 18 time horizon.

19

The estimated costs of a gout flare in each respective setting were multiplied by the estimates of the proportion of people treated in each setting to obtain the total cost of a gout flare. The proportions were based on committee opinion. Due to the uncertainty surrounding the proportion of people being treated for a gout flare in each setting the cost of a gout flare was estimated for 8 different scenarios varying these proportions. All eight estimated costs of a flare were applied to the base case setting. In additional scenarios the highest and lowest cost of a gout flare were applied. The proportions of people treated in each respective setting

27 for the 8 scenarios are presented in Table 45.

28 Table 45: The proportion of people treated for a gout flare in each setting

Scenario	Hospital	GP visit	Repeat prescription	Self-managed
Scenario 1	1%	25%	54%	20%
Scenario 2	5%	25%	50%	20%
Scenario 3	1%	25%	44%	30%
Scenario 4	5%	25%	40%	30%
Scenario 5	1%	15%	64%	20%
Scenario 6	5%	15%	60%	20%
Scenario 7	1%	15%	54%	30%
Scenario 8	5%	15%	50%	30%

29 Source: Based on committee opinion

30

31 The cost components and methodology for estimating the total cost of a gout flare treated in each respective setting are detailed below.

1 Drug costs

- 2 Drug costs were included for the costs of; a hospital treated gout flare, a GP visit treated gout
- 3 flare, and for obtaining a repeat prescription. The proportion of people obtaining each type of
- 4 drug for treatment of a gout flare was obtained from CPRD data. This CPRD data was
- 5 sourced as part of the collaborative research project between NICE and the University of
- 6 Edinburgh (Multimorbidity and clinical guidelines: using epidemiology to quantify the
- 7 applicability of trial evidence to Inform guideline development)⁴³. The proportion of people
- 8 receiving each drug was multiplied by the total cost for each course of drug and summed to
- 9 obtain the total cost of drugs prescribed for a gout flare.

10

11 It was assumed PPIs were prescribed for people receiving NSAIDs, assuming people would 12 receive 10mg of omeprazole for 7 days costing £2.33)¹⁵.

13

14 Details for the cost of drugs for treatment of a gout flare are presented in Table 46.

15 Table 46: Cost of drugs for treatment of a gout flare

Drug	Cost per day	Number of days	Cost per course (including PPI for naproxen)	Weighting	Total cost
NSAIDs (naproxen) ^(a)	£0.35 day one £0.21 remainder of course	7	£3.93	58.63% ^(b)	£2.30
Colchicine ^(c)	£0.18	4	£0.73	33.79% ^(b)	£0.25
Oral corticosteroid ^(d)	£0.26	4	£1.05	7.21% ^(b)	£0.08
Injectable corticosteroid ^(e)	£3.44	1	£3.44	0.37% ^(b)	£0.01
Total cost					£2.64

16 Sources:(a) British National Formulary (BNF)¹⁵, assuming people receive 750mg of naproxen initially and then 250mg every eight hours

(b) Multimorbidity and clinical guidelines: using epidemiology to quantify the applicability of trial evidence to inform guideline development (University of Edinburgh) 43

- (c) British National Formulary (BNF)¹⁵, assuming people receive 0.5mg 3 times daily
- (d) British National Formulary (BNF)¹⁵, assuming 30mg per day

(e) British National Formulary (BNF)¹⁵, assuming one injection of methylprednisolone acetate (40 mg per 1 ml)

23 24

18 19

20

21

22

25 Hospital treated gout flare

26 The cost of a hospital treated gout flare was calculated in two stages. Firstly, we estimated 27 the cost of accessing hospital via different routes of admission. Secondly, we estimated the 28 costs attributed to people once they were treated in hospital.

29

30 People could be admitted to hospital for gout flare treatment via; GP home visit, GP 31 consultation, ambulance, or by admitting themselves to A&E. The costs for each route of 32 admission were multiplied by estimates provided by the committee for the proportion of 33 people who were admitted via each respective route. Unit costs for admissions to hospital for 34 treatment of a gout flare are presented in Table 47.

1 Table 47: Cost of a hospital treated gout flare – admission costs

Resource	Cost per hour	Cost per min	Time (mins)	Proportion of people	Total cost
GP home visit ^(a)	£238	£3.96	40 ^(b)	7.50% ^(b)	£11.89
GP consultation(a)	£238	£3.96	12.5 ^(b)	42.5% ^(b)	£21.06
Ambulance ^(c)	-	-	-	20.0% ^(b)	£42.54
Self-admitted ^(d)	-	-	-	30.0% ^(b)	£0.00
Total					£75.49

- 2 Sources:(a) PSSRU 2020¹³, including qualification costs (excluding individual and productivity costs)
 - (b) Based on committee opinion
 - (c) NHS reference costs 2019/2084; Total weighted average cost for ambulance (currency code: ASC1, ASS1, ASS01, ASS02)
 - (d) The cost of self-admission is zero because no cost to the NHS is incurred prior to admission

6 7

3

4

5

- 8 The costs for people once they received treatment for a gout flare in hospital comprised of 9 the cost of; an A&E visit, orthopaedics review (with and without admission), investigations
- 10 undertaken, and the cost of acute treatment drugs prescribed. Once again, the committee
- 11 provided estimates for the proportion of people who would incur costs associated with each
- 12 resource use. Unit costs associated with hospital treatment for a gout flare can be found in
- 13 Table 48.

14 Table 48: Cost of a hospital treated gout flare – treatment costs

Resource	Unit cost	Proportion of people	Total cost
A&E visit without admission ^(a)	£155.28	100% ^(b)	£155.28
Orthopaedics review without admission ^(c)	£129	56% ^(b)	£72.41
Orthopaedics review with admission ^(d)	£521.84	14% ^(b)	£73.06
X-ray ^(e)	£28.62	95% ^(b)	£27.19
Blood test ^(f)	£3.10	95% ^(b)	£2.95
Joint aspiration ^(g)	£598.26	40% ^(b)	£239.30
Drug costs ^(h)	£2.64	100% ^(b)	£2.64
Total			£572.83

Sources:(a) NHS reference costs 2019/20⁸⁴; Total weighted average cost for accident & emergency, non-admitted (VB01Z – VB09Z & VB11Z, Type 01 – 04 for all currency codes)

- (b) Based on committee opinion
- (c) NHS reference costs 2019/2084, Trauma and orthopaedics, Non-consultant-led non-admitted face-to-face, first
- (d) NHS reference cost 2019/20⁸⁴; Total weighted average cost for Inflammatory, Spine, Joint or Connective Tissue Disorders (HD23D HD23H & HD23J)
- (e) NHS reference costs 2019/2084; Direct access plain film (DAPF)
- (f) NHS reference costs 2019/2084; Average of phlebotomy and haematology directly accessed pathology services
- (g) NHS reference costs 2019/20⁸⁴; Total weighted average cost for Percutaneous Aspiration of Joint, 19 years and over (YH30A)
- (h) Cost estimated in Table 46.

27 28

15

16

17

18

19

20

21

22

23

24

25

- 1 The resulting total cost for a hospital treated gout flare was £648.32 (the sum of the totals in
- 2 Table 47 and Table 48).

3

- 4 As highlighted in Table 48, in the base case analysis we assumed 100% of people receiving
- 5 treatment for a gout flare visited A&E. However, we also conducted a sensitivity analysis
- 6 assuming only 50% of people visited A&E.

7

8 GP visit treated gout flare

- 9 The cost of a flare attributed to a GP visit included the cost of GP's time and the cost of
- 10 drugs prescribed for treatment of a gout flare. Unit costs are presented in Table 49.

11 Table 49: Cost of a GP visit for treatment of a gout flare

Resource	Cost per hour	Cost per min	Time (mins)	Total cost
GP consultation ^(a)	£238	£3.96	12.5 ^(b)	£49.55
Drug costs ^(b)	-	-	-	£2.64
Total cost				£52.19

- 12 Sources:(a) PSSRU 2020¹³, including qualification costs (excluding individual and productivity costs)
- 13 (b) Cost estimated in Table 46.

14

15 Repeat prescription (via telephone or online)

16 Cost for a repeat prescription were split into four distinct categories:

17 18

19

20

21

22

23

24 25

- People who obtain a repeat prescription via telephone which consists of receptionist time and GP task time.
- People who obtain a repeat prescription via telephone which consists of receptionist time and a GP consultation.
- People submit an online task to a GP to obtain a repeat prescription which consists of receptionists' time and GP task time.
- People submit an online task to a GP to obtain a repeat prescription which consists of receptionists' time, GP task time, and a GP consultation.

26

27 The costs for the respective categories outlined above are presented in the tables below 28 (Table 50, Table 51, Table 52, Table 53).

29

30 Table 50: Cost of obtaining a repeat prescription via telephone – receptionist time & 31 GP task

Resource	Cost per hour	Cost per min	Time (mins)	Total cost
Receptionist time (telephone) ^(a)	£11	£0.19	3.5 ^(b)	£0.66
GP task time (non- patient contact) ^(c)	£153	£2.55	3.5 ^(b)	£8.92
Drug costs ^(d)	-	-	-	£2.64
Total cost				£12.21

32 Sources:(a) Receptionist time was estimated obtaining the salary of a Band 2 and 3 receptionists (<1 year

123456 7

& 2+ years' experience) for inner and outer London and the rest of England from the Agenda for pay rates 2020⁴⁷. To calculate the annual average salary of a receptionist in England the total number of GP practices in England and London were obtained to calculate the proportion of GP practices in England and London. The committee assumed 60% of receptionists were Band 2 and 30% had >1 year experience. It was assumed 5% of Band 3 receptionists had >1 year experience. In addition, it was assumed 40% of GP practices in London were in Inner London.

(b) Committee opinion

(c) PSSRU 2020¹³, Non-patient contact GP time including qualification costs (excluding individual and productivity costs)

(d) Cost estimated in Table 46.

10 11

8

9

12 Table 51: Cost of obtaining a repeat prescription via telephone – receptionist time & 13 **GP** consultation

Resource	Cost per hour	Cost per min	Time (mins)	Total cost
Receptionist time (telephone) (a)	£11	£0.19	3.5 ^(b)	£0.66
GP consultation (patient contact) (c)	£238	£3.96	7.5 ^(b)	£29.73
Drug costs ^(d)	-	-	-	£2.64
Total cost				£33.03

14 Sources:(a) Receptionist time was estimated obtaining the salary of a Band 2 and 3 receptionists (<1 year</p>

& 2+ years' experience) for inner and outer London and the rest of England from the Agenda for pay rates 2020⁴⁷. To calculate the annual average salary of a receptionist in England the total number of GP practices in England and London were obtained to calculate the proportion of GP practices in England and London. The committee assumed 60% of receptionists were Band 2 and 30% had >1 year experience. It was assumed 5% of Band 3 receptionists had >1 year experience. In addition, it was assumed 40% of GP practices in London were in Inner London.

(c) PSSRU 202013, Patient contact GP time including qualification costs (excluding individual and productivity costs)

(d) Cost estimated in Table 46.

24 25

30

31

32

33

34

35

36

37

15

16

17

18

19

20

21 22

23

26 Table 52: Cost of obtaining a repeat prescription online – receptionist time & GP task

Resource	Cost per hour	Cost per min	Time (mins)	Total cost
Receptionist time (online) (a)	£11	£0.19	1.5 ^(b)	£0.28
GP task time (non- patient contact) (c)	£153	£2.55	3.5 ^(b)	£8.92
Drug costs ^(d)	-	-	-	£2.64
Total cost				£11.84

27 Sources:(a) Receptionist time was estimated obtaining the salary of a Band 2 and 3 receptionists (<1 year</p> 28 29

& 2+ years' experience) for inner and outer London and the rest of England from the Agenda for pay rates 2020⁴⁷. To calculate the annual average salary of a receptionist in England the total number of GP practices in England and London were obtained to calculate the proportion of GP practices in England and London. The committee assumed 60% of receptionists were Band 2 and 30% had >1 year experience. It was assumed 5% of Band 3 receptionists had >1 year experience. In addition, it was assumed 40% of GP practices in London were in Inner London.

(b) Committee opinion

(c) PSSRU 2020¹³, Non-patient contact GP time including qualification costs (excluding individual and productivity costs)

(d) Cost estimated in Table 46.

2 Table 53: Cost of obtaining a repeat prescription online – receptionist time, GP task & GP consultation

Resource	Cost per hour	Cost per min	Time (mins)	Total cost
Receptionist time (online) (a)	£11	£0.19	1.5 ^(b)	£0.28
GP task time (non- patient contact) (c)	£153	£2.55	3.5 ^(b)	£8.92
GP consultation (patient contact) (d)	£238	£3.96	7.5 ^(b)	£29.73
Drug costs ^(e)	-	-	-	£2.64
Total cost				£41.57

Sources:(a) Receptionist time was estimated obtaining the salary of a Band 2 and 3 receptionists (<1 year

& 2+ years' experience) for inner and outer London and the rest of England from the Agenda for pay rates 2020⁴⁷. To calculate the annual average salary of a receptionist in England the total number of GP practices in England and London were obtained to calculate the proportion of GP practices in England and London. The committee assumed 60% of receptionists were Band 2 and 30% had >1 year experience. It was assumed 5% of Band 3 receptionists had >1 year experience. In addition, it was assumed 40% of GP practices in London were in Inner London.

- (b) Committee opinion
- (c) PSSRU 2020¹³, Non-patient contact GP time including qualification costs (excluding individual and productivity costs)
- (d) PSSRU 2020¹³, Patient contact GP time including qualification costs (excluding individual and productivity costs)
- (e) Cost estimated in Table 46.

16 17

5

6 7

8

9

10

11

12

13

14

15

1

The costs presented in the above tables were multiplied by estimates provided by the committee for the proportion of people obtaining a repeat prescription via the different modes stated above. The committee acknowledged that there was a high degree of uncertainty with regards to how repeat prescriptions are prescribed and how people will be treated in primary care in the future due to a current shift in practice because of new technologies used in healthcare (for example, online booking systems), and Covid-19. Therefore, to try and account for this uncertainty we varied the proportion of people obtaining a repeat prescription based on whether in Scenario 1 – Scenario 8 (Table 45) the proportion of people visiting a GP was 25% or 15%.

27

28 When the proportion of people visiting a GP was 25% (Scenario 1 – Scenario 4 for the cost 29 of a gout flare). The costs presented above (Table 50, Table 51, Table 52, Table 53) where 30 multiplied by the following proportions presented in Table 54.

Table 54: The proportion of people obtaining a repeat prescription via different routes when the proportion of people visiting a GP is 25%

Mode of obtaining a repeat prescription	Proportion of people
Telephone – receptionist time & GP task	45%
Telephone – receptionist time & GP consultation	25%
Online – receptionist time & GP task	20%
Online – receptionist time, GP task & GP consultation	10%

33 Source: Based on committee opinion

- 1 When the proportion of people visiting a GP was 15% (Scenario 5 Scenario 8). The costs
- 2 presented above (Table 50, Table 51, Table 52, Table 53) where multiplied by the
- 3 proportions presented in Table 55.

4 Table 55: The proportion of people obtaining a repeat prescription via different routes when the proportion of people visiting a GP is 15%

Mode of obtaining a repeat prescription	Proportion of people
Telephone – receptionist time & GP task	35%
Telephone – receptionist time & GP consultation	35%
Online – receptionist time & GP task	15%
Online – receptionist time, GP task & GP consultation	15%

6 Source: Based on committee opinion

7

8 As highlighted in Table 54 and Table 55, when the proportion of people visiting a GP for 9 treatment for a gout flare is lower (15%, Table 55) a higher proportion of people receive a GP

10 consultation when obtaining a repeat prescription (50% compared to 35% in Table 54). This

11 is to account for fewer people receiving face-to-face appointments for treatment for a gout

12 flare and therefore, more time is required to assess a person's gout and treatment for gout

13 when obtaining a repeat prescription.

14

15 Self-managed gout flare

- 16 The cost for a self-managed flare was assumed to be £0.00 because people who self-
- 17 manage their gout flares at home manage their pain with over-the-counter medications, thus
- 18 incurring no cost to the NHS.

19

20 Total cost of a gout a flare

21 The total cost of a gout flare for each scenario is presented in Table 56.

22 Table 56: Total cost of a gout flare for each scenario

Scenario	Hospital	GP visit	Repeat prescription	Self-managed	Total cost of a gout flare
Scenario 1	1%	25%	54%	20%	£30.48
Scenario 2	5%	25%	50%	20%	£55.60
Scenario 3	1%	25%	44%	30%	£28.45
Scenario 4	5%	25%	40%	30%	£53.58
Scenario 5	1%	15%	64%	20%	£29.57
Scenario 6	5%	15%	60%	20%	£54.55
Scenario 7	1%	15%	54%	30%	£27.19
Scenario 8	5%	15%	50%	30%	£ 52.17

23

24 The lowest cost of a gout flare is £27.19, and the highest cost of a gout flare is £55.60. The

25 cost of a gout flare is sensitive to the proportion of people being treated in hospital. When 1%

26 of people are treated in hospital the cost of a gout flare ranges from £27.19 - £30.48 and

27 when 5% of people are treated in hospital the cost of a gout flare ranges from £52.17 -

28 £55.60.

1 The cost of a gout flare in the first 3 months of treatment

- 2 The average number of flares for the first three months of treatment with ULT for allopurinol
- 3 were obtained from Borstad 2004¹⁷ and the average number of flares for the first three
- 4 months of treatment for febuxostat were obtained from the FACT and APEX trial^{10,100}). In all
- 5 of the studies people received prophylaxis on initiation of ULT. The average number of flares
- 6 for the first three months of treatment with ULT are presented in Table 57.

7

8 Table 57: Average number of flares for the first 3 months of treatment with ULT

Drug	Average number of flares for the first three months of treatment
Allopurinol (all doses)(a)	0.57
Febuxostat 80mg ^(b)	1.121
Febuxostat 120mg ^(b)	1.546

9 Sources: (a) Borstad 2004¹⁷

(b) FACT and APEX trial^{10,100}

11

10

12 The average number of flares reported in Table 57 were multiplied by the total cost of a gout 13 flare to obtain the cost of gout flares for the first three months of treatment.

14

To obtain the total cost for flares for the first 3 months of treatment for allopurinol and febuxostat. The cost for each drug dosage was multiplied by the proportion of people receiving each drug and summed together for each respective ULT. For example, for febuxostat, the cost of flares for the first three months of treatment were calculated by; multiplying the cost of a gout flares for 80mg of febuxostat for the first three months of treatment by 97.5% (the proportion of people receiving 80mg febuxostat), multiplying the cost of gout flares for 120mg febuxostat for the first three months of treatment by 2.50% (the proportion of people receiving 120mg febuxostat) and adding these values together.

23

To note, the FACT and APEX^{10,100} trial also reported the mean number of flares for allopurinol. However, in the FACT and APEX trial^{10,100} people received a fixed dose of 300mg allopurinol. The committee noted this would likely induce a higher flare triggering affect from initiation of ULT compared to if people were up titrated from 100mg, as required, to achieve target serum urate levels. Therefore, the committee concluded the average number of flares from Borstad 2004¹⁷ should be used in the base case analysis (where people were up titrated from 100mg of allopurinol), and the average number of flares reported in the FACT and APEX trials^{10,100} should be used in additional scenario analyses. In Borstad 2004¹⁷ people were up titrated up to achieve target serum urate levels and the average dose of allopurinol was 265mg.

34

35 The cost of a gout flare from up titrating ULT post three months of treatment

For people receiving doses greater than 300mg of allopurinol we calculated the cost of a flare for people up titrating ULT. Costs of flares for up titrating for doses of less than 300mg allopurinol and 120mg febuxostat were not calculated separately because the average number of flares in the first three months of treatment included flares associated with up titration for febuxostat and up to 300mg allopurinol. Costs for up titrating ULT are based on the assumption that people are up titrated monthly.

- 1 The cost of a flare from up titrating ULT for people receiving allopurinol post three months of
- 2 was calculated by dividing the mean number of flares in the first three months (0.57) by three
- 3 (to obtain a monthly mean number of flares) and multiplying this value by 0.8 to account for
- 4 the fact people will experience a greater number of flares when they initiate ULT as opposed
- 5 to up titrating their ULT. These adjustments for the mean number of flares were based on
- 6 assumptions by the committee due to the absence of published data. People receiving
- 7 allopurinol increase their dosage in increments of 100mg per month. Therefore, for each
- 8 dose of allopurinol greater than 300mg a value of 0.152 ([0.57/3]*0.8) was multiplied by the
- 9 number of times a person had up-titrated post three months. For example, for people
- 10 receiving 500mg of allopurinol they would up titrate an additional **two** times after 3 months of
- 11 initial treatment and therefore the value of 0.152 was multiplied by two.

12

- 13 This figure was then multiplied by the cost of a gout flare and the proportion of people
- 14 receiving each dose to obtain the total cost for flares related to up titration for each dose of
- 15 allopurinol above 300mg. The total cost of flares related to up titration for allopurinol was the
- 16 sum of these calculated values.

17

- 18 The total average number of flares people experience from up titrating ULT post three
- 19 months over the course of the year for each dose of allopurinol above 300mg are presented
- 20 in Table 58. For example, a person receiving 500mg allopurinol will experience a total of
- 21 0.304 (0.152*2) flares as a result of up titration for the remainder of the year post three
- 22 months of treatment.

23 Table 58: Total number of flares people experience from up titration post three months over a one year period for each dose of allopurinol

Dose	Total number of flares from up titration for each dose of allopurinol
Allopurinol 400mg	0.152
Allopurinol 500mg	0.304
Allopurinol 600mg	0.456
Allopurinol 700mg	0.608
Allopurinol 800mg	0.760
Allopurinol 900mg	0.912

25

26 The cost of flares for the remainder of the year

- 27 The cost of flares for the remainder of the year (excluding the cost of flares from up-titration
- 28 of ULT) were calculated by estimating the mean number of flares for the duration of this
- 29 period based on data used in the previous TA^{56, 80, 111, 112} (including unpublished data from the
- 30 IMS observational study) and the proportion of people achieving target serum urate levels
- 31 from the FAST trial⁷⁸ (86% allopurinol and 97% febuxostat). The data used from the
- 32 previous TA^{56, 80, 111, 112} was data on:

33

- 34 the number of flares dependent on serum urate levels (IMS study)
- the proportion of people of people in each serum urate level band who were non-responsive (e.g., had a serum urate level above 360 micromol/L [6mg/dl]) (based on pooled data from FACT and APEX trials^{10,100}).

1 The IMS study was an unpublished study on the economic assessment of febuxostat in the 2 management of gout. The committee acknowledged there were additional limitations in 3 conjunction to the study being unpublished. Mainly, that 77% of the UK data set, and 51% of 4 the overall data set linking serum urate levels and the number of gout flares expected was 5 discarded. However, no additional evidence was available and therefore this data was used 6 to estimate the cost of flares for the remainder of the year.

7

8 The committee selected the FAST trial as the base case for the proportion of people 9 achieving target serum urate levels due to the more applicable population or treatment 10 strategy when compared to the other trials. FAST was selected over Doherty because 11 Doherty had a mixed treatment strategy where the majority of people received allopurinol. 12 Separate data was not available for the proportion of people achieving target serum urate 13 levels for allopurinol and febuxostat. The FAST trial was selected over the FORWARD trial 14 because the FAST trial was more representative of the UK gout population and had a

15 significantly larger sample size. In addition, the FORWARD trial only included people without 16 CKD (or CKD stages 1-2).

17

18 Data for the number of flares people experienced based on their serum urate levels and the 19 proportion of non-responsive people in each serum urate level band is presented in Table 59

20 and Table 60.

21 Table 59: Number of flares each month dependent on serum urate levels

	Number of flares per month according to serum urate level band
<6mg/dl	0.0874
≥6mg/dl and <8mg/dl	0.0989
≥8mg/dl and <10mg/dl	0.1085
≥10mg/dl	0.1161

22 Source: Unpublished IMS study

23 Table 60: Proportion on non-responsive people in each serum urate level band

Drug	≥6mg/dl and <8mg/dl	≥8mg/dl and <10mg/dl	≥10mg/dl
Allopurinol	79.00%	21.30%	4.60%
Febuxostat 80mg	74.10%	21.30%	4.60%
Febuxostat 120mg	67.20%	29.50%	3.30%

24 Source: Pooled data from the FACT and APEX trials 10,100 (trial end points at 52 and 28 weeks respectively)

25

26 The mean number of flares experienced for each serum urate level category was calculated 27 as follows:

28

29 <6mg/dl

30

31 $Prop_{\geq 6mg/dl} \times No.flares_{\geq 6mg/dl}$

32

33 ≥6mg/dl and <8mg/dl

34

35 $(1 - Prop._{\geq 6mg/dl}) \times Prop. no \ respone_{\geq 6mg/dl \ and \ \leq 8mg/dl} \times No. \ flares_{\geq 6mg/dl \ and \ \leq 8mg/dl}$

1 ≥8mg/dl and <10mg/dl

2

 $3 \ \left(1 - Prop._{\geq 6mg/dl}\right) \times Prop.\,no\,\,respone_{\geq 8mg/dl\,\,and\,\,< 10mg/dl} \times No.\,flares_{\geq 8mg/dl\,\,and\,\,< 10mg/dl}$

4 5 ≥**10mg/dl**

6

7 $(1 - Prop._{\geq 6mg/dl}) \times Prop. no \ respone_{\geq 10mg/dl} \times No. \ flares_{\geq 10mg/dl}$

8

9 Where Prop. is proportion.

10

- 11 For example, for ≥8mg/dl and <10mg/dl, this reads as:
- 12 One minus the probability of achieving target serum urate levels (less than 360 micromol/L
- 13 [6mg/dl]), multiplied by the proportion of non-responders to treatment for those people with
- 14 serum urate levels of ≥8mg/dl and <10mg/dl, multiplied by the number of flares for people
- 15 with a serum urate level of ≥8mg/dl and <10mg/dl.

16

- 17 The mean number of flares calculated for each serum urate level band (<6mg/dl ≥10mg/dl,
- 18 as detailed above) were summed together and multiplied by nine to obtain the total number
- 19 of gout flares experienced for the remainder of the year. These are presented in Table 61.

20 Table 61: Mean number of flares experienced for the remainder of the year

	Number of flares
Allopurinol	0.8041
Febuxostat	0.7905

21

- 22 The mean number of flares presented in Table 61 were multiplied by the cost of a gout flare
- 23 to obtain the total cost of gout flares for the remainder of the year for each dose of allopurinol
- 24 and febuxostat. Total costs gout flare cost for the remainder of the year for allopurinol and
- 25 febuxostat were calculated by weighting the cost for each drug dosage by the proportion of
- 26 people receiving each dose and summing these values together.

27

28 Scenario analyses

- 30 A total of 21 different scenarios were run for the costing analysis. Details of these are
- 31 provided below.
- 32 Scenario 1
- 33 Scenario 1 through to Scenario 8 used all base case data inputs and the cost of a gout flare
- 34 was varied with those reported in Table 45.
- 35 In Scenario 1 the cost of a gout flare used in the analysis was £30.48.
- 36 Scenario 2
- 37 In Scenario 2 the cost of a gout flare used in the analysis was £55.60.

1 Scenario 3

2 In Scenario 3 the cost of a gout flare used in the analysis was £28.45.

3 Scenario 4

4 In scenario 4 the cost of a gout flare used in the analysis was £53.58.

5 Scenario 5

6 In scenario 5 the cost of a gout flare used in the analysis was £29.57.

7 Scenario 6

8 In scenario 6 the cost of a gout flare used in the analysis was £54.55.

9 Scenario 7

10 In scenario 7 the cost of a gout flare used in the analysis was £27.19.

11 Scenario 8

12 In scenario 8 the cost of a gout flare used in the analysis was £52.17.

13 Scenario 9

- 14 In scenario 9 data for the proportion of people receiving each drug was obtained from the
- 15 FORWARD trial²⁸. Data from the FORWARD²⁸ trial was used as an alternative data source
- 16 for the proportion of people receiving each drug dose and the proportion of people achieving
- 17 target serum urate levels due to the uncertainty surrounding these data inputs. This scenario
- 18 analysis was conducted because, in general, the committee noted care for people with gout
- 19 is sub-optimal, and it is therefore difficult know what proportion of people require what dose
- 20 of drug to achieve target serum urate levels.
- 21 The committee acknowledged that the time horizon for the FORWARD trial²⁸ was 36 weeks
- 22 and therefore shorter than the time horizon of our costing analysis. However, people will
- 23 achieve target serum urate levels within one month if they are on the correct dose of ULT.
- 24 The FORWARD trial employed a treat-to-target management strategy but because the
- 25 maximum dose of allopurinol in the study was 600mg (as opposed to 900mg in the FAST
- 26 trial) all people in the trial would have been up titrated to the maximum dose of allopurinol
- 27 within the 36-week time horizon.
- 28 Data for the proportion of people receiving each drug dosage in the FORWARD trial²⁸ is
- 29 presented in Table 62.

30 Table 62: The proportion of people receiving allopurinol and febuxostat from the 31 FORWAD trial

Drug and drug dosage	Proportion of people receiving each drug ^(a)	Base case values ^(b)
Allopurinol 100mg	17.80%	10.00%
Allopurinol 200mg	25.60%	23.30%
Allopurinol 300mg	43.30%	50.90%
Allopurinol 400mg	7.80%	11.90%
Allopurinol 500mg	2.22%	2.73%
Allopurinol 600mg	3.30%	0.43%
Allopurinol 700mg	0.00%	0.35%

Drug and drug dosage	Proportion of people receiving each drug ^(a)	Base case values ^(b)
Allopurinol 800mg	0.00%	0.23%
Allopurinol 900mg	0.00%	0.16%
Febuxostat 80mg	78.30%	97.50%
Febuxostat 120mg	21.70%	2.50%

1 Sources:(a) FORWARD trial²⁸

(b) FAST trial⁷⁸. 3.9% of people received a dose of 500mg or more. It was assumed 70% of the 3.9% of people received 500mg of allopurinol, 11% received 600mg, 9% received 700mg, 6% received 800mg, and 4% received 900mg

4 5

 $\bar{3}$

6 Data for the number of people achieving target serum urate levels was also obtained from 7 this trial with 61% of people receiving allopurinol achieving target serum urate levels and 8 78% of people receiving febuxostat achieving target serum urate levels.

9 Of note, less people achieved target serum urate levels in the FORWARD trial²⁸ for both allopurinol and febuxostat compared to the base case (FAST trial⁷⁸). In addition, more people received 120mg febuxostat (21.70% compared to 2.50%) and nobody received a dose of more than 600mg allopurinol.

13

14 In Scenario 9 the lowest cost of a gout flare was used (£27.19). Apart from these differences, all other data inputs where the same as the base case analysis.

16 Scenario 10

17 Scenario 10 was the same as Scenario 9 with exception that the highest cost of a gout flare 18 was used in this scenario analysis (£55.60).

19 **Scenario 11**

- 20 In Scenario 11 data on the proportion of people receiving each drug and the proportion of
- 21 people achieving target serum urate levels was the same as the base case (FAST trial⁷⁸).
- 22 The lowest cost of a gout flare was used in the analysis (£27.19). However, the average
- 23 number of flares for allopurinol for the first 3 months of treatment was obtained from the
- 24 FACT and APEX trial (0.917)^{10,100}.

25 **Scenario 12**

- 26 Scenario 12 used the highest cost for a gout flare (£55.60) but in all other aspects was
- 27 identical to Scenario 11.

28 Scenario 13

- 29 This scenario analysis used all the same data inputs as Scenario 9 (FORWARD trial²⁸ data
- 30 for the proportion of people receiving each drug dosage [Table 62] and achieving target
- 31 serum urate levels, and the lowest cost for a gout flare [£27.19]). However, in this scenario
- 32 the average number of flares for allopurinol was obtained from the FACT and APEX study
- 33 (0.917)^{10,100}.

34 Scenario 14

- 35 Scenario 14 was identical to Scenario 13 apart from the fact the highest cost of a gout flare
- 36 (£55.60) was used in this analysis.

1 Scenario 15

- 2 Scenario 15 used the pooled data from the FACT and APEX trial 10,100 (as used in the
- 3 previous NICE TA) to obtain the proportion of people receiving each dose of allopurinol and
- 4 febuxostat, the proportion of people achieving target serum urate levels, and the average
- 5 number of flares in the first three months of treatment. In this analysis people received a
- 6 fixed dose of 300mg allopurinol. The proportion of people receiving each drug dose is
- 7 reported in Table 63.

8 Table 63: The proportion of people receiving allopurinol and febuxostat from the FACT 9 and APEX trial

Drug and drug dosage	Proportion of people receiving each drug
Allopurinol (fixed dose 300mg)	100.0%
Febuxostat 80mg	49.75%
Febuxostat 120mg	50.25%

- 10 Source: FACT and APEX trial 10,100
- 11 In the FACT and APEX trial 10,100, 38% of people achieved target serum urate levels receiving
- 12 a fixed dose of 300mg allopurinol, 73% of people achieved target serum urate levels
- 13 receiving 80mg febuxostat, and 79% of people achieved target serum urate levels receiving
- 14 120mg of febuxostat.
- 15 In this scenario the lowest cost of a gout flare was used £27.19.

16 Scenario 16

- 17 This scenario was identical to Scenario 15 except in this analysis the highest cost for a gout
- 18 flare was used (£55.60).

19 **Scenario 17**

- 20 Scenario 17 used data from the Doherty trial²⁹ to obtain the proportion of people receiving
- 21 allopurinol. The Doherty trial only provided data for the proportion of people receiving
- 22 allopurinol because this study assessed the cost effectiveness of a treat-to-target
- 23 management strategy where the majority of the trial population received allopurinol. In our
- 24 costing analysis, we used data for the proportion of people receiving allopurinol in the treat-
- 25 to-target management arm at one year as to align with our recommendations.
- 26 The committee acknowledged that although the Doherty trial specified a target serum urate
- 27 level of 360 micromol/L, a large proportion of people (87.82%) also achieved target serum
- 28 urate levels of less than 300micromol/L at one year (5mg/dl). Of note, the target serum urate
- 29 level in the FAST⁷⁸, FORWARD²⁸, and FACT & APEX trials 10,100 was less than 360
- 30 micromol/L (6mg/dl). In general, the committee noted that it is easier to obtain a target serum
- 31 urate level of less than 360 micromol/L, as opposed to less than 300 micromol/L, because
- 32 serum urate levels do not need to fall as much.
- 33 The committee discussed that the high proportion of people obtaining a target serum urate
- 34 level of less than 360 micromol/L and less than 300 micromol/L (94.96% and 87.82%
- 35 respectively) in the Doherty trial likely explain why higher doses of allopurinol were received
- 36 in this study as compared with the FAST⁷⁸ and FORWARD²⁸ trials. Although, our
- 37 recommendations recommend a target serum urate level of less than 360 micromol/L. We
- 38 also stipulated that for people who have tophi or chronic gouty arthritis, or for people who
- 39 continue to have ongoing frequent flares despite having a serum urate level below
- 40 360 micromol/litre, a target serum urate level of less than 300 micromol/L may be

- 1 appropriate. Therefore, to account for this and to vary the proportions of people receiving
- 2 different doses of allopurinol we used the proportion of people receiving different doses of
- 3 allopurinol at one year in the treat-to-target arm from the Doherty trial²⁹.
- 4 In general, the committee noted the proportion of people receiving different doses of
- 5 allopurinol and achieving target serum urate levels likely falls between the range of doses
- 6 observed in the FAST⁷⁸ and Doherty²⁹ trials, whereby more people may require higher doses
- 7 of allopurinol than observed in the FAST trial⁷⁸. However, the committee emphasised that in
- 8 clinical practice, once employing a treat-to-target management strategy, it is easy and simple
- 9 to up titrate people to higher doses of allopurinol when needed.
- 10 For this scenario analysis, the proportion of people receiving febuxostat was obtained from
- 11 the FAST⁷⁸ trial in addition to the proportion of people achieving target serum urate levels.
- 12 In Doherty²⁹ it was noted 53% of people received 500mg or more of allopurinol. Therefore, as
- 13 was done in the base case analysis, we assumed 70% of the 53% of people received 500mg
- 14 of allopurinol, 11% received 600mg, 9% received 700mg, 6% received 800mg, and 4%
- 15 received 900mg. The proportion of people receiving each drug is detailed in Table 64.

16

17 Table 64: The proportion of people receiving allopurinol from the Doherty trial and 18 febuxostat from the FAST trial

Drug and drug dosage	Proportion of people receiving each drug ^(a)	Base case values ^(b)
Allopurinol 100mg	0.49%	10.00%
Allopurinol 200mg	2.96%	23.30%
Allopurinol 300mg	16.75%	50.90%
Allopurinol 400mg	27.09%	11.90%
Allopurinol 500mg	36.90%	2.73%
Allopurinol 600mg	5.80%	0.43%
Allopurinol 700mg	4.74%	0.35%
Allopurinol 800mg	3.16%	0.23%
Allopurinol 900mg	2.11%	0.16%
Febuxostat 80mg	97.50%	97.50%
Febuxostat 120mg	2.50%	2.50%

19 Source: (a) Doherty trial ²⁹ and FAST trial for the proportion of people receiving febuxostat⁷⁸ 20 21

(b) FAST trial⁷⁸. 3.9% of people received a dose of 500mg or more. It was assumed 70% of the 3.9% of people received 500mg of allopurinol, 11% received 600mg, 9% received 700mg, 6% received 800mg, and 4% received 900mg

- 24 This scenario analysis used the average number of flares for allopurinol from Borstad 2004¹⁷ 25 and the lowest cost of a gout flare (£27.19).
- 26 **Scenario 18**
- 27 This scenario was identical to Scenario 17 but the highest cost for a gout flare was used
- 28 (£55.60) as opposed to the lowest cost for a gout flare.

1 Scenario 19

- 2 Scenario 19 was identical to Scenario 17 except the proportion of people receiving
- 3 febuxostat and the proportion of people obtaining target serum urate levels was taken from
- 4 the FORWARD trial²⁸.
- 5 Overall, this scenario analysis used the Doherty trial for the proportion of people receiving
- 6 allopurinol, the FORWARD trial²⁸ for the proportion of people receiving febuxostat and
- 7 achieving target serum urate levels, the average number of flares for allopurinol was taken
- 8 Borstad 2004¹⁷ and the lowest cost of a gout flare was used (£27.19). The proportion of
- 9 people receiving each drug is detailed in Table 65.

10 Table 65: The proportion of people receiving allopurinol from the Doherty trial and febuxostat from the FORWARD trial

Drug and drug dosage	Proportion of people receiving each drug
Allopurinol 100mg	0.49%
Allopurinol 200mg	2.96%
Allopurinol 300mg	16.75%
Allopurinol 400mg	27.09%
Allopurinol 500mg	36.90%
Allopurinol 600mg	5.80%
Allopurinol 700mg	4.74%
Allopurinol 800mg	3.16%
Allopurinol 900mg	2.11%
Febuxostat 80mg	78.30%
Febuxostat 120mg	21.70%

12 Source: Doherty trial 29 and FORWARD trial28

13

14 Scenario 20

- 15 This Scenario used the highest cost for a gout flare (£55.60) but apart from this was identical to Scenario 19.
- 17 **Scenario 21**
- 18 Scenario 21 was the same as the base case analysis and used the following data; the FAST
- 19 trial⁷⁸ data for the proportion of people receiving each drug dosage and achieving target
- 20 serum urate levels and Borstad 2004¹⁷ for the average number of flares for allopurinol. The
- 21 lowest cost of a gout flare settings were used, as in Scenario 7, but differed in that it
- 22 assumed 50% of people go to A&E for a hospital treated flare as opposed to 100% used in
- 23 all other analyses.

1 Results

- 2 A summary of the results are presented in Table 66. The base case data inputs for Scenario 1 Scenario 8 include the proportion of people
- 3 receiving each drug dosage and achieving target serum urate levels from the FAST trial⁷⁸, the number of gout flares for the first three months of
- 4 treatment for allopurinol taken from Borstad¹⁷, and the number of flares from the first three months of treatment for febuxostat taken from the FACT
- 5 and APEX trials 10,100. Scenarios 1, 3, 5 and 7 are the base case scenarios when 1% of people receive hospital treatment for a gout flare and
- 6 scenarios 2, 4, 6 and 8 are the base case scenarios when 5% of people receive hospital treatment for a gout flare.

7 Table 66: Results summary

Scenario	Scenario description	Total cost allopurinol	Total cost febuxostat	Difference in cost (febuxostat vs allopurinol)	Cheapest intervention
Scenario 1, 3, 5, 7	Base case data inputs and the cost of a gout flare of £27.19 to £30.48	£139.73 to £144.36	£134.16 to £140.49	-£5.57 to -£3.88	Febuxostat
Scenario 2, 4, 6, 8	Base case data inputs and the cost of a gout flare of £52.17 to £55.60	£174.89 to £179.73	£182.17 to £188.77	£7.28 to £9.04	Allopurinol
Scenario 9	FORWARD trial ²⁸ data for the proportion of people receiving each drug dose and achieving target serum urate levels. Lowest cost of a gout flare (£27.19)	£132.77	£189.89	£57.12	Allopurinol
Scenario 10	FORWARD trial data ²⁸ for the proportion of people receiving each drug dose and achieving target serum urate levels. Highest cost of a gout flare (£55.60)	£173.64	£247.52	£73.87	Allopurinol
Scenario 11	FAST trial ⁷⁸ data (base case) for the proportion of people receiving each drug dose and achieving target serum urate levels. The average number of flares for allopurinol for the first 3 months was obtained from the FACT and APEX trial ^{10,100} . Lowest cost of a gout flare (£27.19)	£149.72	£134.16	-£15.56	Febuxostat
Scenario 12	FAST trial ⁷⁸ data (base case) for the proportion of people receiving each drug dose and achieving target serum urate levels. The average number of flares for allopurinol for the first 3 months was obtained from the FACT and APEX trial ^{10,100} . Highest cost of a gout flare (£55.60)	£200.16	£188.77	-£11.39	Febuxostat

Scenario	Scenario description	Total cost allopurinol	Total cost febuxostat	Difference in cost (febuxostat vs allopurinol)	Cheapest intervention
Scenario 13	FORWARD trial ²⁸ data for the proportion of people receiving each drug dose and achieving target serum urate levels. The average number of flares for allopurinol for the first 3 months was obtained from the FACT and APEX trial ^{10,100} . Lowest cost of a gout flare (£27.19)	£142.76	£189.89	£47.13	Allopurinol
Scenario 14	FORWARD trial ²⁸ data for the proportion of people receiving each drug dose and achieving target serum urate levels. The average number of flares for allopurinol for the first 3 months was obtained from the FACT and APEX trial ^{10,100} . Highest cost of a gout flare (£55.60)	£194.08	£247.52	£53.44	Allopurinol
Scenario 15	FACT and APEX trial ^{10,100} for the proportion of people receiving each drug dose, achieving target serum urate levels, and the average number of flares for allopurinol for the first 3 months. Lowest cost of a gout flare (£27.19)	£113.85	£271.86	£158.01	Allopurinol
Scenario 16	FACT and APEX trial ^{10,100} for the proportion of people receiving each drug dose, achieving target serum urate levels, and the average number of flares for allopurinol for the first 3 months. Highest cost of a gout flare (£55.60)	£164.44	£333.02	£168.58	Allopurinol
Scenario 17	Doherty trial ²⁹ for the proportion of people receiving different doses of allopurinol. FAST trial ⁷⁸ for the proportion of people receiving different doses of febuxostat and achieving target serum urate levels. Lowest cost of a gout flare (£27.19)	£187.68	£134.16	-£53.52	Febuxostat
Scenario 18	Doherty trial ²⁹ for the proportion of people receiving different doses of allopurinol. FAST trial ⁷⁸ for the proportion of people receiving different doses of febuxostat and achieving target serum urate levels. Highest cost of a gout flare (£55.60)	£233.88	£188.77	-£45.11	Febuxostat
Scenario 19	Doherty trial ²⁹ for the proportion of people receiving different doses of allopurinol. FORWARD trial ²⁸ for the proportion of people receiving different doses of febuxostat	£188.51	£189.89	£1.38	Allopurinol

Scenario	Scenario description	Total cost allopurinol	Total cost febuxostat	Difference in cost (febuxostat vs allopurinol)	Cheapest intervention
	and achieving target serum urate levels. Lowest cost of a gout flare (£27.19)				
Scenario 20	Doherty trial ²⁹ for the proportion of people receiving different doses of allopurinol. FORWARD trial ²⁸ for the proportion of people receiving different doses of febuxostat and achieving target serum urate levels. Highest cost of a gout flare (£55.60)	£235.59	£247.52	£11.93	Allopurinol
Scenario 21	Base case data inputs and 50% of people go to A&E for a hospital treated flare as opposed to 100%. Lowest cost of a gout flare settings for all additional cost of a gout flare inputs.	£140.42	£135.10	-£5.32	Febuxostat

2 Individual Scenario analysis results

- 3 The breakdown of results for the individual scenario analyses are presented below.
- 4 Scenario 1 Base case data inputs and the cost of a gout flare of £30.48

5 Table 67: Scenario 1 results

Drug and drug dosage	Trial weighting	ULT cost 1 year	Prophylaxis	Total drug cost with weighting	Initiation & up titration costs	Cost of flares in the first 3 months	Cost of flares from up titration	Probability of a flare post 3 months	Cost of a flare post 3 months
Allopurinol 100mg	10.0%	£13.82	£3.69	£1.75	£3.42	£17.37	£0.00	80%	£24.51
Allopurinol 200mg	23.30%	£26.48	£7.39	£7.89	£11.35		£0.00		
Allopurinol 300mg	50.90%	£20.18	£11.08	£15.91	£32.19		£0.00		
Allopurinol 400mg	11.90%	£38.21	£14.77	£6.30	£9.25		£0.55		
Allopurinol 500mg	2.73%	£39.67	£18.46	£1.59	£5.65		£0.25		
Allopurinol 600mg	0.43%	£35.35	£22.16	£0.25	£4.38		£0.06		

Drug and drug dosage	Trial weighting	ULT cost 1 year	Prophylaxis	Total drug cost with weighting	Initiation & up titration costs	Cost of flares in the first 3 months	Cost of flares from up titration	Probability of a flare post 3 months	Cost of a flare post 3 months
Allopurinol 700mg	0.35%	£42.26	£25.85	£0.24	£0.43		£0.07		
Allopurinol 800mg	0.23%	£48.01	£29.54	£0.18	£0.32		£0.05		
Allopurinol 900mg	0.16%	£45.49	£33.23	£0.12	£0.23		£0.04		
Febuxostat 80mg	97.50%	£37.15	£3.69	£39.82	£33.32	£34.17	£0.00	79%	£24.09
Febuxostat 120mg	2.50%	£294.18	£7.39	£7.54	£1.22	£47.12	£0.00	79%	£24.10
Allopurinol all				£32.24	£67.21	£17.37	£1.03		£24.51
Febuxostat all				£47.36	£34.54	£34.49	£0.00		£24.09

¹ The total costs of one year of treatment with allopurinol were £144.36 and the total costs for Febuxostat were £140.49

1 Scenario 2 – Base case data inputs and the cost of a gout flare of £55.60

2 Table 68: Scenario 2 results

Drug and drug dosage	Trial weighting	ULT cost 1 year	Prophylaxis	Total drug cost with weighting	Initiation & up titration costs	Cost of flares in the first 3 months	Cost of flares from up titration	Probability of a flare post 3 months	Cost of a flare post 3 months
Allopurinol 100mg	10.0%	£13.82	£3.69	£1.75	£3.42	£31.69	£0.00	80%	£44.71
Allopurinol 200mg	23.30%	£26.48	£7.39	£7.89	£11.35		£0.00		
Allopurinol 300mg	50.90%	£20.18	£11.08	£15.91	£32.19		£0.00		
Allopurinol 400mg	11.90%	£38.21	£14.77	£6.30	£9.25		£1.01		
Allopurinol 500mg	2.73%	£39.67	£18.46	£1.59	£5.65		£0.46		
Allopurinol 600mg	0.43%	£35.35	£22.16	£0.25	£4.38		£0.11		
Allopurinol 700mg	0.35%	£42.26	£25.85	£0.24	£0.43		£0.12		
Allopurinol 800mg	0.23%	£48.01	£29.54	£0.18	£0.32		£0.10		
Allopurinol 900mg	0.16%	£45.49	£33.23	£0.12	£0.23		£0.08		
Febuxostat 80mg	97.50%	£37.15	£3.69	£39.82	£33.32	£62.33	£0.00	79%	£43.95
Febuxostat 120mg	2.50%	£294.18	£7.39	£7.54	£1.22	£85.96	£0.00	79%	£43.96
Allopurinol all				£32.24	£67.21	£31.69	£1.87		£44.71
Febuxostat all				£47.36	£34.54	£62.95	£0.00		£43.95

³ The total cost of allopurinol for one year of treatment was £179.73 and the total cost for febuxostat was £188.77

1 Scenario 3 – Base case data inputs and the cost of a gout flare of £28.45

2 Table 69: Scenario 3 results

Drug and drug dosage	Trial weighting	ULT cost 1 year	Prophylaxis	Total drug cost with weighting	Initiation & up titration costs	Cost of flares in the first 3 months	Cost of flares from up titration	Probability of a flare post 3 months	Cost of a flare post 3 months
Allopurinol 100mg	10.0%	£13.82	£3.69	£1.75	£3.42	£16.22	£0.00	80%	£22.88
Allopurinol 200mg	23.30%	£26.48	£7.39	£7.89	£11.35		£0.00 £0.00 £0.51		
Allopurinol 300mg	50.90%	£20.18	£11.08	£15.91	£32.19				
Allopurinol 400mg	11.90%	£38.21	£14.77	£6.30	£9.25				
Allopurinol 500mg	2.73%	£39.67	£18.46	£1.59	£5.65		£0.24		
Allopurinol 600mg	0.43%	£35.35	£22.16	£0.25	£4.38		£0.06		
Allopurinol 700mg	0.35%	£42.26	£25.85	£0.24	£0.43		£0.06		
Allopurinol 800mg	0.23%	£48.01	£29.54	£0.18	£0.32		£0.05		
Allopurinol 900mg	0.16%	£45.49	£33.23	£0.12	£0.23		£0.04		
Febuxostat 80mg	97.50%	£37.15	£3.69	£39.82	£33.32	£31.90	£0.00	79%	£22.49
Febuxostat 120mg	2.50%	£294.18	£7.39	£7.54	£1.22	£43.99	£0.00	79%	£22.50
Allopurinol all				£32.24	£67.21	£16.22	£0.96		£22.88
Febuxostat all				£47.36	£34.54	£32.20	£0.00		£22.49

³ The total cost of allopurinol for one year of treatment was £141.51 and the total cost for febuxostat was £136.59.

1 Scenario 4 – Base case data inputs and the cost of a gout flare of £53.58

2 Table 70: Scenario 4 results

Drug and drug dosage	Trial weighting	ULT cost 1 year	Prophylaxis	Total drug cost with weighting	Initiation & up titration costs	Cost of flares in the first 3 months	Cost of flares from up titration	Probability of a flare post 3 months	Cost of a flare post 3 months
Allopurinol 100mg	10.0%	£13.82	£3.69	£1.75	£3.42	£30.54	£0.00	80%	£43.08
Allopurinol 200mg	23.30%	£26.48	£7.39	£7.89	£11.35		£0.00		
Allopurinol 300mg	50.90%	£20.18	£11.08	£15.91	£32.19		£0.00		
Allopurinol 400mg	11.90%	£38.21	£14.77	£6.30	£9.25		£0.97		
Allopurinol 500mg	2.73%	£39.67	£18.46	£1.59	£5.65		£0.44		
Allopurinol 600mg	0.43%	£35.35	£22.16	£0.25	£4.38		£0.10		
Allopurinol 700mg	0.35%	£42.26	£25.85	£0.24	£0.43		£0.11		
Allopurinol 800mg	0.23%	£48.01	£29.54	£0.18	£0.32		£0.10		
Allopurinol 900mg	0.16%	£45.49	£33.23	£0.12	£0.23		£0.08		
Febuxostat 80mg	97.50%	£37.15	£3.69	£39.82	£33.32	£60.06	£0.00	79%	£42.35
Febuxostat 120mg	2.50%	£294.18	£7.39	£7.54	£1.22	£82.83	£0.00	79%	£42.36
Allopurinol all				£32.24	£67.21	£30.54	£1.80		£43.08
Febuxostat all				£47.36	£34.54	£60.63	£0.00		£42.35

³ The total cost of allopurinol for one year of treatment was £176.87 and the total cost for febuxostat was £184.88.

1 Scenario 5 – Base case data inputs and the cost of a gout flare of £29.57

2 Table 71: Scenario 5 results

Drug and drug dosage	Trial weighting	ULT cost 1 year	Prophylaxis	Total drug cost with weighting	Initiation & up titration costs	Cost of flares in the first 3 months	Cost of flares from up titration	Probability of a flare post 3 months	Cost of a flare post 3 months
Allopurinol 100mg	10.0%	£13.82	£3.69	£1.75	£3.42	£16.86	£0.00	80%	£23.78
Allopurinol 200mg	23.30%	£26.48	£7.39	£7.89	£11.35		£0.00		
Allopurinol 300mg	50.90%	£20.18	£11.08	£15.91	£32.19		£0.00		
Allopurinol 400mg	11.90%	£38.21	£14.77	£6.30	£9.25		£0.53		
Allopurinol 500mg	2.73%	£39.67	£18.46	£1.59	£5.65	£0.25	£0.25		
Allopurinol 600mg	0.43%	£35.35	£22.16	£0.25	£4.38		£0.06		
Allopurinol 700mg	0.35%	£42.26	£25.85	£0.24	£0.43		£0.06		
Allopurinol 800mg	0.23%	£48.01	£29.54	£0.18	£0.32		£0.05		
Allopurinol 900mg	0.16%	£45.49	£33.23	£0.12	£0.23		£0.04		
Febuxostat 80mg	97.50%	£37.15	£3.69	£39.82	£33.32	£33.15	£0.00	79%	£23.38
Febuxostat 120mg	2.50%	£294.18	£7.39	£7.54	£1.22	£45.72	£0.00	79%	£23.38
Allopurinol all				£32.24	£67.21	£16.86	£1.00		£23.78
Febuxostat all				£47.36	£34.54	£33.47	£0.00		£23.38

³ The total cost of allopurinol for one year of treatment was £143.09 and the total cost for febuxostat was £138.74.

1 Scenario 6 – Base case data inputs and the cost of a gout flare of £54.55

2 Table 72: Scenario 6 results

Drug and drug dosage	Trial weighting	ULT cost 1 year	Prophylaxis	Total drug cost with weighting	Initiation & up titration costs	Cost of flares in the first 3 months	Cost of flares from up titration	Probability of a flare post 3 months	Cost of a flare post 3 months
Allopurinol 100mg	10.0%	£13.82	£3.69	£1.75	£3.42	£31.10	£0.00	80%	£43.87
Allopurinol 200mg	23.30%	£26.48	£7.39	£7.89	£11.35		£0.00		
Allopurinol 300mg	50.90%	£20.18	£11.08	£15.91	£32.19		£0.00		
Allopurinol 400mg	11.90%	£38.21	£14.77	£6.30	£9.25		£0.99		
Allopurinol 500mg	2.73%	£39.67	£18.46	£1.59	£5.65	£0.45	£0.45		
Allopurinol 600mg	0.43%	£35.35	£22.16	£0.25	£4.38		£0.11		
Allopurinol 700mg	0.35%	£42.26	£25.85	£0.24	£0.43		£0.12		
Allopurinol 800mg	0.23%	£48.01	£29.54	£0.18	£0.32		£0.10		
Allopurinol 900mg	0.16%	£45.49	£33.23	£0.12	£0.23		£0.08		
Febuxostat 80mg	97.50%	£37.15	£3.69	£39.82	£33.32	£61.15	£0.00	79%	£43.12
Febuxostat 120mg	2.50%	£294.18	£7.39	£7.54	£1.22	£84.34	£0.00	79%	£43.13
Allopurinol all				£32.24	£67.21	£31.10	£1.84		£43.87
Febuxostat all				£47.36	£34.54	£61.73	£0.00		£43.12

³ The total cost of allopurinol for one year of treatment was £178.25 and the total cost for febuxostat was £186.75.

1 Scenario 7 – Base case data inputs and the cost of a gout flare of £27.19

2 Table 73: Scenario 7 results

Drug and drug dosage	Trial weighting	ULT cost 1 year	Prophylaxis	Total drug cost with weighting	Initiation & up titration costs	Cost of flares in the first 3 months	Cost of flares from up titration	Probability of a flare post 3 months	Cost of a flare post 3 months
Allopurinol 100mg	10.0%	£13.82	£3.69	£1.75	£3.42	£15.50	£0.00	80%	£21.86
Allopurinol 200mg	23.30%	£26.48	£7.39	£7.89	£11.35		£0.00		
Allopurinol 300mg	50.90%	£20.18	£11.08	£15.91	£32.19		£0.00		
Allopurinol 400mg	11.90%	£38.21	£14.77	£6.30	£9.25		£0.49		
Allopurinol 500mg	2.73%	£39.67	£18.46	£1.59	£5.65		£0.23		
Allopurinol 600mg	0.43%	£35.35	£22.16	£0.25	£4.38		£0.05		
Allopurinol 700mg	0.35%	£42.26	£25.85	£0.24	£0.43		£0.06		
Allopurinol 800mg	0.23%	£48.01	£29.54	£0.18	£0.32		£0.05		
Allopurinol 900mg	0.16%	£45.49	£33.23	£0.12	£0.23		£0.04		
Febuxostat 80mg	97.50%	£37.15	£3.69	£39.82	£33.32	£30.48	£0.00	79%	£21.49
Febuxostat 120mg	2.50%	£294.18	£7.39	£7.54	£1.22	£42.03	£0.00	79%	£21.50
Allopurinol all	Allopurinol all			£32.24	£67.21	£15.50	£0.92		£21.86
Febuxostat all				£47.36	£34.54	£30.77	£0.00		£21.49

⁴ The total cost of allopurinol for one year of treatment was £139.73 and the total cost for febuxostat was £134.16.

1 Scenario 8 – Base case data inputs and the cost of a gout flare of £52.17

2 Table 74: Scenario 8 results

Drug and drug dosage	Trial weighting	ULT cost 1 year	Prophylaxis	Total drug cost with weighting	Initiation & up titration costs	Cost of flares in the first 3 months	Cost of flares from up titration	Probability of a flare post 3 months	Cost of a flare post 3 months
Allopurinol 100mg	10.0%	£13.82	£3.69	£1.75	£3.42	£29.74	£0.00	80%	£41.95
Allopurinol 200mg	23.30%	£26.48	£7.39	£7.89	£11.35		£0.00		
Allopurinol 300mg	50.90%	£20.18	£11.08	£15.91	£32.19		£0.00		
Allopurinol 400mg	11.90%	£38.21	£14.77	£6.30	£9.25		£0.94		
Allopurinol 500mg	2.73%	£39.67	£18.46	£1.59	£5.65		£0.43		
Allopurinol 600mg	0.43%	£35.35	£22.16	£0.25	£4.38		£0.10		
Allopurinol 700mg	0.35%	£42.26	£25.85	£0.24	£0.43		£0.11		
Allopurinol 800mg	0.23%	£48.01	£29.54	£0.18	£0.32		£0.09		
Allopurinol 900mg	0.16%	£45.49	£33.23	£0.12	£0.23		£0.07		
Febuxostat 80mg	97.50%	£37.15	£3.69	£39.82	£33.32	£58.48	£0.00	79%	£41.24
Febuxostat 120mg	2.50%	£294.18	£7.39	£7.54	£1.22	£80.65	£0.00	79%	£41.24
Allopurinol all				£32.24	£67.21	£29.74	£1.76		£41.95
Febuxostat all				£47.36	£34.54	£59.03	£0.00		£41.24

³ The total cost of allopurinol for one year of treatment was £174.89 and the total cost for febuxostat was £182.17.

- 1 Scenario 9 FORWARD trial data for the proportion of people receiving each drug and achieving target serum urate levels. Lowest cost
- 2 of a gout flare (£27.19)

3 Table 75: Scenario 9 results

Drug and drug dosage	Trial weighting	ULT cost 1 year	Prophylaxis	Total drug cost with weighting	Initiation & up titration costs	Cost of flares in the first 3 months	Cost of flares from up titration	Probability of a flare post 3 months	Cost of a flare post 3 months
Allopurinol 100mg	17.80%	£13.82	£3.69	£3.12	£6.08	£15.50	£0.00	83%	£22.70
Allopurinol 200mg	25.60%	£26.48	£7.39	£8.67	£12.47		£0.00		
Allopurinol 300mg	43.30%	£20.18	£11.08	£13.54	£27.38		£0.00		
Allopurinol 400mg	7.80%	£38.21	£14.77	£4.13	£6.07		£0.32		
Allopurinol 500mg	2.22%	£39.67	£18.46	£1.29	£3.96		£0.18		
Allopurinol 600mg	3.30%	£35.35	£22.16	£1.90	£5.06		£0.41		
Allopurinol 700mg	0.00%	£42.26	£25.85	£0.00	£0.00		£0.00		
Allopurinol 800mg	0.00%	£48.01	£29.54	£0.00	£0.00		£0.00		
Allopurinol 900mg	0.00%	£45.49	£33.23	£0.00	£0.00		£0.00		
Febuxostat 80mg	78.30%	£37.15	£3.69	£31.98	£26.76	£30.48	£0.00	81%	£22.15
Febuxostat 120mg	21.70%	£294.18	£7.39	£65.44	£10.57	£42.03	£0.00	82%	£22.18
Allopurinol all				£32.64	£61.02	£15.50	£0.91		£22.70
Febuxostat all				£97.42	£37.33	£32.99	£0.00		£22.16

⁴ The total cost of allopurinol for one year of treatment was £132.77 and the total cost for febuxostat was £189.72.

- 1 Scenario 10 FORWARD trial data for the proportion of people receiving each drug and achieving target serum urate levels. Highest
- 2 cost of a gout flare (£55.60)

3 Table 76: Scenario 10 results

Drug and drug dosage	Trial weighting	ULT cost 1 year	Prophylaxis	Total drug cost with weighting	Initiation & up titration costs	Cost of flares in the first 3 months	Cost of flares from up titration	Probability of a flare post 3 months	Cost of a flare post 3 months
Allopurinol 100mg	17.80%	£13.82	£3.69	£3.12	£6.08	£31.69	£0.00	83%	£46.42
Allopurinol 200mg	25.60%	£26.48	£7.39	£8.67	£12.47		£0.00		
Allopurinol 300mg	43.30%	£20.18	£11.08	£13.54	£27.38		£0.00		
Allopurinol 400mg	7.80%	£38.21	£14.77	£4.13	£6.07		£0.66		
Allopurinol 500mg	2.22%	£39.67	£18.46	£1.29	£3.96		£0.38		
Allopurinol 600mg	3.30%	£35.35	£22.16	£1.90	£5.06		£0.84		
Allopurinol 700mg	0.00%	£42.26	£25.85	£0.00	£0.00		£0.00		
Allopurinol 800mg	0.00%	£48.01	£29.54	£0.00	£0.00		£0.00		
Allopurinol 900mg	0.00%	£45.49	£33.23	£0.00	£0.00		£0.00		
Febuxostat 80mg	78.30%	£37.15	£3.69	£31.98	£26.76	£62.23	£0.00	81%	£45.30
Febuxostat 120mg	21.70%	£294.18	£7.39	£65.44	£10.57	£85.96	£0.00	82%	£45.36
Allopurinol all				£32.64	£61.02	£31.69	£1.87		£46.42
Febuxostat all				£97.42	£37.33	£67.46	£0.00		£45.31

⁴ The total cost of allopurinol for one year of treatment was £173.64 and the total cost for febuxostat was £247.52.

- 1 Scenario 11 FAST trial data (base case) for the proportion of people receiving each drug and achieving target serum urate levels. The
- 2 average number of flares for allopurinol for the first 3 months was obtained from the FACT and APEX trial. Lowest cost of a gout flare
- 3 (£27.19)

4 Table 77: Scenario 11 results

Drug and drug dosage	Trial weighting	ULT cost 1 year	Prophylaxis	Total drug cost with weighting	Initiation & up titration costs	Cost of flares in the first 3 months	Cost of flares from up titration	Probability of a flare post 3 months	Cost of a flare post 3 months
Allopurinol 100mg	10.0%	£13.82	£3.69	£1.75	£3.42	£24.93	£0.00	80%	£21.86
Allopurinol 200mg	23.30%	£26.48	£7.39	£7.89	£11.35		£0.00		
Allopurinol 300mg	50.90%	£20.18	£11.08	£15.91	£32.19		£0.00		
Allopurinol 400mg	11.90%	£38.21	£14.77	£6.30	£9.25		£0.79		
Allopurinol 500mg	2.73%	£39.67	£18.46	£1.59	£5.65		£0.36		
Allopurinol 600mg	0.43%	£35.35	£22.16	£0.25	£4.38		£0.09		
Allopurinol 700mg	0.35%	£42.26	£25.85	£0.24	£0.43		£0.09		
Allopurinol 800mg	0.23%	£48.01	£29.54	£0.18	£0.32		£0.08		
Allopurinol 900mg	0.16%	£45.49	£33.23	£0.12	£0.23		£0.06		
Febuxostat 80mg	97.50%	£37.15	£3.69	£39.82	£33.32	£30.48	£0.00	79%	£21.49
Febuxostat 120mg	2.50%	£294.18	£7.39	£7.54	£1.22	£42.03	£0.00	79%	£21.50
Allopurinol all	Allopurinol all			£32.24	£67.21	£24.93	£0.92		£21.86
Febuxostat all				£47.36	£34.54	£30.77	£0.00		£21.49

⁵ The total cost of allopurinol for one year of treatment was £149.72 and the total cost for febuxostat was £134.16.

- 1 Scenario 12 FAST trial data (base case) for the proportion of people receiving each drug and achieving target serum urate levels. The
- 2 average number of flares for allopurinol for the first 3 months was obtained from the FACT and APEX trial. Highest cost of a gout flare
- 3 **(£55.60)**

4 Table 78: Scenario 12 results

Drug and drug dosage	Trial weighting	ULT cost 1 year	Prophylaxis	Total drug cost with weighting	Initiation & up titration costs	Cost of flares in the first 3 months	Cost of flares from up titration	Probability of a flare post 3 months	Cost of a flare post 3 months
Allopurinol 100mg	10.0%	£13.82	£3.69	£1.75	£3.42	£50.99	£0.00	80%	£44.71
Allopurinol 200mg	23.30%	£26.48	£7.39	£7.89	£11.35		£0.00		
Allopurinol 300mg	50.90%	£20.18	£11.08	£15.91	£32.19		£0.00		
Allopurinol 400mg	11.90%	£38.21	£14.77	£6.30	£9.25		£1.62		
Allopurinol 500mg	2.73%	£39.67	£18.46	£1.59	£5.65		£0.74		
Allopurinol 600mg	0.43%	£35.35	£22.16	£0.25	£4.38		£0.17		
Allopurinol 700mg	0.35%	£42.26	£25.85	£0.24	£0.43		£0.19		
Allopurinol 800mg	0.23%	£48.01	£29.54	£0.18	£0.32		£0.16		
Allopurinol 900mg	0.16%	£45.49	£33.23	£0.12	£0.23		£0.13		
Febuxostat 80mg	97.50%	£37.15	£3.69	£39.82	£33.32	£62.33	£0.00	79%	£43.95
Febuxostat 120mg	2.50%	£294.18	£7.39	£7.54	£1.22	£85.96	£0.00	79%	£43.96
Allopurinol all	Allopurinol all			£32.24	£67.21	£50.99	£3.01		£44.71
Febuxostat all				£47.36	£34.54	£62.92	£0.00		£43.95

⁵ The total cost of allopurinol for one year of treatment was £200.16 and the total cost for febuxostat was £188.77.

- 1 Scenario 13 FORWARD trial data for the proportion of people receiving each drug and achieving target serum urate levels. The
- 2 average number of flares for allopurinol for the first 3 months was obtained from the FACT and APEX trial. Lowest cost of a gout flare
- 3 (£27.19)

4 Table 79: Scenario 13 results

Drug and drug dosage	Trial weighting	ULT cost 1 year	Prophylaxis	Total drug cost with weighting	Initiation & up titration costs	Cost of flares in the first 3 months	Cost of flares from up titration	Probability of a flare post 3 months	Cost of a flare post 3 months
Allopurinol 100mg	17.80%	£13.82	£3.69	£3.12	£6.08	£24.93	£0.00	83%	£22.70
Allopurinol 200mg	25.60%	£26.48	£7.39	£8.67	£12.47		£0.00		
Allopurinol 300mg	43.30%	£20.18	£11.08	£13.54	£27.38		£0.00		
Allopurinol 400mg	7.80%	£38.21	£14.77	£4.13	£6.07		£0.52		
Allopurinol 500mg	2.22%	£39.67	£18.46	£1.29	£3.96		£0.30		
Allopurinol 600mg	3.30%	£35.35	£22.16	£1.90	£5.06		£0.66		
Allopurinol 700mg	0.00%	£42.26	£25.85	£0.00	£0.00		£0.00		
Allopurinol 800mg	0.00%	£48.01	£29.54	£0.00	£0.00		£0.00		
Allopurinol 900mg	0.00%	£45.49	£33.23	£0.00	£0.00		£0.00		
Febuxostat 80mg	78.30%	£37.15	£3.69	£31.98	£26.76	£30.48	£0.00	81%	£22.15
Febuxostat 120mg	21.70%	£294.18	£7.39	£65.44	£10.57	£42.03	£0.00	82%	£22.18
Allopurinol all	Allopurinol all			£32.64	£61.02	£24.93	£1.47		£22.70
Febuxostat all				£97.42	£37.33	£32.99	£0.00		£22.16

⁵ The total cost of allopurinol for one year of treatment was £142.76 and the total cost for febuxostat was £189.89.

- 1 Scenario 14 FORWARD trial data for the proportion of people receiving each drug and achieving target serum urate levels. The
- 2 average number of flares for allopurinol for the first 3 months was obtained from the FACT and APEX trial. Highest cost of a gout flare
- 3 **(£55.60)**

4 Table 80: Scenario 14 results

Drug and drug dosage	Trial weighting	ULT cost 1 year	Prophylaxis	Total drug cost with weighting	Initiation & up titration costs	Cost of flares in the first 3 months	Cost of flares from up titration	Probability of a flare post 3 months	Cost of a flare post 3 months
Allopurinol 100mg	17.80%	£13.82	£3.69	£3.12	£6.08	£50.99	£0.00	83%	£46.42
Allopurinol 200mg	25.60%	£26.48	£7.39	£8.67	£12.47		£0.00		
Allopurinol 300mg	43.30%	£20.18	£11.08	£13.54	£27.38		£0.00		
Allopurinol 400mg	7.80%	£38.21	£14.77	£4.13	£6.07		£1.06		
Allopurinol 500mg	2.22%	£39.67	£18.46	£1.29	£3.96		£0.60		
Allopurinol 600mg	3.30%	£35.35	£22.16	£1.90	£5.06		£1.35		
Allopurinol 700mg	0.00%	£42.26	£25.85	£0.00	£0.00		£0.00		
Allopurinol 800mg	0.00%	£48.01	£29.54	£0.00	£0.00		£0.00		
Allopurinol 900mg	0.00%	£45.49	£33.23	£0.00	£0.00		£0.00		
Febuxostat 80mg	78.30%	£37.15	£3.69	£31.98	£26.76	£62.33	£0.00	81%	£45.30
Febuxostat 120mg	21.70%	£294.18	£7.39	£65.44	£10.57	£85.96	£0.00	82%	£45.36
Allopurinol all	llopurinol all			£32.64	£61.02	£50.99	£3.01		£46.42
Febuxostat all				£97.42	£37.33	£67.46	£0.00		£45.31

⁵ The total cost of allopurinol for one year of treatment was £194.08 and the total cost for febuxostat was £247.52.

- 1 Scenario 15 FACT and APEX trial for the proportion of people receiving each drug, achieving target serum urate levels, and the
- 2 average number of flares for allopurinol for the first 3 months. Lowest cost of a gout flare (£27.19)

3 Table 81: Scenario 15 results

Drug and drug dosage	Trial weighting	ULT cost 1 year	Prophylaxis	Total drug cost with weighting	Initiation & up titration costs	Cost of flares in the first 3 months	Cost of flares from up titration	Probability of a flare post 3 months	Cost of a flare post 3 months
Allopurinol 100mg	0.00%	£13.82	£3.69	£0.00	£0.00	£24.93	£0.00	86%	£23.48
Allopurinol 200mg	0.00%	£26.48	£7.39	£0.00	£0.00		£0.00		
Allopurinol 300mg	100.00%	£20.18	£11.08	£31.26	£34.17		£0.00		
Allopurinol 400mg	0.00%	£38.21	£14.77	£0.00	£0.00		£0.00		
Allopurinol 500mg	0.00%	£39.67	£18.46	£0.00	£0.00		£0.00		
Allopurinol 600mg	0.00%	£35.35	£22.16	£0.00	£0.00		£0.00		
Allopurinol 700mg	0.00%	£42.26	£25.85	£0.00	£0.00		£0.00		
Allopurinol 800mg	0.00%	£48.01	£29.54	£0.00	£0.00		£0.00		
Allopurinol 900mg	0.00%	£45.49	£33.23	£0.00	£0.00		£0.00		
Febuxostat 80mg	49.75%	£37.15	£3.69	£20.32	£17.00	£30.48	£0.00	82%	£22.33
Febuxostat 120mg	50.25%	£294.18	£7.39	£151.53	£24.47	£42.03	£0.00	81%	£22.15
Allopurinol all				£31.26	£34.17	£24.93	£0.00		£23.48
Febuxostat all				£171.85	£41.47	£36.29	£0.00		£22.24

4

5 The total cost of allopurinol for one year of treatment was £113.85 and the total cost for febuxostat was £271.86.

- 1 Scenario 16 FACT and APEX trial for the proportion of people receiving each drug, achieving target serum urate levels, and the
- 2 average number of flares for allopurinol for the first 3 months. Highest cost of a gout flare (£55.60)

3 Table 82: Scenario 16 results

Drug and drug dosage	Trial weighting	ULT cost 1 year	Prophylaxis	Total drug cost with weighting	Initiation & up titration costs	Cost of flares in the first 3 months	Cost of flares from up titration	Probability of a flare post 3 months	Cost of a flare post 3 months
Allopurinol 100mg	0.00%	£13.82	£3.69	£0.00	£0.00	£50.99	£0.00	86%	£48.01
Allopurinol 200mg	0.00%	£26.48	£7.39	£0.00	£0.00		£0.00		
Allopurinol 300mg	100.00%	£20.18	£11.08	£31.26	£34.17		£0.00		
Allopurinol 400mg	0.00%	£38.21	£14.77	£0.00	£0.00		£0.00		
Allopurinol 500mg	0.00%	£39.67	£18.46	£0.00	£0.00		£0.00		
Allopurinol 600mg	0.00%	£35.35	£22.16	£0.00	£0.00		£0.00		
Allopurinol 700mg	0.00%	£42.26	£25.85	£0.00	£0.00		£0.00		
Allopurinol 800mg	0.00%	£48.01	£29.54	£0.00	£0.00		£0.00		
Allopurinol 900mg	0.00%	£45.49	£33.23	£0.00	£0.00		£0.00		
Febuxostat 80mg	49.75%	£37.15	£3.69	£20.32	£17.00	£62.33	£0.00	82%	£45.67
Febuxostat 120mg	50.25%	£294.18	£7.39	£151.53	£24.47	£85.96	£0.00	81%	£45.30
Allopurinol all				£31.26	£34.17	£50.99	£0.00		£48.01
Febuxostat all				£171.85	£41.47	£74.21	£0.00		£45.49

⁴ The total cost of allopurinol for one year of treatment was £164.44 and the total cost for febuxostat was £333.02.

- 1 Scenario 17 Doherty trial for the proportion of people receiving allopurinol. FAST trial for the proportion of people receiving febuxostat
- 2 and achieving target serum urate levels. Lowest cost of a gout flare (£27.19)

3 Table 83: Scenario 17 results

Drug and drug dosage	Trial weighting	ULT cost 1 year	Prophylaxis	Total drug cost with weighting	Initiation & up titration costs	Cost of flares in the first 3 months	Cost of flares from up titration	Probability of a flare post 3 months	Cost of a flare post 3 months
Allopurinol 100mg	0.49%	£13.82	£3.69	£0.09	£0.17	£15.50	£0.00	80%	£21.86
Allopurinol 200mg	2.96%	£26.48	£7.39	£1.00	£1.44		£0.00		
Allopurinol 300mg	16.75%	£20.18	£11.08	£5.24	£10.59		£0.00		
Allopurinol 400mg	27.09%	£38.21	£14.77	£14.35	£21.07		£1.12		
Allopurinol 500mg	36.90%	£39.67	£18.46	£21.45	£30.70		£3.05		
Allopurinol 600mg	5.80%	£35.35	£22.16	£3.33	£13.47		£0.72		
Allopurinol 700mg	4.74%	£42.26	£25.85	£3.23	£5.76		£0.78		
Allopurinol 800mg	3.16%	£48.01	£29.54	£2.45	£4.30		£0.65		
Allopurinol 900mg	2.11%	£45.49	£33.23	£1.66	£3.17		£0.52		
Febuxostat 80mg	97.50%	£37.15	£3.69	£39.82	£33.32	£30.48	£0.00	79%	£21.49
Febuxostat 120mg	2.50%	£294.18	£7.39	£7.54	£1.22	£42.03	£0.00	79%	£21.50
Allopurinol all				£52.80	£90.67	£15.50	£6.85		£21.86
Febuxostat all				£47.36	£34.54	£30.77	£0.00		£21.49

⁴ The total cost of allopurinol for one year of treatment was £187.68 and the total cost for febuxostat was £134.16.

- 1 Scenario 18 Doherty trial for the proportion of people receiving allopurinol. FORWARD trial for the proportion of people receiving
- 2 febuxostat and achieving target serum urate levels. Highest cost of a gout flare (£27.19)

3 Table 84: Scenario 18 results

Drug and drug dosage	Trial weighting	ULT cost 1 year	Prophylaxis	Total drug cost with weighting	Initiation & up titration costs	Cost of flares in the first 3 months	Cost of flares from up titration	Probability of a flare post 3 months	Cost of a flare post 3 months
Allopurinol 100mg	0.49%	£13.82	£3.69	£0.09	£0.17	£31.69	£0.00	80%	£44.71
Allopurinol 200mg	2.96%	£26.48	£7.39	£1.00	£1.44		£0.00		
Allopurinol 300mg	16.75%	£20.18	£11.08	£5.24	£10.59		£0.00		
Allopurinol 400mg	27.09%	£38.21	£14.77	£14.35	£21.07		£2.29		
Allopurinol 500mg	36.90%	£39.67	£18.46	£21.45	£30.70		£6.24		
Allopurinol 600mg	5.80%	£35.35	£22.16	£3.33	£13.47		£1.47		
Allopurinol 700mg	4.74%	£42.26	£25.85	£3.23	£5.76		£1.60		
Allopurinol 800mg	3.16%	£48.01	£29.54	£2.45	£4.30		£1.34		
Allopurinol 900mg	2.11%	£45.49	£33.23	£1.66	£3.17		£1.07		
Febuxostat 80mg	97.50%	£37.15	£3.69	£39.82	£33.32	£62.33	£0.00	79%	£43.95
Febuxostat 120mg	2.50%	£294.18	£7.39	£7.54	£1.22	£85.96	£0.00	79%	£43.96
Allopurinol all				£52.80	£90.67	£31.69	£14.01		£44.71
Febuxostat all				£47.36	£34.54	£62.92	£0.00		£43.95

⁴ The total cost of allopurinol for one year of treatment was £233.88 and the total cost for febuxostat was £188.77.

- 1 Scenario 19 Doherty trial for the proportion of people receiving allopurinol. FORWARD trial for the proportion of people receiving
- 2 febuxostat and achieving target serum urate levels. Lowest cost of a gout flare (£27.19)

3 Table 85: Scenario 19 results

Drug and drug dosage	Trial weighting	ULT cost 1 year	Prophylaxis	Total drug cost with weighting	Initiation & up titration costs	Cost of flares in the first 3 months	Cost of flares from up titration	Probability of a flare post 3 months	Cost of a flare post 3 months
Allopurinol 100mg	0.49%	£13.82	£3.69	£0.09	£0.17	£15.50	£0.00	83%	£22.70
Allopurinol 200mg	2.96%	£26.48	£7.39	£1.00	£1.44		£0.00		
Allopurinol 300mg	16.75%	£20.18	£11.08	£5.24	£10.59		£0.00		
Allopurinol 400mg	27.09%	£38.21	£14.77	£14.35	£21.07		£1.12		
Allopurinol 500mg	36.90%	£39.67	£18.46	£21.45	£30.70		£3.05		
Allopurinol 600mg	5.80%	£35.35	£22.16	£3.33	£13.47		£0.72		
Allopurinol 700mg	4.74%	£42.26	£25.85	£3.23	£5.76		£0.78		
Allopurinol 800mg	3.16%	£48.01	£29.54	£2.45	£4.30		£0.65		
Allopurinol 900mg	2.11%	£45.49	£33.23	£1.66	£3.17		£0.52		
Febuxostat 80mg	78.30%	£37.15	£3.69	£31.98	£26.76	£30.48	£0.00	81%	£22.15
Febuxostat 120mg	21.70%	£294.18	£7.39	£65.44	£10.57	£42.03	£0.00	82%	£22.18
Allopurinol all				£52.80	£90.67	£15.50	£6.85		£22.70
Febuxostat all				£97.42	£37.33	£32.99	£0.00		£22.16

⁴ The total cost of allopurinol for one year of treatment was £188.51 and the total cost for febuxostat was £189.89.

- 1 Scenario 20 Doherty trial for the proportion of people receiving allopurinol. FORWARD trial for the proportion of people receiving
- 2 febuxostat and achieving target serum urate levels. Highest cost of a gout flare (£55.60)

3 Table 86: Scenario 20 results

Drug and drug dosage	Trial weighting	ULT cost 1 year	Prophylaxis	Total drug cost with weighting	Initiation & up titration costs	Cost of flares in the first 3 months	Cost of flares from up titration	Probability of a flare post 3 months	Cost of a flare post 3 months
Allopurinol 100mg	0.49%	£13.82	£3.69	£0.09	£0.17	£31.69	£0.00	83%	£46.42
Allopurinol 200mg	2.96%	£26.48	£7.39	£1.00	£1.44		£0.00		
Allopurinol 300mg	16.75%	£20.18	£11.08	£5.24	£10.59		£0.00		
Allopurinol 400mg	27.09%	£38.21	£14.77	£14.35	£21.07		£2.29 £6.24 £1.47		
Allopurinol 500mg	36.90%	£39.67	£18.46	£21.45	£30.70				
Allopurinol 600mg	5.80%	£35.35	£22.16	£3.33	£13.47				
Allopurinol 700mg	4.74%	£42.26	£25.85	£3.23	£5.76		£1.60		
Allopurinol 800mg	3.16%	£48.01	£29.54	£2.45	£4.30		£1.34		
Allopurinol 900mg	2.11%	£45.49	£33.23	£1.66	£3.17		£1.07		
Febuxostat 80mg	78.30%	£37.15	£3.69	£31.98	£26.76	£62.33	£0.00	81%	£45.30
Febuxostat 120mg	21.70%	£294.18	£7.39	£65.44	£10.57	£85.96	£0.00	82%	£45.36
Allopurinol all				£52.80	£90.67	£31.69	£14.01		£46.42
Febuxostat all				£97.42	£37.33	£67.46	£0.00		£45.31

⁴ The total cost of allopurinol for one year of treatment was £235.59 and the total cost for febuxostat was £247.52.

1 Scenario 21 – Base case data inputs and 50% of people go to A&E for a hospital treated flare as opposed to 100%. Lowest cost of a gout

2 flare (£27.19)

3 Table 87: Scenario 21 results

Drug and drug dosage	Trial weighting	ULT cost 1 year	Prophylaxis	Total drug cost with weighting	Initiation & up titration costs	Cost of flares in the first 3 months	Cost of flares from up titration	Probability of a flare post 3 months	Cost of a flare post 3 months
Allopurinol 100mg	10.0%	£13.82	£3.69	£1.75	£3.42	£15.78	£0.00	80%	£22.26
Allopurinol 200mg	23.30%	£26.48	£7.39	£7.89	£11.35		£0.00		
Allopurinol 300mg	50.90%	£20.18	£11.08	£15.91	£32.19		£0.00		
Allopurinol 400mg	11.90%	£38.21	£14.77	£6.30	£9.25		£0.50 £0.23		
Allopurinol 500mg	2.73%	£39.67	£18.46	£1.59	£5.65				
Allopurinol 600mg	0.43%	£35.35	£22.16	£0.25	£4.38		£0.05		
Allopurinol 700mg	0.35%	£42.26	£25.85	£0.24	£0.43		£0.06		
Allopurinol 800mg	0.23%	£48.01	£29.54	£0.18	£0.32		£0.05		
Allopurinol 900mg	0.16%	£45.49	£33.23	£0.12	£0.23		£0.04		
Febuxostat 80mg	97.50%	£37.15	£3.69	£39.82	£33.32	£31.03	£0.00	79%	£21.88
Febuxostat 120mg	2.50%	£294.18	£7.39	£7.54	£1.22	£42.79	£0.00	79%	£21.88
Allopurinol all				£32.24	£67.21	£15.78	£0.93		£22.26
Febuxostat all				£47.36	£34.54	£31.32	£0.00		£21.88

⁵ The total cost of allopurinol for one year of treatment was £140.42 and the total cost for febuxostat was £135.10.

1

2 Appendix J - Excluded studies

3 Clinical studies

4 Table 88: Studies excluded from the clinical review

able oo. Studies excluded from the chilical	1 C V 1 C V
Study	Exclusion reason
Agarwal 2013 ¹	Systematic review - references checked
Anonymous 2009 ²	Incorrect study design - Article, literature review
Azzeh 2017 ³	Incorrect study design - non-randomised study
Bastow 1988 ⁴	Incorrect population - ten men with persistent hyperglyceridaemia
Becker 2008 ⁸	Incorrect study design - overview of two randomised trials, references checked
Becker 2009 ¹²	Incorrect study design - open label extension study, non-randomised
Becker 2011 ⁶	Secondary analysis of Confirms trial - no relevant outcomes
Becker 2013 ⁷	Secondary analysis of Confirms trial - no relevant outcomes
Beslon 2018 ¹⁴	Systematic review - references checked
Borghi 2016 ¹⁶	Systematic review - references checked
Cada 2009 ¹⁸	Incorrect study design - literature review
Castrejon ¹⁹	Systematic review - references checked
Chohan 2012 ²⁰	Incorrect study design - retrospective analysis/overview of RCT's (FACT APEX and CONFIRMS) already included in this review
Choi 2009 ²²	Incorrect study design - prospective non- randomised study
Choi 2018 ²¹	Incorrect study design - literature review
Choudhury 2016 ²³	Incorrect population - study excluded patients with gouty arthritis
Cuenca 2019 ²⁴	Systematic review - references checked
Cutolo 2017 ²⁵	Systematic review - references checked
Dalbeth 2017 ²⁶	Incorrect intervention - febuxostat 40 mg (increased to 80 mg if the serum UA level was ≥6.0 mg/dl on day 14)
Derosa 2015 ²⁷	Systematic review - references checked
Faruque 2013 ³⁰	Systematic review - references checked
Feher 2003 ³¹	Incorrect study design - non-randomised cross- over study
Foody 2017 ³²	Incorrect study design - retrospective cohort study
Frampton 2015 ³³	Systematic review - references checked
Gaffo 2009 ³⁴	Systematic review - references checked

Study	Exclusion reason
Gandhi 2015 ³⁵	Incorrect study design - Markov model, cost- analysis
Gibson 1980 ³⁷	Incorrect comparison - colchicine versus colchicine plus allopurinol
Gibson 1982 ³⁶	Incorrect comparison - Colchicine versus Colchicine plus allopurinol
Goldfarb 2013 ³⁸	Incorrect population - people were excluded if they had gout
Goldfarb 2011 ³⁹	Sub-study of Becker 2005 which is included in the review. Study analysed effectiveness of ULT in patients who were either overproducers or underexcretors of uric acid
Gray 2011 ⁴⁰	Incorrect study design - literature review
Grewal 2014 ⁴¹	Incorrect study design - literature review
Hanvivadhanakul 2002 ⁴⁴	Incorrect study design - non-randomised observational study
Hay 2020 ⁴⁵	Systematic review - references checked
He 2017 ⁴⁶	Incorrect study design - literature review
Hosoya 2014 ⁴⁹	Incorrect study design - protocol of RCT
Houpt 1965 ⁵⁰	Incorrect study design - non-randomised study
Hu 2020 ⁵¹	Systematic review - references checked
Huang 2005 ⁵²	Incorrect population - adult non-smokers
Inokuchi 2009 ⁵⁵	Incorrect comparison - Allopurinol vs benzbromarone
Jackson 2012 ⁵⁷	Secondary analysis of Confirms trial - no relevant outcomes
Jennings 2014 ⁵⁸	Incorrect analysis - pre-randomisation data was analysed
Juraschek 2011 ⁵⁹	Systematic review - references checked
Kamatani 2011 ⁶⁰	Incorrect intervention - low dose febuxostat 40 mg or 60 mg
Kamatani 2011 ⁶³	Incorrect population - population mixed (40% without gout but with hyperuricemia)
Kamatani 2011 ⁶²	Incorrect comparison - febuxostat 40mg vs febuxostat 60 mg
Kamatani 2011 ⁶¹	Incorrect intervention - Febuxostat 10 mg/d vs allopurinol 100 mg/d
Khan 2012 ⁶⁴	Incorrect comparison - allopurinol plus candisartan versus allopurinol plus losartan
Kim 2006 ⁶⁶	Incorrect study design - literature review
Kimura 2018 ⁶⁷	Incorrect intervention – the following doses were used: loading daily dose, 10 mg given as one 10 mg tablet once daily on days 1 to 28 after study onset; escalated daily dose, 20 mg given as one 20-mg tablet at weeks 4 to 7; and maintenance daily dose, 40 mg given as one 40-mg tablet once daily at weeks 8 to 108.

Study	Exclusion reason
Kumar 2013 ⁶⁸	Incorrect intervention - Febuxostat 40mg once per day versus Allopurinol 100mg 3xday
Kydd 2014 ⁷⁰	Systematic review references checked
Kydd 2014 ⁶⁹	Cochrane review - included incorrect comparisons: benzbromarone versus allopurinol; benzbromarone versus probenecid and probenecid versus allopurinol
Li 2016 ⁷¹	Systematic review - references checked
Liang 2019 ⁷²	Incorrect intervention - benzbromarone
Lin 2017 ⁷³	Incorrect study design - non-randomised study
Lin 2020 ⁷⁴	Systematic review - references checked
Liu 2019 ⁷⁵	Systematic review - references checked
Love 2010 ⁷⁶	Incorrect study design - literature review
MacDonald 2014 ⁷⁷	Incorrect study design - protocol for FAST trial
Mu 2019 ⁷⁹	Incorrect study design - Post-hoc analysis of randomised controlled trial
Perez-Ruiz 1998 ⁸⁵	Incorrect study design - non-randomised parallel study
Perez-Ruiz 201986	Incorrect study design - literature review
Pohar 2006 ⁸⁸	Incorrect study design - overview of the trial
Pui 2002 ⁸⁹	Incorrect study design - literature review
Ramasamy 2013 ⁹⁰	Systematic review references checked
Reinders 2009 ⁹²	Incorrect comparison - Allopurinol vs benzbromarone
Robinson 2018 ⁹³	Systematic review - references checked
Roddy 2020 ⁹⁴	Incorrect intervention/comparison - naproxen vs colchicine
Rogers 2016 ⁹⁵	Incorrect study design - description of pharmacy system
Saag 2016 ⁹⁷	Incorrect intervention - febuxostat 40/80mg (80 mg if at the month 1 visit if their serum UA level was >=6.0 mg/dl)
Saddekni 2016 ⁹⁸	Incorrect study design - protocol only
Schumacher 2009 ⁹⁹	Incorrect study design - non-randomised study, open label extension study of another study
Scott 1966 ¹⁰¹	Incorrect comparison - Allopurinol versus Probenecid
Seth 2014 ¹⁰²	Cochrane review – included non-randomised studies as well as randomised controlled trials, analysis combined both types of studies.
Singh 2012 ¹⁰³	Incorrect study design - literature review
Smolen 2016 ¹⁰⁴	Incorrect study design - cost effectiveness analysis
Sorbera 2001 ¹⁰⁵	Incorrect study design - description/overview of drug TMX-67 (febuxostat)

Stamp 2013 ¹⁰⁹ Incorrect analysis/incorrect intervention - unclear dose of allopuninol. The dose changes throughout the study Stamp 2017 ¹⁰⁷ Incorrect comparison - treat-to-target versus usual care Stamp 2018 ¹⁰⁶ Systematic review - references checked Stamp 2018 ¹⁰⁸ Systematic review - references checked Steinberg 2017 ¹¹⁰ Incorrect intervention - Arhalofenate Stevenson 2009 ¹¹² Meta-analysis - references checked Stevenson 20011 ¹¹¹ Incorrect study design - NICE technology appraisal Sun 2020 ¹¹⁴ Systematic review - references checked Sun 2020 ¹¹³ Incorrect study design - NICE technology appraisal Sun 2020 ¹¹⁴ Systematic review - references checked Sun 2020 ¹¹³ Incorrect study design - expert opinion Tani 2014 ¹¹⁶ Incorrect study design - expert opinion Tani 2014 ¹¹⁷ Incorrect study design - non-randomised trial Tayar 2012 ¹¹⁸ Cochrane review - analysis was not stratified by CKD and by line of treatment, some outcomes extracted at last time point even though it does not start from the baseline (for instance incidence of gout flares) Villazor-Isidro 2014 ¹²⁰ Systematic review - references checked Waldman 2018 ¹²¹ Incorrect population - patients with type 2 diabetes, not confirmed gout Wells 2012 ¹²³ Secondary analysis of Confirms trial - no relevant outcomes Whelton 2013 ¹²⁴ Incorrect study design - Overview of the study, protocol White 2012 ¹²⁵ Incorrect study design - Overview of the study, protocol White 2012 ¹²⁶ Incorrect study design - Incorrect dose - febuxostat 40 mg or 80 mg (61% of the patients received 40 mg) Wolff 2015 ¹²⁷ Incorrect study design, non-randomised before and after study Yamanoto 1997 ¹³⁰ Incorrect televen - references checked Hororrect 2011 ¹²⁸ Incorrect study design, non-randomised before and after study Yamanaka 2018 ¹³¹ Incorrect intervention - Febuxostat 40 mg puss colchicine versus febuxostat 40 mg puss colchicine versu	Study	Exclusion reason
Stamp 2018 ¹⁰⁶ Systematic review - references checked Stamp 2018 ¹⁰⁸ Systematic review - references checked Steinberg 2017 ¹¹⁰ Incorrect intervention - Arhalofenate Stevenson 2009 ¹¹² Meta-analysis - references checked Stevenson 2011 ¹¹¹¹ Incorrect study design - NICE technology appraisal Sun 2020 ¹¹⁴ Systematic review - references checked Sun 2020 ¹¹³ Incorrect comparison - febuxostat 40 mg daily for attacks versus control febuxostat 40 mg after the attacks Takahashi 2003 ¹¹⁵ Incorrect study design - expert opinion Tani 2014 ¹¹⁶ Incorrect study design - conference paper Tausche 2014 ¹¹⁷ Incorrect study design - non-randomised trial Cochrane review - analysis was not stratified by CKD and by line of treatment, some outcomes extracted at last time point even though it does not start from the baseline (for instance incidence of gout flares) Villazor-Isidro 2014 ¹²⁰ Systematic review - references checked Waldman 2018 ¹²¹ Incorrect population - patients with type 2 diabetes, not confirmed gout Wells 2012 ¹²³ Secondary analysis of Confirms trial - no relevant outcomes Whelton 2013 ¹²⁴ Incorrect analysis/incorrect study design - during the study any participant could switch which dose they were on/which drug. Study reports results for anyone who received febuxostat of any dose during the trial. White 2018 ¹²⁶ Incorrect study design - Overview of the study, protocol White 2018 ¹²⁸ Systematic review - references checked Incorrect comparison - losartan compared to irbesartan Yamamoto 1997 ¹³⁰ Incorrect study design, non-randomised before and after study Yamanaka 2018 ¹³¹ Incorrect intervention - Febuxostat 40 mg prus colchicine versus febuxostat 40 mg plus colchicine versus febuxo	Stamp 2013 ¹⁰⁹	dose of allopurinol. The dose changes
Stamp 2018 ¹⁰⁸ Systematic review - references checked Steinberg 2017 ¹¹⁰ Incorrect intervention - Arhalofenate Stevenson 2009 ¹¹² Meta-analysis - references checked Stevenson 2011 ¹¹¹ Incorrect study design - NICE technology appraisal Sun 2020 ¹¹⁴ Systematic review - references checked Sun 2020 ¹¹³ Incorrect comparison - febuxostat 40 mg daily for attacks versus control febuxostat 40 mg daily for attacks versus control febuxostat 40 mg daily for attacks versus control febuxostat 40 mg dier the attacks Incorrect study design - expert opinion Tani 2014 ¹¹⁶ Incorrect study design - conference paper Incorrect study design - non-randomised trial Cochrane review - analysis was not stratified by CKD and by line of treatment, some outcomes extracted at last time point even though it does not start from the baseline (for instance incidence of gout flares) Villazor-Isidro 2014 ¹²⁰ Systematic review - references checked Waldman 2018 ¹²¹ Incorrect population - patients with type 2 diabetes, not confirmed gout Wells 2012 ¹²³ Secondary analysis of Confirms trial - no relevant outcomes Whelton 2013 ¹²⁴ Incorrect analysis/incorrect study design - during the study any participant could switch which dose they were on/which drug. Study reports results for anyone who received febuxostat of any dose during the trial. White 2012 ¹²⁵ Incorrect dose - febuxostat 40 mg or 80 mg (61% of the patients received 40 mg) Wolff 2015 ¹²⁷ Systematic review - references checked Uncorrect 2001 ¹²⁸ Incorrect dose - febuxostat 40 mg or 80 mg (61% of the patients received 40 mg) Ye 2013 ¹³² Incorrect study design, non-randomised before and after study Incorrect intervention - Febuxostat 40 mg plus colchicine versus febuxo	Stamp 2017 ¹⁰⁷	
Steinberg 2017 ¹¹⁰ Stevenson 2009 ¹¹² Meta-analysis - references checked Stevenson 2011 ¹¹¹ Incorrect study design - NICE technology appraisal Sun 2020 ¹¹⁴ Systematic review - references checked Sun 2020 ¹¹³ Incorrect comparison - febuxostat 40 mg daily for attacks versus control febuxostat 40 mg after the attacks Takahashi 2003 ¹¹⁵ Incorrect study design - expert opinion Tani 2014 ¹¹⁶ Incorrect study design - conference paper Tausche 2014 ¹¹⁷ Tayar 2012 ¹¹⁸ Cochrane review - analysis was not stratified by CKD and by line of treatment, some outcomes extracted at last time point even though it does not start from the baseline (for instance incidence of gout flares) Villazor-Isidro 2014 ¹²⁰ Systematic review - references checked Waldman 2018 ¹²¹ Incorrect population - patients with type 2 diabetes, not confirmed gout Wells 2012 ¹²³ Secondary analysis of Confirms trial - no relevant outcomes Whelton 2013 ¹²⁴ Incorrect analysis/incorrect study design - during the study any participant could switch which dose they were on/which drug. Study reports results for anyone who received febuxostat of any dose during the trial. White 2012 ¹²⁵ Incorrect dose - febuxostat 40 mg or 80 mg (61% of the patients received 40 mg) Wolff 2015 ¹²⁷ Systematic review - references checked Incorrect study design - losartan compared to irbesartan Yamamoto 1997 ¹³⁰ Incorrect study design, non-randomised before and after study Yamamaka 2018 ¹³¹ Incorrect study design, non-randomised before and after study Ye 2013 ¹³² Systematic review - references checked Yen 2020 ¹³³ Incorrect study design - cohort study	Stamp 2018 ¹⁰⁶	Systematic review - references checked
Stevenson 2009 ¹¹² Stevenson 2001 ¹¹¹ Incorrect study design - NICE technology appraisal Sun 2020 ¹¹⁴ Systematic review - references checked Incorrect comparison - febuxostat 40 mg daily for attacks versus control febuxostat 40 mg after the attacks Takahashi 2003 ¹¹⁵ Incorrect study design - expert opinion Incorrect study design - expert opinion Incorrect study design - conference paper Tausche 2014 ¹¹⁷ Incorrect study design - non-randomised trial Tayar 2012 ¹¹⁸ Cochrane review - analysis was not stratified by CKD and by line of treatment, some outcomes extracted at last time point even though it does not start from the baseline (for instance incidence of gout flares) Villazor-Isidro 2014 ¹²⁰ Systematic review - references checked Waldman 2018 ¹²¹ Incorrect population - patients with type 2 diabetes, not confirmed gout Wells 2012 ¹²³ Secondary analysis of Confirms trial - no relevant outcomes Whelton 2013 ¹²⁴ Incorrect analysis/incorrect study design - during the study any participant could switch which dose they were on/which drug. Study reports results for anyone who received febuxostat of any dose during the trial. White 2012 ¹²⁵ Incorrect study design - Overview of the study, protocol Wolff 2015 ¹²⁷ Systematic review - references checked Incorrect comparison - losartan compared to irbesartan Yamamoto 1997 ¹³⁰ Incorrect study design, non-randomised before and after study Yamanaka 2018 ¹³¹ Incorrect intervention - Febuxostat 40 mg plus colchicine versus febuxostat 40 mg plus col	Stamp 2018 ¹⁰⁸	Systematic review - references checked
Stevenson 2011 ¹¹¹ Incorrect study design - NICE technology appraisal Sun 2020 ¹¹⁴ Systematic review - references checked Sun 2020 ¹¹³ Incorrect comparison - febuxostat 40 mg daily for attacks versus control febuxostat 40 mg after the attacks Takahashi 2003 ¹¹⁵ Incorrect study design - expert opinion Tani 2014 ¹¹⁶ Incorrect study design - conference paper Tausche 2014 ¹¹⁷ Incorrect study design - non-randomised trial Cochrane review - analysis was not stratified by CKD and by line of treatment, some outcomes extracted at last time point even though it does not start from the baseline (for instance incidence of gout flares) Villazor-Isidro 2014 ¹²⁰ Systematic review - references checked Waldman 2018 ¹²¹ Incorrect population - patients with type 2 diabetes, not confirmed gout Wells 2012 ¹²³ Secondary analysis of Confirms trial - no relevant outcomes Whelton 2013 ¹²⁴ Incorrect analysis/incorrect study design - during the study any participant could switch which dose they were on/which drug. Study reports results for anyone who received febuxostat of any dose during the trial. White 2018 ¹²⁶ Incorrect study design - Overview of the study, protocol White 2018 ¹²⁷ Systematic review - references checked Vurzner 2001 ¹²⁸ Incorrect dose - febuxostat 40 mg or 80 mg (61% of the patients received 40 mg) Volff 2015 ¹²⁷ Systematic review - references checked Incorrect tough design, non-randomised before and after study Yamamoto 1997 ¹³⁰ Incorrect intervention - Febuxostat stepwise (10 to 40 mg per day) versus febuxostat 40 mg plus colchicine versus febuxostat 40 mg lus	Steinberg 2017 ¹¹⁰	Incorrect intervention - Arhalofenate
Sun 2020¹¹¹⁴ Systematic review - references checked Incorrect comparison - febuxostat 40 mg daily for attacks versus control febuxostat 40 mg daily for attacks versus control febuxostat 40 mg after the attacks Takahashi 2003¹¹¹5 Incorrect study design - expert opinion Tani 2014¹¹¹6 Incorrect study design - conference paper Tausche 2014¹¹¹7 Tayar 2012¹¹¹8 Cochrane review - analysis was not stratified by CKD and by line of treatment, some outcomes extracted at last time point even though it does not start from the baseline (for instance incidence of gout flares) Villazor-Isidro 2014¹²²0 Systematic review - references checked Waldman 2018¹²¹ Incorrect population - patients with type 2 diabetes, not confirmed gout Wells 2012¹²³ Secondary analysis of Confirms trial - no relevant outcomes Whelton 2013¹²⁴ Incorrect analysis/incorrect study design - during the study any participant could switch which dose they were on/which drug. Study reports results for anyone who received febuxostat of any dose during the trial. White 2012¹²⁵ Incorrect study design - Overview of the study, protocol White 2018¹²²6 Incorrect dose - febuxostat 40 mg or 80 mg (61% of the patients received 40 mg) Wolff 2015¹²7 Systematic review - references checked Incorrect comparison - losartan compared to irbesartan Yamamoto 1997¹³0 Incorrect study design, non-randomised before and after study Yamanaka 2018¹³¹ Incorrect intervention - Febuxostat stepwise (10 to 40 mg per day) versus febuxostat 40 mg plus colchicine versus febuxostat 40 mg	Stevenson 2009 ¹¹²	Meta-analysis - references checked
Sun 2020 ¹¹³ Incorrect comparison - febuxostat 40 mg daily for attacks versus control febuxostat 40 mg after the attacks Takahashi 2003 ¹¹⁵ Incorrect study design - expert opinion Tani 2014 ¹¹⁶ Incorrect study design - conference paper Tausche 2014 ¹¹⁷ Incorrect study design - non-randomised trial Cochrane review - analysis was not stratified by CKD and by line of treatment, some outcomes extracted at last time point even though it does not start from the baseline (for instance incidence of gout flares) Villazor-Isidro 2014 ¹²⁰ Systematic review - references checked Waldman 2018 ¹²¹ Incorrect population - patients with type 2 diabetes, not confirmed gout Wells 2012 ¹²³ Secondary analysis of Confirms trial - no relevant outcomes Whelton 2013 ¹²⁴ Incorrect analysis/incorrect study design - during the study any participant could switch which dose they were on/which drug. Study reports results for anyone who received febuxostat of any dose during the trial. White 2012 ¹²⁵ Incorrect study design - Overview of the study, protocol White 2018 ¹²⁸ Incorrect dose - febuxostat 40 mg or 80 mg (61% of the patients received 40 mg) Wolff 2015 ¹²⁷ Systematic review - references checked Norrect comparison - losartan compared to irbesartan Yamamoto 1997 ¹³⁰ Incorrect study design, non-randomised before and after study Yamanaka 2018 ¹³¹ Incorrect intervention - Febuxostat stepwise (10 to 40 mg per day) versus febuxostat 40 mg plus colchicine versus febuxostat 40 mg Ye 2013 ¹³² Systematic review - references checked Incorrect study design - cohort study	Stevenson 2011 ¹¹¹	
for attacks versus control febuxostat 40 mg after the attacks Incorrect study design - expert opinion Tani 2014 ¹¹⁸ Incorrect study design - conference paper Tausche 2014 ¹¹⁷ Incorrect study design - non-randomised trial Cochrane review - analysis was not stratified by CKD and by line of treatment, some outcomes extracted at last time point even though it does not start from the baseline (for instance incidence of gout flares) Villazor-Isidro 2014 ¹²⁰ Systematic review - references checked Waldman 2018 ¹²¹ Incorrect population - patients with type 2 diabetes, not confirmed gout Wells 2012 ¹²³ Secondary analysis of Confirms trial - no relevant outcomes Whelton 2013 ¹²⁴ Incorrect analysis/incorrect study design - during the study any participant could switch which dose they were on/which drug. Study reports results for anyone who received febuxostat of any dose during the trial. White 2012 ¹²⁵ Incorrect study design - Overview of the study, protocol White 2018 ¹²⁶ Incorrect dose - febuxostat 40 mg or 80 mg (61% of the patients received 40 mg) Wolff 2015 ¹²⁷ Systematic review - references checked Wurzner 2001 ¹²⁸ Incorrect study design, non-randomised before and after study Yamamoto 1997 ¹³⁰ Incorrect study design, non-randomised before and after study Yamanaka 2018 ¹³¹ Incorrect intervention - Febuxostat 40 mg plus colchicine versus febuxostat 40 mg Ye 2013 ¹³² Systematic review - references checked Yen 2020 ¹³³ Incorrect study design - cohort study	Sun 2020 ¹¹⁴	Systematic review - references checked
Tani 2014 ¹¹⁶ Incorrect study design - conference paper Tausche 2014 ¹¹⁷ Incorrect study design - non-randomised trial Cochrane review - analysis was not stratified by CKD and by line of treatment, some outcomes extracted at last time point even though it does not start from the baseline (for instance incidence of gout flares) Villazor-Isidro 2014 ¹²⁰ Systematic review - references checked Waldman 2018 ¹²¹ Incorrect population - patients with type 2 diabetes, not confirmed gout Wells 2012 ¹²³ Secondary analysis of Confirms trial - no relevant outcomes Whelton 2013 ¹²⁴ Incorrect analysis/incorrect study design - during the study any participant could switch which dose they were on/which drug. Study reports results for anyone who received febuxostat of any dose during the trial. White 2012 ¹²⁵ Incorrect study design - Overview of the study, protocol White 2018 ¹²⁶ Incorrect dose - febuxostat 40 mg or 80 mg (61% of the patients received 40 mg) Wolff 2015 ¹²⁷ Systematic review - references checked Nurzner 2001 ¹²⁸ Incorrect study design, non-randomised before and after study Yamamoto 1997 ¹³⁰ Incorrect study design, non-randomised before and after study Yamanaka 2018 ¹³¹ Incorrect intervention - Febuxostat stepwise (10 to 40 mg per day) versus febuxostat 40 mg plus colchicine versus febu	Sun 2020 ¹¹³	for attacks versus control febuxostat 40 mg after
Tausche 2014 ¹¹⁷ Incorrect study design - non-randomised trial Cochrane review - analysis was not stratified by CKD and by line of treatment, some outcomes extracted at last time point even though it does not start from the baseline (for instance incidence of gout flares) Villazor-Isidro 2014 ¹²⁰ Systematic review - references checked Waldman 2018 ¹²¹ Incorrect population - patients with type 2 diabetes, not confirmed gout Wells 2012 ¹²³ Secondary analysis of Confirms trial - no relevant outcomes Whelton 2013 ¹²⁴ Incorrect analysis/incorrect study design - during the study any participant could switch which dose they were on/which drug. Study reports results for anyone who received febuxostat of any dose during the trial. White 2012 ¹²⁵ Incorrect study design - Overview of the study, protocol White 2018 ¹²⁶ Incorrect dose - febuxostat 40 mg or 80 mg (61% of the patients received 40 mg) Wolff 2015 ¹²⁷ Systematic review - references checked Wurzner 2001 ¹²⁸ Incorrect comparison - losartan compared to irbesartan Yamamoto 1997 ¹³⁰ Incorrect study design, non-randomised before and after study Yamanaka 2018 ¹³¹ Incorrect intervention - Febuxostat stepwise (10 to 40 mg per day) versus febuxostat 40 mg plus colchicine versus febuxostat 40 mg norect study design - cohort study	Takahashi 2003 ¹¹⁵	Incorrect study design - expert opinion
Cochrane review - analysis was not stratified by CKD and by line of treatment, some outcomes extracted at last time point even though it does not start from the baseline (for instance incidence of gout flares) Villazor-Isidro 2014 ¹²⁰ Systematic review - references checked Waldman 2018 ¹²¹ Incorrect population - patients with type 2 diabetes, not confirmed gout Wells 2012 ¹²³ Secondary analysis of Confirms trial - no relevant outcomes Whelton 2013 ¹²⁴ Incorrect analysis/incorrect study design - during the study any participant could switch which dose they were on/which drug. Study reports results for anyone who received febuxostat of any dose during the trial. White 2012 ¹²⁵ Incorrect study design - Overview of the study, protocol White 2018 ¹²⁶ Incorrect dose - febuxostat 40 mg or 80 mg (61% of the patients received 40 mg) Wolff 2015 ¹²⁷ Systematic review - references checked Wurzner 2001 ¹²⁸ Incorrect comparison - losartan compared to irbesartan Yamamoto 1997 ¹³⁰ Incorrect study design, non-randomised before and after study Yamanaka 2018 ¹³¹ Incorrect intervention - Febuxostat stepwise (10 to 40 mg per day) versus febuxostat 40 mg plus colchicine versus febuxostat 40 mg plus colchicine versus febuxostat 40 mg plus colchicine versus febuxostat 40 mg locorrect study design - cohort study	Tani 2014 ¹¹⁶	Incorrect study design - conference paper
CKD and by line of treatment, some outcomes extracted at last time point even though it does not start from the baseline (for instance incidence of gout flares) Villazor-Isidro 2014 ¹²⁰ Systematic review - references checked Waldman 2018 ¹²¹ Incorrect population - patients with type 2 diabetes, not confirmed gout Wells 2012 ¹²³ Secondary analysis of Confirms trial - no relevant outcomes Whelton 2013 ¹²⁴ Incorrect analysis/incorrect study design - during the study any participant could switch which dose they were on/which drug. Study reports results for anyone who received febuxostat of any dose during the trial. White 2012 ¹²⁵ Incorrect study design - Overview of the study, protocol White 2018 ¹²⁶ Incorrect dose - febuxostat 40 mg or 80 mg (61% of the patients received 40 mg) Wolff 2015 ¹²⁷ Systematic review - references checked Wurzner 2001 ¹²⁸ Incorrect comparison - losartan compared to irbesartan Yamamoto 1997 ¹³⁰ Incorrect study design, non-randomised before and after study Yamanaka 2018 ¹³¹ Incorrect intervention - Febuxostat 40 mg plus colchicine versus febuxostat 40 mg Ye 2013 ¹³² Systematic review - references checked Yen 2020 ¹³³ Incorrect study design - cohort study	Tausche 2014 ¹¹⁷	Incorrect study design - non-randomised trial
Waldman 2018 ¹²¹ Wells 2012 ¹²³ Secondary analysis of Confirms trial - no relevant outcomes Whelton 2013 ¹²⁴ Whelton 2013 ¹²⁴ Incorrect analysis/incorrect study design - during the study any participant could switch which dose they were on/which drug. Study reports results for anyone who received febuxostat of any dose during the trial. White 2012 ¹²⁵ Incorrect study design - Overview of the study, protocol White 2018 ¹²⁶ Incorrect dose - febuxostat 40 mg or 80 mg (61% of the patients received 40 mg) Wolff 2015 ¹²⁷ Systematic review - references checked Wurzner 2001 ¹²⁸ Incorrect study design, non-randomised before and after study Yamanaka 2018 ¹³¹ Incorrect intervention - Febuxostat stepwise (10 to 40 mg per day) versus febuxostat 40 mg plus colchicine versus febuxostat 40 mg Ye 2013 ¹³² Systematic review - references checked Incorrect study design - cohort study	Tayar 2012 ¹¹⁸	CKD and by line of treatment, some outcomes extracted at last time point even though it does not start from the baseline (for instance
diabetes, not confirmed gout Wells 2012 ¹²³ Secondary analysis of Confirms trial - no relevant outcomes Whelton 2013 ¹²⁴ Incorrect analysis/incorrect study design - during the study any participant could switch which dose they were on/which drug. Study reports results for anyone who received febuxostat of any dose during the trial. White 2012 ¹²⁵ Incorrect study design - Overview of the study, protocol White 2018 ¹²⁶ Incorrect dose - febuxostat 40 mg or 80 mg (61% of the patients received 40 mg) Wolff 2015 ¹²⁷ Systematic review - references checked Wurzner 2001 ¹²⁸ Incorrect comparison - losartan compared to irbesartan Yamamoto 1997 ¹³⁰ Incorrect study design, non-randomised before and after study Yamanaka 2018 ¹³¹ Incorrect intervention - Febuxostat stepwise (10 to 40 mg per day) versus febuxostat 40 mg plus colchicine versus febuxostat 40 mg Ye 2013 ¹³² Systematic review - references checked Yen 2020 ¹³³ Incorrect study design - cohort study	Villazor-Isidro 2014 ¹²⁰	Systematic review - references checked
relevant outcomes Whelton 2013 ¹²⁴ Incorrect analysis/incorrect study design - during the study any participant could switch which dose they were on/which drug. Study reports results for anyone who received febuxostat of any dose during the trial. White 2012 ¹²⁵ Incorrect study design - Overview of the study, protocol White 2018 ¹²⁶ Incorrect dose - febuxostat 40 mg or 80 mg (61% of the patients received 40 mg) Wolff 2015 ¹²⁷ Systematic review - references checked Wurzner 2001 ¹²⁸ Incorrect comparison - losartan compared to irbesartan Yamamoto 1997 ¹³⁰ Incorrect study design, non-randomised before and after study Yamanaka 2018 ¹³¹ Incorrect intervention - Febuxostat stepwise (10 to 40 mg per day) versus febuxostat 40 mg plus colchicine versus febuxostat 40 mg Ye 2013 ¹³² Systematic review - references checked Yen 2020 ¹³³ Incorrect study design - cohort study	Waldman 2018 ¹²¹	
the study any participant could switch which dose they were on/which drug. Study reports results for anyone who received febuxostat of any dose during the trial. White 2012 ¹²⁵ Incorrect study design - Overview of the study, protocol White 2018 ¹²⁶ Incorrect dose - febuxostat 40 mg or 80 mg (61% of the patients received 40 mg) Wolff 2015 ¹²⁷ Systematic review - references checked Wurzner 2001 ¹²⁸ Incorrect comparison - losartan compared to irbesartan Yamamoto 1997 ¹³⁰ Incorrect study design, non-randomised before and after study Yamanaka 2018 ¹³¹ Incorrect intervention - Febuxostat stepwise (10 to 40 mg per day) versus febuxostat 40 mg Ye 2013 ¹³² Systematic review - references checked Yen 2020 ¹³³ Incorrect study design - cohort study	Wells 2012 ¹²³	
White 2018 ¹²⁶ Incorrect dose - febuxostat 40 mg or 80 mg (61% of the patients received 40 mg) Wolff 2015 ¹²⁷ Systematic review - references checked Wurzner 2001 ¹²⁸ Incorrect comparison - losartan compared to irbesartan Yamamoto 1997 ¹³⁰ Incorrect study design, non-randomised before and after study Yamanaka 2018 ¹³¹ Incorrect intervention - Febuxostat stepwise (10 to 40 mg per day) versus febuxostat 40 mg plus colchicine versus febuxostat 40 mg Ye 2013 ¹³² Systematic review - references checked Yen 2020 ¹³³ Incorrect study design - cohort study	Whelton 2013 ¹²⁴	the study any participant could switch which dose they were on/which drug. Study reports results for anyone who received febuxostat of
Wolff 2015 ¹²⁷ Systematic review - references checked Wurzner 2001 ¹²⁸ Incorrect comparison - losartan compared to irbesartan Yamamoto 1997 ¹³⁰ Incorrect study design, non-randomised before and after study Yamanaka 2018 ¹³¹ Incorrect intervention - Febuxostat stepwise (10 to 40 mg per day) versus febuxostat 40 mg plus colchicine versus febuxostat 40 mg Ye 2013 ¹³² Systematic review - references checked Yen 2020 ¹³³ Incorrect study design - cohort study	White 2012 ¹²⁵	· · ·
Wurzner 2001 ¹²⁸ Incorrect comparison - losartan compared to irbesartan Yamamoto 1997 ¹³⁰ Incorrect study design, non-randomised before and after study Yamanaka 2018 ¹³¹ Incorrect intervention - Febuxostat stepwise (10 to 40 mg per day) versus febuxostat 40 mg plus colchicine versus febuxostat 40 mg Ye 2013 ¹³² Systematic review - references checked Yen 2020 ¹³³ Incorrect study design - cohort study	White 2018 ¹²⁶	
Yamamoto 1997 ¹³⁰ Incorrect study design, non-randomised before and after study Yamanaka 2018 ¹³¹ Incorrect intervention - Febuxostat stepwise (10 to 40 mg per day) versus febuxostat 40 mg plus colchicine versus febuxostat 40 mg Ye 2013 ¹³² Systematic review - references checked Yen 2020 ¹³³ Incorrect study design - cohort study	Wolff 2015 ¹²⁷	Systematic review - references checked
Yamanaka 2018 ¹³¹ Incorrect intervention - Febuxostat stepwise (10 to 40 mg per day) versus febuxostat 40 mg plus colchicine versus febuxostat 40 mg Ye 2013 ¹³² Systematic review - references checked Yen 2020 ¹³³ Incorrect study design - cohort study	Wurzner 2001 ¹²⁸	·
to 40 mg per day) versus febuxostat 40 mg plus colchicine versus febuxostat 40 mg Ye 2013 ¹³² Systematic review - references checked Yen 2020 ¹³³ Incorrect study design - cohort study	Yamamoto 1997 ¹³⁰	
Yen 2020 ¹³³ Incorrect study design - cohort study	Yamanaka 2018 ¹³¹	to 40 mg per day) versus febuxostat 40 mg plus
	Ye 2013 ¹³²	Systematic review - references checked
Yin 2018 ¹³⁴ Systematic review - references checked	Yen 2020 ¹³³	Incorrect study design - cohort study
	Yin 2018 ¹³⁴	Systematic review - references checked

Study	Exclusion reason
Yu 2007 ¹³⁵	Incorrect study design - literature review
Zhang 2017 ¹³⁸	Systematic review - references checked
Zhang 2021 ¹³⁹	Systematic review - references checked

1

2 Health Economic studies

- 3 Published health economic studies that met the inclusion criteria (relevant population,
- 4 comparators, economic study design, published 2005 or later and not from non-OECD
- 5 country or USA) but that were excluded following appraisal of applicability and
- 6 methodological quality are listed below. See the health economic protocol for more details.

7 **Table 89**: Studies excluded from the health economic review

Reference	Reason for exclusion
Perez-Ruiz 2016 ⁸⁷	This study was assessed as partially applicable (Spanish setting may not reflect current NHS context); however, given that a more applicable UK analysis by Beard 2013 ⁵ was available based on the same RCTs and model structure this study was selectively excluded.