



### Slides for Public observer – Redacted

# Mogamulizumab for treating mycosis fungoides or Sézary syndrome cutaneous T-cell lymphoma [ID1405]

Lead team: Natalie Hallas, Nigel Langford, Ugochi Nwulu

**ERG**: KSR

Technical team: Stephen O' Brien, Alex Filby, Abi Senthinathan,

Frances Sutcliffe

Company: Kyowa Kirin

ACM 18th July 2020

## Mycosis fungoides or Sézary syndrome

- Cutaneous T-cell lymphoma (CTCL) is a rare type of non-Hodgkin's lymphoma that affects the skin.
  - Mycosis fungoides (MF) is the most common type of CTCL
  - Sézary syndrome (SS) is closely related to MF and refers to a condition when cancerous T-cells (Sézary cells) are found in the blood as well as the lymph nodes
- It is caused by the uncontrolled growth of T-lymphocytes within the skin:
  - Many types of CTCL start as flat red patches or plaques on the skin, which progress to skin tumours, and may be itchy and sometimes painful
  - Some people experience swelling of the lymph nodes
- Between 2009 and 2013, 1,659 people were newly diagnosed with CTCL of which around 55% were MF
- The majority of people diagnosed with cutaneous T-cell lymphoma are over the age of 50 but it can also affect young people

## Mogamulizumab (Poteligeo, Kyowa Kirin)

Company's proposed positioning is narrower than MA (severe disease after brentuximab or if it's not appropriate) see issue 1

Marketing authorisation (received Jan 2019)	Treatment of adult patients with mycosis fungoides (MF) or Sézary syndrome (SS) who have received at least one prior systemic therapy.
Mechanism of action	Mogamulizumab is a defucosylated, humanized IgG1 kappa immunoglobulin that selectively binds to C-C chemokine receptor type 4 (CCR4), a G-protein-coupled receptor for C-C chemokines that is involved in the trafficking of lymphocytes to various organs including the skin, resulting in depletion of the target cells.
Administration	The recommended dose is 1 mg/kg mogamulizumab administered as an intravenous infusion over at least 60 minutes. Administration is weekly on days 1, 8, 15 and 22 of the first 28-day cycle, followed by infusions every two weeks on Days 1 and 15 of each subsequent 28-day cycle until disease progression or unacceptable toxicity.
Price	The list price is £1,329 per vial (20mg of mogamulizumab in 5ml, corresponding to 4mg/ml), the course of a treatment is £57,109. Simple discount PAS approved (updated post TE)

## Treatment pathway for severe disease

### MF severe disease (Stage IIB to IV)

skin-directed therapy, total skin electron beam therapy, bexarotene, interferon, methotrexate, extracorporeal photopheresis, external beam radiotherapy, chemotherapy

- Brentuximab (CD30-positive disease TA577)
- Bexarotene
- Reduced intensity allogenic SCT
- Mogamulizumab (MA after 1 prior therapy; company position if brentuximab is not appropriate)
- Chemotherapy
- Reduced intensity allogenic SCT
- total skin electron beam therapy
- Mogamulizumab (company position: after progression with brentuximab or if it's not appropriate)

### SS severe disease (Stage IVA to IVB)

extracorporeal photopheresis, bexarotene, interferon, methotrexate, external beam radiotherapy, chemotherapy

- Chemotherapy
- Brentuximab (CD30-positive disease TA577)
- Bexarotene
- Reduced intensity allogenic SCT
- Mogamulizumab (MA after 1 prior therapy; company position if brentuximab is not appropriate)
- Clinical trials
- Mogamulizumab (company position: after progression with brentuximab or if it's not appropriate)

## Patient and carer perspectives

- People with CTCL usually live with their condition for many years, and experience symptoms flaring up
- Itching all the time can have a significant impact on quality of life. Skin may be painful, particularly if people have tumours or if areas of skin weep or become infected
- Psychological and social wellbeing are significantly affected, particularly at more advanced stages. Also applies to carers - often the main source of support and help with day-to-day activities

There are many possible treatments for CTCL, but the effects are often short-lived and significantly affect

patients' quality of life





The itching controls every aspect of my life. Very poor sleep patterns due to applying emollients 24 hours a day... I am not functioning as a human being

Open wounds all over my body but in particular my hands and feet...unable to hold pen or crockery and have to wear gloves filled with creams 24 hours a day

Mogamulizumab has transformed my life in recent months. Previous treatments like ECP and Interferon never really had any beneficial results in improving my condition whereas now mogamulizumab has.

## Key clinical data sources

## Primary data source used in model: MAVORIC

372 adults with stage IB-IVB relapsed or refractory MF or SS and ECOG ≤ 1

Mogamulizumab 1 mg/kg (n =186 in ITT)

Vorinostat 400 mg (n=186 in ITT)

136 (73%) crossed over to mogamulizumab (disease progression after at least 2 cycles or unable to tolerate)

Severe disease IIB-IVB (n=150)

Severe disease IIB-IVB (n=137) 72% crossed-over

### NICE

## Secondary data sources (not used in model)

### <u>ALCANZA</u>

- Phase 3 trial brentuximab vs. physician's choice (methotrexate or bexarotene)
- 128 adults with ECOG 0-1 and:
  - CD30+ MF who had ≥1 previous systemic therapy, or
  - CD30+ primary cutaneous anaplastic large cell lymphoma (subtype of CTCL) who had ≥1 previous systemic therapy or radiotherapy
  - No patients with SS
- Main trial in TA577 brentuximab (results were confounded by treatment switching and no robust OS estimate for physician's choice was available)

## **Cross over adjustment**

72% in vorinostat arm crossed over to moga so company, tech team & ERG all agree adjustment to OS estimates is appropriate to estimate what would have happened in comparator arm if no switching

Method	Assumptions	Company	ERG
RPSFTM	Common treatment effect (same treatment effect regardless of when it was received)	<ul> <li>Assumptions not met</li> <li>Counter-intuitive HR as it favoured vorinostat</li> </ul>	Agree results may not be clinically plausible
IPCW; Company preferred	No unmeasured confounders (that predict switching & prognosis)	Used stabilised weights obtained from a logistic regression model	<ul> <li>Most favorable estimates</li> <li>Not possible to fully assess how weights obtained</li> <li>If low % who did not switch despite being eligible IPCW may be biased</li> </ul>
TSE; ERG preferred	No unmeasured confounders at secondary baseline (switching permitted after progression – all patients at similar disease stage)	Not appropriate because 1) OS extrapolations lacked plausibility compared with external data and 2) does not account for potential post-progression benefit	<ol> <li>TSE should not be ruled out as OS estimates were as similar to the company's external data as the IPCW</li> <li>No sufficient evidence to support this benefit</li> </ol>

Abbreviations: IPCW, Inverse Probability of Censoring Weights; RPSFTM, Rank preserving structural time model; TSE, Two-stage estimation

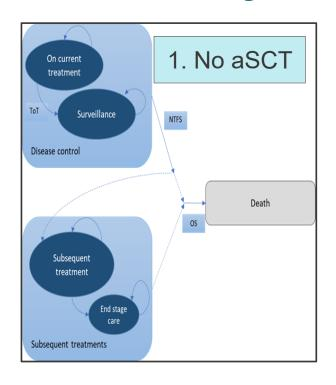
## Key clinical evidence

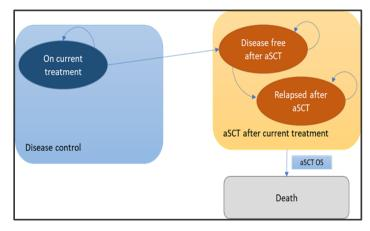
Outcome	MAVORIC ITT population (n=372)		MAVORIC severe	disease (n=287)
	Mogamulizumab	Vorinostat	Mogamulizumab	Vorinostat
Median PFS	7.70 (5.67 to 10.33)	3.10 (2.87 to 4.07)	9.4 (5.7 to 14.0)	3.1 (2.9 to 3.9)
PFS	HR 0.53 (0.4	1 to 0.69)	HR 0.43 (0.	31 to 0.58)
Median OS unadjusted				
IPCW				
TSE				
OS unadjusted				
IPCW				
TSE				
Median NTFS	9.6 (7.0 to 11.8)	3.37 (3.1 to 4.0)		
Median TOT	5.6 (4.4 to 7.1)	2.9 (2.4 to 3.3)		

All OS data excludes patients who had an aSCT

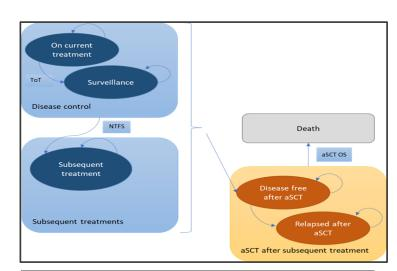
Abbreviations: NTFS, next treatment-free survival; TOT, time on treatment; IPCW, Inverse Probability of Censoring Weights; TSE, Two-stage estimation

## **Summary of 3 modelled treatment pathways**





2. aSCT after current treatment (occurs at 18 weeks)



3. aSCT after subsequent treatment (occurs at weeks for moga & weeks for SC)

- All patients start in the 'On current treatment' health state
- Can move to the dead state any time (based on OS and general population mortality)
- When treatment stopped, patients move to:
  - 'surveillance' health state if symptoms controlled without treatment
  - 'subsequent treatment' health state if disease progresses (based on NTFS) and have symptomatic care and increased monitoring
- In the last six months of life, end stage care modelled with ↑ resource use and ↓ quality of life.

## Issues resolved after technical engagement

	Summary	Stakeholder	Technical team	Base case?
4	Company use estimated aSCT after current treatment (not allowed in MAVORIC).  Treatment effect may differ if aSCT had been allowed in trial so ERG prefer to remove aSCT – may not be in line with clinical practice but reduces bias	Company submitted weighted analyses but ERG suggest questionable	Agree with ERG and prefer to remove aSCT (minimal impact on ICER)	Company X ERG √
6	Company use cycle-specific utility values for first 12 weeks. The ERG suggest this is questionable because there were some counter-intuitive patterns, it's less robust & adds uncertainty to the model	Company use cycle-specific utility in revised base case	Prefer to include average 'on treatment' health-state specific utility	Company X ERG √
Oth	er resolved issues in TR			
	<ul> <li>Company preferred extrapolation:</li> <li>next treatment-free survival (NTFS):     generalised gamma both arms</li> <li>DFS after aSCT: Gompertz     ERG prefer lognormal for both NTFS &amp; DFS</li> <li>ERG corrected errors (2 related to the implementation of aSCT and 1 related to PFS utility used in TA577) &amp; 45-year horizon</li> </ul>	None	Agree with ERG (minimal impact on ICER)	Company X ERG √

## **Key considerations**

Note: orange boxes for discussion; green is resolved (previous slide)



Issue	Company revised base case	Technical team	Impact
1. Population	MAVORIC subgroup with severe disease (stage ≥IIB MF and all SS) after BV or if BV is not appropriate	Subgroup is in line with company positioning but there is uncertainty from mixed lines of treatment	
2. Comparator	Clinical effectiveness: Vorinostat Modelled: Bexarotene	Uncertain relative effectiveness as vorinostat not licensed/used in UK	?
3a. Cross over	IPCW adjustment method	Both IPCW & TSE plausible	
3b. Extrapolation	OS: moga: lognormal; SC: exponential	OS: exponential for both arms	
	NTFS: generalised gamma	NTFS: lognormal for moga	
	DFS after aSCT: Gompertz	DFS after aSCT: lognormal	<b>₩</b>
4. aSCT	aSCT after current treatment is based on clinical advice	Accept ERG changes to assume no aSCT after current treatment	
5. Stopping rule	2-year stopping rule for moga	Prefer to remove as not in SPC/trial	
6. Utility values	Use cycle-specific utility values for first 12 weeks	Prefer average 'on treatment' health-state specific utility	
	Include caregiver utilities	Prefer to remove caregiver utilities	

## **Issue 1:** Population



TE questions on clinical relevance of severe disease subgroup & MAVORIC generalisability

### **Background**

The company's positioning of mogamulizumab is narrower than the full MA

MA & NICE scope	Company's proposed positioning	MAVORIC trial	Company base case
Adults with MF or	Adults with advanced MF or SS (i.e.	Adults with MF or SS	MAVORIC severe
SS who have	stage ≥IIB MF and all SS) after at	(Stage IB, II-A, II-B,	disease subgroup
had at least one	least one prior systemic therapy who	III or IV) after at least	(stage ≥IIB MF &
prior systemic	are clinically ineligible for or	1 prior therapy with	all SS)
therapy	refractory to brentuximab vedotin	ECOG 0 or 1	

### Company

Severe disease subgroup is in line with the expected use in clinical practice in the NHS and represents the population with the greatest unmet need

#### Tech team

- Severe disease subgroup is in line with company's positioning
- Unclear proportions for each line of treatment in modelled population

Uncertainty from mixed lines of treatment

### **Technical engagement response:**

- 1 clinical expert: severe subgroup clinically relevant & MAVORIC results generalisable
- No new evidence from company around proportions at each line of treatment & no separate analyses by line of treatment or MF/SS

## Issue 1: MAVORIC baseline characteristics

Characteristic	ITT (n=372, %)	Severe disease (n=287, %)	Prior BV (n=20, %)
Median age		65-67 (26-101)	
Male		173 (60.3)	
ECOG 0		155 (54.0)	
ECOG 1		130 (45.3)	
Stage IB-IIA		0	
Stage IIB		55 (19.2)	
Stage IIIA-IIIB		38 (13.2)	
Stage IVA1		155 (54.0)	
Stage IVA2		31 (10.8)	
Stage IVB <sup>a</sup>		8 (2.8)	
Median prior systemic			
therapies (range)			
MF			
SS			

<sup>&</sup>lt;sup>a</sup> two patients in the ITT population (one in each treatment group) were noted to have stage IVB disease at baseline but did not have measurable visceral disease at baseline

**1 Clinical expert:** BV is licensed for those with CD-30 positive disease (around 15 to 20%). Those with CD-30 negative disease would have Moga 2<sup>nd</sup> line

Do trial results adequately reflect the company's proposed severe disease subgroup? Are results from MAVORIC generalisable to the NHS in England? Is it acceptable to used a population that includes mixed lines of treatment?

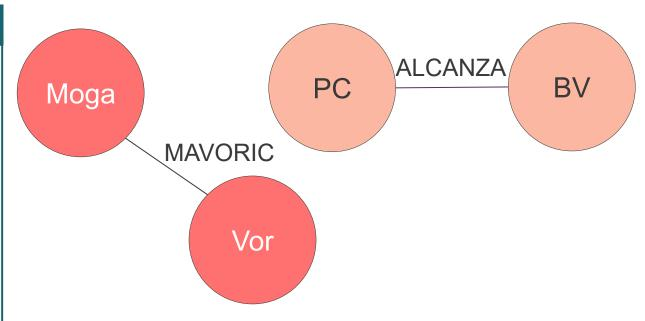
## **Issue 2:** Comparator



TE questions on current treatments used in NHS & use of vorinostat as a proxy

### **Background**

- MAVORIC compared moga with vorinostat, a treatment that is not used or licensed in the UK
- Population in ALCANZA differs to MAVORIC & high level of cross-over in both trials
- Company do not have access to ALCANZA IPD to calculate adjusted OS in physician's choice arm
- No comparison of moga vs. physician's choice (methotrexate or bexarotene)



BV, Brentuximab vedotin; Moga, mogamulizumab; PC, physician's choice; Vor, vorinostat

### Company

- Vorinostat is suitable proxy for standard care in NHS (similar PFS to physician's choice in ALCANZA)
- Clinical advice from 3 clinicians suggest bexarotene is most commonly used

Revised base case comparator: bexarotene

### **Tech team**

Using MAVORIC to model moga vs. standard care in NHS results in uncertainty because vorinostat is not licensed in UK – this may be unresolvable because of a lack of evidence

**Prefer mixed treatment to model SC** 

## Issue 2: Company's TE response – new comparator

Company's original analyses		Company i analyses p		
Treatment	Base case	Base case	Scena	rios
Methotrexate		_		-
Bexarotene		100%		
Interferon alfa-2a*				
(peginterferon)		-	-	
Gemcitabine		-	-	-
СНОР		-	-	-
Liposomal				
doxorubicin		-	-	-
Etoposide		-	-	-
Prednisolone		-	-	-
PUVA		-	-	-
ECP		-	-	-
TSEBT		-	-	-

CHOP, Gemcitabine; cyclophosphamide plus doxorubicin, vincristine, prednisolone; ECP, Extracorporeal photopheresis; PUVA, Psoralen plus ultraviolet light therapy; TSEBT, Total skin electron beam therapy

### Company

- Based on responses from 3 clinicians using moga
- Interferon not available in NHS & lack of efficacy data for pegylated interferon
- Methotrexate mostly used stage III erythrodermic disease (1st line)
- Bexarotene most common comparator but less clear in SS

### **ERG**

Using a single comparator may be an over-simplification of treatment pathway, especially for SS but useful scenario analysis

### Technical engagement response:

One clinical expert: would use chemo for all patients but this is not very effective & ↑ risk infection. Unable to comment on vorinostat as not available in UK.

## **Issue 2:** Company's TE response – comparator treatment duration

### Company

- Company submission used conservative assumption that the comparator treatment duration cannot be longer than the time on vorinostat
- Treatment duration with vorinostat is shorter than treatments used in UK therefore cost of comparator was underestimated
- Company's revised base case uses alternative mean duration of treatment

Treatment	Mean duration of treatment	Source	Implementation
Bexarotene	48 weeks	NHS England	Exponential
Methotrexate	48 weeks	budget impact	distribution fitted to
Interferon alpha-2a	12 months	analysis submission	the mean

#### **ERG**

- Although it's justified to adjust length of treatment to UK data where available, there are some concerns about this adjustment:
  - source of the data is not provided by the company
  - both adjustments using bexarotene & adapting length of treatment mean the modelled comparator effectiveness and costs refer to completely different treatments, around which there is a lot of uncertainty.
- Useful scenarios but ERG base case unchanged & difficult to assess relative effectiveness of moga in UK

## Issues 3a & 3b: Cross-over adjustment & OS extrapolation



TE questions on clinically plausible OS estimates for standard care in NHS

### **Background**

- 72% in severe disease subgroup crossed over from vorinostat to mogamulizumab
- MAVORIC was not powered to detect OS differences (only 23% of patients had an OS event)

### Company

- Prefer IPCW as produces clinically plausible results & accounts for potential post progression effect of moga
- Disease modifying effect of moga would result in longer tail for SoC

Cross over: IPCW is most appropriate; OS: Exponential for SC, lognormal for moga

### **ERG**

- There is substantial uncertainty because all adjustment methods are associated with bias
- Questionable that the main survival benefit of moga accrued on subsequent treatments
- Uncertain if moga is disease modifying

Cross over: IPCW and TSE - both uncertain; OS: Exponential for both arms


Cross over adjustment	Median survival (months)		Hazard ratio
	Moga	Vor	
None			
IPCW (Company preferred)			
TSE (ERG preferred)			

## Issues 3a & 3b: Cross-over adjusted OS (severe disease from MAVORIC)

Issues 3a & 3b: Company preferred (IPCW,

MOG: lognormal & SC: exponential)

## Issues 3a & 3b: ERG preferred (TSE & exponential)



### Issues 3a & 3b: OS for standard care arm

			Proportion alive, years (%)				
	Cross over	Extrapolation	1	3	5	10	
MAVORIC	IPCW	Kaplan-Meier	44	39*	-	-	/
Company base case		Exponential	67	31	14	2	
Best statistical fit	IPCW	Generalised gamma					
MAVORIC	TSE	Kaplan-Meier	78	51*	-	- /	
ERG preferred	TSE	Exponential	81	53	35	12	
Observatio	nal data	(table 27 in cor	npany	, subr	nissio	n)	
HES	NA	NA	57	31	25	-	
Talpur 2012	NA	NA	91	68	51	34	
Kim 2003	NA	NA	67	40	32	15	
<b>Agar 2010</b>	NA	NA	-	-	37	22	
Guideline	NA	NA			18-	15-	

**Company:** Generalised gamma for standard care has long plateau – not realistic in UK

ERG: Clinical expert advice suggested TSE produced most clinically plausible OS estimates but all adjustment methods are biased (results vary vastly). Exponential best statistical fit for TSE. Population, treatment line & treatment differ in HES data

Company: HES data shows better expected survival compared with MAVORIC because there was a lower proportion with SS (47% in MAVORIC vs.7-15%) and stage IV disease (52% vs. 6-7%)

**NICE** 

Which cross-over adjustment and OS extrapolation most closely estimates survival for people having standard care in NHS in England?

65

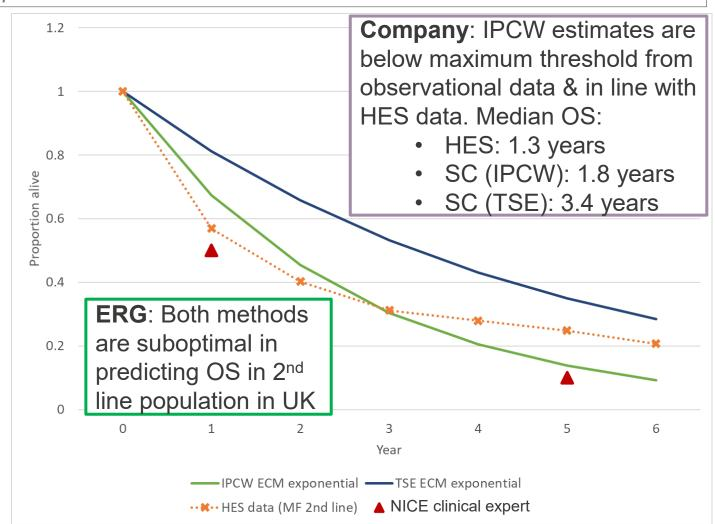
34

## Issues 3a & 3b: Company's TE response - HES data



TE: Company asked to provide details of HES data and breakdown of OS data

Characteristic	MF	SS
Mean age at diagnosis		
Male		
Second line the	erapy	
SACT		
Radiotherapy		
Allogenic SCT		
Other SCT		
Skin phototherapy		
Skin surgery		



	Year	1	2	3	4	5	6	7	8
Hospital episode statistics (HES)	MF (n=82)	57%	40%	31%	28%	25%	21%	21%	21%
	SS (n=14)	57%	49%	40%	40%	40%	10%	10%	-

## Issue 5: Mogamulizumab stopping rule



TE question on if a 2-year stopping rule is clinically appropriate

### **Background**

- No stopping rule in SPC or MAVORIC trial
- In MAVORIC of patients in the subgroup with severe disease and in the ITT population having moga at 2 years

### Company

- Apply stopping rule based on clinical input and clinical benefits from MAVORIC
- Moga treatment effect with a stopping rule is likely to be similar to MAVORIC as only small proportion having treatment at 2 years
- Moga is disease-modifying and clinical advice suggests potential benefit after progression

**Use 2-year stopping rule** 

### **Tech team**

- No robust estimate of treatment effect for moga after treatment is stopped at 2 years
- Using 2 year stopping rule introduces additional uncertainty

2-year stopping rule is not evidence based

### TE response:

- 1 clinical expert: appropriate for most patients but some have disease that responds well for longer
- Company: use of stopping rule is in line with clinical expert opinion

## **Issue 6:** Carer utility values



TE question on impact of MF & SS on carers and how this compares to other cancers

### **Background**

- EQ-5D-3L data collected in MAVORIC
- Company's vignette study (n=100) was used to evaluate carer utilities. Vignettes were informed by a targeted review of qualitative studies of people with cutaneous T-cell lymphoma and/or their caregivers and interviews with specialists. Vignettes were scored by people from the general population and valued using the van Hout mapping algorithm

### **Tech team**

- Methods used to derive carer utilities may not be robust → based on vignette and not in line with NICE methods guide (adds uncertainty)
- Larger impact on ICER with TSE

### Prefer to exclude carer utility

### Company

- Vignette showed caregiver utility values lower in third-line vs. second-line treatment
- Conservative approach used → apply in disease control state only
- Base case includes carer utility gain for time spent in the disease control health state in the Moga arm

Include utility values for carers

### TE response:

- 1 clinical expert: huge burden on carers.
  Patients have painful, itchy, disfiguring lesions, often involving hands/ feet so affecting function and fear of cancer diagnosis with no widely available cure
- Company: use conservative approach (only applied to disease control health state)

## **End-of-life**



TE: Company asked to provide data to address EOL criteria as this was not in submission

	Mogamulizumab		Vori	nostat	Standard care		
	Mean OS months	Median OS months	Mean OS months	Median OS months	Mean OS months	Median OS months	OS gain months
MAVORIC severe disease	NA		NA		NA	NA	
Company base case (IPCW)	101	NA	NA	NA	37	21	64
Tech team preferred	78	NA	NA	NA	33 to 59	NA	19 to 45
HES data	NA	NA	NA	NA	NR	MF: 18 SS: 12	NA

**ERG**: evidence suggests life expectancy >24 months & uncertainty around whether moga could be associated with >3 month OS gain as vorinostat is used as a proxy for standard care

## Cost-effectiveness results (updated PAS)

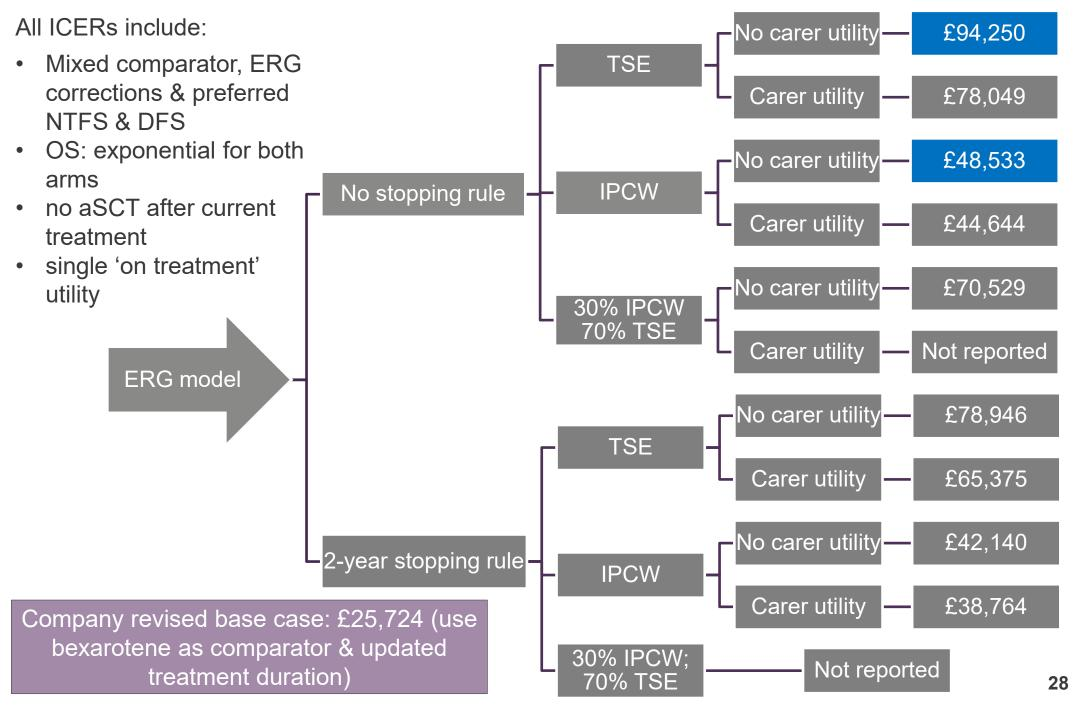
		ICER (£/QALY)				
	Costs (£)	LYGs	QALYs	ICER (Z/QALI)		
1. Company revised base case (bexarotene as comparator & ↑ treatment duration)						
Mogamulizumab vs. SC	£72,736	3.69	2.83	£25,724		
2. Revert to mixed comparator	and resolved i	ssues (ERG	corrected erro	ors, NTFS & DFS		
extrapolations, no aSCT after (	current treatme	nt & use sinç	gle utility for '	on treatment')		
Mogamulizumab vs. SC	£96,116	3.84	2.91	£33,048		
3. Apply 2) and TSE cross-ove	r adjustment in	stead of IPC	N			
Mogamulizumab vs. SC	£77,444	2.10	1.72	£44,993		
4. Apply 2) and exponential ex	trapolation for	OS (both trea	ntment arms)			
Mogamulizumab vs. SC	£85,849	2.83	2.21	£38,764		
5. Apply 2) and remove 2 year stopping rule						
Mogamulizumab vs. SC	£109,139	3.84	2.91	£37,526		
6. Apply 2) and remove carer utility						
Mogamulizumab vs. SC	£96,116	3.84	2.73	£35,194		
7a. Tech team preferred upper threshold using TSE adjustment (apply 2 to 6)						
Mogamulizumab vs. SC	£80,201	1.09	0.85	£94,250		
7b. Tech team preferred lower threshold using IPCW adjustment (apply 2, 4-6)						
Mogamulizumab vs. SC	£98,872	2.83	2.04	£48,533		

**NICE** 

## Company's new scenario post TE

- Company present new scenario in response to TE using alternative disease management costs:
  - Previously used a conservative approach with costs from TA577 but these could be overestimated
  - Lower costs used in HES database (no data for community-based costs)
  - Scenario: resource use from HES with updated current unit costs reduced the company's revised base case ICER from £25,724 to £22,512

### **Tech team scenarios**



## Additional areas of uncertainty

From table 8 in technical report → these are areas of uncertainty that cannot be resolved. Committee should be aware of these when making its recommendations.

Issue	Why issue is important	Impact on ICER
Immature evidence base	Median overall survival in the trial has not yet been reached (23% of patients had OS event)	Unknown
Treatment effect for SC	The estimated treatment effect in the standard care arm is based on vorinostat (not licensed in the UK) – see issue 2	Unknown
Cross-over in MAVORIC	<ul> <li>72% cross-over from vorinostat arm to Moga</li> <li>Large variation in adjusted OS for SC</li> <li>See issue 3a for details</li> </ul>	The IPCW and TSE methods to adjust for cross-over are explored
Allogenic SCT	aSCT after current treatment was not allowed in MAVORIC and the treatment effect may differ if people had been allowed this. There are also issues around the use of fixed time points for aSCT and the clinical plausibility of the estimates used in the model.	Removing aSCT after current treatment has minimal impact on ICER but may not reflect clinical practice

**NICE** 

## Innovation, equality & CDF

### **Innovation**

- The company considers mogamulizumab to be innovative.
  - The technical team considers that all relevant benefits associated with mogamulizumab are adequately captured in the model.

### **Equality**

The company submission does not identify any specific equalities considerations

### **Cancer Drugs Fund**

- The company submission does not include CDF proposal
- CDF should be considered if:
  - Model is structurally robust for decision-making
  - There is plausible potential to be cost-effective
  - Further data collection would reduce clinical uncertainty

### **NICE**

## **Key Issues**

Issue	Question for committee	Tech team	Impact
1. Population	<ul> <li>Do trial results adequately reflect company's proposed severe disease subgroup?</li> <li>Are results from MAVORIC generalisable to the NHS in England?</li> <li>Is it acceptable to use a population that includes mixed lines of treatment?</li> </ul>	There is uncertainty from mixed lines of treatment	
2. Comparator	Is it appropriate to use bexarotene alone as a comparator?	Uncertain relative effectiveness as vorinostat not licensed/used in UK	
3a. Cross over	Which cross-over adjustment and OS extrapolation most closely estimates survival for people having	Both IPCW & TSE plausible	
3b. Extrapolation	standard care in the NHS in England?	OS: exponential for both arms	
5. Stopping rule	Is a 2-year stopping rule appropriate?	Prefer to remove as not in SPC/trial	
6. Carer utility	Is it appropriate to remove carer utilities?	Prefer to remove caregiver utilities	
Other	End of life and Cancer drugs fund	-	