National Institute for Health and Care Excellence

Draft for consultation

Meningitis (bacterial) and meningococcal disease: recognition, diagnosis and management

[C1] Evidence reviews for timing of antibiotics for bacterial meningitis

NICE guideline number tbc Evidence review underpinning recommendations 1.2.3, 1.2.5, 1.4.1, 1.4.9, and 1.6.1 to 1.6.3 in the NICE guideline September 2023

> Draft for consultation This evidence review was developed by NICE



Disclaimer

The recommendations in this guideline represent the view of NICE, arrived at after careful consideration of the evidence available. When exercising their judgement, professionals are expected to take this guideline fully into account, alongside the individual needs, preferences and values of their patients or service users. The recommendations in this guideline are not mandatory and the guideline does not override the responsibility of healthcare professionals to make decisions appropriate to the circumstances of the individual patient, in consultation with the patient and/or their carer or guardian.

Local commissioners and/or providers have a responsibility to enable the guideline to be applied when individual health professionals and their patients or service users wish to use it. They should do so in the context of local and national priorities for funding and developing services, and in light of their duties to have due regard to the need to eliminate unlawful discrimination, to advance equality of opportunity and to reduce health inequalities. Nothing in this guideline should be interpreted in a way that would be inconsistent with compliance with those duties.

NICE guidelines cover health and care in England. Decisions on how they apply in other UK countries are made by ministers in the <u>Welsh Government</u>, <u>Scottish Government</u>, and <u>Northern Ireland Executive</u>. All NICE guidance is subject to regular review and may be updated or withdrawn.

Copyright

© NICE 2023. All rights reserved. Subject to Notice of rights.

ISBN:

Contents

Timing o	f antib	iotics for bacterial meningitis	6				
Revie	ew que	stion	6				
	Introd	uction	6				
	Summary of the protocol						
	Methods and process						
	Effecti	iveness evidence	7				
	Summ	nary of included studies	7				
	Summ	nary of the evidence	. 12				
	Econo	mic evidence	. 13				
	Econo	mic model	. 13				
	The co	ommittee's discussion and interpretation of the evidence	. 13				
	Recon	nmendations supported by this evidence review	. 15				
Refe	rences	– included studies	. 16				
Appendie	ces		. 18				
Appendix	хA	Review protocols	. 18				
	Review	w protocol for review question: What is the optimal timing of antibiotic administration for people with suspected bacterial meningitis?	. 18				
Appendix	хВ	Literature search strategies	. 27				
	Literat	ture search strategies for review question: What is the optimal timing of antibiotic administration for people with suspected bacterial meningitis?.	. 27				
Appendix	хC	Effectiveness evidence study selection	. 34				
	Study	selection for: What is the optimal timing of antibiotic administration for people with suspected bacterial meningitis?	. 34				
Appendix	x D	Evidence tables	. 35				
	Evider	nce tables for review question: What is the optimal timing of antibiotic administration for people with suspected bacterial meningitis?	. 35				
Appendix	хE	Forest plots	. 49				
	Forest	t plots for review question: What is the optimal timing of antibiotic administration for people with suspected bacterial meningitis?	. 49				
Appendix	хF	GRADE tables	. 50				
	GRAD	E tables for review question: What is the optimal timing of antibiotic administration for people with suspected bacterial meningitis?	. 50				
Appendix	x G	Economic evidence study selection	. 53				
	Study	selection for: What is the optimal timing of antibiotic administration for people with suspected bacterial meningitis?	. 53				
Appendix	хH	Economic evidence tables	. 54				
	Econo	mic evidence tables for review question: What is the optimal timing of antibiotic administration for people with suspected bacterial meningitis?.	. 54				
Appendix	хI	Economic model	. 55				
	Econo	mic model for review question: What is the optimal timing of antibiotic					

		administration for people with suspected bacterial meningitis?	55
Appendix	J	Excluded studies	56
E		ed studies for review question: What is the optimal timing of antibiotic administration for people with suspected bacterial meningitis?	56
Appendix	K	Research recommendations – full details	63
F		rch recommendations for review question: What is the optimal timing of antibiotic administration for people with suspected bacterial meningitis?	63

Timing of antibiotics for bacterial meningitis

3 Review question

4 What is the optimal timing of antibiotic administration for people with suspected bacterial 5 meningitis?

6 Introduction

Bacterial meningitis is a rare but serious infection, which can occur in any age group. Early
 recognition of the condition requires a high index of suspicion.

9 Once the diagnosis is suspected based on the clinical history and examination findings, 10 urgent investigations are required to confirm the diagnosis and establish the bacterial 11 aetiology. The prescription of antibiotics prior to these urgent investigations may hinder the 12 diagnosis and lead to unnecessary antibiotic use in patients who have non-infective

- 13 conditions or a viral illness.
- 14 The aim of this review is to determine the optimal timing of antibiotic administration for 15 people with suspected bacterial meningitis.

16 Summary of the protocol

17 See Table 1 for a summary of the Population, Intervention, Comparison and Outcome

18 (PICO) characteristics of this review.

19 **Table 1: Summary of the protocol (PICO table)**

Table I. Sull	
Population	All adults, young people, children and babies (excluding neonates defined as aged 28 days old and younger) with suspected bacterial meningitis
Intervention	Early administration of parenteral antibiotic therapy (single or in combination), defined as earlier administration than the comparator
Comparison	Late administration of parenteral antibiotic therapy (single or in combination), defined as later administration than the intervention.
Outcome	 Critical Population: adults, infants and children All-cause mortality (measured up to 1 year after discharge) Any long-term neurological impairment (defined as any motor deficits, sensory deficits [excluding hearing impairment], cognitive deficits*, or behavioural deficits*; measured from discharge up to 1 year after discharge) Population: adults Functional impairment (measured by any validated scale at any time point) Population: infants and children Severe developmental delay (defined as score of >2 SD below normal on validated assessment scales, or MDI or PDI <70 on Bayleys assessment scale, or inability to assign a score due to cerebral palsy or severity of cognitive delay; measured at the oldest age reported unless there is substantially more data available at a younger age).
	 Important Population: adults, infants and children Diagnosis of epilepsy or occurrence of seizures during hospitalisation Hearing impairment (defined as any level of hearing impairment; measured from discharge up to 1 year after discharge) Serious intervention-related adverse effects leading to death, disability or prolonged hospitalisation or that are life threatening or otherwise considered

medically significant

Population: adults

Length of hospitalisation

Population: infants and children

Functional impairment (measured by any validated scale at any time point)

*For infants and children below school-age, cognitive and behavioural deficits will be assessed at school-age.

- 1 MDI: mental development index; PDI: psychomotor development index; SD: standard deviation
- 2 For further details see the review protocol in appendix A.

3 Methods and process

- 4 This evidence review was developed using the methods and process described in
- 5 <u>Developing NICE guidelines: the manual</u>. Methods specific to this review question are

6 described in the review protocol in appendix A and the methods document (supplementary7 document 1).

8 Declarations of interest were recorded according to <u>NICE's conflicts of interest policy</u>.

9 Effectiveness evidence

10 Included studies

11 Eight studies were included for this review: 1 prospective cohort study (Auburtin 2006), and 7

- retrospective cohort studies (Bargui 2012; Bijlsma 2016; Bodilsen 2016; Bretonniere 2015;
 Glimaker 2015; Kaaresen 1995; Proulx 2005).
- 14 The included studies are summarised in Table 2.
- 15 Three studies compared pre-hospital antibiotic administration with no pre-hospital antibiotic

16 administration (Bargui 2012; Bijlsma 2016; Kaaresen 1995), and 5 studies compared

- 17 antibiotic administration at different time points in hospital (Auburtin 2006; Bodilsen 2016;
- 18 Bretonniere 2015; Glimaker 2015; Proulx 2005).
- Six studies recruited adults only (Auburtin 2006; Bijlsma 2016; Bodilsen 2016; Bretonniere
 2015; Glimaker 2015; Proulx 2005). Bargui 2012 and Kaaresen 1995 recruited children only.
- All the studies except Kaaresen 1995 performed some adjustment for confounding factors, although even studies that reported adjusted data did not necessarily report adjusted
- although even studies that reported adjusted data did not necessarily report adjusted
 estimates for all outcomes.
- 24 See the literature search strategy in appendix B and study selection flow chart in appendix C.

25 **Excluded studies**

26 Studies not included in this review are listed, and reasons for their exclusion are provided in 27 appendix J.

28 Summary of included studies

29 Summaries of the studies that were included in this review are presented in Table 2.

30 Table 2: Summary of included studies

Study	Population	Intervention	Comparison	Outcomes	Comments		
Auburtin 2006	N=156	<u>Antibiotics ≤3</u> hours after	<u>Antibiotics >3</u> hours after	 All-cause mortality 	Analyses adjusted for		

Study	Population	Intervention	Comparison	Outcomes	Comments
Study Prospective cohort study France	Population Bacterial meningitis (pneumococca I meningitis) in adults Age (mean, SD): 56 ± 17 years Case-fatality: 32%	Intervention hospital admission No further details reported	Comparison hospital admission No further details reported	Outcomes	Comments confounding factors except antibiotics administered pre/post lumbar puncture and co- morbidity Initial antibiotics used: third- generation cephalospori n for: 53%; third- generation cephalospori n for: 53%; third- generation cephalospori n for: 53%; third- generation cephalospori n + vancomycin: 29%; amoxicillin: 18%. Not reported separately based on antibiotic timing Indirect population (26% immunocom promised)
Bargui 2012 Retrospective cohort study France	N=89 Bacterial meningitis in children Age (median, IQR): 8 (4 to 18) months Population treated with pre-admission antibiotics: 28% Case-fatality: 21%	Pre-admission antibiotics No further details reported	<u>No-pre-admission</u> antibiotics No further details reported	 All-cause mortality Any long-term neurological impairment 	Analyses for pre- admission antibiotics versus no pre- admission antibiotics were unadjusted for confounding factors.
Bijlsma 2016	N=1391 (n=1377 evaluable	Pre-admission antibiotics	<u>No pre-</u> admission	Functional impairment (COS <1)	Analyses adjusted for
Retrospective	evaluable		antibiotic	(GOS ≤4)	confounding

Study	Population	Intervention	Comparison	Outcomes	Comments
			Companson	outcomes	
cohort study Netherlands	cases) Bacterial meningitis in adults Age (median, IQR): 61 (47 to 69) years Population treated with pre-admission antibiotics: 11% Case-fatality: 17.5%	No further details reported	No further details reported		factors except co- morbidity; severity of infection, antibiotics administered pre or post lumbar puncture, and infective organisms Initial antibiotics used: amoxicillin + third- generation cephalospori n: 36%; third- generation cephalospori n: 29%; penicillin or amoxicillin: 20%; other regimens: 15%. Not reported separately based on antibiotic
Bodilsen 2016 Retrospective cohort study Denmark	N=195 (n=173 evaluable cases) Bacterial meningitis in adults >16 years Age (median, IQR): 58 (45 to 70) years Case-fatality: 23%	Antibiotics 0 to 2h after hospital admission No further details reported	Antibiotics 2 to 4h after hospital admission No further details reported Antibiotics 4 to 6h after hospital admission No further details reported Antibiotics >6h after hospital admission	 All-cause mortality Functional impairment (GOS ≤4) 	timing n=22 excluded from analysis: n=8 excluded as an accurate time of antibiotic administrat ion could not be obtained; n=1 had not received antibiotics (diagnosis made post- mortem); n=13 had received antibiotic

Study	Population	Intervention	Comparison	Outcomes	Comments
			No further details reported		treatment in the community
					Mortality and functional impairment analyses adjusted for confounding factors except co- morbidity, antibiotics administered pre/post lumbar puncture and infective organisms and comorbidity and antibiotics administered pre/post lumbar puncture, respectively
Bretonniere 2015 Retrospective cohort study France	N=157 (n=126 evaluable cases) Bacterial meningitis (age group not stated) Age (mean, SD): 45 ± 20 years Case-fatality: 14%	Antibiotics <u>0 to 2h after</u> <u>hospital</u> admission No further detail reported	Antibiotics ≥2 after hospital admission No further detail reported	• All-cause mortality	Analyses adjusted for confounding factors except antibiotics administered pre/post lumbar puncture and severity Antibiotic status of 31/157 (20%) participants not known Initial antibiotics used: combination 76% (third- generation cephalospori n + vancomycin (68%); third- generation

Study	Population	Intervention	Comparison	Outcomes	Comments
					cephalospori n + rifampin (23%); monotherap y (unclear) 24%. Not reported separately based on antibiotic timing
Glimaker 2015 Retrospective cohort study Sweden	N=712 Bacterial meningitis in adults Age (median, IQR): 61 (17 to 95) years Case-fatality: 10%	Comparison pre hour of treatmen following hospita Initial antibiotics cefotaxime + an cefotaxime: 17% 30%; other antil Not reported se on antibiotic tim	nt delay al admission s used: npicillin: 41%; %; meropenem: piotics: 10%. parately based	• All-cause mortality	Analyses adjusted for confounding factors except antibiotics administered pre/post lumbar puncture and comorbidity
Kaaresen 1995 Retrospective cohort study Norway	 N=92 (n=70 evaluable cases) Bacterial meningitis in children Age (median, IQR): 1.9 years (1month to 13.8 years) Population treated with pre-admission parenteral antibiotics: 26.1% Case-fatality: 5.7% 	Pre-admission parenteral antibiotics No further details reported	No pre- admission antibiotics No further details reported	 All-cause mortality Any long-term neurological impairment 	Analyses unadjusted for any confounding factors – severity of illness, infective organism, antibiotics pre or post lumbar puncture Initial antibiotics used: benzylpenicil lin and chloramphen icol: 79%; ampicillin and chloramphen icol: 10%; cefotaxime and dexamethas one: 4%; other combination s: 5%. Not

Study	Population	Intervention	Comparison	Outcomes	Comments
					reported separately based on antibiotic timing
Proulx 2005 Retrospective case record study Canada	N=123 (n=118 analysed) Bacterial meningitis in adults Age (mean, range): 54 (19- 86) years Case-fatality: 13%	Antibiotics <u>s6h after</u> <u>hospital</u> admission No further details reported	Antibiotics >6h after hospital admission No further details reported	• All-cause mortality	Analyses adjusted for all confounding factors Initial antibiotics used: third- generation cephalospori n + penicillin or ampicillin 35%; third generation cephalospori n + vancomycin 21%; third- generation cephalospori n + vancomycin 21%; third- generation cephalospori n + vancomycin 21%; third- generation cephalospori n + vancomycin 21%; third- generation cephalospori n alone 16%. Not reported separately based on antibiotic timing

1 GOS: Glasgow outcome scale; IQR: interquartile range; SD: standard deviation; h: hours

2 See the full evidence tables in appendix D and the forest plots in appendix E.

3 Summary of the evidence

This section is a narrative summary of the findings of the review, as presented in the GRADE
tables in appendix F. For details of the committee's confidence in the evidence and how this
affected recommendations, see The committee's discussion and interpretation of the
evidence.

8 The evidence was assessed as being low to very low quality due to failure to adjust for 9 confounding factors and small number of events. Most of the studies presented adjusted 10 results (for at least some outcomes), however, they rarely reported data at the same time 11 points and only three studies reported data at the same time point (pre-hospital antibiotics). 12 The evidence was stratified by age, setting, and timing of early antibiotic administration. See 13 the GRADE tables in appendix F for the certainty of the evidence for each individual 14 outcome.

15 The studies assessed the effect of different timings and setting of initial antibiotic

administration on mortality, long term neurological impairment and functional impairment.

Evidence comparing outcomes between those who received pre-hospital antibiotics and those who did not receive pre-hospital antibiotics showed no significant difference in mortality and any long-term neurological impairment in children, however, only unadjusted estimates were available. Some evidence also showed no significant difference in (adjusted estimates of) functional impairment between adults who received pre-hospital antibiotics and those who did not.

7 Overall, early in-hospital antibiotic administration was associated with lower rates of mortality in adults compared to later antibiotic administration. Antibiotics delivered within 2-3 hours 8 9 and 6 hours of admission showed lower (adjusted) mortality rates compared with antibiotics delivered after 2-3 hours and 6 hours, respectively. Some evidence also showed a relative 10 adjusted increase in mortality rates of 12.6% per hour of antibiotic treatment delay. Although, 11 12 evidence comparing early in-hospital antibiotic administration (within 2 hours) relative to antibiotics delivered at later timepoints (intervals of 2-4 hours, 4-6 hours and >6 hours after 13 admission) did not show significant differences in (adjusted) mortality rates, there was some 14 15 evidence for a benefit of earlier administration in terms of lower rates of functional impairment but only when compared against delays greater than 6 hours. There was no 16 17 evidence assessing the effect of different timings of in-hospital antibiotic administration for babies or children. 18

There were a number of outcomes in the protocol that were not reported on by any studies,
 including diagnosis of epilepsy or occurrence of seizures during hospitalisation, hearing
 impairment, length of hospitalisation, and severe developmental delay.

22 See appendix F for full GRADE tables.

23 Economic evidence

24 Included studies

25 A single economic search was undertaken for all topics included in the scope of this

26 guideline, but no economic studies were identified which were applicable to this review 27 guestion.

28 Economic model

No economic modelling was undertaken for this review because the committee agreed that other topics were higher priorities for economic evaluation.

31 The committee's discussion and interpretation of the evidence

32 The outcomes that matter most

33 Bacterial meningitis is associated with high rates of mortality and morbidity. Antibiotics are the mainstay of treatment for bacterial meningitis, therefore all-cause mortality and long-term 34 neurological impairment were prioritised as critical outcomes due to the severity of these 35 36 outcomes. Severe developmental delay was prioritised over functional impairment in children and babies, as it is a more relevant and important outcome for this population. Functional 37 impairment was prioritised as a critical outcome in adults due to the concern about the 38 potential long-term limitations of bacterial meningitis on the ability to carry out certain daily 39 40 life functions.

In addition to functional impairment in children and babies, epilepsy or seizures, hearing
 impairment and serious intervention-related adverse effects were selected as important

42 outcomes as these are relatively common after bacterial meningitis and may be related to the

44 timing of antibiotic therapy. Length of hospitalisation was also included as an important

- 1 outcome for adults because this may be considered as an indicator of treatment
- 2 effectiveness and was expected to be commonly reported in trials.

3 The quality of the evidence

4 The quality of the evidence was assessed with GRADE methodology. Evidence for all-cause 5 mortality was rated as very low to low quality due to risk of bias (arising from failure to adjust 6 for confounding factors) and imprecision (due to the small number of events). For the 7 comparison between pre-hospital and no pre-hospital antibiotics for all-cause mortality, no meta-analysis was conducted due to the high level of heterogeneity, which was most likely 8 9 due to failure to adjust for confounding and a mixed population of intravenous and oral antibiotic use in 1 study (Kaaresen 1995). The evidence for any long-term neurological 10 impairment or functional impairment was assessed as being very low to low quality. As with 11 12 mortality, the main reasons for downgrading the quality of the evidence were insufficient 13 adjustment for confounding factors and imprecision.

No evidence was identified for severe developmental delay, epilepsy or seizures, hearing
 impairment, serious intervention-related adverse effects, or length of hospitalisation.

16 Benefits and harms

17 The committee considered the evidence comparing outcomes between children who did and 18 did not receive pre-hospital antibiotics and noted no significant difference in all-cause 19 mortality and any long-term neurological impairment. There was also no evidence of a 20 difference in functional impairment between adults who received antibiotics prior to hospital 21 admission and those who did not. These findings were consistent with the clinical expertise 22 of the committee, and they agreed that ideally antibiotics would be administered in hospital 23 rather than in the community for suspected bacterial meningitis, because antibiotics can 24 affect the results of blood culture and cerebrospinal fluid (CSF) tests. The committee also discussed the difficulty in distinguishing bacterial meningitis from other illnesses that do not 25 require antibiotics. Based on the evidence and their clinical knowledge and experience the 26 27 committee recommended that pre-hospital intravenous or intramuscular antibiotics should 28 only be given where bacterial meningitis is strongly suspected and where a clinically significant delay in transfer to hospital is considered likely. The committee also 29 30 recommended that transfer to hospital should not be delayed to give antibiotics to people 31 with suspected or strongly suspected bacterial meningitis. The committee specified 32 ceftriaxone or benzylpenicillin as the antibiotics of choice for use outside of hospital because 33 these would be available in emergency situations.

The committee discussed that the optimal route of administration for parenteral antibiotics is intravenous for the treatment of bacterial meningitis. However, the committee recognised that this is not always possible in the community as there may be insufficient equipment or training, or issues with intravenous access. Therefore, the option of intramuscular route was included in the recommendation.

39 Overall, evidence showed that early in-hospital antibiotic administration was associated with 40 lower rates of mortality in adults compared to later antibiotic administration. There was also a 41 benefit of early compared to later in-hospital antibiotic administration in terms of rate of 42 functional impairment, but only when compared against delays greater than 6 hours. Based 43 on the evidence, and their clinical knowledge and experience, the committee agreed that 44 intravenous antibiotics should be administered as soon as possible once bacterial meningitis 45 is suspected and within 1 hour of arrival in hospital. The committee noted that given the 46 potential for antibiotic treatment to affect the results of blood culture and CSF tests, blood 47 samples should be taken, and lumbar puncture performed prior to starting antibiotic 48 treatment. The committee recognised that lumbar puncture may not always be possible 49 within a very short timeframe as it is a relatively complex technical procedure that needs to 50 be carried out by trained and competent practitioners, however the committee recommended

- 1 that wherever it is safe to do so lumbar puncture should be performed before starting
- 2 antibiotics.

3 The committee discussed the advantages and disadvantages of specifying a time point for in-hospital intravenous antibiotic administration, particularly given that the evidence rarely 4 5 reported data at the same time points. The committee recognised that suspected bacterial meningitis is a medical emergency, and agreed based on expert clinical consensus that on 6 7 arrival in hospital a senior clinical decision maker should perform an initial assessment, which is in line with the NICE guideline on sepsis (NICE 2016). Given the potentially serious 8 9 implications of a delay to treatment (including death), the committee recommended that antibiotics should be started within an hour of arrival at hospital. However, the committee 10 11 acknowledged that confirming the diagnosis with CSF tests is important in order to guide the 12 correct course of treatment. The committee discussed that 1 hour within arrival in hospital is widely regarded as the golden hour for people with life threatening conditions requiring 13 emergency care. They agreed that 1 hour should be enough time to stabilise the patient and 14 15 take blood samples (for blood culture) and perform lumbar puncture.

16 Cost effectiveness and resource use

This review question was not prioritised for economic analysis and therefore the committee
made a qualitative assessment of the likely cost-effectiveness of their recommendations.
They noted that the economic aspects of this review question did not relate to the cost of the
antibiotics themselves as it concerned their timing rather than provision. Given the evidence
on the benefits of early in-hospital administration, when compared to later in-hospital

administration, they reasoned that early administration would improve health related quality

23 of life and reduce "downstream" costs associated with adverse outcomes.

The committee believed that it would only be cost-effective to administer intravenous or intramuscular antibiotics in people with strongly suspected bacterial meningitis outside of hospital if transfer to hospital was likely to be significantly delayed, reasoning that delays in urgent transfer to hospital could lead to sub-optimal treatment.

The committee did not expect their recommendations to have a significant resource impact as they were in line with current NHS practice.

30 Recommendations supported by this evidence review

This evidence review supports recommendations 1.2.3, 1.2.5, 1.4.1, 1.4.9, and 1.6.1 to 1.6.3.
Other evidence supporting the recommendation 1.2.5 can be found in the evidence review
on timing of antibiotics for meningococcal disease (see evidence review C2).

34

1 **References – included studies**

2 Effectiveness

3 Auburtin 2006

Auburtin, M., Wolff, M., Charpentier, J., Varon, E., Le Tulzo, Y., Girault, C., Mohammedi, I.,
Renard, B., Mourvillier, B., Bruneel, F., Ricard, J. D., Timsit, J. F., Detrimental role of delayed

antibiotic administration and penicillin-nonsusceptible strains in adult intensive care unit

7 patients with pneumococcal meningitis: The PNEUMOREA prospective multicenter study,

8 Critical care medicine, 34, 2758-2765, 2006

9 Bargui 2012

Bargui, F., D'Agostino, I., Mariani-Kurkdjian, P., Alberti, C., Doit, C., Bellier, N., Morin, L.,
Gibertini, G. G., Smail, A., Zanin, A., Lorrot, M., Dauger, S., Neve, M., Faye, A., Armoogum,

12 P., Bourrillon, A., Bingen, E., Mercier, J. C., Bonacorsi, S., Nigrovic, L. E., Titomanlio, L.,

- 13 Factors influencing neurological outcome of children with bacterial meningitis at the
- 14 emergency department, European journal of pediatrics, 171, 1365-1371, 2012

15 Bijlsma 2016

Bijlsma, M. W., Brouwer, M. C., Kasanmoentalib, E. S., Kloek, A. T., Lucas, M. J., Tanck, M.
W., van der Ende, A., van de Beek, D., Community-acquired bacterial meningitis in adults in
the Netherlands, 2006-14: a prospective cohort study, The Lancet Infectious Diseases, 16,

19 339-47, 2016

20 Bodilsen 2016

Bodilsen, J., Dalager-Pedersen, M., Schonheyder, H. C., Nielsen, H., Time to antibiotic
therapy and outcome in bacterial meningitis: A Danish population-based cohort study, BMC
Infectious Diseases, 16 (1) (no pagination), 2016

24 Bretonniere 2015

Bretonniere, C., Jozwiak, M., Girault, C., Beuret, P., Trouillet, J. L., Anguel, N., Caillon, J.,

26 Potel, G., Villers, D., Boutoille, D., Guitton, C., Rifampin use in acute community-acquired

27 meningitis in intensive care units: The French retrospective cohort ACAM-ICU study, Critical

28 Care, 19 (1) (no pagination), 2015

29 Glimaker 2015

30 Glimaker, M., Johansson, B., Grindborg, O., Bottai, M., Lindquist, L., Sjolin, J., Adult bacterial 31 meningitis: earlier treatment and improved outcome following guideline revision promoting

32 prompt lumbar puncture, Clinical Infectious Diseases, 60, 1162-9, 2015

33 Kaaresen 1995

- 34 Kaaresen, P.I., Flaegstad, T., Prognostic factors in childhood bacterial meningitis, Acta
- 35 Paediatrica, 84, 873-878, 1995
- 36

1 Proulx 2005

- 2 Proulx, N., Frechette, D., Toye, B., Chan, J., Kravcik, S., Delays in the administration of
- antibiotics are associated with mortality from adult acute bacterial meningitis, QJM Monthly
 Journal of the Association of Physicians, 98, 291-298, 2005
- 5 **Economic**
- 6 No studies were identified which were applicable to this review question.
- 7 Other
- 8 NICE 2016
- 9 National Institute for Health and Care Excellence (2016). Sepsis: recognition, diagnosis and
- 10 early management [NICE guideline No. NG51]. Available at:
- 11 <u>https://www.nice.org.uk/guidance/ng51</u> [Accessed 21/07/2023]

1 Appendices

2 Appendix A Review protocols

- 3 Review protocol for review question: What is the optimal timing of antibiotic administration for people with suspected
- 4 bacterial meningitis?

5 **Table 3: Review protocol**

Field	Content
PROSPERO registration number	CRD42020219903
Review title	Timing of antibiotics for bacterial meningitis
Review question	What is the optimal timing of antibiotic administration for people with suspected bacterial meningitis?
Objective	This review aims to find out what is the optimal timing for starting antibiotic administration in improving outcomes for people with suspected bacterial meningitis taking into consideration its effects on, for example, survival, neurological outcomes and treatment related adverse events.
Searches	The following databases will be searched: Cochrane Central Register of Controlled Trials (CENTRAL) Cochrane Database of Systematic Reviews (CDSR) Embase MEDLINE Searches will be restricted by: Date limitations: studies after 1980 English language Human studies
	The full search strategies for MEDLINE database will be published in the final review. For each

Field	Content
	search, the principal database search strategy is quality assured by a second information scientist using an adaptation of the PRESS 2015 Guideline Evidence-Based Checklist.
Condition or domain being studied	Suspected bacterial meningitis
Population	 Inclusion: All adults, young people, children and babies (excluding neonates defined as aged 28 days old and younger) with suspected bacterial meningitis. Exclusion: People: with known immunodeficiency. who have brain tumours, pre-existing hydrocephalus, intracranial shunts, previous neurosurgical procedures, or known cranial or spinal anomalies that increase the risk of bacterial meningitis. with confirmed viral meningitis or viral encephalitis. with confirmed tuberculous meningitis.
Intervention/Exposure/Test	Early administration of parenteral antibiotic therapy (single or in combination) Early administration defined as earlier administration than the comparator.
Comparator/Reference standard/Confounding factors	Late administration of parenteral antibiotic therapy (single or in combination) Late administration defined as later administration than the intervention.
Types of study to be included	 Include published full-text papers: Systematic reviews of RCTs RCTs If insufficient RCTs: prospective cohort studies If insufficient prospective cohort studies: retrospective cohort studies Non-randomised studies will be downgraded for risk of bias if they do not adequately adjust for the following covariates, but will not be excluded for this reason:

Field	Content
	Co-morbidity
	 Severity of infection at presentation (including sepsis)
	Antibiotics administered pre or post lumbar puncture
	Infective organism
	Exclude:
	Conference abstracts
Other exclusion criteria	Countries other than OECD high income countries.
	Studies conducted prior to 1980 as currently used antibiotics were not in common usage prior to this date.
	Studies published not in English-language.
Context	This guidance will fully update the following: Meningitis (bacterial) and meningococcal septicaemia in under 16s: recognition, diagnosis and management (CG102).
Primary outcomes (critical outcomes)	Population: adults
	All-cause mortality (measured up to 1 year after discharge)
	 Any long-term neurological impairment (defined as any motor deficits, sensory deficits [excluding hearing impairment], cognitive deficits, or behavioural deficits; measured from discharge up to 1 year after discharge)
	• Functional impairment (measured by any validated scale at any time point)
	Population: infants and children
	All-cause mortality (measured up to 1 year after discharge)
	 Any long-term neurological impairment (defined as any motor deficits, sensory deficits [excluding hearing impairment], cognitive deficits*, or behavioural deficits*; measured from discharge up to 1 year after discharge)
	 Severe developmental delay (defined as score of >2 SD below normal on validated assessment scales, or MDI or PDI <70 on Bayleys assessment scale, or inability to assign a score due to cerebral palsy or severity of cognitive delay; measured at the oldest age reported unless there is substantially more data available at a younger age)

Field	Content
	*For infants and children below school-age, cognitive and behavioural deficits will be assessed at school-age.
Secondary outcomes (important outcomes)	 Population: adults Diagnosis of epilepsy or occurrence of seizures during hospitalisation Hearing impairment (defined as any level of hearing impairment; measured from discharge up to 1 year after discharge) Serious intervention-related adverse effects leading to death, disability or prolonged hospitalisation or that are life threatening or otherwise considered medically significant Length of hospitalisation Population: infants and children Diagnosis of epilepsy or occurrence of seizures during hospitalisation Hearing impairment (defined as any level of hearing impairment; measured from discharge up to 1 year after discharge) Functional impairment (measured by any validated scale at any time point) Serious intervention-related adverse effects leading to death, disability or prolonged hospitalisation or that are life threatening or otherwise considered medically significant
Data extraction (selection and coding)	All references identified by the searches and from other sources will be uploaded into STAR and de- duplicated. Titles and abstracts of the retrieved citations will be screened to identify studies that potentially meet the inclusion criteria outlined in the review protocol. Dual sifting will not be undertaken for this question. Full versions of the selected studies will be obtained for assessment. Studies that fail to meet the inclusion criteria once the full version has been checked will be excluded at this stage. Each study excluded after checking the full version will be listed, along with the reason for its exclusion A standardised form will be used to extract data from studies. The following data will be extracted: study details (reference, country where study was carried out, type and dates), participant characteristics, inclusion and exclusion criteria, details of the interventions if relevant, setting and follow-up, relevant outcome data and source of funding. One reviewer will extract relevant data into a standardised form, and this will be quality assessed by a senior reviewer.
Risk of bias (quality) assessment	Quality assessment of individual studies will be performed using the following checklists:

Field	Content
	ROBIS tool for systematic reviews
	 Cochrane RoB tool v.2 for RCTs and quasi-RCTs
	• Cochrane ROBINS-I tool for non-randomised (clinical) controlled trials and cohort studies The quality assessment will be performed by one reviewer and this will be quality assessed by a senior reviewer.
Strategy for data synthesis	Quantitative findings will be formally summarised in the review. Where multiple studies report on the same outcome for the same comparison, meta-analyses will be conducted using Cochrane Review Manager software. A fixed effect meta-analysis will be conducted and data will be presented as risk ratios if possible or odds ratios when required (for example if only available in this form in included studies) for dichotomous outcomes, and mean differences or standardised mean differences for continuous outcomes. Heterogeneity in the effect estimates of the individual studies will be assessed by visual inspection of the forest plots and consideration of the I2 statistic. Heterogeneity will be explored as appropriate using sensitivity analyses and pre-specified subgroup analyses. If heterogeneity cannot be explained through subgroup analysis then a random effects model will be used for meta-analysis, or the data will not be pooled if the random effects model does not adequately address heterogeneity. The confidence in the findings across all available evidence will be evaluated for each outcome using an adaptation of the 'Grading of Recommendations Assessment, Development and Evaluation (GRADE) toolbox' developed by the international GRADE working group: http://www.gradeworkinggroup.org/
	Minimally important differences:
	All-cause mortality: statistical significance
	Serious intervention-related adverse effects: statistical significance
	Length of hospitalisation: 1 day
	 Validated scales: Published MIDs where available; if not GRADE default MIDs
	All other outcomes: GRADE default MIDs
Analysis of sub-groups	Evidence will be stratified by: Age:
	 Younger Infants: >28 days to ≤3 months of age

Field	Content
	Older infants and children: >3 months to 18* years of age
	• Adults: ≥18* years of age
	*There is variation in clinical practice regarding the treatment of 16 to 18 year olds. Therefore, we will be guided by cut-offs used in the evidence when determining if 16 to 18 year olds should be treated as adults or children
	Setting:
	Early and late both delivered pre-hospital
	Early delivered pre-hospital and late delivered in hospital
	Early and late both delivered in hospital
	Timing of early antibiotic administration:
	• <1 hour
	• 1-4 hours
	• 4 hours
	Stratifications will be dealt with in a hierarchy (that is, where possible stratify first by age, then within that by setting, and within that by timing)
	Evidence will be subgrouped by the following only in the event that there is significant heterogeneity in outcomes:
	Young and middle aged adults
	Older adults*
	*There is variation regarding the age at which adults should be considered older adults. Therefore, we will be guided by cut-offs used in the evidence when determining this threshold.
	Where evidence is stratified or subgrouped the committee will consider on a case by case basis if separate recommendations should be made for distinct groups. Separate recommendations may be

Field	Content						
	made where there is evidence of a differential effect of interventions in distinct groups. If there is a lack of evidence in one group, the committee will consider, based on their experience, whether it is reasonable to extrapolate and assume the interventions will have similar effects in that group compared with others.						
Type and method of review	\boxtimes	Intervention					
		Diagnostic					
		Prognostic					
		Qualitative	Qualitative				
		Epidemiolog	Epidemiologic				
		Service Del	Service Delivery				
		Other (please specify)					
Language	English						
Country	England	England					
Anticipated or actual start date	28/10/2020						
Anticipated completion date	07/12/2023						
Stage of review at time of this submission	Review stage		Star	ted	Completed		
	Preliminary searches		V		V		
	Piloting of the study selection process		2		V		
	Formal screening of results against eligib		V				
	Data extraction						
	Risk of bias (quality) assessment		•				

Field	Content					
	Data analysis	V				
Named contact	Named contact: National Guideline Alliance					
	Named contact e-mail: meningitis8	ameningococcal@)nice.org.uk			
	Organisational affiliation of the review: National Institute for Health and Care Excellence (NICE) and National Guideline Alliance					
Review team members	National Guideline Alliance					
Funding sources/sponsor	This systematic review is being completed by the National Guideline Alliance which receives funding from NICE.					
Conflicts of interest	All guideline committee members and anyone who has direct input into NICE guidelines (including the evidence review team and expert witnesses) must declare any potential conflicts of interest in line with NICE's code of practice for declaring and dealing with conflicts of interest. Any relevant interests, or changes to interests, will also be declared publicly at the start of each guideline committee meeting. Before each meeting, any potential conflicts of interest will be considered by the guideline committee Chair and a senior member of the development team. Any decisions to exclude a person from all or part of a meeting will be documented. Any changes to a member's declaration of interests will be recorded in the minutes of the meeting. Declarations of interests will be published with the final guideline.					
Collaborators	Development of this systematic review will be overseen by an advisory committee who will use the review to inform the development of evidence-based recommendations in line with section 3 of <u>Developing NICE guidelines: the manual</u> . Members of the guideline committee are available on the NICE website: https://www.nice.org.uk/guidance/indevelopment/gid-ng10149.					
Other registration details	None					
Reference/URL for published protocol	https://www.crd.york.ac.uk/prospero/display_record.php?ID=CRD42020219903					
Dissemination plans	NICE may use a range of different methods to raise awareness of the guideline. These include standard approaches such as:					
	notifying registered stakeholders o publicising the guideline through N	•	and alerts			

Field	Content			
	issuing a press release or briefing as appropriate, posting news articles on the NICE website, using social media channels, and publicising the guideline within NICE.			
Keywords	Bacterial mening	Bacterial meningitis, antibiotic, anti-bacterial, mortality, impairments		
Details of existing review of same topic by same authors	None			
Current review status		Ongoing		
	\boxtimes	Completed but not published		
		Completed and published		
		Completed, published and being updated		
		Discontinued		
Additional information	None			
Details of final publication	www.nice.org.uk			

CDSR: Cochrane Database of Systematic Reviews; CENTRAL: Cochrane Central Register of Controlled Trials; GRADE: Grading of Recommendations Assessment,

Development and Evaluation; MDI: mental development index; MID: minimally important difference; NGA: National Guideline Alliance;; NICE: National Institute for Health and

Care Excellence; PDI: psychomotor development index; OECD: organisation for economic co-operation and development; RCT: randomised controlled trial; RoB: risk of bias;

ROBIS: risk of bias in systematic reviews; ROBINS-I: risk of bias in non-randomised studies – of interventions; SD: standard deviation

Appendix B Literature search strategies 1

Literature search strategies for review question: What is the optimal timing of 2 3 antibiotic administration for people with suspected bacterial meningitis?

5 **Clinical Search**

6 7

4

This was a combined search to cover both this review (evidence review C1) and also evidence review C2.

- 8 9
- 10 Database(s): Medline & Embase (Multifile) – OVID interface
- Embase Classic+Embase 1947 to 2020 October 15, Ovid MEDLINE(R) and Epub Ahead 11
- 12 of Print, In-Process & Other Non-Indexed Citations and Daily 1946 to October 16, 2020 13 Date of last search: 19 October 2020
- 14 Multifile database codes: emczd = Embase Classic+Embase; ppez= MEDLINE(R) and Epub Ahead of 15
 - Print, In-Process & Other Non-Indexed Citations and Daily
 - Searches #
 - Meningitis/ or Meningitis, Bacterial/ or Meningitis, Escherichia Coli/ or Meningitis, Haemophilus/ or Meningitis, Listeria/ 1 or Meningitis, Meningococcal/ or Meningitis, Pneumococcal/ or Meningoencephalitis/ 2 1 use ppez
 - 3
 - meningitis/ or bacterial meningitis/ or haemophilus meningitis/ or listeria meningitis/ or pneumococcal meningitis/ or meningoencephalitis/
 - 4 3 use emczd
 - 5 ((bacter* or infect*) adj3 (meningit* or meninges* or leptomeninges* or subarachnoid space?)).ti,ab.
 - 6 (meningit* adj3 (e coli or escherichia coli or h?emophilus or hib or h?emophilus influenz* or h influenz* or listeria* or meningococc* or pneumococc* or gram-negativ* bacill* or gram negativ* bacill* or streptococc* or group B streptococc* or GBS or streptococcus pneumon* or s pneumon* or septic* or sepsis* or bacter?emi?)).ti,ab.
 - 7 ((e coli or escherichia coli or h?emophilus or hib or h?emophilus influenz* or h influenz* or listeria* or meningococc* or pneumococc* or gram-negativ* bacill* or gram negativ* bacill* or streptococc* or group B streptococc* or GBS or streptococcus pneumon* or s pneumon*) adj3 (septic* or sepsis* or bacter?emi?)).ti,ab.
 - 8 mening?encephalitis*.ti,ab.
 - 9 or/2,4-8
 - 10 Meningococcal Infections/ or exp Neisseria meningitidis/
 - 11 10 use ppez Meningococcosis/ or Meningococcemia/ or Neisseria Meningitidis/
 - 12 13 12 use emczd
 - (meningococc* adj3 (sepsis* or septic* or toxic* or endotoxic* or disease? or infection?)).ti,ab. 14
 - 15 (meningococcus* or meningococci* or meningococc?emi?).ti,ab.
 - 16 (Neisseria* mening* or n mening*).ti,ab.
 - 17 or/11,13-16
 - 18 exp Anti-Bacterial Agents/ or exp Penicillins/ or exp Cephalosporins/ or exp Cefotaxime/ or exp Amoxicillin/ or exp Ampicillin/
 - 19 18 use ppez
 - 20 exp antibiotic agent/ or exp penicillin derivative/ or exp cephalosporin derivative/
 - 21 20 use emczd
 - 22 (anti?biotic* or anti?bacterial* or anti?biotherap*).ti,ab.
 - 23 (empiric* adj2 (therap* or treatment*)).ti,ab.
 - 24 (abbocillin or adimicin or alcomicin or alpen or amblosin or amcill or amfipen or aminobenzylpenicillin or amox?cillin or amoxil* or ampicillin or ancef or anticepim or apogen or axepim* or ayercillin or benzo?penicillin* or benzyl?penicillin* or bicillin or binotal or biomox or bmy 28142 or bmy 28142 or bristagen or bristamox or cedax or cefatriaxon* or cefepim* or cefixim* or cefizox or cefobid* or cefotan or cefotaxim* or ceftin or ceftriaxon* or ceftriazon* or cefuroxim* or cefzil or cepazin* or cephotaxim* or cephuroxim* or cepim?x or chloramphenicol or claforan or clamoxyl or compocillin or cosmopen or cotrimoxazol* or co trimoxazol* or crysticillin or deripen or dexamethasone or diatracin or doktacillin or duricef or elobact or gelacillin or gentam?cin* or gent?mycin* or gentamyl* or gentamytrex or gentaplus or gentarad or gentaso* or gentasporin or gentatrim or gent?cin* or gent?cyn* or geocillin* or geomycin* or guicitrin* or hexam?cin* or hiconcil or histocillin or ibiamox or imacillin or jenamicin or kefurox or kefzol or klaforan or lendacin or longacef or longaceph or lyphocin or mandol or maxcef or maxipim* or mefoxin or megacillin or meropen* or miram?cin* or monocid or moxacin or oftagen* or omnipen or optigen* or penbritin* or penbrock or penicillin? or penicline or pentids or pentrex or pentrex or pentrexyl or permapen or pfizerpen or polycillin or polymox or primafen or principen or refobacin* or ribom?cin* or rifampicin or rocefalin or rocefin or rocephin* or roscillin or sagestam* or spectrobid or sulm?cin* or supen or terram?cin* or totacillin or totapen or trimox or u?gencin* or ukapen or ultrabion or vamysin or vancam* or vanccostacin or vancin or vancom* or vancomycin or vankom* or velosef or vetramox* or viccillin or voncon* or wycillin or zimox or zinacef or zin?at).mp. 25 or/19,21-24
 - 26 Time Factors/ or Time-to-Treatment/
 - 27 26 use ppez
 - time factor/ or time to treatment/ 28
 - 29 28 use emczd

Searches

- 30 (initiat* or start* or introduc* or begin* or commenc* or inaugurat* or launch* or instigat* or establish* or set* up or timing or early or earlier or prompt* or quick* or speed* or rapid* or fast or delay* or late? or wait* or slow* or postpon* or put* off or defer* or push* back or belated*).ti.
- 31 ((prompt* or rapid* or early or earlier or late or later or delay*) adj administ*).ti,ab.
- 32 or/27,29-31
- 33 (9 or 17) and 25 and 32

34 ((initiat* or start* or introduc* or begin* or commenc* or inaugurat* or launch* or instigat* or establish* or set* up or timing or early or earlier or prompt* or quick* or speed* or rapid* or fast or delay* or late? or wait* or slow* or postpon* or put* off or defer* or push* back or belated* or preadmi* or pre-admi* or pre admi* or postadmi* or post-admi* or post admi* or prehospital* or pre-hospital* or pre hospital* or posthospital* or post-hospital* or post hospital* or before admi* or after admi* or before hospital* admi* or after hospital admi*) adj5 (anti?biotic* or anti?bacterial* or anti?biotherap* or anti?microbial* or abbocillin or adimicin or alcomicin or alpen or amblosin or amcill or amfipen or aminobenzylpenicillin or amox?cillin or amoxil* or ampicillin or ancef or anticepim or apogen or axepim* or ayercillin or benzo?penicillin* or benzyl?penicillin* or bicillin or binotal or biomox or bmy 28142 or bmy28142 or bristagen or bristamox or cedax or cefatriaxon* or cefepim* or cefixim* or cefizox or cefobid* or cefotan or cefotaxim* or ceftin or ceftriaxon* or ceftriazon* or cefuroxim* or cefzil or cepazin* or cephotaxim* or cephuroxim* or cepim?x or chloramphenicol or claforan or clamoxyl or compocillin or cosmopen or cotrimoxazol* or co trimoxazol* or crysticillin or deripen or dexamethasone or diatracin or doktacillin or duricef or elobact or gelacillin or gentam?cin* or gent?mycin* or gentamyl* or gentamytrex or gentaplus or gentarad or gentaso* or gentasporin or gentatrim or gent?cin* or gent?cyn* or geocillin* or geomycin* or guicitrin* or hexam?cin* or hiconcil or histocillin or ibiamox or imacillin or jenamicin or kefurox or kefzol or klaforan or lendacin or longacef or longaceph or lyphocin or mandol or maxcef or maxipim* or mefoxin or megacillin or meropen* or miram?cin* or monocid or moxacin or oftagen* or omnipen or optigen* or penbritin* or penbrock or penicillin? or penicline or pentids or pentrex or pentrexl or pentrexyl or permapen or pfizerpen or polycillin or polymox or primafen or principen or refobacin* or ribom?cin* or rifampicin or rocefalin or rocefin or rocephin* or roscillin or sagestam* or spectrobid or sulm?cin* or supen or terram?cin* or totacillin or totapen or trimox or u?gencin* or ukapen or ultrabion or vamysin or vancam* or vanccostacin or vancin or vancom* or vancomycin or vankom* or velosef or vetramox* or viccillin or voncon* or wycillin or zimox or zinacef or zin?at)).ti,ab.

- 35 (9 or 17) and 34
- 36 33 or 35
- 37 limit 36 to English language
- 38 limit 37 to yr="1980 -Current"
- 39 (controlled clinical trial or pragmatic clinical trial or randomized controlled trial).pt. or drug therapy.fs. or (groups or placebo or randomi#ed or randomly or trial).ab.
- 40 crossover procedure/ or double blind procedure/ or randomized controlled trial/ or single blind procedure/ or (assign* or allocat* or crossover* or cross over* or ((doubl* or singl*) adj blind*) or factorial* or placebo* or random* or volunteer*).ti,ab.
- 41 meta-analysis/
- 42 meta-analysis as topic/
- 43 systematic review/
- 44 meta-analysis/
- 45 (meta analy* or metanaly* or metaanaly*).ti,ab.
- 46 ((systematic or evidence) adj2 (review* or overview*)).ti,ab.
- 47 ((systematic* or evidence*) adj2 (review* or overview*)).ti,ab.
- 48 (reference list* or bibliograph* or hand search* or manual search* or relevant journals).ab.
- 49 (search strategy or search criteria or systematic search or study selection or data extraction).ab.
- 50 (search* adj4 literature).ab.
- 51 (medline or pubmed or cochrane or embase or psychlit or psyclit or psychinfo or psycinfo or cinahl or science citation index or bids or cancerlit).ab.
- 52 cochrane.jw.
- 53 ((pool* or combined) adj2 (data or trials or studies or results)).ab.
- 54 letter/
- 55 editorial/
- 56 news/
- 57 exp historical article/
- 58 Anecdotes as Topic/
- 59 comment/
- 60 case report/
- 61 (letter or comment*).ti.
- 62 54 or 55 or 56 or 57 or 58 or 59 or 60 or 61
- 63 randomized controlled trial/ or random*.ti,ab.
- 64 62 not 63
- 65 animals/ not humans/
- 66 exp Animals, Laboratory/
- 67 exp Animal Experimentation/
- 68 exp Models, Animal/
- 69 exp Rodentia/
- 70 (rat or rats or mouse or mice).ti.
- 71 64 or 65 or 66 or 67 or 68 or 69 or 70
- 72 letter.pt. or letter/
- 73 note.pt.
- 74 editorial.pt.
- 75 case report/ or case study/

DRAFT FOR CONSULTATION Timing of antibiotics for bacterial meningitis

Searches

76	(letter or comment*).ti.
77	72 or 73 or 74 or 75 or 76
78	randomized controlled trial/ or random*.ti,ab.
79	77 not 78
80	animal/ not human/
81	nonhuman/
82	exp Animal Experiment/
83	exp Experimental Animal/
84	animal model/
85	exp Rodent/
86	(rat or rats or mouse or mice).ti.
87	79 or 80 or 81 or 82 or 83 or 84 or 85 or 86
88	71 use ppez
89	87 use emczd
90	88 or 89
91	39 use ppez
92	40 use emczd
93	91 or 92
94	(or/41-42,45,47-52) use ppez
95	(or/43-46,48-53) use emczd
96	94 or 95
97	38 not 90
98	97 and (93 or 96)

1 2

Database(s): Cochrane Library – Wiley interface

- 3 Cochrane Database of Systematic Reviews, Issue 10 of 12, October 2020, Cochrane
- 4 Central Register of Controlled Trials, Issue 10 of 12, October 2020

5 Date of last search: 19 October 2020

Searches #1 MeSH descriptor: [Meningitis] this term only #2 MeSH descriptor: [Meningitis, Bacterial] this term only #3 MeSH descriptor: [Meningitis, Escherichia coli] this term only #4 MeSH descriptor: [Meningitis, Haemophilus] this term only #5 MeSH descriptor: [Meningitis, Listeria] this term only #6 MeSH descriptor: [Meningitis, Meningococcal] this term only #7 MeSH descriptor: [Meningitis, Pneumococcal] this term only #8 MeSH descriptor: [Meningoencephalitis] this term only ((((bacter* or infect*) NEAR/3 (meningit* or meninges* or leptomeninges* or "subarachnoid space*")))):ti,ab,kw #9 #10 (((meningit* NEAR/3 ("e coli" or "escherichia coli" or haemophilus or hemophilus or hib or "haemophilus influenz*" or "hemophilus influenz*" or "h influenz*" or listeria* or meningococc* or pneumococc* or "gram-negativ* bacill*" or "gram negativ* bacill*" or streptococc* or "group B streptococc*" or GBS or "streptococcus pneumon*" or "s pneumon*" or septic* or sepsis* or bacteraemia* or bacteremia*)))):ti,ab,kw #11 (((("e coli" or "escherichia coli" or haemophilus or hemophilus or hib or "haemophilus influenz*" or "hemophilus influenz*" or "h influenz*" or listeria* or meningococc* or pneumococc* or "gram-negativ* bacill*" or "gram negativ* bacill*" or streptococc* or "group B streptococc*" or GBS or "streptococcus pneumon*" or "s pneumon*") NEAR/3 (septic* or sepsis* or bacteraemia* or bacteremia*)))):ti,ab,kw #12 (((meningencephalitis* or meningoencephalitis*))):ti,ab,kw #13 MeSH descriptor: [Meningococcal Infections] this term only #14 MeSH descriptor: [Neisseria meningitidis] explode all trees #15 (((meningococc* NEAR/3 (sepsis* or septic* or toxic* or endotoxic* or disease or diseases or infection or infections)))):ti,ab,kw #16 (((meningococcus* or meningococci* or meningococcaemia* or meningococcemia*))):ti,ab,kw (Neisseria* NEXT mening*):ti,ab,kw #17 #1 OR #2 OR #3 OR #4 OR #5 OR #6 OR #7 OR #8 OR #9 OR #10 OR #11 OR #12 OR #13 OR #14 OR #15 OR #18 #16 OR #17 #19 MeSH descriptor: [Anti-Bacterial Agents] explode all trees #20 MeSH descriptor: [Penicillins] explode all trees #21 MeSH descriptor: [Cephalosporins] explode all trees #22 MeSH descriptor: [Cefotaxime] explode all trees #23 MeSH descriptor: [Amoxicillin] explode all trees #24 MeSH descriptor: [Ampicillin] explode all trees ((antibiotic* or antibacterial* or antibiotherap* or anti-biotic* or anti-bacterial* or anti-biotherap* or "anti biotic*" or #25 "anti bacterial*" or "anti biotherap*")):ti,ab,kw #26 ((empiric* NEAR/2 (therap* or treatment*))):ti,ab,kw #27 ((abbbocillin or adimicin or alcomicin or alpen or amblosin or amcill or amfipen or aminobenzylpenicillin or amox?cillin or amoxil* or ampicillin or ancef or anticepim or apogen or axepim* or ayercillin or benzo?penicillin* or benzyl?penicillin* or bicillin or binotal or biomox or "bmy 28142" or bmy-28142 or bmy28142 or bristagen or bristamox or cedax or cefatriaxon* or cefepim* or cefixim* or cefizox or cefobid* or cefotan or cefotaxim* or ceftin or ceftriaxon* or ceftriazon* or cefuroxim* or cefzil or cepazin* or cephotaxim* or cephuroxim* or cepim?x or chloramphenicol or claforan or clamoxyl or compocillin or cosmopen or cotrimoxazol* or "co trimoxazol*" or co-

#	Searches
	trimoxazol or crysticillin or deripen or dexamethasone or diatracin or doktacillin or duricef or elobact or gelacillin or gentam?cin* or gent?mycin* or gentamyl* or gentamytrex or gentaplus or gentarad or gentaso* or gentasporin or gentatrim or gent?cin* or gent?cyn* or geocillin* or geomycin* or guicitrin* or hexam?cin* or histocillin ibiamox or imacillin or jenamicin or kefurox or kefzol or klaforan or lendacin or longacef or longaceph or lyphocin
	mandol or maxcef or maxipim* or mefoxin or megacillin or meropen* or miram?cin* or monocid or moxacin or oftagen* or omnipen or optigen* or penbritin* or penbrock or penicillin? or penicline or pentids or pentrex or pentrexl or pentrexyl or permapen or pfizerpen or polycillin or polymox or primafen or principen or refobacin* or
	ribom?cin* or rifampicin or rocefalin or rocefin or rocephin* or roscillin or sagestam* or spectrobid or sulm?cin* o supen or terram?cin* or totacillin or totapen or trimox or u?gencin* or ukapen or ultrabion or vamysin or vancam or vanccostacin or vancin or vancom* or vancomycin or vankom* or velosef or vetramox* or viccillin or voncon* o wycillin or zimox or zinacef or zin?at)):ti,ab,kw
#28	#19 OR #20 OR #21 OR #22 OR #23 OR #24 OR #25 OR #26 OR #27
#29	#18 AND #28
	ase(s): Database of Abstracts of Reviews of Effects (DARE); HTA Database – nterface
	f last search: 19 October 2020
#	Searches
" 1	MeSH DESCRIPTOR Meningitis IN DARE, HTA
2	MeSH DESCRIPTOR Meningitis, Bacterial IN DARE, HTA
3	MeSH DESCRIPTOR Meningitis, Escherichia coli IN DARE, HTA
4	MeSH DESCRIPTOR Meningitis, Eschendria con N DARE, HTA
5	MeSH DESCRIPTOR Meningitis, Listeria IN DARE,HTA
6	MeSH DESCRIPTOR Meningitis, Meningococcal IN DARE, HTA
7	MeSH DESCRIPTOR Meningitis, Pneumococcal IN DARE, HTA
8	MeSH DESCRIPTOR Meningoencephalitis IN DARE, HTA
9	MeSH DESCRIPTOR Meningococcal infections IN DARE, HTA
10	(((((bacter* or infect*) NEAR3 (meningit* or meninges* or leptomeninges* or "subarachnoid space*"))))) IN DARE HTA
11	(meningit*) IN DARE, HTA
12	((((meningencephalitis* or meningoencephalitis*)))) IN DARE, HTA
13	((((meningococc* NEAR3 (sepsis* or septic* or toxic* or endotoxic* or disease or diseases or infection or infections))))) IN DARE, HTA
14	((((meningococcus* or meningococci* or meningococcaemia* or meningococcemia*)))) IN DARE, HTA
15	((Neisseria* NEAR1 mening*)) IN DARE, HTA
16	#1 OR #2 OR #3 OR #4 OR #5 OR #6 OR #7 OR #8 OR #9 OR #10 OR #11 OR #12 OR #13 OR #14 OR #15
17	MeSH DESCRIPTOR Anti-Bacterial Agents EXPLODE ALL TREES IN DARE, HTA
18	MeSH DESCRIPTOR Penicillins EXPLODE ALL TREES IN DARE, HTA
19	MeSH DESCRIPTOR Cephalosporins EXPLODE ALL TREES IN DARE, HTA
20	MeSH DESCRIPTOR Cefotaxime EXPLODE ALL TREES IN DARE, HTA
21	MeSH DESCRIPTOR Amoxicillin EXPLODE ALL TREES IN DARE, HTA
22	MeSH DESCRIPTOR Ampicillin EXPLODE ALL TREES IN DARE, HTA
23	(((antibiotic* or antibacterial* or antibiotherap* or anti-biotic* or anti-bacterial* or anti-biotherap* or "anti biotic*" or "anti bacterial*" or "anti biotherap*"))) IN DARE, HTA
24	(((empiric* NEAR2 (therap* or treatment*)))) IN DARE, HTA
25	(((abbbocillin or adimicin or alcomicin or alpen or amblosin or amcill or amfipen or aminobenzylpenicillin or amox?cillin or amoxil* or ampicillin or ancef or anticepim or apogen or axepim* or ayercillin or benzo?penicillin* or benzyl?penicillin* or bicillin or binotal or biomox or bmy 28142 or bmy-28142 or bmy28142 or bristagen or bristamox or cedax or cefatriaxon* or cefepim* or cefixim* or cefizox or cefobid* or cefotan or cefotaxim* or ceftin ceftriaxon* or ceftriazon* or cefuroxim* or cefzil or cepazin* or cephotaxim* or cephuroxim* or cepim?x or
	chloramphenicol or claforan or clamoxyl or compocillin or cosmopen or cotrimoxazol* or co trimoxazol* or co- trimoxazol or crysticillin or deripen or dexamethasone or diatracin or doktacillin or duricef or elobact or gelacillin or gentam?cin* or gent?mycin* or gentamyl* or gentamytrex or gentaplus or gentarad or gentaso* or gentasporin or
	gentatrim or gent?cin* or gent?cyn* or geocillin* or geomycin* or guicitrin* or hexam?cin* or hiconcil or histocillin ibiamox or imacillin or jenamicin or kefurox or kefzol or klaforan or lendacin or longacef or longaceph or lyphocin mandol or maxcef or maxipim* or mefoxin or megacillin or meropen* or miram?cin* or monocid or moxacin or oftagen* or omnipen or optigen* or penbritin* or penbrock or penicillin? or penicline or pentids or pentrex or
	pentrexl or pentrexyl or permapen or pfizerpen or polycillin or polymox or primafen or principen or refobacin* or ribom?cin* or rifampicin or rocefalin or rocefin or rocephin* or roscillin or sagestam* or spectrobid or sulm?cin* or supen or terram?cin* or totacillin or totapen or trimox or u?gencin* or ukapen or ultrabion or vamysin or vancam* vanccostacin or vancin or vancom* or vancomycin or vankom* or velosef or vetramox* or viccillin or voncon* or
	wycillin or zimox or zinacef or zin?at))) IN DARE, HTA
26	#17 OR #18 OR #19 OR #20 OR #21 OR #22 OR #23 OR #24 OR #25
	#16 AND #26
27	

Economic Search

- One global search was conducted for economic evidence across the guideline.

1 Database(s): NHS Economic Evaluation Database (NHS EED), HTA Database – CRD

- 2 interface
- 3 Date of last search: 11 March 2021
 - # Searches
 - 1 MeSH DESCRIPTOR meningitis IN NHSEED, HTA
 - 2 MeSH DESCRIPTOR Meningitis, Bacterial IN NHSEED, HTA
 - 3 MeSH DESCRIPTOR Meningitis, Escherichia coli IN NHSEED, HTA
 - 4 MeSH DESCRIPTOR Meningitis, Haemophilus EXPLODE ALL TREES IN NHSEED, HTA
 - 5 MeSH DESCRIPTOR Meningitis, Listeria IN NHSEED, HTA
 - 6 MeSH DESCRIPTOR Meningitis, Meningococcal IN NHSEED, HTA
 - 7 MeSH DESCRIPTOR Meningitis, Pneumococcal IN NHSEED, HTA
 - 8 MeSH DESCRIPTOR Meningoencephalitis IN NHSEED, HTA
 - 9 (((bacter* or infect*) NEAR3 (meningit* or meninges* or leptomeninges* or subarachnoid space*))) IN NHSEED, HTA
 - 10 ((meningit* NEAR3 (e coli or escherichia coli or h?emophilus or hib or h?emophilus influenz* or h influenz* or listeria* or meningococc* or pneumococc* or gram-negativ* bacill* or gram negativ* bacill* or streptococcc* or group B streptococcc* or GBS or streptococccus pneumon* or s pneumon* or septic* or sepsis* or bacter?emi?))) IN NHSEED, HTA
 - 11 (((e coli or escherichia coli or h?emophilus or hib or h?emophilus influenz* or h influenz* or listeria* or meningococc* or pneumococc* or gram-negativ* bacill* or gram negativ* bacill* or streptococcc* or group B streptococcc* or GBS or streptococcus pneumon* or s pneumon*) NEAR3 (septic* or sepsis* or bacter?emi?))) IN NHSEED, HTA
 - 12 ((meningencephalitis* or meningoencephalitis* or meningit*)) IN NHSEED, HTA
 - 13 MeSH DESCRIPTOR Meningococcal Infections IN NHSEED, HTA
 - 14 MeSH DESCRIPTOR Neisseria meningitidis EXPLODE ALL TREES IN NHSEED, HTA
 - 15 ((meningococc* NEAR3 (sepsis* or septic* or toxic* or endotoxic* or disease* or infection*))) IN NHSEED, HTA
 - 16 ((meningococcus* or meningococci* or meningococcaemia* or meningococcemia*)) IN NHSEED, HTA
 - 17 ((Neisseria* NEXT mening*)) IN NHSEED, HTA
 - 18 #1 OR #2 OR #3 OR #4 OR #5 OR #6 OR #7 OR #8 OR #9 OR #10 OR #11 OR #12 OR #13 OR #14 OR #15 OR #16 OR #17

4

- 5 Database(s): Medline & Embase (Multifile) OVID interface
- 6 Embase Classic+Embase 1947 to 2021 March 10, Ovid MEDLINE(R) and Epub Ahead of

7 Print, In-Process & Other Non-Indexed Citations and Daily 1946 to March 09, 2021

- 8 Date of last search: 11 March 2021
- 9 Multifile database codes: emczd = Embase Classic+Embase; ppez= MEDLINE(R) and Epub Ahead of
- 10 Print, In-Process & Other Non-Indexed Citations and Daily

тт,	In-Process & Other Non-Indexed Citations and Daily
#	Searches
1	Meningitis/ or Meningitis, Bacterial/ or Meningitis, Escherichia Coli/ or Meningitis, Haemophilus/ or Meningitis, Listeria/ or Meningitis, Meningococcal/ or Meningitis, Pneumococcal/ or Meningoencephalitis/
2	1 use ppez
3	meningitis/ or bacterial meningitis/ or haemophilus meningitis/ or listeria meningitis/ or pneumococcal meningitis/ or meningoencephalitis/
4	3 use emczd
5	((bacter* or infect*) adj3 (meningit* or meninges* or leptomeninges* or subarachnoid space?)).ti,ab.
6	(meningit* adj3 (e coli or escherichia coli or h?emophilus or hib or h?emophilus influenz* or h influenz* or listeria* or meningococc* or pneumococc* or gram-negativ* bacill* or gram negativ* bacill* or streptococc* or group B streptococcc* or GBS or streptococcus pneumon* or s pneumon* or septic* or sepsis* or bacter?emi?)).ti,ab.
7	((e coli or escherichia coli or h?emophilus or hib or h?emophilus influenz* or h influenz* or listeria* or meningococc* or pneumococc* or gram-negativ* bacill* or gram negativ* bacill* or streptococc* or group B streptococc* or GBS or streptococcus pneumon* or s pneumon*) adj3 (septic* or sepsis* or bacter?emi?)).ti,ab.
8	(mening?encephalitis* or meningit*).ti,ab.
9	or/2,4-8
10	Meningococcal Infections/ or exp Neisseria meningitidis/
11	10 use ppez
12	Meningococcosis/ or Meningococcemia/ or Neisseria Meningitidis/
13	12 use emczd
14	(meningococc* adj3 (sepsis* or septic* or toxic* or endotoxic* or disease? or infection?)).ti,ab.
15	(meningococcus* or meningococci* or meningococc?emi?).ti,ab.
16	(Neisseria* mening* or n mening*).ti,ab.
17	or/11,13-16
18	Economics/ use ppez
19	Value of life/ use ppez
20	exp "Costs and Cost Analysis"/ use ppez
21	exp Economics, Hospital/ use ppez
22	exp Economics, Medical/ use ppez
23	Economics, Nursing/ use ppez
24	Economics, Pharmaceutical/ use ppez
25	exp "Fees and Charges"/ use ppez
26	exp Budgets/ use ppez
27	health economics/ use emczd

DRAFT FOR CONSULTATION Timing of antibiotics for bacterial meningitis

#	Searches
28	exp economic evaluation/ use emczd
29	exp health care cost/ use emczd
30	exp fee/ use emczd
31	budget/ use emczd
32 33	funding/ use emczd budget*.ti,ab.
33 34	cost*.ti.
35	(economic* or pharmaco?economic*).ti.
36	(price* or pricing*).ti,ab.
37	(cost* adj2 (effective* or utilit* or benefit* or minimi* or unit* or estimat* or variable*)).ab.
38	(financ* or fee or fees).ti,ab.
39	(value adj2 (money or monetary)).ti,ab.
40	or/18-39
41	Quality-Adjusted Life Years/ use ppez
42	Sickness Impact Profile/
43	quality adjusted life year/ use emczd
44 45	"quality of life index"/ use emczd (quality adjusted or quality adjusted life year*).tw.
40	(qaity adjusted of quality adjusted me year).tw. (qaly* or qal or qald* or qale* or qtime* or qwb* or daly).tw.
47	(illness state* or health state*).tw.
48	(hui or hui2 or hui3).tw.
49	(multiattibute* or multi attribute*).tw.
50	(utilit* adj3 (score*1 or valu* or health* or cost* or measur* or disease* or mean or gain or gains or index*)).tw.
51	utilities.tw.
52	(eq-5d* or eq5d* or eq-5* or eq5* or euroqual* or euro qual* or euroqual 5d* or euro qual 5d* or euro qol* or euroquol* or euroquol* or euroquol5d* or euroquol5d* or eur qol* or eurqol5d* or eurqol5d* or eur?qul* or eur?qul5d* or euro* quality of life or european qol).tw.
53	(euro* adj3 (5 d* or 5d* or 5 dimension* or 5 dimension* or 5 domain* or 5 domain*)).tw.
54 55	(sf36 or sf 36 or sf thirty six or sf thirtysix).tw. (time trade off*1 or time tradeoff*1 or tto or timetradeoff*1).tw.
56	Quality of Life/ and ((quality of life or qol) adj (score*1 or measure*1)).tw.
57	Quality of Life/ and ec.fs.
58	Quality of Life/ and (health adj3 status).tw.
59	(quality of life or qol).tw. and Cost-Benefit Analysis/ use ppez
60	(quality of life or qol).tw. and cost benefit analysis/ use emczd
61	((qol or hrqol or quality of life).tw. or *quality of life/) and ((qol or hrqol* or quality of life) adj2 (increas* or decreas* or improv* or declin* or reduc* or high* or low* or effect or effects or worse or score or scores or change*1 or impact*1 or impacted or deteriorat*)).ab.
62	Cost-Benefit Analysis/ use ppez and cost-effectiveness ratio*.tw. and (cost-effectiveness ratio* and (perspective* or life expectanc*)).tw.
63	cost benefit analysis/ use emczd and cost-effectiveness ratio*.tw. and (cost-effectiveness ratio* and (perspective* or life expectanc*)).tw.
64	*quality of life/ and (quality of life or qol).ti.
65	quality of life/ and ((quality of life or qol) adj3 (improv* or chang*)).tw.
66	quality of life/ and health-related quality of life.tw.
67 69	Models, Economic/ use ppez economic model/ use emczd
68 69	care-related quality of life.tw,kw.
70	((capability\$ or capability-based\$) adj (measure\$ or index or instrument\$)).tw,kw.
71	social care outcome\$.tw,kw.
72	(social care and (utility or utilities)).tw,kw.
73	or/41-72
74	(9 or 17) and 40
75	(9 or 17) and 73
76 77	letter/
77 78	editorial/ news/
78 79	exp historical article/
80	Anecdotes as Topic/
81	comment/
82	case report/
83	(letter or comment*).ti.
84	76 or 77 or 78 or 79 or 80 or 81 or 82 or 83
85	randomized controlled trial/ or random*.ti,ab.
86	84 not 85
87	animals/ not humans/
88 89	exp Animals, Laboratory/ exp Animal Experimentation/
89 90	exp Models, Animal/
91	exp Rodentia/
91	

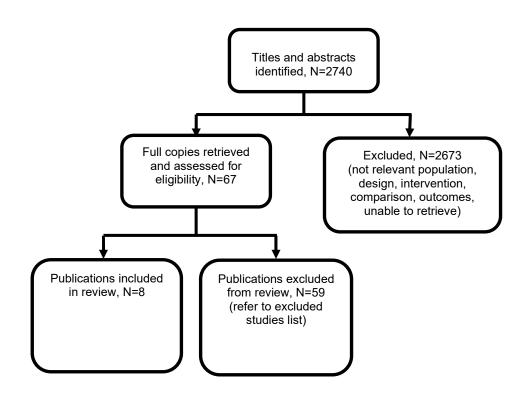
DRAFT FOR CONSULTATION Timing of antibiotics for bacterial meningitis

#	Searches
93	86 or 87 or 88 or 89 or 90 or 91 or 92
94	letter.pt. or letter/
95	note.pt.
96	editorial.pt.
97	case report/ or case study/
98	(letter or comment*).ti.
99	94 or 95 or 96 or 97 or 98
100	randomized controlled trial/ or random*.ti,ab.
101	99 not 100
102	animal/ not human/
103	nonhuman/
104	exp Animal Experiment/
105	exp Experimental Animal/
106	animal model/
107	exp Rodent/
108	(rat or rats or mouse or mice).ti.
109	101 or 102 or 103 or 104 or 105 or 106 or 107 or 108
110	93 use ppez
111	109 use emczd
112	110 or 111
113	74 not 112
114	limit 113 to English language
115	75 not 112
116	limit 115 to English language
117	114 or 116

1

Appendix C Effectiveness evidence study selection

- 2 Study selection for: What is the optimal timing of antibiotic administration for
- 3 people with suspected bacterial meningitis?
- 4 Figure 1: Study selection flow chart
- 5



6 7

1 Appendix D Evidence tables

- 2 Evidence tables for review question: What is the optimal timing of antibiotic administration for people with suspected
- 3 bacterial meningitis?

4 Table 4: Evidence tables – effectiveness evidence

Study details	Results and risk of bias assessment using ROBINS-I
Full citation	Results
Auburtin, M., Wolff, M., Charpentier, J., Varon, E., Le Tulzo, Y., Girault, C.,	All-cause mortality in adults (3 months)
Mohammedi, I., Renard, B., Mourvillier, B., Bruneel, F., Ricard, J. D., Timsit,	≤3h = 14/82 (17.1%)
J. F., Detrimental role of delayed antibiotic administration and penicillin- nonsusceptible strains in adult intensive care unit patients with	>3h = 37/74 (50%)
pneumococcal meningitis: The PNEUMOREA prospective multicenter study, Critical care medicine, 34, 2758-2765, 2006	Adjusted OR* (95% CI) = 0.07 (0.02 to 0.25)
	¹ OR and 95% CI were reported on the effect of >3h antibiotic administration
Ref Id	compared with ≤3h. This estimate has been recalculated to show the
1282753	effectiveness of \leq 3h antibiotic administration compared with $>$ 3h.
	1 Disc due to confounding (Low/Mederate/Serieus/Critical/Ne information)
Country/ies where the study was carried out	1. Bias due to confounding (Low/Moderate/Serious/Critical/No information) Serious: multivariate analyses failed to adjust for antibiotics administered
France	pre/post lumbar puncture and co-morbidity
Study type	2. Bias in selection of participants into the study
Prospective cohort study	(Low/Moderate/Serious/Critical/No information)
Of which defee	Low: there is no indication that selection was based on the intervention and/or
Study dates October 2001 to April 2003	outcome
	3. Bias in classification of interventions (Low/Moderate/Serious/Critical/No
Inclusion criteria	information)
All consecutive patients older than 18 yrs	Moderate: Initial antibiotic therapy was defined, albeit retrospectively, raising
Suspected meningitis, CSF pleocytosis (10 cells/L), and one or more of the	concerns around whether this was influenced by the outcome
following criteria:	
- a positive CSF or blood culture; - Gram-positive diplococci in the CSF;	4. Bias due to deviations from intended interventions
- and pneumococcal antigens in the CSF, detected by a latex agglutination	(Low/Moderate/Serious/Critical/No information) Low: There was no evidence of deviation from intended intervention
method	

Study details	Results and risk of bias assessment using ROBINS-I
Exclusion criteriaNot reportedPatient characteristicsN=156Mean age \pm SD = 56 \pm 17 yrs (range, 18–90 yrs)Sex: male: 92 (59%); female: 64 (41%)Mean GCS scores \pm SD = 10 \pm 3Predisposing factors for pneumococcal infection or pneumococcal meningitis = 82 (53%)- an immunocompromised state = 41 (HIV infection, 9; asplenia, 5; malignancy or immunosuppressive therapy, 8; and diabetes mellitus, 19); - documented or suspected dural fistula = 43; - coexisting otitis or sinusitis = 61 (39%)	 5. Bias due to missing data (Low/Moderate/Serious/Critical/No information) Low: Data were available for all participants 6. Bias in measurement of outcomes (Low/Moderate/Serious/Critical/No information) Low: The outcomes are objective outcomes, therefore, no apparent biases in the measurement 7. Bias in selection of the reported result (Low/Moderate/Serious/Critical/No information) Low: The data time point reported was based on the results of a univariate analysis Overall risk of bias (Low/Moderate/Serious/Critical/No information) Serious
Interventions Antibiotics ≤3 hours after hospital admission = 82 (52.6%) Antibiotics >3 hours after hospital admission = 74 (47.4%) Initial antibiotic treatment consisted of a third-generation cephalosporin for 53% of the episodes, a combination of third-generation cephalosporin and vancomycin for 29%, and amoxicillin for 18%. Follow-up During hospitalisation: survival and neurologic impairment were assessed at	Source of funding Not reported Other information 26% of the participants included in the study were immunocompromised
 hospital discharge and at 3 months after ICU admission Full citation Bargui, F., D'Agostino, I., Mariani-Kurkdjian, P., Alberti, C., Doit, C., Bellier, N., Morin, L., Gibertini, G. G., Smail, A., Zanin, A., Lorrot, M., Dauger, S., Neve, M., Faye, A., Armoogum, P., Bourrillon, A., Bingen, E., Mercier, J. C., Bonacorsi, S., Nigrovic, L. E., Titomanlio, L., Factors influencing neurological outcome of children with bacterial meningitis at the emergency department, European journal of pediatrics, 171, 1365-1371, 2012 	ResultsAll-cause mortality during hospitalisation in children1Pre-admission antibiotics = 4/25 (16%)No pre-admission antibiotics = 15/64 (23.4%)1no adjusted data availableAny long-term neurological impairment (Neurological deficit) in children2

Study details	Results and risk of bias assessment using ROBINS-I
Ref Id	Pre-admission antibiotics = 14/25 (56%)
1283039	No pre-admission antibiotics = 14/64 (21.9%)
	² no adjusted data available
Country/ies where the study was carried out	
France	1. Bias due to confounding (Low/Moderate/Serious/Critical/No information)
	Serious for adverse long-term neurologic outcome: multivariate analyses did not
Study type	control for antibiotic administration pre/post lumbar puncture, co-morbidity and
Retrospective cohort study	infective organisms;
	Critical for mortality: results were not adjusted at all.
Study dates	2. Disa in collection of participants into the study
January 1995 to December 2004	2. Bias in selection of participants into the study (Low/Moderate/Serious/Critical/No information)
	Low: all eligible participants were included and exclusion of participants was not
Inclusion criteria	related to the intervention/outcome
Not explicitly stated, however, the study indicates the following were used in	
identifying participants: 1.) Disease codes for bacterial meningitis, viral meningitis or unspecified	3. Bias in classification of interventions (Low/Moderate/Serious/Critical/No
meningitis.	information)
2.) Cultures positive for bacterial pathogens	Low: intervention was well defined
*Bacterial meningitis case was defined as a patient who presented a	
positive CSF culture, CSF pleocytosis (defined by CSF WBC >10,000	4. Bias due to deviations from intended interventions
cells/mm3) in association with a positive blood culture for a bacterial	(Low/Moderate/Serious/Critical/No information)
pathogen	Low: There was no evidence of deviation from intended intervention
Exclusion criteria	5. Bias due to missing data (Low/Moderate/Serious/Critical/No information)
Missing contact information; refused consent	Low: Although 11% of participants were excluded, the authors report that
	baseline clinical characteristics of the excluded patients did not differ from
Patient characteristics	included patients
N=89	
Median age at time of diagnosis (IQR) = 8 (4 to 18) months	6. Bias in measurement of outcomes (Low/Moderate/Serious/Critical/No
Sex: male 21 (24%); female: 68 (76%)	information)
Glasgow Coma Scale score <12 = 15	Low: Data were pre-recorded and used retrospectively
	7. Bias in selection of the reported result
Interventions	(Low/Moderate/Serious/Critical/No information)
Pre-admission antibiotics: 25/89	Moderate: There is no indication of selection of the reported analysis from

Study details	Results and risk of bias assessment using ROBINS-I					
No-pre admission antibiotics: 64/89	among multiple analyses;					
Antibiotics ≤24 hours after start of symptoms						
Antibiotics >24 hours after start of symptoms	Overall risk of bias (Low/Moderate/Serious/Critical/No information)					
	Serious for adverse neurologic outcome; Critical for mortality					
No information about the antibiotics used.						
	Source of funding					
Follow-up	Not stated					
Median period of 10.2 years (IQR, 7.6–12.3 years) from the time of bacterial meningitis diagnosis.						
Full citation	Results					
Bijlsma, M. W., Brouwer, M. C., Kasanmoentalib, E. S., Kloek, A. T., Lucas,	Functional impairment (Unfavourable outcome: GOS 1 - 4) in adults					
M. J., Tanck, M. W., van der Ende, A., van de Beek, D., Community-	Pre-admission antibiotics: 55/152 (36.2%)					
acquired bacterial meningitis in adults in the Netherlands, 2006-14: a	No pre-admission antibiotics: 464/1225 (37.9%)					
prospective cohort study, The Lancet Infectious DiseasesLancet Infect Dis, 16, 339-47, 2016	Adjusted OR (95% CI) ¹ = 1. 10 (0.72 to 1.68)					
10,000 41,2010						
Ref Id	¹ OR and 95% CI were reported on the effect of no pre-hospital antibiotics					
560091	compared with pre-hospital antibiotics. These estimates have been recalculate					
	to show the effectiveness of pre-hospital compared with no pre-hospital antibiotic administration					
Country/ies where the study was carried out						
Vetherlands	1. Bias due to confounding (Low/Moderate/Serious/Critical/No information					
	Critical: The data were not adjusted for important covariates such as co-					
Study type	morbidity; severity of infection at presentation (including sepsis); antibiotics					
Retrospective cohort study	administered pre or post lumbar puncture; infective organisms.					
Study dates	2. Bias in selection of participants into the study					
Jan 1 2006 to July 1 2014	(Low/Moderate/Serious/Critical/No information)					
	Low: All eligible participants were included and followed up in the trial					
nclusion criteria						
Adults (older than age 16 years) listed in the database of the Netherlands	3. Bias in classification of interventions (Low/Moderate/Serious/Critical/N					
Reference Laboratory for Bacterial Meningitis.	information)					
*Bacterial meningitis defined as a bacterial pathogen cultured in CSF, or the	Serious: intervention was well defined					

Study details

combination of a positive PCR or antigen test in CSF for Streptococcus pneumoniae or Neisseria meningitidis with at least one specific CSF finding predictive of bacterial meningitis (that is, glucose concentration <340 mg/L, CSF glucose:blood glucose ratio <0.23, protein concentration >2200 mg/L, white cell count >2000 cells/microlitre, or >1180 poly morphonuclear leucocytes/microlitre

Exclusion criteria

Hospital acquired meningitis; head trauma or neurosurgery in the previous month; or those with a neurosurgical device or missing outcome.

Patient characteristics

N=1391 (n=1377 evaluable cases)

Median age (interquartile range): 61 (47 to 69) years

Sex: male 707 (50%); female 705 (50%)

History of meningitis: 93/1396 (7%)

Median score on Glasgow Coma Scale (interquartile range): 11 (9–14) Mortality: 244/1391 (17.5%) (Data was not reported separately for each group)

Infective organism:

Streptococcus pneumoniae 1017/1412 (72%) Neisseria meningitidis 150/1412 (11%) Listeria monocytogenes 74/1412 (5%) Haemophilus influenzae 47/1412 (3%) Streptococcus pyogenes 24/1412 (2%) Streptococcus agalactiae 21/1412 (1%) Other streptococcal species 35/1412 (2%) Staphylococcus aureus 21/1412 (1%) Other 23/1412 (2%)

Interventions

Pre-admission antibiotics = 152 No pre-admission antibiotics = 1225

Initial antibiotic treatment included: amoxicillin and a third-generation cephalosporin (36%), a third-generation cephalosporin alone (29%),

Results and risk of bias assessment using ROBINS-I

4. Bias due to deviations from intended interventions (Low/Moderate/Serious/Critical/No information)

Low: There was no evidence of deviation from intended intervention

5. Bias due to missing data (Low/Moderate/Serious/Critical/No information) Serious: Around 15% of participant data were missing and not accounted for in the analysis

6. Bias in measurement of outcomes (Low/Moderate/Serious/Critical/No information)

Low: The data were pre-recorded and used retrospectively

7. Bias in selection of the reported result (Low/Moderate/Serious/Critical/No information)

Moderate: There is no indication that the reported analysis was selected from among multiple analyses

Overall risk of bias (Low/Moderate/Serious/Critical/No information) Serious

Source of funding

Not industry funded

Other information

1% of participants were HIV positive and 8% were on immunosuppressive drugs.

Study details	Results and risk of bias assessment using ROBINS-I
penicillin or amoxicillin (20%), and other regimens (15%)	
Fellow w	
Follow-up	
During hospitalisation	- "
Full citation	Results
Bodilsen, J., Dalager-Pedersen, M., Schonheyder, H. C., Nielsen, H., Time to antibiotic therapy and outcome in bacterial meningitis: A Danish	All-cause mortality in adults Antibiotics 0-2 h after hospital admission = 12/83 (14%)
population-based cohort study, BMC Infectious Diseases, 16 (1) (no	Antibiotics 0-2 if after hospital admission = $6/37$ (16%)
pagination), 2016	Antibiotics 2-4 if after hospital admission = $2/10$ (20%)
	Antibiotics >6h after hospital admission = $13/43$ (30%)
Ref Id	*1Adjusted RR (95% CI) for in-hospital mortality
1284098	Antibiotics 2-4 h after hospital admission versus 0-2h = RR 0.83 (0.37 to 2)
	Antibiotics 4-6 h after hospital admission versus 0-2h = RR 0.71 (0.28 to 2)
Country/ies where the study was carried out	Antibiotics >6h after hospital admission versus 0-2h = RR 0.63 (0.31 to 1.25)
Denmark	
Study type	*1Adjusted for age >65 years, Glasgow Coma Score <13 and arterial systolic
Retrospective cohort study	hypotension (<90 mmHg) at admission
	Functional impairment (Unfavourable outcome at discharge: GOS1-4) in adults
Study dates	Antibiotics 0-2 h after hospital admission = $29/83$ (35%)
1 January 1998 to 31 December 2014	Antibiotics 2-4 h after hospital admission = $18/37$ (49%)
	Antibiotics 4-6 h after hospital admission = $4/10$ (40%)
Inclusion criteria	Antibiotics >6h after hospital admission = $26/43$ (60%)
Patients aged over 16 years with a clinical presentation strongly suggestive	² Adjusted RR (95% CI) for functional impairment at discharge
of CABM, and at least one of the following: 1. Positive CSF culture	Antibiotics 2-4 h after hospital admission versus 0-2h = RR 0.67 (0.45 to 1.11)
2. Positive CSF culture and >10 leukocytes × 10^{6} /L in CSF 3. Presence of	Antibiotics 4-6 h after hospital admission versus 0-2h = RR 0.91 (0.45 to 1.67)
bacteria in Gram stain of CSF	Antibiotics >6h after hospital admission versus 0-2h = RR 0.67 (0.45 to 1)
4. Non-culture detection of bacteria in CSF by either bacterial antigen test	
or 16S rRNA gene amplification.	² Adjusted for age >65 years, Glasgow Coma Score <13, arterial systolic hypotension (<90 mmHg), bacterial aetiology (S. pneumoniae yes/no) and
	adjunctive dexamethasone treatment (yes/no).
Exclusion criteria	
Cerebral abscess, hospital-acquired bacterial meningitis, implanted neurosurgical device, or where exact time of antibiotic treatment or clinical	1. Bias due to confounding (Low/Moderate/Serious/Critical/No information)

Study details	Results and risk of bias assessment using ROBINS-I
ecords could not be retrieved	Serious for in-hospital mortality: multivariate analysis failed to adjust for co-
	morbidity, antibiotics administered pre/post lumbar puncture and infective
Patient characteristics	organisms;
N=173 included in analyses	Serious for functional impairment: multivariate analysis failed to adjust for
Median age (IQR) = 58 (45 to 70) years	comorbidity and antibiotics administered pre/post lumbar puncture
Sex: male 84 (49%); female 89 (51%)	
Glasgow Coma Score: 12 to 15 = 82 (47%); 9 to 12 = 61 (35%); <9 = 30	2. Bias in selection of participants into the study (Low/Moderate/Serious/Critical/No information)
(17%)	Low: all eligible participants were included and exclusion of participants was no
Aetiology:	related to the intervention/outcome
Streptococcus pneumoniae = 96/173 (55%);	
Neisseria meningitidis = 36/173 (21%);	3. Bias in classification of interventions (Low/Moderate/Serious/Critical/No
Other = 41/173 (24%)	information)
	Low: intervention was well defined
nterventions	
N=195 participants (173 evaluable)	4. Bias due to deviations from intended interventions
Group 1: Antibiotics 0-2 h after hospital admission = 83 (48%)	(Low/Moderate/Serious/Critical/No information)
Group 2: Antibiotics 2-4 h after hospital admission = 37 (21%)	Low: The study used retrospective data and there was no evidence of deviation
Group 3: Antibiotics 4-6 h after hospital admission = 10 (6%)	from intended intervention
Group 4: Antibiotics >6h after hospital admission = 43 (25%)	
	5. Bias due to missing data (Low/Moderate/Serious/Critical/No information
No further details reported.	Low: data were available for 95% of participants meeting the inclusion criteria
Follow-up	6. Bias in measurement of outcomes (Low/Moderate/Serious/Critical/No
Jp to discharge	information)
	Low: Mortality was objectively assessed, therefore, no apparent biases in
	measurement
	7. Bias in selection of the reported result
	(Low/Moderate/Serious/Critical/No information)
	Low: There is clear evidence that all reported results correspond to all intended
	outcomes, analyses and sub-cohorts. All data time points are represented in the
	reported results

Overall risk of bias (Low/Moderate/Serious/Critical/No information)

Study details	Results and risk of bias assessment using ROBINS-I
	Serious
	Source of funding
	No funding was received
Full citation	Results
Bretonniere, C., Jozwiak, M., Girault, C., Beuret, P., Trouillet, J. L., Anguel,	All-cause mortality in adults
N., Caillon, J., Potel, G., Villers, D., Boutoille, D., Guitton, C., Rifampin use in acute community-acquired meningitis in intensive care units: The French	Antibiotics 0-2h after hospital admission = $5/62$ (8%)
retrospective cohort ACAM-ICU study, Critical Care, 19 (1) (no pagination),	Antibiotics ≥2h after hospital admission = 13/64 (20%) Adjusted OR (95% CI) for antibiotics 0-2h after hospital admission compared
2015	with ≥2h
Ref Id	= 0.30 (0.0 to 1.6)
1283908	
	1. Bias due to confounding (Low/Moderate/Serious/Critical/No information)
Country/ies where the study was carried out	Serious: multivariate analysis failed to adjust for antibiotics administered pre/post lumbar puncture and severity
France	
Chudu fumo	2. Bias in selection of participants into the study
Study type Retrospective cohort study	(Low/Moderate/Serious/Critical/No information) Low: all eligible participants were included and exclusion of participants was not
	related to the intervention/outcome
Study dates	
Not reported (participants admitted 1 January 2004 to 31 December 2008)	3. Bias in classification of interventions (Low/Moderate/Serious/Critical/No information)
Inclusion criteria	Low: intervention was well defined
- Admission to one of the five participating ICUs from 1 January 2004 to 31	
December 2008 for community-acquired bacterial meningitis	4. Bias due to deviations from intended interventions (Low/Moderate/Serious/Critical/No information)
-CSF samples had to show white cell count >5/mm ³ , unless there was contraindication to lumbar puncture, in which case clinical/biological	Low: Study was carried out retrospectively and there was no evidence of
diagnosis was accepted.	deviation from intended intervention
Exclusion criteria	
Nosocomial meningitis, tuberculosis, viral or parasitic aetiology, cerebral abscess, or secondary endocarditis	5. Bias due to missing data (Low/Moderate/Serious/Critical/No information)
	Critical: Around 15% of data were missing and not accounted for in the analysis

Study details

Study details	Data for 31 participants were not accounted for in the study. Of these 31					
Patient characteristicsN=157Mean age \pm SD = 45 \pm 20 yearsSex: male 97 (62%); female 60 (38%)Mean Glasgow Coma Scale (GCS) score \pm SD = 11 \pm 4Mean SAPS II = 33 \pm 21Previous episode of meningitis (n=8; 5 %), HIV infection (n=8; 5 %), and asplenia (n=6; 4 %).						
Interventions Group 1: Antibiotics 0-2h after hospital admission (0<2h) = 62/157						
 Full citation Glimaker, M., Johansson, B., Grindborg, O., Bottai, M., Lindquist, L., Sjolin, J., Adult bacterial meningitis: earlier treatment and improved outcome following guideline revision promoting prompt lumbar puncture, Clinical Infectious DiseasesClin Infect Dis, 60, 1162-9, 2015 Ref Id 1134726 Country/ies where the study was carried out 	Results ¹ Treatment delay was significantly associated with an increased risk for fatal outcome in adults, with a relative increase in all-cause mortality of 12.6% per hour treatment delay (95% CI, 3.1%–23.1%); p < .01. This was interpreted as RR 0.89 (0.81 to 0.97)					
	1 Biog due to confounding /Low/Mederate/Serieus/Critical/Ne information					

Meningitis (bacterial) and meningococcal disease: recognition, diagnosis and management: evidence reviews for timing of antibiotics for bacterial meningitis DRAFT (September 2023)

Results and risk of higs assessment using ROBINS-I

Study details	Results and risk of bias assessment using ROBINS-I
	Serious: multivariate analysis failed to adjust for antibiotics administered
Study type	pre/post lumbar puncture and comorbidity
Retrospective cohort	
	2. Bias in selection of participants into the study
Study dates	(Low/Moderate/Serious/Critical/No information)
2005 to 2012	Low: all eligible participants were included and exclusion of participants was not
	related to the intervention/outcome
Inclusion criteria	
Adults with acute community acquired bacterial meningitis. Diagnoses were	3. Bias in classification of interventions (Low/Moderate/Serious/Critical/No information)
based on clinical criteria with or without cerebrospinal fluid (CSF) analyses	Low: intervention was well defined
	Low. Intervention was well defined
Exclusion criteria	4. Bias due to deviations from intended interventions
Not reported	(Low/Moderate/Serious/Critical/No information)
	Low: No evidence of deviation from intended interventions
Patient characteristics	
N=712	5. Bias due to missing data (Low/Moderate/Serious/Critical/No information)
Sex: male 341 (48%) = 341/371	No information
Median age (IQR) = 61 (17–95)	
Mental status on admission: RLS >2/GCS <12 = 215 (37.7); RLS ≤2/GCS	6. Bias in measurement of outcomes (Low/Moderate/Serious/Critical/No
≥12 = 356 (62.3)	information)
Aetiology:	Low: Data were already pre-recorded and collected retrospectively
Streptococcus pneumoniae = 361 (50.7%);	
Neisseria meningitides = $86 (12.1\%);$	7. Bias in selection of the reported result
Haemophilus influenza = $47 (6.6\%);$	(Low/Moderate/Serious/Critical/No information)
Listeria monocytogenes = 28 (3.9%);	Low: All data time points were taken into account.
Streptococcus spp. = $41 (5.8\%);$	
Other bacteria = $64 (9.0\%);$	Overall risk of bias (Low/Moderate/Serious/Critical/No information)
¹ Unknown = 85 (11.9%)	Serious
10 ulture peretive diagnesses	
¹ Culture-negative diagnoses.	Source of funding
Interventione	Not industry funded
Interventions	
Initial antibiotic used involved Cefotaxime + Ampicillin (41%); Cefotaxime	

Study details	Results and risk of bias assessment using ROBINS-I
(17%); Meropenem (30%); and other antibiotics (10%).	
Follow-up	
During hospitalisation and at 2-6 months after discharge	
Full citation	Results
Kaaresen, P.I., Flaegstad, T., Prognostic factors in childhood bacterial meningitis, Acta Paediatrica, 84, 873-878, 1995	All-cause mortality during hospital stay in children ¹
meningius, Acia Paediatrica, 64, 675-676, 1995	Pre-admission parenteral antibiotics = 3/24 (12.5%)
Ref Id	No pre-admission antibiotics = 1/46 (2.2%)
141201	Any long-term neurological impairment (motor deficits, hydrocephalus, cerebral
	palsy, ataxia, mental retardation, hearing impairment, seizure, or focal
Country/ies where the study was carried out	neurological findings; >1 year) ¹
Norway	Pre-admission parenteral antibiotics = 3/24 (12.5%)
	No pre-admission antibiotics = 8/46 (17.4%)
Study type	
Retrospective cohort study	¹ No adjusted data available
Study dates	1. Bias due to confounding (Low/Moderate/Serious/Critical/No information)
1980-1993	Critical: Not adjusted for any covariates.
Inclusion criteria	2. Bias in selection of participants into the study
Children between 1 month and 15 years admitted to the paediatric	(Low/Moderate/Serious/Critical/No information)
department with bacterial meningitis.	Low: All eligible participants were included and followed up in the trial
Bacterial meningitis was defined as the presence of >100 x 10^6 /l cells in the	
CSF and bacterial growth in CSF and/or blood. Patients with negative	3. Bias in classification of interventions (Low/Moderate/Serious/Critical/No
cultures were included if they presented with a typical clinical picture of meningococcal meningitis.	information)
	Low: Interventions clearly defined.
Exclusion criteria	4. Bias due to deviations from intended interventions
Patients with a prosthetic device (for example, ventriculoperitoneal shunt)	(Low/Moderate/Serious/Critical/No information)
and immunosuppressed patients were excluded	Low: No deviations from intended interventions
Patient characteristics	5. Bias due to missing data (Low/Moderate/Serious/Critical/No information)
Median age (range): 1.9 years (1 month to 13.8 years)	Low: No missing data

Study details	Results and risk of bias assessment using ROBINS-I					
Aetiology:						
Haemophilus influenzae (n=45);	6. Bias in measurement of outcomes (Low/Moderate/Serious/Critical/No					
Neisseria meningitidis (n=38);	information)					
Streptococcus pneumoniae (n=7)	Moderate: Objective outcome of death and subjective outcome (neurological					
Other (n=2)	impairment) clearly defined apriori. However, outcomes were drawn retrospectively from medical records and were reliant on					
Interventions	accurate documentation.					
N=92						
Group 1: Pre-admission parenteral antibiotics (usually benzlypenicillin) = 24	7. Bias in selection of the reported result (Low/Moderate/Serious/Critical/No information)					
(26.1%)	Serious: Pre-admission parenteral antibiotic therapy not reported in					
Group 2: No pre-admission antibiotics = 46 (50%)	the univariate table with other risk factors for sequelae or death to populate the					
	multivariate analysis. The data on pre-admission parenteral antibiotic is reported					
Patients were initially treated with benzylpenicillin and chloramphenicol	in the text which is difficult for the reader to find.					
(79%), nine with ampicillin and chloramphenicol (10%), four with cefotaxime $(10^{(1)})$ and fine with other combinations $(5^{(1)})$. The						
and dexamethasone (4%) and five with other combinations (5%). The treatment was usually changed to benzylpenicillin alone for meningococcal	Overall risk of bias (Low/Moderate/Serious/Critical/No information)					
and pneumococcal meningitis, and ampicillin for Haemophilus meningitis,	Critical					
once aetiology was known, except in patients treated with cefotaxime and						
dexamethasone.	Source of funding					
	Not reported					
Follow-up						
Before discharge and approximately 6 weeks after discharge. Further	Other information					
follow-up was given for those with suspected neurological sequelae; only	Another group of participants (22/92) received pre-admission oral antibiotics,					
sequelae still present at 1 year were reported.	however, this group is not of interest for this review					
Full citation	Results					
Proulx, N., Frechette, D., Toye, B., Chan, J., Kravcik, S., Delays in the	All-cause mortality before discharge in adults ¹					
administration of antibiotics are associated with mortality from adult acute	Antibiotics ≤6h after hospital admission: 6/80 (7.5%)					
bacterial meningitis, QJM - Monthly Journal of the Association of	Antibiotics >6h after hospital admission (n=38): 10/38 (26.3%)					
Physicians, 98, 291-298, 2005	Adjusted OR ² (95% CI) RR 0.12 (0.02 to 0.59)					
Ref Id	¹ adjusted for afebrility at presentation, severely impaired mental status at					
1282739	presentation (defined as responsive to pain only or coma), age >60 years old,					

Study details	Results and risk of bias assessment using ROBINS-I
Country/ies where the study was carried out	staphylococcus aureus in multivariate analysis.
Canada	
	² OR and 95% CI were reported on the effect of antibiotics >6h after hospital
Study type	admission compared with ≤6h after hospital admission. These estimates have been recalculated to show the effectiveness of ≤6h compared with >6h
Retrospective case record study	
	1. Bias due to confounding (Low/Moderate/Serious/Critical/No information)
Study dates	Low: data was adjusted for afebrility at presentation, severely impaired mental
January 1990 - March 2002	status at presentation (defined as responsive to pain only or coma), age >60
Inclusion criteria	years old, staphylococcus aureus in multivariate analysis.
Aged ≥16 years with one of the following:	
(i) positive CSF culture;	2. Bias in selection of participants into the study (Low/Moderate/Serious/Critical/No information)
(ii) negative CSF culture with neutrophilic pleocytosis and at least one of:	Low: All eligible participants were included and followed up in the trial
positive blood cultures, positive CSF gram stain, CSF high protein (40.60	
g/l) and low glucose (52.7 mmol/l), positive CSF bacterial antigen test;	3. Bias in classification of interventions (Low/Moderate/Serious/Critical/No
(iii) a negative CSF culture without neutrophilic pleocytosis but with positive	information)
blood culture and at least one of: CSF high protein (40.60 g/l) and low glucose (52.7 mmol/l), positive CSF gram stain, positive bacterial antigen	Low: Interventions clearly defined
test;	
(iv) autopsy confirmation.	4. Bias due to deviations from intended interventions
	(Low/Moderate/Serious/Critical/No information)
Exclusion criteria	Low: No deviations from intended interventions
Bacterial meningitis occurring in the presence of an intraventricular	E Diss due to mission data (Low/Madavata/Cariava/Oritical/Na information)
neurosurgical prosthesis; patients with proven viral, fungal or mycobacterial	5. Bias due to missing data (Low/Moderate/Serious/Critical/No information) Low: The door-to-antibiotic time was available for 118/123 cases (96%).
meningitis.	100 The $1001-10$ -antibiotic time was available for $110/123$ cases ($90%$).
Patient characteristics	6. Bias in measurement of outcomes (Low/Moderate/Serious/Critical/No
N= 119 adults (123 cases (118 evaluable cases)	information)
Mean age in years (range): 54 (19-86)	Low: objective outcome of mortality.
Sex: male: 77 (63%); female: 46 (37%)	
Aetiology:	7. Bias in selection of the reported result
Streptococcus pneumonia (56%);	(Low/Moderate/Serious/Critical/No information)
Staphylococcus aureus (9%); Neisseria meningitidis (7%);	Low: Only statistically significant predictors in the multivariate analysis were reported.
Haemophilus influenzae (7%);	lopoitou.

Study details	Results and risk of bias assessment using ROBINS-I
Listeria monocytogenes (7%).	Overall risk of bias (Low/Moderate/Serious/Critical/No information)
Predisposing factor n (%): ¹ Neurosurgery: 9 (7); Cerebrospinal fluid leak: 17 (14); Immunosuppressant drug: 16 (13); ¹ Head injury: 3 (2); ¹ These occurred within 1 month of meningitis onset. Interventions	Low Source of funding Not reported Other information Door-to-antibiotic time >3.8 hours (study median) was also reported, however, only crude results were available. Therefore, it was not extracted as there was other adjusted data available for the effect of in-hospital antibiotic timing on
Group 1: Antibiotics ≤6h after hospital admission = 80 (67.8%) Group 2: Antibiotics >6h after hospital admission = 38 (32.2%)	mortality. Around 36% of the participants included in the study do not meet the inclusion criteria of the review leading to indirectness of population. Predisposing factors which occurred earlier than 1 month of meningitis onset were disregarded.
Common antibiotic regimens used were a third-generation cephalosporin plus penicillin or ampicillin (35%), one or more of a third generation cephalosporin plus vancomycin (21%), and a third-generation cephalosporin alone (16%). Antibiotic treatment was considered appropriate by type in 86% of cases and by dose in 83% of cases.	

Follow-up

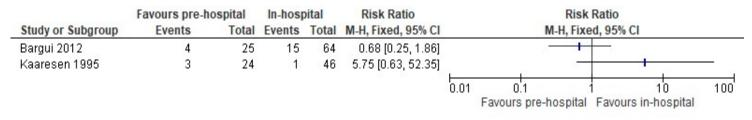
During hospitalisation

ABM: Acquired bacterial meningitis; CI: confidence interval; CSF: cerebrospinal fluid; E. Coli: Escherichia coli; GOS: Glasgow Outcome Scale; GP: general practitioner; HR: hazard ratio; IM: intramuscular; IQR: interquartile range; IV: intravenous; MIC: minimal inhibitory concentration; N: number of participants/people; RR: risk ratio; OR: odds ratio; RR: ROBINS-I: Risk Of Bias In Non-randomised Studies - of Interventions

1 Appendix E Forest plots

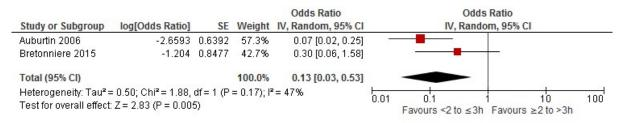
- Forest plots for review question: What is the optimal timing of antibiotic administration for people with suspected bacterial
 meningitis?
- 4 This section includes forest plots only for outcomes that are meta-analysed. Outcomes from single studies are not presented here; the quality
- 5 assessment for such outcomes is provided in the GRADE profiles in appendix F.

Figure 2: Pre-hospital versus no pre-hospital antibiotics: All-cause mortality in children (unadjusted analysis)



CI: confidence interval; M-H: Mantel-Haenszel

Figure 3: <2 to ≤3h versus ≥2 to >3h in-hospital antibiotics: All-cause mortality in adults (adjusted analysis)



CI: confidence interval; IV: inverse variance; SE: standard error

CI boundaries do not match the reporting in Bretonniere 2015 (95% CI; 0.0 to 1.6) due to adjustments made in Review Manager

1 Appendix F GRADE tables

- GRADE tables for review question: What is the optimal timing of antibiotic administration for people with suspected bacterial
 meningitis?
- 4 Table 5: Clinical evidence profile for comparison early versus late parenteral antibiotic administration

Quality assessment							No of patients		Effect		Quality	Importance
No of studies	Design	Risk of bias	Inconsistency	Indirectness	Imprecision	Other considerations	Early	Late	Relative (95% Cl)	Absolute	-	
Pre-hospita	l versus no pre-h	nospital an	tibiotics: All-cau	se mortality (un	nadjusted) - Chi	ildren						
2*	observational studies	very serious ³	very serious⁴	serious ⁵	very serious ⁶	none	7/49 (14.3%)	16/110 (14.5%)	Not pooled ² : Bargui 2012: RR 0.68 (0.25 to 1.86) Kaaresen 1995: RR 5.75 (0.63 to 52 35)	Not pooled ² : Bargui 2012: 74 fewer per 1000 (from 173 fewer to 157 more) Kaaresen 1995: 103 more per 1000 (from 8 fewer to 1000	VERY LOW	CRITICAL
									to 52.35)	more)		
Pre-hospita	l versus no pre-h	ospital an	ntibiotics: Any lor	ng-term neurolo	gical impairme	ent (motor deficits,	hydrocep	halus, cereb	oral palsy, atax		ion, hearing	impairment,
seizure, or f			; >1 year) (unadju		n						· –	
1 (Kaaresen 1995)	observational studies	very serious 3	no serious inconsistency	serious⁵	very serious ⁶	none	3/24 (12.5%)	8/46 (17.4%)	RR 0.72 (0.21 to 2.46)	49 fewer per 1000 (from 137 fewer to 254 more)	VERY LOW	CRITICAL
Prehospital	vs. no pre-hospi	tal antibio	tics: Functional i	mpairment (GO	S ≤4) (adjusted	l) - Adults			•	. ,		
1 (Bijlsma 2016)	observational studies	serious 1	no serious inconsistency	serious⁵	no serious imprecision	none	55/152 (36.2%)	464/1225 (37.9%)	OR 1.10 (0.72 to 1.68)	23 more per 1000 (from 74 fewer to 127 more)	LOW	IMPORTAN
<2 to ≤3h ve	ersus ≥2 to >3h ir	n-hospital	antibiotics: All-ca	ause mortality (adjusted) - Adı	ults					•	
2*	observational studies	very serious 3	serious ⁷	no serious indirectness	serious ²	none	19/144 (13.2%)	50/138 (36.2%)	OR 0.13 (0.03 to 0.53)	294 fewer per 1000 (from 131 to 346 fewer)	VERY LOW	CRITICAL
0 to 2h vers	us 2 to 4h in-hos	pital antib	piotics: All-cause	mortality (adjus	sted) - Adults		I		1		I	
1 (Bodilsen 2016)	observational studies	serious	no serious inconsistency	no serious indirectness	very serious ⁶	none	12/83 (14.4%)	6/37 (16.2%)	RR 0.83 (0.37 to 2)	28 fewer per 1000 (from 102 fewer to 162 more)	VERY LOW	CRITICAL
0 to 2h vers	us 2 to 4h in-hos	pital antib	oiotics: Functiona	l impairment (C	GOS≤4) (adjuste	ed) - Adults	·	•	·	· · ·	•	
1 (Bodilsen 2016)	observational studies	serious	no serious inconsistency	no serious indirectness	very serious ⁶	none	29/83 (34.9%)	18/37 (48.6%)	RR 0.67 (0.45 to 1.11)	160 fewer per 1000 (from 267 fewer to 53 more)	VERY LOW	IMPORTANT
			oiotics: All-cause		sted) - Adults							
1 (Bodilsen	observational	serious	no serious	no serious	very	none	12/83	2/10 (20%)	RR 0.71	58 fewer per	VERY	CRITICAL

Quality assessment					No of patients		Effect		Quality	Importance		
No of studies	Design	Risk of bias	Inconsistency	Indirectness	Imprecision	Other considerations	Early	Late	Relative (95% Cl)	Absolute		
										fewer to 200 more)		
0 to 2h versu	us 4 to 6h in-hos	spital antib	iotics: Functiona	l impairment (G	GOS≤4) (adjuste	ed) - Adults						
1 (Bodilsen 2016)	observational studies	serious 1	no serious inconsistency	no serious indirectness	very serious ⁶	none	29/83 (34.9%)	4/10 (40%)	RR 0.91 (0.45 to 1.67)	36 fewer per 1000 (from 220 fewer to 268 more)	VERY LOW	IMPORTANT
	us >6h in-hospit	al antibiot	ics: All-cause mo	rtality (adjusted	d) - Adults		-					
1 (Bodilsen 2016)	observational studies	serious 1	no serious inconsistency	no serious indirectness	very serious ⁶	none	12/83 (14.4%)	13/43 (30.2%)	RR 0.63 (0.31 to 1.25)	112 fewer per 1000 (from 208 fewer to 76 more)	VERY LOW	CRITICAL
	us >6h in-hospit	al antibiot	ics: Functional in	npairment (GOS	i≤4) (adjusted)	- Adults						
1 (Bodilsen 2016)	observational studies	serious 1	no serious inconsistency	no serious indirectness	serious ²	none	29/83 (34.9%)	26/43 (60.5%)	RR 0.67 (0.45 to 1)	200 fewer per 1000 from 333 fewer to 0 more)	LOW	IMPORTANT
≤6h versus >	6h in-hospital a	ntibiotics	All-cause mortal	lity (adjusted) -	Adults							
1 (Proulx 2005)	observational studies	no serious risk of bias	no serious inconsistency	serious ⁸	serious ²	none	6/80 (7.5%)	10/38 (26.3%)	OR 0.12 (0.02 to 0.59)	222 fewer per 1000 (from 256 to 89 fewer)	LOW	CRITICAL
All-cause m	ortality per hour	increase i	in treatment delay	/ (adjusted) – A	dults							
1 (Glimaker 2015)	observational studies	serious 1	no serious inconsistency	no serious indirectness	**serious ²	none	0h = 7.5%; 1 h = 8%;	10h = 15%; 14h = 20%	RR 0.89 (0.81 to 0.97)	NC***	LOW	CRITICAL

CI: confidence interval; HR: hazard ratio; RR: risk ratio; OR: odds ratio; NC: not calculable; NR: not reported

*See corresponding forest plot

**Imprecision was judged based on number of events estimated from the overall mortality rates reported

***Absolute effect not calculated from reported event rates as these correspond to discrete time points and the relative effect corresponds to per hour of treatment delay

¹ Serious risk of bias in the evidence contributing to the outcomes as per ROBINS-I

²<150 events

³ Very serious risk of bias in the evidence contributing to the outcomes as per ROBINS-I

⁴ Very serious heterogeneity unexplained by subgroup analysis

⁵ Intervention is indirect due to uncertainty around the route of administration (oral and IM)

⁶ 95% CI crosses 1 MID and <150 events

⁷ Serious heterogeneity unexplained by subgroup analysis

⁸ Population is indirect due to over 25% of the participants being immunocompromised

13

1

2

3

4

5 6

Ž

8

9 10

11

12

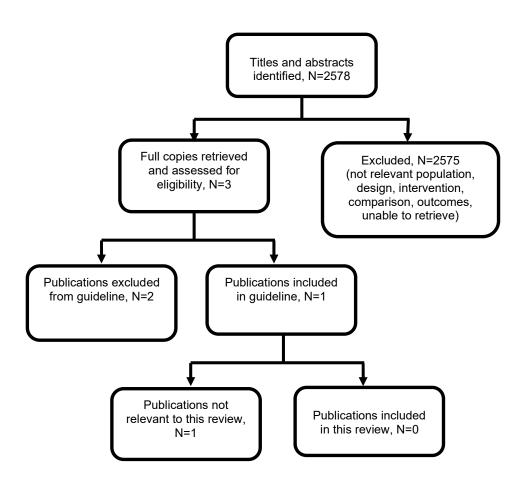
1 Appendix G Economic evidence study selection

Study selection for: What is the optimal timing of antibiotic administration for people with suspected bacterial meningitis?

- 4 A global economic search was undertaken for the whole guideline, but no economic
- 5 evidence was identified which was applicable to this review question (see Figure).

6 Figure 4: Study selection flow chart

7



8

- 9
- 10
- . .
- 11
- 12

13

1 Appendix H Economic evidence tables

2 Economic evidence tables for review question: What is the optimal timing of

- antibiotic administration for people with suspected bacterial meningitis?
- 4 No evidence was identified which was applicable to this review question.

5

1 Appendix I Economic model

2 Economic model for review question: What is the optimal timing of antibiotic

- administration for people with suspected bacterial meningitis?
- 4 No economic analysis was conducted for this review question.

5

1 Appendix J Excluded studies

Excluded studies for review question: What is the optimal timing of antibiotic administration for people with suspected bacterial meningitis?

4 Although there was a combined search to cover both this review (evidence review C1) and

5 evidence review C2, the excluded studies list only reflects those excluded from the current

6 review (C1).

7 Excluded effectiveness studies

8 Table 6: Excluded studies and reasons for their exclusion

Study	Reason for Exclusion
Anonymous,, Bacterial meningitis: causes for concern. The Research Committee of the BSSI, Journal of infection, 30, 89-94, 1995	Intervention not of interest for review: no details on pre-admission antibiotic administered (unclear if oral or parenteral)
Anttila, M., Anttolainen, I., Ellmén, J., Eskola, J., Joki, T., Kaartinen, L., Kaski, U., Kataja, M., Kojo, N., Korppi, M., Antibiotic treatment of bacterial meningitis in childrenresults from a Finnish multicenter study, Duodecim; laaketieteellinen aikakauskirja, 107, 149â 157, 1991	Article published in Finnish
Aronin, S. I., Peduzzi, P., Quagliarello, V. J., Community-acquired bacterial meningitis: risk stratification for adverse clinical outcome and effect of antibiotic timing, Annals of Internal Medicine, 129, 862-9, 1998	Comparison not of interest for review: adverse effect vs no adverse effect in bacterial meningitis and effect on antibiotic timing
Askim, A., Mehl, A., Paulsen, J., DeWan, A. T., Vestrheim, D. F., Asvold, B. O., Damas, J. K., Solligard, E., Epidemiology and outcome of sepsis in adult patients with Streptococcus pneumoniae infection in a Norwegian county 1993-2011: An observational study, BMC Infectious Diseases, 16 (1) (no pagination), 2016	Population not of interest for review: Only 6.3% of study population diagnosed with meningitis
Barquet, N., Domingo, P., Cayla, J. A., Gonzalez, J., Rodrigo, C., Fernandez-Viladrich, P., Moraga-Llop, F. A., Marco, F., Vazquez, J., Saez-Nieto, J. A., Casal, J., Canela, J., Foz, M., Meningococcal disease in a large urban population (Barcelona, 1987-1992): predictors of dismal prognosis. Barcelona Meningococcal Disease Surveillance Group, Archives of internal medicine, 159, 2329-40, 1999	Population not of interest for review: the preadmission antibiotics were given solely for an upper respiratory tract infection (URTI) and without any suspicion of meningococcal disease
Barquet, N., Domingo, P., Cayla, J. A., Gonzalez, J., Rodrigo, C., Fernandez-Viladrich, P., Moraga-Llop, F. A., Marco, F., Vazquez, J., Saez-Nieto, J. A., Casal, J., Canela, J., Foz, M., Prognostic factors in meningococcal disease. Development of a bedside predictive model and scoring system. Barcelona Meningococcal Disease Surveillance Group, JAMA, 278, 491-6, 1997	Data included in Barquet 1999
Bonsu, B. K., Harper, M. B., Fever interval before diagnosis, prior antibiotic treatment, and clinical outcome for young children with bacterial	Intervention not of interest for review: combination of oral and parenteral antibiotics, no

Ctudy	Person for Evolution
Study meningitis, Clinical infectious diseases, 32, 566-	Reason for Exclusion stratification for parenteral antibiotics
72, 2001	stratification for paremeral antibiotics
Bryan, C. S., Reynolds, K. L., Crout, L., Promptness of antibiotic therapy in acute bacterial meningitis, Annals of Emergency Medicine, 15, 544-547, 1986	Comparison not of interest for review: children vs adults antibiotic timing
Cabellos, C., Pelegrin, I., Benavent, E., Gudiol, F., Tubau, F., Garcia-Somoza, D., Verdaguer, R., Ariza, J., Viladrich, P. F., Impact of pre- hospital antibiotic therapy on mortality in invasive meningococcal disease: a propensity score study. European Journal of Clinical Microbiology and Infectious Diseases, 38, 1671- 1676, 2019	Study included in evidence review in timing of antibiotic in suspected meningococcal disease
Cartwright, K., Reilly, S., White, D., Stuart, J., Early treatment with parenteral penicillin in meningococcal disease. British medical journal, 305, 143-147, 1992	Study included in evidence review in timing of antibiotic in suspected meningococcal disease
Cooke, M. E., Prehospital administration of benzyl penicillin by paramedics in the UK, Journal of Emergency Primary Health Care, 3 (1-2) (no pagination), 2005	Study design not of interest for review: audit
Costerus, J. M., Brouwer, M. C., Bijlsma, M. W., van de Beek, D., Community-acquired bacterial meningitis, Current Opinion in Infectious DiseasesCurr Opin Infect Dis, 30, 135-141, 2017	Study design not of interest for review: literature review
D. E. Gaudio M, Chiappini, E., Galli, L., D. E. Martino M, Therapeutic management of bacterial meningitis in children: a systematic review and comparison of published guidelines from a European perspective, Journal of ChemotherapyJ Chemother, 22, 226-37, 2010	Studies included in systematic review not of interest for review: guidelines (references checked for additional studies to search)
De Greeff, S. C., De Melker, H. E., Schouls, L. M., Spanjaard, L., Van Deuren, M., Pre- admission clinical course of meningococcal disease and opportunities for the earlier start of appropriate intervention: A prospective epidemiological study on 752 patients in the Netherlands, 2003-2005. European Journal of Clinical Microbiology and Infectious Diseases, 27, 985-992, 2008	Study included in evidence review in timing of antibiotic in suspected meningococcal disease
Fang, C. T., Chen, Y. C., Chang, S. C., Sau, W. Y., Luh, K. T., Klebsiella pneumoniae meningitis: Timing of antimicrobial therapy and prognosis, QJM - Monthly Journal of the Association of Physicians, 93, 45-53, 2000	Comparison not of interest: no data on antibiotic administration timing
Giner, A. M., Kuster, S. P., Zbinden, R., Ruef, C., Ledergerber, B., Weber, R., Initial management of and outcome in patients with pneumococcal bacteremia: A retrospective study at a Swiss university hospital, 2003-2009, Infection, 39, 519-526, 2011	Population not of interest for review: Only 9.8% of study population diagnosed with meningitis
Grindborg, O., Naucler, P., Sjolin, J., Glimaker, M., Adult bacterial meningitis-a quality registry study: Earlier treatment and favourable outcome	Comparison not of interest for review: ID physician vs non ID physician

Study	Reason for Exclusion
if initial management by infectious diseases	
physicians, Clinical microbiology and infection, 21, 560-566, 2015	
Gunnell, D. J., Pearson, N., Ley, B., Hill, A., Epidemiology of meningococcal disease and a community outbreak in Somerset. Communicable disease report 1994 CDR review, 4, R101-104, 1994	Study included in evidence review in timing of antibiotic in suspected meningococcal disease
Hahne, S. J. M., Charlett, A., Purcell, B., Samuelsson, S., Camaroni, I., Ehrhard, I., Heuberger, S., Santamaria, M., Stuart, J. M., Effectiveness of antibiotics given before admission in reducing mortality from meningococcal disease: Systematic review. British medical journal, 332, 1299-1301, 2006	Study included in evidence review in timing of antibiotic in suspected meningococcal disease
Halstensen, A., Pedersen, S. H., Haneberg, B., Bjorvatn, B., Solberg, C. O., Case fatality of meningococcal disease in western Norway, 19, 35-42, 1987	Study dates not of interest for review: study data collection in 1970's
Harnden,A., Ninis,N., Thompson,M., Perera,R., Levin,M., Mant,D., Mayon-White,R., Parenteral penicillin for children with meningococcal disease before hospital admission: Case-control study, British Medical Journal, 332, 1295-1297, 2006	Study design not of interest for review: case- control
Heckenberg, S. G. B., De Gans, J., Brouwer, M. C., Weisfelt, M., Piet, J. R., Spanjaard, L., Van Der Ende, A., Van De Beek, D., Clinical features, outcome, and meningococcal genotype in 258 adults with meningococcal meningitis: A prospective cohort study, Medicine, 87, 185-192, 2008	Intervention not of interest for review: no data on timing of antibiotic administration
Hounsom,L., Grayson,K., Melzer,M., Mortality and associated risk factors in consecutive patients admitted to a UK NHS trust with community acquired bacteraemia, Postgraduate Medical Journal, 87, 757-762, 2011	Population not of interest for review: community acquired bacteraemia with no stratification for bacterial meningitis
Hsu, C. L., Chang, C. H., Wong, K. N., Chen, K. Y., Yu, C. J., Yang, P. C., Management of severe community-acquired septic meningitis in adults: From emergency department to intensive care unit, Journal of the Formosan Medical Association, 108, 112-118, 2009	Comparison not of interest for review: mean hrs to antibiotic treatment between survivors and non-survivors
Irwin, A. D., Drew, R. J., Marshall, P., Nguyen, K., Hoyle, E., Macfarlane, K. A., Wong, H. F., Mekonnen, E., Hicks, M., Steele, T., Gerrard, C., Hardiman, F., McNamara, P. S., Diggle, P. J., Carrol, E. D., Etiology of childhood bacteremia and timely antibiotics administration in the emergency department, Pediatrics, 135, 635-42, 2015	Population not of interest for review: community acquired bacteraemia with no stratification for bacterial meningitis
Jefferies, C., Lennon, D., Stewart, J., Martin, D., Meningococcal disease in Auckland, July 1992 - June 1994. New Zealand Medical Journal, 112, 115-117, 1999	Study included in evidence review in timing of antibiotic in suspected meningococcal disease

Study	Reason for Exclusion
Johansen, Michael, In suspected cases of meningococcal disease, do preâ admission antibiotics improve outcomes?, Cochrane Clinical Answers, 2017	Study design not of interest for review: clinical editorial
Jolly, K., Stewart, G., Epidemiology and diagnosis of meningitis: results of a five-year prospective, population-based study. Communicable disease and public health / PHLS, 4, 124-129, 2001	Study included in evidence review in timing of antibiotic in suspected meningococcal disease
Koster-Rasmussen, R., Korshin, A., Meyer, C. N., Antibiotic treatment delay and outcome in acute bacterial meningitis, Journal of infection, 57, 449-454, 2008	No outcomes of interest for review (only combined mortality and functional impairment outcome)
Lala, H. M., Mills, G. D., Barratt, K., Bonning, J., Manikkam, N. E., Martin, D., Meningococcal disease deaths and the frequency of antibiotic administration delays, Journal of infection, 54, 551-7, 2007	Study design not of interest for review: case- control
Lepur, D., Barsic, B., Community-acquired bacterial meningitis in adults: Antibiotic timing in disease course and outcome, Infection, 35, 225- 231, 2007	Country not of interest for review: not an OECD high income country (Croatia)
Lu, C. H., Huang, C. R., Chang, W. N., Chang, C. J., Cheng, B. C., Lee, P. Y., Lin, M. W., Chang, H. W., Community-acquired bacterial meningitis in adults: the epidemiology, timing of appropriate antimicrobial therapy, and prognostic factors, Clinical Neurology & NeurosurgeryClin Neurol Neurosurg, 104, 352-8, 2002	Comparison not of interest of review: appropriate antimicrobial therapy includes no details on timing
Martin D, Kieft C, Miller J. The epidemiology of meningococcal disease in New Zealand in 1998. A report to the Ministry of Health. [Unpublished Report 1999].	Study included in evidence review in timing of antibiotic in suspected meningococcal disease
Meadow, W. L., Lantos, J., Tanz, R. R., Mendez, D., Unger, R., Wallskog, P., Ought 'standard care' be the 'standard of care'? A study of the time to administration of antibiotics in children with meningitis, American Journal of Diseases of Children, 147, 40-4, 1993	No outcomes of interest for review
Miner,J.R., Heegaard,W., Mapes,A., Biros,M., Presentation, time to antibiotics, and mortality of patients with bacterial meningitis at an urban county medical center, Journal of Emergency Medicine, 21, 387-392, 2001	Comparison not of interest for review: ED antibiotics vs no ED antibiotics (administration as inpatients or in clinics)
Mittal, Y., Sankar, J., Dhochak, N., Gupta, S., Lodha, R., Kabra, S. K., Decreasing the Time to Administration of First Dose of Antibiotics in Children with Severe Sepsis, Journal for Healthcare Quality, 41, 32-38, 2019	Population not of interest for review: children with severe sepsis with no stratification for bacterial meningitis
Mundy, L., Merlin, T., Pre-hospital administration of antibiotics by paramedics for suspected cases of meningococcal disease, 2006	Study design not of interest for review: literature review (references checked for additional studies to search)
Naucler, P., Huttner, A., van Werkhoven, C. H., Singer, M., Tattevin, P., Einav, S., Tangden, T.,	Study design not of interest for review: literature review (references checked for additional

Ctudu	Passan for Evolution
Study Impact of time to antibiotic therapy on clinical	Reason for Exclusion studies to search)
outcome in patients with bacterial infections in the emergency department: implications for antimicrobial stewardship, Clinical microbiology and infection., 2020	
Nemescu, R. E., Iancu, L. S., Dorneanu, O. S., Ursu, R. G., Dorobat, C. M., Influence of antibiotic therapy prior to admission on the efficacy of classical methods for the diagnosis of meningococcal disease, Revista medico- chirurgicala a Societatii de Medici si Naturalisti din Iasi, 118, 497-502, 2014	Outcomes not of interest for review: CSF and blood culture
Norgard, B., Sorensen, H. T., Jensen, E. S., Faber, T., Schonheyder, H. C., Nielsen, G. L., Pre-hospital parenteral antibiotic treatment of meningococcal disease and case fatality: a Danish population-based cohort study. Journal of infection, 45, 144-51, 2002	Study included in evidence review in timing of antibiotic in suspected meningococcal disease
Palmer,S.R., Corson,J., Hall,R., Payne,S., Ludlow,J., Deere,B., Jones,H., Kaul,S., Stubbins,J., Williams,R., Walapu,M., Spence,A., Jenkins,P., Donald,D., Meningococcal disease in Wales: Clinical features, outcome and public health management. Journal of Infection, 25, 321-328, 1992	Study included in evidence review in timing of antibiotic in suspected meningococcal disease
Perea-Milla,E., Olalla,J., Sanchez-Cantalejo,E., Martos,F., Matute-Cruz,P., Carmona-Lopez,G., Fornieles,Y., Cayuela,A., Garcia-Alegria,J., Pre- hospital antibiotic treatment and mortality caused by invasive meningococcal disease, adjusting for indication bias, BMC Public Health, 9, 2009. Article Number, -, 2009	Intervention not of interest for review: oral antibiotics
Ramasamy, R., Willis, L., Kadambari, S., Kelly, D. F., Heath, P. T., Nadel, S., Pollard, A. J., Sadarangani, M., Management of suspected paediatric meningitis: a multicentre prospective cohort study, Archives of Disease in ChildhoodArch Dis Child, 103, 1114-1118, 2018	Comparison not of interest for review: no comparison of antibiotic timing
Riordan, F. A., Improving promptness of antibiotic treatment in meningococcal disease, Emergency medicine journal, 18, 162-3, 2001	Comparison not of interest for review: pre- vs post-teaching programme on meningococcal disease implementation
Riordan, F. A. I., Thomson, A. P. J., Sills, J. A., Hart, C. A., Prospective study of 'door to needle time' in meningococcal disease, Journal of Accident and Emergency Medicine, 15, 249-251, 1998	Comparison not of interest for review: no comparison on timing of antibiotics
Rothrock, S. G., Green, S. M., Wren, J., Letai, D., Daniel-Underwood, L., Pillar, E., Pediatric bacterial meningitis: is prior antibiotic therapy associated with an altered clinical presentation?, Annals of Emergency Medicine, 21, 146-52, 1992	Intervention not of interest for review: combination of oral and parenteral antibiotics, no stratification for parenteral antibiotics
Roznovsky, L., Krizova, P., Struncova, V., Dostal, V., Plisek, S., Kasal, E., Burget, I., Chalupa, P., Dlouhy, P., Administration of antibiotics before admission in patients with	No full text available (not included in Hahne 2006 SR on pre-hospital antibiotics in meningococcal disease)

Study	Reason for Exclusion
meningococcal disease, Central European	
Journal of Public Health, 11, 14-18, 2003	
Schuh, S., Lindner, G., Exadaktylos, A. K., Muhlemann, K., Tauber, M. G., Determinants of timely management of acute bacterial meningitis in the ED, American journal of emergency medicine, 31, 1056-1061, 2013	Comparison not of interest for review: no comparison of antibiotic timing
Sheley, J., Willman, D., Downen, J., Bergman, S., Investigation of the Selection and Timing of Pharmacological Therapy in Community- Acquired Bacterial Meningitis, P & TP T, 41, 437-41, 2016	Intervention not of interest: "appropriate antimicrobial therapy" defined as agent according to age and administration within 8 hours
Short, W. R., Tunkel, A. R., Timing of Administration of Antimicrobial Therapy in Bacterial Meningitis, Current Infectious Disease Reports, 3, 360-364, 2001	Study design not of interest: literature review (references checked for additional studies to search)
Sorensen,H.T., Nielsen,G.L., Schonheyder,H.C., Steffensen,F.H., Hansen,I., Sabroe,S., Dahlerup,J.F., Hamburger,H., Olsen,J., Outcome of pre-hospital antibiotic treatment of meningococcal disease. Journal of Clinical Epidemiology, 51, 717-721, 1998	Study included in evidence review in timing of antibiotic in suspected meningococcal disease
Strang, J. R., Pugh, E. J., Meningococcal infections: Reducing the case fatality rate by giving penicillin before admission to hospital. British medical journal, 305, 141-143, 1992	Study included in evidence review in timing of antibiotic in suspected meningococcal disease
Sudarsanam, T. D., Rupali, P., Tharyan, P., Abraham, O. C., Thomas, K., Preâ admission antibiotics for suspected cases of meningococcal disease, Cochrane Database of Systematic Reviews, 2017	No studies of interest for review: only 1 study included from Niger (country not of interest for review)
Talan, D. A., Guterman, J. J., Overturf, G. D., Singer, C., Hoffman, J. R., Lambert, B., Analysis of emergency department management of suspected bacterial meningitis, Annals of Emergency Medicine, 18, 856-862, 1989	Comparison not of interest for review: no comparison of timing of antibiotics
Talan,D.A., Zibulewsky,J., Relationship of clinical presentation to time to antibiotics for the emergency department management of suspected bacterial meningitis, Annals of Emergency Medicine, 22, 1733-1738, 1993	Comparison not of interest for review: no comparison of timing of antibiotics
Tippett, V., Bonham, R., Review of the evidence for prehospital administration of benzyl penicillin in meningococcal septicaemia - Experience in Queensland, Journal of Emergency Primary Health Care, 3 (1-2) (no pagination), 2005	Study design not of interest for review: literature review (references checked for additional studies to search)
Walker, T., Pre-hospital paramedic administration of Ceftriaxone for suspected meningococcal septicaemia in Victoria, Australia, Journal of Emergency Primary Health Care, 3 (1-2) (no pagination), 2005	Study design not of interest for review: literature review (references checked for additional studies to search)
Wood, A. L., O'Brien, S. J., How long is too long? Determining the early management of meningococcal disease in Birmingham. Public Health, 110, 237-9, 1996	Study included in evidence review in timing of antibiotic in suspected meningococcal disease

Study	Reason for Exclusion
Woodward,C.M., Jessop,E.G., Wale,M.C., Early management of meningococcal disease. Communicable Disease Report 1995 CDR Review, 5, R135-R137, 1995	Study included in evidence review in timing of antibiotic in suspected meningococcal disease
Zhao, Z., Hua, X., Yu, J., Zhang, H., Li, J., Li, Z., Duration of empirical therapy in neonatal bacterial meningitis with third generation cephalosporin: A multicenter retrospective study, Archives of Medical Science, 15, 1482-1489, 2019	Country not of interest for review: not an OECD high income country (China)

CSF: cerebrospinal fluid; ED: emergency department; ID: infectious disease; OECD: organisation for economic co-operation and development 1 2

3 **Excluded economic studies**

4 No studies were identified which were applicable to this review question.

5

Appendix K Research recommendations – full details

2 Research recommendations for review question: What is the optimal timing of

- 3 antibiotic administration for people with suspected bacterial meningitis?
- 4 No research recommendation was made for this review.