National Institute for Health and Care Excellence

Draft for consultation

Caesarean birth

[C] Evidence review for prevention and management of hypothermia and shivering

NICE guideline CG132 (update) Evidence review October 2020

Draft for Consultation

This evidence review was developed by the National Guideline Alliance which is a part of the Royal College of Obstetricians and Gynaecologists



Disclaimer

The recommendations in this guideline represent the view of NICE, arrived at after careful consideration of the evidence available. When exercising their judgement, professionals are expected to take this guideline fully into account, alongside the individual needs, preferences and values of their patients or service users. The recommendations in this guideline are not mandatory and the guideline does not override the responsibility of healthcare professionals to make decisions appropriate to the circumstances of the individual patient, in consultation with the patient and/or their carer or guardian.

Local commissioners and/or providers have a responsibility to enable the guideline to be applied when individual health professionals and their patients or service users wish to use it. They should do so in the context of local and national priorities for funding and developing services, and in light of their duties to have due regard to the need to eliminate unlawful discrimination, to advance equality of opportunity and to reduce health inequalities. Nothing in this guideline should be interpreted in a way that would be inconsistent with compliance with those duties.

NICE guidelines cover health and care in England. Decisions on how they apply in other UK countries are made by ministers in the <u>Welsh Government</u>, <u>Scottish Government</u>, and <u>Northern Ireland Executive</u>. All NICE guidance is subject to regular review and may be updated or withdrawn.

Copyright

© NICE 2020. All rights reserved. Subject to Notice of Rights.

ISBN:

Contents

Hypothermia and shivering	7
Review question	7
Introduction	7
Summary of the protocol	7
Methods and process	8
Clinical evidence	8
Summary of clinical studies included in the evidence review	9
Quality assessment of clinical outcomes included in the evidence review	. 14
Economic evidence	. 14
Economic model	. 14
Evidence statements	. 14
Active warming measures versus control	. 15
Comparison 1. Warmed IV fluids versus control	. 15
Comparison 2. Forced air warming versus control	. 16
Comparison 3. Forced air warming + warmed IV fluid versus control	. 18
Comparison 4. Warmed mattress/under-body pad versus control	. 18
Active warming measures versus other active warming	. 20
Comparison 5. Forced air warming versus warmed IV fluids	. 20
Comparison 6. Forced air warming versus mattress warming	. 20
Comparison 7. Warmed mattress/under body pad versus other warming (not control/ usual care)	. 21
Thermal insulation measures	. 22
Comparison 8. Higher versus lower ambient temperature	. 22
Pharmacological therapy	. 23
Comparison 9. 5-HT3 antagonist versus control	. 23
Comparison 10. Opioid-like analgesic (pethidine) versus other opioid (morphine)	. 24
Comparison 11a. Opioid-like analgesic versus control for prevention	. 24
Comparison 11b. Opioid-like analgesic (meperidine) versus control for management	. 25
The committee's discussion of the evidence	. 26
References	. 29
Appendices	. 33
Appendix A – Review protocols	
Review protocol for review question: What are the procedures to prevent and manage hypothermia and shivering in women having a caesarean birth in the pre-operative, peri-operative and post-operative periods?	. 33
Appendix B – Literature search strategies	. 40
Literature search strategies for review question: What are the procedures to prevent and manage hypothermia and shivering in women having a	

caesarean birth in the pre-operative, peri-operative and post-operative	
periods?	40
Review question search strategies	40
Health economics search strategies	41
Appendix C – Clinical evidence study selection	44
Clinical study selection for review question: What are the procedures to prevent and manage hypothermia and shivering in women having a caesarean birth in the pre-operative, peri-operative and post-operative periods?	44
Appendix D – Clinical evidence tables	45
Clinical evidence tables for review question: What are the procedures to prevent and manage hypothermia and shivering in women having a caesarean birth in the pre-operative, peri-operative and post-operative periods?	45
Appendix E – Forest plots	86
Forest plots for review question: What are the procedures to prevent and manage hypothermia and shivering in women having a caesarean birth in the pre-operative, peri-operative and post-operative periods?	
Comparison 1. Warmed IV fluids versus control	86
Comparison 2. Forced air warming versus control	90
Comparison 4. Warmed mattress/under-body pad versus control	93
Active warming measures versus other active warming	95
Comparison 7. Warmed mattress/under-body pad vs other warming	95
Comparison 10. Opioid-like analgesic (pethidine) vs other opioid (morphine)	96
Comparison 11a. Opioid-like analgesic vs control for prevention	97
Appendix F – GRADE tables	98
GRADE tables for review question: What are the procedures to prevent and manage hypothermia and shivering in women having a caesarean birth in the pre-operative, peri-operative and post-operative periods?	
Appendix G – Economic evidence study selection	121
Economic evidence study selection for review question: What are the procedures to prevent and manage hypothermia and shivering in women having a caesarean birth in the pre-operative, peri-operative and post-operative periods?	121
Appendix H – Economic evidence tables	122
Economic evidence tables for review question: What are the procedures to prevent and manage hypothermia and shivering in women having a caesarean birth in the pre-operative, peri-operative and post-operative periods?	100
Appendix I – Economic evidence profiles	
Economic evidence profiles for review question: What are the procedures to	120
prevent and manage hypothermia and shivering in women having a caesarean birth in the pre-operative, peri-operative and post-operative periods?	123
Appendix J – Economic analysis	

Economic evidence analysis for review question: What are the procedures to prevent and manage hypothermia and shivering in women having a caesarean birth in the pre-operative, peri-operative and post-operative periods?	. 124
Appendix K – Excluded studies	. 125
Excluded studies for review question: What are the procedures to prevent and manage hypothermia and shivering in women having a caesarean birt in the pre-operative, peri-operative and post-operative periods?	า
Clinical studies	. 125
Economic studies	. 132
Appendix L – Research recommendations	. 133
Research recommendations for review question: What are the procedures to prevent and manage hypothermia and shivering in women having a caesarean birth in the pre-operative, peri-operative and post-operative periods?	

Hypothermia and shivering

2 Review question

What are the procedures to prevent and manage hypothermia and shivering in women
 having a caesarean birth in the pre-operative, peri-operative and post-operative periods?

5 Introduction

Hypothermia and shivering may be seen in people undergoing surgery and may be due to
physical causes, such as exposure of skin in a cool operating theatre, the effects of certain
anaesthetic agents, and to the release of stress hormones such as adrenaline. Shivering
increases oxygen consumption and therefore may increase the risk of cardiac complications,
while hypothermia may adversely affect blood clotting and wound healing. In addition,
shivering also has practical consequences, as it makes it difficult to monitor blood pressure
using non-invasive methods such as oscillometric blood pressure monitors.

Complications due to hypothermia are more of a problem for the elderly, and people with preexisting cardiac disease, while the majority of the population of women having a caesarean
birth are young and healthy. There is little evidence of adverse morbidity for mothers and
babies due to hypothermia and shivering, but it is known to be unpleasant and may reduce
the quality of the birth experience.

The aim of this review is to identify what procedures can be used to prevent and managehypothermia and shivering in women having a caesarean birth.

20 Summary of the protocol

Please see Table 1 for a summary of the Population, Intervention, Comparison and Outcome
 (PICO) characteristics of this review.

23 Table 1: Summary of the protocol (PICO table)

Population	 For <u>prevention</u> of hypothermia/shivering: All women having a caesarean birth For <u>management</u> of hypothermia/shivering: Women having a caesarean birth who are identified as having hypothermia and/or shivering include any of the different modes of anaesthesia (general anaesthesia/epidural anaesthesia/spinal anaesthesia) include any type of caesarean birth (emergency or planned)
Intervention	 Active warming measures (a process that transfers heat to the patient) forced air warming electric blanket radiant heater warmed cotton blankets fluid warming including (IV) fluid warmers (including blood/blood products) other methods of fluid warming heating pad Thermal insulation measures leg wrapping compression boots room temperature reflective ("space") blankets

	 used to reduce heat redistribution (e.g. vasoconstrictors, such as phenylephrine, metaraminol, noradrenaline/norepinephrine) other post-delivery drugs pethidine
Comparison	 Each of the interventions outlined above
	• Placebo
	No treatment/usual care
Outcomes	Critical outcomes:
	Incidence of hypothermia
	Shivering
	Estimated blood loss
	Important outcomes
	 Rate of change of temperature/ maternal temperature change (increase or decrease)
	 Maternal temperature at different time points
	Thermal comfort
	Wound infection

1 For further details, see the review protocol in appendix A.

2 Methods and process

- 3 This evidence review was developed using the methods and process described in
- 4 <u>Developing NICE guidelines: the manual (2014).</u> Methods specific to this review question are
- 5 described in the review protocol in appendix A.
- 6 Declarations of interest were recorded according to NICE's 2014 conflicts of interest policy
- 7 until 31 March 2018. From 1 April 2018, declarations of interest were recorded according to
- 8 NICE's 2018 <u>conflicts of interest policy</u>. Those interests declared until April 2018 were
- 9 reclassified according to NICE's 2018 conflicts of interest policy (see Register of Interests).

10 Clinical evidence

11 Included studies

- 12 Twenty-three studies were included in this review. Twenty-one studies were patient level
- 13 RCTs, and 2 were cluster RCTs (Duryea 2016, Grant 2015). Cluster RCTs were
- 14 downgraded once for imprecision as they provided insufficient information available for
- 15 design effect adjustment. One study examined management of shivering (only intervening
- 16 with women who were shivering, Casey 1988), and 22 studies assessed prevention of
- 17 shivering, with measures administered before or during caesarean birth (CB), whether
- 18 women were shivering or not.
- 19 Data were grouped by the comparison of interest, and the intervention type:

ACTIVE WARMING MEASURES (TRANSFER HEAT TO PATIENT) versus CONTROL					
1. Warmed IV fluids versus control	Chan 1989; Chung 2012; Jorgensen 2000; Paris 2014; Smith 2000; Woolnough 2009; Workhoven 1986; Yokoyama 2009				
2. FAW versus control	Butwick 2007; Chebbout 2017; Chung 2012; Fallis 2006; Horn 2002; Horn 2014; Munday 2018				
3. FAW + warmed IV fluids versus control	Cobb 2016				
4. Mattress warming versus control Chakladar 2014; Chebbout 2017; Paris 2014					
ACTIVE WARMING MEASURES versus OTHER ACTIVE WARMING					

ACTIVE WARMING MEASURES (TRANSFER	HEAT TO PATIENT) versus CONTROL
5. FAW versus warmed IV fluids	Chung 2012
6. FAW versus mattress warming	Chebbout 2017
7. Mattress warming versus other warming	Grant 2015; Paris 2014
THERMAL INSULATION MEASURES	
8. Higher (23oC) versus lower (20oC) ambient temperature	Duryea 2016
PHARMACOLOGICAL THERAPY	
9. 5-HT3 antagonist versus control	Browning 2013
10. Pethidine versus morphine (opioid versus opioid)	Hong 2005
11a. Opioid versus control (prevention)	Hong 2005; Roy 2004; Sutherland 1991
11b. Opioid versus control (management)	Casey 1988
ANA/: forced air warming: N/: introvanaua	

1 FAW: forced air warming; IV: intravenous

Studies were performed in women with a scheduled/elective/non-emergency caesareanbirth, or included any caesarean birth:

- 4 Nine studies focused on spinal anaesthesia only (Chebbout 2017, Chung 2012, Cobb 2016, Fallis 2006, Horn 2014, Jorgensen 2000, Paris 2014, Roy 2004, Yokoyama 5 6 2009). 7 • Five studies focused on epidural anaesthesia only (Casey 1988, Chan 1989, Horn 2002, Sutherland 1991, Workhoven 1986) 8 9 • Five studies focused on combined spinal-epidural anaesthesia (Browning 2013, Hong 2005, Woolnough 2009), or "regional" anaesthesia (Duryea 2016, Smith 2000) 10 • Four studies included more than one type of anaesthesia: any neuraxial 11 spinal/epidural (Butwick 2007, Chakladar 2014) or spinal or combined (Munday 2018, 12 unspecified: Grant 2015) 13 14 No studies examined shivering and hypothermia in women having a caesarean birth with general anaesthesia, though 5 studies (Chakladar 2014, Chebbout 2017, Cobb 15 2016, Duryea 2016, Grant 2015) reported general anaesthetic use or conversion to 16 general anaesthesia where spinal was insufficient or had failed. Conversion was rare 17 (<5% of study participants in studies reporting conversion was necessary). A further 2 18 studies reported that conversion to general anaesthesia was unnecessary in all 19 20 women (Butwick 2007, Woolnough 2009).
- 21 See the literature search strategy in appendix B and study selection flow chart in appendix C.

22 Excluded studies

Studies not included in this review with reasons for their exclusions are provided in appendix
 K.

25 Summary of clinical studies included in the evidence review

A summary of the studies that were included in this review are presented in Table 2.

27 Table 2: Summary of included studies

Study	Population	Comparison	Outcomes	Comments
Browning 2013	Scheduled for elective CB • n=118	Intervention (ondansetron 8mg)	 Shivering Maternal temp at different time 	 Prevention Combined spinal-
RCT	ondansetron n=60 control 	versus	points	epidural

Study	Population	Comparison	Outcomes	Comments
Australia	. opdiation	saline	Cutoonioo	
Butwick 2007 RCT USA	Scheduled for CB • n=15 forced air-warming unit • n=15 control	placebo Intervention (forced air warming – lower body, 43°C) versus placebo cover (warmer switched off)	 Hypothermia (incidence) Shivering Estimated blood loss Maternal temp at different time points Maternal temp change Thermal comfort 	 Prevention Spinal or epidural
Casey 1988 RCT Canada	 n=46 studied overall (23 per group); n=40 treated for shivering (20 per group) 	Intervention: intravenous meperidine 50 mg versus control IV 0.9% saline	 Shivering at different time points Maternal temp at different time points 	 Management Epidural Of the 46 observed, only 40 were analysed as they were treated for shivering.
Chakladar 2014 RCT UK	Elective CB • n=59 mattress warming • n=60 control	Intervention (mattress warmer set at 40°C) versus placebo mattress (identical with warmer switched off)	 Hypothermia (incidence) Shivering Estimated blood loss Maternal temp at different time points 	 Prevention Spinal or epidural
Chan 1989 RCT Canada	Elective CB • n=21 warmed group • n=19 control group	Intervention: IV fluid warmer (36.5°C) + cleansers warmed (42°C) + extra gowns/socks /blankets versus control: unwarmed fluids, with single hospital gown	 Shivering Estimated blood loss Maternal temp at different time points Maternal temp change 	 Prevention Epidural
Chebbout 2017 RCT	Elective CB • n=44 standard care (IV fluid warming group)	Standard care (inc warmed IV fluids) versus	 Hypothermia (incidence) Estimated blood loss 	 Prevention Spinal 3-arm trial; All participants

Ofundar	Denviation	Commercia	Outeense	Comment
Study UK	Population	Comparison Conduction	Outcomes	Comments received
UK	 n=44 forced air-warming n=44 conduction mattress warming 	warming versus Forced air warming (38°C)	 Maternal temp at different time points Thermal comfort Wound infection 	warmed IV fluid, delivered through a fluid warmer set to 40°C
Chung 2012 RCT South Korea	Elective CB • n=15 fluid warming • n=15 forced air-warming • n=15 standard care	Fluid warming (warming cabinet 40°C) versus Forced air warming (upper body at 43°C) versus Control (no additional warming/stan dard care)	 Shivering Estimated blood loss Maternal temp at different time points Maternal temp change Thermal comfort 	 Prevention Spinal 3-arm trial
Cobb 2016 RCT USA	Scheduled CB • n=23 warmed IV fluid and forced air- warming • n=23 no warming	Intervention: received IV fluid warmed to 41°C through a fluid warmer + air- warming blanket (lower body) versus no warming (blanket provided but not switched on)	 Shivering Estimated blood loss Maternal temp at different time points Thermal comfort 	 Prevention Spinal
Duryea 2016 Cluster RCT USA	CB in high risk labour ward • n=419 lower ambient temp 20°C • n=406 higher ambient temp 23°C	Operating room temperature was set at either 20°C or 23°C	 Hypothermia (incidence) Wound infection	PreventionRegional
Fallis 2006 RCT Canada	Elective CB • n=32 forced air-warming group • n=30 standard care	Forced air warming (upper body) 43 C versus standard care (warmed	 Shivering Maternal temp at different time points Maternal temp change Thermal comfort 	PreventionSpinal

Study	Population	Comparison	Outcomes	Comments
		cotton blankets)		
Grant 2015 Cluster RCT USA	Any CB • n=243 warming mattress • n=241 standard care	Warming mattress set to 37°C versus standard care (tinfoil hat + warmed blankets + warmed IV	 Hypothermia (incidence) Maternal temp at different time points Wound infection 	 Prevention Unspecified (results state 3% had general anaesthetic)
Hong 2005 RCT South Korea	Elective CB • n=30 control (B) • n=30 (BM0.1) • n=30 (BM0.2) • n=30 (BP)	fluids Control (B) group: 8- 10mg of 0.5% bupivacaine versus BM0.1: 0.1mg morphine versus BM0.2: 0.2mg morphine versus BP: 10mg pethidine	 Shivering Maternal temp at different time points 	 Prevention Combined spinal- epidural 4-arm trial; All groups used 8-10mg of 0.5% bupivacaine
Horn 2014 RCT Germany	 Any CB n=19 active forced-air warming n=21 control 	Forced air cover (upper body) 44°C versus control (warmed blanket from 40°C heating cabinet)	 Hypothermia (incidence) Shivering Maternal temp at different time points Thermal comfort 	 Prevention Spinal
Horn 2002 RCT USA	Any CB • n=15 forced- air heating • n=15 control	Forced air cover (upper body) "high" versus Control (single cotton blanket).	 Shivering Maternal temp at different time points Thermal comfort 	PreventionEpidural
Jorgensen 2000 RCT Denmark	Any CB • n= 60 warm saline • n= 60 control	Warm saline versus cold saline	Shivering	 Prevention Spinal
Munday 2018 RCT	Any CB • n=25 pre- warming • n=25 control	20mins forced air warming at 43°C	 Shivering Maternal temp at different time points 	 Prevention Spinal or combined

Study	Population	Comparison	Outcomes	Comments
Australia		versus control (no warming)	 Maternal temp change Thermal comfort 	spinal- epidural
Paris 2014 RCT USA	 n=73 warmed IV fluids n=77 warmed under body pad n=76 control/ usual care 	Warmed IV fluids: IV fluids warmed to 41°C versus foam warming pad at 40.3 C versus control: standard hospital linens and no warming	 Hypothermia (incidence) Estimated blood loss Maternal temp at different time points 	 Prevention Spinal 3-arm trial
Roy 2004 RCT Canada	Non- emergency CB • n=40; 20 per group	Intervention: meperidine (0.2mg/kg) versus control/ placebo: saline (0.2mg/kg)	• Shivering	 Prevention Spinal Both groups received hyperbaric bupivacaine (0.75%; 10.5 mg), morphine 0.15 mg
Smith 2000 RCT USA	Scheduled CB • n=35 intervention (warmed fluids) • n=32 control (room temperature fluids)	Warmed fluids/hotline 42°C versus control: IV room temp fluids (20- 22°C)	 Hypothermia (incidence) Shivering Estimated blood loss Maternal temp at different time points 	 Prevention Regional (spinal or epidural)
Sutherland 1991 RCT Australia	Any CB • n=47 pethidine • n=47 control	Intervention: pethidine 25mg versus control/ placebo: saline solution	• Shivering	PreventionEpidural
Woolnough 2009 RCT UK	Any CB • n=25 room temperature (control) • n=25 cabinet • n=25 hotline	Room temperature fluids versus cabinet: pre- warming cabinet at 45°C versus	 Shivering Thermal comfort 	 Prevention Combined spinal- epidural 3-arm trial

Study	Population	Comparison	Outcomes	Comments
		hotline: continuous IV warming at 42°C		
Workhoven 1986 RCT USA	Any CB • n=22 warmed IV fluids • n=22 control/ room temperature IV fluids	Intervention: Pre-warming cabinet at 30-34°C versus control: fluids at room temp 20-22°C	 Shivering Maternal temp at different time points 	PreventionEpidural
Yokoyama 2009 RCT Japan	Any CB • n=15 warmed fluid group • n=15 control	Pre-warmed in cabinet (41°C) + infused through warmer coil versus Control: stored in room at 25°C	 Estimated blood loss Maternal temp at different time points 	 Prevention Spinal

- 1 CB: caesarean birth; IV: intravenous; N: number of women; RCT: randomised controlled trial
- 2 See the full evidence tables in appendix D and the forest plots in appendix E.

3 Quality assessment of clinical outcomes included in the evidence review

4 See the clinical evidence profiles (GRADE tables) in appendix F.

5 Economic evidence

6 Included studies

- A systematic review of the economic literature was conducted but no economic studies were
 identified which were applicable to this review question.
- 9 See the literature search strategy in appendix B.

10 Economic model

- 11 No economic modelling was undertaken for this review because the committee agreed that
- 12 other topics were higher priorities for economic evaluation.

13 Evidence statements

- 14 When subgroups have been assessed, these statements are presented as bullet points
- 15 below the main comparison

1 Active warming measures versus control

2 Comparison 1. Warmed IV fluids versus control

3 Critical outcomes

4 Incidence of hypothermia

- Very low quality evidence from 2 RCTs (n=216) shows no clinically important difference in
- 6 the incidence of hypothermia between the group who received warmed IV fluids and the 7 control group.

8 Incidence of shivering

- Low quality evidence from 6 RCTs (n=369) shows a clinically important difference
- between groups, with a lower incidence of shivering in the group who received warmed IV
 fluids compared to the control group.

12 Subgroup analysis:

- Very low quality evidence from 3 RCTs (n=255) shows no clinically important difference
 in the incidence of shivering between the group who received warmed IV fluids
 (maintained fluid warming 37-42°C) and the control group.
- Very low quality evidence from 1 RCT (n=30) shows a clinically important difference in the incidence of shivering between the groups, with a lower incidence of shivering in the group who received warmed IV fluids (pre-warmed fluids at 37-42°C) compared to the control group.
- Low quality evidence from 1 RCT (n=44) shows a clinically important difference in the
 incidence of shivering between the groups, with a lower incidence of shivering in the
 group who received warmed IV fluids (pre-warmed fluids at 30-34°C) compared to the
 control group.
- Very low quality evidence from 1 RCT (n=40) shows no clinically important difference in the incidence of shivering between groups who received warmed IV fluids (maintained fluid warming at 36.5°C) compared to control group.

27 Estimated blood loss

Low quality evidence from 4 RCTs (n=249) shows no clinically important difference in the volume of blood loss between the group who received warmed IV fluids compared to the control group.

31 Subgroup analysis:

- Low quality evidence from 1 RCT (n=149) shows no clinically important difference in
 estimated blood loss between the group who received warmed IV fluids (maintained
 fluid warming 37-42°C) compared to the control group.
- Moderate quality evidence from 1 RCT (n=60) shows no clinically important difference
 in estimated blood loss between the group who received warmed IV fluids (pre-warmed
 fluids at 37-42°C) compared to the control group
- Very low quality evidence from 1 RCT (n=40) shows no clinically important difference in
 estimated blood loss between the group who received warmed IV fluids (maintained
 fluid warming at 36.5°C) compared to control group
- Very low quality evidence from 1 RCT (n=67) shows no clinically important difference in
 the need for blood products between the group who received warmed IV fluids compared
 to the control group.

1 Important outcomes

2 Maternal (core) temperature change

Low quality evidence from 2 RCTs (n=70) shows a clinically important difference in
 maternal temperature with less of a fall (change) in core temperature in the group who
 received warmed IV fluids compared to the control group.

6 Maternal temperature at different time points

- Intra-operative: Very low quality evidence from 3 RCTs (n=246) shows a clinically important difference in intra-operative maternal temperature between groups, with a higher core temperature in the group who received warmed IV fluids compared to the control group.
- Post-op, baseline, and 30 minutes later: Very low and low quality evidence from 2
 RCTs (n=97) shows a clinically important difference in maternal temperature at these time points with a higher core temperature in the group who received warmed IV fluids compared to the control group.
- Post-op, 45 minutes or later: Very low quality evidence from 3 RCTs (n=246) shows a clinically important difference in maternal temperature at these time points with a higher core temperature in the group who received warmed IV fluids compared to the control group.
- Post-op, discharge/postpartum: Very low quality evidence from 2 RCTs (n=216) shows
 a clinically important difference in maternal temperature at these time points with a higher
 core temperature in the group who received warmed IV fluids compared to the control
 group.

23 Thermal comfort

- Very low quality evidence from 1 RCT (n=30) shows no clinically important difference in thermal comfort between the group who received warmed IV fluids compared to the control group.
- High quality evidence from 1 RCT (n=75) shows a clinically important difference in thermal comfort with a lower incidence of scoring low (<4) on thermal comfort in the group who
 received warmed IV fluids compared to the control group.
- Low quality evidence from 1 RCT (n=75) shows no clinically important difference in
 thermal comfort (incidence of scoring high (>6) on thermal comfort) between the group
 who received warmed IV fluids compared to the control group.

33 Wound infection

• No evidence was available for this outcome.

35 **Comparison 2. Forced air warming versus control**

36 Critical outcomes

37 Incidence of hypothermia

- Very low quality evidence from 3 RCTs (n=157) shows no clinically important difference in
 the incidence of hypothermia between the group who received forced air warming
- 40 compared to the control group, overall or for either subgroup (background of no additional
 41 warming or background of maintained warmed IV fluids).

42 Incidence of shivering

- Low quality evidence from 6 RCTs (n=242) shows a clinically important difference in the
- incidence of shivering, with a lower incidence in the forced air warming group compared tothe control group.

1 Estimated blood loss

- Low quality evidence from 3 RCTs (N=147) shows no clinically important difference in
 estimated blood loss between the group who received forced air warming compared to the
- 4 control group, overall or for either subgroup (background of no additional warming or
- 5 background of maintained warmed IV fluids).

6 Important outcomes

7 Maternal temperature change

- Peri-operative change: Very low quality evidence from 1 RCT (n=30) shows no clinically important difference in rate of change of temperature between the group who received forced air warming compared to the control group.
- Intra-operative change: Very low quality evidence from 3 RCTs (n=142) shows no
 clinically important difference in rate of change of temperature between the group who
 received forced air warming compared to the control group.

14 Maternal temperature at different time points

- Intra-operative, within 30 minutes: Very low quality evidence from 2 RCTs (n=127)
 shows no clinically important difference in maternal temperature at this time point between
 the group who received forced air warming compared to the control group.
- Intra-operative, immediately post-delivery: Very low quality evidence from 1 RCT
 (n=40) shows no clinically important difference in maternal temperature at this time point
 between the group who received forced air warming compared to the control group.
- Intra-operative, end of surgery: Very low quality evidence from 4 RCTs (n=219) shows a clinically important difference in maternal temperature at this time point between the groups, with a higher core temperature in the group who received forced air warming group compared to the control group.
- Post-op, recovery room, within 15 minutes: Very low quality evidence from 1 RCT (n=87) shows a clinically important difference in maternal temperature at this time point between the groups, with a higher core temperature in the group who received forced air warming group compared to the control group.

29 Thermal comfort

- Pre-operative: Very low quality evidence from 2 RCTs (n=70) shows a clinically important difference in thermal comfort between groups, with a higher level of thermal comfort in the group who received forced air warming compared to the control group.
- Intra-operative, immediately post-delivery: Very low quality evidence from 1 RCT
 (n=40) shows a clinically important difference in thermal comfort between groups, with a
 higher level of thermal comfort in the group who received forced air warming compared to
 the control group.
- Intra-operative, end of surgery: Low quality evidence from 1 RCT (n=40) shows a clinically important difference in thermal comfort between groups, with a higher level of thermal comfort in the group who received forced air warming compared to the control group.
- **Post-operative**: Low quality evidence from 3 RCTs (N=110) shows no clinically important
- difference in thermal comfort between the group who received forced air warming
 compared to the control group, overall or for either subgroup (post-op discharge or peri operative)

45 Wound infection

Very low quality evidence from 1 RCT (n=87) shows no clinically important difference in wound infection between the group who received forced air warming compared to the control group.

1 Comparison 3. Forced air warming + warmed IV fluid versus control

2 Critical outcomes

3 Incidence of hypothermia

- Moderate quality evidence from 1 RCT (n=44) shows a clinically important difference in
- 5 incidence of hypothermia between the groups, with a lower incidence of hypothermia in 6 the in the group who received forced air warming and warmed IV fluid compared to the 7 control group
- 7 control group.

8 Incidence of shivering

- Intra-operative: Moderate quality evidence from 1 RCT (n=44) shows no clinically
 important difference in shivering between group who received forced air warming and
 warmed IV fluid compared to the control group.
- Post-operative: Low quality evidence from 1 RCT (n=44) shows no clinically important difference in shivering between group who received forced air warming and warmed IV fluid compared to the control group.

15 Estimated blood loss

- Low quality evidence from 1 RCT (n=44) shows no clinically important difference in
- estimated blood loss between group who received forced air warming and warmed IV fluid
 compared to the control group, based on the wide inter-quartile range (IQR) in both
 groups.
- 20 Important outcomes

21 Rate of change of temperature (maternal temperature change)

- No evidence was available for this outcome.
- 23 Maternal temperature at different time points
- Intra-operative/recovery room, baseline: Moderate quality evidence from 1 RCT
- 25 (n=44) shows a clinically important difference in maternal temperature at these time
- points between groups, with a higher core temperature in the group who received forced
- air warming and warmed IV fluid compared to the control group.

28 Thermal comfort

- Post-op/recovery room, discharge: Low quality evidence from 1 RCT (n=44) shows no clinically important difference in thermal comfort between group who received forced air warming and warmed IV fluid compared to the control group, based on the wide IQR in both groups
- 52 both groups

33 Wound infection

• No evidence was available for this outcome.

35 Comparison 4. Warmed mattress/under-body pad versus control

36 Critical outcomes

37 Incidence of hypothermia

- Very low quality evidence from 3 RCTs (n=357) shows no clinically important difference in the incidence of hypothermia between the group who received a warmed mattress/under-
- 40 body pad compared to the control group.
- 41 **Subgroup analysis**:

 Undefined time point: Low quality evidence from 2 RCTs (n=204) shows a clinically important difference in the incidence of hypothermia between groups, with a lower incidence of hypothermia in the group who received a warmed mattress/under-body pad compared to the control group.

5 o Postpartum: Very low quality evidence from 1 RCT (n=153) shows no clinically
 important difference in the incidence of hypothermia between the group who received a
 warmed mattress/under-body pad compared to the control group.

8 Incidence of shivering

1

2

3

4

- Very low quality evidence from 1 RCT (n=116) shows no clinically important difference in
 the incidence of shivering between the group who received a warmed mattress/under-
- 11 body pad compared to the control group.

12 Estimated blood loss

- Low quality evidence from 1 RCT (n=241) shows no clinically important difference in estimated blood loss between the group who received a warmed mattress/under-body pad compared to the control group.
- 16 Important outcomes

17 Rate of change of temperature (maternal temperature change)

18 • No evidence was available for this outcome

19 Maternal temperature at different time points

Intra-operative: Very low quality evidence from 3 RCTs (n=357) shows a clinically
 important difference in maternal temperature between groups, with a higher core
 temperature in the group who received a warmed mattress/under-body pad compared to
 the control group.

24 Subgroup analysis:

- First 30 minutes: Moderate quality evidence from 2 RCTs (n=204) shows no clinically
 important difference in maternal temperature between the group who received a
 warmed mattress/under-body pad compared to the control group.
- Anytime in operating room: Very low quality evidence from 1 RCT (n=153) shows a
 clinically important difference in maternal temperature between the groups, with a
 higher core temperature in the group who received a warmed mattress/under-body pad
 compared to the control group.
- Intra-op, recovery room, baseline: very low quality evidence from 2 RCTs (n=204)
 shows no clinically important difference in maternal temperature between the group who
 received a warmed mattress/under-body pad compared to the control group.
- Post-op, recovery room: Very low quality evidence from 2 RCTs (n=241) shows no
 clinically important difference in maternal temperature between the group who received a
 warmed mattress/under-body pad compared to the control group.
- Post-op, postpartum: Low quality evidence from 1 RCT (n=153) shows a clinically
 important difference in maternal temperature between the groups, with a higher core
 temperature in the group who received a warmed mattress/under-body pad compared to
 the control group.

42 Thermal comfort

• No evidence was available for this outcome.

1 Wound infection

- Very low quality evidence from 1 RCT (n=88) shows no clinically important difference in
- 3 wound infections between the group who received a warmed mattress/under-body pad 4 compared to the control group.
- 5 Active warming measures versus other active warming

6 Comparison 5. Forced air warming versus warmed IV fluids

7 Critical outcomes

8 Incidence of hypothermia

• No evidence was available for this outcome.

10 Incidence of shivering

- Very low quality evidence from 1 RCT (n=30) shows no clinically important difference in
- the incidence of shivering between the group who received forced air warming compared
 to the group who received warmed IV fluids.

14 Estimated blood loss

- Very low quality evidence from 1 RCT (n=30) shows no clinically important difference in
- estimated blood loss between the group who received forced air warming compared to the
 group who received warmed IV fluids.

18 Important outcomes

19 Maternal temperature change

- Intra-operative, 45 minutes post-intervention: Very low quality evidence from 1 RCT
- 21 (n=30) shows no clinically important difference in rate of change of temperature between
- the group who received forced air warming compared to the group who received warmedIV fluids.

24 Maternal temperature at different time points

• No evidence was available for this outcome.

26 Thermal comfort

- Very low quality evidence from 1 RCT (n=30) shows no clinically important difference in
- thermal comfort between the group who received forced air warming compared to the
 group who received warmed IV fluids.

30 Wound infection

• No evidence was available for this outcome.

32 Comparison 6. Forced air warming versus mattress warming

33 Critical outcomes

34 Incidence of hypothermia

- Very low quality evidence from 1 RCT (n=87) shows no clinically important difference in
- 36 the incidence of hypothermia between the group who received forced air warming
- 37 compared to the group who received mattress warming.

1 Incidence of shivering

• No evidence was available for this outcome.

3 Estimated blood loss

- Low quality evidence from 1 RCT (n=87) shows no clinically important difference in
- 5 estimated blood loss between the group who received forced air warming compared to the 6 group who received mattress warming.
- 7 Important outcomes
- 8 Rate of change of temperature (maternal temperature change)
- No evidence was available for this outcome.

10 Maternal temperature at different time points

- Pre-operative, 15 minutes post-anaesthetic: Low quality evidence from 1 RCT (n=87)
 shows no clinically important difference in maternal temperature between the group who
 received forced air warming compared to the group who received mattress warming.
- Intra-operative, recovery room, baseline: Low quality evidence from 1 RCT (n=87)
 shows no clinically important difference in maternal temperature between the group who
 received forced air warming compared to the group who received mattress warming.
- Post-operative, recovery room, after 15 minutes: Very low quality evidence from 1
 RCT (n=87) shows a clinically important difference in maternal temperature between
 groups, with a higher core temperature in the group who received forced air warming
 compared to the group who received mattress warming.

21 Thermal comfort

• No evidence was available for this outcome.

23 Wound infection

Very low quality evidence from 1 RCT (n=87) shows no clinically important difference in wound infections between the group who received forced air warming compared to the group who received mattress warming.

Comparison 7. Warmed mattress/under body pad versus other warming (not control/ usual care)

29 Critical outcomes

30 Incidence of hypothermia

Very low quality evidence from 1 RCT and 1 cluster RCT (n=412) shows a clinically
 important difference in incidence of hypothermia between groups, with a lower incidence
 of hypothermia in the warmed mattress group compared to other warming group.

34 Subgroup analysis:

- Very low quality evidence from 1 cluster RCT (n=262) shows a clinically important
 difference in the incidence of hypothermia between the groups, with a lower incidence
 of hypothermia in the warmed mattress group compared to other warming group, for
 the subgroup where the other warming group used warmed IV fluids, tinfoil hats, and
 warmed blankets.
- Very low quality evidence from 1 RCT (n=150) shows no clinically important difference
 in the incidence of hypothermia between the groups, for the subgroup where the other
 warming group used warmed IV fluids only.

1 Incidence of shivering

• No evidence was available for this outcome.

3 Estimated blood loss

- Very low quality evidence from 1 RCT (n=150) shows no clinically important difference in
- setimated blood loss between the warmed mattress group compared to other warminggroup.
- 7 Important outcomes

8 Rate of change of temperature (maternal temperature change)

• No evidence was available for this outcome.

10 Maternal temperature at different time points

Intra-operative: Very low quality evidence from 1 RCT and 1 cluster RCT (n=412) shows
 no clinically important difference in maternal temperature between the warmed mattress
 group compared to other warming group.

14 Subgroup analysis:

- Very low quality evidence from 1 cluster RCT (n=262) shows a clinically important
 difference in maternal temperature between the groups, with a higher core temperature
 in the warmed mattress group compared to other warming, for the subgroup where the
 other warming group used warmed IV fluids, tinfoil hats, and warmed blankets.
- Low quality evidence from 1 RCT (n=150) shows no clinically important difference in
 maternal temperature between the warmed mattress group compared to other warming
 group, for the subgroup where the other warming group used warmed IV fluids only.
- Post-operative, recovery room: very low quality evidence from 1 RCT and 1 cluster RCT
 (n=634) shows no clinically important difference in maternal temperature between the
 warmed mattress group compared to other warming group, overall or in either subgroup.
- Post-operative, postpartum: Low quality evidence from 1 RCT (n=150) shows no
 clinically important difference in maternal temperature between the warmed mattress
 group compared to other warming group.

28 Thermal comfort

• No evidence was available for this outcome.

30 Wound infection

Very low quality evidence from 1 cluster RCT (n=484) shows no clinically important
 difference in wound infection between the warmed mattress group compared to other
 warming group.

34 Thermal insulation measures

35 Comparison 8. Higher versus lower ambient temperature

36 Critical outcomes

37 Incidence of hypothermia

- Very low quality evidence from 1 cluster RCT (n=791) shows no clinically important
- difference in the incidence of hypothermia between the higher ambient temperature groupcompared to the lower ambient temperature group.

41 Incidence of shivering

• No evidence was available for this outcome.

1 Estimated blood loss

• No evidence was available for this outcome.

3 Important outcomes

- 4 Rate of change of temperature (maternal temperature change)
- No evidence was available for this outcome.
- 6 Maternal temperature at different time points
- No evidence was available for this outcome.

8 Thermal comfort

9 • No evidence was available for this outcome.

10 Wound infection

- Very low quality evidence from 1 cluster RCT (n=791) shows no clinically important
- difference in wound infection between the higher ambient temperature group compared tothe lower ambient temperature group.

14 Pharmacological therapy

15 Comparison 9. 5-HT3 antagonist versus control

16 Critical outcomes

17 Incidence of hypothermia

18 • No evidence was available for this outcome.

19 Incidence of shivering

- Very low quality evidence from 1 RCT (n=116) shows no clinically important difference in the incidence of shivering between the group receiving a 5-HT3 antagonist and the control group.
- Very low quality evidence from 1 RCT (n=116) shows no clinically important difference in the incidence of shivering reaching a maximum value of 2-4 between the group receiving a 5-HT3 antagonist and the control group.

26 Estimated blood loss

• No evidence was available for this outcome.

28 Important outcomes

29 Rate of change of temperature (maternal temperature change)

• No evidence was available for this outcome.

31 Maternal temperature at different time points

• No evidence was available for this outcome.

33 Thermal comfort

• No evidence was available for this outcome.

35 Wound infection

• No evidence was available for this outcome.

1 Comparison 10. Opioid-like analgesic (pethidine) versus other opioid (morphine)

2 Critical outcomes

3 Incidence of hypothermia

• No evidence was available for this outcome.

5 Incidence of shivering

Very low quality evidence from 1 RCT (n=119) shows a clinically important difference in the incidence of shivering between the groups, with a lower incidence of shivering in the pethidine group compared to the morphine group.

9 Subgroup analysis:

- Very low quality evidence from 1 RCT (n=59) shows no clinically important difference in the incidence of shivering between pethidine group compared to the morphine group, for the subgroup who received 10mg pethidine compared to 0.1mg morphine
- 13 Very low quality evidence from 1 RCT (n=60) shows no clinically important in the 14 incidence of shivering between pethidine group compared to the morphine group, for
- 15 the subgroup who received 10mg pethidine compared to 0.2mg morphine

16 Estimated blood loss

• No evidence was available for this outcome.

18 Important outcomes

- 19 Rate of change of temperature (maternal temperature change)
- No evidence was available for this outcome.

21 Maternal temperature at different time points

• No evidence was available for this outcome.

23 Thermal comfort

• No evidence was available for this outcome.

25 Wound infection

• No evidence was available for this outcome.

27 Comparison 11a. Opioid-like analgesic versus control for prevention

28 Critical outcomes

29 Incidence of hypothermia

• No evidence was available for this outcome.

31 Incidence of shivering

Low quality evidence from 3 RCTs (n=313) shows a clinically important difference in the incidence of shivering between groups, with a lower incidence of shivering in the opioid-like analgesic group compared to the control group.

35 Subgroup analysis:

- 36 Low quality evidence from 1 RCT (n=94) shows a clinically important difference in the
- incidence of shivering between groups, with a lower incidence of shivering in the
 opioid-like analgesic group compared to the control group, for the sub-group receiving
 Opioid-like analgesic group compared to the control group, for the sub-group receiving
- 39 25mg pethidine.

- Very low quality evidence from 1 RCT (n=60) shows no clinically important difference in the incidence of shivering in the opioid-like analgesic group compared to the control group, for the sub-group receiving 10mg pethidine.
- Low quality evidence from 1 RCT (n=40) shows a clinically important difference in the
 incidence of shivering between groups, with a lower incidence of shivering in the
 opioid-like analgesic group compared to the control group, for the sub-group receiving
 0.2mg/kg meperidine.
- 8 o Very low quality evidence from 1 RCT (n=59) shows no clinically important difference in the incidence of shivering in the opioid-like analgesic group compared to the control group, for the sub-group receiving 0.1mg morphine.
- Very low quality evidence from 1 RCT (N=60 shows no clinically important difference in the incidence of shivering in the opioid-like analgesic group compared to the control group, for the sub-group receiving 0.2mg morphine.

14 Estimated blood loss

1

2 3

• No evidence was available for this outcome.

16 Important outcomes

17 Rate of change of temperature (maternal temperature change)

18 • No evidence was available for this outcome.

19 Maternal temperature at different time points

• No evidence was available for this outcome.

21 Thermal comfort

• No evidence was available for this outcome.

23 Wound infection

• No evidence was available for this outcome.

25 Comparison 11b. Opioid-like analgesic (meperidine) versus control for 26 management

27 Critical outcomes

28 Incidence of hypothermia

• No evidence was available for this outcome.

30 Incidence of shivering

- At 2, 5, 15, 30, and 60 minutes post infusion: Low quality evidence from 1 RCT (n=40) shows a clinically important difference in the incidence of shivering at these time points
- between groups, with a lower incidence of shivering in the meperidine group compared to the control group.
- 35 Estimated blood loss
- No evidence was available for this outcome.

37 Important outcomes

38 Rate of change of temperature (maternal temperature change)

• No evidence was available for this outcome.

- 1 Maternal temperature at different time points
- At 2 and 5 minutes post infusion: Very low quality evidence from 1 RCT (n=40) shows
 no clinically important difference in maternal temperature at these time points between the
 meperidine group and the control group.
- At 15, 30, and 60 minutes post infusion: Low quality evidence from 1 RCT (n=40)
 shows a clinically important difference in maternal temperature at these time points
 between groups, with a higher core temperature in the control group compared to
 meperidine group.

9 Thermal comfort

• No evidence was available for this outcome.

11 Wound infection

12 • No evidence was available for this outcome.

13 Economic evidence statements

14 No economic evidence was identified which was applicable to this review question.

15 The committee's discussion of the evidence

16 Interpreting the evidence

17 The outcomes that matter most

- 18 The incidence of hypothermia and shivering were considered to be the critical outcomes for
- 19 this review as these were the symptoms of interest. Hypothermia may adversely affect
- 20 clotting and so estimated blood loss was also considered to be critical outcome.
- 21 Hypothermia may also impair wound healing and so wound infection was an important
- 22 outcome. Maternal temperature and rate of change of temperature were considered
- 23 important as they would indicate if the prevention or management of hypothermia had been
- successful. Finally, as hypothermia and shivering are reported by women as impairing their
- 25 experience of childbirth, thermal comfort was selected as an important outcome.

26 The quality of the evidence

- 27 The quality of evidence for this review was assessed using GRADE.
- 28 For active warming measures, the evidence was very low to moderate quality with only one
- 29 outcome (from a small single study) in one comparison deemed high quality (thermal comfort
- 30 score<4, n=75, comparison 1). The evidence for thermal insulation measures and
- 31 pharmacological therapy was assessed as very low to low quality for all outcomes of interest.
- 32 Quality was largely downgraded for imprecision (wide confidence intervals), and unclear or
- 33 high risk of bias across multiple domains (blinding of participants/personnel, and outcomes).

34 Benefits and harms

- 35 The committee discussed the potential causes of shivering and hypothermia during a
- 36 caesarean birth, which may in part be due to the effects of the epidural or spinal anaesthesia.
- As the majority (up to 99% of elective and 97% of emergency caesarean births) are
- 38 performed under regional anaesthesia, some complications such as shivering and thermal
- discomfort are evident in both the intra-operative and post-operative period. The committee
- 40 noted that the incidence of hypothermia and shivering had decreased since the introduction
- of drapes which collected the amniotic fluid and so reduced the quantity of wet drapes that
- 42 were in contact with the woman's skin.

1 The committee noted that there were already existing NICE guidelines on Hypothermia: 2 prevention and management in adults having surgery (NICE CG65, 2008), and that this 3 guideline provides guidance on the importance of avoiding peri-operative hypothermia to reduce the risk of postoperative complications, such as increased perioperative blood loss, 4 5 longer post-anaesthetic recovery, postoperative shivering, thermal discomfort, morbid cardiac events including arrhythmia, altered drug metabolism, increased risk of wound 6 7 infection, reduced patient satisfaction with the surgical experience, and longer stay in hospital. The committee discussed the differences between caesarean birth and general 8 surgery populations, and noted that the risk of some of these adverse effects was reduced in 9 women undergoing caesarean birth as they were usually younger, fitter and healthier than 10 the general surgical population. In particular, the committee noted that the incidence of 11 12 wound infection was low after caesarean birth, and so it may be difficult to see a difference in 13 wound infection rates due to interventions for shivering and hypothermia.

- The committee then discussed the evidence regarding the efficacy of different approaches to
 prevent hypothermia and reduce the risk of complications in women having a caesarean
 birth.
- 17 The evidence showed that none of the interventions reduced estimated blood loss.
- 18 However, the committee agreed that if major obstetric haemorrhage occurs, maternal
- 19 hypothermia can be a factor in impairing the function of coagulation proteins. It is therefore
- 20 useful to maintain core temperature in women undergoing caesarean birth (particularly those
- at increased risk of post-partum haemorrhage) to minimise the risk of coagulopathy.

Similarly, none of the warming methods reduced the incidence of wound infection. However, the committee noted that the incidence of wound infection in the studies was very low (1/791 in Duryea 2016 and 5/484 in Grant 2015) so the trials were unlikely to have been powered to detect a difference.

The committee noted that each method of active warming showed benefit compared to usual care (control) in the incidence of shivering and hypothermia, or in maternal temperature or thermal comfort. The comparisons of different active warming measures with each other showed that there were few significant differences between groups. Active warming measures showed benefit with regards to thermal comfort when they were applied intraoperatively, with fewer differences postoperatively when the active warming had been removed.

- 33 The committee noted that current NICE guideline for general surgical procedures
- recommend forced air warming measures when the procedure is longer than 30 minutes.
 The committee agreed that all caesarean births fulfil this criterion, and discussed that if they
- 36 made recommendations consistent with general surgical guidelines, this would mean that all 37 women undergoing caesarean birth would receive forced air warming. However, the
- 37 women undergoing caesarean birth would receive forced all warming. However, the 38 committee again noted the physiological differences between women having a caesarean
- 39 birth and the general surgical population pregnant women retain heat more effectively,
- 40 likely due to their comparatively young age and better health (for example, fewer
- comorbidities). Thus using additional warming before the woman experiences a drop in core
 temperature or initiation of shivering may not be necessary, and even though the majority of
 the evidence was for the prevention of hypothermia and shivering, not for management, the
- 44 committee agreed that they would expect forced air warming methods to work well for
- 45 management and so recommended its use for women who develop shivering or
- hypothermia. The committee agreed that a temperature of less than 36°C was an appropriate
 threshold used to define a patient who was hypothermic and at which there was an increased
 risk of adverse effects due to a reduced body temperature. This was also the threshold used
- 49 in the NICE guideline for general surgical procedures and so the committee set this as the
- 50 temperature threshold at which forced air warming should be commenced.
- 51 The use of warmed IV fluids alone or when in combination with another active warming
- 52 measure (for example, forced air warming), was beneficial when compared to standard

1 care/unwarmed fluids. Again, the committee noted that the current NICE guideline for 2 general surgical procedures recommends warmed intravenous fluids and blood products if 3 the volume is greater than 500 ml. The committee discussed the fact that women may 4 receive small volume infusions (for example, antibiotics or analgesics) and these would not 5 need warming, but agreed that all larger volumes could have a cooling effect if administered 6 unwarmed. The committee noted that the studies included in the review used a variety of 7 different methods to warm IV fluids - some used a warming cabinet, some used an in-line 8 warmer, and 1 study used a combination of both. The committee therefore chose to not 9 specify exactly which method should be used to warm IV fluids, and noted that this was the 10 same as the recommendation in the NICE guideline for general surgical procedures which does not state the method to be used. The committee also noted that the studies warmed 11 12 fluids to a variety of temperatures, but agreed that fluids should normally be warmed and 13 administered at body temperature of 37°C. The committee discussed that there was no 14 evidence from this review for the warming of irrigation fluids where used, but that this is 15 considered best practice in all surgery, and is recommended in the NICE guideline for 16 general surgical procedures. The committee therefore agreed to adopt the recommendation 17 from this guideline for the prevention of shivering and hypothermia in women having a 18 caesarean birth. The temperature range of 38°C to 40°C was also adopted from this 19 guideline and the committee agreed that this was in accordance with their clinical 20 experience, as irrigation fluids were warmed in a cabinet, and then removed for administration, so would cool down to 37°C by the time they were administered. 21

22 The committee discussed the availability of the various active warming measures assessed 23 in the review and agreed that mattress warming/under-body pads were not widely used or 24 available, would have to remain in the surgical suite, and had issues around cleaning and 25 reusability. Forced air warming used disposable 'blankets' into which hot air could be blown, and could be utilised at multiple stages of the procedure, travelling with the woman into 26 recovery and onto the ward if appropriate. The committee therefore recommended forced air 27 warming and noted that this was in line with the recommendations in the current NICE 28 guideline for general surgical procedures. 29

The evidence showed there was no benefit from the higher ambient temperature compared to the lower ambient temperature (thermal insulation) in the prevention of shivering and hypothermia, However, the committee agreed that the small (3°C) difference between 20°C and 23°C room temperature in the study was insufficient to make a difference to outcomes, and they routinely maintain temperatures above this during most surgical procedures already, and so did not make a recommendation.

36 The evidence for pharmacological interventions showed a benefit of opioids 37 (pethidine/meperidine) to prevent and manage shivering, and this was the only comparison that looked specifically at the management of hypothermia and shivering as opposed to 38 39 primary prevention. Intravenous pethidine (50 mg, immediately post-delivery) was used in women having a caesarean birth under epidural anaesthesia with lidocaine and adrenaline. 40 41 This significantly reduced the incidence and severity of shivering without increasing the 42 incidence of nausea or need for anti-emetics. The incidence of shivering in the control group 43 was high (87%), which was attributed to the cold operating theatre and rapid infusion of cold 44 solutions. The committee noted that there was a higher incidence of shivering but a lower 45 incidence of hypothermia in the control group of women who were already shivering, but discussed that this may be due to the fact that the act of shivering raises core temperature. 46 47 and so administering of the opioid reduced shivering but then led to a lower body temperature compared to the control group. 48

The committee considered the use of opioids as a second line treatment (following the implementation of active warming measures if this was ineffective). However, after further discussion they agreed that despite the evidence for opioids (pethidine) in both prevention and management of shivering and hypothermia, its use during a caesarean birth would

negatively impact the woman's ability to breastfeed in the hours after birth, and consequently

28

- they did not make a recommendation to use opioids. The committee also noted that although pethidine was the only intervention assessed for use in management once hypothermia and
- shivering occurs, this evidence was from one small study conducted in the 1980s.

The evidence for the 5-HT3 antagonist (ondansetron) showed no benefit in preventing shivering and the committee considered whether to make a recommendation highlighting the fact it should not be used for this purpose. However, the committee decided not to make a 'do not use' recommendation as ondansetron is used to prevent and treat nausea and vomiting, so having a recommendation that it should not be used could be confusing for healthcare professionals.

The committee agreed that one of the main benefits of measures to prevent and manage
 hypothermia and shivering, such as use of forced air warming, was that it made the woman

more comfortable and improved their birth experience, and that this was important to takeinto account.

14 Cost effectiveness and resource use

The committee discussed the cost implications of hypothermia and shivering, and noted that current practice is to retain the woman in the recovery ward if she is still shivering or has a core temperature below 36°C (hypothermia), so effective prevention and management of hypothermia and shivering may allow women to return to the postnatal ward earlier which would reduce resource use.

The committee noted that the cost-benefit analysis in the NICE guideline for the general surgical population had found that the expenditure on devices that were proven to prevent hypothermia was cost effective due to the reduction in wound infections. However, as noted above the rate of wound infection after caesarean birth is low, and no reduction in wound infection had been seen in this population.

25 The committee discussed the cost of the forced air warming blankets which were

approximately £15 to £25 each, and recognised that even if the blankets were only used in

27 women who were shivering or hypothermic, and not as prevention, there may be some cost

implications to the NHS, depending on local current practice. However, they also noted that the number of women who would require warming would be a relatively low proportion of

the number of women who would require warming would be a relatively low proportion of those having a caesarean birth as the room temperature is kept warm and warmed IV and

31 irrigations fluids are used.

The committee agreed that warming of IV fluids and blood during infusion and warming irrigation fluids in a warming cabinet prior to administration is already standard practice.

34 References

35 Browning 2013

- Browning, R. M., Fellingham, W. H., O'Loughlin, E. J., Brown, N. A., Paech, M. J.,
- 37 Prophylactic ondansetron does not prevent shivering or decrease shivering severity during
- 38 cesarean delivery under combined spinal epidural anesthesia: a randomized trial, Regional
- 39 Anesthesia & Pain Medicine, 38, 39-43, 2013

40 Butwick 2007

- 41 Butwick, A. J., Lipman, S. S., Carvalho, B., Intraoperative forced air-warming during
- 42 cesarean delivery under spinal anesthesia does not prevent maternal hypothermia,
- 43 Anesthesia & Analgesia, 105, 1413-9, table of contents, 2007
- 44 **Casey 1988**

1 Casey, W. F., Smith, C. E., Katz, J. M., O'Loughlin, K., Weeks, S. K., Intravenous meperidine

- 2 for control of shivering during caesarean section under epidural anaesthesia, Canadian
- 3 Journal of Anaesthesia, 35, 128-33, 1988

4 Chakladar 2014

5 Chakladar, A., Dixon, M. J., Crook, D., Harper, C. M., The effects of a resistive warming 6 mattress during caesarean section: a randomised, controlled trial, International Journal of

7 Obstetric Anesthesia, 23, 309-16, 2014

8 Chan 1989

9 Chan, V. W., Morley-Forster, P. K., Vosu, H. A., Temperature changes and shivering after 10 epidural anesthesia for cesarean section, Regional Anesthesia, 14, 48-52, 1989

11 Chebbout 2017

Chebbout, R., Newton, R. S., Walters, M., Wrench, I. J., Woolnough, M., Does the addition of
active body warming to in-line intravenous fluid warming prevent maternal hypothermia
during elective caesarean section? A randomised controlled trial, International Journal of
Obstetric Anesthesia, 27, 27, 2017

16 Chung 2012

Chung, S. H., Lee, B. S., Yang, H. J., Kweon, K. S., Kim, H. H., Song, J., Shin, D. W., Effect
of preoperative warming during cesarean section under spinal anesthesia, Korean Journal of
Anesthesiology, 62, 454-60, 2012

20 Cobb 2016

21 Cobb, B., Cho, Y., Hilton, G., Ting, V., Carvalho, B., Active Warming Utilizing Combined IV

22 Fluid and Forced-Air Warming Decreases Hypothermia and Improves Maternal Comfort

During Cesarean Delivery: A Randomized Control Trial, Anesthesia & Analgesia, 122, 1490 7, 2016

25 Duryea 2016

Duryea, E. L., Nelson, D. B., Wyckoff, M. H., Grant, E. N., Tao, W., Sadana, N., Chalak, L.
F., McIntire, D. D., Leveno, K. J., The impact of ambient operating room temperature on
neonatal and maternal hypothermia and associated morbidities: a randomized controlled
trial, American Journal of Obstetrics & Gynecology, 214, 505.e1-7, 2016

30 Fallis 2006

Fallis, W. M., Hamelin, K., Symonds, J., Wang, X., Maternal and newborn outcomes related
 to maternal warming during cesarean delivery, JOGNN - Journal of Obstetric, Gynecologic, &
 Neonatal Nursing, 35, 324-31, 2006

34 Grant 2015

Grant, E. N., Craig, M. G., Tao, W., McIntire, D. D., Leveno, K. J., Active Warming during
 Cesarean Delivery: Should We SCIP It?, American Journal of Perinatology, 32, 933-8, 2015

37 Hong 2005

- 38 Hong, J. Y., Lee, I. H., Comparison of the effects of intrathecal morphine and pethidine on
- 39 shivering after Caesarean delivery under combined-spinal epidural anaesthesia,
- 40 Anaesthesia, 60, 1168-72, 2005

41 Horn 2002

1 Horn, E. P., Schroeder, F., Gottschalk, A., Sessler, D. I., Hiltmeyer, N., Standl, T., Schulte

am Esch, J., Active warming during cesarean delivery, Anesthesia & Analgesia, 94, 409-14,
 table of contents, 2002

4 Horn 2014

Horn, E. P., Bein, B., Steinfath, M., Ramaker, K., Buchloh, B., Hocker, J., The incidence and
prevention of hypothermia in newborn bonding after cesarean delivery: a randomized
controlled trial, Anesthesia & Analgesia, 118, 997-1002, 2014

8 Jorgensen 2000

Jorgensen, H. S., Bach, L. F., Helbo-Hansen, H. S., Nielsen, P. Aa, Warm or cold saline for
volume preload before spinal anaesthesia for caesarean section?, International Journal of
Obstetric Anesthesia, 9, 20-25, 2000

12 Munday 2018

13 Munday, J., Osborne, S., Yates, P., Sturgess, D., Jones, L., Gosden, E., Preoperative

- 14 Warming Versus no Preoperative Warming for Maintenance of Normothermia in Women
- 15 Receiving Intrathecal Morphine for Cesarean Delivery: A Single-Blinded, Randomized
- 16 Controlled Trial, Anesthesia and Analgesia, 126, 183-189, 2018

17 NICE 2008

18 NICE. Hypothermia: prevention and management in adults having surgery. Clinical guideline65. 23 April 2008.

20 Paris 2014

Paris, L. G., Seitz, M., McElroy, K. G., Regan, M., A randomized controlled trial to improve
outcomes utilizing various warming techniques during cesarean birth, JOGNN - Journal of
Obstetric, Gynecologic, & Neonatal Nursing, 43, 719-28, 2014

24 Roy 2004

Roy, J. D., Girard, M., Drolet, P., Intrathecal meperidine decreases shivering during cesarean
 delivery under spinal anesthesia, Anesthesia & Analgesia, 98, 230-4, table of contents, 2004

27 Smith 2000

28 Smith, Charles E, Fisgus, John R, Kan, Margaret, Lengen, Sarah K, Myles, Clifford, Jacobs,

29 Dennis, Choi, Emil, Bolden, Norman, Pinchak, Alfred C, Hagen, Joan F, Original Studies-

30 Efficacy of IV Fluid Warming in Patients Undergoing Cesarean Section With Regional

- 31 Anesthesia-Does warming IV fluids result in higher core temperatures and less
- 32 intraoperative, American Journal of Anesthesiology, 27, 84-88, 2000

33 Sutherland 1991

Sutherland, J., Seaton, H., Lowry, C., The influence of epidural pethidine on shivering during
 lower segment caesarean section under epidural anaesthesia, Anaesthesia & Intensive
 Care, 19, 228-32, 1991

37 Woolnough 2009

Woolnough,M., Allam,J., Hemingway,C., Cox,M., Yentis,S.M., Intra-operative fluid warming in elective caesarean section: a blinded randomised controlled trial, International Journal of

40 Obstetric Anesthesia, 18, 346-351, 2009

41 Workhoven 1986

Workhoven, M. N., Intravenous fluid temperature, shivering, and the parturient, Anesthesia &
 Analgesia, 65, 496-8, 1986

3 Yokoyama 2009

- 4 Yokoyama,K., Suzuki,M., Shimada,Y., Matsushima,T., Bito,H., Sakamoto,A., Effect of
- 5 administration of pre-warmed intravenous fluids on the frequency of hypothermia following
- 6 spinal anesthesia for Cesarean delivery, Journal of Clinical Anesthesia, 21, 242-248, 2009
- 7

8

1 Appendices

2 Appendix A – Review protocols

3 Review protocol for review question: What are the procedures to prevent and manage hypothermia and shivering in women

4 having a caesarean birth in the pre-operative, peri-operative and post-operative periods?

Field (based on <u>PRISMA-P)</u>	Content
Actual review question	What are the procedures to prevent and manage hypothermia and shivering in women having a caesarean birth in the pre-operative, peri operative and post-operative periods?
Type of review question	Intervention
Objective of the review	To identify the most effective methods to prevent hypothermia or shivering from occurring, and the most effective methods to manage hypothermia and shivering in women having a caesarean birth. Interventions will be considered for the pre-operative, intra-operative and post-operative periods. The focus of this review is on maternal outcomes, rather than neonatal outcomes.
	<u>Background:</u> Shivering increases oxygen consumption dramatically, therefore patients are put at risk of cardiac complications. However, this is more of a problem for the elderly, and people with pre-existing cardiac disease (not common in the obstetric population). Shivering also has practical consequences, as it makes it difficult to monitor blood pressure using non-invasive methods (e.g. oscillometric blood pressure monitors). Hypothermia is a concern as it affects blood clotting and wound healing. In the non-obstetric population, the majority of surgical procedures are carried out under general anaesthesia, which prevents intra-operative shivering and allows the patient to be fully covered to prevent heat loss. The opposite is true for

5 Table 3: Review protocol for hypothermia and shivering

Field (based on <u>PRISMA-P)</u>	Content
	women having caesarean birth where almost all procedures are performed using a regional anaesthetic.
Eligibility criteria – population/disease/condition/issue/domain	 For <u>prevention</u> of hypothermia/shivering: All women undergoing caesarean birth include any of the different modes of anaesthesia (general anaesthesia/epidural anaesthesia/spinal anaesthesia) include any type of caesarean birth (emergency or planned) For <u>management</u> of hypothermia/shivering Women undergoing caesarean birth who are identified as having hypothermia and/or shivering include any of the different modes of anaesthesia (general anaesthesia/epidural anaesthesia/spinal anaesthesia) include any of the different modes of anaesthesia (general anaesthesia/epidural anaesthesia/spinal anaesthesia)
Eligibility criteria – intervention(s)/exposure(s)/prognostic factor(s)	 Active warming measures (a process that transfers heat to the patient) forced air warming electric blanket radiant heater warmed cotton blankets fluid warming including (IV) fluid warmers (including blood/blood products) other methods of fluid warming heating pad Thermal insulation measures (for example, leg wrapping compression boots

Field (based on <u>PRISMA-P)</u>	Content	
	 room temperature reflective ("space") blankets Pharmacological therapy used to reduce heat redistribution (e.g. vasoconstrictors, such as phenylephrine, metaraminol, noradrenaline/norepinephrine) Other post-delivery drugs Pethidine 	
Eligibility criteria – comparator(s) /control or reference (gold) standard	 Each of the interventions outlined above Placebo No treatment/usual care consider other interventions such as cotton sheets, cotton blankets or wool blankets as "usual care" 	
Outcomes and prioritisation	 or wool blankets as "usual care" Critical outcomes: Incidence of hypothermia Shivering Estimated blood loss Important outcomes Rate of change of temperature/ Maternal temperature change (increase or decrease) Maternal temperature at different time points Thermal comfort Wound infection As noted, this question covers three distinct time periods – pre-, periand post-operative. There are also three relevant time periods for reporting of outcomes during the pre-operative period (the hour before the start of surgery) 	

Field (based on <u>PRISMA-P)</u>	Content
	 includes outcomes reported at induction of anaesthesia (relevant for pre-warming interventions) intra-operative period e.g. 30 minutes into surgery, 60 minutes into surgery includes outcomes reported at end of surgery/transfer to recovery room post-operative period includes up to 24 hours post-surgery first 2 hours post-surgery are the most relevant If studies report outcomes at multiple time points, only those up to 2 hours post-op will be reported. If a study reports post-op outcomes at a time after 2 hours, but within the first 24 hours, then the nearest time point to 2 hours will be reported.
Eligibility criteria – study design	Only published full text papers Systematic reviews/meta-analyses of RCTs RCTs
Other inclusion exclusion criteria	Exclude conference abstracts Exclude studies from developing countries Exclude studies where participants are women with sepsis
 Proposed stratified, sensitivity/sub-group analysis, or meta-regression Subgroup analyses (in case of heterogeneity): Different modes of anaesthesia for caesarean birth (general anaesthesia/epidural anaesthesia/spinal anaesthesia/combined spinal epidural) Women with significant blood loss (i.e. major obstetric haemorr Women with raised BMI 	

Field (based on <u>PRISMA-P)</u>	Content				
Selection process – duplicate screening/selection/analysis	Duplicate screening/selection/analysis will not be undertaken for this review as this question was not prioritised for it. Included and excluded studies will be cross checked with the committee and with published systematic reviews when available.				
Data management (software)	If pairwise meta-analyses are undertaken, they will be performed using Cochrane Review Manager (RevMan5).				
	'GRADE' will be used to assess the quality of evidence for each outcome.				
	STAR will be used for bibliographies/citations and study sifting.				
	Microsoft Word will be used for data extraction and quality assessment/critical appraisal				
Information sources – databases and dates	Sources to be searched: Medline, Medline In-Process, CCTR, CDSR, and Embase.				
	<u>Limits (e.g. date, study design):</u> Study design limited to Systematic Reviews and RCTs. Apply standard animal/non-English language filters. No date limit.				
	Supplementary search techniques: No supplementary search techniques will be used.				
Identify if an update	No – this is a new review question to be added to the guideline.				
Author contacts	Developer: National Guideline Alliance NGA-enquiries@RCOG.ORG.UK				
Highlight if amendment to previous protocol	For details please see section 4.5 of <u>Developing NICE guidelines: the</u> manual				
Search strategy – for one database	For details please see appendix B				

Field (based on <u>PRISMA-P)</u>	Content
Data collection process – forms/duplicate	A standardised evidence table format will be used, and published as appendix D (clinical evidence tables) or H (economic evidence tables)
Data items – define all variables to be collected	For details please see evidence tables in appendix D (clinical evidence tables) or H (economic evidence tables)
Methods for assessing bias at outcome/study level	 Appraisal of methodological quality: The methodological quality of each study will be assessed using an appropriate checklist: ROBIS for systematic reviews Cochrane risk of bias tool for randomised studies For details please see section 6.2 of Developing NICE guidelines: the manual The risk of bias across all available evidence will evaluated for each outcome using an adaptation of the 'Grading of Recommendations Assessment, Development and Evaluation (GRADE) toolbox' developed by the international GRADE working group http://www.gradeworkinggroup.org/
Criteria for quantitative synthesis	For details please see section 6.4 of <u>Developing NICE guidelines: the</u> manual
Methods for quantitative analysis – combining studies and exploring (in)consistency	Synthesis of data: Meta-analysis will be conducted where appropriate using Review Manager. <u>Minimum important differences</u> <u>Maternal temperature at different times</u> . In line with the NICE guideline on the prevention and management of hypothermia in adults having surgery, a difference of 0.5°C compared to the control group temperature is considered to be clinically significant for a control group temperature above 36°C and a difference

Field (based on <u>PRISMA-P)</u>	Content
	of 0.20°C is considered to be clinically significant for control group temperatures below 36°C.
	For other outcomes, default values will be used of: 0.8 and 1.25 for dichotomous outcomes; 0.5 times SD for continuous outcomes, unless more appropriate values are identified by the guideline committee or in the literature.
Meta-bias assessment – publication bias, selective reporting bias	For details please see section 6.2 of <u>Developing NICE guidelines: the</u> <u>manual</u> .
Confidence in cumulative evidence	For details please see sections 6.4 and 9.1 of <u>Developing NICE</u> guidelines: the manual
Rationale/context – what is known	For details please see the introduction to the evidence review
Describe contributions of authors and guarantor	A multidisciplinary committee developed the guideline. The committee was convened by the NGA and chaired by Sarah Fishburn in line with section 3 of <u>Developing NICE guidelines: the manual</u> . Staff from the NGA undertook systematic literature searches, appraised the evidence, conducted meta-analysis and cost-effectiveness analysis where appropriate, and drafted the guideline in collaboration with the committee. For details please see the methods chapter of the full guideline.
Sources of funding/support	The NGA is funded by NICE and hosted by the Royal College of Obstetricians and Gynaecologists
Name of sponsor	The NGA is funded by NICE and hosted by the Royal College of Obstetricians and Gynaecologists
Roles of sponsor	NICE funds the NGA to develop guidelines for the NHS in England.
PROSPERO registration number	Not registered to PROSPERO

CDSR: Cochrane Database of Systematic Reviews; CENTRAL: Cochrane Central Register of Controlled Trials; DARE: Database of Abstracts of Reviews of Effects; GRADE: Grading of Recommendations Assessment, Development and Evaluation; HTA: Health Technology Assessment; NGA: National Guideline Alliance; NHS: National health service; NICE: National Institute for Health and Care Excellence; RCT: randomised controlled trial; RoB: risk of bias; SD: standard deviation

39 Caesarean birth: evidence reviews for hypothermia and shivering DRAFT (October 2020)

Appendix B – Literature search strategies

Literature search strategies for review question: What are the procedures to prevent and manage hypothermia and shivering in women having a caesarean birth in the pre-operative, peri-operative and post-operative periods?

Review question search strategies

Databases: Medline; Medline EPub Ahead of Print; and Medline In-Process & Other Non-Indexed Citations

Date last searched: 22/11/2019

#	Searches
1	exp CESAREAN SECTION/
2	(c?esar#an\$ or c section\$ or csection\$ or (deliver\$ adj3 abdom\$)).ti,ab.
3	or/1-2
4	HYPOTHERMIA/
5	hypothermia?.ti,ab.
6	SHIVERING/
7	shiver\$.ti,ab.
8	or/4-7
9	3 and 8
10	limit 9 to english language
11	LETTER/
12	EDITORIAL/
13	NEWS/
14	exp HISTORICAL ARTICLE/
15	ANECDOTES AS TOPIC/
16	COMMENT/
17	CASE REPORT/
18	(letter or comment*).ti.
19	or/11-18
20	RANDOMIZED CONTROLLED TRIAL/ or random*.ti,ab.
21	19 not 20
22	ANIMALS/ not HUMANS/
23	exp ANIMALS, LABORATORY/
24	exp ANIMAL EXPERIMENTATION/
25	exp MODELS, ANIMAL/
26	exp RODENTIA/
27	(rat or rats or mouse or mice).ti.
28	or/21-27
29	10 not 28

Databases: Embase; and Embase Classic

Date last searched: 22/11/2019

#	Searches
1	exp CESAREAN SECTION/
2	(c?esar#an\$ or c section\$ or csection\$ or (deliver\$ adj3 abdom\$)).ti,ab.
3	or/1-2
4	HYPOTHERMIA/
5	hypothermia?.ti,ab.
6	SHIVERING/
7	shiver\$.ti,ab.
8	or/4-7
9	3 and 8
10	limit 9 to english language
11	letter.pt. or LETTER/
12	note.pt.
13	editorial.pt.
14	CASE REPORT/ or CASE STUDY/
15	(letter or comment*).ti.
16	or/11-15

Caesarean birth: evidence reviews for hypothermia and shivering DRAFT (October 2020)

#	Searches
17	RANDOMIZED CONTROLLED TRIAL/ or random*.ti,ab.
18	16 not 17
19	ANIMAL/ not HUMAN/
20	NONHUMAN/
21	exp ANIMAL EXPERIMENT/
22	exp EXPERIMENTAL ANIMAL/
23	ANIMAL MODEL/
24	exp RODENT/
25	(rat or rats or mouse or mice).ti.
26	or/18-25
27	10 not 26

Databases: Cochrane Central Register of Controlled Trials; and Cochrane Database of Systematic Reviews

Date last searched: 22/11/2019

- # Searches
 #1 MeSH descriptor: [CESAREAN SECTION] explode all trees
- #2 (cesarean* or caesarean* or "c section*" or csection* or (deliver* near/3 abdom*)):ti,ab
- #3 #1 or #2
- #4 MeSH descriptor: [HYPOTHERMIA] this term only
- #5 hypothermia*:ti,ab
- #6 MeSH descriptor: [SHIVERING] this term only
- #7 shiver*:ti,ab
- #8 #4 or #5 or #6 or #7
- #9 #3 and #8

Health economics search strategies

Databases: Medline; Medline EPub Ahead of Print; and Medline In-Process & Other Non-Indexed Citations

Date last searched: 22/11/2019

# Searches 1 ECONOMICS/ 2 VALUE OF LIFE/ 3 exp "COSTS AND COST ANALYSIS"/ 4 exp ECONOMICS, HOSPITAL/ 5 exp ECONOMICS, MOSPITAL/ 6 exp ECONOMICS, NUEDICAL/ 6 exp ECONOMICS, NUENIG/ 7 ECONOMICS, PHARMACEUTICAL/ 9 exp "FEES AND CHARGES"/ 10 exp BUDGETS/ 11 budget* ti, ab. 12 cost* ti, ab. 13 (economic* or pharmaco?economic*).ti, ab. 14 (price* or pricing*).ti, ab. 15 (financ* or fee or fees or expenditure* or saving*).ti, ab. 16 (value adj2 (money or monetary)).ti, ab. 17 resourc* allocat* ti, ab. 18 (fund or funding* or funded).ti, ab. 19 (ration or rationing* or rationed).ti, ab. 20 ec.fs. 21 or/1-20 22 exp CESAREAN SECTION/ 23 (c?esar#an\$ or c section\$ or csection\$ or (deliver\$ adj3 abdom\$)).ti, ab. 24 or/22-23 25 HYPOTHERMIA/ 26 </th <th></th> <th></th>		
2 VALUE OF LIFE/ 3 exp "COSTS AND COST ANALYSIS"/ 4 exp ECONOMICS, HOSPITAL/ 5 exp ECONOMICS, MEDICAL/ 6 exp RESOURCE ALLOCATION/ 7 ECONOMICS, NURSING/ 8 ECONOMICS, PHARMACEUTICAL/ 9 exp "FEES AND CHARGES"/ 10 exp BUDGETS/ 11 budget".ti,ab. 12 cost".ti,ab. 13 (economic" or pharmaco?economic*).ti,ab. 14 (price* or pricing").ti,ab. 15 (financ* or fee or fees or expenditure* or saving*).ti,ab. 16 (value adj2 (money or monetary)).ti,ab. 17 resourc* allocat*.ti,ab. 18 (fund or funds or funding* or funded).ti,ab. 19 (ration or rations or rationing* or rationed).ti,ab. 20 ec.fs. 21 or/1-20 22 exp CESAREAN SECTION/ 23 (c?esar#an\$ or c section\$ or csection\$ or (deliver\$ adj3 abdom\$)).ti,ab. 24 or/22-23 25 HYPOTHERMIA/ 26 hypothermia?.ti,ab. 27 SHIVERING/	#	Searches
3 exp "COSTS AND COST ANALYSIS"/ 4 exp ECONOMICS, HOSPITAL/ 5 exp ECONOMICS, MEDICAL/ 6 exp RESOURCE ALLOCATION/ 7 ECONOMICS, NURSING/ 8 ECONOMICS, PHARMACEUTICAL/ 9 exp "FEES AND CHARGES"/ 10 exp BUDGETS/ 11 budget*.ti,ab. 12 cost*.ti,ab. 13 (economic* or pharmaco?economic*).ti,ab. 14 (price* or pricing*).ti,ab. 15 (financ* or fee or fees or expenditure* or saving*).ti,ab. 16 (value adj2 (money or monetary)).ti,ab. 17 resourc* allocat*.ti,ab. 18 (fund or fundig or fundig).ti,ab. 19 (ration or rations or rationing* or rationed).ti,ab. 20 ec.fs. 21 or/1-20 22 exp CESAREAN SECTION/ 23 (c?esar#an\$ or c section\$ or (deliver\$ adj3 abdom\$)).ti,ab. 24 or/22-23 25 HYPOTHERMIA/ 26 hypothermia?.ti,ab. 27 SHIVERNIG/ 28 shiver\$.ti,ab.	1	ECONOMICS/
4 exp ECONOMICS, HOSPITAL/ 5 exp ECONOMICS, MEDICAL/ 6 exp RESOURCE ALLOCATION/ 7 ECONOMICS, NURSING/ 8 ECONOMICS, PHARMACEUTICAL/ 9 exp "FEES AND CHARGES"/ 10 exp BUDGETS/ 11 budget*.ti,ab. 12 cost*.ti,ab. 13 (economic* or pharmaco?economic*).ti,ab. 14 (price* or pricing*).ti,ab. 15 (financ* or fee or fees or expenditure* or saving*).ti,ab. 16 (value adj2 (money or monetary)).ti,ab. 17 resource* allocat*.ti,ab. 18 (fund or funding* or funded).ti,ab. 20 ec.fs. 21 or/1-20 22 exp CESAREAN SECTION/ 23 (c?esar#an\$ or c section\$ or csection\$ or (deliver\$ adj3 abdom\$)).ti,ab. 24 or/22-23 25 HYPOTHERMIA/ 26 hypothermia?.ti,ab. 27 SHIVERING/ 28 shiver\$.ti,ab.	2	VALUE OF LIFE/
5 exp ECONOMICS, MEDICAL/ 6 exp RESOURCE ALLOCATION/ 7 ECONOMICS, NURSING/ 8 ECONOMICS, PHARMACEUTICAL/ 9 exp "FEES AND CHARGES"/ 10 exp BUDGETS/ 11 budget*.ti,ab. 12 cost*.ti,ab. 13 (economic* or pharmaco?economic*).ti,ab. 14 (price* or pricing*).ti,ab. 15 (financ* or fee or fees or expenditure* or saving*).ti,ab. 16 (value adj2 (money or monetary)).ti,ab. 17 resourc* allocat*.ti,ab. 18 (fund or funding* or funded).ti,ab. 19 (ration or rations or rationing* or rationed).ti,ab. 20 ec.fs. 21 or/1-20 22 exp CESAREAN SECTION/ 23 (c?esar#an\$ or c section\$ or (deliver\$ adj3 abdom\$)).ti,ab. 24 or/22-23 25 HYPOTHERMIA/ 26 hypothermia?.ti,ab. 27 SHIVERING/ 28 shiver\$.ti,ab.	3	exp "COSTS AND COST ANALYSIS"/
 exp RESOURCE ALLOCATION/ ECONOMICS, NURSING/ ECONOMICS, PHARMACEUTICAL/ exp "FEES AND CHARGES"/ exp BUDGETS/ budget*.ti,ab. cost*.ti,ab. (economic* or pharmaco?economic*).ti,ab. (price* or pricing*).ti,ab. (financ* or fee or fees or expenditure* or saving*).ti,ab. (value adj2 (money or monetary)).ti,ab. (fund or funds or funding* or funded).ti,ab. (fund or funds or rations or rationing* or rationed).ti,ab. or/1-20 exp CESAREAN SECTION/ (c?esar#an\$ or c section\$ or cdeliver\$ adj3 abdom\$)).ti,ab. or/22-23 HYPOTHERMIA/ hypothermia?.ti,ab. Shiver\$.ti,ab. 	4	exp ECONOMICS, HOSPITAL/
7ECONOMICS, NURSING/8ECONOMICS, PHARMACEUTICAL/9exp "FEES AND CHARGES"/10exp BUDGETS/11budget*it,ab.12cost*.ti,ab.13(economic* or pharmaco?economic*).ti,ab.14(price* or pricing*).ti,ab.15(financ* or fee or fees or expenditure* or saving*).ti,ab.16(value adj2 (money or monetary)).ti,ab.17resourc* allocat*.ti,ab.18(fund or funds or funding* or funded).ti,ab.20ec.fs.21or/1-2022exp CESAREAN SECTION/23(c?esar#an\$ or c section\$ or (deliver\$ adj3 abdom\$)).ti,ab.24or/22-2325HYPOTHERMIA/26hypothermia?.ti,ab.27SHIVERING/28shiver\$.ti,ab.	5	exp ECONOMICS, MEDICAL/
 8 ECONOMICS, PHARMACEUTICAL/ 9 exp "FEES AND CHARGES"/ 10 exp BUDGETS/ 11 budget*.ti,ab. 12 cost*.ti,ab. 13 (economic* or pharmaco?economic*).ti,ab. 14 (price* or pricing*).ti,ab. 15 (financ* or fee or fees or expenditure* or saving*).ti,ab. 16 (value adj2 (money or monetary)).ti,ab. 17 resourc* allocat*.ti,ab. 18 (fund or funds or funding* or funded).ti,ab. 19 (ration or rations or rationing* or rationed).ti,ab. 20 ec.fs. 21 or/1-20 22 exp CESAREAN SECTION/ 23 (c?esar#an\$ or c section\$ or (deliver\$ adj3 abdom\$)).ti,ab. 24 or/22-23 25 HYPOTHERMIA/ 26 hypothermia?.ti,ab. 27 SHIVERING/ 28 shiver\$.ti,ab. 	6	exp RESOURCE ALLOCATION/
 9 exp "FEES AND CHARGES"/ 10 exp BUDGETS/ 11 budget*.ti,ab. 12 cost*.ti,ab. 13 (economic* or pharmaco?economic*).ti,ab. 14 (price* or pricing*).ti,ab. 15 (financ* or fee or fees or expenditure* or saving*).ti,ab. 16 (value adj2 (money or monetary)).ti,ab. 17 resourc* allocat*.ti,ab. 18 (fund or funds or funding* or funded).ti,ab. 19 (ration or rations or rationing* or rationed).ti,ab. 20 ec.fs. 21 or/1-20 22 exp CESAREAN SECTION/ 23 (c?esar#an\$ or c section\$ or (deliver\$ adj3 abdom\$)).ti,ab. 24 or/22-23 25 HYPOTHERMIA/ 26 hypothermia?.ti,ab. 27 SHIVERING/ 28 shiver\$.ti,ab. 	7	ECONOMICS, NURSING/
10exp BUDGETS/11budget*.ti,ab.12cost*.ti,ab.13(economic* or pharmaco?economic*).ti,ab.14(price* or pricing*).ti,ab.15(financ* or fee or fees or expenditure* or saving*).ti,ab.16(value adj2 (money or monetary)).ti,ab.17resourc* allocat*.ti,ab.18(fund or funds or funding* or funded).ti,ab.19(ration or rations or rationing* or rationed).ti,ab.20ec.fs.21or/1-2022exp CESAREAN SECTION/23(c?esar#an\$ or c section\$ or (deliver\$ adj3 abdom\$)).ti,ab.24or/22-2325HYPOTHERMIA/26hypothermia?.ti,ab.27SHIVERING/28shiver\$.ti,ab.	8	ECONOMICS, PHARMACEUTICAL/
11budget*.ti,ab.12cost*.ti,ab.13(economic* or pharmaco?economic*).ti,ab.14(price* or pricing*).ti,ab.15(financ* or fee or fees or expenditure* or saving*).ti,ab.16(value adj2 (money or monetary)).ti,ab.17resourc* allocat*.ti,ab.18(fund or funds or funding* or funded).ti,ab.19(ration or rations or rationing* or rationed).ti,ab.20ec.fs.21or/1-2022exp CESAREAN SECTION/23(c?esar#an\$ or c section\$ or (deliver\$ adj3 abdom\$)).ti,ab.24or/22-2325HYPOTHERMIA/26hypothermia?.ti,ab.27SHIVERING/28shiver\$.ti,ab.	9	exp "FEES AND CHARGES"/
12cost*.ti,ab.13(economic* or pharmaco?economic*).ti,ab.14(price* or pricing*).ti,ab.15(financ* or fee or fees or expenditure* or saving*).ti,ab.16(value adj2 (money or monetary)).ti,ab.17resourc* allocat*.ti,ab.18(fund or funds or funding* or funded).ti,ab.19(ration or rations or rationing* or rationed).ti,ab.20ec.fs.21or/1-2022exp CESAREAN SECTION/23(c?esar#an\$ or c section\$ or (deliver\$ adj3 abdom\$)).ti,ab.24or/22-2325HYPOTHERMIA/26hypothermia?.ti,ab.27SHIVERING/28shiver\$.ti,ab.	10	exp BUDGETS/
 13 (economic* or pharmaco?economic*).ti,ab. 14 (price* or pricing*).ti,ab. 15 (financ* or fee or fees or expenditure* or saving*).ti,ab. 16 (value adj2 (money or monetary)).ti,ab. 17 resourc* allocat*.ti,ab. 18 (fund or funds or funding* or funded).ti,ab. 19 (ration or rations or rationing* or rationed).ti,ab. 20 ec.fs. 21 or/1-20 22 exp CESAREAN SECTION/ 23 (c?esar#an\$ or c section\$ or csection\$ or (deliver\$ adj3 abdom\$)).ti,ab. 24 or/22-23 25 HYPOTHERMIA/ 26 hypothermia?.ti,ab. 27 SHIVERING/ 28 shiver\$.ti,ab. 	11	budget*.ti,ab.
14(price* or pricing*).ti,ab.15(financ* or fee or fees or expenditure* or saving*).ti,ab.16(value adj2 (money or monetary)).ti,ab.17resourc* allocat*.ti,ab.18(fund or funds or funding* or funded).ti,ab.19(ration or rations or rationing* or rationed).ti,ab.20ec.fs.21or/1-2022exp CESAREAN SECTION/23(c?esar#an\$ or c section\$ or cdeliver\$ adj3 abdom\$)).ti,ab.24or/22-2325HYPOTHERMIA/26hypothermia?.ti,ab.27SHIVERING/28shiver\$.ti,ab.	12	cost*.ti,ab.
 15 (financ* or fees or expenditure* or saving*).ti,ab. 16 (value adj2 (money or monetary)).ti,ab. 17 resourc* allocat*.ti,ab. 18 (fund or funds or funding* or funded).ti,ab. 19 (ration or rations or rationing* or rationed).ti,ab. 20 ec.fs. 21 or/1-20 22 exp CESAREAN SECTION/ 23 (c?esar#an\$ or c section\$ or cdeliver\$ adj3 abdom\$)).ti,ab. 24 or/22-23 25 HYPOTHERMIA/ 26 hypothermia?.ti,ab. 27 SHIVERING/ 28 shiver\$.ti,ab. 	13	(economic* or pharmaco?economic*).ti,ab.
 16 (value adj2 (money or monetary)).ti,ab. 17 resourc* allocat*.ti,ab. 18 (fund or funds or funding* or funded).ti,ab. 19 (ration or rations or rationing* or rationed).ti,ab. 20 ec.fs. 21 or/1-20 22 exp CESAREAN SECTION/ 23 (c?esar#an\$ or c section\$ or csection\$ or (deliver\$ adj3 abdom\$)).ti,ab. 24 or/22-23 25 HYPOTHERMIA/ 26 hypothermia?.ti,ab. 27 SHIVERING/ 28 shiver\$.ti,ab. 	14	(price* or pricing*).ti,ab.
 17 resourc* allocat*.ti,ab. 18 (fund or funds or funding* or funded).ti,ab. 19 (ration or rations or rationing* or rationed).ti,ab. 20 ec.fs. 21 or/1-20 22 exp CESAREAN SECTION/ 23 (c?esar#an\$ or c section\$ or (deliver\$ adj3 abdom\$)).ti,ab. 24 or/22-23 25 HYPOTHERMIA/ 26 hypothermia?.ti,ab. 27 SHIVERING/ 28 shiver\$.ti,ab. 	15	(financ* or fee or fees or expenditure* or saving*).ti,ab.
 18 (fund or funds or funding* or funded).ti,ab. 19 (ration or rations or rationing* or rationed).ti,ab. 20 ec.fs. 21 or/1-20 22 exp CESAREAN SECTION/ 23 (c?esar#an\$ or c section\$ or (deliver\$ adj3 abdom\$)).ti,ab. 24 or/22-23 25 HYPOTHERMIA/ 26 hypothermia?.ti,ab. 27 SHIVERING/ 28 shiver\$.ti,ab. 	16	(value adj2 (money or monetary)).ti,ab.
 19 (ration or rations or rationing* or rationed).ti,ab. 20 ec.fs. 21 or/1-20 22 exp CESAREAN SECTION/ 23 (c?esar#an\$ or c section\$ or (deliver\$ adj3 abdom\$)).ti,ab. 24 or/22-23 25 HYPOTHERMIA/ 26 hypothermia?.ti,ab. 27 SHIVERING/ 28 shiver\$.ti,ab. 	17	resourc* allocat*.ti,ab.
20 ec.fs. 21 or/1-20 22 exp CESAREAN SECTION/ 23 (c?esar#an\$ or c section\$ or csection\$ or (deliver\$ adj3 abdom\$)).ti,ab. 24 or/22-23 25 HYPOTHERMIA/ 26 hypothermia?.ti,ab. 27 SHIVERING/ 28 shiver\$.ti,ab.	18	(fund or funds or funding* or funded).ti,ab.
21 or/1-20 22 exp CESAREAN SECTION/ 23 (c?esar#an\$ or c section\$ or csection\$ or (deliver\$ adj3 abdom\$)).ti,ab. 24 or/22-23 25 HYPOTHERMIA/ 26 hypothermia?.ti,ab. 27 SHIVERING/ 28 shiver\$.ti,ab.	19	(ration or rations or rationing* or rationed).ti,ab.
 exp CESAREAN SECTION/ (c?esar#an\$ or c section\$ or csection\$ or (deliver\$ adj3 abdom\$)).ti,ab. or/22-23 HYPOTHERMIA/ hypothermia?.ti,ab. SHIVERING/ shiver\$.ti,ab. 	20	ec.fs.
 23 (c?esar#an\$ or c section\$ or csection\$ or (deliver\$ adj3 abdom\$)).ti,ab. 24 or/22-23 25 HYPOTHERMIA/ 26 hypothermia?.ti,ab. 27 SHIVERING/ 28 shiver\$.ti,ab. 	21	or/1-20
 24 or/22-23 25 HYPOTHERMIA/ 26 hypothermia?.ti,ab. 27 SHIVERING/ 28 shiver\$.ti,ab. 	22	exp CESAREAN SECTION/
 25 HYPOTHERMIA/ 26 hypothermia?.ti,ab. 27 SHIVERING/ 28 shiver\$.ti,ab. 	23	(c?esar#an\$ or c section\$ or csection\$ or (deliver\$ adj3 abdom\$)).ti,ab.
 26 hypothermia?.ti,ab. 27 SHIVERING/ 28 shiver\$.ti,ab. 	24	or/22-23
27 SHIVERING/ 28 shiver\$.ti,ab.	25	HYPOTHERMIA/
28 shiver\$.ti,ab.	26	hypothermia?.ti,ab.
	27	SHIVERING/
29 or/25-28	28	shiver\$.ti,ab.
	29	or/25-28

Caesarean birth: evidence reviews for hypothermia and shivering DRAFT (October 2020)

#	Searches
30	24 and 29
31	limit 30 to english language
32	LETTER/
33	EDITORIAL/
34	NEWS/
35	exp HISTORICAL ARTICLE/
36	ANECDOTES AS TOPIC/
37	COMMENT/
38	CASE REPORT/
39	(letter or comment*).ti.
40	or/32-39
41	RANDOMIZED CONTROLLED TRIAL/ or random*.ti,ab.
42	40 not 41
43	ANIMALS/ not HUMANS/
44	exp ANIMALS, LABORATORY/
45	exp ANIMAL EXPERIMENTATION/
46	exp MODELS, ANIMAL/
47	exp RODENTIA/
48	(rat or rats or mouse or mice).ti.
49	or/42-48
50	31 not 49
51	21 and 50

Databases: Embase; and Embase Classic

Date last searched: 22/11/2019

Date	last searched: 22/11/2019
#	Searches
1	HEALTH ECONOMICS/
2	exp ECONOMIC EVALUATION/
3	exp HEALTH CARE COST/
4	exp FEE/
5	BUDGET/
6	FUNDING/
7	RESOURCE ALLOCATION/
8	budget*.ti,ab.
9	cost*.ti,ab.
10	(economic* or pharmaco?economic*).ti,ab.
11	(price* or pricing*).ti,ab.
12	(financ* or fees or expenditure* or saving*).ti,ab.
13	(value adj2 (money or monetary)).ti,ab.
14	resourc* allocat*.ti,ab.
15	(fund or funds or funding* or funded).ti,ab.
16	(ration or rations or rationing* or rationed).ti,ab.
17	or/1-16
18	exp CESAREAN SECTION/
19	(c?esar#an\$ or c section\$ or csection\$ or (deliver\$ adj3 abdom\$)).ti,ab.
20	or/18-19
21	HYPOTHERMIA/
22	hypothermia?.ti,ab.
23	SHIVERING/
24	shiver\$.ti,ab.
25	or/21-24
26	20 and 25
27	limit 26 to english language
28	letter.pt. or LETTER/
29	note.pt.
30	
31	CASE REPORT/ or CASE STUDY/
32	(letter or comment*).ti.
33	or/28-32
34	RANDOMIZED CONTROLLED TRIAL/ or random*.ti,ab.
35	33 not 34
36 37	ANIMAL/ not HUMAN/
37	NONHUMAN/ exp ANIMAL EXPERIMENT/
38	exp EXPERIMENTAL ANIMAL/
40	ANIMAL MODEL/
40	

#	Searches
41	exp RODENT/
42	(rat or rats or mouse or mice).ti.
43	or/35-42
44	27 not 43
45	17 and 44

Database: Cochrane Central Register of Controlled Trials

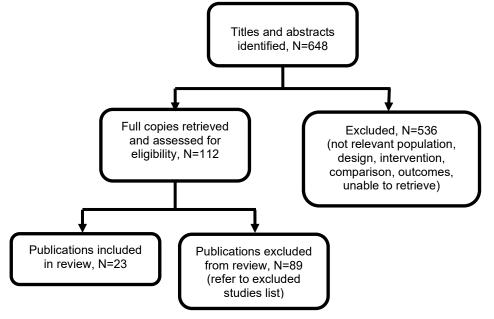
Date last searched: 22/11/2019

#1 MeSH descriptor: [ECONOMICS] this term only #2 MeSH descriptor: [VALUE OF LIFE] this term only #3 MeSH descriptor: [COSTS AND COST ANALYSIS] explode all trees #4 MeSH descriptor: [ECONOMICS, HOSPITAL] explode all trees #5 MeSH descriptor: [ECONOMICS, MEDICAL] explode all trees #6 MeSH descriptor: [ECONOMICS, MEDICAL] explode all trees #7 MeSH descriptor: [ECONOMICS, NURSING] this term only #8 MeSH descriptor: [ECONOMICS, PHARMACEUTICAL] this term only #9 MeSH descriptor: [ECONOMICS, PHARMACEUTICAL] this term only #9 MeSH descriptor: [ECONOMICS, PHARMACEUTICAL] this term only #10 MeSH descriptor: [EUDGETS] explode all trees #11 budget*:ti,ab #12 cost*:ti,ab #13 (economic* or pharmaco?economic*):ti,ab #14 (price* or pricing*):ti,ab #15 (financ* or fees or expenditure* or saving*):ti,ab #16 (value near/2 (money or monetary)):ti,ab #17 resourc* allocat*:ti,ab #18 (fund or funds or funding* or funded):ti,ab	
#2MeSH descriptor: [VALUE OF LIFE] this term only#3MeSH descriptor: [COSTS AND COST ANALYSIS] explode all trees#4MeSH descriptor: [ECONOMICS, HOSPITAL] explode all trees#5MeSH descriptor: [ECONOMICS, MEDICAL] explode all trees#6MeSH descriptor: [ECONOMICS, MEDICAL] explode all trees#7MeSH descriptor: [ECONOMICS, NURSING] this term only#8MeSH descriptor: [ECONOMICS, PHARMACEUTICAL] this term only#9MeSH descriptor: [ECONOMICS, PHARMACEUTICAL] this term only#10MeSH descriptor: [FEES AND CHARGES] explode all trees#11budget*:ti,ab#12cost*:ti,ab#13(economic* or pharmaco?economic*):ti,ab#14(price* or pricing*):ti,ab#15(financ* or fee or fees or expenditure* or saving*):ti,ab#16(value near/2 (money or monetary)):ti,ab#17resourc* allocat*:ti,ab	
#3 MeSH descriptor: [COSTS AND COST ANALYSIS] explode all trees #4 MeSH descriptor: [ECONOMICS, HOSPITAL] explode all trees #5 MeSH descriptor: [ECONOMICS, MEDICAL] explode all trees #6 MeSH descriptor: [RESOURCE ALLOCATION] explode all trees #7 MeSH descriptor: [ECONOMICS, NURSING] this term only #8 MeSH descriptor: [ECONOMICS, PHARMACEUTICAL] this term only #9 MeSH descriptor: [FEES AND CHARGES] explode all trees #10 MeSH descriptor: [BUDGETS] explode all trees #11 budget*:ti,ab #12 cost*:ti,ab #13 (economic* or pharmaco?economic*):ti,ab #14 (price* or pricing*):ti,ab #15 (financ* or fee or fees or expenditure* or saving*):ti,ab #16 (value near/2 (money or monetary)):ti,ab #17 resourc* allocat*:ti,ab	
#5 MeSH descriptor: [ECONOMICS, MEDICAL] explode all trees #6 MeSH descriptor: [RESOURCE ALLOCATION] explode all trees #7 MeSH descriptor: [ECONOMICS, NURSING] this term only #8 MeSH descriptor: [ECONOMICS, PHARMACEUTICAL] this term only #9 MeSH descriptor: [FEES AND CHARGES] explode all trees #10 MeSH descriptor: [BUDGETS] explode all trees #11 budget*:ti,ab #12 cost*:ti,ab #13 (economic* or pharmaco?economic*):ti,ab #14 (price* or pricing*):ti,ab #15 (financ* or fee or fees or expenditure* or saving*):ti,ab #16 (value near/2 (money or monetary)):ti,ab #17 resourc* allocat*:ti,ab	
#6 MeSH descriptor: [RESOURCE ALLOCATION] explode all trees #7 MeSH descriptor: [ECONOMICS, NURSING] this term only #8 MeSH descriptor: [ECONOMICS, PHARMACEUTICAL] this term only #9 MeSH descriptor: [FEES AND CHARGES] explode all trees #10 MeSH descriptor: [BUDGETS] explode all trees #11 budget*:ti,ab #12 cost*:ti,ab #13 (economic* or pharmaco?economic*):ti,ab #14 (price* or pricing*):ti,ab #15 (financ* or fee or fees or expenditure* or saving*):ti,ab #16 (value near/2 (money or monetary)):ti,ab #17 resourc* allocat*:ti,ab	
 #7 MeSH descriptor: [ECONOMICS, NURSING] this term only #8 MeSH descriptor: [ECONOMICS, PHARMACEUTICAL] this term only #9 MeSH descriptor: [FEES AND CHARGES] explode all trees #10 MeSH descriptor: [BUDGETS] explode all trees #11 budget*:ti,ab #12 cost*:ti,ab #13 (economic* or pharmaco?economic*):ti,ab #14 (price* or pricing*):ti,ab #15 (financ* or fee or fees or expenditure* or saving*):ti,ab #16 (value near/2 (money or monetary)):ti,ab #17 resourc* allocat*:ti,ab 	
#8 MeSH descriptor: [ECONOMICS, PHARMACEUTICAL] this term only #9 MeSH descriptor: [FEES AND CHARGES] explode all trees #10 MeSH descriptor: [BUDGETS] explode all trees #11 budget*:ti,ab #12 cost*:ti,ab #13 (economic* or pharmaco?economic*):ti,ab #14 (price* or pricing*):ti,ab #15 (financ* or fee or fees or expenditure* or saving*):ti,ab #16 (value near/2 (money or monetary)):ti,ab #17 resourc* allocat*:ti,ab	
 #9 MeSH descriptor: [FEES AND CHARGES] explode all trees #10 MeSH descriptor: [BUDGETS] explode all trees #11 budget*:ti,ab #12 cost*:ti,ab #13 (economic* or pharmaco?economic*):ti,ab #14 (price* or pricing*):ti,ab #15 (financ* or fee or fees or expenditure* or saving*):ti,ab #16 (value near/2 (money or monetary)):ti,ab #17 resourc* allocat*:ti,ab 	
#10 MeSH descriptor: [BUDGETS] explode all trees #11 budget*:ti,ab #12 cost*:ti,ab #13 (economic* or pharmaco?economic*):ti,ab #14 (price* or pricing*):ti,ab #15 (financ* or fee or fees or expenditure* or saving*):ti,ab #16 (value near/2 (money or monetary)):ti,ab #17 resourc* allocat*:ti,ab	
#11 budget*:ti,ab #12 cost*:ti,ab #13 (economic* or pharmaco?economic*):ti,ab #14 (price* or pricing*):ti,ab #15 (financ* or fee or fees or expenditure* or saving*):ti,ab #16 (value near/2 (money or monetary)):ti,ab #17 resourc* allocat*:ti,ab	
#12 cost*:ti,ab #13 (economic* or pharmaco?economic*):ti,ab #14 (price* or pricing*):ti,ab #15 (financ* or fee or fees or expenditure* or saving*):ti,ab #16 (value near/2 (money or monetary)):ti,ab #17 resourc* allocat*:ti,ab	
#13 (economic* or pharmaco?economic*):ti,ab #14 (price* or pricing*):ti,ab #15 (financ* or fee or fees or expenditure* or saving*):ti,ab #16 (value near/2 (money or monetary)):ti,ab #17 resourc* allocat*:ti,ab	
 #14 (price* or pricing*):ti,ab #15 (financ* or fee or fees or expenditure* or saving*):ti,ab #16 (value near/2 (money or monetary)):ti,ab #17 resourc* allocat*:ti,ab 	
 #15 (financ* or fees or expenditure* or saving*):ti,ab #16 (value near/2 (money or monetary)):ti,ab #17 resourc* allocat*:ti,ab 	
<pre>#16 (value near/2 (money or monetary)):ti,ab #17 resourc* allocat*:ti,ab</pre>	
#17 resourc* allocat*:ti,ab	
#18 (fund or funds or funding* or funded):ti ab	
#19 (ration or rations or rationing* or rationed) .ti,ab.	
#20 #1 or #2 or #3 or #4 or #5 or #6 or #7 or #8 or #9 or #10 or #11 or #12 or #13 or #14 or #15 or #16 or #17 or #19	#18 or
#21 MeSH descriptor: [CESAREAN SECTION] explode all trees	
#22 (cesarean* or caesarean* or "c section*" or csection* or (deliver* near/3 abdom*)):ti,ab	
#23 #21 or #22	
#24 MeSH descriptor: [HYPOTHERMIA] this term only	
#25 hypothermia*:ti,ab	
#26 MeSH descriptor: [SHIVERING] this term only	
#27 shiver*:ti,ab	
#28 #24 or #25 or #26 or #27	
#29 #23 and #28	
#30 #20 and #29	

Appendix C – Clinical evidence study selection

Clinical study selection for review question: What are the procedures to prevent and manage hypothermia and shivering in women having a caesarean birth in the pre-operative, peri-operative and post-operative periods?

Figure 1: Study selection flow chart



Appendix D – Clinical evidence tables

Clinical evidence tables for review question: What are the procedures to prevent and manage hypothermia and shivering in women having a caesarean birth in the pre-operative, peri-operative and post-operative periods?

Study details	Participants	Interventions	Methods	Outcomes and Results			Comments	
Full citation	Sample size	Interventions	Details	Results			Limitations	
Browning, R. M., Fellingham, W. H., O'Loughlin, E. J., Brown, N. A., Paech, M. J., Prophylactic ondansetron does not prevent shivering or decrease shivering severity during cesarean delivery under combined spinal epidural anesthesia: a randomized trial, Regional Anesthesia & Pain Medicine, 38, 39-43, 2013	 n=118: control n=60; intervention (ondansetron) n=58 recruited, n=56 analysed (2 excluded from analysis, reason given) Characteristics mean age (years): 31 (placebo); 32 (intervention) previous c-section: 71%; 77% previous shivering:57%; 74% Inclusion criteria American Society of Anesthesiologists class 1 or 2 women older than 18 years who were scheduled for elective cesarean delivery and who had elected for CSE anesthesia were recruited from Kaleeya and Rockingham General Hospitals in Western Australia 	Intervention: intravenous ondansetron 8 mg in 4 mL saline Control: saline placebo 4 mL	The study drug was prepared in a masked 5- mL syringe by an anesthesiologist not involved in the care of the patient or data collection. The contents of the syringe were administered intravenously before anesthesia. The spinal anesthetic technique was standardized, established at a low lumbar interspace using a CSE technique with a 16-gauge Tuohy needle and 27-gauge pencil- point spinal needle and loss of resistance to saline to identify the epidural space.	Shivering: any shivering: pla intervention 41% reached max shiv point (score 2-4): n=20/60; interver Maternal tempera points: Max shivering score (2-4) achieved at which time point before CSE after CSE, pre- surgery during surgery	n=23/56 vering score a placebo 33% ntion 32% n= ature at differ intervention N=56 13% N=7	at any 6 18/56 <u>ent time</u>	RoB Selection bias (Random sequence generation) LOW RISK Selection Bias (Allocation concealment) LOW RISK Performance bias (Blinding of participants and personnel) LOW RISK Detection bias (Blinding of outcomes) HIGH RISK Attrition bias (incomplete outcome data) LOW RISK Reporting bias (selective reporting) UNCLEAR	
Ref Id 659510	preoperative use of ondansetron, tramadol, meperidine, or clonidine and if there was a contraindication to CSE technique, intolerance or allergy to ondansetron, shivering present		0.5% 2.2 to 2.5 mL, plus fentanyl 15 Kg, was administered intrathecally.				Other biases NONE IDENTIFIED	

Table 4: Clinical evidence tables for hypothermia and shivering

Study details	Participants	Interventions	Methods	Outcomes and	Results		Comments
Country/ies where the study was carried out Australia Study type RCT Aim of the study PREVENTION OF SHIVERING (PRE- ANAESTHESIA) evaluate the anti-shivering	identify the subarachnoid space, conversion to general anesthesia, or the administration of intrathecal or epidural morphine.	Interventions	Methods All patients received room-temperature intravenous crystalloid 1000 to 1500 mL, and exposed skin was covered with a blanket during preparation for and after establishing CSE anesthesia.	Outcomes and in post- anaesthesia ward	Results 17% N=10	18% N=11	Comments Other information
efficacy of ondansetron, which reduces the incidence and severity of shivering in non-obstetric patients Study dates not reported Source of funding							
Fremantle Hospital							

Study details	Participants				Interventions	Methods	Outcomes and Results	Comments
Medical Research Foundation								
Full citation	Sample size				Interventions	Details	Results	Limitations
Butwick, A. J., Lipman, S. S., Carvalho, B., Intraoperative forced air- warming during cesarean delivery under spinal anesthesia	unit	assigned to for assigned to cor s		arming	Forced air-warmer group:Randomisation method was by computer- generated randomA forced air- warming unit with lower bodygenerated random number sequence.Iower body warming cover was applied (Bair Hugger®) using a unit set at 43°C.Group assignments were contained in sequentially numbered opaque envelopes.	Critical outcomes: Incidence of hypothermia ≤35.5°C (time period - until discharge from recovery room) Forced air-warming group: 8/15 Control group: 10/15 Shivering score ≥ 1 (until discharge from recovery room) Forced air-warming group: 4/15 Control group: 7/15	For ethical reasons, participants in the control group were administered forced air-warming if they became hypothermic, therefore 10/15 participants in the control group	
does not prevent maternal		Forced air- warming n=15	Control n=15		The forced air- warmer was applied after the induction of	to be impossible due to sensation of heat from the warming unit).	Estimated blood loss Forced air-warming group: 674 ± 183 mL Control group: 640 ± 123 mL	received the intervention.
hypothermia, Anesthesia & Analgesia, 105, 1413-9, table of	Age, years, mean ± SD	36 ± 2	32 ± 6	p=0.02	anaesthesia, and removed at the end of surgery.	blinded to the intervention (they left the room, and a different	Important outcomes Maternal temperature at different time points: maximal core temperature	Other information
contents, 2007 Ref Id	Weight, kg, mean ± SD	78 ± 11	81 ± 15	NS	Control group: The identical cover was applied with the forced air-	anaesthetist applied the cover). Anaesthesia: Premedication of	<u>change (until discharge from recovery</u> <u>room)</u> Forced air-warming group: -1.3 ± 0.4 °C	assessed using the Cochrane ROB tool Random sequence generation
386827 Country/ies where the	Height, cm, mean ± SD	162 ± 7	162 ± 5	NS	warming unit switched off.	metoclopramide and ranitidine as administered. Participants received	Control group: -1.3 ± 0.3 °C <u>Thermal comfort (until discharge from</u> <u>recovery room)</u> Forced air-warming group: 51 ± 7 mm	Computer generated list (LOW risk) Allocation
study was carried out	SD, standard d kilogram; cm, c		ot signific	ant; kg,			Control group: $49 \pm 6 \text{ mm}$	concealment Group allocation was maintained in sequentially
Study type Randomised controlled trial.	Aged between Singleton pregr Gestation >37 v Scheduled caes	18 and 40 year nancy weeks	ſS			performed with hyperbaric bupivacaine 12mg, fentanyl 10mcg and morphine 200mcg. Standard care: A warmed cotton blanket was placed over the		numbered opaque envelopes (LOW risk) Blinding of participants:

Study details	Participants	Interventions	Methods	Outcomes and Results	Comments
Aim of the study			forced air-warming cover of participants in both		No information was provided
	Exclusion criteria		groups. A second		(UNCLEAR risk)
PREVENTION To assess	Severe uncontrolled medical conditions		warmed cotton blanket was placed over the		Blinding of personnel:
whether intra-	(including diabetes mellitus, pregnancy-		upper body, with arms		A separate
operative lower	induced hypertension, coagulation disorder and		positioned on arm rests.		anaesthetist was
body forced air-			The operating room		assigned to
warming	Body mass index >40kg/m ²		ambient temperature		administer the
prevents			was maintained near		intervention.
hypothermia in women			23°C. Outcome		However, unblinding was necessary if the
undergoing			measurement:		participant became
elective CS with			Core temperature was		hypothermic during
spinal			recorded using an oral		the study period
anaesthesia.			digital thermometer,		(n=10 out of 15)
			placed under the tongue		(UNCLEAR risk)
Cturdur dataa			for at least 60 seconds.		Blinding of
Study dates			Hypothermia was defined as ≤35.5°C		outcome assessment:
Not reported			Shivering was graded		Study investigators
(publication			using the following		were initially blinded
date 2007).			scale: 0 = no shivering;		to group allocation,
			1 = one or more of		but this may have
Course of			piloerection, peripheral		been inadvertently
Source of funding			vasoconstriction,		revealed during
runung			peripheral cyanosis without other cause, but		surgery if there was a need to manage
Internal funding			without visible muscle		hypothermia. Some
from the			activity; 2 = visible		outcomes were
Department of			muscle activity confined		rated by the
Anesthesia,			to one muscle group; 3 =		participant (thermal
Stanford			visible muscle activity in		comfort) and it is
University Medical Center.			more than one muscle		unclear whether she could have been
and grants from			group; and 4 = gross muscular activity		adequately blinded
the National			involving the whole		to the intervention
Institutes of			body.		(UNCLEAR risk).
Health. No			Thermal comfort was		Încomplete
industry			assessed using a verbal		outcome data:
funding.			numerical scale of 0mm		Outcomes are
			= worst imaginable cold,		reported for all

Study details	Participants	Interventions	Methods	Outcomes and	Results		Comments
			50mm = thermoneutral and 100mm = insufferably hot.				participants (LOW risk) Selective reporting No published trial protocol is reported. (UNCLEAR risk) Other bias Baseline imbalance in maternal age - unclear whether this impacts on results. (UNCLEAR)
Full citation	Sample size	Interventions	Details	Results			Limitations
Casey, W. F.,	n=46 studied (23 per group); n=40 treated for	Intervention: intrave	The epidural catheter	Number of wome	en shivering		RoB
Smith, C. E., Katz, J. M., O'Loughlin, K.,	shivering (20 per group)	nous meperidine 50 mg control:IV 0.9 per	was inserted at the L2-3 or L3-4 interspace at the time of Caesarean	Shivering (N)	intervention	control	Selection bias (Random sequence generation)
Weeks, S. K., Intravenous	Characteristics	cent saline After delivery of the	section (12 patients), unless previously placed	At delivery	n=20/23	n=20/23	UNCLEAR Selection Bias
meperidine for control of shivering during	age: meperidine: 29.2 (1.1) years, saline: 27.9 (1.4) years	infant, patients received a single dose of intravenous	for analgesia during labour (34 patients). After fluid loading with 1-	Total treated	n=20	n=20	(Allocation concealment) UNC LEAR
caesarean section under epidural anaesthesia,	height: meperidine: $158.7(1.3)$ cm, saline: 157.7 (1.0)cm, mean weight: saline group $69.2 + 2.3$ kg; meperidine group $78.6(2.6)$ kg, p < 0.05)		2 L of 0.9 per cent saline, carbonated two per cent lidocaine with 1:200,000 epinephrine	2 mins post infusion	8/20	19/20	Performance bias (Blinding of participants and personnel)
Canadian Journal of	primigravidas (16 meperidine, 12 saline)	double-blind fashion. If not	was given in 4 m] increments via the	5 mins post	5/20	17/20	UNCLEAR Detection bias
Anaesthesia, 35, 128-33, 1988	Inclusion criteria	shivering at the time of delivery, the patient did not	epidural catheter to achieve an adequate block. Arterial pressure,	15 mins post	3/20	17/20	(Blinding of outcomes) UNCLEAR
Ref Id	Forty-six patients (ASA physical status I) undergoing Caesarean section with epidural	receive intravenous treatment, and no	electrocardiograph, oxygen saturation,,	30 mins post	6/20	18/20	Attrition bias (incomplete
386856	anaesthesia fi 6856 n	further measurements were recorded.	respiratory rate and	60 mins post	5/20	14/20	outcome data) UNCLEAR Reporting bias
		Shivering was	monitored continuously.	Core temperatur	e (°C)		(selective reporting)

Study details	Participants	Interventions	Methods	Outcomes and	Results		Comments
Country/ies where the	Exclusion criteria	classified as 0 = none, 1 = mild, but		Core temp. mean (SEM)	intervention N=20	control N=20	UNCLEAR Other biases NONE
study was carried out	Patients with known sensitivity to meperidine, or with any obstetrical or anaesthetic condition that might dictate against the use of regional	not distressing to the patient, 2 = moderate and	plastic face mask. All patients received an infusion of synlocinon	At delivery	36.0 (0.2)	36.2 (0.3)	IDENTIFIED
Canada Study type	anaesthesia	distressing, 3 = severe, distressing, and interfering with		2 mins post	36.0 (0.2)	36.2	Other information
RCT		monitoring	of epidural fentanyl (50 mcg diluted in 10 ml 0.9% saline) 30 minutes	infusion		(0.2)	-
Aim of the study			after delivery.	5 mins post	36.0 (0.2)	36.1 (0.3)	
MANAGEMENT OF SHIVERING				15 mins post	35.9 (0.2)	36.2 (0.2)	
POST- DELIVERY evaluate the efficacy and				30 mins post	35.7 (0.2)	36.2 (0.2)	
safety of intravenous meperidine in controlling shivering during				60 mins post	35.8 (0.2)	36.2 (0.3)	
epidural anaesthesia for Caesarean section							
Study dates							
Not reported							
Source of funding							
Not reported							

Study details	Participants				Interventions	erventions Methods Ou		Results		Comments
Full citation	Sample size				Interventions	Details	Results			Limitations
Chakladar, A., Dixon, M. J., Crook, D., Harper, C. M., The effects of a resistive warming mattress during caesarean section: a randomised, controlled trial, International Journal of Obstetric Anesthesia, 23, 309-16, 2014 Ref Id 659514 Country/ies where the study was carried out	N=119 • n=59 mat • n=60 con (n=3 excluded from postponed) Characteristics Age, years, mean ± SD Body mass index (kg/m ²) ± SD Fluid warming	Mattress warmed group n=58 33.6 ± 5.8	-	/as NS NS	plc) covered with a cotton sheet. The	Anaesthesia: was administered according to the individual anaesthetists choice. The practice of the institution was that warmed fluid would only be used if >500mL was anticipated as being required. All participants wore standard open backed gowns, which were folded over the chest during surgery. These were changed immediately after surgery if wet or soiled. Otherwise the participant was transferred to the recovery room in the original gowns, and covered with a cotton sheet and blankets as required.	Critical outcome Incidence of hypo core temp <36.0° recovery room) Warmed mattress Control group: 11 Shivering (define shivering at any t Warmed mattress Control group: 8/ Estimated blood Warmed mattress 2.5L] Control group: 0.1 (need for blood tr reported as 2/58 3/58 in control gro Important outco Maternal tempera points Time	othermia (de C on admiss c on admiss s group: 3/58 d as occurre ime) s group: 10/5 58 loss (mediar s group: 0.51 6L [0.2-4.0L] ransfusion al in warmed goup) mes ature at diffe Warmed group 36.7 ±	sion to nce of 58 58 58 58 58 58 58 58 58 58	Risk of Bias assessed using the Cochrane ROB tool Random sequence generation Web-based randomisation system (LOW risk) Allocation concealment Not reported (UNCLEAR risk) Blinding of participants: Participants were not informed of their group allocation (LOW risk) Blinding of personnel: The data analyst and the anaesthetist for the surgery were both blinded to
UK	administered		55			Power calculation: A 50% fall in incidence of hypothermia was estimated for the	post-	0.3 36.8 ±	0.4 36.7 ±	group allocation (LOW risk) Blinding of outcome
Study type	Inclusion criteria					mattress. A sample size of 58 per group would	anaesthetic	0.4	0.4	assessment: the investigator was
Randomised controlled trial.	Any women under		CS			give 80% power to detect this difference, with a type 1 error rate of 0.05.	knife-to-skin	36.5 ± 0.3	36.4 ± 0.4	not blinded to group allocation, although outcomes reported are largely objective
Aim of the study PREVENTION	Exclusion criteria Unable to fully und <16 years of age		rial				dressing	36.5 ± 0.4	36.4 ± 0.4	(LOW risk) Incomplete outcome data: Outcomes are reported for all

Study details	Participants	Interventions	Methods	Outcomes and F	lesults		Comments
To identify whether an under body resistive				recovery admission	36.5 ± 0.5	36.3 ± 0.4	participants (LOW risk) Selective reporting The trial protocol
warming mattress would reduce the incidence of inadvertent perioperative hypothermia in women undergoing elective CS Study dates February 2010 to July 2011 Source of funding No external funding was received. A resistive				recovery admission + 30 mins	36.6 ± 0.6	36.4 ± 0.4	was prospectively registered. Some pre-specified secondary outcomes are not reported in this article (wound infection. time to breast feeding, length of hospital stay, health of baby), however it is unclear whether this affects the validity of the other, primary outcome measures. (UNCLE AR risk) Other bias None identified (LOW risk)
mattress was loaned to the hospital for the duration of the trial from Inditherm plc. The authors declare that the company had no input into the conduct of the trial.							Other information 57 women in each group had a spinal anaesthetic. 1 woman in the control group had a general anaesthetic, and 1 woman in the warmed group had an epidural anaesthetic.

Study details	Participants			Interventions	Methods	Outcomes and Results	Comments
Full citation	Sample size			Interventions	Details	Results	Limitations
Chan, V. W., Morley-Forster, P. K., Vosu, H. A., Temperature changes and shivering after epidural anesthesia for	N=40 • n=21 warmed g • n=19 control gro Characteristics	•		were heated in a warming cupboard between 38 and	Anaesthesia: sodium citrate pre-medication was given. Epidural anaesthesia was administered with carbonated lidocaine and 1:200,000 epinephrine to a sensory level of T4 to T6.	Control group: 610 ± 47 mL	<u>Risk of Bias</u> <u>assessed using the</u> <u>Cochrane ROB tool</u> Random sequence generation No information was provided (UNCLEAR risk)
cesarean section, Regional Anesthesia, 14,		Warmed group n=21	Control n=19	42°C. Participants were clothed with extra gowns, socks and blankets on	Temperature recording was conducted from bladder, aural canal, left side of the chest, lateral	Important outcomes Maternal temperature at different time points: core temperature (bladder) change (at arrival in recovery room)	Allocation concealment Group allocation was by drawing a
48-52, 1989 Ref Id	Age, years, mean ± SEM	31.5 ± 1.0	33.9 ± 1.2	their trip to the operating room, and kept covered	aspect or upper right arm, ventral surface of right thigh and lateral	Warmed group: -0.6 ± 0.01 °C (mean ± SEM) Control group: -1.0 ± 0.02 °C	card (UNCLEAR risk) Blinding of
386870 Country/ies	86870 Weight, kg, mean ± 76.1 ± 2.9		76.5 ± 3.6	as much as possible during siting of the epidural and the	aspect of left calf. Using standard formulae, mean skin temperature and mean body		participants: No information was provided, but it is probably that
where the study was carried out	Room temperature, °C, mean ± SEM	22.8 ± 0.2	22.9 ± 0.3	following 20 minutes. Control group:	temperature were calculated (MST = 0.3[chest+arm]+0.2[thigh +calf]; MBT = [0.66x		blinding could not have been conducted (HIGH risk)
Canada	SEM standard error of th	e mean		fluids and were	bladder]+[0.34 x MST]).		Blinding of
Study type Randomised controlled trial.	Inclusion criteria Undergoing elective CS anaesthesia ASA 1	under epidur	al	clothed in a single hospital gown on transfer to the operating room.	Shivering was graded by an observer (who was unaware of the participants temperature) on a scale of 0 to 3, with 0 = none, 1 = mild, 2 = moderate		personnel: No information was provided, but it is probable that blinding could not have been conducted (HIGH
PREVENTION To determine whether reduction of heat loss	Exclusion criteria History of phenothiazine dysfunction, fever, exterr conditions.		ear		and 3 = severe.		risk) Blinding of outcome assessment: No information was provided (UNCLEAR risk).

Study details	Participants				Interventions	Methods	Outcomes and Results	Comments
reduces the incidence of shivering during CS under epidural anaesthetic.								Incomplete outcome data: Outcomes are reported for all participants (LOW risk) Selective reporting
Study dates								No published trial protocol is reported. (UNCLEAR risk) Other bias
(study published 1989)								None detected (LOW risk).
Source of funding								
Not reported.								Other information
Full citation	Sample size				Interventions	Details	Results	Limitations
Chebbout, R., Newton, R. S., Walters, M., Wrench, I. J., Woolnough, M., Does the addition of active body warming to in- line intravenous fluid warming	grou • n=44 • n=44	p) 4 forced air 4 conductio	r-warming	uid warming s warming	The operating table surface was covered with a sponge mattress, an Inditherm® three-quarter conduction mattress, a blue paper sheet, a white cotton bed sheet, a small	A standard spinal anaesthetic of 0.5% hyperbaric bupivacaine with diamorphine was given. Maternal temperature was measured orally. Thermal comfort was measured using a seven point Likert scale with the increments +3 (hot),	Critical outcomes: Incidence of hypothermia <36°C (time period - until admission to recovery room) Forced air-warming group: 0/43 Conduction mattress warming group: 0/44 Control group (IV fluid warming only): 0/44 Estimated blood loss Forced air-warming group: 520 ±	Other information <u>Risk of Bias</u> <u>assessed using the</u> <u>Cochrane ROB tool</u> Random sequence generation Computer generated list (LOW
prevent maternal hypothermia during elective caesarean		IV fluid warming n=44	Forced air- warming n=43	Conduction mattress warming n=44	square absorption pad and Bair Hugger®	+2 (warm), +1 (slightly warm), 0 (neutral, "just right"), -1 (slightly cool), - 2 (cool) and -3 (cold). Power calculation	190mL Conduction mattress warming group:	risk) Allocation concealment Sequentially numbered opaque
section? A randomised controlled trial,	Age, years, mean ± SD	31.6 ± 5.8	32.0 ± 5.7	31.8 ± 5.4	received warmed IV fluid, delivered	showed that 80% power to detect a clinically meaningful temperature	Important outcomes Maternal temperature at different time	envelopes (LOW risk)

Study details	Participants				Interventions	Methods	Outcomes and Results	Comments
International Journal of Obstetric Anesthesia, 27, 27, 2017		25.4 ± 3.2	25.0 ± 3.1	24.9 ± 3.2	through a fluid warmer set to 40°C Conduction mattress warming group: the	difference of 0.3°C (with a type 1 error of 0.01) would be achieved with 44 participants per group.	15 minutes after delivery of anaesthetic Forced air-warming group: 36.7 ± 0.2°C Conduction mattress warming group: 36.7 ± 0.2°C	participants: No information was provided, although it is likely that
Ref Id 659519	room temperature	23.0 ± 0.9	23.1 ± 0.5	23.0 ± 0.7	conduction mattress was switched on, but the Bair hugger		Control group (IV fluid warming only): 36.7 ± 0.2°C <i>On admission to recovery room</i> Forced air-warming group: 36.6 ±	participants could have identified which group they belonged
Country/ies where the study was	BMI body mas	·	SD standa	rd deviation	remained off during the surgery. Forced air-warming		0.2°C Conduction mattress warming group: 36.6 ± 0.2°C	to. (UNCLEAR risk) Blinding of personnel:
carried out	Women unde anaesthesia,	rgoing ele			group: the conduction mattress was switched off, and		room	No information was provided (UNCLEAR risk)
Study type Randomised	pregnancy.	iteria			the Bair hugger was switched on and set at high flow and medium heat		Forced air-warming group: 36.6 ± 0.2°C Conduction mattress warming group: 36.5 ± 0.2°C	Blinding of outcome assessment: No information was
controlled trial. Aim of the study	Age < 18 year pregnancy, co pregnancy-ino abnormality, t	bexisting n duced dise	naternal di ease, coag	sease, ulation	(38 ± 1.5°C) Control group: neither the mattress nor the Bair hugger were		Control group (IV fluid warming only): $36.5 \pm 0.2^{\circ}$ C Other measurements taken pre- operatively, at delivery of anaesthetic, at delivery of anaesthetic +30 and +45	provided (UNCLEAR risk). Incomplete outcome data: Outcomes are
PREVENTION To compare the efficacy of forced air-	complex proc	edure or g	grand multi	parity.	switched on. Warmed IV fluids were administered.		minutes, and 30 minutes after admission to recovery room. No significant difference at any of these times.	reported for all participants (LOW risk) Selective reporting
warming and conduction mattress warming when added to IV							<u>Thermal comfort</u> 30 minutes after delivery of anaesthetic (median [IQR]) Forced air-warming group: 1 [0-2] Conduction mattress warming group: 1	pre-specified outcomes are reported. (LOW risk)
fluid warming for women undergoing CS under spinal							[0-2] Control group: 1 [0-2] On admission to recovery room (median [IQR])	Other bias Block randomisation in an unblinded trial - potential for investigators to
anaesthesia.							Forced air-warming group: 0 [0-2] Conduction mattress warming group: 0 [0-1]	guess treatment allocation (UNCLEAR risk)

Study details	Participants				Interventions	Methods	Outcomes and Results	Comments
Study dates							Control group: 0 [0-1]	
October 2014 to January 2016.							<i>30 minutes after admission to recovery room (median [IQR])</i> Forced air-warming group: 0 [0-1] Conduction mattress warming group: 0	
Source of funding							[0-1] Control group: 0 [0-1] Wound infection (duration of follow up	
Project grant of £3000 from the Obstetric Anaesthetists Association. No other funding was received.							not reported) Forced air-warming group: 1/43 Conduction mattress warming group: 2/44 Control group: 3/44	
Full citation	Sample size				Interventions	Details	Results	Limitations
Chung, S. H., Lee, B. S., Yang, H. J., Kweon, K. S., Kim, H. H., Song, J., Shin, D. W., Effect of preoperative warming during cesarean	• n=15	5 standar	ir-warming		Fluid warming group: a 10ml/kg IV fluid preload of Hartmann's solution, stored in a warming cabinet set at 40°C, was administered during the 15 minutes before the	hyperbaric bupivacaine. When systolic blood pressure dropped below 100mmHg (or by more than 20% of the resting	Critical outcomes: Shivering score ≥ 1 Warmed IV fluid group: 2/15 Forced air-warming group: 3/15 Control group: 8/15 Estimated blood loss Warmed IV fluid group: 507 ± 139mL Forced air-warming group: 587 ± 141mL Control group: 540 ± 112mL	Other information <u>Risk of Bias</u> <u>assessed using the</u> <u>Cochrane ROB tool</u> Random sequence generation
section under spinal anesthesia, Korean Journal of	IV fluid group n=15 Forced air- warming group n=15 Control n=15				anaesthetic. A forced air-warming unit was applied but switched off. Forced air-warming	using the following scale: 0 = no shivering; 1 = one or more of piloerection, peripheral vasoconstriction	Important outcomes Maternal temperature at different time points: core temperature change at 45 minutes Warmed IV fluid group: -0.5 ± 0.3°C	No information is provided (UNCLEAR risk) Allocation concealment
Anesthesiology, 62, 454-60, 2012	U 1 U 1	32.5 ± 3.4	31.8 ± 3.9	31.9 ± 4.6	group: an upper body forced air- warming unit (Bair	peripheral cyanosis without other cause, but without visible muscle	Forced air-warming group: $-0.6 \pm 0.4^{\circ}$ C Control group: $-0.9 \pm 0.4^{\circ}$ C <u>Thermal comfort (until discharge from</u>	
Ref Id		68.0 ± 11.6	68.8 ± 10.4	67.0 ± 9.9	Hugger®) was applied and set at 43°C. IV fluid	activity; 2 = visible muscle activity confined to one muscle group; 3 =	recovery room) Warmed IV fluid group: 59.0 ± 12.1mm Forced air-warming group: 59.3 ±	participants: No information was
659524	SD, standard deviation				preload was administered with	visible muscle activity in more than one muscle		provided (UNCLEAR risk)

Study details	Participants	Interventions	Methods	Outcomes and Results	Comments
Country/ies where the study was carried out South Korea Study type Randomised controlled trial Aim of the study PREVENTION To assess whether forced air-warming or prewarmed fluids before spinal anaesthesia prevents maternal hypothermia and shivering during CS. Study dates Not reported (study published 2012)	Inclusion criteria ASA grade I to II 38 to 42 weeks gestation Elective caesarean section Exclusion criteria Contraindication to spinal anaesthesia Gestational hypertension Placenta praevia Multiple pregnancy Weight <50 or >100kg Fever Recent medication (except vitamins/minerals) Conversion to general anaesthetic due to insufficient spinal anaesthesia	room temperature fluid. Control group: IV fluid preload was administered with room temperature fluid. A forced air- warming unit was applied but switched off.	group; and 4 = gross muscular activity involving the whole body. Thermal comfort was assessed using a verbal numerical scale of 0mm = insufferably hot, 50mm = thermoneutral and 100mm = worst imaginable cold.	(n.b. data have been converted for meta-analysis to ensure scale is equivalent in all studies)	Blinding of personnel: No information was provided (UNCLEAR risk) Blinding of outcome assessment: No information was provided (UNCLEAR risk) Incomplete outcome data: Outcomes are reported for all participants (LOW risk) Selective reporting No published trial protocol is reported. (UNCLEAR risk) Other bias Not identified (LOW risk)
(study					

Study details	Participants			Interventions	Methods	Outcomes and Results	Comments
Full citation	Sample size			Interventions	Details	Results	Limitations
Y., Hilton, G., Ting, V., Carvalho, B., Active Warming Utilizing Combined IV Fluid and Forced-Air Warming Decreases Hypothermia and Improves Maternal	N=46 • n=23 warmed IV warming • n=23 no warmin Characteristics		orced air-	warmer. An air- warming blanket was placed over the lower extremities and attached to a Bair Hugger® set to high (43°C) Control group: participants received the IV fluid	consisted of 10-12mg intrathecal hyperbaric bupivacaine with 10mcg d fentanyl. A coload of 1000ml lactated Ringer's solution was administered commencing at the time of the intrathecal injection. Core temperature was measured with a skin sensor on the right temporal region.	Critical outcomes: Incidence of perioperative hypothermia $\leq 36^{\circ}C$ (throughout surgery, until 1 hour after admission to recovery) Warmed group: 14/22 Control group: 20/22 Shivering score \geq 1 intra-operatively Warmed group: 5/22 Control group: 10/22 Shivering score \geq 1 post-operatively Warmed group: 4/22 Control group: 4/22 Estimated blood loss Warmed group: 950 [800-1000] mL	Risk of Bias assessed using the Cochrane ROB tool Random sequence generation Computer
		Active warming n=23	No warming n=23				generated random numbers (LOW risk) Allocation concealment
	Age, years, mean ± SD	32 ± 7	31 ± 6			Control group: 975 [800-1000] mL (median [IQR])	Sealed envelope method (LOW risk)
Delivery: A Randomized Control Trial, Anesthesia &	rery: A domized rol Trial, BMI, kg/m², median (IQR) 33 (30- 41) 33 (26- 37)		coload through a fluid warmer, but the unit was switched off. The	scores were assessed by an investigator as 0=no shivering, 1=shivering localised to	Important outcomes Maternal temperature on arrival to recovery room Warmed group: 35.9 ± 0.5°C	Blinding of participants: Participants were blinded to the	
Analgesia, 122, 1490-7, 2016 Ref Id	Operating room temperature, °C, mean ± SD	24.0 ± 1.0	23.6 ± 0.9	air-warming blanket was placed over them, but again the	the core and neck,	Control group: 35.5 ± 0.5°C <u>Thermal comfort (until discharge from</u> <u>recovery room)</u> Forced air-warming group: 100 [95- 100] Control group: 90 [70-100]	intervention (LOW risk) Blinding of personnel:
608955					Thermal comfort scores were obtained from		Personnel were blinded to the
Country/ies where the study was carried out USA Study type Randomised controlled trial.	Inclusion criteria ASA status I-II Age 18-40 Gestational age ≥37 weeks Singleton pregnancy Scheduled CS with spinal anaesthesia Exclusion criteria Emergency CS Scheduled CS under epidural/GA				participants by asking them to rate thermal comfort on a verbal numerical scale (0=completely unsatisfied and 100=completely satisfied) All participants received full body forced air- warming set to "high" in the recovery room, as per institutional practice.		intervention (LOW risk) Blinding of outcome assessment: Outcome assessors were blinded to the intervention (LOW risk). Incomplete outcome data: Outcomes are reported for all

Study details	Participants	Interventions	Methods	Outcomes and Results	Comments
Aim of the study PREVENTION To assess the use of combined warmed IV fluid and forced air- warming on women undergoing CS under spinal anaesthesia. Study dates November 2013 - April 2015 Source of funding None reported.					participants (LOW risk) Selective reporting A published trial protocol is reported. Protocol states that temperature will be recorded until up to 3 hours post spinal anaesthetic, and report only describes temperature readings until 1 hour post surgery. (UNCLEA R risk) Other bias None detected (LOW risk)
Full citation	Sample size	Interventions	Details	Results	Limitations
Duryea, E. L., Nelson, D. B., Wyckoff, M. H., Grant, E. N., Tao, W., Sadana, N., Chalak, L. F., McIntire, D. D., Leveno, K. J., The impact of ambient operating room	N=825 n=419 randomised to OR temperation of 20°C n=406 randomised to OR temperation of 23°C Characteristics Operating Operating	01 23 0.	Treatment group was assigned on a rotating weekly basis according to a computer generated randomisation schedule. Operating room temperature was recorded and the accuracy was audited with an independently calibrated thermometer.		Other information <u>Risk of Bias</u> <u>assessed using the</u> <u>Cochrane ROB tool</u> Random sequence <u>generation</u> Computer generated randomisation
operating room temperature on	Operating Operating room room			Control group (20°C): 1/401	randomisation schedule (LOW

Study details	Participants			Interventions	Methods	Outcomes and Results	Comments
neonatal and maternal		temp 23°C n=390	temp 20°C n=401				Allocation concealment "Cluster"
hypothermia and associated morbidities: a randomized	Age, years, mean ± SD	30.0 ± 6.7	29.8 ± 6.0				randomisation with allocation on a weekly basis (HIGH
controlled trial, American Journal of Obstetrics &	BMI <25kg/m², n (%)	17 (4)	17 (4)				risk) Blinding of participants: No blinding of
Gynecology, 214, 505.e1-7, 2016	Preterm	65 (16%)	81 (20%)				participants (HIGH risk) Blinding of
Ref Id 608979 Country/ies where the study was carried out USA Study type Cluster RCT Aim of the study	Inclusion criteria Women undergoin and delivery unit. Exclusion criteria None reported.	ig CS on the h	igh-risk labour				personnel:No blinding ofpersonnel (HIGHrisk)Blinding ofoutcomeassessment:No blinding ofoutcome assessors(HIGH risk).Incompleteoutcome data:Outcomes arereported for allparticipants (LOWrisk)Selective reportingNo published trialprotocol is reported.(UNCLEAR risk)
PREVENTION To assess the impact of an increase in operating room temperature on neonatal and maternal hypothermia.							Other bias None identified (LOW risk)

Study dates Feb to July 2015. Source of funding Interventions Details Results Source of funding Sample size Interventions Details Results Fallis, W. M., Hamelin, K., Symonds, J., Wang, X., Maternal and newborn outcomes related to maternal warming during cesarean delivery, JOGNN - Journal of Obstetric, Gynecologic, & Neonatal Nursing, 35, 324-31, 2006 N=62 Interventions Details Results Forced air-warming group: an able size Interventions Details Results Characteristics Forced air-warming group: 10/32 (are group) n=32 Shivering was recorded on a 4-point scale on a bivering seavere Critical outcomes: Shivering score ≥ 1 (are group) n=30 Characteristics Forced air- warming blanket maternal points. final cral temperature at different time points. change in oral temperature from dair-warming group: -0.7 ± 0.4 °C control group: -0.7 ± 0.4 °C control group: -0.8 ± 0.5 °C themal women undervent	udy details	Participants			Interventions	Methods	Outcomes and Results	Comments
fundingNone reported.InterventionsDetailsResultsFallis, W. M., Hamelin, K., Symonds, J., Wang, X., Maternal and newborn outcomes related to maternal detatic, GOSN - JOGNN - JOGNN - Journal of Obstetric, Gynecologic, & Nursing, 35, 324-31, 2006N=62 n =32 forced air-warming groupInterventions porced air-warming groupDetailsResultsFallis, W. M., Hamelin, K., Symonds, J., Wang, X., maternal and newborn outcomesn=32 forced air-warming groupForced air-warming group: warming blanket was applied in mediately following placement of the spinal maternal essarean delivery, JOGNN - Journal of Obstetric, Gynecologic, & Nursing, 35, 30 ± 5Interventions porced air-warming group: standard careShivering was recorded on a 4-point scale 0-no shivering 3-severeCritical outcomes: Shivering was recorded on shivering 3-severeImage: the point scale operating room scale, with the description "worst in place until the worman left the operating room. Standard care: warmed cotton blankets were anaesthetic, other than that women underwentControl group: -0.7 ± 0.4°C Control group: -0.	b to July							
Full citationSample sizeInterventionsDetailsResultsFallis, W. M., Hamelin, K., Symonds, J., Wang, X., Maternal and newborn outcomes related to maternal delivery, JOGNN - Journal of Obstetric, Gynecologic, & Nursing, 35, 324-31, 2006N=62InterventionsDetailsResultsFallis, W. M., Hamelin, K., Symonds, J., Wang, X., Maternal and newborn outcomes related to maternal warming during cesarean delivery, JOGNN - Journal of Obstetric, Synocologic, & Nursing, 35, 324-31, 2006N=62Forced air-warming group maternal the points: final oral temperature at different time points: final oral temperature at different time points: final oral temperature at different time points: change in oral temperature following placement of the spinal anaesthetic. The warming unit was transit care group n=30DetailsResultsFallis, W. M., Hamelin, K., Warming during cesarean delivery, JOGNN - Journal of Obstetric, Synocologic, & Nursing, 35, 324-31, 2006N=62Forced air-warming group: 10/32 care group n=30Forced air-warming group: 10/32 Control group: 36.1 ± 0.4°CAge, years, mean ± SD30 ± 530 ± 530 ± 5Standard care warming temperature outcomesNo information was provided on the anaesthetic, other than applied in theForced air-warming group: -0.7 ± 0.4°C Maternal temperature from operating room. Standard care: warming temperature during temperature from anaesthetic, other than applied in theForced air-warming group: -0.7 ± 0.4°CMaternal temperature from control group: -0.7 ±	nding							
Hamelin, K., Symonds, J., Wang, X., Maternal and newborn outcomes related to maternal warming during Characteristics• n=32 forced air-warming group outcomes related to maternal warming during cesarean delivery, JOGNN - Journal of Obstetric, Gynecologic, & Neonatal Nursing, 35, 324-31, 2006• n=32 forced air-warming group standard caregroup: an upper body forced air- warming group timediately anaesthetic. The warming unit was turned to "high"on a 4-point scale 0=no shivering 1=mild 2=moderate 3=severeShivering score ≥ 1 Forced air-warming group: 10/32 Control group: 10/30 (Date and the points: final oral temperature (and departure from operating room)• n=30 standard careForced air- warming group n=32Standard care group n=30Thermal comfort was measured on a 0-10 scale, with the (43°C). It remained imaginable cold" for 0, No information was provided on the and "insufferably hot" for operating room.Shivering score ≥ 1 Forced air-warming group: 10/32 Control group: 10/30Hamelin, K., maternal warming during cesarean JOGNN - Journal of Obstetric, Gynecologic, & Neonatal Nursing, 35, 324-31, 2006Image and standard care group n=30Standard care group n=30Standard care group n=30Thermal comfort was measured on a 0-10 scale, with the operating room.Shivering score ≥ 1 points chall mediately severeAge, years, mean 324-31, 200630 ± 5 30	•	Sample size			Interventions	Details	Results	Limitations
JOGNN - Journal of Obstetric, Gynecologic, & Nursing, 35, 324-31, 2006Age, years, mean ± SDStandard care group n=30in place until the woman left the operating room."thermally neutral" for 5 and "insufferably hot" for 10.points: change in oral temperature (from arrival to departure from operating room)JOGNN - Journal of Obstetric, Gynecologic, & Nursing, 35, 324-31, 2006Age, years, mean ± SD30 ± 530 ± 530 ± 530 ± 530 ± 530 ± 530 ± 530 ± 5and "insufferably hot" for operating room.Forced air-warming group: -0.7 ± 0.4°C Control group: -0.8 ± 0.5°C	Fallis, W. M., Hamelin, K., Symonds, J., Wang, X., Maternal and newborn outcomes related to maternal warming during cesarean delivery, JOGNN - Journal of Obstetric,	 n=32 forced air-warming group n=30 standard care 			group: an upper body forced air- warming blanket was applied immediately following placement of the spinal anaesthetic. The warming unit was	on a 4-point scale 0=no shivering 1=mild 2=moderate 3=severe Thermal comfort was measured on a 0-10 scale, with the	Shivering score ≥ 1 Forced air-warming group: 10/32 Control group: 10/30 Important outcomes Maternal temperature at different time points: final oral temperature (on departure from operating room) Forced air-warming group: 36.1 ± 0.4°C	Other information <u>Risk of Bias</u> <u>assessed using the</u> <u>Cochrane ROB tool</u> Random sequence generation Methods state "participants were
Neonatal Nursing, 35, 324-31, 2006Age, years, mean ± SD30 ± 5warmed cotton blankets were applied in theprovided on the anaesthetic, other than that women underwentControl group: -0.8 ± 0.5°C Thermal comfort (until discharge from recovery room)			warming car group n=3	care group	(43°C). It remained in place until the woman left the operating room.	imaginable cold" for 0, "thermally neutral" for 5 and "insufferably hot" for 10.	Maternal temperature at different time points: change in oral temperature (from arrival to departure from operating room)	assigned to the control or intervention group based on block
	onatal rsing, 35,	• • •	30 ± 5	30 ± 5	warmed cotton blankets were applied in the	provided on the anaesthetic, other than that women underwent	Control group: -0.8 ± 0.5°C <u>Thermal comfort (until discharge from</u> <u>recovery room)</u>	further details are provided (UNCLEAR risk)
Ref Id Weight, kg, mean ± SD 87.7 ± 17.5 82.5 ± 12.3 operating room as per usual routine on an as-needed basis. spinal anaesthesia, with the exception of one woman who underwent epidural anaesthesia. Insufficient data to assess (graphical representation only). Reported as higher thermal comfort scores in the intervention arm at 30, 45 and 60 minutes. Country/ies Country/ies <td< td=""><td>7079</td><td></td><td>87.7 ± 17.5</td><td>82.5 ± 12.3</td><td>per usual routine on an as-needed</td><td>the exception of one woman who underwent</td><td>representation only). Reported as higher thermal comfort scores in the intervention arm at 30, 45 and 60 minutes.</td><td>Allocation concealment Group allocation was maintained in numbered opaque envelopes (LOW</td></td<>	7079		87.7 ± 17.5	82.5 ± 12.3	per usual routine on an as-needed	the exception of one woman who underwent	representation only). Reported as higher thermal comfort scores in the intervention arm at 30, 45 and 60 minutes.	Allocation concealment Group allocation was maintained in numbered opaque envelopes (LOW

Study details	Participants	Interventions	Methods	Outcomes and Results	Comments
study was carried out Canada	Thermal comfort at baseline, mean ± SD4.0 ± 1.64.1 ± 1.5				Blinding of participants: No information was provided (UNCLEAR risk)
Study type RCT	kg kilogram; SD standard deviation				Blinding of personnel: No information was provided (UNCLEAR risk)
Aim of the study PREVENTION To compare forced air-	Low-risk, pregnant women 18 years or older ≥37 weeks' gestation elective CS				Blinding of outcome assessment: No information was provided (UNCLEAR risk).
warming with standard care, in the prevention of hypothermia and shivering.	Exclusion criteria Taking any mediation (except prenatal vitamins) High-risk pregnancy				Incomplete outcome data: Outcomes are reported for all participants (LOW risk) Selective reporting
Study dates Nov 2003 to July 2004.					No published trial protocol is reported. (UNCLEAR risk) Other bias None identified (LOW risk)
funding Grant from Health					
Sciences Centre Foundation. Equipment was donated by Associated Health Systems					

Study details	Participants			Interventions	Methods	Outcomes and Results	Comments
Inc and Alaris Medical.							
Full citation	Sample size			Interventions	Details	Results	Limitations
Grant, E. N., Craig, M. G., Tao, W., McIntire, D. D., Leveno, K. J., Active Warming during Cesarean Delivery: Should We SCIP It?, American	raig, M. G., ao, W., IcIntire, D. D., eveno, K. J., ctive Warming uring esarean elivery: hould We CIP It?, merican purnal of	Warming group: A PerfecTemp warming mattress was used, and set to 37°C. Standard care: participants received a heat retaining "tinfoil" cap, warmed blankets and warmed IV and interstep fluide	was used to assign the treatment group on different weeks. (only reported bladder temper place) Important ou Maternal temper points (end of bladder cathet Mattress warm	Critical outcomes: Incidence of hypothermia <36°C Mattress warmed group: 88/131 Control group: 105/131 (only reported for women in whom a bladder temperature sensor was in place) Important outcomes Maternal temperature at different time points (end of surgery, measured with bladder catheter) Mattress warmed group: 35.9 ± 0.5 °C (n=131)	Other information <u>Risk of Bias</u> <u>assessed using the</u> <u>Cochrane ROB tool</u> Random sequence <u>generation</u> Computer generated list (LOW		
Journal of Perinatology, 32, 933-8, 2015	Age, years ≤ 15, n (%)	rs ≤ 15, n 1 (0) 0 (0)	0 (0)	irrigation fluids.		Control group: 35.7 ± 0.5 °C (n=131) <u>Maternal temperature at different time</u> <u>points (arrival in recovery room,</u> <u>measured orally)</u> Mattress warmed group: 36.3 ± 0.6 °C (n=243)	risk) Allocation concealment Allocation was on a
Ref Id 659538	Age, years ≥ 35, n (%)	43 (18)	53 (22)				weekly basis (HIGH risk) Blinding of participants:
Country/ies where the study was carried out	BMI, kg/m², ≥ 35, n (%)	86 (35)	79 (33)			Control group: 36.3 ± 0.6 °C (n=241) <u>Wound infection</u> Mattress warmed group: 4/243 Control group: 1/241	Trial described as "open" (HIGH risk) Blinding of personnel:
USA	Neuraxial anaesthesia, n (%)	235 (97)	232 (96)				Trial described as "open" (HIGH risk) Blinding of
Study type				J			outcome assessment:
Cluster RCT							Trial described as
Aim of the study PREVENTION	Inclusion criteria All women presenting Monday and 3pm on I period, within the desi (2 out of a possible 7	Friday during tl ignated operat	he study				"open" (HIGH risk) Incomplete outcome data: Outcomes are not reported for some participants - only women with a

Study details	Participants	Interventions	Methods	Outcomes and Results	Comments
To assess whether use of a warming mattress decreases the incidence of hypothermia in women undergoing CS.	Exclusion criteria No exclusions.				bladder temperature sensor are included for the outcomes hypothermia and temperature at the end of surgery. Bladder temperature sensors were only used if women did not already have a
Study dates					urinary catheter on arrival at the
January to June 2012					operating room. It is unclear whether all women were included in the
Source of funding					follow up for wound infection. (HIGH risk)
Center for Translational Medicine, National Institute of Health/National Center for Advancing Translational Sciences.					Selective reporting No published trial protocol is reported. (UNCLEAR risk) Other bias. None identified (LOW risk)
Full citation	Sample size	Interventions	Details	Results	Limitations
Hong, J. Y., Lee, I. H., Comparison of the effects of intrathecal morphine and pethidine on shivering after Caesarean	 N=120 n=30 bupivacaine alone (B) n=30 bupivicaine + 0.1mg morphine (BM0.1) n=30 bupivacaine + 0.2mg morphine (BM0.2) 	Combined spinal- epidural anaesthesia was administered with the following medications: B group: 8-10mg of 0.5% bupivacaine	Before anaesthesia, participants were given IV lactated Ringer's solution 15ml/kg at room temperature. The operating room was maintained at 23-25°C. Shivering was rated by an independent	Critical outcomes: Incidence of shivering (definition not stated, presumed to equate to shivering score ≥ 1) B group: 7/30 BM0.1 group: 5/29 BM0.2 group: 4/30 BP group: 1/30 Important outcomes	Other information Risk of Bias assessed using the Cochrane ROB tool

Study details	Participants	Participants				Interventions	Methods	Outcomes and Results	Comments
delivery under combined- spinal epidural anaesthesia, Anaesthesia, 60, 1168-72,	(BP)			BM0.1: 8-10mg of 0.5% bupivacaine plus 0.1mg morphine BM0.2: 8-10mg of 0.5% bupivacaine	assessor according to the following scale: 0=no shivering 1=piloerection or peripheral vasoconstriction but no	Maternal temperature at different time points: Insufficient information - data represented graphically only.	Random sequence generation No information was provided (UNCLEAR risk) Allocation		
2005 Ref Id		B n=30	BM0.1 n=30	BM0.2 n=30	BP n=30	plus 0.2mg morphine BP: 8-10mg of	visible shivering 2=muscular activity in only one muscle group		concealment Sealed envelope method (LOW risk)
659542	Age, years, mean ± SD	31.3 ± 4.5	30.5 ± 3.2	29.7 ± 1.8	30.8 ± 4.3	0.5% bupivacaine plus 10mg pethidine	3=muscular activity in more than one muscle group		Blinding of participants: No information was
Country/ies where the study was carried out	Weight, kg, mean ± SD	64.8 ± 4.0	68.1 ± 6.1	66.9 ± 4.7	65.2 ± 7.1		4=shivering involving the whole body		provided (UNCLEAR risk) Blinding of personnel:
South Korea	kg kilogram; SD standard deviation					1			No information was provided
Study type	Inclusion criteria						UNCLEAR risk) Blinding of outcome		
RCT	Elective CS u ASA physical			spinal-epi	dural				assessment: No information was provided
Aim of the study	Exclusion cr	iteria							(UNCLEAR risk) Incomplete outcome data:
PREVENTION To compare the anti-shivering effect of morphine and pethidine when added to spinal anaesthesia.	Contra-indica Allergy to stud Severe obesi Pre-eclampsi Placenta prae Diabetes	dy medi ty a		anaesthes	sia				Outcomes are reported for all participants (LOW risk) Selective reporting No published trial protocol is reported. (UNCLEAR risk) Other bias
Study dates									None identified (LOW risk)

Study details	Participants		Interventions	Methods	Outcomes and Results	Comments
Source of funding						
Not reported						
Full citation	Sample size		Interventions	Details	Results	Limitations
Horn, E. P., Bein, B., Steinfath, M., Ramaker, K., Buchloh, B., Hocker, J., The incidence and prevention of hypothermia in newborn	 n=19 assigned to active forced-air warming n=21 assigned to control 		forced air-cover (Level 1 Snuggle Warm [®] Upper Body Blanket) was positioned over the	blinded to treatment allocation.	Critical outcomes: Incidence of hypothermia < 36°C after 20-minute bonding Intervention group: 1/19 Control group: 10/21 Shivering score ≥ 1 after 20-minute bonding Intervention group: 0/19 Control group: 5/21 Important outcomes	Risk of Bias assessed using the Cochrane ROB tool Random sequence generation Coin toss (HIGH risk) Allocation concealment No information
bonding after cesarean delivery: a randomized		Active forced air-warming n=19	was set to "high	Participants received 30mL sodium citrate oral	Maternal core temperature at start of surgery Intervention group: 36.4 ± 0.5 °C Control group: 36.7 ± 0.5 °C	provided (UNCLEAR risk) Blinding of participants:
controlled trial,	Age, years, mean ± SD	31 ± 5	participants were	Spinal anaesthesia was	Maternal core temperature at start of	No
Anesthesia & Analgesia, 118, 997-1002, 2014	Weight, kg, mean ± SD	90 ± 16	covered with a cotton blanket taken from a 40°C	performed with 1.4 to 1.6 mL of hyperbaric bupivacaine and 5µg of	Intervention group: 36.4 ± 0.4 °C Control group: 36.5 ± 0.5 °C	information was pro vided (UNCLEAR risk)
Ref Id	Height, cm, mean ± SD	166 ± 7	heating cabinet.	sufentanil. No IV opioids were administered.	Maternal core temperature after 20- minute bonding	Blinding of personnel:
387354 Country/ies where the	Operating room temperature, °C, mean ± SD	22.9 ± 0.7		Outcome measurement: Core temperature was recorded using a sublingual temperature	Intervention group: 36.4 ± 0.4 °C Control group: 36.0 ± 0.5 °C <u>Thermal comfort at start of surgery</u> Intervention group: 0 ± 9 mm Control group: -4 ± 8 mm	No information was pro vided (UNCLEAR risk) Blinding of
study was carried out	SD, standard deviation; kg, kilog centimetre	jram; cm,		probe (Temp-Plus II, Model 2080, Alaris™). Hypothermia was	<u>Thermal comfort at start of bonding</u> Intervention group: 2 ± 12 mm Control group: -6 ± 9 mm	outcome assessment: No
Germany Study type	Inclusion criteria			defined as < 36°C. Shivering was graded using the following	<u>Thermal comfort after 20-minute</u> <u>bonding</u> Intervention group: 7 ± 10 mm	information was pro vided (UNCLEAR risk)
Randomised controlled trial.	Women aged above 18 years ol	d		scale: 0=no shivering; 1=intermittent, low intensity shivering; 2=moderate shivering;	Control group: -9 ± 10 mm	Incomplete outcome data: Outcomes are provided for all

Study details	Participants	Interventions	Methods	Outcomes and Results	Comments
Aim of the study PREVENTION To assess whether active forced-air warming prevents hypothermia in women undergoing planned caesarean section under spinal anaesthesia.	Exclusion criteria Classified as American ASA physical status > III CS planned under general anaesthesia Week of gestation <36 and >42 Placenta previa or abruption Meconium stained amniotic fluid Chorioamnionitis Any abnormalities in cardiotocography		and 3=continuous, intense shivering. Thermal comfort was assessed using a 100- mm visual analog scale of -50 mm=worst imaginable cold; 0mm=thermally neutral; and +50mm=insufferably hot.		participants (LOW risk) Selective reporting Published trial protocol registered and main outcomes reported (LOW risk) Other bias None identified (LOW risk) Other information
Study dates February to April 2013.					
Source of funding Department of Anesthesiology and Intensive					
Care Medicine. Full citation	Sample size	Interventions	Details	Results	Limitations
Horn, E. P., Schroeder, F., Gottschalk, A., Sessler, D. I., Hiltmeyer, N.,	 N=30 n=15 assigned to forced-air heating 	Forced-air cover group: the cover (Bair Hugger; Augustine Medical) was positioned	Randomisation method was by computer- generated random number sequence. Group assignments	Critical outcomes: <u>Shivering score ≥ 1</u> Intervention group: 2/15 Control group: 9/15 Important outcomes	Risk of Bias assessed using the Cochrane ROB tool Random sequence generation

Study details	Participants			Interventions	Methods	Outcomes and Results	Comments
Standl, T., Schulte am Esch, J., Active warming during cesarean	n=15 assigned to control Characteristics			over the upper body 15 minutes before insertion of the epidural catheter; a Model	sequentially numbered opaque envelopes. Blinding of participants was not reported (likely	Maternal temperature at the end of surgery Intervention group: 37.1 ± 0.4 °C Control group: 36.0 ± 0.5 °C Thermal comfort after 15 minutes of	Computer- generated random number sequence (LOW risk) Allocation
Ref Id ± SD		Forced air- warming n=15	Control n=15	501 warmer was set to "high". Control group: participants were covered with a single cotton blanket.	sensation of heat from	<u>treatment</u> Intervention group: 63 ± 11 mm Control group: 52 ± 9 mm	concealment Sequentially numbered opaque envelopes (LOW
	Age, years, mean ± SD	33 ± 4	31 ± 5				risk) Blinding of participants: No information was
387355 Country/ies where the	Weight, kg, mean ± SD	79 ± 9	81 ± 14		Participants received 150 mg of oral ranitidine 2h before surgery. All fluids were warmed to		provided (UNCLEAR risk) Blinding of personnel:
study was carried out USA	Height, cm, mean ± SD	165 ± 9	169 ± 6		37°C. Epidural anaesthesia was performed with doses of		No information was provided (UNCLEAR risk) Blinding of
Study type	SD, standard deviat centimetre.	standard deviation; kg, kilogram; cm, imetre.			4mL ropivacaine without epinephrine. Participants were not given opioids. Outcome		outcome assessment: No information was
Randomised controlled trial.	Inclusion criteria Aged above 18				measurement: Core temperature was recorded using a Mon-a- Therm thermocouples in the tympanic membrane. Shivering was graded using the following		provided (UNCLEAR risk) Incomplete outcome data: Outcomes are reported for all participants (LOW
Aim of the study	Exclusion criteria						
PREVENTION To assess whether forced- air cover prevents hypothermia in women undergoing elective caesarean section with	TION brced- brced- hia in 19 0 1 1 1 10 10 10 10 10 10 10 10 10 10 1				scale: 0=no shivering; 1=intermittent; 2 moderate shivering; and 3=continuous intense shivering. Thermal comfort was assessed using a visual analogue scale of 0mm= worst imaginable cold; 50 mm= thermally		risk) Selective reporting No published trial protocol is reported (UNCLEAR risk) Other bias None identified (LOW risk)

Study details	Participants	Interventions	Methods	Outcomes and Results	Comments
epidural anaesthesia.			neutral; 100 mm= insufferably hot.		Other information
Study dates					
Not reported (publication date 2002).					
Source of funding					
Augustine Medical, the Joseph Drown Foundation, and the Commonwealth of Kentucky Research Challenge Trust Fund. Mallinckrodt donated the thermocouples used.					
Full citation	Sample size	Interventions	Details	Results	Limitations
Jorgensen, H. S., Bach, L. F., Helbo-Hansen, H. S., Nielsen, P. Aa, Warm or cold saline for volume preload before spinal anaesthesia for caesarean section?,	 N=120 n= 60 assigned to warm saline n= 60 assigned to control n=7 withdrawn from study due to selection criteria/ protocol violation or because of failed spinal anaesthesia)	Warm saline group: participants received warm 0.9% saline for i.v. volume preload (20 mL/kg before the 15 minutes preceding spinal injection) and maintenance (10 mL/kg before the	Randomisation method was by computer- generated random number sequence. Group assignments were contained in envelopes. Blinding of participants was not reported (likely to be impossible due to the sensation of heat).	Critical outcomes: <u>Shivering score ≥ 1</u> Intervention group: 8/57 Control group: 14/56	Risk of Bias assessed using the Cochrane ROB tool Random sequence generation Computer generated list (LOW risk) Allocation concealment

Study details	Participants			Interventions	Methods	Outcomes and Results	Comments
International Journal of Obstetric Anesthesia, 9, 20-25, 2000	Characteristics			20 following spinal injection). Control group: participants received cold 0.9% saline. Blinding of study investigators was not reported. Anaesthesia: Participants received 2.7 mL of bupivacaine 0.5% with 8.0% dextrose (Marcaine spinal heavy 0.5%, ASTRA, Sweden) and IV bolus dose of ephedrine. Intrathecal opioids were not administered. Outcome measurement: Shivering was evaluated using 4-point verbal rating scale (absent,	investigators was not reported. Anaesthesia: Participants received 2.7 mL of bupivacaine 0.5% with 8.0% dextrose (Marcaine spinal heavy 0.5%, ASTRA, Sweden) and IV bolus dose of ephedrine. Intrathecal opioids were not administered. Outcome measurement: Shivering was evaluated		Group allocation was maintained in
		Warm saline n=57*	Control n=56 [*]				sequentially numbered envelopes (LOW risk) Blinding of participants: No information was provided (UNCLEAR risk) Blinding of personnel: No information was provided (UNCLEAR risk) Blinding of
Ref Id 931672	Age, years, mean ± SD	30.4 ± 4.7	29.9 ± 4.4				
Country/ies where the study was carried out Denmark	Weight, kg, mean ± SD	79.1 ± 10.7	79.5 ± 13				
	Height, cm, mean ± SD	167 ± 6	167 ± 6				
Study type	SD, standard deviation	i; kg, kilogram	n; cm,			Blinding of outcome	
Randomised controlled trial.	centimetre *Based on the N included after n=7 were withdrawn (see sample size section)				slight, moderate, severe).		assessment: No information was provided (UNCLEAR risk)
Aim of the	Inclusion criteria						Incomplete outcome data:
study PREVENTION To assess	Term pregnancy						Drop-outs accounted for <20% and reasons were provided (LOW risk)
whether warm saline prevents	Exclusion criteria						Selective reporting No published trial
shivering in women undergoing elective CS with spinal anaesthesia.	Pre-eclampsia Arterial hypertension Multiple pregnancy						protocol is reported (UNCLEAR risk) Other bias None identified (LOW risk)
Study dates							Other information

Study details	Participants			Interventions	Methods	Outcomes and Results	Comments	
Not reported (publication date 2000).								
Source of funding								
Odense University Hospital.								
Full citation	Sample size			Interventions	Details	Results	Limitations	
Munday, J., Osborne, S., Yates, P., Sturgess, D., Jones, L., Gosden, E., Preoperative Warming Versus no Preoperative Warming for Maintenance of Normothermia in Women Receiving Intrathecal Morphine for Cesarean Delivery: A Single-Blinded, Randomized Controlled Trial, Anesthesia and Analgesia, 126, 183-189, 2018 Ref Id	 N=50 n=25 assigned to prewarming n=25 assigned to control Characteristics				Prewarming: Participants received 20 minutes of forced air warming (Coccoon™) set to 43°C. Control: participants	Randomisation schedule was computer generated with fixed-size blocks. Group assignments were contained in sequentially numbered opaque envelopes. Participants were not blinded to	Shivering score ≥ 1	Risk of Bias assessed using the Cochrane ROB tool Random sequence generation Randomisation schedule was computer– generated, utilising
		Prewarming n=25	Control n=25	P- value	received no active preoperative	group allocation. Outcome assessors	Thermal comfort Intervention group: 5.4 mm (95% CI	fixed-size blocks (LOW risk)
	Age, years, median (range)	31 (23-41)	36 (19- 40)	NS	warming during the admission and preoperative period.	were blinded to group allocation. Anaesthesia: Participants received spinal anaesthesia (or combined spinal and epidural). No opioids were provided via the epidural catheter. Participants received 2.2 to 2.4 hyperbaric 0.5% bupivacaine, intrathecal morphine 100 mcg, and intrathecal fentanyl 15 to 20 mcg. Standard care:	5.5)	Allocation concealment Group assignments were contained in sequentially numbered opaque envelopes (LOW risk) Blinding of participants: Participants were aware of treatment allocation (HIGH risk) Blinding of personnel:
	BMI, kg/m², median (range)	22.9 (16.2- 38.2)	23.8 (17.6- 40.3)	NS				
		21.4 (20.20- 23)	21.5 (20.6- 22.6)	NS				

Study details	Participants	Interventions	Methods	Outcomes and Results	Comments
911034	NS, not significant; kg, kilogram; m ² , square		All participants received IV fluid warmed to		Personnel were
Country/ies	metre; cm, centimetre		38.5°C (via Biegler™		aware of treatment allocation (HIGH
where the study was	Inclusion criteria		fluid warmer) and were covered with a cotton		risk) Blinding of
carried out			blanket and surgical		outcome
Australia	Singleton term pregnancy		drapes. Outcome		assessment: Outcome assessors
Study type	Exclusion criteria		measurement: Maternal temperature		were blinded to treatment allocation
			was measured with a		(LOW risk)
Randomised controlled trial.	Known allergy to morphine Known impaired thermoregulation or thyroid		calibrated Genius™ aural canal thermometer		Incomplete outcome data:
	disorders		and a Mon-a-Therm™		Outcomes are
Aim of the	Vascular disease Poor cutaneous perfusion		indwelling urinary catheterization at		reported for all participants (LOW
study	ASA score >II		baseline, pre-spinal,		risk)
PREVENTION	Previous history of preeclampsia/ eclampsia Planned ICU admission		post-spinal, every 15 minutes and at the end		Selective reporting Published trial
To assess whether	Tympanic membrane/ aural canal that was not visible on otoscopy		of the procedure, on		reported all main
preoperative	Baseline temperature ≥37°C		arrival to PACU, and every 15 minutes until		outcomes (LOW risk)
warming reduces the			ready for discharge from PACU.		Other bias None identified
incidence of			Thermal comfort was		(LOW risk)
hypothermia in women			measured using a 100mm Visual Analogue		
undergoing			Scale (VAS).		Other information
elective CS receiving			Shivering was assessed via a three-point scale.		
intrathecal morphine.			···· - ····		
norphine.					
Study dates					
-					
February 2015 to February					
2016.					

Study details	Participants				Interventions	Methods	Outcom	es and I	Results		Comments
Source of funding PNAQ, Mater Nursing Research Centre, Queens land University of Technology, individual funding (Dr David Sturgess).											
Full citation Paris, L. G., Seitz, M., McElroy, K. G., Regan, M., A randomized controlled trial to improve outcomes utilizing various warming techniques	Sample size N=226 • n=73 assigned to warmed IV fluids • n=77 assigned to warmed under body pad • n=76 assigned to usual care Characteristics				Interventions Warmed IV fluids group: participants received IV fluids warmed to 41°C. Warmed under body pad group: participants received IV fluids at room temperature and were placed over a standard	generated. Group assignments were	Results Critical outcomes: Incidence of hypothermia <36.0°C (postpartum) Warmed IV fluids group: 14/73 Warmed under body pad: 10/77 Control group: 12/76 Estimated blood loss Warmed IV fluids group: 826 ± 156.09 mL Warmed under body pad: 788.89 ±			Limitations <u>Risk of Bias</u> <u>assessed using the</u> <u>Cochrane ROB tool</u> Random sequence generation Randomisation was performed with the Research Randomizer website (LOW risk) Allocation	
during cesarean birth, JOGNN - Journal of Obstetric, Gynecologic, &		Warmed IV fluids n=73 Warmed under Control body pad n=73		-	a foam warming	not blinded to treatment allocation. Anaesthesia: Not reported Standard of care:	239.60 mL Control group: 783.80 ± 199.78 mL Important outcomes Maternal temperature at different time points:			concealment Group assignments were contained in sealed envelope (LOW risk)	
Neonatal Nursing, 43, 719-28, 2014	Age, years, mean ± SD	31.93 ± 5.35	32.44 ± 5.29	30.87 ± 4.37	set at 40.3°C. Control group: participants	Maternal comfort measures were applied as per standard of care	Time points	Warm ed IV fluid	Warmed under body pad	Control	Blinding of participants: Not blinded (HIGH
Ref Id 609109 Country/ies	BMI kg/m², mean ± SD	32.43 ± 6.34	32.18 ± 6.31	32.73 ± 6.60	received IV fluids at room temperature and received standard hospital linens or mattresses.	or as follows: lower extremities were covered with a warm blanket and applied across the participant's chest. Those	Operati ng room,	s n=73 36.5 ± 0.30	36.47 ± 0.23	36.35 ±0. 35	risk) Blinding of personnel: Not blinded (HIGH risk)
where the					mattrosos.	participants who were	10011,				

Study details	Participants	Interventions	Methods	Outcomes and Results	Comments	
study was carried out USA	Inclusion criteria Planned singleton caesarean birth.		cold/shivered also received rescue blankets. If complaints of shivering continued after	°C, mean ± SD	Blinding of outcome assessment: Not blinded (HIGH	
Study type Randomised controlled trial. Aim of the study	Exclusion criteria Those who did not received postoperative Duramorph or planned postpartum tubal ligation during CS		15 minutes, participants were covered with a forced warm air blanket set to medium. Outcome measurement: Maternal temperature was recorded from the temperature sensing Ealow cathotors	PACU, °C, 36.13 36.24 ± 35.91 ± mean ± ± 0.37 0.37 0.45 SD Post partum, 26.48 26.52 ± 0 25.55 ±	risk) Incomplete outcome data: Outcomes were reported for all participants (LOW risk) Selective reporting No published trial protocol is constant	
PREVENTION To evaluated whether different warming techniques prevent hypothermia in women undergoing caesarean section.			Foley catheters. Hypothermia was defined as <36.0°C. The estimated blood loss was extracted from the chart.	°C, 36.48 36.53 ±0. 35.55 ± mean ± ± 0.49 46 0.60	protocol is reported (UNCLEAR risk) Other bias None identified (LOW risk) Other information	
Study dates April 2011 to February 2012.						
Source of funding Medline industries donated the Warming Pad and						

Study details	Participants	Interventions	Methods	Outcomes and Results	Comments
temperature sensing Foley catheters.					
Full citation	Sample size	Interventions	Details	Results	Limitations
Roy, J. D., Girard, M., Drolet, P., Intrathecal meperidine decreases shivering during cesarean delivery under spinal anesthesia, Analgesia, 98, 230-4, table of contents, 2004 Ref Id 388164 Country/ies where the study was carried out Canada Study type RCT Aim of the study PREVENTION	n=40; 20 per group Characteristics Age mean(SD): intervention 31 (5)years; control 32 (6) years Gestational age: intervention 39 (1); control 38 (2) weeks Surgery time: intervention 59 (18)mins; control 53 (15)mins Inclusion criteria parturients (ASA physical status I or II) scheduled for nonemergent cesarean delivery under spinal anesthesia were enrolled Exclusion criteria Parturients with contraindications to regional anesthesia, allergy to the study medication, a height <152 cm, or severe preeclampsia	morphine 0.15 mg, PLUS meperidine (0.2 mg/kg) Control - hyperbaric bupivacaine (0.75%; 10.5 mg),	Patients were randomly divided into two groups by random drawing of sealed envelopes. Medication was prepared by an anesthesiologist not involved in the study. All therapeutic interventions were standardized. Before the spinal anesthesia was performed, patients were placed under standard monitoring and received IV lactated Ringer's solution 15 mL/kg During anesthesia, oxygen was given, and patients were covered with drapes but not actively warmed. All fluids were warmed to 37°C. Spinal anesthesia was performed in the sitting position at the L3-4 interspace with a midline approach by using a 27- gauge Whitacre needle. After spinal injection, parturients were placed supine with left uterine displacement.	incidence of shivering: meperidine n=9/20; saline n=17/20; P<0.02	RoB Selection bias (Random sequence generation) LOW RISK Selection Bias (Allocation concealment) LOW RISK Performance bias (Blinding of participants and personnel) LOW RISK Detection bias (Blinding of outcomes) HIGH RISK Attrition bias (incomplete outcome data) LOW RISK Reporting bias (selective reporting) UNCLEAR Other biases NONE IDENTIFIED

Study details	Participants	Interventions	Methods	Outcomes and Results	Comments
determine whether meperidine (0.2 mg/kg), added to a bupivacaine and morphine spinal mixture, decreases the incidence and intensity of shivering during spinal anesthesia for cesarean delivery.					
Not reported					
Source of funding					
Full citation	Sample size	Interventions	Details	Results	Limitations
Sutherland, J., Seaton, H., Lowry, C., The influence of epidural pethidine on shivering during lower segment caesarean section under epidural anaesthesia,	 N=94 n=47 assigned to pethidine n=47 assigned to control Characteristics Not reported	Pethidine group: participants received 5 ml of pethidine 25 mg preservative-free in saline in addition to the anaesthesia. Control group: participants received 5 ml of saline solution in	Randomisation or allocation method was not reported. Outcome assessors were blinded to treatment allocation. Anaesthesia: Premedication was not provided. Epidural anaesthesia was established with bupivacaine 0.5% with adrenaline 1:200000	Critical outcomes: <u>Shivering score ≥ 1</u> Intervention group: 5/47 Control group: 17/47	In order to establish epidural anaesthesia, n=7 received lignocaine 2% with adrenaline in combination with bupivacaine 0.5% with adrenaline. Of these participants, n=4 received additional saline and n=3 pethidine.

Study details	Participants	Interventions	Methods	Outcomes and Results	Comments
Anaesthesia & Intensive Care, 19, 228-32, 1991 Ref Id 659592 Country/ies where the study was carried out Australia Study type Randomised controlled trial. Aim of the study PREVENTION To assess whether pethidine prevents shivering in women undergoing CS with epidural anaesthesia. Study dates Not reported (publication date 1991).	Inclusion criteria Not reported Exclusion criteria Known pethidine hypersensitivity Opioid addiction Renal disease Gestational hypertension	addition to the anaesthesia.	with or withour lignocaine 2% to total 20-25 ml. No opioids or sedative agents were used. Outcome measurement: Evaluation of shivering took place after delivery, over a period of 10 minutes, at the time of mother-child bonding. Patient follow- up determined the patients' assessment of shivering (severe or not severe).		Other information Risk of Bias assessed using the Cochrane ROB tool Random sequence generation No information was provided (UNCLEAR risk) Allocation concealment No information was provided (UNCLEAR risk) Blinding of participants: No information was provided (UNCLEAR risk) Blinding of personnel: No information was provided (UNCLEAR risk) Blinding of personnel: No information was provided (UNCLEAR risk) Blinding of outcome assessment: Outcome assessors were blinded to treatment allocation (LOW risk) Incomplete outcome data: Results were reported for all participant (LOW risk) Selective reporting

Study details	Participants	s			Interventions	Methods	Outcomes and Results	Comments
Source of funding Not reported.								No published trial protocol is provided (UNCLEAR risk) Other bias None identified (LOW risk)
Full citation Woolnough,M., Allam,J., Hemingway,C., Cox,M., Yentis,S.M., Intra-operative fluid warming in elective caesarean section: a blinded randomised controlled trial, International Journal of Obstetric Anesthesia, 18, 346-351, 2009 Ref Id 61155 Country/ies where the study was carried out UK	• n=2	25 assigned t 25 assigned t 25 assigned t atics Room temperatur e n=25 34.8 ± 5.0 26.8 ± 6.9	o cabinet	Hotline [®] n=25 34.3 ± 4.7 25.1 ± 3. 5	participants received all intravenous fluids at room temperature with the Hotline® fluid warmer switched off. Cabinet: participants received all intravenous fluids stored in a warming cabinet (QED Scientific, Derbyshire, UK) set at 45°C and administered without further warming during infusion. Hotline®: participants received all intravenous fluids warmed during administration via Hotline® fluid	Outcome measurement: A separate investigator recorded the temperature and humidity and, at the same time points, the maternal thermal comfort and shivering. For measuring thermal comfort, the following numerical scale was	ResultsCritical outcomes:Shivering score ≥ 1 Room temperature: 11/25Cabinet: 9/25Hotline® : 7/25Important outcomesThermal comfort <4	Limitations Risk of Bias assessed using the Cochrane ROB tool Random sequence generation Computer generated list (LOW risk) Allocation concealment Group allocation was maintained in sequentially numbered envelopes (LOW risk) Blinding of participants: Participants were blinded to group allocation (LOW risk) Blinding of personnel: Personnel was blinded to group allocation (LOW risk) Blinding of personnel: Personnel was blinded to group allocation (LOW risk) Blinding of personnel: Personnel was blinded to group allocation (LOW risk) Blinding of
Study type	temperatur e °C,	24.2 ± 0.9	4	24.2± 0.8	warmer pre-set at 42°C.	used: 0= the worst imaginable cold, 5= comfortable [thermally		outcome assessment: Outcome assessors were blinded to

Study details	Participants	Interventions	Methods	Outcomes and Results	Comments
Randomised controlled trial.	mean ± SD		neutral], 10 = insufferably hot. Pain was scored from 0 (no pain) to 10 (worst		group allocation (LOW risk) Incomplete outcome data:
Aim of the study PREVENTION To assess whether the effect of warming	SD, standard deviation; kg, kilogram; m ² , square metre. Inclusion criteria Term uncomplicated singleton pregnancies.		imaginable pain). The investigator also assessed the degree of shivering as 0= no shivering, 1= mild, intermittent shivering, 2= intense, continuous shivering.		Outcomes were reported for all participants (LOW risk) Selective reporting No published trial protocol was reported (LOW risk)
intravenous fluids in women undergoing elective CS under combined	Exclusion criteria Preeclampsia/ eclampsia Pyrexia		Sinvoing.		Other bias None identified (LOW risk)
spinal-epidural anaesthesia reduced the incidence of shivering.	Drug therapy other than antacids and vitamins/ minerals Increased risk of intra-operative haemorrhage				Other information
Study dates No reported (publication date 2009).					
Source of funding					
Not reported (Hotline [®] sets were provided by Smiths Medical International).					

Study details	Participants		Interventions	Methods	Outcomes and Results	Comments
Full citation	Sample size		Interventions	Details	Results	Limitations
Workhoven, M. N., Intravenous fluid temperature, shivering, and the parturient, Anesthesia & Analgesia, 65, 496-8, 1986	• n=22 assigne	ed to warmed IV fluids ed to room temperature	Warmed IV fluid group: fluids were heated in a warming cabinet and administered immediately. Fluid temperatures were between 30.0°C and 33.9°C. Room temperature	assessors and personnel were blinded	Critical outcomes: Shivering score ≥ 1 Intervention group: 3/22 Control group:14/22 Important outcomes Maternal temperature at preoperative: Intervention group: 36.6°C (SD was not reported) Control group: 36.6°C (SD was not reported)	Risk of Bias assessed using the Cochrane ROB tool Random sequence generation Participants were assigned to each group on an alternating basis (HIGH risk)
Ref Id		Warmed IV fluids n=22	IV fluid group: fluids	Anaesthesia: Participants received 1L	Maternal temperature at postoperative: Intervention group: 36.1°C (SD was	Allocation concealment
388608 Country/ies	Age, years, mean*	27.8	en 20.0°C and 22.2°C.	of lactated Ringer's or Normosol-R solution over 10-15 minutes. 1 L	not reported) Control group: 36.3°C (SD was not reported)	Group assignment method was not reported (HIGH risk)
where the study was carried out	Weight, kg, mean*	73.3		of 2.5 or 5% dextrose was given at a rate according to blood		Blinding of participants: Not reported
USA	Height, cm, mean*	162.5		pressure. Epidural anaesthesia was performed with 17 to 22 mL of lidocaine 2%. Small doses of fentanyl, thiopental, or both were given Iv before and after birth.		(UNCLEAR risk) Blinding of
Study type	Kg, kilogram; cm, cent *SD was not reported	timetre				personnel: Not reported (UNCLEAR risk)
Randomised controlled trial.	Inclusion criteria					Blinding of outcome assessment:
Aim of the study	Term pregnant womer	n ASA class I or II		Standard care: Participants were covered with warm		Not reported (UNCLEAR risk) Incomplete
PREVENTION To assess whether warmed IV fluids prevents shivering in women undergoing elective CS with	Exclusion criteria Not reported			blankets. Outcome measurement: Definitions were not provided.		outcome data: Outcomes are reported for all participants (LOW risk) Selective reporting No published trial protocol is reported (UNCLEAR risk) Other bias

Study details	Participants				Interventions	Methods	Outcomes and R	esults		Comments
epidural anaesthesia.										None identified (LOW risk)
Study dates										Other information
Not reported (publication date 1986).										
Source of funding										
Full citation	Sample size				Interventions	Details	Results			Limitations
Yokoyama,K., Suzuki,M., Shimada,Y., Matsushima,T., Bito,H., Sakamoto,A., Effect of administration		ssigned to wassigned to co		d group	Warmed fluid group: the colloid was kept in a warmer for 3 days. The temperature was maintained at 41°C. It was taken out just before infusion and it was	generated schedule. Group assignments were not reported. Study was double-blind. Anaesthesia: Premedication was not	Maternal temperature at different time points			Risk of Bias assessed using the Cochrane ROB tool Random sequence generation Randomisation method was by computer-generated schedule (LOW risk
of pre-warmed intravenous fluids on the frequency of		Warmed fluid n=15	Control n=15	P- value	infused through IV	Participants received 1000 mL of hydroxy ethyl starch (HES) warm	Time points	Warmed fluid n=15	Control n=15	Allocation concealment Group assignments
hypothermia following spinal anesthesia for Cesarean	Age, years, mean ± SD	32 ± 6	34 ± 4	NS	warmer. Control: the colloid was kept in the operating room at	or at room temperature, according to randomisation schedule. Spinal anaesthesia was	Delivery, °C, mean ± SD	36.7 ± 0.3	36.2 ± 0.3	were not reported (UNCLEAR risk) Blinding of participants:
delivery, Journal of Clinical	Weight, kg, mean \pm SD 62 ± 7 59 ± 9 NS		NS	25°C.	performed with hyperbaric bupivacaine 12.5mg. No local	15 minutes*,°C, mean ± SD	36.6 ± 0.3	35.8 ± 0.3	Participants were blinded to treatment allocation (LOW	
Anesthesia, 21, 242-248, 2009 Ref Id	Height, cm, mean ± SD	156 ± 6	153 ± 6.5	NS		anaesthetics were administered through the epidural catheter. Standard care:	30 minutes*, °C, mean ± SD	36.5 ± 0.3	35.6 ± 0.3	risk) Blinding of personnel: Personnel were blinded to treatment

Study details	Participants	Interventions	Methods	Outcomes and Results	Comments
119984	SD, standard deviation; NS, not significant; kg, kilogram; cm, centimetre		No active warming device was used. A	45 minutes*,°C, mean ± SD 36.4 ± 0.2 0.3 35.5 ± 0.3	allocation (LOW risk)
Country/ies where the			reflective blanket was used to cover patient's		Blinding of outcome
study was carried out	Inclusion criteria		shoulders, upper extremities, and lower	*Minutes after delivery	assessment: Outcome assessors
Japan	Not reported		extremities. The operating room		were blinded to treatment allocation
Study type	Exclusion criteria		temperature was maintained at		(LOW risk) Incomplete
Randomised controlled trial.	Not reported		approximately 25°C. Outcome measurement: Measurement of core		outcome data: Outcomes are reported for all participants (LOW
Aim of the study			temperature was performed before colloid administration, epidural		risk) Selective reporting No published trial
PREVENTION			administration, birth and 15, 30m and 45 minutes		protocol is reported (LOW risk)
To assess whether pre-			after birth. The temperature was		Other bias None identified
warmed intravenous			recorded by personnel not aware of treatment		(LOW risk)
fluids prevents hypothermia in			allocation. Method was not reported.		Other information
women undergoing elective			Total blood loss was the sum of the quantity of		
caesarean delivery under			suctioned blood and the quantity of blood		
spinal anaesthesia.			absorbed by the gauze. The total amount included amniotic fluid.		
Study dates					
Not reported (publication date 2009).					

Study details	Participants			Interventions	Methods	Outcomes and F		Comments	
Source of funding									
Not reported.									
Full citation	Sample size			Interventions	Details	Results	Limitations		
Smith, Charles E, Fisgus, John R, Kan, Margaret, Lengen, Sarah K, Myles, Clifford, Jacobs, Dennis, Choi, Emil, Bolden,		N=67 intervention (Warmed fluids) n=35; control (room temperature fluids) n=32			Choice of anaesthetic technique was not dictated by protocol. Regional anaesthesia was either lumbar spinal or epidural anaesthesia, with the goal of obtaining t4-t6 level. Oxygen administered via	Incidence of hyperia for the second s	hotline	control	RoB Selection bias (Random sequence generation) UNCLEAR
	Characteristics			IV site via warmer using an 8cm extension. At end of surgery, fluid-		intra- operative <36 C	N=16/35 (46%)	N=24/32 (75%)	Selection Bias (Allocation concealment) UNCLEAR
Norman, Pinchak, Alfred C, Hagen, Joan F, Original	age: mean(SEM)	27(1) years	29 (1) years	warming tubing was disconnected, patient was	nasal cannula at 2L/min. Patients covered in a similar fashion with standard operating room	intra- operative <35.5 C	N=8/35 (22%)	N=10/32 (31%)	Performance bias (Blinding of participants and
-, Orginal Studies-Efficacy of IV Fluid Narming in Patients	ASA 1 ASA 2	2/35 (6%) 30/35 (86%)	0 26/32 (81%)	transported to the recovery room with an identical fluid administration as control patients.	blankets and surgical drapes. Operating temperature was set at 21 °C. No other warming device used. Radiant heat directed over the patient's trunk was used to treat mild	Shivering (post- intervention (hoth control (room ten	personnel) UNCLEAR Detection bias (Blinding of outcomes) LOW		
Undergoing Cesarean Section With Regional	ASA 3	3/35 (8%)	6/32 (19%)	Control: IV room- temperature fluids (20-22 °C)		Estimated blood blood or any bloo either group (N=0 Maternal temper points (mean[SE	(incomplete outcome data)		
Anesthesia- Does warming IV fluids result in higher core temperatures	Inclusion criteria women age>/= 18 years scheduled for c- section with regional anaesthesia				postoperative shivering and/or core temp <35.5 °C. IV meperidine was given for moderate-to- severe shivering that	core temp=tympani c		control	UNCLEAR Reporting bias (selective reporting UNCLEAR Other biases NON
and less ntraoperative, American Journal of	Exclusion criteria	3			caused patient discomfort or interfered with monitoring	intra-operative baseline	36.9 [0.1]	36.8 [0.1]	IDENTIFIED Other information
Anesthesiology, 27, 84-88, 2000 Ref Id	-		heter for labour			intra-operative lowest	36.0 [0.1]	35.5 [0.1]	

Study details	Participants	Interventions	Methods	Outcomes and		Comments	
1163170 Country/ies	 pre-op temperature of >/- 38 °C, or <35.5 °C 			intra-operative final	36.1 [0.1]	35.6 [0.1]	
where the study was carried out				post-op baseline	36.0 [0.1]	35.6 [0.1]	
USA Study type				post-op 30 mins	36.1 [0.1]	35.6 [0.1]	
RCT Aim of the				post-op 60 mins	36.2 [0.1]	35.8 [0.1]	
study PREVENTION test the hypothesis that use of warmed IV fluids compared with room temperature fluids, results in higher core temperature and a lower incidence of hyperthermia				post-op, discharge "post-op" is time recovery room In revMan, SD of SEM; SD=SE sqrt(n)=sqrt(35): sqrt(32)=5.66	has been us M*sqrt(n); ł	sed instead Hotline	
(<36 °C) in women undergoing c- section with regional anaesthesia Study dates							
Not reported							

Study details	Participants	Interventions	Methods	Outcomes and Results	Comments
Source of					
funding Not reported					

Appendix E – Forest plots

Forest plots for review question: What are the procedures to prevent and manage hypothermia and shivering in women having a caesarean birth in the preoperative, peri-operative and post-operative periods?

This section includes forest plots only for outcomes that are meta-analysed. Outcomes from single studies are not presented here, but the quality assessment for these outcomes is provided in the GRADE profiles in appendix F.

Active warming measures versus control

Comparison 1. Warmed IV fluids versus control

Critical outcomes

1.1 Incidence of hypothermia

	Warmed IV	fluids	Contr	ol		Risk Ratio	Risk Ratio
Study or Subgroup	Events	Total	Events	Total	Weight	M-H, Random, 95% CI	M-H, Random, 95% CI
Paris 2014	14	73	12	76	42.0%	1.21 [0.60, 2.45]	
Smith 2000	16	35	24	32	58.0%	0.61 [0.40, 0.92]	
Total (95% CI)		108		108	100.0%	0.81 [0.40, 1.64]	-
Total events	30		36				
Heterogeneity: Tau² = Test for overall effect:			1 (P = 0.	.08); l² =	= 67%		0.02 0.1 1 10 50 Favours Warmed IV fluids Favours Control

1.2 Incidence of shivering

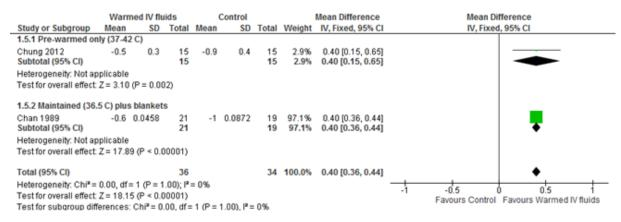
	Warmed IV f		Cont			Risk Ratio	Risk Ratio
Study or Subgroup	Events		Events	Total	Weight	M-H, Fixed, 95% Cl	M-H, Fixed, 95% Cl
1.2.1 Maintained war				50			_
Jorgensen 2000	8	57	14	56	18.9%	0.56 [0.26, 1.23]	
Smith 2000	11	35	10	32	14.0%	1.01 [0.49, 2.04]	
Woolnough 2009 Subtotal (95% CI)	16	50 142	11	25 113	19.6% 52.4%	0.73 [0.40, 1.32] 0.74 [0.50, 1.10]	•
Total events	35		35				-
Heterogeneity: Chi ² =	1.19, df = 2 (P :	= 0.55)	I²=0%				
Test for overall effect:	Z = 1.47 (P = 0	.14)					
1.2.2 Pre-warmed on	ly (37-42 C)						
Chung 2012	2	15	8	15	10.7%	0.25 [0.06, 0.99]	
Subtotal (95% CI)		15		15	10.7%	0.25 [0.06, 0.99]	
Total events	2		8				
Heterogeneity: Not ap	plicable						
Test for overall effect:	Z = 1.98 (P = 0	.05)					
1.2.3 Pre-warmed on	ly (30-34 C)						
Workhoven 1986	3	22	14	22	18.7%	0.21 [0.07, 0.64]	_
Subtotal (95% CI)		22		22	18.7%	0.21 [0.07, 0.64]	
Total events	3		14				
Heterogeneity: Not ap	plicable						
Test for overall effect:	Z = 2.75 (P = 0	.006)					
1.2.4 Maintained (36.	5 C) plus blank	ets					
Chan 1989	11	21	13	19	18.2%	0.77 [0.46, 1.27]	
Subtotal (95% CI)		21		19	18.2%	0.77 [0.46, 1.27]	
Total events	11		13				
Heterogeneity: Not ap	plicable						
Test for overall effect:	Z = 1.03 (P = 0	.30)					
Total (95% CI)		200		169	100.0%	0.59 [0.44, 0.80]	•
Total events	51		70				
Heterogeneity: Chi² =	8.35, df = 5 (P	= 0.14)	; I² = 40%	,			0.02 0.1 1 10
Test for overall effect:	Z = 3.40 (P = 0	.0007)					Favours Warmed IV fluids Favours Control
Test for subaroup diff	erences: Chi ² =	6.60	df = 3 (P :	= 0.09).	. ² = 54.5'	%	r avours wanned windus i avours control

1.3 Estimated blood loss

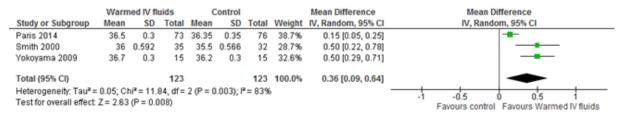
	Warm	ned IV fluid	ls		Control			Mean Difference	Mean Difference
Study or Subgroup	Mean	SD	Total	Mean	SD	Total	Weight	IV, Fixed, 95% CI	IV, Fixed, 95% CI
1.3.1 Maintained warr	ming (37-	42 C)							
Paris 2014 Subtotal (95% CI)	826	156.09	73 73	783.8	199.78	76 76	60.5% 60.5%	42.20 [-15.24, 99.64] 42.20 [-15.24, 99.64]	
Heterogeneity: Not ap	plicable								
Test for overall effect.	Z = 1.44 (F	P = 0.15)							
1.3.2 Pre-warmed on	ly (37-42 (C)							
Chung 2012	507	139	15	540	112	15	24.4%	-33.00 [-123.34, 57.34]	
Yokoyama 2009 Subtotal (95% CI)	946	398	15 30	1,122	424	15 30	2.3% 26.7%	-176.00 [-470.29, 118.29] -45.31 [-131.67, 41.04]	
Heterogeneity: Chi ^a = I Test for overall effect: 2			5); I² = 0	196					
1.3.3 Maintained (36.5	5 C) plus b	ankets							
Chan 1989 Subtotal (95% CI)	580 1	97.0508	21 21	610	204.8683	19 19	12.8% 12.8%	-30.00 [-154.85, 94.85] -30.00 [-154.85, 94.85]	-
Heterogeneity: Not ap Test for overall effect: 2		P = 0.64)							
Total (95% CI)			124			125	100.0%	9.55 [-35.11, 54.22]	+
Heterogeneity: Chi ² = Test for overall effect : Test for subgroup diffe	Z = 0.42 (F	P = 0.68)			0), I [#] = 37.0	%			-500 -250 0 250 500 Favours Warmed IV fluids Favours Control

Important outomes

1.5 Maternal (core) temperature change



1.6 Maternal temp (intra-op)



1.7 Maternal temp (post-op, baseline)

	Warm	ned IV fl	uids	0	ontrol			Mean Difference		Mea	n Difference		
Study or Subgroup	Mean	SD	Total	Mean	SD	Total	Weight	IV, Random, 95% CI		IV, Ra	ndom, 95% C	1	
Smith 2000	36	0.592	35	35.6	0.566	32	47.5%	0.40 [0.12, 0.68]					
Yokoyama 2009	36.6	0.3	15	35.8	0.3	15	52.5%	0.80 [0.59, 1.01]			-		
Total (95% CI)			50			47	100.0%	0.61 [0.22, 1.00]			•		
Heterogeneity: Tau ² = Test for overall effect:			•		-4	-2 Favours con	0 trol Favours	2 Warme	4 d IV fluids				

1.8 Maternal temp (post-op, 30 mins)

		ed IV flu			Control			Mean Difference	Mean Difference
Study or Subgroup	Mean	SD	Total	Mean	SD	Total	Weight	IV, Random, 95% CI	IV, Random, 95% CI
1.8.1 Maintained warr	ning (37	'-42 C)							
Smith 2000	36.1	0.592	35	35.6	0.566	32	47.5%	0.50 [0.22, 0.78]	
Subtotal (95% CI)			35			32	47.5%	0.50 [0.22, 0.78]	
Heterogeneity: Not app	licable								
Test for overall effect 2	2 = 3.53	(P = 0.0	004)						
1.8.2 Pre-warmed only	y (37-42	(C)							
Yokoyama 2009	36.5	0.3	15	35.6	0.3	15	52.5%	0.90 [0.69, 1.11]	_
Subtotal (95% CI)			15			15	52.5%	0.90 [0.69, 1.11]	•
Heterogeneity: Not app	licable								
Test for overall effect 2	2= 8.22	(P < 0.0	0001)						
Total (95% CI)			50			47	100.0%	0.71 [0.32, 1.10]	-
Heterogeneity: Tau ² =	0.06; Ch	i ² = 5.00), df = 1	(P = 0.0)	03); I ² =	80%			
Test for overall effect 2									-1 -0.5 0 0.5 1 Favours control Favours warmed IV
Test for subaroup diffe	rences:	Chi ² = f	5.00. df	= 1 (P =	0.03). (² = 80.0	0%		Favours control Favours warmed IV

1.9 Maternal temp (post-op, recovery room, 45+ mins)

	Warm	ed IV fl	uids	0	Control			Mean Difference	Mean Difference
Study or Subgroup	Mean	SD	Total	Mean	SD	Total	Weight	IV, Random, 95% CI	IV, Random, 95% CI
Paris 2014	36.13	0.37	73	35.91	0.45	76	34.7%	0.22 [0.09, 0.35]	
Smith 2000	36.2	0.592	35	35.8	0.566	32	31.5%	0.40 [0.12, 0.68]	_
Yokoyama 2009	36.4	0.2	15	35.5	0.3	15	33.8%	0.90 [0.72, 1.08]	
Total (95% CI)			123			123	100.0%	0.51 [0.05, 0.96]	
Heterogeneity: Tau ² =	0.15; Cł	ni [#] = 35.1	14. df=						
Test for overall effect	Z= 2.18	(P = 0.0	13)						 -1 -0.5 0 0.5 1 Favours control Favours Warmed IV fluids

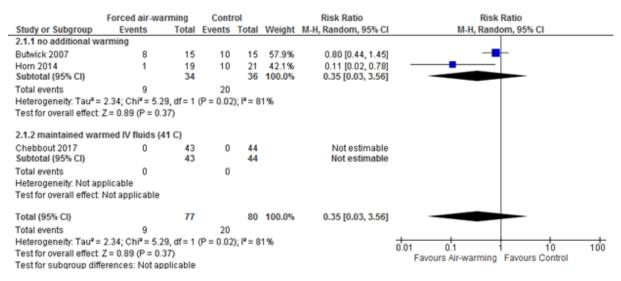
1.10 Maternal temp (post-op, discharge/postpartum)

	Warn	ned IV fl	uids	0	Control			Mean Difference	Mean Difference
Study or Subgroup	Mean	SD	Total	Mean	SD	Total	Weight	IV, Random, 95% CI	IV, Random, 95% CI
Paris 2014	36.48	0.49	73	35.55	0.6	76	52.1%	0.93 [0.75, 1.11]	-8-
Smith 2000	36.5	0.592	35	36.1	0.566	32	47.9%	0.40 [0.12, 0.68]	
Total (95% CI)			108			108	100.0%	0.68 [0.16, 1.20]	
Heterogeneity: Tau ² = Test for overall effect				-1 -0.5 0 0.5 1 Favours control Favours Warmed IV fluids					

Comparison 2. Forced air warming versus control

Critical outcomes

2.1 Incidence of hypothermia



2.2 Incidence of shivering

	Forced air-wa	rming	Contr	ol		Risk Ratio	Risk Ratio
Study or Subgroup	Events	Total	Events	Total	Weight	M-H, Fixed, 95% Cl	M-H, Fixed, 95% Cl
Butwick 2007	4	15	7	15	14.7%	0.57 [0.21, 1.55]	
Chung 2012	3	15	8	15	16.8%	0.38 [0.12, 1.15]	
Fallis 2006	10	32	10	30	21.7%	0.94 [0.46, 1.93]	_ _
Horn 2002	2	15	9	15	18.9%	0.22 [0.06, 0.86]	
Horn 2014	0	19	5	21	11.0%	0.10 [0.01, 1.70]	• • •
Munday 2018	3	25	8	25	16.8%	0.38 [0.11, 1.25]	
Total (95% CI)		121		121	100.0%	0.47 [0.30, 0.72]	◆
Total events	22		47				
Heterogeneity: Chi ² =	6.31, df = 5 (P =	0.28); l ²	= 21%				
Test for overall effect:	Z = 3.43 (P = 0.0)006)					0.01 0.1 1 10 100 Favours Air-warming Favours Control

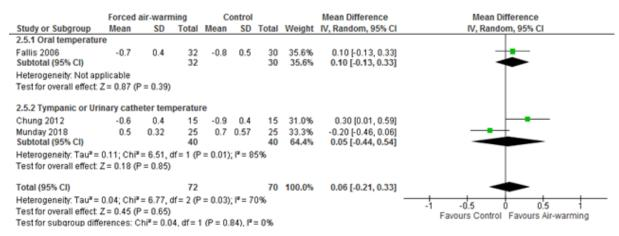
2.3 Estimated blood loss

	Forced a	ning	C	ontrol			Mean Difference	Mean Difference	
Study or Subgroup	Mean	SD	Total	Mean	SD	Total	Weight	IV, Fixed, 95% CI	IV, Fixed, 95% CI
2.3.1 no additional wa	rming								
Butwick 2007	674	183	15	640	123	15	23.0%	34.00 [-77.58, 145.58]	
Chung 2012	587	141	15	540	112	15	34.4%	47.00 [-44.13, 138.13]	
Subtotal (95% CI)			30			30	57.4%	41.80 [-28.78, 112.38]	
Heterogeneity: Chi ² = (0.03, df = 1	(P = 0.8)	36); I ^z =	0%					
Test for overall effect 2	Z=1.16 (P	= 0.25)							
2.3.2 maintained warr	med IV flui	ids (41 (.)						
Chebbout 2017	520	190	43	550	200	44	42.6%	-30.00 [-111.96, 51.96]	_
Subtotal (95% CI)			43			44	42.6%	-30.00 [-111.96, 51.96]	
Heterogeneity: Not app	plicable								
Test for overall effect 2	Z = 0.72 (P	= 0.47)							
Total (95% CI)			73			74	100.0%	11.23 [-42.26, 64.71]	
Heterogeneity: Chi# = 1	1.72, df = 2	P = 0.4	(2); I ² =	0%					
Test for overall effect 2		*							-100 -50 0 50 100
Test for subgroup diffe				(P = 0.	19), P	= 40.9	%		Favours Air-warming Favours Control

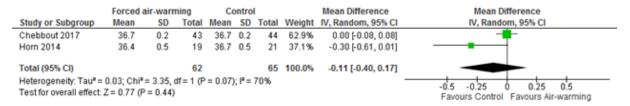
90

Important outcomes

2.5 Maternal temp change (intra-op change)



2.6 Maternal temp (intra-op, within 30mins)



2.8 Maternal temp (intra-op, end of surgery)

	Forced a	Co	ontro	1		Mean Difference	Mean Difference		
Study or Subgroup	Mean	SD	Total	Mean	SD	Total	Weight	IV, Random, 95% CI	IV, Random, 95% CI
Chebbout 2017	36.6	0.2	43	36.6	0.2	44	27.1%	0.00 [-0.08, 0.08]	+
Fallis 2006	36.1	0.4	32	35.9	0.4	30	25.6%	0.20 [0.00, 0.40]	- - -
Horn 2002	37.1	0.4	15	36	0.5	15	23.1%	1.10 [0.78, 1.42]	_
Horn 2014	36.4	0.4	19	36	0.5	21	24.1%	0.40 [0.12, 0.68]	
Total (95% CI)			109			110	100.0%	0.40 [0.01, 0.80]	-
Heterogeneity: Tau ² = Test for overall effect:					-1 -0.5 0 0.5 1 Favours Control Favours Air-warming				

2.10 Thermal comfort (pre-op)

	Forced a	Forced air-warming				1		Mean Difference	Mean Difference
Study or Subgroup	Mean	SD	Total	Mean	SD	Total	Weight	IV, Fixed, 95% CI	IV, Fixed, 95% CI
Horn 2002	63	11	15	52	9	15	35.2%	11.00 [3.81, 18.19]	
Horn 2014	0	9	19	-4	8	21	64.8%	4.00 [-1.30, 9.30]	+=-
Total (95% CI)			34			36	100.0%	6.46 [2.20, 10.73]	•
Heterogeneity: Chi ² = Test for overall effect:				58%		-50 -25 0 25 50 Favours Control Favours Air-warming			

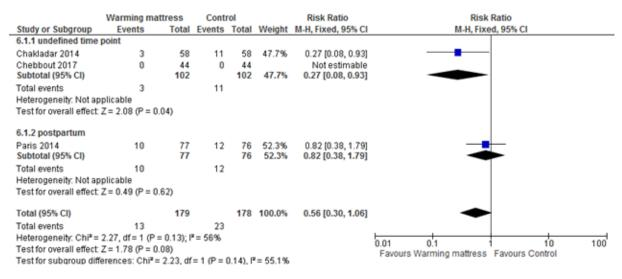
2.13 Thermal comfort (post-op)

		air-warn			Control			Mean Difference	Mean Difference
Study or Subgroup	Mean	SD	Total	Mean	SD	Total	Weight	IV, Fixed, 95% CI	IV, Fixed, 95% CI
2.13.1 post-op, recvoe	ry room,	dischar	ge						
Butwick 2007	51	7	15	49	6	15	0.7%	2.00 [-2.67, 6.67]	
Chung 2012 Subtotal (95% CI)	40.7	13.2	15 30	31	15.9	15 30	0.1%	9.70 [-0.76, 20.16] 3.28 [-0.98, 7.54]	
Heterogeneity: Chi ² = 1 Test for overall effect: Z			9); I ^z =	42%					
2.13.2 peri-operative									
Munday 2018 Subtotal (95% CI)	5.4	0.7268	25 25	5.2	0.7268	25 25	99.1% 99 .1 %	0.20 [-0.20, 0.60] 0.20 [-0.20, 0.60]	—
Heterogeneity: Not app Test for overall effect: Z		° = 0.33)							
Total (95% CI) Heterogeneity: Chi ² = 3	70 df=	2 /P = 0 1	55 61: 18 -	100		55	100.0%	0.23 [-0.17, 0.63]	· · · · · · · · · · · · · · · · · · ·
Test for overall effect Z Test for subgroup diffe	= 1.11 (F	P = 0.27)			16), I² = 4	9.7%			-20 -10 0 10 20 Favours Control Favours Air-warming

Comparison 4. Warmed mattress/under-body pad versus control

Critical outcomes

4.1 Incidence of hypothermia

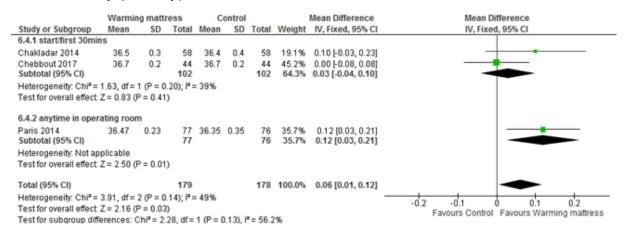


4.3 Estimated blood loss

	Warmi	ing matt	ress	(Control			Mean Difference	Mean Difference
Study or Subgroup	Mean	SD	Total	Mean	SD	Total	Weight	IV, Fixed, 95% CI	IV, Fixed, 95% CI
Chebbout 2017	540	240	44	550	200	44	36.4%	-10.00 [-102.31, 82.31]	
Paris 2014	788.89	239.6	77	783.8	199.78	76	63.6%	5.09 [-64.78, 74.96]	
Total (95% CI)			121			120	100.0%	-0.41 [-56.12, 55.30]	+
Heterogeneity: Chi ^a = Test for overall effect				0%					-200 -100 0 100 200 Favours Warming mattress Favours Control

Important outcomes

4.4 Maternal temp (intra-op)



4.5 Maternal temp (recovery room, baseline)

	Warming	g mattr	ess	Co	ontro	1		Mean Difference	Mean Difference
Study or Subgroup	Mean	SD	Total	Mean	SD	Total	Weight	IV, Random, 95% CI	IV, Random, 95% CI
Chakladar 2014	36.5	0.5	58	36.3	0.4	58	43.4%	0.20 [0.04, 0.36]	_
Chebbout 2017	36.6	0.2	44	36.6	0.2	44	56.6%	0.00 [-0.08, 0.08]	
Total (95% CI)			102			102	100.0%	0.09 [-0.11, 0.28]	
Heterogeneity: Tau ² = Test for overall effect				P = 0.03	3); I²=	: 78%			-0.5 -0.25 0 0.25 0.5 Favours Control Favours Warming mattress

4.6 Maternal temp (post-op, recovery room)

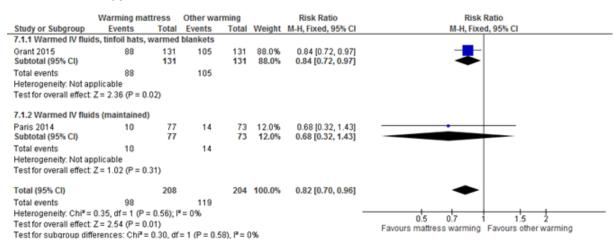
	Warmed u	nder body	pad	C	ontrol			Mean Difference	Mean Difference
Study or Subgroup	Mean	SD	Total	Mean	SD	Total	Weight	IV, Random, 95% CI	IV, Random, 95% CI
Chebbout 2017	36.5	0.2	44	36.5	0.2	44	51.2%	0.00 [-0.08, 0.08]	+
Paris 2014	36.24	0.37	77	35.91	0.45	76	48.8%	0.33 [0.20, 0.46]	
Total (95% CI)			121			120	100.0%	0.16 [-0.16, 0.48]	
Heterogeneity: Tau ² = Test for overall effect :			1 (P < 0	.0001);	I ^z = 94	%			-0.5 -0.25 0 0.25 0.5 Favours Control Favours Warmed pad

Active warming measures versus other active warming

Comparison 7. Warmed mattress/under-body pad vs other warming

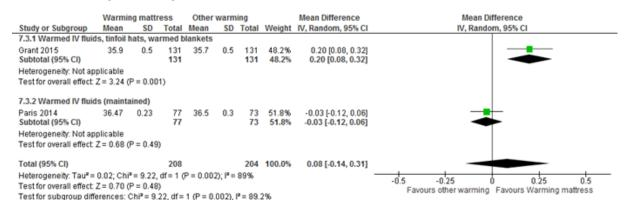
Critical outcomes

7.1 Incidence of hypothermia

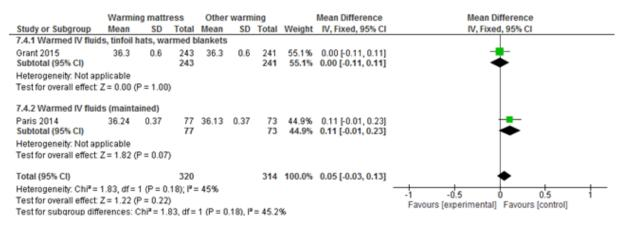


Important outcomes

7.3 Maternal temp (intra-op)



7.4 Maternal temp (post op, recovery room)



95

Caesarean birth: evidence reviews for hypothermia and shivering DRAFT (October 2020)

Pharmacological therapy

Comparison 10. Opioid-like analgesic (pethidine) vs other opioid (morphine)

Critical outcomes

10.1 Incidence of shivering

	Pethidine (10	mg)	Morph	ine		Risk Ratio	Risk Ratio
Study or Subgroup	Events	Total	Events	Total	Weight	M-H, Fixed, 95% Cl	M-H, Fixed, 95% Cl
10.1.1 peth (10mg) vs	s morphine (0.4	1mg)					
Hong 2005 Subtotal (95% CI)	1	30 30	5	29 29	56.0% 56.0%	0.19 [0.02, 1.56] 0.19 [0.02, 1.56]	
Total events	1		5			- / -	
Heterogeneity: Not ap		4.00					
Test for overall effect: .	Z = 1.54 (P = 0	.12)					
10.1.2 peth (10mg) vs	s morphine (0.)	2mg)					
Hong 2005 Subtotal (95% Cl)	1	30 30	4	30 30	44.0% 44.0%	0.25 [0.03, 2.11] 0.25 [0.03, 2.11]	
Total events	1		4				
Heterogeneity: Not ap	plicable						
Test for overall effect: 2	Z = 1.27 (P = 0	.20)					
Total (95% CI)		60		59	100.0%	0.22 [0.05, 0.97]	
Total events Heterogeneity: Chi ² = Test for overall effect: J Test for subgroup diffe	Z = 2.00 (P = 0	.05)		= 0.87).	l² = 0%		0.005 0.1 1 10 200 Favours pethidine Favours morphine

Comparison 11a. Opioid-like analgesic vs control for prevention

Critical outcomes

11a.1 Incidence of shivering

)pioid-like ana	-	Contr			Risk Ratio	Risk Ratio
Study or Subgroup	Events	Total	Events	Total	Weight	M-H, Fixed, 95% CI	M-H, Fixed, 95% CI
11.1.1 pethidine (25mg))						
Sutherland 1991	5	47 47	17	47 47	31.0%	0.29 [0.12, 0.73]	-
Subtotal (95% CI) lotal events	5	47	17	47	31.0%	0.29 [0.12, 0.73]	-
leterogeneity: Not appli	-		17				
fest for overall effect Z :		09)					
1.1.2 pethidine (10mg)							
long 2005	1	30	7	30	12.8%	0.14 [0.02, 1.09]	
Subtotal (95% CI)		30		30	12.8%	0.14 [0.02, 1.09]	
fotal events	1		7				
leterogeneity: Not appli	cable						
fest for overall effect Z	= 1.88 (P = 0.0	6)					
11.1.3 meperidine (0.2n							
Roy 2004	9	20	17	20	31.0%	0.53 [0.32, 0.89]	-
Subtotal (95% CI)		20		20	31.0%	0.53 [0.32, 0.89]	-
fotal events	9		17				
Heterogeneity: Not appli Fest for overall effect: Z :		21					
estior overall ellect Z-	= 2.40 (F = 0.0	2)					
1.1.4 morphine (0.1mg	1)						
long 2005	5	29	7	30	12.5%	0.74 [0.26, 2.07]	
Subtotal (95% CI)		29		30	12.5%	0.74 [0.26, 2.07]	-
fotal events	5		7				
leterogeneity: Not appli							
fest for overall effect Z	= 0.58 (P = 0.5	6)					
1.1.5 morphine (0.2mg	1)						
long 2005	4	30	7	30	12.8%	0.57 [0.19, 1.75]	
Subtotal (95% CI)		30	_	30	12.8%	0.57 [0.19, 1.75]	
fotal events	4		7				
Heterogeneity: Not appli		21					
fest for overall effect Z	= 0.98 (P = 0.3	3)					
fotal (95% CI)		156		157	100.0%	0.44 [0.29, 0.66]	◆
fotal events	24		55				
leterogeneity: Chi ² = 3.			0%				0.005 0.1 1 10 20
	= 4.02 (P < 0.0	001)					Favours opioid analgesic Favours control

Appendix F – GRADE tables

GRADE tables for review question: What are the procedures to prevent and manage hypothermia and shivering in women having a caesarean birth in the pre-operative, peri-operative and post-operative periods?

Active warming measures versus control

Comparison 1: Warmed IV fluids versus control

Risk of bias Maintained was very serious1 s very serious4	Inconsistency arming (37-42 C) serious ² no serious inconsistency	Indirectness no serious indirectness no serious indirectness	Imprecision very serious ³ no serious imprecision	Other consideratio ns none	No of pati Warmed IV fluids 30/108 (27.8%)	Control 36/108 (33.3%)	Effect Relative (95% CI) RR 0.81 (0.4 to 1.64)	Absolute 63 fewer per 1000 (from 200 fewer to 213 more)	Quality VERY LOW	Importance CRITICAL
bias Maintained wa s very serious ¹ s very	arming (37-42 C) serious ² no serious	no serious indirectness no serious	very serious ³ no serious	consideratio ns none	IV fluids 30/108 (27.8%)	36/108 (33.3%)	(95% CI) RR 0.81 (0.4 to 1.64)	63 fewer per 1000 (from 200 fewer to 213 more)	VERY	
s very serious ¹	serious ²	indirectness no serious	serious ³ no serious		(27.8%)	(33.3%)	(0.4 to 1.64)	1000 (from 200 fewer to 213 more)		CRITICAL
serious ¹	no serious	indirectness no serious	serious ³ no serious		(27.8%)	(33.3%)	(0.4 to 1.64)	1000 (from 200 fewer to 213 more)		CRITICAL
				none	51/200	70/400				
				none	51/200	70/400				
					(25.5%)	70/169 (41.4%)	RR 0.59 (0.44 to 0.8)	170 fewer per 1000 (from 83 fewer to 232 fewer)	LOW	CRITICAL
- Maintained	warming (37-42 C)								
s very serious ⁴	no serious inconsistency	no serious indirectness	serious ⁵	none	35/142 (24.6%)	35/113 (31%)	RR 0.74 (0.5 to 1.1)	81 fewer per 1000 (from 155 fewer to 31 more)	VERY LOW	CRITICAL
- Pre-warmer	d only (37-42 C)									
s very serious ⁶	no serious inconsistency	no serious indirectness	serious ⁵	none	2/15 (13.3%)	8/15 (53.3%)	RR 0.25 (0.06 to 0.99)	400 fewer per 1000 (from 5 fewer to 501 fewer)	VERY LOW	CRITICAL
	s very		s very no serious no serious	s very no serious no serious serious ⁵	very no serious no serious serious ⁵ none	s very no serious no serious serious ⁵ none 2/15	very no serious no serious serious ⁵ none 2/15 8/15	s very no serious no serious serious serious $1000000000000000000000000000000000000$	 Pre-warmed only (37-42 C) Very serious⁶ no serious indirectness serious⁶ serious⁶ no serious indirectness serious⁵ none 2/15 (13.3%) 8/15 (53.3%) RR 0.25 (0.06 to 0.99) (from 5 fewer to 501 	- Pre-warmed only (37-42 C) s very serious ⁶ no serious indirectness serious ⁵ none 2/15 (13.3%) 8/15 (53.3%) RR 0.25 (0.06 to 0.99) very loop to 1000 LOW LOW from 5 fewer to 501

Quality assessment						1	No of pat	ients	Effect			
No of studies	Design	Risk of bias	Inconsistency	Indirectness	Imprecision	Other consideratio ns	Warmed IV fluids	Control	Relative (95% Cl)	Absolute	Quality	Importance
1 (Workhoven 1986)	randomis ed trials	very serious ^{6,} 7	no serious inconsistency	no serious indirectness	no serious imprecision	none	3/22 (13.6%)	14/22 (63.6%)	RR 0.21 (0.07 to 0.64)	503 fewer per 1000 (from 229 fewer to 592 fewer)	LOW	CRITICAL
SUBGROUP: Incidence	of shivering - I	Maintained (36.5 C) plus blanl	kets						-		
1 (Chan 1989)	randomis ed trials	very serious ⁶	no serious inconsistency	no serious indirectness	very serious ³	none	11/21 (52.4%)	13/19 (68.4%)	RR 0.77 (0.46 to 1.27)	157 fewer per 1000 (from 369 fewer to 185 more)	VERY LOW	CRITICAL
Estimated blood loss (Be	etter indicated	by lower val	ues)									
4 (Chan 1989; Chung 2012; Paris 2014; Yokoyama 2009)	randomis ed trials	very serious ⁴	no serious inconsistency	no serious indirectness	no serious imprecision ⁸	none	124	125	-	MD 9.55 higher (35.11 lower to 54.22 higher)	LOW	CRITICAL
SUBGROUP: Estimated	blood loss - N	laintained w	arming (37-42 C)	(Better indicate	d by lower value	es)						
1 (Paris 2014)	randomis ed trials	very serious ⁷	no serious inconsistency	no serious indirectness	no serious imprecision ⁸	none	73	76	-	MD 42.2 higher (15.24 lower to 99.64 higher)	LOW	CRITICAL
SUBGROUP: Estimated	blood loss - P	re-warmed	only (37-42 C) (Be	tter indicated b	y lower values)							
2 (Chung 2012; Yokoyama 2009)	randomis ed trials	serious ⁹	no serious inconsistency	no serious indirectness	no serious imprecision ⁸	none	30	30	-	MD 45.31 lower (131.67 lower to 41.04 higher)	MODERA TE	CRITICAL
SUBGROUP: Estimated	blood loss - N	laintained (3	6.5 C) plus blank	ets (Better indic	ated by lower v	alues)						
1 (Chan 1989)	randomis ed trials	very serious ⁶	no serious inconsistency	no serious indirectness	serious ^{8,10}	none	21	19	-	MD 30 lower (154.85 lower to 94.85 higher)	VERY LOW	CRITICAL

Quality assessment							No of pati		Effect		_	
No of studies	Design	Risk of bias	Inconsistency	Indirectness	Imprecision	Other consideratio ns	Warmed IV fluids	Control	Relative (95% Cl)	Absolute	Quality	Importance
Estimated blood loss (nee	ed for blood p	roducts)										
1 (Smith 2000)	randomis ed trials	very serious ⁶	no serious inconsistency	no serious indirectness	very serious ¹¹	none	0/35 (0%)	0/32 (0%)	See comment ¹²	0 more per 1000 (from 60 fewer to 60 more) ¹⁶	VERY LOW	CRITICAL
Maternal (core) temperate	ure change (B	Better indicat	ed by higher value	es)								
2 (Chan 1989; Chung 2012)	randomis ed trials	very serious ¹	no serious inconsistency	no serious indirectness	no serious imprecision ⁸	none	36	34	-	MD 0.4 higher (0.36 to 0.44 higher)	LOW	IMPORTANT
Maternal temp (intraopera	ative) (Better i	indicated by	higher values)									
3 (Paris 2014; Smith 2000; Yokoyama 2009)	randomis ed trials	very serious⁵	very serious ¹⁴	no serious indirectness	serious ^{8,15}	none	123	123	-	MD 0.36 higher (0.09 to 0.64 higher)	VERY LOW	IMPORTANT
Maternal temp (post-op, b	oaseline) (Bet	ter indicated	l by higher values)								
2 (Smith 2000; Yokoyama 2009)	randomis ed trials	no serious risk of bias	very serious ¹⁶	no serious indirectness	no serious imprecision ⁸	none	50	47	-	MD 0.61 higher (0.22 to 1 higher)	LOW	IMPORTANT
Maternal temp (post-op, 3	30mins) (Bette	er indicated	by higher values)									
2 (Smith 2000; Yokoyama 2009)	randomis ed trials	serious ⁹	very serious ¹⁶	no serious indirectness	no serious imprecision ⁸	none	50	47	-	MD 0.71 higher (0.32 to 1.1 higher)	VERY LOW	IMPORTANT
Maternal temp (post-op, r	ecovery room	n, 45mins+)	(Better indicated b	y higher values)							
3 (Paris 2014; Smith 2000; Yokoyama 2009)	randomis ed trials	very serious ⁴	very serious ¹⁷	no serious indirectness	serious ^{8,18}	none	123	123	-	MD 0.51 higher (0.05 to 0.96 higher)	VERY LOW	IMPORTANT
Maternal temp (post-op, c	discharge/pos	tpartum) (Be	etter indicated by l	higher values)								
2 (Paris 2014; Smith 2000)	randomis ed trials	very serious ¹	very serious ¹⁹	no serious indirectness	serious ^{8,20}	none	108	108	-	MD 0.68 higher (0.16 to 1.2 higher)	VERY LOW	IMPORTANT

Quality assessment							No of pati	ents	Effect			
No of studies	Design	Risk of bias	Inconsistency	Indirectness	Imprecision	Other consideratio ns	Warmed IV fluids	Control	Relative (95% CI)	Absolute	Quality	Importance
Thermal comfort (Better ir	ndicated by hi	gher values)									
1 (Chung 2012)	randomis ed trials	very serious ⁶	no serious inconsistency	no serious indirectness	serious ^{8,21}	none	15	15	-	MD 10 higher (0.11 lower to 20.11 higher)	VERY LOW	IMPORTANT
Thermal comfort <4												
1 (Woolnough 2009)	randomis ed trials	no serious risk of bias	no serious inconsistency	no serious indirectness	no serious imprecision	none	4/50 (8%)	8/25 (32%)	RR 0.25 (0.08 to 0.75)	240 fewer per 1000 (from 80 fewer to 294 fewer)	HIGH	IMPORTANT
Thermal comfort >6												
1 (Woolnough 2009)	randomis ed trials	no serious risk of bias	no serious inconsistency	no serious indirectness	very serious ³	none	20/50 (40%)	8/25 (32%)	RR 1.25 (0.64 to 2.43)	80 more per 1000 (from 115 fewer to 458 more)	LOW	IMPORTANT

⁵ 95%CI crosses one MID boundary (0.8 to 1.25)

⁶ Unclear ROB in 4+ domains

⁷ High ROB in 2+ domains

⁸ MID = +/-0.5*SD in control group
 ⁹ Unclear ROB in 4+ domains in one study, low ROB in one study
 ¹⁰ 95%CI crosses one MID boundary (+/-102)
 ¹¹ OIS<300: No relative measure CI for assessment, sample size <300

¹² risk difference calculated as zero cases in each group

¹³ absolute effect calculated from risk difference

¹⁴ i2=83% (using random effects model)

¹⁵ 95%CI crosses one MID boundary (+/-0.20)

¹⁶ i2=80% (using random effects model)

¹⁷ i2=94% (using random effects model)

¹⁸ 95%CI crosses one MID boundary (+/-0.22)

¹⁹ i2=90% (using random effects model)

²⁰ 95%Cl crosses one MID boundary (+/-0.29)
 ²¹ 95%Cl crosses one MID boundary (+/-8)

Comparison 2: Forced air warming versus control

Quality assessment							No of pati	ents	Effect			
No of studies	Design	Risk of bias	Inconsistency	Indirectness	Imprecision	Other considerations	Forced air warming	Control	Relative (95% CI)	Absolute	Quality	Importance
Incidence of hypothermia												
3 (Butwick 2007; Chebbout 2017; Horn 2014)	randomis ed trials	very serious	very serious ²	no serious indirectness	very serious ³	none	9/77 (11.7%)	20/80 (25%)	RR 0.35 (0.03 to 3.56)	162 fewer per 1000 (from 243 fewer to 640 more)	VERY LOW	CRITICAL
SUBGROUP: Incidence o	f hypothermia	- both gro	ups had no additi	onal warming (of	her than interve	ntion)						
2 (Butwick 2007; Horn 2014)	randomis ed trials	very serious	very serious ²	no serious indirectness	very serious ³	none	9/34 (26.5%)	20/36 (55.6%)	RR 0.35 (0.03 to 3.56)	361 fewer per 1000 (from 539 fewer to 1000 more)	VERY LOW	CRITICAL
SUBGROUP: Incidence o	f hypothermia	- both cor	ntrol and intervent	ion groups also ł	nad maintained v	warmed IV fluids (4	41 C)					
1 (Chebbout 2017)	randomis ed trials	very serious	no serious inconsistency	no serious indirectness	very serious ⁴	none	0/43 (0%)	0/44 (0%)	Not estimabl e⁵	0 more per 1000 (from 40 fewer to 40 more) ⁶	VERY LOW	CRITICAL
Incidence of shivering												
6 (Butwick 2007; Chung 2012; Fallis 2006; Horn 2002; Horn 2014; Munday 2018)	randomis ed trials	very serious 7	no serious inconsistency	no serious indirectness	no serious imprecision	none	22/121 (18.2%)	47/121 (38.8%)	RR 0.47 (0.3 to 0.72)	206 fewer per 1000 (from 109 fewer to 272 fewer)	LOW	CRITICAL
Estimated blood loss (Bet	ter indicated b	y lower va	lues)									
3 (Butwick 2007; Chung 2012; Chebbout 2017)	randomis ed trials	very serious	no serious inconsistency	no serious indirectness	no serious imprecision ⁸	none	73	74	-	MD 11.23 higher (42.26 lower to	LOW	CRITICAL

Quality assessment							No of pati	ents	Effect			
No of studies	Design	Risk of bias	Inconsistency	Indirectness	Imprecision	Other considerations	Forced air warming	Control	Relative (95% CI)	Absolute	Quality	Importance
										64.71 higher)		
SUBGROUP: Estimated b	lood loss –no	additional	warming (Better in	ndicated by lowe	r values)							
2 (Butwick 2007; Chung 2012)	randomis ed trials	very serious	no serious inconsistency	no serious indirectness	serious ^{8,9}	none	30	30	-	MD 41.8 higher (28.78 lower to 112.38 higher)	VERY LOW	CRITICAL
SUBGROUP: Estimated b	olood loss – bo	oth groups	also with maintain	ed warmed IV fl	uids (41 C) (Bet	ter indicated by low	ver values)					
1 (Chebbout 2017)	randomis ed trials	very serious	no serious inconsistency	no serious indirectness	serious ^{8,10}	none	43	44	-	MD 30 lower (111.96 lower to 51.96 higher)	VERY LOW	CRITICAL
Maternal temperature cha	nge (peri-op o	change) (B	etter indicated by	ower values)								
1 (Butwick 2007)	randomis ed trials	very serious	no serious inconsistency	no serious indirectness	very serious ^{8,11}	none	15	15	-	MD 0 higher (0.25 lower to 0.25 higher)	VERY LOW	IMPORTANT
Maternal temperature cha	nge (intra-op	change) (E	Better indicated by	lower values)								
3 (Chung 2012; Fallis 2006; Munday 2018)	randomis ed trials	very serious 7	very serious ¹²	no serious indirectness	serious ^{8,13}	none	72	70	-	MD 0.06 higher (0.21 lower to 0.33 higher)	VERY LOW	IMPORTANT
Maternal temperature (intr	ra-op, within 3	0mins) (Be	etter indicated by h	igher values)								
2 (Chebbout 2017; Horn 2014)	randomis ed trials	very serious	very serious ¹²	no serious indirectness	serious ^{8,14}	none	62	65	-	MD 0.11 lower (0.4 lower to 0.17 higher)	VERY LOW	IMPORTANT

Quality assessment							No of patients		Effect			
No of studies	Design	Risk of bias	Inconsistency	Indirectness	Imprecision	Other considerations	Forced air warming	Control	Relative (95% CI)	Absolute	Quality	Importance
Maternal temperature (int	ra-op, immedi	ately post-	delivery) (Better in	dicated by highe	er values)							
1 (Horn 2014)	randomis ed trials	very serious	no serious inconsistency	no serious indirectness	serious ^{8,15}	none	19	21	-	MD 0.1 lower (0.38 lower to 0.18 higher)	VERY LOW	IMPORTAN
Maternal temperature (int	ra-op, end of s	surgery) (B	etter indicated by	higher values)								
4 (Chebbout 2017; Fallis 2006; Horn 2002; Horn 2014)	randomis ed trials	very serious	very serious ¹⁶	no serious indirectness	serious ^{8,17}	none	109	110	-	MD 0.4 higher (0.01 to 0.8 higher)	VERY LOW	IMPORTANT
Maternal temperature (po	st-op, recover	y room, 15	mins) (Better indic	ated by higher v	values)							
1 (Chebbout 2017)	randomis ed trials	very serious	no serious inconsistency	no serious indirectness	serious ^{8,18}	none	43	44		MD 0.1 higher (0.02 to 0.18 higher)	VERY LOW	IMPORTANT
Thermal comfort (pre-op)	(Better indicat	ted by high	er values)									
2 (Horn 2002; Horn 2014)	randomis ed trials	very serious	serious ¹⁹	no serious indirectness	serious ^{8,20}	none	34	36	-	MD 6.46 higher (2.2 to 10.73 higher)	VERY LOW	IMPORTANT
Thermal comfort (intra-op	, immediately	post-delive	ry) (Better indicate	ed by higher val	ues)							
1 (Horn 2014)	randomis ed trials	very serious	no serious inconsistency	no serious indirectness	serious ^{8,21}	none	19	21	-	MD 8 higher (1.37 to 14.63 higher)	VERY LOW	IMPORTANT
Thermal comfort (intra-op	, end of surge	ry) (Better	indicated by highe	r values)								
1 (Horn 2014)	randomis ed trials	very serious	no serious inconsistency	no serious indirectness	no serious imprecision ⁸	none	19	21	-	MD 16 higher (9.79 to 22.21 higher)	LOW	IMPORTANT

Quality assessment				No of patients		Effect						
No of studies	Design	Risk of bias	Inconsistency	Indirectness	Imprecision	Other considerations	Forced air warming	Control	Relative (95% CI)	Absolute	Quality	Importance
3 (Butwick 2007; Chung 2012; Munday 2018)	randomis ed trials	very serious 7	no serious inconsistency	no serious indirectness	no serious imprecision ⁸	none	55	55	-	MD 0.23 higher (0.17 lower to 0.63 higher)	LOW	IMPORTANT
SUBGROUP: Thermal co	mfort (post-op	o) - post-op	, recovery room, c	lischarge (Better	indicated by hig	her values)						
2 (Butwick 2007; Chung 2012)	randomis ed trials	very serious	no serious inconsistency	no serious indirectness	serious ^{8,22}	none	30	30	-	MD 3.28 higher (0.98 lower to 7.54 higher)	VERY LOW	IMPORTANT
SUBGROUP: Thermal co	mfort (post-op	o) - peri-ope	erative (Better indi	cated by higher	values)							
1 (Munday 2018)	randomis ed trials	very serious 23	no serious inconsistency	no serious indirectness	serious ^{8,24}	none	25	25	-	MD 0.2 higher (0.2 lower to 0.6 higher)	VERY LOW	IMPORTANT
Wound infection												
1 (Chebbout 2017)	randomis ed trials	very serious	no serious inconsistency	no serious indirectness	very serious ³	none	1/43 (2.3%)	3/44 (6.8%)	RR 0.34 (0.04 to 3.15)	45 fewer per 1000 (from 65 fewer to 147 more)	VERY LOW	IMPORTANT

² i2=81% (using random effects model)

³ 95%Cl crosses two MID boundaries (0.8 to 1.25)

⁴ OIS<300: No relative measure CI for assessment, sample size <300

⁵ risk difference calculated due to zero cases in both arms

⁶ absolute effect calculated from risk difference

⁷ High ROB in 2 domains in one (or more) studies, unclear in 4+ domains in 2 (or more) studies

⁸ MID = +/- 0.5*SD in control group

⁹ 95%CI crosses one MID boundary (+/-58.75)

¹⁰ 95%CI crosses one MID boundary (+/-100)

¹¹ 95%CI crosses two MID boundaries (+/-0.15)

¹² i2=70% (using random effects model)

¹³ 95%CI crosses one MID boundary (+/-0.245)

¹⁴ 95%Cl crosses one MID boundary (+/-0.175)

¹⁵ 95%CI cross one MID boundary (+/-0.25)

¹⁶ i2=94% (using random effects model)

¹⁷ 95%CI crosses one MID boundary (+/-0.2)

¹⁸ 95%Cl crosses one MID boundary (+/-0.1) ¹⁹ i2=58%

²⁰ 95%CI crosses one MID boundary (+/-4.25)

²¹ 95%Cl crosses one MID boundary (+/-4.5)

²² 95%CI crosses one MID boundary (+/-5.48)

²³ High ROB in 2 domains

²⁴ 95%CI crosses on MID boundary (+/-0.37)

Comparison 3: Forced air warming (FAW) + warmed IV fluid versus control

Quality a	assessment	t					No of pat	ients	Effect			
No of studies	Design	Risk of bias	Inconsistency	Indirectness	Imprecision	Other considerations	FAW + warmed IV fluid	Control	Relative (95% CI)	Absolute	Quality	Importance
Incidenc	e of hypothe	rmia (peri-op)										
1 (Cobb 2016)	randomi sed trials	no serious risk of bias ¹	no serious inconsistency	no serious indirectness	serious ²	none	14/22 (63.6%)	20/22 (90.9%)	RR 0.7 (0.5 to 0.99)	273 fewer per 1000 (from 9 fewer to 455 fewer)	MODERATE	CRITICAL
Incidenc	e of shiverin	g (intra-op)										
1 (Cobb 2016)	randomi sed trials	no serious risk of bias ¹	no serious inconsistency	no serious indirectness	serious ²	none	5/22 (22.7%)	10/22 (45.5%)	RR 0.5 (0.2 to 1.23)	227 fewer per 1000 (from 364 fewer to 105 more)	MODERATE	CRITICAL
Incidenc	e of shivering	g (post-op)										
1 (Cobb 2016)	randomi sed trials	no serious risk of bias ¹	no serious inconsistency	no serious indirectness	very serious ³	none	4/22 (18.2%)	4/22 (18.2%)	RR 1 (0.29 to 3.5)	0 fewer per 1000 (from 129 fewer to 455 more)	LOW	CRITICAL
Estimate	d blood loss	⁴ (Better indic	ated by lower value	es)								
1 (Cobb 2016)	randomi sed trials	no serious risk of bias ¹	no serious inconsistency	no serious indirectness	very serious⁵	none	22 median [IQR] 950 [800- 1000] mL	22 median [IQR] 975 [800- 1000] mL	_4	median diff 25 lower ⁴	LOW	CRITICAL

Quality a	Quality assessment							ients	Effect			
No of studies	Design	Risk of bias	Inconsistency	Indirectness	Imprecision	Other considerations	FAW + warmed IV fluid	Control	Relative (95% CI)	Absolute	Quality	Importance
Maternal	temperature	e (intra-op, reo	covery room, basel	ine) (Better indic	ated by higher	values)						
1 (Cobb 2016)	randomi sed trials	no serious risk of bias¹	no serious inconsistency	no serious indirectness	serious ^{6,7}	none	22	22	-	MD 0.4 higher (0.1 to 0.7 higher)	MODERATE	IMPORTANT
Thermal	comfort (pos	st-op, recover	y room, discharge)	4 (Better indicate	d by higher valu	ues)						
1 (Cobb 2016)	randomi sed trials	no serious risk of bias ¹	no serious inconsistency	no serious indirectness	very serious ⁵	none	22 median [IQR] 100 [95- 100]	22 median [IQR] 90 [70-100]	_4	median difference 10 higher ⁴	LOW	IMPORTANT

² 95%Cl crosses one MID (0.8 to 1.25)
 ³ 95%Cl crosses two MIDs (0.8 to 1.25)

⁴ effect could not be calculated

⁵ OIS<300: No relative measure CI for assessment, sample size <300

⁶ 95%CI crosses on MID (+/- 0.25)

⁷ MID = +/-0.5*SD in control group

Comparison 4: Warmed mattress/under-body pad versus control

Quality assessme			No of patie	nts	Effect							
No of studies	Design	Risk of bias	Inconsistency	Indirectness	Imprecision	Other considerations	Warmed mattress/ under- body pad	Control	Relative (95% CI)	Absolute	Quality	Importance
Incidence of hypot	hermia											
3 (Chakladar 2014; Chebbout 2017; Paris 2014)	randomise d trials	very serious	no serious inconsistency	no serious indirectness	serious ²	none	13/179 (7.3%)	23/178 (12.9%)	RR 0.56 (0.3 to 1.06)	57 fewer per 1000 (from 90 fewer to 8 more)	VERY LOW	CRITICAL
SUBGROUP: Incid	lence of hypot	hermia - ui	ndefined time poir	nt								
2 (Chakladar 2014; Chebbout 2017)	randomise d trials	serious 3	no serious inconsistency	no serious indirectness	serious ²	none	3/102 (2.9%)	11/102 (10.8%)	RR 0.27 (0.08 to 0.93)	79 fewer per 1000 (from 8	LOW	CRITICAL

Quality assessme	ent						No of patie	ents	Effect			
No of studies	Design	Risk of bias	Inconsistency	Indirectness	Imprecision	Other considerations	Warmed mattress/ under- body pad	Control	Relative (95% CI)	Absolute	Quality	Importance
										fewer to 99 fewer)		
SUBGROUP: Incid	dence of hypot	hermia – p	ostpartum									
1 (Paris 2014)	randomise d trials	very serious 4	no serious inconsistency	no serious indirectness	very serious ⁵	none	10/77 (13%)	12/76 (15.8%)	RR 0.82 (0.38 to 1.79)	28 fewer per 1000 (from 98 fewer to 125 more)	VERY LOW	CRITICAL
Incidence of shive	ring											
1 (Chakladar 2014)	randomise d trials	serious ⁶	no serious inconsistency	no serious indirectness	very serious ⁵	none	10/58 (17.2%)	8/58 (13.8%)	RR 1.25 (0.53 to 2.94)	34 more per 1000 (from 65 fewer to 268 more)	VERY LOW	CRITICAL
Estimated blood lo	oss (Better indi	cated by lo	wer values)									
2 (Chebbout 2017; Paris 2014)	randomise d trials	very serious	no serious inconsistency	no serious indirectness	no serious imprecision ⁸	none	121	120	-	MD 0.41 lower (56.12 lower to 55.3 higher)	LOW	CRITICAL
Maternal temperat	ure (intra-op) (Better indi	cated by higher va	alues)								
3 (Chakladar 2014; Chebbout 2017; Paris 2014)	randomise d trials	very serious	serious ⁹	no serious indirectness	no serious imprecision ⁸	none	179	178	-	MD 0.06 higher (0.01 to 0.12 higher)	VERY LOW	IMPORTANT
SUBGROUP: Mate	ernal temperat	ure (intra-c	op) - start/first 30m	nins (Better indic	ated by higher v	alues)						
2 (Chakladar 2014; Chebbout 2017)	randomise d trials	serious 3	no serious inconsistency	no serious indirectness	no serious imprecision ⁸	none	102	102	-	MD 0.03 higher (0.04 lower to 0.1 higher)	MODERA TE	IMPORTANT
SUBGROUP: Mate	ernal temperat	ure (intra-c	p) - anytime in op	erating room (Be	etter indicated b	y higher values)						
1 (Paris 2014)	randomise d trials	very serious 4	no serious inconsistency	no serious indirectness	serious ^{8,10}	none	77	76	-	MD 0.12 higher (0.03 to 0.21 higher)	VERY LOW	IMPORTANT
Maternal temperat	ure (intra-op, r	ecovery ro	om, baseline) (Be	tter indicated by	higher values)							
2 (Chakladar 2014; Chebbout 2017)	randomise d trials	serious 3	very serious ¹¹	no serious indirectness	serious ^{8,12}	none	102	102	-	MD 0.09 higher (0.11 lower to 0.28 higher)	VERY LOW	IMPORTANT

Quality assessme	ent						No of patie	nts	Effect			
No of studies	Design	Risk of bias	Inconsistency	Indirectness	Imprecision	Other considerations	Warmed mattress/ under- body pad	Control	Relative (95% CI)	Absolute	Quality	Importance
2 (Chebbout 2017; Paris 2014)	randomise d trials	very serious 7	very serious ¹³	no serious indirectness	serious ^{8,14}	none	121	120	-	MD 0.16 higher (0.16 lower to 0.48 higher)	VERY LOW	IMPORTANT
Maternal temperat	ure (post-op, p	ostpartum) (Better indicated	by higher values	s)							
1 (Paris 2014)	randomise d trials	very serious	no serious inconsistency	no serious indirectness	no serious imprecision ⁸	none	77	76	-	MD 0.98 higher (0.81 to 1.15 higher)	LOW	IMPORTANT
Wound infection												
1 (Chebbout 2017)	randomise d trials	very serious	no serious inconsistency	no serious indirectness	very serious⁵	none	2/44 (4.5%)	3/44 (6.8%)	RR 0.67 (0.12 to 3.8)	22 fewer per 1000 (from 60 fewer to 191 more)	VERY LOW	IMPORTANT

¹ High ROB in at least 2 domains in one study, unclear ROB in at least 2 domains in two studies

² 95%CI crosses one MID (0.8 to 1.25)

³ Unclear ROB in at least 2 domains in both studies

⁴ High ROB in 3 domains, unclear in one domain

⁵ 95%CI crosses two MIDs (0.8 to 1.25)

⁶ Unclear ROB in 2 domains

⁷ High ROB in 2+ domains in one study, unclear in 4 domains in one study

⁸ MID = +/- 0.5*SD in control group

⁹ i2=56%

¹⁰ 95%Cl crosses one MID boundary (+/- 0.18)

¹¹ i2=78% (with random effects model)

¹² 95%CI crosses one MID boundary (+/-0.15)

¹³ i2=94% (with random effects model)

¹⁴ 95%CI crosses one MID boundary (+/-0.16)

¹⁵ Unclear ROB in 4 domains

ACTIVE WARMING MEASURES VERSUS OTHER ACTIVE WARMING

Comparison 5: Forced air warming versus warmed IV fluids

Quality a	ssessment						No of patier	nts	Effect			
No of studies	Design	Risk of bias	Inconsistency	Indirectness	Imprecision	Other considerations	Forced air warming	Warmed IV fluids	Relative (95% CI)	Absolute	Quality	Importance
Incidence	of shivering											
1 (Chung 2012)	randomise d trials	very serious ¹	no serious inconsistency	no serious indirectness	very serious ²	none	3/15 (20%)	2/15 (13.3%)	RR 1.5 (0.29 to 7.73)	67 more per 1000 (from 95 fewer to 897 more)	VERY LOW	CRITICAL
Estimated	d blood loss (Be	etter indicate	d by lower values)								
1 (Chung 2012)	randomise d trials	very serious ¹	no serious inconsistency	no serious indirectness	serious ^{3,4}	none	15	15	-	MD 80 higher (20.2 lower to 180.2 higher)	VERY LOW	CRITICAL
Maternal	temperature ch	nange (intra-o	op, 45 minutes aft	er intervention) (Better indicated	l by higher values)						
1 (Chung 2012)	randomise d trials	very serious ¹	no serious inconsistency	no serious indirectness	serious ^{3,5}	none	15	15	-	MD 0.1 lower (0.35 lower to 0.15 higher)	VERY LOW	IMPORTAN T
Thermal of	comfort (Better	indicated by	higher values)									
1 (Chung 2012)	randomise d trials	very serious ¹	no serious inconsistency	no serious indirectness	very serious ^{3,6}	none	15	15	-	MD 0.3 lower (9.36 lower to 8.76 higher)	VERY LOW	IMPORTAN T

¹ Unclear ROB in 6 domains

² 95%Cl crosses two MID boundaries (0.8 to 1.25)

³ MID = +/-0.5*SD in control group

⁴ 95%Cl crosses one MID boundary (+/-70)

⁵ 95%CI crosses one MID boundary (+/-0.15)

⁶ 95%CI crosses two MID boundaries (+/- 6.05)

Comparison 6: Ford	ced air warming vers	us mattress warming

-					_							
Quality asso	essment						No of patie	nts	Effect			
No of studies	Design	Risk of bias	Inconsistency	Indirectness	Imprecision	Other considerations	Forced air warming	Mattress warming	Relative (95% CI)	Absolute	Quality	Importance
Incidence of	hypothermia ((<36 C)										
1 (Chebbout 2017)	randomise d trials	very serious ¹	no serious inconsistency	no serious indirectness	very serious ²	none	0/43 (0%)	0/44 (0%)	See comment3	0 more per 1000 (from 40 fewer to 40 more)4	VERY LOW	CRITICAL
Estimated bl	ood loss (Bett	er indicated	by lower values)									
1 (Chebbout 2017)	randomise d trials	very serious ¹	no serious inconsistency	no serious indirectness	no serious imprecision ⁵	none	43	44	-	MD 20 lower (110.85 lower to 70.85 higher)	LOW	CRITICAL
Maternal ten	nperature (pre	-op, 15 minu	ites after anaesthe	tic) (Better indic	ated by higher v	alues)						
1 (Chebbout 2017)	randomise d trials	very serious ¹	no serious inconsistency	no serious indirectness	no serious imprecision ⁵	none	43	44	-	MD 0 higher (0.08 lower to 0.08 higher)	LOW	IMPORTANT
Maternal ten	nperature (intra	a-op, recove	ry room, baseline)	(Better indicate	d by higher value	es)						
1 (Chebbout 2017)	randomise d trials	very serious ¹	no serious inconsistency	no serious indirectness	no serious imprecision⁵	none	43	44	-	MD 0 higher (0.08 lower to 0.08 higher)	LOW	IMPORTANT
Maternal ten	nperature (pos	st-op, recove	ry room, 15 min) (Better indicated	by higher values)						
1 (Chebbout 2017)	randomise d trials	very serious ¹	no serious inconsistency	no serious indirectness	serious ^{5,6}	none	43	44	-	MD 0.1 higher (0.02 to 0.18 higher)	VERY LOW	IMPORTANT
Wound infec	tion											
1 (Chebbout 2017)	randomise d trials	very serious ¹	no serious inconsistency	no serious indirectness	very serious ⁷	none	1/43 (2.3%)	2/44 (4.5%)	RR 0.51 (0.05 to 5.44)	22 fewer per 1000 (from 43 fewer to 202 more)	VERY LOW	IMPORTANT

¹ Unclear ROB in 4 domains

² OIS<300: No relative measure CI for assessment, sample size <300

³ risk difference calculated due to zero cases in both arms

⁴ absolute effect calculated from risk difference

⁵ MID = +/- 0.5*SD in control group

⁶ 95%CI crosses one MID boundary (+/-0.1)
 ⁷ 95%CI crosses two MID boundaries (0.8 to 1.25)

				.,								
Quality ass	essment						No of patients	5	Effect			
No of studies	Design	Risk of bias	Inconsistency	Indirectness	Imprecision	Other considerations	Warmed mattress/ under body pad	Other warming	Relative (95% CI)	Absolute	Quality	Importance
Incidence of	f hypothermia											
2 (Grant 2015; Paris 2014)	randomise d trials	very serious ¹	no serious inconsistency	no serious indirectness	very serious ^{2,3}	none	98/208 (47.1%)	119/204 (58.3%)	RR 0.82 (0.7 to 0.96)	105 fewer per 1000 (from 23 fewer to 175 fewer)	VERY LOW	CRITICAL
SUBGROU	P: Incidence of	hypothermi	a - Warmed IV flui	ds, tinfoil hats, w	armed blankets							
1 (Grant 2015)	randomise d trials	very serious ¹	no serious inconsistency	no serious indirectness	very serious ^{2,3}	none	88/131 (67.2%)	105/131 (80.2%)	RR 0.84 (0.72 to 0.97)	128 fewer per 1000 (from 24 fewer to 224 fewer)	VERY LOW	CRITICAL
SUBGROU	P: Incidence of	hypothermi	a - Warmed IV flui	ds (maintained)								
1 (Paris 2014)	randomise d trials	very serious ¹	no serious inconsistency	no serious indirectness	very serious ⁴	none	10/77 (13%)	14/73 (19.2%)	RR 0.68 (0.32 to 1.43)	61 fewer per 1000 (from 130 fewer to 82 more)	VERY LOW	CRITICAL
Estimated b	lood loss - Wa	rmed IV fluid	ds (maintained) (B	etter indicated by	y lower values)							
1 (Paris 2014)	randomise d trials	very serious ¹	no serious inconsistency	no serious indirectness	serious ^{5,6}	none	77	73	-	MD 37.11 lower (101.5 lower to 27.28 higher)	VERY LOW	CRITICAL
Maternal ter	nperature (intra	a-op) (Bette	r indicated by high	er values)								
2 (Grant 2015; Paris 2014)	randomise d trials	very serious ¹	very serious ⁷	no serious indirectness	very serious 2,5,8	none	208	204	-	MD 0.08 higher (0.14 lower to 0.31 higher)	VERY LOW	IMPORTANT
SUBGROU	P: Maternal ter	nperature (ir	ntra-op) - Warmed	IV fluids, tinfoil h	nats, warmed bla	ankets (Better indi	cated by higher	values)				
1 (Grant 2015)	randomise d trials	very serious ¹	no serious inconsistency	no serious indirectness	very serious	none	131	131	-	MD 0.2 higher (0.08 to 0.32 higher)	VERY LOW	IMPORTANT
SUBGROU	P: Maternal ter	nperature (ir	ntra-op) - Warmed	IV fluids (mainta	ained) (Better ind	licated by higher v	alues)					
1 (Paris 2014)	randomise d trials	very serious ¹	no serious inconsistency	no serious indirectness	no serious imprecision⁵	none	77	73	-	MD 0.03 lower (0.12 lower to 0.06 higher)	LOW	IMPORTANT

Comparison 7: Warmed mattress/under body pad versus other warming CLUSTER

Quality ass	essment						No of patients	S	Effect			
No of studies	Design	Risk of bias	Inconsistency	Indirectness	Imprecision	Other considerations	Warmed mattress/ under body pad	Other warming	Relative (95% CI)	Absolute	Quality	Importance
Maternal ter	mperature (pos	st-op, recove	ry room) (Better in	dicated by highe	er values)							
2 (Grant 2015; Paris 2014)	randomise d trials	very serious ¹	no serious inconsistency	no serious indirectness	serious ^{2,5}	none	320	314	-	MD 0.05 higher (0.03 lower to 0.13 higher)	VERY LOW	IMPORTANT
SUBGROUF	P: Maternal ter	nperature (p	ost-op, recovery re	oom) - Warmed	IV fluids, tinfoil h	ats, warmed blan	kets (Better indic	cated by high	ner values)			
1 (Grant 2015)	randomise d trials	very serious ¹	no serious inconsistency	no serious indirectness	serious ^{2,5}	none	243	241	-	MD 0 higher (0.11 lower to 0.11 higher)	VERY LOW	IMPORTANT
SUBGROUF	P: Maternal ter	nperature (p	ost-op, recovery ro	oom) - Warmed	IV fluids (mainta	ined) (Better indic	ated by higher v	alues)				
1 (Paris 2014)	randomise d trials	very serious ¹	no serious inconsistency	no serious indirectness	serious ^{5,10}	none	77	73	-	MD 0.11 higher (0.01 lower to 0.23 higher)	VERY LOW	IMPORTANT
Maternal ter	mperature (pos	st-op, postpa	rtum) - Warmed I\	/ fluids (maintair	ed) (Better indic	ated by higher va	lues)					
1 (Paris 2014)	randomise d trials	very serious ¹	no serious inconsistency	no serious indirectness	no serious imprecision⁵	none	77	73	-	MD 0.05 higher (0.1 lower to 0.2 higher)	LOW	IMPORTANT
Wound infec	ction - Warmed	l IV fluids, tir	nfoil hats, warmed	blankets								
1 (Grant 2015)	randomise d trials	very serious ¹	no serious inconsistency	no serious indirectness	very serious ^{2,4}	none	4/243 (1.6%)	1/241 (0.41%)	RR 3.97 (0.45 to 35.24)	12 more per 1000 (from 2 fewer to 142 more)	VERY LOW	IMPORTANT

¹ High ROB in at least 2 domains per study

² Downgraded once for cluster RCT with insufficient information available for design effect adjustment

³ 95%CI crosses one MID (0.8 to 1.25)

⁴ 95%Cl crosses two MIDs (0.8 to 1.25)

⁵ MID = +/- 0.5*SD in control group

⁶ 95%CI crosses one MID boundary (+/-78)

⁷ i2=89% (with random effects model)

⁸ 95%CI crosses one MID boundary (+/-0.2)

⁹ 95%Cl crosses one MID boundary (+/-0.25)
 ¹⁰ 95%Cl crosses one MID boundary (+/-0.18)

Thermal insulation measures

Comparison 8: Higher versus lower ambient temperature

Quality a No of	ssessment Design	Risk of	Inconsistency	Indirectness	Imprecision	Other	No of patients Higher	s Lower	Effect Relative	Absolute		
studies	Doolgii	bias	moonelectroy		mprocioion	considerations	ambient temperature	ambient temperature	(95% CI)		Quality	Importance
Incidence	of hypothermia	<36 C										
1 (Duryea 2016)	randomised trials	very serious ¹	no serious inconsistency	no serious indirectness	very serious ^{2,3}	none	104/390 (26.7%)	132/401 (32.9%)	RR 0.81 (0.65 to 1.01)	63 fewer per 1000 (from 115 fewer to 3 more)	VERY LOW	CRITICAL
Wound in	fection											
1 (Duryea 2016)	randomised trials	very serious ¹	no serious inconsistency	no serious indirectness	very serious ^{2,4}	none	0/390 (0%)	1/401 (0.25%)	POR 0.14 (0.00 to 7.01)	2 fewer per 1000 (from 2 fewer to 15 more)	VERY LOW	IMPORTANT

¹ High ROB in 4 domains

² Downgraded once for cluster RCT with insufficient information available for design effect adjustment

³ 95%Cl crosses one MID (0.8 to 1.25)

⁴ 95%CI crosses two MIDs (0.8 to 1.25)

Pharmacological therapy

Comparison 9: 5-HT3 antagonist versus control

Quality ass	essment						No of patients	s	Effect			
No of studies	Design	Risk of bias	Inconsistency	Indirectness	Imprecision	Other considerations	5-HT3 antagonist	Control	Relative (95% CI)	Absolute	Quality	Importance
Incidence of	shivering											
1 (Browning 2013)	rando mised trials	serious ¹	no serious inconsistency	no serious indirectness	very serious ²	none	23/56 (41.1%)	28/60 (46.7%)	RR 0.88 (0.58 to 1.33)	56 fewer per 1000 (from 196 fewer to 154 more)	VERY LOW	CRITICAL
Incidence of	shivering	(reached sco	ore 2-4)									
1 (Browning 2013)	rando mised trials	serious ¹	no serious inconsistency	no serious indirectness	very serious ²	none	18/56 (32.1%)	20/60 (33.3%)	RR 0.96 (0.57 to 1.63)	13 fewer per 1000 (from 143 fewer to 210 more)	VERY LOW	CRITICAL

¹ High ROB in one domain, unclear in one domain ² 95%CI crosses two MID boundaries (0.8 to 1.25)

Comparison 10: Opioid-like analgesic (pethidine) versus other opioid (morphine)

Quality a	assessment	t.					No of patier	nts	Effect			
No of studies	Design	Risk of bias	Inconsistency	Indirectness	Imprecision	Other considerations	Opioid-like analgesic (pethidine)	Other opioid (morphine)	Relative (95% CI)	Absolute	Quality	Importance
Incidence	e of shiverin	g										
1 (Hong 2005)	randomi sed trials	very serious ¹	no serious inconsistency	no serious indirectness	serious ²	none	2/60 (3.3%)	9/59 (15.3%)	RR 0.22 (0.05 to 0.97)	119 fewer per 1000 (from 5 fewer to 145 fewer)	VERY LOW	CRITICAL
SUBGRO	OUP: Incider	nce of shiverin	ig - peth (10mg) vs	morphine (0.1r	ng)							
1 (Hong 2005)	randomi sed trials	very serious ¹	no serious inconsistency	no serious indirectness	very serious ³	none	1/30 (3.3%)	5/29 (17.2%)	RR 0.19 (0.02 to 1.56)	140 fewer per 1000 (from 169 fewer to 97 more)	VERY LOW	CRITICAL

Quality a								nts	Effect			
No of studies	Design		Inconsistency	Indirectness	Imprecision	Other considerations	Opioid-like analgesic (pethidine)	Other opioid (morphine)	Relative (95% CI)	Absolute	Quality	Importance
SUBGRO	OUP: Incider	nce of shiverin	g - peth (10mg) vs	morphine (0.2n	ng)							
1 (Hong 2005)	randomi sed trials	very serious ¹	no serious inconsistency	no serious indirectness	very serious ³	none	1/30 (3.3%)	4/30 (13.3%)	RR 0.25 (0.03 to 2.11)	100 fewer per 1000 (from 129 fewer to 148 more)	VERY LOW	CRITICAL

¹ Unclear ROB in 5 domains

² 95%CI crosses one MID boundary (0.8 to 1.25)
 ³ 95%CI crosses two MID boundaries (0.8 to 1.25)

Comparison 11a: Opioid-like analgesic versus control FOR PREVENTION

Quality as								nts Control	Effect Relative	Absolute		
studies	Design		Inconsistency	Indirectness	Imprecision	considerations	Opioid-like analgesic	Control	(95% CI)	Absolute	Quality	Importance
Incidence of	of shivering											
3 (Hong 2005; Roy 2004; Sutherla nd 1991)	randomi sed trials	very serious ¹	no serious inconsistency	no serious indirectness	no serious imprecision	none	24/156 (15.4%)	55/157 (35%)	RR 0.44 (0.29 to 0.66)	196 fewer per 1000 (from 119 fewer to 249 fewer)	LOW	CRITICAL
SUBGROU	JP: Incidenc	e of shiverin	g - pethidine (25m	g)								
1 (Sutherla nd 1991)	randomi sed trials	very serious ²	no serious inconsistency	no serious indirectness	no serious imprecision	none	5/47 (10.6%)	17/47 (36.2%)	RR 0.29 (0.12 to 0.73)	257 fewer per 1000 (from 98 fewer to 318 fewer)	LOW	CRITICAL
SUBGROU	JP: Incidenc	e of shiverin	g - pethidine (10m	g)								
1 (Hong 2005)	randomi sed trials	very serious ²	no serious inconsistency	no serious indirectness	serious ³	none	1/30 (3.3%)	7/30 (23.3%)	RR 0.14 (0.02 to 1.09)	201 fewer per 1000 (from 229	VERY LOW	CRITICAL

Quality assessment						No of patie	- 10	Effect				
No of studies	Design	Risk of bias	Inconsistency	Indirectness	Imprecision	Other considerations	Opioid-like analgesic	Control	Relative (95% CI)	Absolute	Quality	Importance
										fewer to 21 more)		
SUBGROU	JP: Incidenc	e of shiverin	g - meperidine (0.	2mg/kg)								
1 (Roy 2004)	randomi sed trials	serious ⁴	no serious inconsistency	no serious indirectness	serious ³	none	9/20 (45%)	17/20 (85%)	RR 0.53 (0.32 to 0.89)	400 fewer per 1000 (from 94 fewer to 578 fewer)	LOW	CRITICAL
SUBGROU	JP: Incidenc	e of shiverin	g - morphine (0.1r	ng)								
1 (Hong 2005)	randomi sed trials	very serious ²	no serious inconsistency	no serious indirectness	very serious⁵	none	5/29 (17.2%)	7/30 (23.3%)	RR 0.74 (0.26 to 2.07)	61 fewer per 1000 (from 173 fewer to 250 more)	VERY LOW	CRITICAL
SUBGROU	JP: Incidenc	e of shiverin	g - morphine (0.2r	ng)								
1 (Hong 2005)	randomi sed trials	very serious ²	no serious inconsistency	no serious indirectness	very serious⁵	none	4/30 (13.3%)	7/30 (23.3%)	RR 0.57 (0.19 to 1.75)	100 fewer per 1000 (from 189 fewer to 175 more)	VERY LOW	CRITICAL

¹ Unclear ROB in 5 domains in 2 studies, high ROB in one domain and unclear in one domain in one study

² Unclear ROB in 5 domains

³ 95%CI crosses one MID (0.8 to 1.25)

⁴ High ROB in one domain, unclear in one domain

⁵ 95%CI crosses two MIDs (0.8 to 1.25)

Comparison 11b: Opioid-like analgesic (Pethidine) versus control FOR MANAGEMENT

Quality a	assessment	t					No of patients	5	Effect			
No of studies	Design	Risk of bias	Inconsistency	Indirectness	Imprecision	Other considerations	Opioid-like analgesic (Meperidine)	Control	Relative (95% Cl)	Absolute	Quality	Importance
Incidence	e of shiverin	g (2 mins post	t infusion)									

Quality assessment							No of patient	o of patients Effect				
No of studies	Design	Risk of bias	Inconsistency	Indirectness	Imprecision	Other considerations	Opioid-like analgesic (Meperidine)	s Control	Relative (95% CI)	Absolute	Quality	Importance
1 (Casey 1988)	randomi sed trials	very serious ¹	no serious inconsistency	no serious indirectness	no serious imprecision	none	8/20 (40%)	19/20 (95%)	RR 0.42 (0.24 to 0.73)	551 fewer per 1000 (from 256 fewer to 722 fewer)	LOW	CRITICAL
Incidence	e of shiverin	g (5 mins pos	t infusion)									
1 (Casey 1988)	randomi sed trials	very serious ¹	no serious inconsistency	no serious indirectness	no serious imprecision	none	5/20 (25%)	15/20 (75%)	RR 0.33 (0.15 to 0.74)	502 fewer per 1000 (from 195 fewer to 637 fewer)	LOW	CRITICAL
Incidence	e of shiverin	g (15mins pos	st)									
1 (Casey 1988)	randomi sed trials	very serious ¹	no serious inconsistency	no serious indirectness	no serious imprecision	none	3/20 (15%)	17/20 (85%)	RR 0.18 (0.06 to 0.51)	697 fewer per 1000 (from 417 fewer to 799 fewer)	LOW	CRITICAL
Incidence	e of shiverin	g (30 mins po	st)									
1 (Casey 1988)	randomi sed trials	very serious ¹	no serious inconsistency	no serious indirectness	no serious imprecision	none	6/20 (30%)	18/20 (90%)	RR 0.33 (0.17 to 0.66)	603 fewer per 1000 (from 306 fewer to 747 fewer)	LOW	CRITICAL
Incidence	e of shiverin	g (60 mins po	st)									
1 (Casey 1988)	randomi sed trials	very serious ¹	no serious inconsistency	no serious indirectness	no serious imprecision	none	5/20 (25%)	14/20 (70%)	RR 0.36 (0.16 to 0.8)	448 fewer per 1000 (from 140 fewer to 588 fewer)	LOW	CRITICAL
Maternal	core temp (2mins post) (Better indicated by	/ higher values)								
1 (Casey 1988)	randomi sed trials	very serious ¹	no serious inconsistency	no serious indirectness	very serious ^{2,3}	none	20	20	-	MD 0 higher (0.12 lower to 0.12 higher)	VERY LOW	IMPORTANT
Maternal	core temp (5mins post) (Better indicated by	/ higher values)								
1 (Casey 1988)	randomi sed trials	very serious ¹	no serious inconsistency	no serious indirectness	serious ^{2,4}	none	20	20	-	MD 0.1 lower (0.26 lower to 0.06 higher)	VERY LOW	IMPORTANT

Quality a	ssessmen	t					No of patient	s	Effect			
No of studies	Design	Risk of bias	Inconsistency	Indirectness	Imprecision	Other considerations	Opioid-like analgesic (Meperidine)	Control	Relative (95% CI)	Absolute	Quality	Importance
1 (Casey 1988)	randomi sed trials	very serious ¹	no serious inconsistency	no serious indirectness	no serious imprecision ²	none	20	20	-	MD 0.3 lower (0.42 to 0.18 lower)	LOW	IMPORTANT
Maternal	core temp (30mins post)	(Better indicated b	oy higher values)								
1 (Casey 1988)	randomi sed trials	very serious ¹	no serious inconsistency	no serious indirectness	no serious imprecision ²	none	20	20	-	MD 0.5 lower (0.62 to 0.38 lower)	LOW	IMPORTANT
Maternal	core temp (60mins post)	(Better indicated b	oy higher values)								
1 (Casey 1988)	randomi sed trials	very serious ¹	no serious inconsistency	no serious indirectness	no serious imprecision ²	none	20	20	-	MD 0.4 lower (0.56 to 0.24 lower)	LOW	IMPORTANT

¹ Unclear ROB in 6 domains

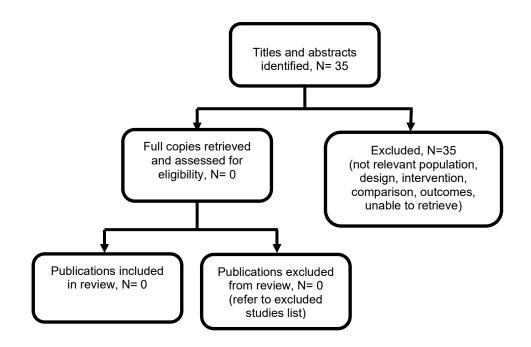
² MID = 0.5*SD in control group
 ³ 95%Cl crosses 2 MID boundaries (+/-0.1)
 ⁴ 95%Cl crosses one MID boundary (+/-0.15)

Appendix G – Economic evidence study selection

Economic evidence study selection for review question: What are the procedures to prevent and manage hypothermia and shivering in women having a caesarean birth in the pre-operative, peri-operative and post-operative periods?

No evidence was identified which was applicable to this review question.

Figure 2: Study selection flow chart



Appendix H – Economic evidence tables

Economic evidence tables for review question: What are the procedures to prevent and manage hypothermia and shivering in women having a caesarean birth in the pre-operative, peri-operative and post-operative periods?

No evidence was identified which was applicable to this review question.

Appendix I – Economic evidence profiles

Economic evidence profiles for review question: What are the procedures to prevent and manage hypothermia and shivering in women having a caesarean birth in the pre-operative, peri-operative and post-operative periods?

No evidence was identified which was applicable to this review question

Appendix J – Economic analysis

Economic evidence analysis for review question: What are the procedures to prevent and manage hypothermia and shivering in women having a caesarean birth in the pre-operative, peri-operative and post-operative periods?

No economic analysis was conducted for this review question.

Appendix K – Excluded studies

Excluded studies for review question: What are the procedures to prevent and manage hypothermia and shivering in women having a caesarean birth in the pre-operative, peri-operative and post-operative periods?

Clinical studies

Table 5: Excluded studies and reasons for their exclusion

Table 5: Excluded studies and reasons for their exclusion	
Study	Reason for Exclusion
Abdel-Ghaffar, H. S., Moeen, S. M., Prophylactic Granisetron for post-spinal anesthesia shivering in Caesarean Section: a randomized controlled clinical study, Acta Anaesthesiologica Scandinavica, (no pagination), 2018	Study from Egypt (developing country).
Adesiyan, A. O., Kushimo, O. T., Tobi, K. U., Intrathecal fentanyl does not increase bupivacaine-induced adverse thermoregulatory effects in women undergoing caesarean section under spinal anaesthesia, International journal of obstetric anesthesia. Conference: annual meeting of the obstetric anaesthetists' association 2017. Belgium, 31, S20, 2017	Conference abstract.
Allen, T. K., Habib, A. S., Inadvertent Perioperative Hypothermia Induced by Spinal Anesthesia for Cesarean Delivery Might Be More Significant Than We Think: Are We Doing Enough to Warm Our Parturients?, Anesthesia and Analgesia, 126, 7-9, 2018	Narrative opinion paper. No primary data.
Anaraki, A. N., Mirzaei, K., The Effect of Different Intrathecal Doses of Meperidine on Shivering during Delivery Under Spinal Anesthesia, International Journal of Preventive Medicine, 3, 706- 12, 2012	Study from Iran (developing country).
Atashkhoyi, S., Iranpour, A., Effect of tramadol on prevention of shivering after spinal anesthesia for cesarean section, BJOG, 115, 90, 2008	Conference abstract.
Atashkhoyi, S., Negargar, S., Effect of tramadol for prevention of shivering after spinal anesthesia for cesarean section, Journal of maternal-fetal & neonatal medicine, 21, 61, 2008	Conference abstract.
Azam, M., Asad, N., Butt, T. A., Ahmad, W., Efficacy of prophylactic intravenous ketamine vs tramadol for prevention of intraoperative shivering in spinal anesthesia for patient undergoing cesarean section, Pakistan journal of medical and health sciences, 12, 455â 🗆 458, 2018	Study from Pakistan (developing country).
Badawy, A. A., Mokhtar, A. M., The role of ondansetron in prevention of post-spinal shivering (PSS) in obstetric patients: A double-blind randomized controlled trial, Egyptian journal of anaesthesia, 33, 29-33, 2017	Study from Egypt (developing country).
Bao, Z., Zhou, C., Wang, X., Zhu, Y., Intravenous dexmedetomidine during spinal anaesthesia for caesarean section: A meta-analysis of randomized trials, Journal of International Medical Research, 45, 924-932, 2017	Systematic review: analyses cannot be used in entirety, included studies checked for inclusion (excluded as all were from developing/non- OECD countries).
 Bernardis, R. C. G. D., Siaulys, M. M., Vieira, J. E., Mathias, L. A. S. T., Perioperative warming with a thermal gown prevents maternal temperature loss during elective cesarean section. A randomized clinical trial, Brazilian Journal of Anesthesiology, 66, 451-455, 2016 	Study from Brazil (developing country).

Study	Reason for Exclusion
Butwick, A. J., Lipman, S. S., Andes, L., Cohen, S. E., Carvalho, B., Does forced air-warming reduce hypothermia and shivering for patients undergoing cesarean section with spinal anesthesia?, Anesthesiology, 102, 29, 2005	Conference abstract. Full text included.
Canturk, M., Canturk, F. K., Kocaoglu, N., Hakki, M., The effects of crystalloid warming on maternal body temperature and fetal outcomes: a randomized controlled trial, Brazilian Journal of Anesthesiology, 2018	Non-English language article.
Capogna, G., Celleno, D., IV clonidine for post-extradural shivering in parturients: a preliminary study, British Journal of Anaesthesia, 71, 294-5, 1993	Non-relevant intervention
Chakladar, A., Harper, C. M., Peri-operative warming in caesarean sections: guidance would be NICE, Anaesthesia, 65, 212-3, 2010	Editorial/Commentary only
Chan, A. M., Ng, K. F., Tong, E. W., Jan, G. S., Control of shivering under regional anesthesia in obstetric patients with tramadol, Canadian Journal of Anaesthesia, 46, 253-8, 1999	Non-relevant intervention
Chen, A. K., Kwan, W. F., Harrity, W. V., The effect of epidural butorphanol and fentanyl on shivering during cesarean section, Regional Anesthesia, 16, 30, 1991	Conference abstract
de Figueiredo Locks, G., Incidence of shivering after cesarean section under spinal anesthesia with or without intrathecal sufentanil: a randomized study, Revista Brasileira de Anestesiologia, 62, 676-84, 2012	Study from Brazil (developing country)
El-Deeb, A., Barakat, R., Could ephedrine replace meperidine for prevention of shivering in women undergoing Cesarean Section under spinal anesthesia? A randomized study, Egyptian Journal of Anaesthesia, 28, 237â 241, 2012	Study from Egypt (developing country)
Faiz, S. H. R., Rahimzadeh, P., Imani, F., Bakhtiari, A., Intrathecal injection of magnesium sulfate: shivering prevention during cesarean section: a randomized, double-blinded, controlled study, Korean Journal of Anesthesiology, 65, 293â 🗆 298, 2013	Study from Iran (developing country)
Feng, L. S., Hong, G., Yan, Z., Qiu, L. Y., Liang, L. A., Intrathecal sufentanil does not reduce shivering during neuraxial anesthesia: A meta-analysis, Medical Science Monitor, 22, 258-266, 2016	Non-relevant intervention (Sufentanil not licensed in UK)
Gang, S., Zhengyuan, S., Chunnan, J., The effectiveness of active warming for women undergoing elective caesarean section on maternal shivering: A meta-analysis, Biomedical Research (India), 28, 8728-8730, 2017	Systematic review: analyses cannot be used in entirety, included studies checked for inclusion
Goyal, Parveen, Kundra, Sandeep, Sharma, Shruti, Grewal, Anju, Kaul, Tej, Singh, M, Efficacy of intravenous fluid warming for maintenance of core temperature during lower segment cesarean section under spinal anesthesia, Journal of Obstetric Anaesthesia and Critical Care, 1, 73-77, 2011	Study from developing/non- OECD country
Gulhas,N., Tekdemir,D., Durmus,M., Yucel,A., Erdil,F.A., Yologlu,S., Ersoy,M.O., The effects of ephedrine on maternal hypothermia in caesarean sections: a double blind randomized clinical trial, European Review for Medical and Pharmacological Sciences, 17, 2051-2058, 2013	Study from developing country (Turkey). Specific sub- population of women who developed hypotension.
Han, J. W., Kang, H. S., Choi, S. K., Park, S. J., Park, H. J., Lim, T. H., Comparison of the Effects of Intrathecal Fentanyl and Meperidine on Shivering after Cesarean Delivery under Spinal Anesthesia, Korean Journal of Anesthesiology, 52, 657â 🗆 662, 2007	Non-English language article.

Study	Posson for Exclusion
	Reason for Exclusion
He, L., Xu, J. M., Liu, S. M., Chen, Z. J., Li, X., Zhu, R., Intrathecal dexmedetomidine alleviates shivering during cesarean delivery under spinal anesthesia, Biological & pharmaceutical bulletin, 40, 169-173, 2017	Study in developing/non- OECD country
Hernandez-Bernal, C. E., Martinez-Sanchez, A., Oriol-Lopez, S. A., Castelazo-Arredondo, J. A., Tremor and epidural blocking in caesarean, Revista mexicana de anestesiologia, 32, 107â□□113, 2009	Non-English language.
Honarmand, A., Safavi, M., Hirmanpour, A., Afzali, S., The effect of intravenous hydrocortisone (1 or 2 mg/kg) on postoperative shivering in cesarean section with spinal anesthesia, Journal of isfahan medical school, 35, 821â 🗆 827, 2017	Study from developing country (Iran).
Hui,C.K., Huang,C.H., Lin,C.J., Lau,H.P., Chan,W.H., Yeh,H.M., A randomised double-blind controlled study evaluating the hypothermic effect of 150 microg morphine during spinal anaesthesia for Caesarean section, Anaesthesia, 61, 29-31, 2006	Study from developing/non- OECD country
Jabalameli, M., Radmanesh, A., Comparing the efficacy of prophylactic intravenous dexamethasone and pethidine on postoperative shivering in elective cesarean section under spinal anaesthesia, Journal of isfahan medical school, 32, 678â 🗆 689, 2014	Not English
Jabalameli, M., Sadeghi, A., Hirmanpour, A., Prevention of shivering during regional anesthesia in cesarean section: comparison of the two different doses of ketamine and placebo, Journal of isfahan medical school, 34, 1168â □ 1173, 2016	Not English
Javaherforoosh, F., Akhondzadeh, R., Aein, K. B., Olapour, A., Samimi, M., Effects of tramadol on shivering post spinal anesthesia in elective cesarean section, Pakistan journal of medical sciences, 25, 12â□□17, 2009	Study from developing country (Iran).
Jeon, W. J., Kim, D. H., Choi, D. H., Patient Controlled Sedation Using Propofol during Regional Anesthesia for Cesarean Section, Korean Journal of Anesthesiology, 39, 534â□□541, 2000	Non-English language.
Ji, W., Wang, C., Lin, P., Effects of intrathecal morphine on shivering in parturients during cesarean section, Journal of clinical anesthesiology, 1, 20â□□21, 2000	Not English
Khan,Z.H., Zanjani,A.P., Makarem,J., Samadi,S., Antishivering effects of two different doses of intrathecal meperidine in caesarean section: a prospective randomised blinded study, European Journal of Anaesthesiology, 28, 202-206, 2011	Study from developing country (Iran).
Khezri, M. B., Al-sadat Mosallaei, M., Ebtehaj, M., Mohammadi, N., Comparison of preemptive effect of intravenous ketorolac versus meperidine on postoperative shivering and pain in patients undergoing cesarean section under spinal anesthesia: a prospective, randomized, double-blind study, Caspian journal of internal medicine, 9, 151â 🗆 157, 2018	Study from developing country (Iran).
Khezri, M. B., Bandari, A. M., Asefzade, S., Atlasbaf, A., The effect of diclofenac na supp on postoperative shivering in patients undergoing elective cesarean section surgery, Pakistan journal of medical sciences, 27, 1145â 1148, 2011	Study from developing country (Iran).
Kishore, N., Payaayaayal, Y. S., Kumar, N., Chauhan, N., In spinal anaesthesia for cesarean section the temperature of bupivacaine affects the onset of shivering but not the incidence: a randomized control trial, Journal of clinical and diagnostic research, 10, UC18â \cond UC21, 2016	Study from developing country (India).

Study	Reason for Exclusion
Kose, E. A., Honca, M., Dal, D., Akinci, S. B., Aypar, U., Prophylactic ketamine to prevent shivering in parturients undergoing Cesarean delivery during spinal anesthesia, Journal of Clinical Anesthesia, 25, 275-80, 2013	Study from developing country (Turkey).
Kwan, W. F., Chen, B. J., Wu, Y., Chuah, E. C., Epidural butorphanol but not nalbuphine ceases shivering in parturients during cesarean section, Anesthesia and Analgesia, 80, S259, 1995	Conference abstract.
Lamontagne, C., Lidzborski, E., Crochetiere, C., Villeneuve, E., Lesage, S., Intravenous dexmedetomidine for the treatment of shivering during cesarean delivery under neuraxial anesthesia, Canadian Journal of Anesthesia, 64, S5-S6, 2017	Conference abstract
Lema, G. F., Gebremedhn, E. G., Gebregzi, A. H., Desta, Y. T., Kassa, A. A., Efficacy of intravenous tramadol and low-dose ketamine in the prevention of post-spinal anesthesia shivering following cesarean section: a double-blinded, randomized control trial, International Journal of Women's Health, 9, 681â – 688, 2017	Study from developing/non- OECD country
Li, Z., Tian, M., Zhang, C. Y., Li, A. Z., Huang, A. J., Shi, C. X., Xin, D. Q., Qi, J., Li, K. Z., A Randomised Controlled Trial to Evaluate the Effectiveness of Intrathecal Bupivacaine Combined with Different Adjuvants (Fentanyl, Clonidine and Dexmedetomidine) in Caesarean Section, Drug research, 65, 581â - 586, 2015	Study from developing/non- OECD country
Liu, Jie, Wang, Yong, Ma, Wuhua, Shivering prevention and treatment during cesarean delivery under neuraxial anesthesia: a systematic review, Minerva Anestesiologica, 2018	Systematic review: analyses cannot be used in entirety, included studies checked for inclusion
Liu, W. H., Luxton, M. C., The effect of prophylactic fentanyl on shivering in elective caesarean section under epidural analgesia, Anaesthesia, 46, 344-8, 1991	Non-relevant intervention
McCarroll, S. M., Cartwright, P., Weeks, S. K., Donati, F., Warming intravenous fluids and the incidence of shivering during caesarean sections under epidural anaesthesia, Canadian anaesthetists' society journal, 33, 72â – 73, 1986	Conference abstract
Moola, S., Lockwood, C., Effectiveness of strategies for the management and/or prevention of hypothermia within the adult perioperative environment, International Journal of Evidence-Based Healthcare, 9, 337-45, 2011	Systematic review: analyses cannot be used in entirety, included studies checked for inclusion
Moola, Sandeep, Lockwood, Craig, The effectiveness of strategies for the management and/or prevention of hypothermia within the adult perioperative environment: systematic review, JBI library of systematic reviews, 8, 752-792, 2010	Systematic review: analyses cannot be used in entirety, included studies checked for inclusion
Munday, J., Hines, S., Wallace, K., Chang, A. M., Gibbons, K., Yates, P., A systematic review of the effectiveness of warming interventions for women undergoing cesarean section, Worldviews on Evidence-Based Nursing, 11, 383-93, 2014	Systematic review: analyses cannot be used in entirety, included studies checked for inclusion
Munday,J., Hines,S., Wallace,K., Chang,A.M., Gibbons,K., Yates,P., The clinical effectiveness of interventions to assist perioperative temperature management for women undergoing cesarean section: A systematic review, JBI Database of Systematic Reviews and Implementation Reports, 11, 45-111, 2013	Duplicate article of systematic review.
Najafianaraki, A., Mirzaei, K., Akbari, Z., Macaire, P., The effects of warm and cold intrathecal bupivacaine on shivering during	Study from developing country (Iran).

Of the second seco	Dessen for Evolution
Study	Reason for Exclusion
delivery under spinal anesthesia, Saudi journal of anaesthesia, 6, 336-40, 2012	
Nallam, Srinivasa Rao, Cherukuru, Kavya, Sateesh, Gokul, Efficacy of Intravenous Ondansetron for Prevention of Postspinal Shivering during Lower Segment Cesarean Section: A Double- Blinded Randomized Trial, Anesthesia, essays and researches, 11, 508-513, 2017	Study from developing country (India).
Nasseri, K., Ghadami, N., Nouri, B., Effects of intrathecal dexmedetomidine on shivering after spinal anesthesia for cesarean section: a double-blind randomized clinical trial, Drug design, development & therapy, 11, 1107-1113, 2017	Study from developing country (Iran).
Nasseri, K., Shami, S., Sarshivie, F., Intrathecal morphine decreases shivering during caesarean section under spinal anesthesia, Regional Anesthesia and Pain Medicine, Conference: 35th Annual European Society of Regional Anaesthesia and Pain Therapy Congress, ESRA 2016. Netherlands. Conference Start: 20160907. Conference End: 20160910. 41, e125, 2016	Conference abstract
Nct,, Effect of a Warming Mattress on Perioperative Hypothermia Following Cesarean Delivery, Https://clinicaltrials.gov/show/nct02837913, 2016	Trial registration only. No data.
Nct,, A Study to Determine the Effectiveness of a Warming Mattress in Preventing Inadvertent Peri-operative Hypothermia and Shivering in Patients Undergoing Elective Cesarean Section, Https://clinicaltrials.gov/show/nct01054209, 2010	Trial registration only. No data.
Nct,, Active Warming Versus Non Active Warming During Caesarean Section for Preventing Neonatal Hypothermia, Https://clinicaltrials.gov/show/nct03316716, 2017	Trial registration only. No data.
Nct,, Pre-warming Prevents Hypothermia in Elective Cesarean Section, Https://clinicaltrials.gov/show/nct02091466, 2014	Trial registration only. No data.
Nct,, Shivering Treatment After Cesarean Delivery: meperidine vs. Dexmedetomidine, Https://clinicaltrials.gov/show/nct03115047, 2017	Trial registration only. No data.
Nct,, Intravenous Dexmedetomidine for Treatment of Shivering During Cesarean Section Under Neuraxial Anesthesia, Https://clinicaltrials.gov/show/nct02384343, 2015	Trial registration only. No data.
Nct,, Evaluation of the Active Warming Effects on Maternal and Neonatal Outcome During Cesarean Delivery, Https://clinicaltrials.gov/show/nct03473470, 2018	Trial registration only. No data.
Onyekwulu, F. A., Agu, E. E., Amucheazi, A. O., Efficacy of intravenous tramadol in the control of shivering following spinal anaesthesia for caesarean section, Nigerian Postgraduate Medical Journal, 23, 116-20, 2016	Study from developing country (Nigeria).
Oshvandi, Khodayar, Hasan Shiri, Fatemeh, Safari, Mahmoud, Fazel, Mohamad Reza, Salavati, Mohsen, Hassan Tehrani, Tayebeh, Effect of Pre-warmed Intravenous Fluid Therapy on Prevention of Postoperative Shivering after Caesarean Section, Hayat, 17, 5-15, 2012	Full text only available in Arabic
Oshvandi, Khodayar, Shiri, Fatemeh Hasan, Fazel, Mohammad Reza, Safari, Mahmoud, Ravari, Ali, The effect of pre-warmed intravenous fluids on prevention of intraoperative hypothermia in cesarean section, Iranian journal of nursing and midwifery research, 19, 64-9, 2014	Study from developing country (Iran).

Study	Reason for Exclusion
Parsa, T., Dabir, S., Radpay, B., Efficacy of pethidine and buprenorphine for prevention and treatment of postanesthetic shivering, Tanaffos, 6, 54â 🗆 🗆 58, 2007	Study from developing country (Iran).
Patel, M. D., Balachander, H., Bhat, R. R., Krishanappa, S., Nagappa, M., Intravenous vs intrathecal fentanyl in prevention of intraoperative shivering, Journal of Anaesthesiology Clinical Pharmacology, 26, 11-14, 2010	Study from developing country (India).
Pazuki, S., Kamali, A., Shahrokhi, N., Jamilian, M., Comparison of the effects of intrathecal midazolam and tramadol with the conventional method of postoperative pain and shivering control after elective cesarean section, Biomedical and pharmacology journal, 9, 995â 1003, 2016	Study from developing country (Iran).
Ponte, J., Collett, B. J., Walmsley, A., Anaesthetic temperature and shivering in epidural anaesthesia, Acta Anaesthesiologica Scandinavica, 30, 584-7, 1986	Non-relevant intervention
Rastegarian, A., Ghobadifar, M. A., Kargar, H., Mosallanezhad, Z., Intrathecal meperidine plus lidocaine for prevention of shivering during cesarean section, The Korean journal of pain, 26, 379-86, 2013	Study from developing country (Iran).
Reidy, J., Preston, R., Douglas, J., Sherlock, R., Tyler, J., The effect of maternal warming during cesarean delivery on neonatal temperature, UNPUBLISHED MANUSCRIPT, 2008	Unavailable (unpublished manuscript)
Roth, Jonathan V., Hypothermia During Cesarean Delivery, Anesthesia and Analgesia, 126, 2151-2152, 2018	Letter to editor.
Roy, J. D., Girard, M., Drolet, P., Guay, J., Cesarean section: the effect of intrathecal meperidine on shivering, Canadian Journal of Anesthesia, 48, A4, 2001	Conference abstract.
Sachidananda, Roopa, Basavaraj, K., Shaikh, Safiya I., Umesh, G., Bhat, Triveni, Arpitha, B., Comparison of Prophylactic Intravenous Magnesium Sulfate with Tramadol for Postspinal Shivering in Elective Cesarean Section: A Placebo Controlled Randomized Double-blind Pilot Study, Anesthesia, essays and researches, 12, 130-134, 2018	Study from developing country (India)
Sadegh, Ali, Tazeh-Kand, Nasrin Faridi, Eslami, Bita, Intrathecal fentanyl for prevention of shivering in spinal anesthesia in cesarean section, Medical journal of the Islamic Republic of Iran, 26, 85-9, 2012	Study from developing country (Iran)
Shami, S., Nasseri, K., Shirmohammadi, M., Effect of low dose intrathechal meperidine on the incidence of shivering during cesarean section under spinal anesthesia; a randomized, placebo- controlled, double blind-clinical trial, Regional Anesthesia and Pain Medicine, Conference: 35th Annual European Society of Regional Anaesthesia and Pain Therapy Congress, ESRA 2016. Netherlands. Conference Start: 20160907. Conference End: 20160910. 41, e38, 2016	Conference abstract
Shami, S., Nasseri, K., Shirmohammadi, M., Sarshivi, F., Ghadami, N., Ghaderi, E., Pouladi, M., Barzanji, A., Effect of low dose of intrathecal pethidine on the incidence and intensity of shivering during cesarean section under spinal anesthesia: a randomized, placebo-controlled, double-blind clinical trial, Drug design, development & therapy, 10, 3005-3012, 2016	Study from developing country (Iran)
Sharkey, A., Gulden, R. H., Lipton, J. M., Giesecke, A. H., Effect of radiant heat on the metabolic cost of postoperative shivering, British Journal of Anaesthesia, 70, 449-50, 1993	Mixed population of women undergoing CS or tubal ligation.

Study	Reason for Exclusion
Siedentopf, J. P., Does surrounding temperature influence the rate of hypothermia during Caesarean section?, British Journal of Anaesthesia, 119, 838, 2017	Letter to the editor.
Sultan, P., Carvalho, B., Does the addition of active body warming to in-line intravenous fluid warming prevent maternal hypothermia during elective caesarean section? A randomised controlled trial, International Journal of Obstetric Anesthesia, 35, 115-116, 2018	Letter to the editor
Sultan, P., Habib, A. S., Cho, Y., Carvalho, B., The Effect of patient warming during Caesarean delivery on maternal and neonatal outcomes: a meta-analysis, British Journal of Anaesthesia, 115, 500-10, 2015	Systematic review: analyses cannot be used in entirety, included studies checked for inclusion
Sun, H. L., Ling, Q. D., Sun, W. Z., Wu, R. S. C., Wu, T. J., Wang, S. C., Chien, C. C., Lower limb wrapping prevents hypotension, but not hypothermia of shivering, after the introduction of epidural anesthesia for cesarean delivery, Anesthesia and Analgesia, 99, 241-244, 2004	Study from developing/non- OECD country
Sun, Y., Xu, Y., Wang, G. N., Comparative Evaluation of Intrathecal Bupivacaine Alone, Bupivacaine-fentanyl, and Bupivacaine-dexmedetomidine in Caesarean Section, Drug research, 65, 468â - 472, 2015	Study from developing/non- OECD country
Talakoub, R., Meshkati, ShN, Tramadol versus meperidine in the treatment of shivering during spinal anesthesia in cesarean section, Journal of research in medical sciences, 11, 151â□□155, 2006	Study from developing country (Turkey). Letter to the editor.
Techanivate, A., Rodanant, O., Tachawattanawisal, W., Somsiri, T., Intrathecal fentanyl for prevention of shivering in cesarean section, Journal of the Medical Association of Thailand, 88, 1214- 21, 2005	Study from developing country (Thailand).
Tsai, Y. C., Chu, K. S., A comparison of tramadol, amitriptyline, and meperidine for postepidural anesthetic shivering in parturients, Anesthesia & Analgesia, 93, 1288-92, 2001	Study from developing/non- OECD country
Verma, A., Bhandari, D., Dhande, P., Jain, S., Tidke, S., Comparative evaluation of dexmedetomidine and tramadol for attenuation of post-spinal anaesthesia shivering, Journal of clinical and diagnostic research, 12, UC01â □ UC04, 2018	Study from developing country (India).
Woolnough, M. J., Newton, R. S., Walters, M., Chebbout, R., Active warming for elective caesarean section: a randomised controlled trial, International journal of obstetric anesthesia., 26, S10, 2016	Conference abstract
Xue, X., Lv, Y., Zhao, Y., Leng, Y., Zhang, Y., Efficacy of prophylactic epidural ketamine for reducing shivering in patients undergoing caesarean section with combined spinal-epidural anesthesia, Biomedical reports, 8, 485â 490, 2018	Study from developing/non- OECD country
Zabetian, H., Jahromi, A. S., Karami, M. Y., Ghobadifar, M. A., Antishivering effect of low dose meperidine in caesarean section under spinal anesthesia: A randomized double-blind placebo- controlled trial, International Journal of Pharmacology, 9, 305-11, 2013	Study from developing country (Iran).
Zhang, J., Zhang, X., Wang, H., Zhou, H., Tian, T., Wu, A., Dexmedetomidine as a neuraxial adjuvant for prevention of perioperative shivering: Meta-analysis of randomized controlled trials, PLoS ONE, 12, e0183154, 2017	Systematic review. Five studies assessed C-section, all five assessed for inclusion

Economic studies

No economic evidence was identified for this review.

Appendix L – Research recommendations

Research recommendations for review question: What are the procedures to prevent and manage hypothermia and shivering in women having a caesarean birth in the pre-operative, peri-operative and post-operative periods?

No research recommendations were made for this review question.