National Institute for Health and Care Excellence

Draft for consultation

Joint replacement (primary): hip, knee and shoulder

[E] Evidence review on anaesthesia for knee replacement

NICE guideline
Intervention evidence review
October 2019

Draft for Consultation

This evidence review was developed by the National Guideline Centre, hosted by the Royal College of Physicians



Disclaimer

The recommendations in this guideline represent the view of NICE, arrived at after careful consideration of the evidence available. When exercising their judgement, professionals are expected to take this guideline fully into account, alongside the individual needs, preferences and values of their patients or service users. The recommendations in this guideline are not mandatory and the guideline does not override the responsibility of healthcare professionals to make decisions appropriate to the circumstances of the individual patient, in consultation with the patient and, where appropriate, their carer or guardian.

Local commissioners and providers have a responsibility to enable the guideline to be applied when individual health professionals and their patients or service users wish to use it. They should do so in the context of local and national priorities for funding and developing services, and in light of their duties to have due regard to the need to eliminate unlawful discrimination, to advance equality of opportunity and to reduce health inequalities. Nothing in this guideline should be interpreted in a way that would be inconsistent with compliance with those duties.

NICE guidelines cover health and care in England. Decisions on how they apply in other UK countries are made by ministers in the <u>Welsh Government</u>, <u>Scottish Government</u>, and <u>Northern Ireland Executive</u>. All NICE guidance is subject to regular review and may be updated or withdrawn.

Copyright

© NICE 2019. All rights reserved. Subject to Notice of rights

ISBN

Contents

	Anae	esthesi	a for elective knee joint replacement	6
	1.1	what is	v question: In adults having primary elective knee joint replacement, is the clinical and cost effectiveness of regional anaesthesia or general thesia, with or without nerve blocks and local infiltration analgesia, ared with each other or in combination?	6
	1.2	Introdu	uction	6
	1.3	PICO	able	6
	1.4	Clinica	Il evidence	7
		1.4.1	Included studies	7
		1.4.2	Excluded studies	7
		1.4.3	Summary of clinical studies included in the evidence review	8
		1.4.4	Quality assessment of clinical studies included in the evidence review	20
	1.5	Econo	mic evidence	40
		1.5.1	Included studies	40
		1.5.2	Excluded studies	40
		1.5.3	Summary of studies included in the economic evidence review	41
		1.5.4	Health economic modelling	42
		1.5.5	Unit costs	42
	1.6	Evider	nce statements	43
		1.6.1	Clinical evidence statements	43
		1.6.2	Health economic evidence statements	45
	1.7	The co	ommittee's discussion of the evidence	45
		1.7.1	Interpreting the evidence	45
		1.7.2	Cost effectiveness and resource use	47
۱p	pendi	ces		76
	Appe	ndix A:	Review protocols	76
			Literature search strategies	
		B.1 CI	inical search literature search strategy	85
		B.2 H	ealth Economics literature search strategy	90
	Appe	ndix C:	Clinical evidence selection	93
	Appe	ndix D:	Clinical evidence tables	94
	Appe	ndix E:	Forest plots	178
		E.1 R	egional anaesthesia versus general anaesthesia	178
		E.2 R	egional anaesthesia versus general anaesthesia with nerve block	179
		E.3 R	egional anaesthesia with LIA versus general anaesthesia with LIA	179
			egional anaesthesia with nerve block versus general anaesthesia with erve block	. 180
			eneral and regional anaesthesia versus general anaesthesia and nerve	. 181
		()	UUN	

E.6 Re	gional anaesthesia with LIA versus regional anaesthesia	181
E.7 Re	gional anaesthesia with nerve block versus regional anaesthesia	183
	gional anaesthesia with LIA versus regional anaesthesia with nerve	184
	gional anaesthesia with nerve block and LIA versus regional aesthesia with LIA	185
	gional anaesthesia with nerve block and LIA versus regional aesthesia with nerve block	186
E.11Ge	neral anaesthesia with LIA versus general anaesthesia	187
E.12Ge	neral anaesthesia with nerve block versus general anaesthesia	187
	neral anaesthesia with LIA versus general anaesthesia with nerve	188
	neral anaesthesia with nerve block and LIA versus general aesthesia with LIA	188
Appendix F:	GRADE tables	189
Appendix G:	Health economic evidence selection	207
Appendix H:	Health economic evidence tables	209
Appendix I:	Nerve block threshold analysis	211
I.1 Me	thod	211
I.2 Re	sults	213
I.3 Co	nclusions	214
Appendix J:	Excluded studies	214
J.1 Ex	cluded clinical studies	214
J.2 Ex	cluded health economic studies	223
Appendix K:	Research recommendations	224
K.1 An	aesthesia for hip or knee replacement	224

1.1 3 Review question: In adults having primary elective knee

- 4 joint replacement, what is the clinical and cost
- 5 effectiveness of regional anaesthesia or general
- 6 anaesthesia, with or without nerve blocks and local
- 7 infiltration analgesia, compared with each other or in
- 8 combination?

1.2 9 Introduction

- 10 Total knee replacement surgery is painful. The anaesthetist and person undergoing surgery
- 11 can choose from a number of interventions to prevent this.
- 12 Firstly there is a choice of underlying anaesthesia and the options are general anaesthesia,
- 13 regional anaesthesia, or a combination of both. General anaesthesia is where the patient is
- 14 put into a deep sleep. Regional anaesthesia is where only part of the body is anaesthetised,
- 15 using local anaesthetic to 'turn off' the nerves temporarily a nerve block. For the knee, this
- 16 would typically be an injection of local anaesthetic into the fluid that surrounds the spine (a
- 17 spinal anaesthetic) to numb both legs. During this time, the patient is typically aware of some
- 18 pushing or pulling, but no pain.
- 19 Once it has been decided whether to use general, regional anaesthesia or both, then the
- 20 technique or combination of techniques, needed to prevent pain after the operation should be
- 21 considered. Preventing early pain is important in itself and, it is also recognised that reducing
- 22 pain in the first few hours after surgery may help reduce pain over a longer period.
- 23 There are 2 supplementary anaesthetic options that can be utilised. Firstly local anaesthetic
- 24 infiltration where a large volume of anaesthetic is injected it into the tissues around the
- 25 operation site. This technique typically lasts for 8 to 10 hours. A second approach is to target
- 26 an injection of anaesthetic to the nerves that supply the hip joint, often using an ultrasound
- 27 machine to identify the nerve. Local anaesthetic infiltration and nerve blocks can be
- 28 performed separately, or together.
- 29 This review seeks to determine the most clinically effective and cost-effective approach to
- 30 both types of anaesthetic, and the type of supplementary anaesthetic options for total knee
- 31 replacement.

1.3₃₂ PICO table

33 For full details see the review protocol in appendix A.

34 Table 1: PICO characteristics of review question

Population	Adults having primary elective knee joint replacement				
Interventions	General anaesthesia				
	General anaesthesia with nerve block				
	 General anaesthesia with local infiltration analgesia (during or after procedure) 				
	 General anaesthesia with nerve block and local infiltration analgesia (during or after procedure) 				

	Regional anaesthesia					
	Regional anaesthesia with nerve block					
	 Regional anaesthesia with local infiltration analgesia (during or after surgery) 					
	 Regional anaesthesia with nerve block and local infiltration analgesia (during or after surgery) 					
	General and regional anaesthesia					
	General and regional anaesthesia with nerve block					
	 General and regional anaesthesia with local infiltration analgesia (during or after procedure) 					
	 General and regional anaesthesia with nerve block and local infiltration analgesia (during or after procedure) 					
Comparison	Comparison of interventions					
Outcomes	Critical					
	Mortality: within 90 days (dichotomous)					
	Quality of life within 30 days (continuous)					
	Postoperative pain within 30 days (continuous)					
	Postoperative neurocognitive decline within 30 days (dichotomous)					
	Thromboembolic complications within 90 days (VTE; dichotomous)					
	Hospital readmission within 30 days (dichotomous)					
	Important					
	Postoperative use of analgesia (dichotomous)					
	Length of stay (continuous)					
	Nausea within 30 days (dichotomous)					
	Mobilisation within 24 hours after surgery					
Study design	Randomised controlled trials					
	If no well-conducted RCTs are available, then observational studies with multivariate analysis will be investigated. Multivariate analysis must account for ASA score and age.					

1.4 1 Clinical evidence

1.4.1 2 Included studies

- 3 A search was conducted for trials comparing the effectiveness of intraoperative anaesthesia
- 4 and analgesia routines utilised for knee joint replacement surgery.
- Thirty-eight RCTs were included in the review; ^{15, 17, 29, 37, 43, 51, 55, 86, 89, 95, 98, 104, 134, 135, 139, 176, 181, 185, 186, 201, 225, 227, 230, 232, 236, 244, 267, 273, 292-294, 300, 305, 307, 309-311, 317, 320 these are summarised in}
- 7 Table 2 below. The table has been divided into the 15 comparisons found in the evidence
- 8 and studies with multiple comparisons feature multiple times. Evidence from these studies is
- 9 summarised in the clinical evidence summary below (Table 3).
- 10 See also the study selection flow chart in appendix C, study evidence tables in appendix D,
- 11 forest plots in appendix E and GRADE tables in appendix H.

1.4.2 Excluded studies

13 See the excluded studies list in appendix I.

14

15

Study	ry of studies included each co Intervention and comparison	Population	Outcomes	Comments
	esia versus general anaesthesia	Population	Outcomes	Comments
Mitchell 1991 ¹⁸⁵	One group had regional via epidural anaesthesia. The other group had general anaesthesia where sodium thiopental was used for induction.	Adults with osteoarthritis or rheumatoid arthritis who are scheduled for primary TKA. Mean (range) age: 64 (38- 84) ASA: not stated N=72	Thromboembolic complications	USA
Williams-Russo 1995 ^{309, 310}	One group had regional via epidural anaesthesia using lidocaine or bupivacaine. The other group had general anaesthesia induced with thiopental sodium, fentanyl and vecuronium. Maintenance with fentanyl and nitrous oxide.	People over 40 years old undergoing elective unilateral TKA Median age: 69 ASA: Not stated N=262	 Mortality Postoperative neurocognitive decline Thromboembolic complications Length of stay Mobilisation: time until transfer unassisted 	USA
Regional anaesth	esia versus general anaesthesia v	vith nerve block		
Kayupov 2018 ¹³⁵	One group had regional via combined spinal/epidural anaesthesia. The other group had general anaesthesia and continuous adductor canal block (CACB).	People with osteoarthritis who are scheduled to undergo primary unilateral TKA Mean age: 64, 63, 60 ASA: not stated N=99	 Postoperative pain Length of stay Mobilisation: ambulating distance on postoperative day 1 	USA
Regional anaesth	esia with LIA versus general anae	sthesia with LIA		
Harsten 2013 ⁹⁸	One group had regional via spinal anaesthesia using bupivacaine. The other group	People between 45 and 85 years of age with osteoarthritis undergoing	Thromboembolic complicationsLength of stay	Sweden

Study	Intervention and comparison	Population	Outcomes	Comments
	had general anaesthesia via target controlled infusion (TCI) with propofol and remifentanil. Towards the end of surgery, all subjects received infiltration of local anaesthetic (epinephrine and ropivacaine) in the perisurgical area.	TKA. Mean (SD) age: 68 (7) and 67 (7) ASA: I-III N=120	 Nausea Mobilisation within 24 hours after surgery 	
Regional anaesthes	sia with nerve block versus gene	ral anaesthesia with nerve blo	ock	
Kayupov 2018 ¹³⁵	One group had regional via spinal anaesthesia. The other group had general anaesthesia. All people had a continuous adductor canal block (CACB).	People with osteoarthritis who are scheduled to undergo primary unilateral TKA Mean age: 64, 63, 60 ASA: not stated N=94	 Postoperative pain Length of stay Mobilisation: ambulating distance on postoperative day 1 	USA
General and region	al anaesthesia versus general a	naesthesia and nerve block		
Davies 2004 ⁵¹	All people had general anaesthesia induced with propofol and fentanyl. One group had epidural anaesthesia using bupivacaine. commenced after surgical incision. The other group had combined femoral (3-in-1) and sciatic nerve block.	Adults undergoing unilateral primary total knee replacement Mean (SD) age: 73 (9) and 72 (10) ASA: I-III N=60	Postoperative pain	UK
Sakai 2013 ²³⁶	All people had general anaesthesia induced with propofol. One group had continuous femoral nerve block using ropivacaine. The other group had regional via epidural anaesthesia using ropivacaine.	Adults who are scheduled for primary unilateral TKA Median (range) age: 73 (53-86) and 72 (48-84) ASA: I-III N=66	NauseaMobilisation within 24 hours after surgery	Japan

Joint replacement: DRAFT

FOR

CONSULTATION

Joint replacement: DRAFT

FOR

CONSULTATION

Study	Intervention and comparison	Population	Outcomes	Comments
	femoral nerve block using bupivacaine and epinephrine. The other group had a sham block.	ASA: I-III N=40	Nausea	
Kayupov 2018 ¹³⁵	One group had regional via spinal anaesthesia and continuous adductor canal block (CACB). The other had regional via combined spinal/epidural anaesthesia.	People with osteoarthritis who are scheduled to undergo primary unilateral TKA Mean age: 64, 63, 60 ASA: not stated N=97	 Postoperative pain Length of stay Mobilisation: ambulation distance on Postoperative day 1 	USA
McNamee 2001 ¹⁷⁶	Everyone had regional via spinal anaesthesia using bupivacaine. One group had femoral and sciatic nerve blocks using bupivacaine. The other group had sham blocks.	Adults scheduled to undergo primary unilateral TKA. Mean (range) age: 70 (54- 84), 69 (58-83), 68 (47-83) ASA: I-III N=75	No outcomes	UK
YaDeau 2005 ³¹⁷	Everyone had regional via combined spinal epidural anaesthesia using bupivacaine. One group had femoral nerve block using bupivacaine and epinephrine whilst the other one had a placebo.	People under 85 years old with osteoarthritis scheduled for primary TKA Mean (SD) age: 72 (8) and 73 (8) ASA: not stated N=80	 Postoperative pain (VAS >/= 6) Nausea 	USA
Regional anaesthes	sia with local infiltration analges	ia (LIA) versus regional anaes	thesia with nerve block	
Ashraf 2013 ¹⁶	All people had regional via spinal anaesthesia using bupivacaine. The LIA group used ropivacaine, adrenaline and ketorolac into all layers of the knee joint. The nerve block group had single shot ultrasound guided femoral nerve block using ropivacaine.	People scheduled to undergo primary TKR Unclear age or ASA N=42	 Postoperative pain Postoperative use of analgesia Length of stay 	UK

Study	Intervention and comparison	Population	Outcomes	Comments
Choi 2016 ⁴³	All people had regional via spinal anaesthesia using bupivacauine and fentanyl. One group given intraoperative LIA using ropivacaine, epinephrine, and ketorolac and a sham femoral nerve block. The other received a single injection femoral nerve block using ropivacaine and sham LIA using saline.	Adults 85 years old or younger scheduled to undergo primary tricompartmental TKA ASA: I-III Mean (SD) age: 64 (7), 65 (9), 66 (8) N=80	 Postoperative pain Postoperative use of analgesia 	Canada
Grosso 2018 ⁸⁹	All people had regional via spinal anaesthesia. One group had LIA performed intraoperatively using bupivacaine at two points during surgery. The other received a adductor canal block (ACB) using bupivacaine.	People undergoing elective unilateral primary TKA Mean age: 69, 73, 71 ASA: not stated N=99	 Postoperative pain Postoperative use of analgesia Length of stay 	USA
Moghtadaei 2014 ¹⁸⁶	All people had regional via spinal anesthesia using bupivacaine hydrochloride. One group received LIA using ropivacaine, ketorolac, and epinephrine in 3 syringes utilised at 3 points during surgery. The other group had femoral nerve block using ropivacaine.	People with osteoarthritis, aged 20 to 85 years old, who are scheduled for TKA. Mean (SD) age: 67 (7) and 64 (7) ASA: I-III N=40	Hospital readmissionsNausea	Iran
Runge 2016 ²³⁰	All people had regional via spinal anaesthesia using bupivacaine. One group had Intraoperative LIA using ropivacaine, epinephrine, and ketorolac and the other received sham LIA. One group	Adults over 50 years of age, undergoing cemented unilateral primary TKA Mean (SD) age: 71 (8), 73 (7), 70 (8) ASA: I-III	No outcomes	Denmark There were 2 regional anaesthesia with nerve block groups

Study	Intervention and comparison	Population	Outcomes	Comments
	received femoral triangle block and obturator nerve block using bupivacaine, epinephrine, clonidine, and dexamethasone. The other group had sham blocks.	N=78		
Sawhney 2016 ²⁴⁴	All people had regional via spinal anaesthesia using bupivacaine. One group had LIA at 3 points during surgery during surgery using ropivacaine, morphine, ketorolac, and saline. The other group had an AC block using ropivacaine. Sham LIA and blocks also utilised.	Adults who are scheduled for primary TKA. Mean (SD) age: 67 (10) ASA: I-III N=105	 Postoperative pain Postoperative use of analgesia 	Canada
Sogbein 2017 ²⁶⁷	All people had regional via spinal anaesthesia using hyperbaric bupivacaine. One group had LIA at 3 points during using ropivacaine, epinephrine, morphine, and ketorolac. The other group had a motor sparing block using ropivacaine, epinephrine, morphine and ketorolac. This involved a adductor canal block (ACB), posterior pericapsular injection, and lateral femoral cutaneous nerve blocks utilised.	People 18 to 85 years old who are scheduled for elective primary TKA. Mean (SD) age: 68 (8) and 63 (9) ASA: I-III N=82	 Thromboembolic complications Postoperative use of analgesia Length of stay 	Canada
Uesugi 2014 ²⁹³	All people had regional via spinal anaesthesia using bupivacaine. One group had LIA at 2 points during surgery using ropivacaine, adrenaline,	People with osteoarthritis of the knee who were scheduled to undergo TKA. Mean (SD) age: 76 (6) and 76 (7)	 Postoperative pain: time to onset Postoperative use of analgesia 	Japan

Study	Intervention and comparison	Population	Outcomes	Comments
	morphine hydrochloride, dexamethasone and saline. The other group had femoral and sciatic nerve block using ropivacaine.	ASA: I-II N=210	Nausea	
Regional anaesthes	sia with nerve block and LIA vers	sus regional anaesthesia with	LIA	
Biswas 2018 ²⁹	All people had regional via spinal anaesthesia using bupivacaine and intraoperative LIA through ropivacaine, ketorolac and epinephrine. The nerve block group had an adductor canal block (ACB) while the other group had a sham ACB.	Adults capable of ambulating independently and ASA I-III undergoing elective unilateral TKA. Age (SD): 64 (8), 64 (8), 65 (9) N=134	 Postoperative pain requiring rescue IV PCA Postoperative use of analgesia Nausea 	Canada
Grosso 2018 ⁸⁹	All people had regional via spinal anaesthesia and LIA performed intraoperatively using bupivacaine at two points during surgery. One group had an adductor canal block (ACB) using bupivacaine.	People undergoing elective unilateral primary TKA Mean age: 69, 73, 71 ASA: not stated N=99	Postoperative painPostoperative use of analgesiaLength of stay	USA
Kim 2018 ¹³⁹	All people had regional via combined spinal epidural anaesthetic using mepivacaine and LIA using bupivacaine, epinephrine, methylprednisoline, cefazolin, and saline. This was injected at 2 times during the surgery. One group also had ACB and IPACK blocks using bupivacaine.	Adults with osteoarthritis who are scheduled for primary unilateral TKA Mean (SD) age: 67 (8) and 68 (7) ASA: I-III N=86	 Postoperative pain Postoperative use of analgesia Mobilisation: distance walked on postoperative day 1 	USA
Sawhney 2016 ²⁴⁴	All people had regional via spinal anaesthesia using	Adults who are scheduled for primary TKA.	Postoperative painPostoperative use of	Canada

Study	Intervention and comparison	Population	Outcomes	Comments
	bupivacaine and LIA at 3 points during surgery during surgery using ropivacaine, morphine, ketorolac, and saline. One group had AC block using ropivacaine. The other group had a sham nerve block.	Mean (SD) age: 67 (10) ASA: I-III N=108	analgesia	
Regional anaesthes	sia with nerve block and LIA vers	sus regional anaesthesia with	nerve block	
Grosso 2018 ⁸⁹	All people had regional via spinal anaesthesia and an adductor canal block (ACB) using bupivacaine. One group received LIA performed intraoperatively using bupivacaine at two points during surgery.	People undergoing elective unilateral primary TKA Mean age: 69, 73, 71 ASA: not stated N=99	 Postoperative pain Postoperative use of analgesia Length of stay 	USA
Safa 2014 ²³²	All people had regional via spinal anaesthesia using hypobaric bupivacaine. One group had LIA using ropivacaine utilised at the end of the surgical procedure. The other group had femoral nerve block using ropivacaine. LIA nerve block and LIA placebos were used.	Adults 18-75 years old who are scheduled for unilateral primary TKA Mean age: 61 ASA: I-III N=67	Length of stay	Canada
Sawhney 2016 ²⁴⁴	All people had regional via spinal anaesthesia using bupivacaine and AC block using ropivacaine. One group had LIA at 3 points during surgery during surgery using ropivacaine, morphine, ketorolac, and saline. The other group had sham LIA.	Adults who are scheduled for primary TKA. Mean (SD) age: 67 (10) ASA: I-III N=105	 Postoperative pain Postoperative use of analgesia 	Canada

			_	_
Study	Intervention and comparison	Population	Outcomes	Comments
Tziona 2018 ²⁹²	All people had regional via spinal anaesthesia using ropivacaine and an ultrasound guided ACB using ropivacaine and dexamethasone. One group had LIA using ropivacaine, adrenaline, and saline injected twice during surgery. The other group had placebo LIA.	Adults who are scheduled for primary unilateral cemented TKA Mean (SD) age: 73 (7) and 72 (9) ASA: I-III N=40	 Postoperative pain Postoperative use of analgesia Nausea 	Greece
Watson 2005 ³⁰⁵	All people had regional via spinal anaesthesia using bupivacaine and lumbar plexus block and sciatic nerve block using levobupivacaine. One group had LIA using levobupivacaine infused into the plexus block catheter postoperatively. LIA placebo used in the other group.	Adults with osteoarthritis scheduled for primary unilateral bicompartmental cemented TKA. Mean (SD) age: 69 (7) and 72 (7) ASA: I-III N=32	Mobilisation within 24 hours after surgery	UK
General anaesthesi	a with LIA versus general anaes	thesia		
Rosen 2010 ²²⁷	All people had general anaesthesia. One group had LIA using ropivacaine injected into the intraarticular capsule after closure. The other group had a LIA placebo.	Adults scheduled to have unilateral elective primary TKA. Mean age: 71 ASA: not stated N=48	Thromboembolic complicationsLength of stayNausea	USA
General anaesthesi	a with nerve block versus gener	al anaesthesia		
Stav 2017 ²⁷³	All people had general anaesthesia vi total intravenous anaesthesia with propofol and remifentanil. One group had a single injection femoral nerve block using bupivacaine. A second nerve block group had	Adults with osteoarthritis who are scheduled to undergo elective TKA Mean (SD) age: 69 (7), 69 (9), 67 (7) ASA: I-III	Postoperative painPostoperative use of analgesia	Israel

Study	Intervention and comparison	Population	Outcomes	Comments
	multiple blocks on femoral, sciatic, obturator, and lateral femoral cutaneous nerves. A third group did not have a nerve block.	N=107		
General anaesthesi	ia with LIA versus general anaes	thesia with nerve block		
Kastelik 2019 ¹³⁴	All people had general anaesthesia maintained with propofol or sevoflurane and bolus doses of fentanyl or continuous administration of remifentanil. One group had a single shot sciatic nerve block using ropivacaine and adductor canal block using prilocaine. The other group had periarticular infiltration with ropivacaine around knee joint capsule including the posterior joint structures, periarticular soft tissue and subcutaneous soft tissue.	Adults undergoing elective, primary TKA under general anaesthesia Mean (SD) age: 67 (10) ASA: I-III N=40	Length of stayMobilisation	Germany
Rizk 2017 ²²⁵	All people had general anaesthesia. One group had LIA via Intraarticular and periarticular injections using ropivacaine, ketorolac, epinephrine, and morphine. The other group had adductor canal block (ACB) and sciatic nerve block (SNB) using ropivacaine.	People with primary osteoarthritis scheduled for unilateral primary TKA Mean (SD) age: 67 (7) and 69 (7) ASA: not stated N=75	 Postoperative use of analgesia Length of stay Mobilisation within 24 hours after surgery 	Egypt
Youm 2016 ³²⁰	All people had general anaesthesia. One group had LIA before fixation of the implants using ropivacaine,	People 80 years old or younger with osteoarthritis who are scheduled to have unilateral TKA.	No outcomes	South Korea

Study	Intervention and comparison	Population	Outcomes	Comments
	morphine, epinephrine, methylprednisoline, ketorolac, cefoxitin, and saline. The other group had femoral nerve block using ropivacaine.	Mean age: 68, 70, 68 ASA: not stated N=60		
	a with nerve block and LIA vers	us general anaesthesia with L	IA	
Wallace 2012 ³⁰⁰	Everyone had general anaesthesia and peri-articular LIA using levobupivacaine, morphine, ketorolac, adrenaline, and saline. One group alos had femoral nerve block using levobupivacaine.	People undergoing primary unilateral TKR Median (IQR) age: 63.5 (61- 74) and 63.5 (55.5-65) ASA: not stated N=46	No outcomes	UK
Widmer 2012 ³⁰⁷	Evereyone had general anaesthesia using propofol and maintained with sevoflurane. They also had LIA during the surgery using ropivacaine and adrenaline. One group had a preoperative femoral nerve block using ropivacaine. Sham nerve block used in the other group.	Adults scheduled for unilateral primary TKA Median (IQR) age: 72 (64- 77) and 69 (63-76) ASA: not stated N=55	 Postoperative pain Thromboembolic complications Postoperative use of analgesia 	Australia
Youm 2016 ³²⁰	All people had general anaesthesia and LIA before fixation of the implants using ropivacaine, morphine, epinephrine, methylprednisoline, ketorolac, cefoxitin, and saline. One group had femoral nerve block using ropivacaine	People 80 years old or younger with osteoarthritis who are scheduled to have unilateral TKA. Mean age: 68, 70, 68 ASA: not stated N=60	No outcomes	South Korea
General anaesthesi	a with nerve block and LIA vers	us general anaesthesia with n	erve block	
Aso 2018 ¹⁷	All people had general anaesthesia induced with	Adults up to 85 years old undergoing primary TKA for	No outcomes	Japan

Study	Intervention and comparison	Population	Outcomes	Comments
	propofol, fentanyl, and rocuronium followed by continuous propofol and remifentanil. It was unclear how and when the femoral nerve block was administered. LIA undertaken after the bone cut. One group received LIA via ropivacaine, saline, and dexamethasone while the other received saline alone.	knee osteoarthritis Mean (SD) age: 72 (6) and 75 (6) ASA: not stated N=40		
Youm 2016 ³²⁰	All people had general anaesthesia and femoral nerve block using ropivacaine. One group had LIA before fixation of the implants using ropivacaine, morphine, epinephrine, methylprednisoline, ketorolac, cefoxitin, and saline. or full evidence tables. nent of clinical studies inclu	People 80 years old or younger with osteoarthritis who are scheduled to have unilateral TKA. Mean age: 68, 70, 68 ASA: not stated N=60	No outcomes	South Korea
(a) <insert here="" note=""></insert>				
See appendix D fo	r full evidence tables.			

4 Table 3: Clinical evidence summary: Regional anaesthesia versus general anaesthesia

Table of Chillean Cyladiles Call	a. y. itogit			30.10. a.	
	No of		Relativ	Anticipated absolute effects	
	Participan		e		
Outcomes	ts (studies) Follow up	Quality of the evidence (GRADE)	effect (95% CI)	Risk with Control	Risk difference with Regional versus general (95% CI)
Mortality	253 (1 study) 2 months	⊕⊖⊖ VERY LOW ^{1,2} due to risk of bias,	RR 0.9 (0.06 to 14.27)	8 per 1000	1 fewer per 1000 (from 8 fewer to 111 more)

	No of		Relativ	Anticipated absolute effects	
Outcomes	Participan ts (studies) Follow up	Quality of the evidence (GRADE)	e effect (95% CI)	Risk with Control	Risk difference with Regional versus general (95% CI)
		imprecision			
Mortality	Not reported				
Quality of life	Not reported				
Postoperative neurocognitive decline ³ Boston Naming. Scale from: 0 to 30.	253 (1 study) 1 weeks	⊕⊕⊖⊖ LOW¹ due to risk of bias		The mean postoperative neurocognitive decline in the control groups was 0	The mean postoperative neurocognitive decline in the intervention groups was 0.3 lower (0.93 lower to 0.33 higher)
Postoperative neurocognitive decline ³ Benton Visual Retention. Scale from: 0 to 10.	253 (1 study) 1 weeks	⊕⊕⊖ LOW¹ due to risk of bias		The mean postoperative neurocognitive decline in the control groups was -0.8	The mean postoperative neurocognitive decline in the intervention groups was 0 higher (0.48 lower to 0.48 higher)
Postoperative neurocognitive decline ³ Wechsler Adult Intelligence Test. Scale from: 0 to 93.	253 (1 study) 1 weeks	⊕⊕⊖ LOW¹ due to risk of bias		The mean postoperative neurocognitive decline in the control groups was -2.7	The mean postoperative neurocognitive decline in the intervention groups was 1 lower (2.49 lower to 0.49 higher)
Postoperative neurocognitive decline ³ Delirium	253 (1 study) 1 weeks	⊕⊖⊖ VERY LOW ^{1,2} due to risk of bias, imprecision	RR 1.2 (0.59 to 2.44)	100 per 1000	20 more per 1000 (from 41 fewer to 144 more)
Thromboembolic complications DVT or PE	250 (2 studies) prior to discharge	⊕⊖⊖ VERY LOW ^{1,2} due to risk of bias, imprecision	RR 0.93 (0.69 to 1.25)	412 per 1000	29 fewer per 1000 (from 128 fewer to 103 more)
Hospital readmission	Not reported	I			
Length of stay	253	$\oplus \oplus \ominus \ominus$		The mean length of stay in the	The mean length of stay in the

	No of		Relativ	Anticipated absolute effects		
Outcomes	Participan ts (studies) Follow up	Quality of the evidence (GRADE)	e effect (95% CI)	Risk with Control	Risk difference with Regional versus general (95% CI)	
	(1 study)	LOW ¹ due to risk of bias		control groups was 12.7 days	intervention groups was 0.6 lower (1.68 lower to 0.48 higher)	
Mobilisation time until transfer unassisted	253 (1 study)	⊕⊕⊖ LOW¹ due to risk of bias		The mean mobilisation in the control groups was 6.9 days	The mean mobilisation in the intervention groups was 0.3 lower (1.08 lower to 0.48 higher)	

Downgraded by 1 increment if the majority of the evidence was at high risk of bias and downgraded by 2 increments if the majority of the evidence was at very high risk of bias.

1 Table 4: Clinical evidence summary: Regional anaesthesia versus general anaesthesia with nerve block

	No of			Anticipated absolute effects	
Outcomes	Participan ts Quality of (studies) evidence Follow up (GRADE)		Relativ e effect (95% CI)	Risk with Control	Risk difference with Regional versus general with nerve block (95% CI)
Mortality	Not reported				
Quality of life	Not reported				
Postoperative pain Defence and Veterans Pain Rating Scale. Scale from: 0 to 10.	91 (1 study) 1 days	⊕⊖⊖ VERY LOW ^{1,2} due to risk of bias, imprecision		The mean postoperative pain in the control groups was 3.3	The mean postoperative pain in the intervention groups was 0.8 higher (0.17 lower to 1.77 higher)
Postoperative neurocognitive decline	Not reported				
Thromboembolic complications	Not reported				
Hospital readmission	Not reported				

² Downgraded by 1 increment if the confidence interval crossed 1 MID or by 2 increments if the confidence interval crossed both MIDs.

³ Neurocognitive decline outcomes could not be meta-analysed because the 3 continuous outcomes came from the same study and the 4th outcome was dichotomous.

	No of			Anticipated absolute effects		
Outcomes	Participan ts Quality of the (studies) evidence Follow up (GRADE)		Relativ e effect (95% CI)	Risk with Control	Risk difference with Regional versus general with nerve block (95% CI)	
Length of stay	91 (1 study)	⊕⊕⊖ LOW ^{1,2} due to risk of bias, imprecision		The mean length of stay in the control groups was 53 hours	The mean length of stay in the intervention groups was 6 hours higher (6.76 lower to 18.76 higher)	
Mobilisation ambulating distance on postoperative day 1	85 (1 study)	⊕⊖⊖ VERY LOW ^{1,2} due to risk of bias, imprecision		The mean mobilisation in the control groups was 235 metres	The mean mobilisation in the intervention groups was 89 lower (144.35 to 33.65 lower)	

¹ Downgraded by 1 increment if the majority of the evidence was at high risk of bias and downgraded by 2 increments if the majority of the evidence was at very high risk of bias.

² Downgraded by 1 increment if the confidence interval crossed 1 MID or by 2 increments if the confidence interval crossed both MIDs.

1 Table 5: Clinical evidence summary: Regional anaesthesia with LIA versus general anaesthesia with LIA

	No of			Anticipated absolute effects			
Outcomes	Participant s (studies) Follow up	Quality of the evidence (GRADE)	Relativ e effect (95% CI)	Risk with Control	Risk difference with Regional with LIA versus general with LIA (95% CI)		
Mortality	Not reported						
Quality of life	Not reported						
Postoperative pain	Not reported						
Postoperative neurocognitive decline	Not reported	Not reported					
Thromboembolic complications Pulmonary embolism	120 (1 study) unclear	⊕⊖⊖ VERY LOW ^{1,2} due to risk of bias, imprecision	RR 1 (0.06 to 15.62)	17 per 1000	0 fewer per 1000 (from 16 fewer to 244 more)		

	No of			Anticipated absolute effects	
Outcomes	Participant s (studies) Follow up	Quality of the evidence (GRADE)	Relativ e effect (95% CI)	Risk with Control	Risk difference with Regional with LIA versus general with LIA (95% CI)
Hospital readmission	Not reported				
Length of stay	120 (1 study)	⊕⊕⊖⊖ LOW ^{1,2} due to risk of bias, imprecision		The mean length of stay in the control groups was 46 hours	The mean length of stay in the intervention groups was 6 higher (2.51 to 9.49 higher)
Nausea Morning and afternoon of day after surgery	240 (2 studies)	⊕⊖⊖ VERY LOW ^{1,2,5} due to risk of bias, inconsistency, imprecision	RR - 0.14 (-0.68 to 0.4) ⁴	142 per 1000	140 fewer per 1000 (from 680 fewer to 400 more) ³
Mobilisation within 24 hours after surgery	120 (1 study)	⊕⊕⊕⊝ MODERATE¹ due to risk of bias	RR 0.98 (0.94 to 1.03)	1000 per 1000	20 fewer per 1000 (from 60 fewer to 30 more)

1 Table 6: Clinical evidence summary: Regional anaesthesia with nerve block versus general anaesthesia with nerve block

	<u> </u>						
	No of	Quality of (s) the evidence (Anticipated absolute effects			
Outcomes	Participan ts (studies) Follow up		Relativ e effect (95% CI)	Risk with Control	Risk difference with Regional with nerve block versus general with nerve block (95% CI)		
Mortality	Not reported						
Quality of life	Not reported	Not reported					
Postoperative pain	88	$\oplus \oplus \oplus \ominus$		The mean postoperative	The mean postoperative pain in the		

Downgraded by 1 increment if the majority of the evidence was at high risk of bias and downgraded by 2 increments if the majority of the evidence was at very high risk of bias.

² Downgraded by 1 increment if the confidence interval crossed 1 MID or by 2 increments if the confidence interval crossed both MIDs.

³ Absolute effect calculated with risk difference

⁴ Analysis with risk difference due to low events rate ⁵ Downgraded by 1 or 2 increments because the point estimate varies widely across studies, unexplained by subgroup analysis. Random effects (DerSimonian and Laird) model was employed.

	No of	No of Participan ts Quality of e effect (studies) the evidence Follow up (GRADE) CI)		Anticipated absolute effects	S		
Outcomes	ts (studies)			Risk with Control	Risk difference with Regional with nerve block versus general with nerve block (95% CI)		
Defence and Veterans Pain Rating Scale. Scale from: 0 to 10.	(1 study) 1 days	MODERATE ¹ due to imprecision		pain in the control groups was 3.3	intervention groups was 0.4 lower (1.24 lower to 0.44 higher)		
Postoperative neurocognitive decline	Not reported	Not reported					
Thromboembolic complications	Not reported						
Hospital readmission	Not reported	ĺ					
Length of stay	88 (1 study)	⊕⊕⊕ HIGH		The mean length of stay in the control groups was 53 hours	The mean length of stay in the intervention groups was 2 lower (13.84 lower to 9.84 higher)		
Mobilisation ambulation distance on postoperative day 1	88 (1 study)	⊕⊕⊕⊝ MODERATE² due to risk of bias		The mean mobilisation in the control groups was 218 metres	The mean mobilisation in the intervention groups was 17 higher (39.45 lower to 73.45 higher)		

1 Table 7: Clinical evidence summary: General and regional anaesthesia versus general anaesthesia and nerve block

	No of			Anticipated absolute effects			
(studies) evidence		Quality of the evidence (GRADE)	Relative effect (95% CI)	Risk with Control	Risk difference with General and regional versus general and nerve block (95% CI)		
Mortality	Not reported						
Quality of life	Not reported						
Postoperative pain no pain on movement	59 (1 study) during hospital recovery	⊕⊖⊖ VERY LOW ^{1,2} due to risk of bias, imprecision	RR 1.49 (1.01 to 2.18)	533 per 1000	261 more per 1000 (from 5 more to 629 more)		

¹ Downgraded by 1 increment if the confidence interval crossed 1 MID or by 2 increments if the confidence interval crossed both MIDs.
² Downgraded by 1 increment if the majority of the evidence was at high risk of bias and downgraded by 2 increments if the majority of the evidence was at very high risk of bias.

	No of			Anticipat	ed absolute effects
Outcomes	Participants (studies) Follow up	Quality of the evidence (GRADE)	Relative effect (95% CI)	Risk with Control	Risk difference with General and regional versus general and nerve block (95% CI)
Postoperative neurocognitive decline	Not reported				
Thromboembolic complications	Not reported				
Hospital readmission	Not reported				
Nausea/Vomiting	60 (1 study) prior to hospital discharge	⊕⊖⊖ VERY LOW ^{1,2} due to risk of bias, imprecision	RR 1.5 (0.47 to 4.78)	133 per 1000	67 more per 1000 (from 71 fewer to 504 more)
Mobilisation within 24 hours after surgery Ability to perform a straight-leg raise	60 (1 study)	⊕⊖⊖ VERY LOW ^{1,2} due to risk of bias, imprecision	RR 0.57 (0.19 to 1.75)	233 per 1000	100 fewer per 1000 (from 189 fewer to 175 more)

¹ Downgraded by 1 increment if the majority of the evidence was at high risk of bias and downgraded by 2 increments if the majority of the evidence was at very high risk of bias.

² Downgraded by 1 increment if the confidence interval crossed 1 MID or by 2 increments if the confidence interval crossed both MIDs.

1 Table 8: Clinical evidence summary: Regional anaesthesia with LIA versus regional anaesthesia

			Relativ	Anticipated absolute effects				
Outcomes	No of Participants (studies) Follow up	Quality of the evidence (GRADE)	e effect (95% CI)	Risk with Control	Risk difference with Regional with LIA versus regional (95% CI)			
Mortality	Not reported							
Quality of life	Not reported							
Postoperative pain VAS. Scale from: 0 to 10.	413 (6 studies ¹) 0-1 days	⊕⊕⊖ LOW ^{2,3} due to risk of bias, imprecision		The mean postoperative pain in the control groups was 3	The mean postoperative pain in the intervention groups was 0.66 lower (1.13 to 0.2 lower)			
Postoperative pain Person removed from study due to pain	56 (1 study) while still	⊕⊖⊖ VERY LOW ^{2,3} due to risk of bias,	Peto OR 0.13	103 per 1000	90 fewer per 1000 (from 102 fewer to 36 more)			

Joint replacement: DRAFT

FOR

CONSULTATION

			Relativ	Anticipated absolute effects	
Outcomes	No of Participants (studies) Follow up	Quality of the evidence (GRADE)	e effect (95% CI)	Risk with Control	Risk difference with Regional with LIA versus regional (95% CI)
	points				

1 Table 9: Clinical evidence summary: Regional anaesthesia with nerve block versus regional anaesthesia

			Relati	Anticipated absolute effects	
Outcomes	No of Participants (studies) Follow up	Quality of the evidence (GRADE)	ve effect (95% CI)	Risk with Control	Risk difference with Regional with nerve block versus regional (95% CI)
Mortality	Not reported				
Quality of life	Not reported				
Postoperative pain Defence and Veterans Pain Rating Scale or VAS. Scale from: 0 to 10.	125 (2 studies) 2 hours after surgery or postoperative day 1	⊕⊕⊕ HIGH		The mean postoperative pain in the control groups was 3.6	The mean postoperative pain in the intervention groups was 1.34 lower (2.01 to 0.68 lower)
Postoperative pain VAS >/= 6	80 (1 study) postoperative day 1	⊕⊕⊕⊝ MODERATE¹ due to risk of bias	RR 0.16 (0.04 to 0.66)	308 per 1000	258 fewer per 1000 (from 105 fewer to 295 fewer)
Postoperative neurocognitive decline	Not reported				
Thromboembolic complications	Not reported				
Hospital readmission	Not reported				
Postoperative use of analgesia	40	$\oplus \oplus \ominus \ominus$		The mean postoperative use	The mean postoperative use

¹ 2 intervention groups from Han 2007 utilised in this analysis. Comparator group halved in size to prevent double counting.
² Downgraded by 1 increment if the majority of the evidence was at high risk of bias and downgraded by 2 increments if the majority of the evidence was at very high risk of bias.

³ Downgraded by 1 increment if the confidence interval crossed 1 MID or by 2 increments if the confidence interval crossed both MIDs.

⁴ Downgraded by 1 or 2 increments because the point estimate varies widely across studies, unexplained by subgroup analysis.

			Relati	Anticipated absolute effects	3
Outcomes	No of Participants (studies) Follow up	Quality of the evidence (GRADE)	ve effect (95% CI)	Risk with Control	Risk difference with Regional with nerve block versus regional (95% CI)
Accumulated morphine consumption	(1 study) 1 days	LOW ^{1,2} due to risk of bias, imprecision		of analgesia in the control groups was 28 mg	of analgesia in the intervention groups was 10.08 lower (17.88 to 2.28 lower)
Length of stay	85 (1 study)	⊕⊕⊕⊝ MODERATE² due to imprecision		The mean length of stay in the control groups was 59 hours	The mean length of stay in the intervention groups was 8 lower (16.5 lower to 0.5 higher)
Nausea	40 (1 study) while in hospital	⊕⊕⊖ LOW1,5 due to risk of bias, imprecision	RD 0 (-0.09 to 0.09) ⁴	See comment	0 fewer per 1000 (from 90 fewer to 90 more) ³
Mobilisation: Ambulation distance on postoperative day 1	85 (1 study) 1 days	⊕⊕⊖⊖ LOW ^{1,2} due to risk of bias, imprecision		The mean mobilisation: in the control groups was 146 metres	The mean mobilisation: in the intervention groups was 89 higher (33.65 to 144.35 higher)

1 Table 10: Clinical evidence summary: Regional anaesthesia with LIA versus regional anaesthesia with nerve block

Outcomes	No of Participants	Quality of the	Relati	Anticipated absolute effects
----------	--------------------	----------------	--------	------------------------------

Downgraded by 1 increment if the majority of the evidence was at high risk of bias and downgraded by 2 increments if the majority of the evidence was at very high risk of bias.

² Downgraded by 1 increment if the confidence interval crossed 1 MID or by 2 increments if the confidence interval crossed both MIDs.

³ Absolute effect calculated using the risk difference

⁴ Analysed using risk difference due to zero events in both groups

⁵ Downgraded one increment for imprecision as it is a small study with no events.

	(studies) Follow up	evidence (GRADE)	ve effect (95% CI)	Risk with Control	Risk difference with Regional with LIA versus regional with nerve block (95% CI)
Mortality	Not reported				
Quality of life	Not reported				
Postoperative pain VAS or NRS. Scale from: 0 to 10.	319 (4 studies) all at some point before the end of postoperative day 1	⊕⊕⊖ LOW ^{1,2} due to risk of bias, imprecision		The mean postoperative pain in the control groups was 4	The mean postoperative pain in the intervention groups was 0.95 lower (1.5 to 0.39 lower)
Postoperative pain time to onset	200 (1 study)	⊕⊕⊕⊝ MODERATE¹ due to risk of bias		The mean postoperative pain in the control groups was 15.3 hours	The mean postoperative pain in the intervention groups was 6.9 lower (9.34 to 4.46 lower)
Postoperative neurocognitive decline	Not reported				
Thromboembolic complications DVT	70 (1 study) unclear	⊕⊖⊖ VERY LOW ^{1,2} due to risk of bias, imprecision	Peto OR 0.14 (0.0 to 6.82)	29 per 1000	25 fewer per 1000 (from 29 fewer to 166 more)
Hospital readmissions For irrigation, debridement and polythene exchange	40 (1 study) 4 weeks	⊕⊖⊖ VERY LOW ^{1,2} due to risk of bias, imprecision	Peto OR 7.39 (0.15 to 372.38	0 per 1000	50 more per 1000 (from 80 fewer to 180 more) ³
Postoperative use of analgesia Number of suppositories used	200 (1 study) 48 hours after surgery	⊕⊕⊕⊖ MODERATE¹ due to risk of bias		The mean postoperative use of analgesia in the control groups was 2.8 suppositories	The mean postoperative use of analgesia in the intervention groups was 0.1 higher (0.27 lower to 0.47 higher)

			Relati	Anticipated absolute effects		
Outcomes	No of Participants Quality of the (studies) evidence utcomes Follow up (GRADE)		ve effect (95% CI)	Risk with Control	Risk difference with Regional with LIA versus regional with nerve block (95% CI)	
Postoperative use of analgesia Usage in mg	389 (5 studies) varying time points no later than postoperative day 3	⊕⊖⊖ VERY LOW ^{1,2,4} due to risk of bias, inconsistency, imprecision		The mean postoperative use of analgesia ranged across control groups from 7-176.5 mg	The mean postoperative use of analgesia in the intervention groups was 0.29 standard deviations lower (0.61 lower to 0.03 higher)	
Length of stay	214 (4 studies)	⊕⊕⊕⊖ MODERATE¹ due to risk of bias		The mean length of stay in the control groups was 4.5 days	The mean length of stay in the intervention groups was 0.29 lower (0.61 lower to 0.03 higher)	
Nausea (and vomiting in one paper)	240 (2 studies) unclear	⊕⊖⊖ VERY LOW ^{1,2} due to risk of bias, imprecision	RR 1.32 (0.59 to 2.94)	75 per 1000	24 more per 1000 (from 31 fewer to 146 more)	

Downgraded by 1 increment if the majority of the evidence was at high risk of bias and downgraded by 2 increments if the majority of the evidence was at very high risk of bias.

1 Table 11: Clinical evidence summary: Regional anaesthesia with nerve block and LIA versus regional anaesthesia with LIA

			Relativ	Anticipated absolute effects		
Outcomes	No of Participants (studies) Follow up	Quality of the evidence (GRADE)	e effect (95% CI)	Risk with Control	Risk difference with Regional with nerve block and LIA versus regional with LIA (95% CI)	
Mortality	Not reported					
Quality of life	Not reported					

² Downgraded by 1 increment if the confidence interval crossed 1 MID or by 2 increments if the confidence interval crossed both MIDs. ³ Absolute effect calculated using the risk difference. RD: 0.05 [-0.08, 0.18]

⁴ Downgraded by 1 or 2 increments because the point estimate varies widely across studies, unexplained by subgroup analysis. Random effects model used.

Joint replacement: DRAFT

FOR

CONSULTATION

			e effect (95%	Anticipated absolute effects		
Outcomes	No of Participants (studies) Follow up	Quality of the evidence (GRADE)		Risk with Control	Risk difference with Regional with nerve block and LIA versus regional with LIA (95% CI)	
Distance walked on postoperative day 1	(1 study)	MODERATE ² due to imprecision		control groups was 81 metres	intervention groups was 6.6 higher (16.44 lower to 29.64 higher)	

¹ Downgraded by 1 increment if the majority of the evidence was at high risk of bias and downgraded by 2 increments if the majority of the evidence was at very high risk of bias.

² Downgraded by 1 increment if the confidence interval crossed 1 MID or by 2 increments if the confidence interval crossed both MIDs.

1 Table 12: Clinical evidence summary: Regional anaesthesia with nerve block and LIA versus regional anaesthesia with nerve block

			Relativ	Anticipated absolute effects		
Outcomes	No of Participants (studies) Follow up	Quality of the evidence (GRADE)	e effect (95% CI)	Risk with Control	Risk difference with Regional with nerve block and LIA versus regional with nerve block (95% CI)	
Mortality	Not reported					
Quality of life	Not reported					
Postoperative pain VAS or NRS. Scale from: 0 to 10.	240 (3 studies) varies within 1 day surgery	⊕⊖⊖ VERY LOW ^{1,2,3} due to risk of bias, inconsistency, imprecision		The mean postoperative pain in the control groups was 5	The mean postoperative pain in the intervention groups was 1.72 lower (2.26 to 1.17 lower)	
Postoperative neurocognitive decline	Not reported					
Thromboembolic complications	Not reported					
Hospital readmission	Not reported					
Postoperative use of analgesia	240 (3 studies) varies within 3	⊕⊕⊝ LOW ^{1,3} due to risk of bias,		The mean postoperative use of analgesia ranged across control groups from	The mean postoperative use of analgesia in the intervention groups was	

³ Downgraded by 1 or 2 increments because the point estimate varies widely across studies, unexplained by subgroup analysis. Random effects model used.

			Relativ	Anticipated absolute effects		
Outcomes	No of Participants (studies) Follow up	Quality of the evidence (GRADE)	e effect (95% CI)	Risk with Control	Risk difference with Regional with nerve block and LIA versus regional with nerve block (95% CI)	
Opioid consumption	days of surgery	imprecision		7-131 mg	0.66 standard deviations lower (0.92 to 0.4 lower)	
Length of stay	171 (2 studies)	⊕⊕⊕⊝ MODERATE¹ due to risk of bias		The mean length of stay in the control groups was 3.5 days	The mean length of stay in the intervention groups was 0.18 lower (0.53 lower to 0.18 higher)	
Nausea	40 (1 study) within 24 hours of surgery	⊕⊖⊖ VERY LOW ^{1,3} due to risk of bias, imprecision	RR 0.5 (0.05 to 5.08)	100 per 1000	50 fewer per 1000 (from 95 fewer to 408 more)	
Mobilisation within 24 hours after surgery	32 (1 study)	⊕⊕⊕⊝ MODERATE¹ due to risk of bias	RR 9.94 (1.52 to 65.02)	0 per 1000	310 more per 1000 (from 80 more to 550 more) ⁴	

Downgraded by 1 increment if the majority of the evidence was at high risk of bias and downgraded by 2 increments if the majority of the evidence was at very high risk of bias.

1 Table 13: Clinical evidence summary: General anaesthesia with LIA versus general anaesthesia

	No of			Anticipated absolute effects	
Outcomes	Participant s (studies) Follow up	Quality of the evidence (GRADE)	Relative effect (95% CI)	Risk with Control	Risk difference with General with LIA versus general (95% CI)
Mortality	Not reported				

² Downgraded by 1 or 2 increments because the point estimate varies widely across studies, unexplained by subgroup analysis. Random effects model used.

³ Downgraded by 1 increment if the confidence interval crossed 1 MID or by 2 increments if the confidence interval crossed both MIDs. ⁴ Absolute effect calculated using the risk difference. RD: 0.31 [0.08, 0.55]]

	No of			Anticipated absolute effects		
Outcomes	Participant s (studies) Follow up	Quality of the evidence (GRADE)	Relative effect (95% CI)	Risk with Control	Risk difference with General with LIA versus general (95% CI)	
Quality of life	Not reported					
Postoperative pain	Not reported					
Postoperative neurocognitive decline	Not reported					
Thromboembolic complications Proximal DVT	48 (1 study) unclear	⊕⊖⊖ VERY LOW ^{2,3} due to risk of bias, imprecision	RR 7.39 (0.15 to 372.38)	0 per 1000	40 more per 1000 (from 70 fewer to 150 more) ¹	
Hospital readmission	Not reported					
Length of stay	48 (1 study)	⊕⊕⊖ LOW ^{2,3} due to risk of bias, imprecision		The mean length of stay in the control groups was 142 hours	The mean length of stay in the intervention groups was 16 lower (47.12 lower to 15.12 higher)	
Nausea	48 (1 study) unclear	⊕⊖⊖ VERY LOW ^{2,3} due to risk of bias, imprecision	RR 0.82 (0.42 to 1.61)	458 per 1000	82 fewer per 1000 (from 266 fewer to 280 more)	

1 Table 14: Clinical evidence summary: General anaesthesia with nerve block versus general anaesthesia

	y			in refere general amacemee	- v.
	No of		Relativ	Anticipated absolute effects	
	Participa		е		
	nts	Quality of the	effect		Risk difference with General
	(studies)	evidence	(95%		with nerve block versus
Outcomes	Follow up	(GRADE)	ČI)	Risk with Control	general (95% CI)
Mortality	Not reported	b			

¹ Absolute effect calculated using the risk difference. RD: 0.04 (-0.07, 0.15)
² Downgraded by 1 increment if the majority of the evidence was at high risk of bias and downgraded by 2 increments if the majority of the evidence was at very high risk of bias

³ Downgraded by 1 increment if the confidence interval crossed 1 MID or by 2 increments if the confidence interval crossed both MIDs

	No of		Relativ	Anticipated absolute effects		
Outcomes	Participa nts (studies) Follow up	Quality of the evidence (GRADE)	e effect (95% CI)	Risk with Control	Risk difference with General with nerve block versus general (95% CI)	
Quality of life	Not reported	d				
Postoperative pain VAS at rest on postoperative day 0. Scale from: 0 to 100.	91 (2 studies ¹)	⊕⊖⊖ VERY LOW ^{2,3,4} due to risk of bias, inconsistency, imprecision		The mean postoperative pain in the control groups was 48	The mean postoperative pain in the intervention groups was 10.34 lower (32.03 lower to 11.35 higher)	
Postoperative neurocognitive decline	Not reported	Not reported				
Thromboembolic complications	Not reported	d				
Hospital readmission	Not reported					
Postoperative use of analgesia Morphine consumption via PCA in mg on postoperative day 0	91 (2 studies ¹)	⊕⊖⊖⊖ VERY LOW ^{2,3} due to risk of bias, inconsistency		The mean postoperative use of analgesia in the control groups was 22 mg	The mean postoperative use of analgesia in the intervention groups was 13.54 lower (25.74 to 1.34 lower)	

1 Table 15: Clinical evidence summary: General anaesthesia with LIA versus general anaesthesia with nerve block

	No of		Relativ e effect (95% CI)	Anticipated absolute effects		
Outcomes	Participant s (studies) Follow up	Quality of the evidence (GRADE)		Risk with Control	Risk difference with General with LIA versus general with nerve block (95% CI)	
Mortality	Not reported					
Quality of life	Not reported					

¹ Both results from the same study but utilising different treatment groups ² Downgraded by 1 increment if the majority of the evidence was at high risk of bias and downgraded by 2 increments if the majority of the evidence was at very high risk of bias.

³ Downgraded by 1 or 2 increments because the point estimate varies widely across studies, unexplained by subgroup analysis. Random effects model used.

Downgraded by 1 increment if the confidence interval crossed 1 MID or by 2 increments if the confidence interval crossed both MIDs.

	No of			Anticipated absolute effects		
Outcomes	Participant s (studies) Follow up	Quality of the evidence (GRADE)	Relativ e effect (95% CI)	Risk with Control	Risk difference with General with LIA versus general with nerve block (95% CI)	
Postoperative pain	Not reported					
Postoperative neurocognitive decline	Not reported					
Thromboembolic complications	Not reported					
Hospital readmission	Not reported					
Postoperative use of analgesia Opioid consumption	75 (1 study) 48 hours after surgery	⊕⊖⊖ VERY LOW ^{1,2} due to risk of bias, imprecision		The mean postoperative use of analgesia in the control groups was 51 mg	The mean postoperative use of analgesia in the intervention groups was 2.99 lower (8.1 lower to 2.12 higher)	
Length of stay	115 (2 studies)	⊕⊖⊖ VERY LOW ^{1,2} due to risk of bias, imprecision		The mean length of stay in the control groups was 5.15 days	The mean length of stay in the intervention groups was 0.24 lower (0.44 to 0.05 lower)	
Mobilisation 24 or 31 hours after surgery Varying: walking 10m or mobilised to stand	115 (2 studies) postoperativ e day 1	⊕⊕⊝⊝ LOW¹ due to risk of bias	RR 1.01 (0.93 to 1.08)	981 per 1000	10 more per 1000 (from 69 fewer to 79 more)	

¹ Downgraded by 1 increment if the majority of the evidence was at high risk of bias and downgraded by 2 increments if the majority of the evidence was at very high risk of bias.

1 Table 16: Clinical evidence summary: General anaesthesia with nerve block and LIA versus general anaesthesia with LIA

	No of		Relativ	Anticipated absolute effects	
	Participants (studies)	Quality of the evidence	e effect (95%		Risk difference with General with nerve block and LIA versus general
Outcomes	Follow up	(GRADE)	CI)	Risk with Control	with LIA (95% CI)

² Downgraded by 1 increment if the confidence interval crossed 1 MID or by 2 increments if the confidence interval crossed both MIDs.

	No of		Relativ	Anticipated absolute effects		
Outcomes	Participants (studies) Follow up	Quality of the evidence (GRADE)	e effect (95% CI)	Risk with Control	Risk difference with General with nerve block and LIA versus general with LIA (95% CI)	
Mortality	Not reported					
Quality of life	Not reported					
Postoperative pain Unclear scale. Scale from: 0 to 4.	55 (1 study) 24 hours after surgery	⊕⊖⊖ VERY LOW ^{1,2} due to risk of bias, imprecision		The mean postoperative pain in the control groups was 2.5	The mean postoperative pain in the intervention groups was 0.1 lower (0.58 lower to 0.38 higher)	
Postoperative neurocognitive decline	Not reported	Not reported				
Thromboembolic complications Thromboembolic events	55 (1 study) while in hospital	⊕⊖⊖ VERY LOW ^{1,5} due to risk of bias, imprecision	RD 0 (-0.07 to 0.07) ⁴	0 per 1000	0 fewer per 1000 (from 70 fewer to 70 more) ³	
Hospital readmission	Not reported					
Postoperative use of analgesia Fentanyl use via PCA	55 (1 study) within 24 hours of surgery	⊕⊖⊖ VERY LOW ^{1,2} due to risk of bias, imprecision		The mean postoperative use of analgesia in the control groups was 1.5 mg	The mean postoperative use of analgesia in the intervention groups was 0.53 lower (0.84 to 0.22 lower)	

Anaesthesia for elective knee joint replacement

Downgraded by 1 increment if the majority of the evidence was at high risk of bias and downgraded by 2 increments if the majority of the evidence was at very high risk of bias.

Downgraded by 1 increment if the confidence interval crossed 1 MID or by 2 increments if the confidence interval crossed both MIDs.
 Absolute effect calculated using the risk difference
 Analysis by risk difference due to zero events in both treatment arms
 Downgraded one increment for imprecision as it is a small study with no events.

1.5 1 Economic evidence

1.5.12 Included studies

- One health economic study was identified with the relevant comparison and has been
 included in this review. ¹⁷⁰ The study is summarised in the health economic evidence profile
- 5 below (Table 17) and the health economic evidence table in appendix H. One original
- 6 threshold analysis was conducted which can be found in appendix I.

1.5.2 7 Excluded studies

- 8 No health economic studies that were relevant to this question were excluded due to
- 9 assessment of limited applicability or methodological limitations.
- 10 See also the health economic study selection flow chart in appendix G.

17

18

≥1.5.3 1 Summary of studies included in the economic evidence review

2 Table 17: Health economic evidence profile: LAI in addition to a standard anaesthetic regimen versus standard anaesthetic regimen 3 only

Study	Applicability	Limitations	Other comments	Incremental cost	Incremental effects	Cost effectiveness	Uncertainty
Marques 2015 ¹⁷⁰ [UK]	Partially applicable ^(a)	Potentially serious limitations ^(b)	A within-trial cost-utility analysis comparing a 1) standard anaesthetic regimen ^(c) to 2) a LAI in addition to a standard anaesthetic regimen. The population was people who underwent a primary TKR with a 12 month time horizon.	LAI in addition to a standard anaesthetic regimen saved £77 per person.	LAI in addition to a standard anaesthetic regimen gave 0.009 more QALYS per person.	LAI in addition to a standard anaesthetic regimen dominates (less costly and more effective) standard anaesthetic alone.	A series of probabilistic sensitivity analyses (excluding PSS costs, macro-costing and varying local inpatient costs) were conducted. The dominance of the intervention was robust to all scenarios. In the base case LAI was cost effective at a threshold of £20,000 per QALY gained in 60% of simulations.

Anaesthesia for elective knee joint replacement

⁴ Abbreviations: LAI; local anaesthetic wound infiltration; PSS; public and social services; QALY= quality-adjusted life years; RCT= randomised controlled trial; TKR: total knee replacement;

^{6 (}a) A within-trial cost-utility analysis with relevant comparators. QALYs are used as the outcome and derived using EQ-5D.

⁽b) Complete cost and QALY data was available for only 142/316 (45%) of participants. The final dataset therefore included imputed missing costs and outcome data. Outcomes are from a single RCT rather than a systematic review.

⁽c) The standard anaesthetic regimen consisted of a femoral nerve block in addition to spinal or general anaesthesia

⁽d) This study was excluded from the clinical review as it was not possible to determine if participants had received spinal or general anaesthesia. It has been included as economic evidence as it may still provide useful cost information

1.5.4 1 Health economic modelling

- 2 A threshold analysis was conducted on the addition of nerve blocks to an anaesthetic
- 3 regimen. The method and results of the analysis can be found in Appendix I:Nerve block
- 4 threshold analysis. The analysis uses estimates of incremental cost to find what QALY or
- 5 utility gain is required at a given threshold of cost effectiveness. The threshold selected for
- 6 this analysis was £20,000 in line with the NICE reference case. A range of incremental costs
- 7 driven by the time required to administer the nerve block (30 minutes, 10 minutes and 5
- 8 minutes) and if the cost of theatre time was incorporated (yes or no) were included in the
- 9 analysis. The rationale for having theatre time included as a cost variable is that the
- 10 committee suggested that if 2 anaesthetists are available a nerve block can be administered
- 11 in the anaesthesia room, not incurring additional theatre time costs. Therefore, for scenarios
- 12 where theatre time was not included, 2 consultant anaesthetists were costed in. Whereas
- 13 when theatre time was included, only one consultant anaesthetist was costed in.
- 14 The results found that a nerve block is unlikely to be cost effective the longer it takes to
- 15 administer, the shorter the effect duration, and if theatre time cost is included. However,
- 16 there are circumstances, such as when administration time is short, effect duration is long
- 17 and theatre time is not included, when a nerve block could be cost effective. The different
- 18 combinations of these factors are present across the NHS, so nerve blocks may be a viable
- 19 cost-effective anaesthetic intervention for some hospitals but not for others.

1.5.520 Unit costs

- 21 Table 18 shows the UK cost for the addition of a nerve block to any anaesthetic regimen
- 22 when varying the time it takes to administer a nerve block and if the cost of theatre time is
- 23 included or not.
- 24 Table 18: UK 2018 cost for the addition of a nerve block to an anaesthetic regimen for
- 25 primary elective joint replacement when varying administration time and the inclusion
- 26 of theatre time cost

Extra time in theatre	Resource	Unit cost	Source
	Biogel	£1.07	NHS Hospital
	Chlorhexidine	£1.08	NHS Hospital
	Vial with Lidocaine 1% 10ml ampoule	£0.38	BNF
	Vial of 0.5% Levobupivacaine (5mg/ml)	£3.88	BNF
	Syringes (10ml)	£0.06	NHS Hospital
	Filter needle	£0.23	NHS Hospital
5 min	Regional block needle	£5.78	NHS Hospital
	Hypodermic needle	£1.35	NHS Hospital
	Cost per consultant anaesthetist (£1.80 per minute)	£9.00	PSSRU 2018
	Total cost excluding theatre time ^(a)	£31.83	
	Cost of theatre time (£20.50 per min)	£102.50	CG124
	Total cost including theatre time ^(b)	£125.33	
10 min	Biogel	£1.07	NHS Hospital
	Chlorhexidine	£1.08	NHS Hospital

	Vial with Lidocaine 1% 10ml ampoule	£0.38	BNF
	Vial of 0.5% Levobupivacaine (5mg/ml)	£3.88	BNF
	Syringes (10ml)	£0.06	NHS Hospital
	Filter needle	£0.23	NHS Hospital
	Regional block needle	£5.78	NHS Hospital
	Hypodermic needle	£1.35	NHS Hospital
	Cost per consultant anaesthetist (£1.80 per minute)	£18.00	PSSRU 2018
	Total cost excluding theatre time ^(a)	£49.83	
	Cost of theatre time (£20.50 per min)	£205.00	CG124
	Total cost including theatre time ^(b)	£236.83	NHS Hospital
	Biogel	£1.07	NHS Hospital
	Chlorhexidine	£1.08	NHS Hospital
	Vial with Lidocaine 1% 10ml ampoule	£0.38	BNF
	Vial of 0.5% Levobupivacaine (5mg/ml)	£3.88	BNF
	Syringes (10ml)	£0.06	NHS Hospital
	Filter needle	£0.23	NHS Hospital
30 min	Regional block needle	£5.78	NHS Hospital
	Hypodermic needle	£1.35	NHS Hospital
	Cost per consultant anaesthetist (£1.80 per minute)	£54.00	PSSRU 2018
	Total cost excluding theatre time ^(a)	£121.83	
	Cost of theatre time (£20.50 per min)	£615.00	CG124
	Total cost including theatre time ^(b)	£682.83	NHS Hospital

- 1 Source: PSSRU (Personal Social Services Research Unit)⁴⁹; CG124¹⁹⁶
- 2 (a) Total costs excluding theatre time included the cost of 2 anaesthetists
- 3 (b) It was assumed that the cost of theatre time from CG124¹⁹⁶ did not include personnel costs
- 4 (c) NHS Hospital is Peterborough and Stamford Hospitals NHS Foundation Trust which provided information for

5 CG124¹⁹⁶

6

1.6 7 Evidence statements

1.6.1 8 Clinical evidence statements

- 9 Thirty-eight RCTs covering 15 comparisons were included in the evidence review and
- 10 relevant outcomes were extracted for 14 of the comparisons.
- 11 Regional anaesthesia versus general anaesthesia was compared in 2 RCTs (n=234) and all
- 12 outcomes were graded at low or very low quality. No difference was found for mortality, 2
- 13 postoperative neurocognitive decline outcomes, thromboembolic complications, length of
- 14 stay, and mobilisation. A benefit for general anaesthesia was seen in 2 other neurocognitive
- 15 decline outcomes. No outcomes favoured regional anaesthesia.
- 16 Regional anaesthesia versus general anaesthesia with nerve block was compared in 1 RCT
- 17 (n=99) and all outcomes were graded at low or very low quality. No difference was found for

- 1 postoperative pain and length of stay. There was a benefit for general anaesthesia with
- 2 nerve block in terms of mobilisation. No outcomes favoured regional anaesthesia.
- 3 Regional anaesthesia with LIA versus general anaesthesia with LIA was compared in 1 RCT
- 4 (n=120) and 1 outcome graded moderate quality, 1 low quality and 2 at very low quality. No
- 5 difference was found for thromboembolic complications, nausea, and mobilisation. There
- 6 was a benefit for general anaesthesia with LIA in length of stay. No outcomes favoured
- 7 regional anaesthesia with LIA.
- 8 Regional anaesthesia with nerve block versus general anaesthesia with nerve block was
- 9 compared in 1 RCT (n=94) and 1 outcome graded high quality and 2 moderate quality. No
- 10 outcomes indicated a benefit of either treatment and these were postoperative pain, length of
- 11 stay, and mobilisation.
- 12 General with regional anaesthesia versus general anaesthesia and nerve block was
- 13 compared in 2 RCTs (n=126) and all outcomes graded very low quality. There was a benefit
- 14 for general with regional anaesthesia in postoperative pain. Nausea and mobilisation
- 15 outcomes indicated a benefit of general anaesthesia and nerve block.
- 16 Regional anaesthesia with LIA versus regional anaesthesia was compared in 8 RCTs
- 17 (n=686) and all but 1 outcome was graded very low quality. There was a benefit for regional
- 18 anaesthesia with LIA in 1 postoperative pain outcome (1 RCT), hospital readmission, and 1
- 19 postoperative use of analgesia outcome (1 RCT). No difference was seen for a second
- 20 postoperative pain outcome (6 RCTs), thromboembolic complications, a second
- 21 postoperative use of analgesia outcome (6 RCTs), length of stay, and nausea. No outcomes
- 22 favoured regional anaesthesia alone.
- 23 Regional anaesthesia with nerve block versus regional anaesthesia were compared in 4
- 24 RCTs (n=292) and quality ranged from high to low. A benefit was seen for regional
- 25 anaesthesia with nerve block in terms of 2 postoperative pain outcomes, postoperative use
- 26 of analgesia, and mobilisation. There was no difference between interventions in length of
- 27 stay and nausea. No outcomes favoured regional anaesthesia alone.
- 28 Regional anaesthesia with LIA versus regional anaesthesia with nerve block were compared
- 29 in 8 RCTs (n=736) and quality ranged from moderate to very low. A benefit for regional
- 30 anaesthesia with nerve block was found for 1 postoperative pain outcome (1 RCT), hospital
- 31 readmissions, and nausea. Regional anaesthesia with LIA was more effective for
- 32 thromboembolic complications. There was no difference for a second postoperative pain
- 33 outcome (4 RCTs), 2 postoperative use of analgesia outcomes, and length of stay.
- 34 Regional anaesthesia with nerve block and LIA versus regional anaesthesia with LIA were
- 35 compared in 4 RCTs (n=427) and quality ranged from moderate to very low. Regional
- 36 anaesthesia with nerve block and LIA were more effective in a postoperative pain outcome (3
- 37 RCTs). All other outcomes indicated no clinical difference between interventions, these was
- 38 a second postoperative pain outcome (1 RCT), postoperative use of analgesia, length of
- 39 stay, nausea, and mobilisation.
- 40 Regional anaesthesia with nerve block and LIA versus regional anaesthesia with nerve block
- 41 alone were compared in 5 RCTs (n=343) and quality ranged from moderate to very low. 4 of
- 42 5 outcomes indicated a benefit of using regional anaesthesia with nerve block and LIA, these
- 43 were postoperative pain, postoperative use of analgesia, nausea, and mobilisation. There
- 44 was no clinical difference between interventions in terms of length of stay.
- 45 General anaesthesia with LIA versus general anaesthesia were compared in 1 RCT (n=48)
- 46 and quality was graded low or very low for all outcomes. There was a clinically important
- 47 benefit for general anaesthesia in thromboembolic complications. Length of stay and nausea
- 48 did not find any difference between interventions. No outcomes favoured general
- 49 anaesthesia with LIA.

- 1 General anaesthesia with nerve block versus general anaesthesia were compared in 1 RCT
- 2 (n=107)and both outcomes were graded very low quality. General anaesthesia with nerve
- 3 block was found to be more effective for postoperative use of analgesia however no
- 4 difference was found for postoperative pain. No outcomes favoured general anaesthesia
- 5 alone.
- 6 General anaesthesia with LIA versus general anaesthesia with nerve block were compared
- 7 in 3 RCTs (n=175) and outcomes were graded low or very low quality. General anaesthesia
- 8 with LIA was found to be more effective in terms of length of stay. The other 2 outcomes
- 9 found no difference between interventions, these were postoperative use of analgesia and
- 10 mobilisation.
- 11 General anaesthesia with nerve block and LIA versus general anaesthesia with LIA were
- 12 compared in 3 RCTs (n=161) though only 1 RCT (n=55) provided outcomes and these were
- 13 all graded very low quality. A benefit for general anaesthesia with nerve block and LIA was
- 14 found for postoperative use of analgesia. No difference between interventions was found for
- 15 postoperative pain and thromboembolic complications. No outcomes favoured general
- 16 anaesthesia with LIA.
- 17 General anaesthesia with nerve block and LIA versus general anaesthesia with nerve block
- 18 were compared in 2 RCTs (n=100). However no relevant outcomes could be extracted.

1.6.20 Health economic evidence statements

- 21 One cost utility analysis found that using local anaesthetic wound infiltration in addition to a
- 22 femoral nerve block and regional or general anaesthesia was dominant (less costly and more
- 23 effective) compared to femoral nerve block, regional or general anaesthesia alone in people
- 24 undergoing total knee replacement. This analysis was assessed as partially applicable with
- 25 potentially serious limitations.
- 26 One original threshold analysis for the addition of a nerve block to any anaesthetic regimen
- 27 found that nerve blocks are unlikely to be cost effective if theatre time is included in the
- 28 incremental cost or if administration time is longer. However, it is possible the addition of a
- 29 nerve block is cost effective if administration time is short, the cost of theatre time is not
- 30 included and if the time horizon used in the analysis is longer. The cost of theatre time can
- 31 be excluded when there are two anaesthetists present so that the nerve block can be
- 32 administered in the anaesthesia room, therefore not taking up extra theatre time.

33

1.7₃₄ The committee's discussion of the evidence

1.7.135 Interpreting the evidence

1.7.1.136 The outcomes that matter most

- 37 The critical outcomes agreed by the guideline committee were mortality, quality of life,
- 38 postoperative pain, postoperative neurocognitive decline, thromboembolic complications, and
- 39 hospital readmission. The time point for mortality, the most critical outcome, was specified as
- 40 within 90 days because the committee were concerned that there are confounding factors
- 41 that will not be adequately resolved over longer time periods. There are many factors outside
- 42 of anaesthetic utilised during joint replacement surgery that contribute towards mortality and
- 43 these expand as a person moves further on in their life. The committee were aware the trials
- 44 would not be of an adequate size to equalise these factors between treatment groups.
- 45 Postoperative pain is of critical importance as it represents a central aspect person's initial

- 1 experience of the joint replacement surgery. In addition the committee agreed that there is an
- 2 argument that acute pain is a predictor of chronic pain and therefore reducing postoperative
- 3 pain reduces future chronic pain. Postoperative neurocognitive decline is a key decision
- 4 making outcome for the people undergoing joint replacement surgery. The committee
- 5 anaesthetist said that neurocognitive decline was a major concern highlighted by people
- 6 when these decision making conversations occur.
- 7 Important outcomes are postoperative use of analgesia, length of stay, nausea, and
- 8 mobilisation within 24 hours after surgery. Postoperative use of analgesia is an indirect
- 9 indicator of postoperative pain and as such is a useful measure for anaesthetic approach.
- 10 Reduced length a very important to those undergoing surgery and has economic
- 11 implications. The anaesthetic approach may impact when a person can mobilise themselves.
- 12 A person's ability mobilise themselves shortly after surgery represents the early experience
- 13 of a hip joint replacement and also whether they can be discharged from hospital.

1.7.1.215 The quality of the evidence

- 16 The overall outcome quality ranged from high to very low though the great majority were
- 17 assessed as low or very low quality.
- 18 The outcome quality was often downgraded due to risk of bias because studies that did not
- 19 state an adequate method of randomisation or gave an adequate description of allocation
- 20 concealment. A further reason for downgrading quality due to risk of bias was due to the
- 21 difficulty of blinding in surgical treatment which meant subjective outcomes were occasionally
- 22 assessed by people who knew the anaesthetic treatment utilised. Outside of those some
- 23 studies had missing data and were downgraded for that.
- 24 More than half of the outcomes were downgraded in quality due to imprecision and more
- 25 than ten percent was downgraded for inconsistency. This was not explained by subgroup
- 26 analysis and a random effects model was utilised.

27

1.7.1.328 Benefits and harms

- 29 36 randomised controlled trials were included in the evidence review. These trials
- 30 encompassed 15 comparisons though relevant evidence was only found for 14 of the
- 31 comparisons. The studies investigating the 15th comparison did not provide relevant
- 32 outcomes for analysis. A network meta-analysis was considered for this analysis but there
- 33 were no suitable outcomes reported across the comparisons to facilitate this approach.
- 34 Many studies were excluded as it was unclear if the hip arthroplasty being undertaken was
- 35 primary arthroplasty. The committee agreed that revision surgery is different enough from
- 36 primary arthroplasty that studies where primary arthroplasty was not specified should be
- 37 excluded. A number of studies were excluded due to nerve block being utilised in the
- 38 postoperative period and the protocol for this evidence review states that only LIA can be
- 39 started in the postoperative period.
- 40 The committee commented that most of the studies included in the review concentrated on
- 41 comparisons involving regional anaesthesia in both treatment groups. There were many
- 42 fewer studies comparing general anaesthesia in both groups or regional anaesthesia to
- 43 general anaesthesia. It was suggested that having relatively few studies for those
- 44 comparisons may have led to the less definitive results.
- 45 The committee spoke about the results of comparisons involving nerve block in the
- 46 treatment. Many of the studies utilised femoral nerve blocks (FNB) but modern care has
- 47 shifted towards Adductor Canal Blocks (ACB). FMBs have a motor component that is thought

- 1 to lead to make early mobilisation more difficult and consequently lead to longer length of
- 2 stays. ACB only block sensory nerves and this leads to faster recovery. The committee
- 3 agreed that the use of FNBs could have negatively biased the results in length of stay and
- 4 mobilisation outcomes unfairly given the modern prominence of ACBs and the results should
- 5 be interpreted with that in mind.
- 6 The committee agreed that the results of the review did not distinguish either regional
- 7 anaesthesia or general anaesthesia from the other. There was little evidence for using a
- 8 combination of the two and it is rarely used this way in NHS practice. Therefore a
- 9 recommendation was made to offer either regional anaesthesia or general anaesthesia for
- 10 primary elective total knee replacements. However the results within the regional
- 11 anaesthesia with or without augmentation versus regional anaesthesia with or without
- 12 augmentation comparisons indicated benefits with the addition of a nerve block or LIA.
- 13 Additionally it indicated that adding both nerve block and LIA on top of regional anaesthesia
- 14 was more effective than offering regional with either one alone. The results for general
- 15 anaesthesia with or without augmentation versus general anaesthesia with or without
- 16 augmentation were less clear cut. The committee commented that where the results
- 17 favoured one treatment, it was in all but one case the treatment with the combination
- 18 treatment with LIA and/or nerve block. However the majority of the results indicated no
- 19 clinical difference between the treatments. The committee agreed that it was important to
- 20 leave room in the recommendations for the anaesthetist to use their expertise and
- 21 experience to modify the anaesthesia and analgesia where it makes clinical sense.

1.7.2/3 Cost effectiveness and resource use

- 24 The evidence presented showed that the addition of LIA to a nerve block and regional or
- 25 general anaesthesia was cost effective. The cost savings in the economic evidence were
- 26 driven by reduced costs of inpatient admissions after initial discharge in the LAI group. There
- 27 was consensus that using LIA is unlikely to represent additional costs in terms of time or
- 28 personnel as it is often administered in redundant theatre time. However, the committee
- 29 thought the evidence was limited given that there was no sub-group analysis for those who
- 30 received general or regional anaesthesia. The cost savings or health gains could have been
- 31 driven by either of these groups. There was no economic evidence presented for the addition
- 32 of a nerve block to an anaesthetic regimen. Current practice is varied; some surgeons will
- 33 only offer LAI in addition to general or regional whereas others will only offer nerve blocks in
- 34 addition to general or regional.
- 35 For general anaesthesia using a volatile agent is cheaper than using total intravenous
- 36 anaesthesia (TIVA), although the quality of recovery may be reduced. There are myriad
- 37 factors, aside from the agents themselves, which can affect the overall cost of anaesthesia.
- 38 However, it was agreed that regional anaesthesia is likely to be less costly than general
- 39 anaesthesia. Despite this, general anaesthesia should still be available for those who are
- 40 contraindicated for regional anaesthesia.
- 41 The intervention in the included study factored in a femoral nerve block. However, standard
- 42 practice of nerve blocks, if used, has now moved away from femoral nerve blocks to
- 43 adductor canal blocks. An adductor canal block may take up to 5 minutes of additional
- 44 theatre time for those who are familiar with the procedure. There may be further additional
- 45 time required initially for those who are not familiar with using nerve blocks. Some members
- 46 of the committee shared experience of nerve block administration time being as high as 45
- 47 minutes, although this would be a rarity. The unit cost of £14.22 per minute for theatre time
- 48 (including implant cost, personnel, overheads, consumables and facilities) presented from
- 49 the economic evidence was thought to be very low; a more realistic unit cost of theatre time
- 50 would be around £20.50 as included in CG124.

- 1 Given the lack of evidence and uncertainty surrounding the augmentation of an anaesthetic
- 2 regimen with nerve blocks, a threshold analysis was conducted. The analysis showed what
- 3 gain in quality adjusted life years (QALY) and health related quality of life (HRQoL) is
- 4 necessary for an anaesthetic regimen augmented with nerve block to be cost effective at a
- 5 threshold of £20,000 per QALY. Three factors highlighted by the committee as variable
- 6 across the NHS were explored in the analysis. These factors were the time it takes to
- 7 administer the nerve block (5 minutes, 10 minutes and 30 minutes); the length of time that
- 8 the nerve block has an effect for (24 hours, 3 days, 10 days and 30 days); and if the cost of
- 9 theatre time should be included or not. The rationale for having theatre time included as a
- 10 cost variable was that the committee suggested that if 2 anaesthetists are available a nerve
- 11 block can be administered in the anaesthesia room, not incurring additional theatre time
- 12 costs. Therefore, for scenarios where theatre time was not included, 2 consultant
- 13 anaesthetists were costed in. Whereas when theatre time was included, only one consultant
- 14 anaesthetist was costed in.

- 15 Outlined below is the QALY gain needed based on the time taken to administer the nerve
- 16 block and whether or not theatre time was included:
- Administration time 30 minutes with theatre time: 0.034
- Administration time 10 minutes with theatre time: 0.012
- Administration time 5 minutes with theatre time: 0.006
 - Administration time 30 minutes with no theatre time: 0.006
- Administration time 10 minutes with no theatre time: 0.002
- Administration time 5 minutes with no theatre time: 0.002
- 24 The gain in HRQoL necessary at range of time horizons for all scenarios listed in the bullet
- 25 points above was calculated (24 hours, 3 days, 10 days and 30 days). The results indicated
- 26 that for a number of scenarios; particularly when the time to administer was 30 minutes, the
- 27 intervention effect was 24 hours and when the cost of theatre time was included; the28 likelihood of nerve blocks being cost effective was impossible given that the gain in HRQoL
- 29 needed was greater than 1 (given the assumed scale ranges from 0 to 1). When the
- 30 assumptions were softened to their respective middle values, the gain in HRQoL was often
- 31 not impossible (the gain needed was less than 1) but improbable. Finally, when time to
- 32 administer was 5 minutes, the intervention effect was 30 days and when theatre time was
- 33 excluded, the gain in HRQoL and therefore cost-effectiveness was more realistic.
- 34 The committee acknowledged that the time required for administration and the inclusion of
- 35 the cost of theatre time was dependent on the experience of the anaesthetist and if two
- 36 anaesthetists are available, respectively. All combinations of personnel numbers and time
- 37 taken for administration can be found on the NHS at present. The length of time that nerve
- 38 blocks have an effect could be argued to be anything between a matter of hours to a lifetime.
- 39 The analgesic effect of a nerve block is variable but may be 8 hours on average for knee
- 40 replacements. However, a 24 hour time horizon may be the most appropriate when
- 41 considering acute post-operative outcomes (for example, pain, post-operative nausea and
- 42 vomiting). A longer time horizon of 10 days to 30 days may be most appropriate to account
- 43 for the possible effect of anaesthetic choice on adverse clinical outcomes (for example post-
- 44 operative morbidity and mortality). Lastly, an even longer time horizon would be needed to
- 45 account for long term outcomes (such as chronic pain, opioid dependence and range of
- 46 motion).
- 47 The committee agreed that there is clinical benefit to the addition of nerve blocks, although
- 48 they are only likely to be cost effective when administered by an experienced anaesthetist,
- 49 theatre time is not included (so two anaesthetists are present) and the effect duration is
- 50 longer. The circumstances when nerve blocks are cost effective may be found in some
- 51 hospitals but not in others.

Joint replacement: DRAFT FOR CONSULTATION Anaesthesia for elective knee joint replacement

Due to evidence suggesting that the addition of LIA to regional or general anaesthesia is clinically effective and likely to be cost effective, a recommendation was made offering this combination of anaesthesia. As the committee thought there may be a clinical benefit when adding a nerve block on top of LIA to regional or general anaesthesia, but concerns remained regarding the cost effectiveness, a weaker recommendation was made to consider the use of a nerve block in addition to LIA and regional or general anaesthesia. There were roughly 84,000 total knee replacements in 2017, all of which require some form of anaesthetic. All orthopaedic units currently offer a choice of general or regional anaesthesia. Most augment this with either LIA or a nerve block or both. Although the cost of nerve blocks varies, it is not expected that services currently offering LIA will change to nerve blocks. This recommendation is unlikely to lead to significant change from current practice.

1 References

- 3 1. Abdallah FW, Chan VW, Gandhi R, Koshkin A, Abbas S, Brull R. The analgesic
- 4 effects of proximal, distal, or no sciatic nerve block on posterior knee pain after total
- 5 knee arthroplasty: A double-blind placebo-controlled randomized trial.
- 6 Anesthesiology. 2014; 121(6):1302-10
- 7 2. Affas F, Nygards EB, Stiller CO, Wretenberg P, Olofsson C. Pain control after total knee arthroplasty: A randomized trial comparing local infiltration anesthesia and
- 9 continuous femoral block. Acta Orthopaedica. 2011; 82(4):441-7
- Affas F, Stiller CO, Nygards EB, Stephanson N, Wretenberg P, Olofsson C. A
 randomized study comparing plasma concentration of ropivacaine after local
- infiltration analgesia and femoral block in primary total knee arthroplasty.
- 13 Scandinavian Journal of Pain. 2012; 3(1):46-51
- Aksoy MS, Bozkurt M, Sayit E, Unlu S, Karadag H. Does spinal anesthesia increase the pain and anxiety after total knee arthroplasty? A randomized prospective study.
- 16 Eklem Hastaliklari ve Cerrahisi Joint Diseases & Related Surgery. 2013; 24(1):30-2
- 17 5. Al-Zahrani T, Doais KS, Aljassir F, Alshaygy I, Albishi W, Terkawi AS. Randomized clinical trial of continuous femoral nerve block combined with sciatic nerve block
- versus epidural analgesia for unilateral total knee arthroplasty. Journal of
- 20 Arthroplasty. 2015; 30(1):149-54
- 21 6. Ali A, Sundberg M, Hansson U, Malmvik J, Flivik G. Doubtful effect of continuous intraarticular analgesia after total knee arthroplasty: A randomized double-blind study
- 23 of 200 patients. Acta Orthopaedica. 2015; 86(3):373-7
- Allen HW, Liu SS, Ware PD, Nairn CS, Owens BD. Peripheral nerve blocks improve analgesia after total knee replacement surgery. Anesthesia and Analgesia. 1998;
- 26 87(1):93-7
- 27 8. Amundson AW, Johnson RL, Abdel MP, Mantilla CB, Panchamia JK, Taunton MJ et
- al. A three-arm randomized clinical trial comparing continuous femoral plus single-
- 29 injection sciatic peripheral nerve blocks versus periarticular injection with ropivacaine
- or liposomal bupivacaine for patients undergoing total knee arthroplasty.
- 31 Anesthesiology. 2017; 126(6):1139-1150
- 32 9. Anastase DM, Winckelmann J, Geiger P. Effects of regional anaesthesia techniques
- on patients' satisfaction after total knee arthroplasty. Jurnalul Roman de Anestezie
- Terapie Intensiva/Romanian Journal of Anaesthesia and Intensive Care. 2014;
- 35 21(1):35-43
- 36 10. Andersen HL, Gyrn J, Moller L, Christensen B, Zaric D. Continuous saphenous nerve
- 37 block as supplement to single-dose local infiltration analgesia for postoperative pain
- management after total knee arthroplasty. Regional Anesthesia and Pain Medicine.
- 39 2013; 38(2):106-11
- 40 11. Andersen KV, Bak M, Christensen BV, Harazuk J, Pedersen NA, Soballe K. A
- 41 randomized, controlled trial comparing local infiltration analgesia with epidural
- infusion for total knee arthroplasty. Acta Orthopaedica. 2010; 81(5):606-10
- 43 12. Andersen LO, Husted H, Kristensen BB, Otte KS, Gaarn-Larsen L, Kehlet H.
- 44 Analgesic efficacy of subcutaneous local anaesthetic wound infiltration in bilateral

- 1 knee arthroplasty: A randomised, placebo-controlled, double-blind trial. Acta
- 2 Anaesthesiologica Scandinavica. 2010; 54(5):543-8
- 3 13. Andersen LO, Husted H, Otte KS, Kristensen BB, Kehlet H. High-volume infiltration
- 4 analgesia in total knee arthroplasty: A randomized, double-blind, placebo-controlled
- 5 trial. Acta Anaesthesiologica Scandinavica. 2008; 52(10):1331-5
- 6 14. Angers M, Belzile EL, Vachon J, Beauchamp-Chalifour P, Pelet S. Negative influence
- 7 of femoral nerve block on quadriceps strength recovery following total knee
- 8 replacement: A prospective randomized trial. Orthopaedics & Traumatology, Surgery
- 9 & Research. 2019; 105(4):633-637
- 10 15. Ashraf A, McLauchlan G, Raut V, Canty S. Pain after total knee replacement (TKR).
- A randomised controlled trial of local infiltration versus single shot femoral nerve
- 12 block. International Journal of Surgery. 2013; 11(8):590-591
- 13 16. Ashraf A, Raut VV, Canty SJ, McLauchlan GJ. Pain control after primary total knee
- 14 replacement. A prospective randomised controlled trial of local infiltration versus
- single shot femoral nerve block. Knee. 2013; 20(5):324-7
- 16 17. Aso K, Izumi M, Sugimura N, Okanoue Y, Kamimoto Y, Yokoyama M et al. Additional
- benefit of local infiltration of analgesia to femoral nerve block in total knee
- arthroplasty: Double-blind randomized control study. Knee Surgery, Sports
- 19 Traumatology, Arthroscopy. 2018; Epublication
- 20 18. Axelsson K, Johanzon E, Essving P, Weckstrom J, Ekback G. Postoperative
- 21 extradural analgesia with morphine and ropivacaine. A double-blind comparison
- between placebo and ropivacaine 10 mg/h or 16 mg/h. Acta Anaesthesiologica
- 23 Scandinavica. 2005; 49(8):1191-9
- 24 19. Baldini A, Aglietti P, Sensi L, Coppini R. Efficacy of femoral nerve block in conjunction
- with epidural analgesia for total knee arthroplasty. The Journal of Bone and Joint
- 26 Surgery (Proceedings). 2006; 88-B(Suppl):107
- 27 20. Bali C, Ozmete O, Eker HE, Hersekli MA, Aribogan A. Postoperative analgesic
- 28 efficacy of fascia iliaca block versus periarticular injection for total knee arthroplasty.
- Journal of Clinical Anesthesia. 2016; 35:404-410
- 30 21. Baranovic S, Maldini B, Milosevic M, Golubic R, Nikolic T. Peripheral regional
- 31 analgesia with femoral catheter versus intravenous patient controlled analgesia after
- total knee arthroplasty: A prospective randomized study. Collegium Antropologicum.
- 33 2011; 35(4):1209-14
- 34 22. Barastegui D, Robert I, Palau E, Haddad S, Reverte-Vinaixa M, Lorente L et al. Can
- 35 local infiltration analgesia increase satisfaction in postoperative short-term pain
- 36 control in total knee arthroplasty? Journal of Orthopaedic Surgery. 2017;
- 37 25(1):2309499017690461
- 38 23. Barrington MJ, Olive D, Low K, Scott DA, Brittain J, Choong P. Continuous femoral
- 39 nerve blockade or epidural analgesia after total knee replacement: A prospective
- 40 randomized controlled trial. Anesthesia and Analgesia. 2005; 101(6):1824-9
- 41 24. Beaupre LA, Johnston DB, Dieleman S, Tsui B. Impact of a preemptive multimodal
- 42 analgesia plus femoral nerve blockade protocol on rehabilitation, hospital length of
- stay, and postoperative analgesia after primary total knee arthroplasty: a controlled
- dinical pilot study. The Scientific World Journal. 2012; 2012:273821
- 45 25. Bergeron SG, Kardash KJ, Huk OL, Zukor DJ, Antoniou J. Functional outcome of
- 46 femoral versus obturator nerve block after total knee arthroplasty. Clinical
- 47 Orthopaedics and Related Research. 2009; 467:1458-62

- 1 26. Bergese SD, Onel E, Morren M, Morganroth J. Bupivacaine extended-release
- 2 liposome injection exhibits a favorable cardiac safety profile. Regional Anesthesia and Pain Medicine. 2012; 37(2):145-151
- 4 27. Bianconi M, Ferraro L, Traina GC, Zanoli G, Antonelli T, Guberti A et al.
- 5 Pharmacokinetics and efficacy of ropivacaine continuous wound instillation after joint
- 6 replacement surgery. British Journal of Anaesthesia. 2003; 91(6):830-5
- 7 28. Binici Bedir E, Kurtulmus T, Basyigit S, Bakir U, Saglam N, Saka G. A comparison of
- 8 epidural analgesia and local infiltration analgesia methods in pain control following
- 9 total knee arthroplasty. Acta Orthopaedica et Traumatologica Turcica. 2014; 48(1):73-10 9
- 11 29. Biswas A, Perlas A, Ghosh M, Chin K, Niazi A, Pandher B et al. Relative contributions
- of adductor canal block and intrathecal morphine to analgesia and functional recovery
- after total knee arthroplasty: A randomized controlled trial. Regional Anesthesia and
- 14 Pain Medicine. 2018; 43(2):154-160
- 15 30. Busch CA, Shore BJ, Bhandari R, Ganapathy S, MacDonald SJ, Bourne RB et al.
- 16 Efficacy of periarticular multimodal drug injection in total knee arthroplasty: A
- 17 randomized trial. Journal of Bone and Joint Surgery Series A. 2006; 88(5):959-963
- 18 31. Campbell A, McCormick M, McKinlay K, Scott NB. Epidural vs. lumbar plexus
- infusions following total knee arthroplasty: Randomized controlled trial. European
- 20 Journal of Anaesthesiology. 2008; 25(6):502-7
- 21 32. Canakci E, Unal D, Guzel Y. The effect of unilateral spinal anaesthesia and psoas
- compartment with sciatic block on the postoperative pain management in total knee
- 23 artroplastic surgery. Pain Research & Management. 2017; 2017;4127424
- 24 33. Canata GL, Casale V, Chiey A. Pain management in total knee arthroplasty: Efficacy
- of a multimodal opiate-free protocol. Joints. 2016; 4(4):222-227
- 26 34. Carli F, Clemente A, Asenjo JF, Kim DJ, Mistraletti G, Gomarasca M et al. Analgesia
- and functional outcome after total knee arthroplasty: Periarticular infiltration vs
- 28 continuous femoral nerve block. British Journal of Anaesthesia. 2010; 105(2):185-95
- 29 35. Chan EY, Fransen M, Sathappan S, Chua NH, Chan YH, Chua N. Comparing the
- 30 analgesia effects of single-injection and continuous femoral nerve blocks with patient
- 31 controlled analgesia after total knee arthroplasty. Journal of Arthroplasty. 2013;
- 32 28(4):608-13
- 33 36. Chan EY, Teo YH, Assam PN, Fransen M. Functional discharge readiness and
- mobility following total knee arthroplasty for osteoarthritis: a comparison of analgesic
- 35 techniques. Arthritis Care and Research. 2014; 66(11):1688-94
- 36 37. Chan MH, Chen WH, Tung YW, Liu K, Tan PH, Chia YY. Single-injection femoral
- 37 nerve block lacks preemptive effect on postoperative pain and morphine consumption
- 38 in total knee arthroplasty. Acta Anaesthesiologica Taiwanica: Official Journal of the
- 39 Taiwan Society of Anesthesiologists. 2012; 50(2):54-8
- 40 38. Chandy VJ, Ajith K, Krishnamoorthy VP, Oommen AT, Tyagraj P, George J et al.
- 41 How effective is periarticular drug infiltration in providing pain relief following total
- 42 knee replacement as compared to epidural analgesia? Journal of Arthroscopy and
- 43 Joint Surgery. 2019; 6(2):103-107
- 44 39. Chaubey D, Mahajan HK, Chauhan PR, Govind PS, Singh P, Dhanevar R et al.
- 45 Comparison of continuous femoral nerve block versus local infiltration analgesia as a
- 46 postoperative analgesia in unilateral total knee arthroplasty. Journal of Clinical and
- 47 Diagnostic Research JCDR. 2017; 11(7):UC13-UC16

- 1 40. Chaumeron A, Audy D, Drolet P, Lavigne M, Vendittoli PA. Periarticular injection in
- 2 knee arthroplasty improves quadriceps function knee. Clinical Orthopaedics and
- 3 Related Research. 2013; 471:2284-2295
- 4 41. Chinachoti T, Lungnateetape A, Raksakietisak M. Periarticular infiltration of 0.25%
- 5 bupivacaine on top of femoral nerve block and intrathecal morphine improves quality
- 6 of pain control after total knee arthroplasty: A randomized double-blind placebo
- 7 controlled clinical trial. Journal of the Medical Association of Thailand. 2012;
- 8 95(12):1536-42
- 9 42. Choi HG, Kim SG, Kwon SB, Kim JS, Kwon HU, Kang PS. The analgesic effect of postoperative combined epidural, soft tissue, and intra-articular injection of morphine
- and bupivacaine in patients undergoing total knee arthroplasty. Korean Journal of
- 12 Anesthesiology. 2006; 50(5):546-551
- 13 43. Choi S, O'Hare T, Gollish J, Paul JE, Kreder H, Thorpe KE et al. Optimizing pain and
- rehabilitation after knee arthroplasty: A two-center, randomized trial. Anesthesia and
- 15 Analgesia. 2016; 123(5):1316-1324
- 16 44. Chong MA, Wang Y, Dhir S, Lin C. Programmed intermittent peripheral nerve local
- 17 anesthetic bolus compared with continuous infusions for postoperative analgesia: A
- systematic review and meta-analysis. Journal of Clinical Anesthesia. 2017; 42:69-76
- 19 45. Chu CP, Yap JC, Chen PP, Hung HH. Postoperative outcome in Chinese patients
- 20 having primary total knee arthroplasty under general anaesthesia/intravenous patient-
- 21 controlled analgesia compared to spinal-epidural anaesthesia/analgesia. Hong Kong
- 22 Medical Journal. 2006; 12(6):442-7
- 23 46. Chun EH, Kim JH, Baik HJ, Kim YJ. The effect of combined spinal-epidural
- 24 anesthesia on stress responses during total knee replacement. Korean Journal of
- 25 Anesthesiology. 2009; 57(3):296-301
- 26 47. Churadze BT, Sevalkin SA, Zadorozhnyĭ MV, Volkov PA, Gur'ianov VA. Comparative
- 27 assessment of prolonged femoral nerve blockade and epidural analgesia for
- postoperative pain in total knee joint arthroplasty. Anesteziologiia i Reanimatologiia.
- 29 2013; (6):28-32
- 30 48. Cip J, Erb-Linzmeier H, Stadlbauer P, Bach C, Martin A, Germann R. Continuous
- 31 intra-articular local anesthetic drug instillation versus discontinuous sciatic nerve
- 32 block after total knee arthroplasty. Journal of Clinical Anesthesia. 2016; 35:543-550
- 33 49. Curtis LA, Burns A. Unit costs of health and social care 2018. Project report. Kent.
- 34 University of Kent, 2018. Available from:
- 35 https://kar.kent.ac.uk/70995/1/Unit%20Costs%202018%20-
- 36 %20FINAL%20with%20bookmarks%20and%20covers%20%282%29.pdf
- 37 50. D'Ambrosio A, Spadaro S, Natale C, Cotoia A, Dambrosio M, Cinnella G. Continuous
- spinal analgesia with levobupivacaine for postoperative pain management:
- Comparison of 0.125% versus 0.0625% in elective total knee and hip replacement: A
- 40 double-blind randomized study. Journal of Anaesthesiology, Clinical Pharmacology.
- 41 2015; 31(4):478-84
- 42 51. Davies AF, Segar EP, Murdoch J, Wright DE, Wilson IH. Epidural infusion or
- combined femoral and sciatic nerve blocks as perioperative analgesia for knee
- arthroplasty. British Journal of Anaesthesia. 2004; 93(3):368-74
- 45 52. De Andres J, Bellver J, Barrera L, Febre E, Bolinches R. A comparative study of
- analgesia after knee surgery with intraarticular bupivacaine, intraarticular morphine,
- 47 and lumbar plexus block. Anesthesia and Analgesia. 1993; 77(4):727-30

- 1 53. den Hartog YM, Mathijssen NM, van Dasselaar NT, Langendijk PN, Vehmeijer SB.
- 2 No effect of the infiltration of local anaesthetic for total hip arthroplasty using an
- 3 anterior approach: a randomised placebo controlled trial. Bone & Joint Journal. 2015;
- 4 97-B(6):734-40
- 5 54. Deng Y, Jiang TL, Yang XX, Li M, Wang J, Guo XY. Effect of continuous femoral
- 6 nerve block combined with periarticular local infiltration analgesia on early operative
- 7 functional recovery after total knee arthroplasty: A randomized double-blind controlled
- 8 study. Beijing da xue xue bao [Journal of Peking University Health sciences]. 2017;
- 9 49(1):137-141
- 10 55. Dimaculangan D, Chen JF, Borzio RB, Jauregui JJ, Rasquinha VJ, Maheshwari AV.
- 11 Periarticular injection and continuous femoral nerve block versus continuous femoral
- 12 nerve block alone on postoperative opioid consumption and pain control following
- total knee arthroplasty: Randomized controlled trial. Journal of Clinical Orthopaedics
- 14 and Trauma. 2019; 10(1):81-86
- 15 56. Dong CC, Dong SL, He FC. Comparison of adductor canal block and femoral nerve
- 16 block for postoperative pain in total knee arthroplasty: A systematic review and meta-
- 17 analysis. Medicine. 2016; 95(12):e2983
- 18 57. Drakeford MK, Pettine KA, Brookshire L, Ebert F. Spinal narcotics for postoperative
- analgesia in total joint arthroplasty. A prospective study. Journal of Bone and Joint
- 20 Surgery (American Volume). 1991; 73(3):424-8
- 21 58. Duggal S, Flics S, Cornell CN. Intra-articular analgesia and discharge to home
- 22 enhance recovery following total knee replacement. HSS Journal. 2015; 11(1):56-64
- 23 59. Edwards ND, Wright EM. Continuous low-dose 3-in-1 nerve blockade for
- 24 postoperative pain relief after total knee replacement. Anesthesia and Analgesia.
- 25 1992; 75(2):265-7
- 26 60. Ekin A, Donmez F, Taspinar V, Dikmen B. Patient-controlled sedation in orthopedic
- 27 surgery under regional anesthesia: A new approach in procedural sedation. Brazilian
- 28 Journal of Anesthesiology. 2013; 63(5):410-4
- 29 61. Eledjam JJ, Cuvillon P, Capdevila X, Macaire P, Serri S, Gaertner E et al.
- 30 Postoperative analysesia by femoral nerve block with ropivacaine 0.2% after major
- 31 knee surgery: Continuous versus patient-controlled techniques. Regional Anesthesia
- 32 and Pain Medicine. 2002; 27(6):604-11
- 33 62. Eskandr AM, Ebeid AM. A dose reduction study of local anesthetic with addition of
- dexmedetomidine on postoperative epidural analgesia after total knee arthroplasty.
- 35 Egyptian Journal of Anaesthesia. 2016; 32(3):365-369
- 36 63. Essving P, Axelsson K, Aberg E, Spannar H, Gupta A, Lundin A. Local infiltration
- 37 analgesia versus intrathecal morphine for postoperative pain management after total
- knee arthroplasty: A randomized controlled trial. Anesthesia and Analgesia. 2011;
- 39 113(4):926-33
- 40 64. Essving P, Axelsson K, Kjellberg J, Wallgren O, Gupta A, Lundin A. Reduced hospital
- 41 stay, morphine consumption, and pain intensity with local infiltration analgesia after
- 42 unicompartmental knee arthroplasty. Acta Orthopaedica. 2009; 80(2):213-9
- 43 65. Essving P, Axelsson K, Kjellberg J, Wallgren O, Gupta A, Lundin A. Reduced
- 44 morphine consumption and pain intensity with local infiltration analgesia (LIA)
- 45 following total knee arthroplasty. Acta Orthopaedica. 2010; 81(3):354-60
- 46 66. Etches RC, Warriner CB, Badner N, Buckley DN, Beattie WS, Chan VW et al.
- 47 Continuous intravenous administration of ketorolac reduces pain and morphine

- 1 consumption after total hip or knee arthroplasty. Anesthesia and Analgesia. 1995; 81(6):1175-80
- Ezri T, Zahalka I, Zabeeda D, Feldbrin Z, Eidelman A, Zimlichman R et al. Similar
 incidence of hypotension with combined spinal-epidural or epidural alone for knee
 arthroplasty. Canadian Journal of Anaesthesia. 2006; 53(2):139-45
- 6 68. Fan L, Yu X, Zan P, Liu J, Ji T, Li G. Comparison of local infiltration analgesia with femoral nerve block for total knee arthroplasty: A prospective, randomized clinical trial. Journal of Arthroplasty. 2016; 31(6):1361-1365
- Fan L, Zhu C, Zan P, Yu X, Liu J, Sun Q et al. The comparison of local infiltration
 analgesia with peripheral nerve block following total knee arthroplasty (TKA): A
 systematic review with meta-analysis. Journal of Arthroplasty. 2015; 30(9):1664-71
- Fenten MGE, Bakker SMK, Scheffer GJ, Wymenga AB, Stienstra R, Heesterbeek
 PJC. Femoral nerve catheter vs local infiltration for analgesia in fast track total knee
 arthroplasty: Short-term and long-term outcomes. British Journal of Anaesthesia.
 2018; 121(4):850-858
- 71. Finn DM, Agarwal RR, Ilfeld BM, Madison SJ, Ball ST, Ferguson EJ et al. Fall risk
 17 associated with continuous peripheral nerve blocks following knee and hip
 18 arthroplasty. Medsurg Nursing. 2016; 25(1):25-30, 49
- Frassanito L, Vergari A, Zanghi F, Messina A, Bitondo M, Antonelli M. Post-operative analgesia following total knee arthroplasty: Comparison of low-dose intrathecal morphine and single-shot ultrasound-guided femoral nerve block: A randomized, single blinded, controlled study. European Review for Medical and Pharmacological Sciences. 2010; 14(7):589-96
- Fu H, Wang J, Zhang W, Cheng T, Zhang X. Potential superiority of periarticular injection in analgesic effect and early mobilization ability over femoral nerve block following total knee arthroplasty. Knee Surgery, Sports Traumatology, Arthroscopy. 2017; 25(1):291-298
- Gallardo J, Contreras-Domínguez V, Begazo H, Chávez J, Rodríguez R, Monardes
 A. Efficacy of the fascia iliaca compartment block vs continuous epidural infusion for
 analgesia following total knee replacement surgery. Revista Española de
 Anestesióloga y Reanimación. 2011; 58(8):493-498
- 32 75. Ganapathy S, Herrick IA, Gelb AW, Kirkby J. Propofol patient-controlled sedation during hip or knee arthroplasty in elderly patients. Canadian Journal of Anaesthesia. 1997; 44(4):385-9
- 35 76. Ganapathy S, Wasserman RA, Watson JT, Bennett J, Armstrong KP, Stockall CA et al. Modified continuous femoral three-in-one block for postoperative pain after total knee arthroplasty. Anesthesia and Analgesia. 1999; 89(5):1197-202
- 38 77. Gandhi K, Lindenmuth DM, Hadzic A, Xu D, Patel VS, Maliakal TJ et al. The effect of stimulating versus conventional perineural catheters on postoperative analgesia following ultrasound-guided femoral nerve localization. Journal of Clinical Anesthesia. 2011; 23(8):626-31
- 42 78. Gao F, Ma J, Sun W, Guo W, Li Z, Wang W. Adductor canal block versus femoral nerve block for analgesia after total knee arthroplasty: A systematic review and meta-analysis. Clinical Journal of Pain. 2017; 33(4):356-368
- Gao HL, Xiao LB, Zhai WT, He Y, Zhu F, Zheng L et al. Comparison of analgesic effects between multimodal and patient-controlled intravenous analgesia in patients with rheumatoid arthritis in the perioperative period of total knee arthroplasty.

- 1 Zhongguo Gu Shang China Journal of Orthopaedics and Traumatology. 2017;
- 2 30(4):356-359
- 3 80. Gao WL, Li H, Liu BQ, Hu Y, Liu JJ, Yin L et al. Analgesic effect of femoral and sciatic
- 4 nerve block under multimodal analgesia in total knee arthroplasty. Chinese Journal of
- 5 Tissue Engineering Research. 2017; 21(19):2966-2972
- 6 81. Ghoneim MM, Hinrichs JV, O'Hara MW, Mehta MP, Pathak D, Kumar V et al.
- 7 Comparison of psychologic and cognitive functions after general or regional
- 8 anesthesia. Anesthesiology. 1988; 69(4):507-15
- 9 82. Gi E, Yamauchi M, Yamakage M, Kikuchi C, Shimizu H, Okada Y et al. Effects of
- 10 local infiltration analgesia for posterior knee pain after total knee arthroplasty:
- 11 Comparison with sciatic nerve block. Journal of Anesthesia. 2014; 28(5):696-701
- 12 83. Gomez-Cardero P, Rodriguez-Merchan EC. Postoperative analgesia in TKA:
- 13 Ropivacaine continuous intraarticular infusion. Clinical Orthopaedics and Related
- 14 Research. 2010; 468:1242-7
- 15 84. Gonano C, Leitgeb U, Sitzwohl C, Ihra G, Weinstabl C, Kettner SC. Spinal versus
- general anesthesia for orthopedic surgery: Anesthesia drug and supply costs.
- 17 Anesthesia and Analgesia. 2006; 102(2):524-9
- 18 85. Good RP, Snedden MH, Schieber FC, Polachek A. Effects of a preoperative femoral
- 19 nerve block on pain management and rehabilitation after total knee arthroplasty.
- 20 American Journal of Orthopedics. 2007; 36(10):554-7
- 21 86. Goyal N, McKenzie J, Sharkey PF, Parvizi J, Hozack WJ, Austin MS. The 2012
- 22 Chitranjan Ranawat award: Intraarticular analgesia after TKA reduces pain: A
- 23 randomized, double-blinded, placebo-controlled, prospective study. Clinical
- Orthopaedics and Related Research. 2013; 471:64-75
- 25 87. Grabowska-Gawel A, Gawel K, Hagner W, Polanska M, Bilinski PJ. Combined
- subarachnoid and epidural anaesthesia for endoprosthetoplasty of the knee joint.
- 27 Ortopedia Traumatologia Rehabilitacja. 2003; 5(5):673-7
- 28 88. Grace D, Fee JP. Ineffective analgesia after extradural tramadol hydrochloride in
- 29 patients undergoing total knee replacement. Anaesthesia. 1995; 50(6):555-8
- 30 89. Grosso MJ, Murtaugh T, Lakra A, Brown AR, Maniker RB, Cooper HJ et al. Adductor
- 31 canal block compared with periarticular bupivacaine injection for total knee
- 32 arthroplasty: A prospective randomized trial. Journal of Bone and Joint Surgery
- 33 (American Volume). 2018; 100(13):1141-1146
- 34 90. Guo XZ, Gao BL. Total knee arthroplasty analgesia: Gabapentin combined with
- continuous femoral nerve block. Chinese Journal of Tissue Engineering Research.
- 36 2015; 19(44):7114-7119
- 37 91. Gwam CU, Mistry JB, Jha P, Khlopas A, Thomas M, Chughtai M et al. Efficacy of
- 38 adductor canal blockade compared to multimodal peri-articular analgesia following
- total knee arthroplasty. Surgical Technology International. 2017; 30:300-305
- 40 92. Hadzic A, Karaca PE, Hobeika P, Unis G, Dermksian J, Yufa M et al. Peripheral
- 41 nerve blocks result in superior recovery profile compared with general anesthesia in
- 42 outpatient knee arthroscopy. Anesthesia and Analgesia. 2005; 100(4):976-81
- 43 93. Hadzic A, Minkowitz HS, Melson TI, Berkowitz R, Uskova A, Ringold F et al.
- 44 Liposome bupivacaine femoral nerve block for postsurgical analgesia after total knee
- 45 arthroplasty. Anesthesiology. 2016; 124(6):1372-83

- 1 94. Han CD, Choi YJ, Yang IH. The effects of intra synovial ropivacaine and morphine
- 2 injection on postoperative pain after total knee arthroplasty. The Journal of Korean
- 3 Knee Society. 2006; 18(2):158-166
- 4 95. Han CD, Lee DH, Yang IH. Intra-synovial ropivacaine and morphine for pain relief
- 5 after total knee arthroplasty: A prospective, randomized, double blind study. Yonsei
- 6 Medical Journal. 2007; 48(2):295-300
- 7 96. Hanson NA, Lee PH, Yuan SC, Choi DS, Allen CJ, Auyong DB. Continuous
- 8 ambulatory adductor canal catheters for patients undergoing knee arthroplasty
- 9 surgery. Journal of Clinical Anesthesia. 2016; 35:190-194
- 10 97. Harsten A, Hjartarson H, Werner MU, Toksvig-Larsen S. General anaesthesia with
- multimodal principles versus intrathecal analgesia with conventional principles in total
- 12 knee arthroplasty: A consecutive, randomized study. Journal of Clinical Medicine
- 13 Research. 2013; 5(1):42-8
- 14 98. Harsten A, Kehlet H, Toksvig-Larsen S. Recovery after total intravenous general
- anaesthesia or spinal anaesthesia for total knee arthroplasty: A randomized trial.
- 16 British Journal of Anaesthesia. 2013; 111(3):391-9
- 17 99. Hartrick CT, Martin G, Kantor G, Koncelik J, Manvelian G. Evaluation of a single-
- dose, extended-release epidural morphine formulation for pain after knee
- 19 arthroplasty. Journal of Bone and Joint Surgery (American Volume). 2006; 88(2):273-
- 20 81
- 21 100. Hartrick CT, Pestano C, Carlson N, Hartrick S. Capsaicin instillation for postoperative
- 22 pain following total knee arthroplasty: A preliminary report of a randomized, double-
- blind, parallel-group, placebo-controlled, multicentre trial. Clinical Drug Investigation.
- 24 2011; 31(12):877-82
- 25 101. Hebl JR, Dilger JA, Byer DE, Kopp SL, Stevens SR, Pagnano MW et al. A pre-
- 26 emptive multimodal pathway featuring peripheral nerve block improves perioperative
- outcomes after major orthopedic surgery. Regional Anesthesia and Pain Medicine.
- 28 2008; 33(6):510-7
- 29 102. Hidaka S, Kawamoto M, Kurita S, Yuge O. Comparison of the effects of propofol and
- 30 midazolam on the cardiovascular autonomic nervous system during combined spinal
- 31 and epidural anesthesia. Journal of Clinical Anesthesia. 2005; 17(1):36-43
- 32 103. Himmelseher S, Ziegler-Pithamitsis D, Argiriadou H, Martin J, Jelen-Esselborn S,
- 33 Kochs E. Small-dose S(+)-ketamine reduces postoperative pain when applied with
- 34 ropivacaine in epidural anesthesia for total knee arthroplasty. Anesthesia and
- 35 Analgesia. 2001; 92(5):1290-5
- 36 104. Hinarejos P, Capurro B, Santiveri X, Ortiz P, Leal J, Pelfort X et al. Local infiltration
- 37 analgesia adds no clinical benefit in pain control to peripheral nerve blocks after total
- 38 knee arthroplasty. Knee Surgery, Sports Traumatology, Arthroscopy. 2016;
- 39 24(10):3299-3305
- 40 105. Hirst GC, Lang SA, Dust WN, Cassidy JD, Yip RW. Femoral nerve block. Single
- 41 injection versus continuous infusion for total knee arthroplasty. Regional Anesthesia.
- 42 1996; 21(4):292-7
- 43 106. Horasanli E, Gamli M, Pala Y, Erol M, Sahin F, Dikmen B. A comparison of epidural
- anesthesia and lumbar plexus-sciatic nerve blocks for knee surgery. Clinics (Sao
- 45 Paulo, Brazil). 2010; 65(1):29-34
- 46 107. Horn BJ, Cien A, Reeves NP, Pathak P, Taunt CJ, Jr. Femoral nerve block vs
- 47 periarticular bupivacaine liposome injection after primary total knee arthroplasty:

- 1 Effect on patient outcomes. Journal of the American Osteopathic Association. 2015; 2 115(12):714-9
- 3 108. Hou X, Luo Z, Wang H, Zhan Y, Yang L, Li L. Effect of adductor canal block combined with local infiltration anesthesia on rehabilitation of primary total knee
- 5 arthroplasty. Zhongguo Xiu Fu Chong Jian Wai Ke Za Zhi Zhongguo Xiufu Chongjian
- Waike Zazhi Chinese Journal of Reparative and Reconstructive Surgery. 2018;
- 7 32(8):1006-1011
- 8 109. Hsu LP, Oh S, Nuber GW, Doty Jr R, Kendall MC, Gryzlo S et al. Nerve block of the infrapatellar branch of the saphenous nerve in knee arthroscopy a prospective,
- double-blinded, randomized, placebo-controlled trial. Journal of Bone and Joint
- 11 Surgery Series A. 2013; 95(16):1465-1472
- 12 110. Hunt KJ, Bourne MH, Mariani EM. Single-injection femoral and sciatic nerve blocks for pain control after total knee arthroplasty. Journal of Arthroplasty. 2009; 24(4):533-
- 14 8
- 15 111. Ilfeld BM, Gilmore CA, Grant SA, Bolognesi MP, Del Gaizo DJ, Wongsarnpigoon A et
- al. Ultrasound-guided percutaneous peripheral nerve stimulation for analgesia
- 17 following total knee arthroplasty: A prospective feasibility study. Journal of
- 18 Orthopaedic Surgery. 2017; 12(1):4
- 19 112. Ilfeld BM, Le LT, Meyer RS, Mariano ER, Vandenborne K, Duncan PW et al.
- 20 Ambulatory continuous femoral nerve blocks decrease time to discharge readiness
- 21 after tricompartment total knee arthroplasty: A randomized, triple-masked, placebo-
- controlled study. Anesthesiology. 2008; 108(4):703-13
- 23 113. Ilfeld BM, Mariano ER, Girard PJ, Loland VJ, Meyer RS, Donovan JF et al. A
- 24 multicenter, randomized, triple-masked, placebo-controlled trial of the effect of
- 25 ambulatory continuous femoral nerve blocks on discharge-readiness following total
- knee arthroplasty in patients on general orthopaedic wards. Pain. 2010; 150(3):477-
- 27 84
- 28 114. Ilfeld BM, Meyer RS, Le LT, Mariano ER, Williams BA, Vandenborne K et al. Health-
- 29 related quality of life after tricompartment knee arthroplasty with and without an
- 30 extended-duration continuous femoral nerve block: A prospective, 1-year follow-up of
- a randomized, triple-masked, placebo-controlled study. Anesthesia and Analgesia.
- 32 2009; 108(4):1320-5
- 33 115. Ilfeld BM, Shuster JJ, Theriaque DW, Mariano ER, Girard PJ, Loland VJ et al. Long-
- term pain, stiffness, and functional disability after total knee arthroplasty with and
- 35 without an extended ambulatory continuous femoral nerve block: A prospective, 1-
- year follow-up of a multicenter, randomized, triple-masked, placebo-controlled trial.
- 37 Regional Anesthesia and Pain Medicine. 2011; 36(2):116-20
- 38 116. Ishida K, Shibanuma N, Matsumoto T, Tei K, Kuroda R, Kurosaka M. Periarticular
- 39 multimodal drug injection improves post-operative pain and functional recovery after
- 40 total knee arthroplasty. Journal of Orthopaedic Science. 2016; 21(2):178-83
- 41 117. Jenstrup MT, Jaeger P, Lund J, Fomsgaard JS, Bache S, Mathiesen O et al. Effects
- 42 of adductor-canal-blockade on pain and ambulation after total knee arthroplasty: A
- randomized study. Acta Anaesthesiologica Scandinavica. 2012; 56(3):357-64
- 44 118. Jeong MS, Song EK, Seon JK, Byun JW, Lee KJ, Jung YW. Effectiveness of pain
- relief for femoral nerve block in multimodal pain control protocols in total knee
- 46 arthroplasty. Journal of the Korean Orthopaedic Association. 2011; 46(3):237-243

- 1 119. Johnson CB, Steele-Moses SK. The use of continuous femoral nerve blocks versus
- 2 extended release epidural morphine: A study comparing outcomes in total knee
- arthroplasty procedures. Orthopaedic Nursing. 2011; 30(1):44-53
- 4 120. Jones MJ, Piggott SE, Vaughan RS, Bayer AJ, Newcombe RG, Twining TC et al.
- 5 Cognitive and functional competence after anaesthesia in patients aged over 60:
- 6 Controlled trial of general and regional anaesthesia for elective hip or knee
- 7 replacement. BMJ. 1990; 300(6741):1683-7
- 8 121. Jorgensen LN, Rasmussen LS, Nielsen PT, Leffers A, Albrecht-Beste E.
- 9 Antithrombotic efficacy of continuous extradural analgesia after knee replacement.
- 10 British Journal of Anaesthesia. 1991; 66(1):8-12
- 11 122. Jun W. Different analgesia in elderly patients with total knee arthroplasty: Incidence of
- 12 cognitive dysfunction. Chinese Journal of Tissue Engineering Research. 2015;
- 13 19(26):4139-4143
- 14 123. Kacha NJ, Jadeja CA, Patel PJ, Chaudhari HB, Jivani JR, Pithadia VS. Comparative
- 15 study for evaluating efficacy of fascia iliaca compartment block for alleviating pain of
- positioning for spinal anesthesia in patients with hip and proximal femur fractures.
- 17 Indian Journal of Orthopaedics. 2018; 52(2):147-153
- 18 124. Kadic L, Boonstra MC, de Waal Malefijt MC, Lako SJ, van Egmond J, Driessen JJ.
- 19 Continuous femoral nerve block after total knee arthroplasty? Acta Anaesthesiologica
- 20 Scandinavica. 2009; 53(7):914-20
- 21 125. Kadic L, van Haren FG, Wilder-Smith O, Bruhn J, Driessen JJ, de Waal Malefijt MC.
- The effect of pregabalin and s-ketamine in total knee arthroplasty patients: A
- randomized trial. Journal of Anaesthesiology, Clinical Pharmacology. 2016;
- 24 32(4):476-482
- 25 126. Kaloul I, Guay J, Cote C, Fallaha M. The posterior lumbar plexus (psoas
- 26 compartment) block and the three-in-one femoral nerve block provide similar
- 27 postoperative analgesia after total knee replacement. Canadian Journal of
- 28 Anaesthesia. 2004; 51(1):45-51
- 29 127. Kampe S, Diefenbach C, Kanis B, Auweiler M, Kiencke P, Cranfield K. Epidural
- 30 combination of ropivacaine with sufentanil for postoperative analgesia after total knee
- 31 replacement: A pilot study. European Journal of Anaesthesiology. 2002; 19(9):666-71
- 32 128. Kampe S, Veltkamp A, Kiencke P, Tralls P, Konig DP, Kasper SM. Continuous
- 33 epidural infusion of ropivacaine with sufentanil 1.5 mug.mL-1 for postoperative
- 34 analgesia after total knee replacement. Canadian journal of anesthesia. 2003;
- 35 50(6):617-618
- 36 129. Kampitak W, Tanavalee A, Ngarmukos S, Amarase C, Apihansakorn R, Vorapalux P.
- 37 Does adductor canal block have a synergistic effect with local infiltration analgesia for
- 38 enhancing ambulation and improving analgesia after total knee arthroplasty? Knee
- 39 Surgery & Related Research. 2018; 30(2):133-141
- 40 130. Kampitak W, Tanavalee A, Ngarmukos S, Amarase C, Songthamwat B, Boonshua A.
- 41 Comparison of adductor canal block versus local infiltration analgesia on
- 42 postoperative pain and functional outcome after total knee arthroplasty: A randomized
- 43 controlled trial. Malaysian Orthopaedic Journal. 2018; 12(1):7-14
- 44 131. Kandikatu S, El-kawy S, Ansara S, Dubash D, Geeranavar S. Acute post operative
- pain management in total knee arthroplasty; A comparative study between PCA and
- 46 PCA with local nerve blocks. The Journal of Bone and Joint Surgery (Proceedings).
- 47 2006; 88-B(Suppl II):255-25a

- 1 132. Kao S, Lee H, Cheng C, Lin C, Tsai H. Pain control after total knee arthroplasty:
- 2 Comparing intra-articular local anesthetic injection with femoral nerve block. BioMed
- 3 Research International. 2015; 2015:649140
- 4 133. Karlsen AP, Wetterslev M, Hansen SE, Hansen MS, Mathiesen O, Dahl JB.
- 5 Postoperative pain treatment after total knee arthroplasty: A systematic review. PloS
- 6 One. 2017; 12(3):e0173107
- 7 134. Kastelik J, Fuchs M, Kramer M, Trauzeddel RF, Ertmer M, von Roth P et al. Local
- 8 infiltration anaesthesia versus sciatic nerve and adductor canal block for fast-track
- 9 knee arthroplasty: A randomised controlled clinical trial. European Journal of
- 10 Anaesthesiology. 2019; 36(4):255-263
- 11 135. Kayupov E, Okroj K, Young AC, Moric M, Luchetti TJ, Zisman G et al. Continuous
- 12 adductor canal blocks provide superior ambulation and pain control compared to
- epidural analgesia for primary knee arthroplasty: A randomized, controlled trial.
- 14 Journal of Arthroplasty. 2018; 33(4):1040-1044.e1
- 15 136. Khan AA, Khan RI. Comparison between continuous epidural analgesia and single-
- shot femoral nerve block. Journal of the College of Physicians and Surgeons--
- 17 Pakistan. 2018; 28(1):5-8
- 18 137. Khan AA, Khan RI. Urinary retention in unilateral total knee arthroplasty: Comparison
- 19 between continuous epidural analgesia and single-shot femoral nerve block. Journal
- of the College of Physicians and Surgeons--Pakistan. 2018; 28(1):5-8
- 21 138. Kilickaya R, Orak Y, Balci MA, Balci F, Unal I. Comparison of the effects of intrathecal
- fentanyl and intrathecal morphine on pain in elective total knee replacement surgery.
- 23 Pain Research & Management. 2016; 2016:3256583
- 24 139. Kim DH, Beathe JC, Lin Y, YaDeau JT, Maalouf DB, Goytizolo E et al. Addition of
- infiltration between the popliteal artery and the capsule of the posterior knee and
- adductor canal block to periarticular injection enhances postoperative pain control in
- total knee arthroplasty: A randomized controlled trial. Anesthesia and Analgesia.
- 28 2018; Epublication
- 29 140. Kirkness CS, Asche CV, Ren J, Gordon K, Maurer P, Maurer B et al. Assessment of
- 30 liposome bupivacaine infiltration versus continuous femoral nerve block for
- 31 postsurgical analgesia following total knee arthroplasty: a retrospective cohort study.
- 32 Current Medical Research and Opinion. 2016; 32(10):1727-1733
- 33 141. Kovalak E, Dogan AT, Uzumcugil O, Obut A, Yildiz AS, Kanay E et al. A comparison
- 34 of continuous femoral nerve block and periarticular local infiltration analgesia in the
- 35 management of early period pain developing after total knee arthroplasty. Acta
- 36 Orthopaedica et Traumatologica Turcica. 2015; 49(3):260-6
- 37 142. Krenzel BA, Cook C, Martin GN, Vail TP, Attarian DE, Bolognesi MP. Posterior
- 38 capsular injections of ropivacaine during total knee arthroplasty: A randomized,
- double-blind, placebo-controlled study. Journal of Arthroplasty. 2009; 24(6
- 40 Suppl):138-43
- 41 143. Kudoh A, Takase H, Takazawa T. A comparison of anesthetic quality in propofol-
- 42 spinal anesthesia and propofol-fentanyl anesthesia for total knee arthroplasty in
- 43 elderly patients. Journal of Clinical Anesthesia. 2004; 16(6):405-10
- 44 144. Kurosaka K, Tsukada S, Seino D, Morooka T, Nakayama H, Yoshiya S. Local
- 45 infiltration analgesia versus continuous femoral nerve block in pain relief after total
- 46 knee arthroplasty: A randomized controlled trial. Journal of Arthroplasty. 2016;
- 47 31(4):913-7

- 1 145. Kutzner KP, Paulini C, Hechtner M, Rehbein P, Pfeil J. Postoperative analgesia after total knee arthroplasty: Continuous intra-articular catheter vs. continuous femoral nerve block. Der Orthopade. 2015; 44(7):566-573
- 4 146. Lee HJ, Woo YK. The efficacy of intra-articular infusion of ropivacaine after total knee arthroplasty. Korean Journal of Anesthesiology. 2007; 53(4):486-490
- 6 147. Lee JJ, Choi SS, Lee MK, Lim BG, Hur W. Effect of continuous psoas compartment block and intravenous patient controlled analgesia on postoperative pain control after total knee arthroplasty. Korean Journal of Anesthesiology. 2012; 62(1):47-51
- 9 148. Lee KJ, Min BW, Bae KC, Cho CH, Kwon DH. Efficacy of multimodal pain control
 protocol in the setting of total hip arthroplasty. Clinics in Orthopedic Surgery. 2009;
 1(3):155-60
- 12 149. Lee RM, Lim Tey JB, Chua NH. Postoperative pain control for total knee arthroplasty:
 Continuous femoral nerve block versus intravenous patient controlled analgesia.
- 14 Anesthesiology & Pain Medicine. 2012; 1(4):239-42
- Leung P, Dickerson DM, Denduluri SK, Mohammed MK, Lu M, Anitescu M et al.
 Postoperative continuous adductor canal block for total knee arthroplasty improves
 pain and functional recovery: A randomized controlled clinical trial. Journal of Clinical
 Anesthesia. 2018; 49:46-52
- Li D, Tan Z, Kang P, Shen B, Pei F. Effects of multi-site infiltration analgesia on pain management and early rehabilitation compared with femoral nerve or adductor canal block for patients undergoing total knee arthroplasty: A prospective randomized controlled trial. International Orthopaedics. 2017; 41(1):75-83
- Liu BS, Li GJ, Wang X, Zhang S, Liu Y, Zhang YL. Multimodal analgesia after total
 knee arthroplasty. Chinese Journal of Tissue Engineering Research. 2013;
 17(22):4005-4012
- Liu J, Yuan W, Wang X, Royse CF, Gong M, Zhao Y et al. Peripheral nerve blocks
 versus general anesthesia for total knee replacement in elderly patients on the
 postoperative quality of recovery. Clinical Interventions in Aging. 2014; 9:341-50
- Liu Q, Chelly JE, Williams JP, Gold MS. Impact of peripheral nerve block with low dose local anesthetics on analgesia and functional outcomes following total knee arthroplasty: A retrospective study. Pain Medicine. 2015; 16(5):998-1006
- Long WT, Ward SR, Dorr LD, Raya J, Boutary M, Sirianni LE. Postoperative pain
 management following total knee arthroplasty: A randomized comparison of
 continuous epidural versus femoral nerve infusion. Journal of Knee Surgery. 2006;
 19(2):137-43
- Looseley A, Pappin D, Knight T, Warman P, McEwen A, Key W. A randomized,
 observer blinded, trial of intrathecal diamorphine vs femoral nerve block for
 postoperative analgesia following primary total knee arthroplasty. British Journal of
 Anaesthesia. 2013; 111(2):313-4
- Lopez Gonzalez J, Doniz Campos M, Illodo Miramontes G, Vazquez Martinez A, Camba Rodriguez MA, Diz Gomez JC. Analysis of the efficiency and safety of the ileofascial block for postoperatory pain after total knee arthroplasty. Revista de la Sociedad Española del Dolor. 2012; 19(5):231-238
- Lorenzini C, Moreira LB, Ferreira MB. Efficacy of ropivacaine compared with ropivacaine plus sufentanil for postoperative analgesia after major knee surgery. Anaesthesia. 2002; 57(5):424-8

- Lu HH, Li GF, Bai L, Sun JX, Jiang Z, Yin F. Continuous analgesia of local infiltration
 after total knee arthroplasty. Chinese Journal of Tissue Engineering Research. 2014;
 18(4):529-534
- 4 160. Lu Y, Huang HM, Yan J, Jiang H. Comparison of postoperative femoral nerve block,
 epidural block and intravenous patient-controlled analgesia in pain control and
 postoperative rehabilitation after total knee arthroplasty. International Journal of
 Clinical and Experimental Medicine. 2017; 10(4):6680-6687
- Lund J, Jenstrup MT, Jaeger P, Sorensen AM, Dahl JB. Continuous adductor-canal-blockade for adjuvant post-operative analgesia after major knee surgery: Preliminary results. Acta Anaesthesiologica Scandinavica. 2011; 55(1):14-9
- 11 162. Ma J, Gao F, Sun W, Guo W, Li Z, Wang W. Combined adductor canal block with periarticular infiltration versus periarticular infiltration for analgesia after total knee arthroplasty. Medicine. 2016; 95(52):e5701
- Machi AT, Sztain JF, Kormylo NJ, Madison SJ, Abramson WB, Monahan AM et al.
 Discharge readiness after tricompartment knee arthroplasty: Adductor canal versus femoral continuous nerve blocks-a dual-center, randomized trial. Anesthesiology.
 2015; 123(2):444-56
- Macrinici G, Drescher M, Ascan J, Babicz K, Clark J, Lagomarcino P. Poster 391
 prospective, double-blind, randomized clinical trial to compare single shot adductor
 canal nerve block versus femoral nerve block combined with local infiltration
 analgesia: Postoperative functional outcomes after total knee arthroplasty. Pm & R.
 2016; 8(9S):S288-S289
- 23 165. Macrinici GI, Murphy C, Christman L, Drescher M, Hughes B, Macrinici V et al.
 24 Prospective, double-blind, randomized study to evaluate single-injection adductor
 25 canal nerve block versus femoral nerve block: Postoperative functional outcomes
 26 after total knee arthroplasty. Regional Anesthesia and Pain Medicine. 2017; 42(1):1027 16
- Mahadevan D, Walter R, Gale T, Minto G, McAllen C, Keenan J. Sciatic nerve
 blockade versus posterior capsular local anaesthetic infiltration in total knee
 arthroplasty: A randomised controlled trial. Regional Anesthesia and Pain Medicine.
 2010; 35(5):E51
- 32 167. Mahadevan D, Walter RP, Minto G, Gale TC, McAllen CJ, Oldman M. Combined 33 femoral and sciatic nerve block vs combined femoral and periarticular infiltration in 34 total knee arthroplasty: A randomized controlled trial. Journal of Arthroplasty. 2012; 35 27(10):1806-11
- Mandal S, Basu M, Kirtania J, Sarbapalli D, Pal R, Kar S et al. Impact of general versus epidural anesthesia on early post-operative cognitive dysfunction following hip and knee surgery. Journal of Emergencies, Trauma, and Shock. 2011; 4(1):23-8
- Mangar D, Karlnoski RA, Sprenker CJ, Downes KL, Taffe N, Wainwright R et al. Knee
 strength retention and analgesia with continuous perineural fentanyl infusion after
 total knee replacement: Randomized controlled trial. Journal of Anesthesia. 2014;
 28(2):214-21
- 43 170. Marques EM, Blom AW, Lenguerrand E, Wylde V, Noble SM. Local anaesthetic 44 wound infiltration in addition to standard anaesthetic regimen in total hip and knee 45 replacement: long-term cost-effectiveness analyses alongside the APEX randomised 46 controlled trials. BMC Medicine. 2015; 13:151

- 1 171. Martikainen M, Kangas-Saarela T, Lopponen A, Ohtonen P, Salomaki T. Two percent
- 2 lidocaine spinal anaesthesia compared with sevoflurane anaesthesia in ambulatory
- 3 knee surgery cost-effectiveness, home readiness and recovery profiles. Ambulatory
- 4 Surgery. 2001; 9(2):77-81
- 5 172. Mas E, Barden AE, Corcoran TB, Phillips M, Roberts LJ, 2nd, Mori TA. Effects of
- 6 spinal or general anesthesia on F2-isoprostanes and isofurans during
- 7 ischemia/reperfusion of the leg in patients undergoing knee replacement surgery.
- 8 Free Radical Biology and Medicine. 2011; 50(9):1171-6
- 9 173. Masoudifar M, Noorian N, Motieifar M, Rahimi M, Noorian SM, Noorian MA.
- 10 Comparison of performance and pain intensity after total knee arthroplasty using
- general or regional anesthesia. Journal of Isfahan Medical School. 2012; 30(203):1-8
- 12 174. McBeath DM, Shah J, Sebastian L, Sledzinski K. The effect of patient controlled
- analgesia and continuous epidural infusion on length of hospital stay after total knee
- 14 or total hip replacement. CRNA. 1995; 6(1):31-6
- 15 175. McDonald DA, Deakin AH, Ellis BM, Robb Y, Howe TE, Kinninmonth AW et al. The
- technique of delivery of peri-operative analgesia does not affect the rehabilitation or
- outcomes following total knee arthroplasty. Bone & Joint Journal. 2016; 98-B(9):1189-
- 18 96
- 19 176. McNamee DA, Convery PN, Milligan KR. Total knee replacement: a comparison of
- 20 ropivacaine and bupivacaine in combined femoral and sciatic block. Acta
- 21 Anaesthesiologica Scandinavica. 2001; 45(4):477-81
- 22 177. McNamee DA, Parks L, Milligan KR. Post-operative analgesia following total knee
- 23 replacement: An evaluation of the addition of an obturator nerve block to combined
- femoral and sciatic nerve block. Acta Anaesthesiologica Scandinavica. 2002;
- 25 46(1):95-9
- 26 178. Meftah M, Wong AC, Nawabi DH, Yun RJ, Ranawat AS, Ranawat CS. Pain
- 27 management after total knee arthroplasty using a multimodal approach. Orthopedics.
- 28 2012; 35(5):e660-4
- 29 179. Mei S, Jin S, Chen Z, Ding X, Zhao X, Li Q. Analgesia for total knee arthroplasty: A
- 30 meta-analysis comparing local infiltration and femoral nerve block. Clinics (Sao
- 31 Paulo, Brazil). 2015; 70(9):648-53
- 32 180. Mejia-Terrazas GE, Zaragoza-Lemus G, Gaspar-Carrillo SP. Postoperative analgesia
- for total knee arthroplasty: A comparative study. Revista Mexicana de Anestesiología.
- 34 2007; 30(4):197-200
- 35 181. Milani P, Castelli P, Sola M, Invernizzi M, Massazza G, Cisari C. Multimodal
- analgesia in total knee arthroplasty: A randomized, double-blind, controlled trial on
- 37 additional efficacy of periarticular anesthesia. Journal of Arthroplasty. 2015;
- 38 30(11):2038-42
- 39 182. Minkowitz HS, Singla NK, Evashenk MA, Hwang SS, Chiang YK, Hamel LG et al.
- 40 Pharmacokinetics of sublingual sufentanil tablets and efficacy and safety in the
- 41 management of postoperative pain. Regional Anesthesia and Pain Medicine. 2013;
- 42 38(2):131-139
- 43 183. Misiran KB, Yahaya LS. The effectiveness of patient-controlled epidural analgesia
- with ropivacaine 0.165% with fentanyl 2.0 miroc g/ml or levobupivacaine 0.125% with
- fentanyl 2.0 micro g/ml as a method of postoperative analgesia after major
- orthopaedic surgery. Middle East Journal of Anesthesiology. 2013; 22(1):59-64

- 1 184. Mistraletti G, De La Cuadra-Fontaine JC, Asenjo FJ, Donatelli F, Wykes L, Schricker T et al. Comparison of analgesic methods for total knee arthroplasty: Metabolic effect of exogenous glucose. Regional Anesthesia and Pain Medicine. 2006; 31(3):260-9
- 4 185. Mitchell D, Friedman RJ, Baker JD, 3rd, Cooke JE, Darcy MD, Miller MC, 3rd.
 Prevention of thromboembolic disease following total knee arthroplasty. Epidural versus general anesthesia. Clinical Orthopaedics and Related Research. 1991;
 (269):109-12
- 8 186. Moghtadaei M, Farahini H, Faiz SH, Mokarami F, Safari S. Pain management for total knee arthroplasty: Single-injection femoral nerve block versus local infiltration analgesia. Iranian Red Crescent Medical Journal. 2014; 16(1):e13247
- 11 187. Moghtadaei M, Farahini H, Reza Faiz H, Mokarami F, Nabi R. Local infiltration
 12 analgesia; an effective method for pain relief and patient's satisfaction after total knee
 13 arthroplasty: A randomized clinical trial. Tehran University Medical Journal. 2013;
 14 71(7):429-436
- 15 188. Mont MA, Beaver WB, Dysart SH, Barrington JW, Del Gaizo DJ. Local infiltration
 analgesia with liposomal bupivacaine improves pain scores and reduces opioid use
 after total knee arthroplasty: Results of a randomized controlled trial. Journal of
 Arthroplasty. 2018; 33(1):90-96
- Morin AM, Kratz CD, Eberhart LH, Dinges G, Heider E, Schwarz N et al.
 Postoperative analgesia and functional recovery after total-knee replacement:
 Comparison of a continuous posterior lumbar plexus (psoas compartment) block, a
 continuous femoral nerve block, and the combination of a continuous femoral and
 sciatic nerve block. Regional Anesthesia and Pain Medicine. 2005; 30(5):434-45
- Mouzopoulos G, Nomikos G, Tsembeli A, Vasiliadis V. Analgesic effect of femoral
 nerve block on postoperative pain and ambulation after total knee arthroplasty.
 Orthopaedic Journal of Sports Medicine. 2014; 2(11 Suppl 3)
- Mulford JS, Watson A, Broe D, Solomon M, Loefler A, Harris I. Short-term outcomes
 of local infiltration anaesthetic in total knee arthroplasty: A randomized controlled
 double-blinded controlled trial. ANZ Journal of Surgery. 2016; 86(3):152-6
- 30 192. Nader A, Kendall MC, Manning DW, Beal M, Rahangdale R, Dekker R et al. Singledose adductor canal block with local infiltrative analgesia compared with local infiltrate analgesia after total knee arthroplasty: A randomized, double-blind, placebocontrolled trial. Regional Anesthesia and Pain Medicine. 2016; 41(6):678-684
- Nader A, Kendall MC, Wixson RL, Chung B, Polakow LM, McCarthy RJ. A
 randomized trial of epidural analgesia followed by continuous femoral analgesia
 compared with oral opioid analgesia on short- and long-term functional recovery after
 total knee replacement. Pain Medicine. 2012; 13(7):937-47
- Nagafuchi M, Sato T, Sakuma T, Uematsu A, Hayashi H, Tanikawa H et al. Femoral nerve block-sciatic nerve block vs. Femoral nerve block-local infiltration analgesia for total knee arthroplasty: A randomized controlled trial. BMC Anesthesiology. 2015; 15:182
- National Institute for Health and Care Excellence. Developing NICE guidelines: the
 manual [updated 2018]. London. National Institute for Health and Care Excellence,
 2014. Available from:
 http://www.nice.org.uk/article/PMG20/chapter/1%20Introduction%20and%20overview
- National Institute for Health and Clinical Excellence. Hip fracture: management.
 London. 2011. Available from: https://www.nice.org.uk/guidance/cg124

- Ng FY, Ng JK, Chiu KY, Yan CH, Chan CW. Multimodal periarticular injection vs continuous femoral nerve block after total knee arthroplasty: A prospective, crossover, randomized clinical trial. Journal of Arthroplasty. 2012; 27(6):1234-8
- Ng HP, Cheong KF, Lim A, Lim J, Puhaindran ME. Intraoperative single-shot "3-in-1" femoral nerve block with ropivacaine 0.25%, ropivacaine 0.5% or bupivacaine 0.25% provides comparable 48-hr analgesia after unilateral total knee replacement.
- provides comparable 48-hr analgesia after unilateral total knee
 Canadian Journal of Anaesthesia. 2001; 48(11):1102-8
- Nielsen PT, Jorgensen LN, Albrecht-Beste E, Leffers AM, Rasmussen LS. Lower thrombosis risk with epidural blockade in knee arthroplasty. Acta Orthopaedica Scandinavica. 1990; 61(1):29-31
- Nielson WR, Gelb AW, Casey JE, Penny FJ, Merchant RN, Manninen PH. Long-term cognitive and social sequelae of general versus regional anesthesia during arthroplasty in the elderly. Anesthesiology. 1990; 73(6):1103-9
- Niemelainen M, Kalliovalkama J, Aho AJ, Moilanen T, Eskelinen A. Single
 periarticular local infiltration analgesia reduces opiate consumption until 48 hours
 after total knee arthroplasty. A randomized placebo-controlled trial involving 56
 patients. Acta Orthopaedica. 2014; 85(6):614-9
- Niemi L, Pitkanen M, Dunkel P, Laakso E, Rosenberg PH. Evaluation of the usefulness of intrathecal bupivacaine infusion for analgesia after hip and knee arthroplasty. British Journal of Anaesthesia. 1996; 77(4):544-5
- Niskanen RO, Strandberg N. Bedside femoral block performed on the first
 postoperative day after unilateral total knee arthroplasty: A randomized study of 49
 patients. Journal of Knee Surgery. 2005; 18(3):192-6
- Oberhofer D, Sakic K, Nesek-Adam V, Smiljanic A, Grizelj-Stojcic E, Vukelic M et al.
 Low dose spinal morphine and intravenous diclofenac for postoperative analgesia
 after total hip and knee arthroplasty. Periodicum Biologorum. 2011; 113(2):191-196
- 27 205. Olive DJ, Barrington MJ, Simone SA, Kluger R. A randomised controlled trial comparing three analgesia regimens following total knee joint replacement:
 29 Continuous femoral nerve block, intrathecal morphine or both. Anaesthesia and Intensive Care. 2015; 43(4):454-60
- 31 206. Ong JC, Lin CP, Fook-Chong SM, Tang A, Ying YK, Keng TB. Continuous infiltration of local anaesthetic following total knee arthroplasty. Journal of Orthopaedic Surgery. 2010; 18(2):203-207
- Ortiz-Gomez JR, Pereperez-Candel M, Vazquez-Torres JM, Rodriguez-Del Rio JM,
 Torron-Abad B, Fornet-Ruiz I et al. Postoperative analgesia for elective total knee
 arthroplasty under subarachnoid anesthesia with opioids: Comparison between
 epidural, femoral block and adductor canal block techniques (with and without
 perineural adjuvants). A prospective, randomized, clinical trial. Minerva
 Anestesiologica. 2017; 83(1):50-58
- 40 208. Ozen M, Inan N, Tumer F, Uyar A, Baltaci B. The effect of 3-in-1 femoral nerve block 41 with ropivacaine 0.375% on postoperative morphine consumption in elderly patients 42 after total knee replacement surgery. Agri Dergisi. 2006; 18(4):44-50
- Ozhan M, Orhan E, Kurklu M, Demiralp B, Suzer A, Cekmen N et al. Comparison of
 peripheral nerve blocks, spinal anesthesia and general anesthesia for ambulatory
 surgery of the lower limb. Nobel Medicus. 2012; 8(2):73-80

- 1 210. Ozkan D, Akkaya T, Yalcindag A, Hanci T, Gonen E, Gumus H et al. Propofol
- 2 sedation in total knee replacement: Effects on oxidative stress and ischemia-
- 3 reperfusion damage. Anaesthesist. 2013; 62(7):537-42
- 4 211. Panwar S, Govind PS, Duarah PJ, Mahajan HK, Korde SA. Comparative evaluation of ropivacaine and fentanyl versus ropivacaine and fentanyl with clonidine for
- 6 postoperative epidural analgesia in total knee replacement surgery. Journal of Clinical
- 7 and Diagnostic Research JCDR. 2017; 11(9):UC09-UC12
- 8 212. Park CK, Cho JH, Cho CK, Kim YJ. Comparison of continuous three-in-one block and intravenous patient-controlled analgesia for postoperative pain after total knee
- replacement. Korean Journal of Anesthesiology. 2006; 51(1):76-81
- 11 213. Park HY, Lee KC, Son WR, Lee JS, Jo YY. Comparison of arterial lactate levels
- during sevoflurane versus spinal anesthesia in elderly females undergoing total knee
- arthroplasty. Journal of Anesthesia. 2014; 28(2):294-297
- 14 214. Parvataneni HK, Shah VP, Howard H, Cole N, Ranawat AS, Ranawat CS. Controlling
- pain after total hip and knee arthroplasty using a multimodal protocol with local
- periarticular injections: A prospective randomized study. Journal of Arthroplasty.
- 17 2007; 22(6 Suppl 2):33-8
- 18 215. Peng L, Min S, Sun X, Wei K, Dong J, Liu Y et al. WITHDRAWN: Peri-articular/intra-
- 19 articular infiltration analgesia with local anaesthetic versus nerve block for
- 20 postoperative pain and function in patients receiving major knee surgery. Cochrane
- 21 Database of Systematic Reviews 2015, Issue 2. Art. No.: CD011666. DOI:
- 22 https://doi.org/10.1002/14651858.CD011666.pub2.
- 23 216. Peng L, Ren L, Qin P, Chen J, Feng P, Lin H et al. Continuous femoral nerve block
- 24 versus intravenous patient controlled analgesia for knee mobility and long-term pain
- 25 in patients receiving total knee replacement: A randomized controlled trial. Evidence-
- 26 Based Complementary and Alternative Medicine. 2014; 2014:569107
- 27 217. Pinsornsak P, Nangnual S, Boontanapibul K. Multimodal infiltration of local
- anaesthetic in total knee arthroplasty; Is posterior capsular infiltration worth the risk?
- a prospective, double-blind, randomised controlled trial. Bone & Joint Journal. 2017;
- 30 99-B(4):483-488
- 31 218. Raimer C, Priem K, Wiese AA, Birnbaum J, Dirkmorfeld LM, Mossner A et al.
- 32 Continuous psoas and sciatic block after knee arthroplasty: Good effects compared to
- epidural analgesia or i.v. opioid analgesia: A prospective study of 63 patients. Acta
- 34 Orthopaedica. 2007; 78(2):193-200
- 35 219. Raj PP, Knarr DC, Vigdorth E, Denson DD, Pither CE, Hartrick CT et al. Comparison
- of continuous epidural infusion of a local anesthetic and administration of systemic
- 37 narcotics in the management of pain after total knee replacement surgery. Anesthesia
- 38 and Analgesia. 1987; 66(5):401-6
- 39 220. Rajeev A, Tumia N, Karn K, Kashyap S, Mayne D. Postoperative pain relief and
- 40 functional outcome following total knee arthroplasty a prospective comparative audit
- 41 of three analgesic regimes. Acta Orthopaedica Belgica. 2016; 82(2):265-270
- 42 221. Reeves M, Skinner MW. Continuous intra-articular infusion of ropivacaine after
- unilateral total knee arthroplasty. Anaesthesia and Intensive Care. 2009; 37(6):918-
- 44 22
- 45 222. Reinhardt KR, Duggal S, Umunna BP, Reinhardt GA, Nam D, Alexiades M et al.
- 46 Intraarticular analgesia versus epidural plus femoral nerve block after TKA: A

- randomized, double-blind trial. Clinical Orthopaedics and Related Research. 2014; 472:1400-8
- 3 223. Ren L, Peng L, Qin P, Min S. Effects of two analgesic regimens on the postoperative
- 4 analgesia and knee functional recovery after unilateral total knee arthroplasty-a
- 5 randomized controlled trial. Zhonghua Wai Ke Za Zhi Chinese Journal of Surgery.
- 6 2015; 53(7):522-527
- 7 224. Riad T, Williams B, Musson J, Wheatley B. Intrathecal morphine compared with diamorphine for postoperative analgesia following unilateral knee arthroplasty. Acute
- 9 Pain. 2002; 4(1):5-8
- 10 225. Rizk H, Hosni Y, Abdeldayem S. Combined adductor canal and sciatic nerve block
- 11 compared with local intraarticular infiltration analgesia for total knee arthroplasty: A
- 12 prospective blinded randomized controlled study. Current Orthopaedic Practice.
- 13 2017; 28(2):179-183
- 14 226. Romberg R, van Dorp E, Hollander J, Kruit M, Binning A, Smith T et al. A
- randomized, double-blind, placebo-controlled pilot study of IV morphine-6-glucuronide
- for postoperative pain relief after knee replacement surgery. Clinical Journal of Pain.
- 17 2007; 23(3):197-203
- 18 227. Rosen AS, Colwell CW, Jr., Pulido PA, Chaffee TL, Copp SN. A randomized
- 19 controlled trial of intraarticular ropivacaine for pain management immediately
- following total knee arthroplasty. HSS Journal. 2010; 6(2):155-9
- 21 228. Rosseland LA, Stubhaug A, Skoglund A, Breivik H. Intra-articular morphine for pain
- relief after knee arthroscopy. Acta Anaesthesiologica Scandinavica. 1999; 43(3):252-
- 23 7
- 24 229. Rousseau-Saine N, Williams SR, Girard F, Hebert LJ, Robin F, Duchesne L et al. The
- effect of adductor canal block on knee extensor muscle strength 6 weeks after total
- 26 knee arthroplasty: A randomized, controlled trial. Anesthesia and Analgesia. 2018;
- 27 126(3):1019-1027
- 28 230. Runge C, Borglum J, Jensen JM, Kobborg T, Pedersen A, Sandberg J et al. The
- analgesic effect of obturator nerve block added to a femoral triangle block after total
- 30 knee arthroplasty: A randomized controlled trial. Regional Anesthesia and Pain
- 31 Medicine. 2016; 41(4):445-51
- 32 231. Runge C, Jensen JM, Clemmesen L, Knudsen HB, Holm C, Borglum J et al.
- Analgesia of combined femoral triangle and obturator nerve blockade is superior to
- 34 local infiltration analgesia after total knee arthroplasty with high-dose intravenous
- 35 dexamethasone. Regional Anesthesia and Pain Medicine. 2018; 43(4):352-356
- 36 232. Safa B, Gollish J, Haslam L, McCartney CJ. Comparing the effects of single shot
- 37 sciatic nerve block versus posterior capsule local anesthetic infiltration on analgesia
- and functional outcome after total knee arthroplasty: A prospective, randomized,
- 39 double-blinded, controlled trial. Journal of Arthroplasty. 2014; 29(6):1149-53
- 40 233. Safa B, Haslam L, Gollish J, McCartney C. A prospective, randomized trial,
- 41 comparing analgesic efficacy and postoperative functional recovery of either single
- 42 shot sciatic nerve block or posterior capsule infiltration combined with femoral block
- 43 for total knee arthroplasty. Regional Anesthesia and Pain Medicine. 2011; 36(5)
- 44 234. Saglik Y, Yazicioglu D, Cicekler O, Gumus H. Investigation of effects of epidural
- 45 anaesthesia combined with general anaesthesia on the stress response in patients
- 46 undergoing hip and knee arthroplasty. Turk Anestezi Ve Reanimasyon Dergisi. 2015;
- 47 43(3):154-61

- 1 235. Sahin L, Korkmaz HF, Sahin M, Atalan G. Ultrasound-guided single-injection femoral 2 nerve block provides effective analgesia after total knee arthroplasty up to 48 hours.
- 3 Agri Dergisi. 2014; 26(3):113-8
- Sakai N, Inoue T, Kunugiza Y, Tomita T, Mashimo T. Continuous femoral versus 4 236. 5
 - epidural block for attainment of 120degree knee flexion after total knee arthroplasty: a
- 6 randomized controlled trial. Journal of Arthroplasty. 2013; 28(5):807-14
- 7 237. Sakai N, Nakatsuka M, Tomita T. Patient-controlled bolus femoral nerve block after
- knee arthroplasty: Quadriceps recovery, analgesia, local anesthetic consumption. 8
- 9 Acta Anaesthesiologica Scandinavica. 2016; 60(10):1461-1469
- Sankineani SR, Reddy ARC, Eachempati KK, Jangale A, Gurava Reddy AV. 10 238.
- Comparison of adductor canal block and IPACK block (interspace between the 11
- 12 popliteal artery and the capsule of the posterior knee) with adductor canal block alone
- 13 after total knee arthroplasty: A prospective control trial on pain and knee function in
- 14 immediate postoperative period. European Journal of Orthopaedic Surgery &
- 15 Traumatology. 2018; 28(7):1391-1395
- 16 239. Santiveri Papiol X, Castillo Monsegur J, Bisbe Vives E, Ginés Cespedosa A, Bartrons
- 17 Vilarnau R, Montes Pérez A et al. Epidural analgesia versus femoral or femoral-
- 18 sciatic nerve block after total knee replacement: Comparison of efficacy and safety.
- 19 Revista Española de Anestesióloga y Reanimación. 2009; 56(1):16-20
- Sarridou DG, Chalmouki G, Braoudaki M, Koutsoupaki A, Mela A, Vadalouka A. 20 240.
- 21 Intravenous parecoxib and continuous femoral block for postoperative analgesia after
- 22 total knee arthroplasty. A randomized, double-blind, prospective trial. Pain Physician.
- 23 2015; 18(3):267-76
- 24 241. Sathitkarnmanee T, Tribuddharat S, Noiphitak K, Theerapongpakdee S,
- 25 Pongjanyakul S, Huntula Y et al. Transdermal fentanyl patch for postoperative
- analgesia in total knee arthroplasty: A randomized double-blind controlled trial. 26
- 27 Journal of Pain Research. 2014; 7:449-54
- 28 242. Sato K, Adachi T, Shirai N, Naoi N. Continuous versus single-injection sciatic nerve
- 29 block added to continuous femoral nerve block for analgesia after total knee
- arthroplasty: A prospective, randomized, double-blind study. Regional Anesthesia 30
- 31 and Pain Medicine. 2014; 39(3):225-9
- 32 243. Sato K, Sai S, Shirai N, Adachi T. Ultrasound guided obturator versus sciatic nerve
- 33 block in addition to continuous femoral nerve block for analgesia after total knee
- 34 arthroplasty. Japanese Clinical Medicine. 2011; 2:29-34
- 35 244. Sawhney M, Mehdian H, Kashin B, Ip G, Bent M, Choy J et al. Pain after unilateral
- total knee arthroplasty: A prospective randomized controlled trial examining the 36
- 37 analgesic effectiveness of a combined adductor canal peripheral nerve block with
- 38 periarticular infiltration versus adductor canal nerve block alone versus periarticular
- 39 infiltration alone. Anesthesia and Analgesia. 2016; 122(6):2040-6
- 40 245. Scardino M, D'Amato T, Martorelli F, Fenocchio G, Simili V, Di Matteo B et al.
- 41 Sublingual sufentanil tablet system Zalviso for postoperative analgesia after knee
- 42 replacement in fast track surgery: A pilot observational study. Journal of Experimental
- 43 Orthopaedics. 2018; 5(1):8
- 44 246. Schmidt NR, Donofrio JA, England DA, McDonald LB, Motyka CL, Mileto LA.
- Extended-release epidural morphine vs continuous peripheral nerve block for 45
- 46 management of postoperative pain after orthopedic knee surgery: A retrospective
- 47 study. AANA Journal. 2009; 77(5):349-54

- 1 247. Schultz P, Anker-Moller E, Dahl JB, Christensen EF, Spangsberg N, Fauno P.
- 2 Postoperative pain treatment after open knee surgery: Continuous lumbar plexus
- 3 block with bupivacaine versus epidural morphine. Regional Anesthesia. 1991;
- 4 16(1):34-7
- 5 248. Schumer G, Mann JW, 3rd, Stover MD, Sloboda JF, Cdebaca CS, Woods GM.
- 6 Liposomal bupivacaine utilization in total knee replacement does not decrease length
- 7 of hospital stay. Journal of Knee Surgery. 2018; Epublication
- 8 249. Seet E, Leong WL, Yeo AS, Fook-Chong S. Effectiveness of 3-in-1 continuous
- 9 femoral block of differing concentrations compared to patient controlled intravenous
- morphine for post total knee arthroplasty analgesia and knee rehabilitation.
- Anaesthesia and Intensive Care. 2006; 34(1):25-30
- 12 250. Serpell MG, Millar FA, Thomson MF. Comparison of lumbar plexus block versus
- conventional opioid analgesia after total knee replacement. Anaesthesia. 1991;
- 14 46(4):275-7
- 15 251. Shah NA, Jain NP. Is continuous adductor canal block better than continuous femoral
- nerve block after total knee arthroplasty? Effect on ambulation ability, early functional
- 17 recovery and pain control: a randomized controlled trial. Journal of Arthroplasty.
- 18 2014; 29(11):2224-9
- 19 252. Shah NA, Jain NP, Panchal KA. Adductor canal blockade following total knee
- arthroplasty-continuous or single shot technique? Role in postoperative analgesia,
- ambulation ability and early functional recovery: A randomized controlled trial. Journal
- 22 of Arthroplasty. 2015; 30(8):1476-81
- 23 253. Shanthanna H, Huilgol M, Manivackam VK, Maniar A. Comparative study of
- 24 ultrasound-guided continuous femoral nerve blockade with continuous epidural
- 25 analgesia for pain relief following total knee replacement. Indian Journal of
- 26 Anaesthesia. 2012; 56(3):270-5
- 27 254. Sharrock NE, Go G. Fibrinolytic activity following total knee arthroplasty under
- epidural or general anesthesia. Regional Anesthesia. 1992; 17(Suppl 3):94
- 29 255. Sharrock NE, Go G, Kahn RL, Williams-Russo P, Harpel PC. Comparison of epidural
- 30 and general anesthesia on the fibrinolytic response to total knee replacement.
- 31 Thrombosis and Haemostasis. 1993; 69(6):1275
- 32 256. Sharrock NE, Go G, Williams-Russo P, Haas SB, Harpel PC. Comparison of
- extradural and general anaesthesia on the fibrinolytic response to total knee
- 34 arthroplasty. British Journal of Anaesthesia. 1997; 79(1):29-34
- 35 257. Shin HJ, Do SH, Lee JS, Kim TK, Na HS. Comparison of intraoperative sedation with
- dexmedetomidine versus propofol on acute postoperative pain in total knee
- 37 arthroplasty under spinal anesthesia: A randomized trial. Anesthesia and Analgesia.
- 38 2018; Epublication
- 39 258. Shum CF, Lo NN, Yeo SJ, Yang KY, Chong HC, Yeo SN. Continuous femoral nerve
- 40 block in total knee arthroplasty: Immediate and two-year outcomes. Journal of
- 41 Arthroplasty. 2009; 24(2):204-209
- 42 259. Sigirci A. Pain management in total knee arthroplasty by intraoperative local
- 43 anesthetic application and one-shot femoral block. Indian Journal of Orthopaedics.
- 44 2017; 51(3):280-285
- 45 260. Silvasti M, Pitkanen M. Patient-controlled epidural analgesia versus continuous
- 46 epidural analgesia after total knee arthroplasty. Acta Anaesthesiologica
- 47 Scandinavica. 2001; 45(4):471-6

- 1 261. Singelyn FJ, Deyaert M, Joris D, Pendeville E, Gouverneur JM. Effects of intravenous 2 patient-controlled analgesia with morphine, continuous epidural analgesia, and
- 3 continuous three-in-one block on postoperative pain and knee rehabilitation after 4 unilateral total knee arthroplasty. Anesthesia and Analgesia. 1998; 87(1):88-92
- Singelyn FJ, Gouverneur JM. Extended "three-in-one" block after total knee 5 262. 6 arthroplasty: Continuous versus patient-controlled techniques. Anesthesia and 7 Analgesia. 2000; 91(1):176-80
- 263. Sinha SK, Abrams JH, Arumugam S, D'Alessio J, Freitas DG, Barnett JT et al. 8 9 Femoral nerve block with selective tibial nerve block provides effective analgesia 10 without foot drop after total knee arthroplasty: A prospective, randomized, observer-
- 11 blinded study. Anesthesia and Analgesia. 2012; 115(1):202-6
- 12 264. Sites BD, Beach M, Gallagher JD, Jarrett RA, Sparks MB, Lundberg CJ. A single 13 injection ultrasound-assisted femoral nerve block provides side effect-sparing 14 analgesia when compared with intrathecal morphine in patients undergoing total knee
- 15
- arthroplasty. Anesthesia and Analgesia. 2004; 99(5):1539-43; table of contents
- 16 265. Sitsen E, van Poorten F, van Alphen W, Rose L, Dahan A, Stienstra R. Postoperative epidural analgesia after total knee arthroplasty with sufentanil 1 microg/ml combined 17
- 18 with ropivacaine 0.2%, ropivacaine 0.125%, or levobupivacaine 0.125%: a
- 19 randomized, double-blind comparison. Regional Anesthesia and Pain Medicine.
- 20 2007; 32(6):475-80
- 21 266. Smet I, Vlaminck E, Vercauteren M. Randomized controlled trial of patient-controlled 22 epidural analgesia after orthopaedic surgery with sufentanil and ropivacaine 0.165% 23 or levobupivacaine 0.125%. British Journal of Anaesthesia. 2008: 100(1):99-103
- 24 267. Sogbein OA, Sondekoppam RV, Bryant D, Johnston DF, Vasarhelyi EM, MacDonald 25 S et al. Ultrasound-guided motor-sparing knee blocks for postoperative analgesia 26 following total knee arthroplasty: A randomized blinded study. Journal of Bone and 27 Joint Surgery (American Volume). 2017; 99(15):1274-1281
- Song MH, Kim BH, Ahn SJ, Yoo SH, Kang SW, Kim YJ et al. Peri-articular injections 28 268. 29 of local anaesthesia can replace patient-controlled analgesia after total knee 30 arthroplasty: A randomised controlled study. International Orthopaedics. 2016; 31 40(2):295-9
- 32 269. Sorensen JK, Jaeger P, Dahl JB, Gottschau B, Stephensen SL, Grevstad U. The 33 isolated effect of adductor canal block on quadriceps femoris muscle strength after 34 total knee arthroplasty: A triple-blinded, randomized, placebo-controlled trial with 35 individual patient analysis. Anesthesia and Analgesia. 2016; 122(2):553-8
- Spangehl MJ, Clarke HD, Hentz JG, Misra L, Blocher JL, Seamans DP. The 36 270. 37 Chitranjan Ranawat Award: Periarticular injections and femoral & sciatic blocks 38 provide similar pain relief after TKA: A randomized clinical trial. Clinical Orthopaedics 39 and Related Research. 2015; 473:45-53
- 40 271. Spreng UJ, Dahl V, Hjall A, Fagerland MW, Raeder J. High-volume local infiltration 41 analgesia combined with intravenous or local ketorolac+morphine compared with 42 epidural analgesia after total knee arthroplasty. British Journal of Anaesthesia. 2010; 43 105(5):675-82
- 44 272. Stathellis A, Fitz W, Schnurr C, Koeck FX, Gebauer M, Huth J et al. Periarticular injections with continuous perfusion of local anaesthetics provide better pain relief 45 46 and better function compared to femoral and sciatic blocks after TKA: A randomized 47 clinical trial. Knee Surgery, Sports Traumatology, Arthroscopy. 2017; 25(9):2702-48 2707

- 1 273. Stav A, Reytman L, Sevi R, Stav MY, Powell D, Dor Y et al. Femoral versus multiple nerve blocks for analgesia after total knee arthroplasty. Rambam Maimonides
- 3 Medical Journal. 2017; 8(1):30
- 4 274. Sugar SL, Hutson LR, Jr., Shannon P, Thomas LC, Nossaman BD. Comparison of extended-release epidural morphine with femoral nerve block to patient-controlled
- 6 epidural analgesia for postoperative pain control of total knee arthroplasty: A case-
- 7 controlled study. Ochsner Journal. 2011; 11(1):17-21
- 8 275. Sundarathiti P, Ruananukul N, Channum T, Kitkunasathean C, Mantay A,
- 9 Thammasakulsiri J et al. A comparison of continuous femoral nerve block (CFNB)
- and continuous epidural infusion (CEI) in postoperative analgesia and knee
- 11 rehabilitation after total knee arthroplasty (TKA). Journal of the Medical Association of
- 12 Thailand. 2009; 92(3):328-34
- 13 276. Sundarathiti P, Thammasakulsiri J, Supboon S, Sakdanuwatwong S, Piangjai M.
- 14 Comparison of continuous femoral nerve block (CFNB/SA) and continuous femoral
- 15 nerve block with mini-dose spinal morphine (CFNB/SAMO) for postoperative
- 16 analgesia after total knee arthroplasty (TKA): A randomized controlled study. BMC
- 17 Anesthesiology. 2016; 16(1):38
- 18 277. Surdam JW, Licini DJ, Baynes NT, Arce BR. The use of exparel (liposomal
- bupivacaine) to manage postoperative pain in unilateral total knee arthroplasty
- patients. Journal of Arthroplasty. 2015; 30(2):325-9
- 21 278. Sveticic G, Gentilini A, Eichenberger U, Zanderigo E, Sartori V, Luginbuhl M et al.
- 22 Combinations of bupivacaine, fentanyl, and clonidine for lumbar epidural
- postoperative analgesia: A novel optimization procedure. Anesthesiology. 2004;
- 24 101(6):1381-93
- 25 279. Talmo CT, Kent SE, Fredette AN, Anderson MC, Hassan MK, Mattingly DA.
- 26 Prospective randomized trial comparing femoral nerve block with intraoperative local
- 27 anesthetic injection of liposomal bupivacaine in total knee arthroplasty. Journal of
- 28 Arthroplasty. 2018; 33(11):3474-3478
- 29 280. Tan PH, Chia YY, Lo Y, Liu K, Yang LC, Lee TH. Intrathecal bupivacaine with
- 30 morphine or neostigmine for postoperative analgesia after total knee replacement
- 31 surgery. Canadian Journal of Anaesthesia. 2001; 48(6):551-6
- 32 281. Tanikawa H, Harato K, Ogawa R, Sato T, Kobayashi S, Nomoto S et al. Local
- infiltration of analgesia and sciatic nerve block provide similar pain relief after total
- 34 knee arthroplasty. Journal of Orthopaedic Surgery and Research. 2017; 12(1):109
- 35 282. Tanikawa H, Sato T, Nagafuchi M, Takeda K, Oshida J, Okuma K. Comparison of
- 36 local infiltration of analgesia and sciatic nerve block in addition to femoral nerve block
- for total knee arthroplasty. Journal of Arthroplasty. 2014; 29(12):2462-7
- 38 283. Teng WN, Su YP, Kuo IT, Lin SM, Tsou MY, Chan KH et al. Patient controlled
- 39 epidural analgesia for bilateral versus unilateral total knee arthroplasty: A
- retrospective study of pain control. Journal of the Chinese Medical Association. 2012;
- 41 75(3):114-20
- 42 284. Thomas K, Barrett B, Tupper R, Dacenko-Grawe L, Holm K. Pain management after
- 43 total knee arthroplasty: A case-control study of continuous nerve block therapy.
- 44 Orthopaedic Nursing. 2014; 33(5):268-76
- 45 285. Thorsell M, Holst P, Hyldahl HC, Weidenhielm L. Pain control after total knee
- 46 arthroplasty: A prospective study comparing local infiltration anesthesia and epidural
- 47 anesthesia. Orthopedics. 2010; 33(2):75-80

- 1 286. Tierney E, Lewis G, Hurtig JB, Johnson D. Femoral nerve block with bupivacaine
 2 0.25 per cent for postoperative analgesia after open knee surgery. Canadian Journal
 3 of Anaesthesia. 1987; 34(5):455-8
- Toftdahl K, Nikolajsen L, Haraldsted V, Madsen F, Tonnesen EK, Soballe K.
 Comparison of peri- and intraarticular analgesia with femoral nerve block after total knee arthroplasty: A randomized clinical trial. Acta Orthopaedica. 2007; 78(2):172-9
- 7 288. Tong QJ, Lim YC, Tham HM. Comparing adductor canal block with local infiltration analgesia in total knee arthroplasty: A prospective, blinded and randomized clinical trial. Journal of Clinical Anesthesia. 2018; 46:39-43
- Tontisirin N, Chalacheewa T, Saipimpong S, Tran D, Finlayson RJ. Parenteral parecoxib provides a similar reduction in opioid requirement to single-shot sciatic nerve block after total knee arthroplasty when combined with continuous femoral nerve block. Journal of the Medical Association of Thailand. 2017; 100(1):57-63
- Tsukada S, Wakui M, Hoshino A. Pain control after simultaneous bilateral total knee arthroplasty: A randomized controlled trial comparing periarticular injection and epidural analgesia. Journal of Bone and Joint Surgery (American Volume). 2015; 97(5):367-73
- Tugay N, Saricaoglu F, Satilmis T, Alpar U, Akarcali I, Citaker S et al. Single-injection femoral nerve block. Effects on the independence level in functional activities in the early postoperative period in patients with total knee arthroplasty. Neurosciences. 2006; 11(3):175-9
- Tziona D, Papaioannou M, Mela A, Potamianou S, Makris A. Local infiltration
 analgesia combined with a standardized multimodal approach including an adductor
 canal block in total knee arthroplasty: A prospective randomized, placebo-controlled,
 double-blinded clinical trial. Journal of Anesthesia. 2018; 32(3):326-332
- 293. Uesugi K, Kitano N, Kikuchi T, Sekiguchi M, Konno S. Comparison of peripheral
 27 nerve block with periarticular injection analgesia after total knee arthroplasty: A
 28 randomized, controlled study. Knee. 2014; 21(4):848-52
- Vaishya R, Wani AM, Vijay V. Local Infiltration Analgesia reduces pain and hospital stay after primary TKA: Randomized controlled double blind trial. Acta Orthopaedica Belgica. 2015; 81(4):720-9
- van Beek R, Zonneveldt HJ, van der Ploeg T, Steens J, Lirk P, Hollmann MW. In
 patients undergoing fast track total knee arthroplasty, addition of buprenorphine to a
 femoral nerve block has no clinical advantage: A prospective, double-blinded,
 randomized, placebo controlled trial. Medicine. 2017; 96(27):e7393
- 36 296. Vendittoli PA, Makinen P, Drolet P, Lavigne M, Fallaha M, Guertin MC et al. A
 37 multimodal analgesia protocol for total knee arthroplasty. A randomized, controlled
 38 study. Journal of Bone and Joint Surgery (American Volume). 2006; 88(2):282-9
- 39 297. Vintar N, Rawal N, Pohar M, Veselko M. Intra-articular patient-controlled analgesia
 40 improves early rehabilitation after knee surgery. Collegium Antropologicum. 2010;
 41 34(3):941-5
- Vishwanatha S, Kalappa S. Continuous femoral nerve blockade versus epidural analgesia for postoperative pain relief in knee surgeries: A randomized controlled study. Albang Maqalat Wa Abhat Fi Altahdir Waalinas. 2017; 11(3):599-605
- Wall PDH, Parsons NR, Parsons H, Achten J, Balasubramanian S, Thompson P et al. A pragmatic randomised controlled trial comparing the efficacy of a femoral nerve

- 1 block and periarticular infiltration for early pain relief following total knee arthroplasty.
- 2 Bone & Joint Journal. 2017; 99-B(7):904-911
- 3 300. Wallace DF, Emmett SR, Kang KK, Chahal GS, Hiskens R, Balasubramanian S et al.
- 4 The safety of peri-articular local anaesthetic injection for patients undergoing total
- 5 knee replacement with autologous blood transfusion: A randomised trial. Journal of
- 6 Bone and Joint Surgery (British Volume). 2012; 94(12):1632-6
- 7 301. Wang F, Zhou Y, Sun J, Yang C. Influences of continuous femoral nerve block on
- 8 knee function and quality of life in patients following total knee arthroplasty.
- 9 International Journal of Clinical and Experimental Medicine. 2015; 8(10):19120-5
- 10 302. Wang H, Boctor B, Verner J. The effect of single-injection femoral nerve block on 11
- rehabilitation and length of hospital stay after total knee replacement. Regional
- 12 Anesthesia and Pain Medicine. 2002; 27(2):139-44
- 13 303. Wang HJ, Zhang DZ, Li SZ. Comparing the analgesic efficacy of continuous femoral
- 14 nerve blockade and continuous intravenous analgesia after total knee arthroplasty.
- 15 Zhonghua Yi Xue Za Zhi Chinese Medical Journal (Taipei). 2010; 90(33):2360-2362
- 16 304. Wang T, He KH. Continuous femoral nerve block after total knee arthroplasty:
- 17 Ultrasound-guided puncture techniques and needle choice. Chinese Journal of
- Tissue Engineering Research. 2015; 19(13):2005-2010 18
- 19 305. Watson MW, Mitra D, McLintock TC, Grant SA. Continuous versus single-injection
- 20 lumbar plexus blocks: Comparison of the effects on morphine use and early recovery
- 21 after total knee arthroplasty. Regional Anesthesia and Pain Medicine. 2005;
- 22 30(6):541-7
- 23 306. Weston-Simons JS, Pandit H, Haliker V, Dodd CA, Popat MT, Murray DW. Intra-
- articular local anaesthetic on the day after surgery improves pain and patient 24
- 25 satisfaction after Unicompartmental Knee Replacement: A randomised controlled
- 26 trial. Knee. 2012; 19(4):352-5
- 27 307. Widmer BJ, Scholes CJ, Pattullo GG, Oussedik SI, Parker DA, Coolican MR. Is
- 28 femoral nerve block necessary during total knee arthroplasty? A randomized
- 29 controlled trial. Journal of Arthroplasty. 2012; 27(10):1800-5
- 30 308. Wiesmann T, Piechowiak K, Duderstadt S, Haupt D, Schmitt J, Eschbach D et al.
- Continuous adductor canal block versus continuous femoral nerve block after total 31
- 32 knee arthroplasty for mobilisation capability and pain treatment: A randomised and
- 33 blinded clinical trial. Archives of Orthopaedic and Trauma Surgery. 2016; 136(3):397-
- 34 406
- 35 309. Williams-Russo P, Sharrock NE, Haas SB, Insall J, Windsor RE, Laskin RS et al.
- 36 Randomized trial of epidural versus general anesthesia: Outcomes after primary total
- 37 knee replacement. Clinical Orthopaedics and Related Research. 1996; (331):199-208
- 38 310. Williams-Russo P, Sharrock NE, Mattis S, Szatrowski TP, Charlson ME. Cognitive
- 39 effects after epidural vs general anesthesia in older adults. A randomized trial. JAMA.
- 40 1995; 274(1):44-50
- 41 311. Williams D, Petruccelli D, Paul J, Piccirillo L, Winemaker M, de Beer J. Continuous
- 42 infusion of bupivacaine following total knee arthroplasty: A randomized control trial
- 43 pilot study. Journal of Arthroplasty. 2013; 28(3):479-84
- 44 312. Wright PM, Fee JP. Cardiovascular support during combined extradural and general
- anaesthesia. British Journal of Anaesthesia. 1992; 68(6):585-9 45

- 1 313. Wu JW, Wong YC. Elective unilateral total knee replacement using continuous
- 2 femoral nerve blockade versus conventional patient-controlled analgesia:
- Perioperative patient management based on a multidisciplinary pathway. Hong Kong
- 4 Medical Journal. 2014; 20(1):45-51
- Wyatt MC, Wright T, Locker J, Stout K, Chapple C, Theis JC. Femoral nerve infusion after primary total knee arthroplasty: A prospective, double-blind, randomised and placebo-controlled trial. Bone & Joint Research. 2015; 4(2):11-6
- Wylde V, Lenguerrand E, Gooberman-Hill R, Beswick AD, Marques E, Noble S et al. Effect of local anaesthetic infiltration on chronic postsurgical pain after total hip and knee replacement: The APEX randomised controlled trials. Pain. 2015; 156(6):1161-70
- 12 316. Xie Z, Hussain W, Cutter TW, Apfelbaum JL, Drum ML, Manning DW. Three-in-one nerve block with different concentrations of bupivacaine in total knee arthroplasty:
- Randomized, placebo-controlled, double-blind trial. Journal of Arthroplasty. 2012;
- 15 27(5):673-8.e1
- YaDeau JT, Cahill JB, Zawadsky MW, Sharrock NE, Bottner F, Morelli CM et al. The
 effects of femoral nerve blockade in conjunction with epidural analgesia after total
 knee arthroplasty. Anesthesia and Analgesia. 2005; 101(3):891-5, table of contents
- 19 318. Yadeau JT, Goytizolo EA, Padgett DE, Liu SS, Mayman DJ, Ranawat AS et al.
 20 Analgesia after total knee replacement: Local infiltration versus epidural combined
 21 with a femoral nerve blockade: A prospective, randomised pragmatic trial. Bone &
 22 Joint Journal. 2013; 95-B(5):629-35
- Yang T, Si H, Wu Y, Zeng Y, Pei F, Weng X et al. Efficacy of sequential treatment
 with adductor canal nerve block and cyclooxygenase 2 selective inhibitor after total
 knee arthroplasty. Zhongguo Xiu Fu Chong Jian Wai Ke Za Zhi Zhongguo Xiufu
 Chongjian Waike Zazhi Chinese Journal of Reparative and Reconstructive Surgery.
 2016; 30(9):1065-1071
- 28 320. Youm YS, Cho SD, Cho HY, Hwang CH, Jung SH, Kim KH. Preemptive femoral nerve block could reduce the rebound pain after periarticular injection in total knee arthroplasty. Journal of Arthroplasty. 2016; 31(8):1722-6
- 31 321. Yu B, Hu X, Zou T, He M, Cai G. Effects of postoperative continuous femoral nerve block analgesia with braun continuous peripheral nerve block catheter set versus novel needle-over-cannula after total knee arthroplasty. Medical Science Monitor. 2015; 21:1843-9
- 35 322. Yu HP, Liu ZH, Guo WS, Jiang HY, Zhao J. Effect of continuous femoral nerve block 36 in analgesia and the early rehabilitation after total knee replacement. Zhongguo Gu 37 Shang China Journal of Orthopaedics and Traumatology. 2010; 23(11):825-827
- 38 323. Yu S, Szulc A, Walton S, Bosco J, Iorio R. Pain control and functional milestones in total knee arthroplasty: Liposomal bupivacaine versus femoral nerve block. Clinical Orthopaedics and Related Research. 2017; 475:110-117
- 41 324. Yu YL, Cao DH, Chen B, Yang ZH, You KZ. Continuous femoral nerve block and patient-controlled intravenous postoperative analgesia on Th1/Th2 in patients undergoing total knee arthroplasty. Journal of Biological Regulators and Homeostatic Agents. 2018; 32(3):641-647
- Zajonz D, Fakler JKM, Dahse AJ, Zhao FJ, Edel M, Josten C et al. Evaluation of a
 multimodal pain therapy concept for chronic pain after total knee arthroplasty: a pilot
 study in 21 patients. Patient Safety in Surgery. 2017; 11:22

- Zaric D, Boysen K, Christiansen C, Christiansen J, Stephensen S, Christensen B. A
 comparison of epidural analgesia with combined continuous femoral-sciatic nerve
 blocks after total knee replacement. Anesthesia and Analgesia. 2006; 102(4):1240-6
- Zhang B, Qu TB, Fang CH, Wen H, Pan J, Lin Y. Short-term effect of multimodal pain relief in total knee arthroplasty. Chinese Journal of Tissue Engineering Research.
 2012; 16(52):9717-9721
- 7 328. Zhang S, Wang F, Lu ZD, Li YP, Zhang L, Jin QH. Effect of single-injection versus continuous local infiltration analgesia after total knee arthroplasty: A randomized, double-blind, placebo-controlled study. Journal of International Medical Research. 2011; 39(4):1369-80
- Zhu XY, Yin ZS, Lu M, Jiang Z. Analgesic effect of periarticular multimodal drug injection versus nerve block in total knee arthroplasty. Chinese Journal of Tissue Engineering Research. 2017; 21(23):3646-3651
- Zinkus J, Mockute L, Gelmanas A, Tamosiunas R, Vertelis A, Macas A. Comparison of 2 analgesia modalities in total knee replacement surgery: Is there an effect on knee function rehabilitation? Medical Science Monitor. 2017; 23:3019-3025

1 Appendices

2 Appendix A: Review protocols

3 Table 19: Review protocol: anaesthesia in knee joint replacement surgery

ID	Field	Content	
0.	PROSPERO registration number	Not registered	
1.	Review title	Anaesthesia in knee joint replacement surgery	
2.	Review question	n adults having primary elective knee joint replacement, what is the clinical and cost effectiveness of regional naesthesia or general anaesthesia, with or without nerve blocks and local infiltration analgesia, compared with each ther or in combination?	
3.	Objective	This review seeks to assess the most effective analgesia for total joint replacement. These can include regional or general anaesthetic alone or in combination with each other, nerve blocks or local infiltration.	
4.	Searches	The following databases will be searched: Cochrane Central Register of Controlled Trials (CENTRAL) Cochrane Database of Systematic Reviews (CDSR) Embase MEDLINE Epistemonikos Searches will be restricted by: English language Human studies Letters and comments are excluded. Other searches: Inclusion lists of relevant systematic reviews will be checked by the reviewer. The searches may be re-run 6 weeks before final committee meeting and further studies retrieved for inclusion if relevant.	

ID	Field	Content
		The full search strategies will be published in the final review.
5.	Condition or domain being studied	Primary elective knee joint replacement surgery
6.	Population	Inclusion: Adults having primary elective knee joint replacement Exclude studies including people meeting any of the following criteria: Adults having joint replacement as immediate treatment following fracture. Adults having revision joint replacement. Adults having joint replacement as treatment for primary or secondary cancer affecting the bones.
7.	Intervention/Exposure/T est	General anaesthesia with nerve block General anaesthesia with local infiltration analgesia (during or after procedure) General anaesthesia with nerve block and local infiltration analgesia (during or after procedure) Regional anaesthesia Regional anaesthesia with nerve block Regional anaesthesia with local infiltration analgesia (during or after surgery) Regional anaesthesia with nerve block and local infiltration (during or after surgery) General and regional anaesthesia General and regional anaesthesia with nerve block General and regional anaesthesia with local infiltration analgesia (during or after procedure) General and regional anaesthesia with nerve block and local infiltration analgesia (during or after procedure)
8.	Comparator/Reference standard/Confounding factors	Comparison of interventions.
9.	Types of study to be included	Systematic reviews RCTs If no well-conducted RCTs are available, then observational studies with multivariate analysis will be investigated.
10.	Other exclusion criteria	Non-English language studies. Abstracts will be excluded as it is expected there will be sufficient full text published studies available.

ID	Field	Content
11.	Context	N/A
12.	Primary outcomes (critical outcomes)	Mortality: upto 90 days (dichotomous) Quality of life up to 30 days (continuous) Postoperative pain up to 30 days (continuous) Postoperative neurocognitive decline up to 30 days (dichotomous) Thromboembolic complications up to 90 days (VTE; dichotomous) Hospital readmission up to 30 days (dichotomous)
13.	Secondary outcomes (important outcomes)	Postoperative use of analgesia (dichotomous) Length of stay (continuous) Nausea up to 30 days (dichotomous) Mobilisation within 24 hours after surgery
14.	Data extraction (selection and coding)	EndNote will be used for reference management, sifting, citations and bibliographies. Titles and/or abstracts of studies retrieved using the search strategy and those from additional sources will be screened for inclusion. The full text of potentially eligible studies will be retrieved and will be assessed for eligibility in line with the criteria outlined above. 10% of the abstracts will be reviewed by two reviewers, with any disagreements resolved by discussion or, if necessary, a third independent reviewer. An in-house developed database; EviBase, will be used for data extraction. A standardised form is followed to extract data from studies (see Developing NICE guidelines: the manual section 6.4) and for undertaking assessment of study quality. Summary evidence tables will be produced including information on: study setting; study population and participant demographics and baseline characteristics; details of the intervention and control interventions; study methodology' recruitment and missing data rates; outcomes and times of measurement; critical appraisal ratings. A second reviewer will quality assure the extracted data. Discrepancies will be identified and resolved through discussion (with a third reviewer where necessary).
15.	Risk of bias (quality) assessment	Risk of bias will be assessed using the appropriate checklist as described in Developing NICE guidelines: the manual. For Intervention reviews the following checklist will be used according to study design being assessed: Systematic reviews: Risk of Bias in Systematic Reviews (ROBIS) Randomised Controlled Trial: Cochrane RoB (2.0) Disagreements between the review authors over the risk of bias in particular studies will be resolved by discussion, with

ID	Field	Content	
		involvement of a third review author where necessary.	
16.	Strategy for data synthesis	Where possible, data will be meta-analysed. Pairwise meta-analysis (RevMan5) to combine the data given in all studies analysis, with weighted mean differences for continuous 95% confidence intervals will be calculated for each outon Heterogeneity between the studies in effect measures wire will consider an I² value greater than 50% indicative of subased on pre-specified subgroups using stratified meta-adoes not explain the heterogeneity, the results will be presented analysis results. The 4 main quality elements (risk of appraised for each outcome.	dies for each of the outcomes stated above. A fixed effect meta- outcomes and risk ratios for binary outcomes will be used, and ome. Il be assessed using the I² statistic and visually inspected. We abstantial heterogeneity. Sensitivity analyses will be conducted analysis to explore the heterogeneity in effect estimates. If this esented using random-effects. It come, taking into account individual study quality and the of bias, indirectness, inconsistency and imprecision) will be Children aged under 12, it will be included if the majority of the ness if the overlap into those aged less than 12 is greater than studies for an outcome. ality assessment if it is apparent. It ded and quality assessed individually per outcome.
17.	Analysis of sub-groups	Age: <60 years old, ≥60 years old Co-morbidities: I-II ASA Grade, III-IV ASA Grade	
18.	Type and method of	⊠	Intervention
. 3.	review		Diagnostic
			Prognostic
			Qualitative
			Epidemiologic
			Service Delivery
			Service Delivery

ID	Field	Content			
			Other (please s	pecify)	
19.	Language	English			
20.	Country	England			
21.	Anticipated or actual start date	01/02/19			
22.	Anticipated completion date	20/03/20			
23.	Stage of review at time	Review stage		Started	Completed
	of this submission	Preliminary searches		✓	
		Piloting of the study selection process		<u>v</u>	
		Formal screening of search results against eligibility crite	ria		
		Data extraction			
		Risk of bias (quality) assessment			
		Data analysis			
24.	Named contact	 5a. Named contact National Guideline Centre 5b Named contact e-mail Headches@nice.org.uk 5e Organisational affiliation of the review National Institute for Health and Care Excellence (NICE) 	and the National	Guideline Centre	
25.	Review team members	From the National Guideline Centre: Carlos Sharpin [Guideline lead] Alex Allen [Senior Systematic Reviewer] Rafina Yarde [Systematic reviewer] Robert King [Health economist]			

ID	Field	Content	
		Agnès Cuyàs [Information specialist]	
		Eleanor Priestnall [Project Manager]	
26.	Funding sources/sponsor	This systematic review is being completed by the National Guideline Centre which receives funding from NICE.	
27.	Conflicts of interest	All guideline committee members and anyone who has direct input into NICE guidelines (including the evidence review team and expert witnesses) must declare any potential conflicts of interest in line with NICE's code of practice for declaring and dealing with conflicts of interest. Any relevant interests, or changes to interests, will also be declared publicly at the start of each guideline committee meeting. Before each meeting, any potential conflicts of interest will be considered by the guideline committee Chair and a senior member of the development team. Any decisions to exclude a person from all or part of a meeting will be documented. Any changes to a member's declaration of interests will be recorded in the minutes of the meeting. Declarations of interests will be published with the final guideline.	
28.	Collaborators	Development of this systematic review will be overseen by an advisory committee who will use the review to inform the development of evidence-based recommendations in line with section 3 of Developing NICE guidelines: the manual. Members of the guideline committee are available on the NICE website: [NICE guideline webpage].	
29.	Other registration details		
30.	Reference/URL for published protocol		
31.	Dissemination plans	NICE may use a range of different methods to raise awareness of the guideline. These include standard approaches such as: notifying registered stakeholders of publication publicising the guideline through NICE's newsletter and alerts issuing a press release or briefing as appropriate, posting news articles on the NICE website, using social media channels, and publicising the guideline within NICE.	
32.	Keywords	Knee joint replacement surgery, arthroplasty, anaesthes	sia, analgesia
33.	Details of existing review of same topic by same authors	N/A	
34.	Current review status		Ongoing
			Completed but not published
			Completed and published
			Completed, published and being updated

ID	Field	Content	
			Discontinued
35	Additional information	N/A	
36.	Details of final publication	www.nice.org.uk	

1

2

1 Table 20: Health economic review protocol

	aith economic review protocol
Review question	All questions – health economic evidence
Objectives	To identify health economic studies relevant to any of the review questions.
Search criteria	 Populations, interventions and comparators must be as specified in the clinical review protocol above.
	 Studies must be of a relevant health economic study design (cost-utility analysis, cost-effectiveness analysis, cost-benefit analysis, cost-consequences analysis, comparative cost analysis).
	 Studies must not be a letter, editorial or commentary, or a review of health economic evaluations. (Recent reviews will be ordered although not reviewed. The bibliographies will be checked for relevant studies, which will then be ordered.)
	 Unpublished reports will not be considered unless submitted as part of a call for evidence.
_	Studies must be in English.
Search strategy	A health economic study search will be undertaken using population-specific terms and a health economic study filter – see appendix B below.
Review strategy	Studies not meeting any of the search criteria above will be excluded. Studies published before 2003, abstract-only studies and studies from low or middle-income countries (e.g. most non-OECD countries) or the USA will also be excluded.
	Each remaining study will be assessed for applicability and methodological limitations using the NICE economic evaluation checklist which can be found in appendix H of Developing NICE guidelines: the manual (2014). 195
	Inclusion and exclusion criteria
	 If a study is rated as both 'Directly applicable' and with 'Minor limitations' then it will be included in the guideline. A health economic evidence table will be completed and it will be included in the health economic evidence profile.
	 If a study is rated as either 'Not applicable' or with 'Very serious limitations' then it will usually be excluded from the guideline. If it is excluded then a health economic evidence table will not be completed and it will not be included in the health economic evidence profile.
	 If a study is rated as 'Partially applicable', with 'Potentially serious limitations' or both then there is discretion over whether it should be included.
	Where there is discretion
	The health economist will make a decision based on the relative applicability and quality of the available evidence for that question, in discussion with the guideline committee if required. The ultimate aim is to include health economic studies that are helpful for decision-making in the context of the guideline and the current NHS setting. If several studies are considered of sufficiently high applicability and methodological quality that they could all be included, then the health economist, in discussion with the committee if required, may decide to include only the most applicable studies and to selectively exclude the remaining studies. All studies excluded on the basis of applicability or methodological limitations will be listed with explanation in the excluded health economic studies appendix below.
	The health economist will be guided by the following hierarchies. Setting: • UK NHS (most applicable).
	 OK NHS (most applicable). OECD countries with predominantly public health insurance systems (for example, France, Germany, Sweden).
	OECD countries with predominantly private health insurance systems (for example,

Switzerland).

• Studies set in non-OECD countries or in the USA will be excluded before being assessed for applicability and methodological limitations.

Health economic study type:

- Cost-utility analysis (most applicable).
- Other type of full economic evaluation (cost-benefit analysis, cost-effectiveness analysis, cost-consequences analysis).
- · Comparative cost analysis.
- Non-comparative cost analyses including cost-of-illness studies will be excluded before being assessed for applicability and methodological limitations.

Year of analysis:

- The more recent the study, the more applicable it will be.
- Studies published in 2003 or later but that depend on unit costs and resource data entirely or predominantly from before 2003 will be rated as 'Not applicable'.
- Studies published before 2003 will be excluded before being assessed for applicability and methodological limitations.

Quality and relevance of effectiveness data used in the health economic analysis:

• The more closely the clinical effectiveness data used in the health economic analysis match with the outcomes of the studies included in the clinical review the more useful the analysis will be for decision-making in the guideline.

2	
3	
4	
5	
6	
7	
8	
9	
0	
1	
2	
3	
4	
5	
6	
7	

1

1

1

18

1

Appendix B: Literature search strategies

- 2 The literature searches for this review are detailed below and complied with the methodology
- 3 outlined in Developing NICE guidelines: the manual. 195
- 4 For more detailed information, please see the Methodology Review.

B.1₅ Clinical search literature search strategy

- 6 Searches were constructed using a PICO framework where population (P) terms were
- 7 combined with Intervention (I) and in some cases Comparison (C) terms. Outcomes (O) are
- 8 rarely used in search strategies for interventions as these concepts may not be well
- 9 described in title, abstract or indexes and therefore difficult to retrieve. Search filters were
- 10 applied to the searches where appropriate.

11 Table 21: Database date parameters and filters used

Database	Dates searched	Search filter used
Medline (OVID)	1946 – 01 May 2019	Exclusions Randomised controlled trials Systematic review studies Observational studies
Embase (OVID)	1974 – 01 May 2019	Exclusions Randomised controlled trials Systematic review studies Observational studies
The Cochrane Library (Wiley)	Cochrane Reviews to 2019 Issue 5 of 12 CENTRAL to 2019 Issue 5 of 12	None
Epistemonikos	Inception – 01 May 2019	None

12

13 Medline (Ovid) search terms

MEGIIIIE	(Ovid) search terms
1.	arthroplasty/ or arthroplasty, replacement/ or arthroplasty, replacement, hip/ or arthroplasty, replacement, knee/ or arthroplasty, replacement, shoulder/ or hemiarthroplasty/
2.	joint prosthesis/ or hip prosthesis/ or knee prosthesis/ or shoulder prosthesis/
3.	((joint* or knee* or shoulder* or hip*) adj5 (surger* or replace* or prosthe* or endoprosthe* or implant* or artificial or arthroplast* or hemiarthroplast*)).ti,ab.
4.	or/1-3
5.	letter/
6.	editorial/
7.	news/
8.	exp historical article/
9.	Anecdotes as Topic/
10.	comment/
11.	case report/
12.	(letter or comment*).ti.
13.	or/5-12
14.	randomized controlled trial/ or random*.ti,ab.

15.	13 not 14
16.	animals/ not humans/
17.	exp Animals, Laboratory/
18.	exp Animal Experimentation/
19.	exp Models, Animal/
20.	exp Rodentia/
21.	(rat or rats or mouse or mice).ti.
22.	or/15-21
23.	4 not 22
24.	limit 23 to English language
25.	exp Anesthesia/
26.	((an?esthet* or an?esthesia) adj4 (regional* or local* or general or spinal or epidural)).ti,ab.
27.	Nerve Block/
28.	((nerve* or neurax* or regional or peripheral*) adj3 block*).ti,ab.
29.	((plexus or sciatic* or interscalene or femor* or tibia* or posterior or obturator or fascia iliaca) adj3 block).ti,ab.
30.	(CNB or PNB or FNB or TNB or ONB or LPB or ISBB or FIB or LIA).ti,ab.
31.	((periarticular or local*) adj2 infiltration).ti,ab.
32.	or/25-31
33.	24 and 32
34.	randomized controlled trial.pt.
35.	controlled clinical trial.pt.
36.	randomi#ed.ti,ab.
37.	placebo.ab.
38.	randomly.ti,ab.
39.	Clinical Trials as topic.sh.
40.	trial.ti.
41.	or/34-40
42.	Meta-Analysis/
43.	exp Meta-Analysis as Topic/
44.	(meta analy* or metanaly* or metaanaly* or meta regression).ti,ab.
45.	((systematic* or evidence*) adj3 (review* or overview*)).ti,ab.
46.	(reference list* or bibliograph* or hand search* or manual search* or relevant journals).ab.
47.	(search strategy or search criteria or systematic search or study selection or data extraction).ab.
48.	(search* adj4 literature).ab.
49.	(medline or pubmed or cochrane or embase or psychlit or psyclit or psychinfo or psycinfo or cinahl or science citation index or bids or cancerlit).ab.
50.	cochrane.jw.
51.	((multiple treatment* or indirect or mixed) adj2 comparison*).ti,ab.
52.	or/42-51
53.	Epidemiologic studies/
54.	Observational study/
55.	exp Cohort studies/
56.	(cohort adj (study or studies or analys* or data)).ti,ab.

57.	((follow up or observational or uncontrolled or non randomi#ed or epidemiologic*) adj (study or studies or data)).ti,ab.
58.	((longitudinal or retrospective or prospective or cross sectional) and (study or studies or review or analys* or cohort* or data)).ti,ab.
59.	Controlled Before-After Studies/
60.	Historically Controlled Study/
61.	Interrupted Time Series Analysis/
62.	(before adj2 after adj2 (study or studies or data)).ti,ab.
63.	or/54-63
64.	exp case control study/
65.	case control*.ti,ab.
66.	or/65-66
67.	64 or 67
68.	Cross-sectional studies/
69.	(cross sectional and (study or studies or review or analys* or cohort* or data)).ti,ab.
70.	or/69-70
71.	64 or 71
72.	64 or 67 or 71
73.	33 and (41 or 52 or 72)
	•

1 Embase (Ovid) search terms

1.	*arthroplasty/ or *replacement arthroplasty/ or *hip replacement/ or *knee replacement/ or *shoulder replacement/ or *hemiarthroplasty/
2.	*joint prosthesis/ or *hip prosthesis/ or *knee prosthesis/ or *shoulder prosthesis/
3.	((joint* or knee* or shoulder* or hip*) adj5 (surger* or replace* or prosthe* or endoprosthe* or implant* or artificial or arthroplast* or hemiarthroplast*)).ti,ab.
4.	or/1-3
5.	letter.pt. or letter/
6.	note.pt.
7.	editorial.pt.
8.	case report/ or case study/
9.	(letter or comment*).ti.
10.	or/5-9
11.	randomized controlled trial/ or random*.ti,ab.
12.	10 not 11
13.	animal/ not human/
14.	nonhuman/
15.	exp Animal Experiment/
16.	exp Experimental Animal/
17.	animal model/
18.	exp Rodent/
19.	(rat or rats or mouse or mice).ti.
20.	or/12-19
21.	4 not 20
22.	limit 21 to English language
23.	*anesthesia/ or general anesthesia/ or regional anesthesia/
24.	((an?esthet* or an?esthesia) adj4 (regional* or local* or general or spinal or

	epidural)).ti,ab.	
25.	nerve block/	
26.	((nerve* or neurax* or regional or peripheral*) adj3 block*).ti,ab.	
27.	((plexus or sciatic* or interscalene or femor* or tibia* or posterior or obturator or fascia iliaca) adj3 block).ti,ab.	
28.	(CNB or PNB or FNB or TNB or ONB or LPB or ISBB or FIB or LIA).ti,ab.	
29.	((periarticular or local*) adj2 infiltration).ti,ab.	
30.	or/23-29	
31.	22 and 30	
32.	random*.ti,ab.	
33.	factorial*.ti,ab.	
34.	(crossover* or cross over*).ti,ab.	
35.	((doubl* or singl*) adj blind*).ti,ab.	
36.	(assign* or allocat* or volunteer* or placebo*).ti,ab.	
37.	crossover procedure/	
38.	single blind procedure/	
39.	randomized controlled trial/	
40.	double blind procedure/	
41.	or/32-40	
42.	systematic review/	
43.	meta-analysis/	
44.	(meta analy* or metanaly* or metaanaly* or meta regression).ti,ab.	
45.	((systematic* or evidence*) adj3 (review* or overview*)).ti,ab.	
46.	(reference list* or bibliograph* or hand search* or manual search* or relevant journals).ab.	
47.	(search strategy or search criteria or systematic search or study selection or data extraction).ab.	
48.	(search* adj4 literature).ab.	
49.	(medline or pubmed or cochrane or embase or psychlit or psyclit or psychinfo or psycinfo or cinahl or science citation index or bids or cancerlit).ab.	
50.	cochrane.jw.	
51.	((multiple treatment* or indirect or mixed) adj2 comparison*).ti,ab.	
52.	or/42-51	
53.	Clinical study/	
54.	Observational study/	
55.	family study/	
56.	longitudinal study/	
57.	retrospective study/	
58.	prospective study/	
59.	cohort analysis/	
60.	follow-up/	
61.	cohort*.ti,ab.	
62.	61 and 62	
63.	(cohort adj (study or studies or analys* or data)).ti,ab.	
64.	((follow up or observational or uncontrolled or non randomi#ed or epidemiologic*) adj (study or studies or data)).ti,ab.	
65.	((longitudinal or retrospective or prospective or cross sectional) and (study or studies or	

	review or analys* or cohort* or data)).ti,ab.
66.	(before adj2 after adj2 (study or studies or data)).ti,ab.
67.	or/54-60,63-67
68.	exp case control study/
69.	case control*.ti,ab.
70.	or/69-70
71.	68 or 71
72.	cross-sectional study/
73.	(cross sectional and (study or studies or review or analys* or cohort* or data)).ti,ab.
74.	or/73-74
75.	68 or 75
76.	68 or 71 or 75
77.	31 and (41 or 52 or 76)

1 Cochrane Library (Wiley) search terms

#1.	MeSH descriptor: [Arthroplasty] this term only
#2.	MeSH descriptor: [Arthroplasty, Replacement] this term only
#3.	MeSH descriptor: [Arthroplasty, Replacement, Hip] this term only
#4.	MeSH descriptor: [Arthroplasty, Replacement, Knee] this term only
#5.	MeSH descriptor: [Arthroplasty, Replacement, Shoulder] this term only
#6.	MeSH descriptor: [Hemiarthroplasty] this term only
#7.	(or #1-#6)
#8.	MeSH descriptor: [Joint Prosthesis] this term only
#9.	MeSH descriptor: [Hip Prosthesis] this term only
#10.	MeSH descriptor: [Knee Prosthesis] this term only
#11.	MeSH descriptor: [Shoulder Prosthesis] this term only
#12.	(or #8-#11)
#13.	((joint* or knee* or shoulder* or hip*) near/5 (surger* or replace* or prosthe* or endoprosthe* or implant* or artificial or arthroplast* or hemiarthroplast*)):ti,ab
#14.	(or #7, #12-#13)
#15.	MeSH descriptor: [Anesthesia] explode all trees
#16.	((anaesthet* or anesthet* or anaesthesia or anesthesia) near/4 (regional* or local* or general or spinal or epidural)):ti,ab
#17.	MeSH descriptor: [Nerve Block] this term only
#18.	((nerve* or neurax* or regional or peripheral*) near/3 block*):ti,ab
#19.	((plexus or sciatic* or interscalene or femor* or tibia* or posterior or obturator or fascia iliaca) near/3 block):ti,ab
#20.	(CNB or PNB or FNB or TNB or ONB or LPB or ISBB or FIB or LIA):ti,ab
#21.	((periarticular or local*) near/2 infiltration):ti,ab
#22.	(or #15-#21)
#23.	#14 and #22

2 Epistemonikos search terms

1.	((joint* OR knee* OR shoulder* OR hip*) AND (surger* OR replace* OR prosthe* OR
	endoprosthe* OR implant* OR artificial OR arthroplast* OR hemiarthroplast*)) AND
	(((an?esthet* OR an?esthesia) AND (regional* OR local* OR general OR spinal OR
	epidural)) OR ((nerve* OR neurax* OR regional OR peripheral*) AND block*) OR
	((plexus OR sciatic* OR interscalene OR femor* OR tibia* OR posterior OR obturator
	OR fascia iliaca) AND block) OR (CNB OR PNB OR FNB OR TNB OR ONB OR LPB

OR ISBB OR FIB OR LIA) OR ((periarticular OR local*) AND infiltration)) [Filters:
protocol=no, classification=systematic-review]

1

B.22 Health Economics literature search strategy

- 3 Health economic evidence was identified by conducting a broad search relating to the joint
- 4 replacement population in NHS Economic Evaluation Database (NHS EED this ceased to
- 5 be updated after March 2015) and the Health Technology Assessment database (HTA) with
- 6 no date restrictions. NHS EED and HTA databases are hosted by the Centre for Research
- 7 and Dissemination (CRD). Additional health economics searches were run in Medline and
- 8 Embase.

9 Table 22: Database date parameters and filters used

Database	Dates searched	Search filter used
Medline	2014 – 01 May 2019	Exclusions Health economics studies
Embase	2014 – 01 May 2019	Exclusions Health economics studies
Centre for Research and Dissemination (CRD)	HTA - Inception – 01 May 2019 NHSEED - Inception to March 2015	None

10 Medline (Ovid) search terms

1.	arthroplasty/ or arthroplasty, replacement/ or arthroplasty, replacement, hip/ or arthroplasty, replacement, knee/ or arthroplasty, replacement, shoulder/ or hemiarthroplasty/
2.	joint prosthesis/ or hip prosthesis/ or knee prosthesis/ or shoulder prosthesis/
3.	((joint* or knee* or shoulder* or hip*) adj5 (surger* or replace* or prosthe* or endoprosthe* or implant* or artificial or arthroplast* or hemiarthroplast*)).ti,ab.
4.	or/1-3
5.	letter/
6.	editorial/
7.	news/
8.	exp historical article/
9.	Anecdotes as Topic/
10.	comment/
11.	case report/
12.	(letter or comment*).ti.
13.	or/5-12
14.	randomized controlled trial/ or random*.ti,ab.
15.	13 not 14
16.	animals/ not humans/
17.	exp Animals, Laboratory/
18.	exp Animal Experimentation/
19.	exp Models, Animal/
20.	exp Rodentia/
21.	(rat or rats or mouse or mice).ti.

22.	or/15-21
23.	4 not 22
24.	limit 23 to English language
25.	Economics/
26.	Value of life/
27.	exp "Costs and Cost Analysis"/
28.	exp Economics, Hospital/
29.	exp Economics, Medical/
30.	Economics, Nursing/
31.	Economics, Pharmaceutical/
32.	exp "Fees and Charges"/
33.	exp Budgets/
34.	budget*.ti,ab.
35.	cost*.ti.
36.	(economic* or pharmaco?economic*).ti.
37.	(price* or pricing*).ti,ab.
38.	(cost* adj2 (effective* or utilit* or benefit* or minimi* or unit* or estimat* or variable*)).ab.
39.	(financ* or fee or fees).ti,ab.
40.	(value adj2 (money or monetary)).ti,ab.
41.	or/25-40
42.	24 and 41

1 Embase (Ovid) search terms

1.	*arthroplasty/ or *replacement arthroplasty/ or *hip replacement/ or *knee replacement/ or *shoulder replacement/ or *hemiarthroplasty/
2.	*joint prosthesis/ or *hip prosthesis/ or *knee prosthesis/ or *shoulder prosthesis/
3.	((joint* or knee* or shoulder* or hip*) adj5 (surger* or replace* or prosthe* or endoprosthe* or implant* or artificial or arthroplast* or hemiarthroplast*)).ti,ab.
4.	or/1-3
5.	letter.pt. or letter/
6.	note.pt.
7.	editorial.pt.
8.	case report/ or case study/
9.	(letter or comment*).ti.
10.	or/5-9
11.	randomized controlled trial/ or random*.ti,ab.
12.	10 not 11
13.	animal/ not human/
14.	nonhuman/
15.	exp Animal Experiment/
16.	exp Experimental Animal/
17.	animal model/
18.	exp Rodent/

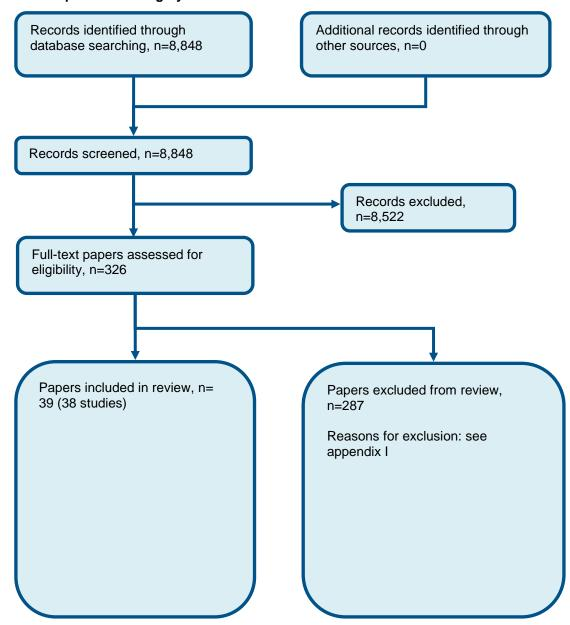
19.	(rat or rats or mouse or mice).ti.
20.	or/12-19
21.	4 not 20
22.	limit 21 to English language
23.	health economics/
24.	exp economic evaluation/
25.	exp health care cost/
26.	exp fee/
27.	budget/
28.	funding/
29.	budget*.ti,ab.
30.	cost*.ti.
31.	(economic* or pharmaco?economic*).ti.
32.	(price* or pricing*).ti,ab.
33.	(cost* adj2 (effective* or utilit* or benefit* or minimi* or unit* or estimat* or variable*)).ab.
34.	(financ* or fee or fees).ti,ab.
35.	(value adj2 (money or monetary)).ti,ab.
36.	or/23-35
37.	22 and 36

1 NHS EED and HTA (CRD) search terms

#1.	MeSH DESCRIPTOR arthroplasty
#2.	MeSH DESCRIPTOR arthroplasty, replacement
#3.	MeSH DESCRIPTOR arthroplasty, replacement, hip
#4.	MeSH DESCRIPTOR arthroplasty, replacement, knee
#5.	MeSH DESCRIPTOR arthroplasty, replacement, shoulder
#6.	MeSH DESCRIPTOR hemiarthroplasty
#7.	MeSH DESCRIPTOR joint prosthesis
#8.	MeSH DESCRIPTOR hip prosthesis
#9.	MeSH DESCRIPTOR knee prosthesis
#10.	MeSH DESCRIPTOR shoulder prosthesis
#11.	(((joint* or knee* or shoulder* or hip*) adj5 (surger* or replace* or prosthe* or endoprosthe* or implant* or artificial or arthroplast* or hemiarthroplast*)))
#12.	(#1 OR #2 OR #3 OR #4 OR #5 OR #6 OR #7 OR #8 OR #9 OR #10 OR #11) IN NHSEED
#13.	(#1 OR #2 OR #3 OR #4 OR #5 OR #6 OR #7 OR #8 OR #9 OR #10 OR #11) IN HTA

Appendix C: Clinical evidence selection

Figure 1: Flow chart of clinical study selection for the review of anaesthesia for knee replacement surgery



¹ Appendix D: Clinical evidence tables

2

Study	Ashraf 2013 ¹⁶
Study type	RCT (Patient randomised; Parallel)
Number of studies (number of participants)	1 (n=42)
Countries and setting	Conducted in United Kingdom
Line of therapy	Not applicable
Duration of study	Intervention time: Surgery hospital period
Method of assessment of guideline condition	Adequate method of assessment/diagnosis
Stratum	Overall
Subgroup analysis within study	Not applicable
Inclusion criteria	People scheduled to undergo primary TKR
Exclusion criteria	Lacked capacity to consent to the study, unwilling to consent to the study, known allergy to study medication, unable to have spinal anaesthesia.
Recruitment/selection of patients	Recruited from 3 consultants patients.
Age, gender and ethnicity	Age - Other: Not detailed. Gender (M:F): Not detailed. Ethnicity: Not detailed
Further population details	1. Age: Not stated / Unclear 2. ASA grade: Not stated / Unclear
Indirectness of population	No indirectness
Interventions	(n=22) Intervention 1: Regional - Regional anaesthesia with nerve block. Spinal anaesthesia using bupivacaine. Single shot ultrasound guided femoral nerve block using ropivacaine. Duration Surgery and in hospital period. Concurrent medication/care: People sedated with propofol. Postoperative analgesia as required via PCA, oxycodone, paracetamol and NSAIDs. Indirectness: No indirectness (n=20) Intervention 2: Regional - Regional anaesthesia with local infiltration analgesia (during or after surgery). Spinal anaesthesia using bupivacaine. LIA into all layers of the knee joint using ropivacaine, adrenaline and ketorolac. Duration Surgery and in hospital period. Concurrent medication/care: People sedated with propofol. Postoperative analgesia as required via PCA, oxycodone, paracetamol and NSAIDs. Indirectness: No indirectness

Funding

Funding not stated (It was stated there were no conflicts of interest)

RESULTS (NUMBERS ANALYSED) AND RISK OF BIAS FOR COMPARISON: REGIONAL ANAESTHESIA WITH LOCAL INFILTRATION ANALGESIA (DURING OR AFTER SURGERY) versus REGIONAL ANAESTHESIA WITH NERVE BLOCK

Protocol outcome 1: Postoperative pain at within 30 days

- Actual outcome: Pain at 2 hours after surgery; Group 1: mean 1.6 (SD 2.4); n=19, Group 2: mean 3.6 (SD 3.2); n=21; VAS 0-10 Top=High is poor outcome

Risk of bias: All domain - Very high, Selection - Very high, Blinding - High, Incomplete outcome data - Low, Outcome reporting - Low, Measurement - Low, Crossover - Low, Subgroups - Low; Indirectness of outcome: No indirectness; Group 1 Number missing: 1, Reason: Did not receive allocated intervention; Group 2 Number missing: 1, Reason: Did not receive allocated intervention

Protocol outcome 2: Postoperative use of analgesia at as reported

- Actual outcome: Postoperative equivalent IV morphine consumed at Postoperative day 1; Group 1: mean 115 mg (SD 50.3); n=19, Group 2: mean 176.5 mg (SD 103.2); n=21

Risk of bias: All domain - Very high, Selection - Very high, Blinding - High, Incomplete outcome data - Low, Outcome reporting - Low, Measurement - Low, Crossover - Low, Subgroups - Low; Indirectness of outcome: No indirectness; Group 1 Number missing: 1, Reason: Did not receive allocated intervention; Group 2 Number missing: 1, Reason: Did not receive allocated intervention

Protocol outcome 3: Length of stay at .

- Actual outcome: Length of stay at .; Group 1: mean 5.4 days (SD 1.2); n=19, Group 2: mean 5.7 days (SD 1.3); n=21
Risk of bias: All domain - Very high, Selection - Very high, Blinding - Low, Incomplete outcome data - Low, Outcome reporting - Low, Measurement - Low, Crossover - Low, Subgroups - Low; Indirectness of outcome: No indirectness; Group 1 Number missing: 1, Reason: Did not receive allocated intervention; Group 2 Number missing: 1, Reason: Did not receive allocated intervention

Protocol outcomes not reported by the study

Mortality at within 90 days; Quality of life at within 30 days; Postoperative neurocognitive decline at within 30 days; Thromboembolic complications at within 90 days; Hospital readmissions at within 30 days; Nausea at within 30 days; Mobilisation within 24 hours after surgery at .

Study	Aso 2018 ¹⁷
Study type	RCT (Patient randomised; Parallel)
Number of studies (number of participants)	1 (n=40)
Countries and setting	Conducted in Japan; Setting: Single institution
Line of therapy	Not applicable
Duration of study	Intervention + follow up: Surgery and 6 months follow-up
Method of assessment of guideline condition	Adequate method of assessment/diagnosis
Stratum	Overall
Subgroup analysis within study	Not applicable
Inclusion criteria	People undergoing primary TKA for knee osteoarthritis
Exclusion criteria	Bilateral TKA, people over 85 years of age, body weight under 40kg, inflammatory arthritis, kidney dysfunction, diabetes, psychiatric conditions.
Age, gender and ethnicity	Age - Mean (SD): 72 (6) and 75 (6). Gender (M:F): 7/33. Ethnicity: Not detailed
Further population details	1. Age: Mixed 2. ASA grade: Not stated / Unclear
Indirectness of population	No indirectness
Interventions	(n=20) Intervention 1: General - General anaesthesia with nerve block and local infiltration analgesia (during or after procedure). General anaesthesia induced with propofol, fentanyl, and rocuronium followed by continuous propofol and remifentanil. After the bone cut, ropivacaine, saline, and dexamethasone injected into peri-articular tissues. These sites included the synovium and joint capsule. It was unclear how and when the nerve block was administered. Duration Surgery and 14 days postoperatively. Concurrent medication/care: At the end of surgery flurbiprofen and fentanyl administered intravenously. PCA used for 48 hours after surgery. Oral loxoprofen until postoperative day 5 and oral acetaminophen until postoperative day 14 were given. Indirectness: No indirectness
	(n=20) Intervention 2: General - General anaesthesia with nerve block. General anaesthesia induced with propofol, fentanyl, and rocuronium followed by continuous propofol and remifentanil. It was unclear how and when the nerve block was administered. Duration Surgery and 14 days postoperatively. Concurrent medication/care: At the end of surgery flurbiprofen and fentanyl administered intravenously. PCA used for 48 hours after surgery. Oral loxoprofen until postoperative day 5 and oral acetaminophen until postoperative day 14 were given. Indirectness: No indirectness
Funding	No funding (No funding)

Protocol outcomes not reported by the
study

Mortality at within 90 days; Quality of life at within 30 days; Postoperative pain at within 30 days; Postoperative neurocognitive decline at within 30 days; Thromboembolic complications at within 90 days; Hospital readmissions at within 30 days days; Postoperative use of analgesia at as reported; Length of stay at .; Nausea at within 30 days days; Mobilisation within 24 hours after surgery at .

Anaesthesia for elective knee joint replacement

Joint replacement: DRAFT

FOR CONSULTATION

Study	Biswas 2018 ²⁹
Study type	RCT (Patient randomised; Parallel)
Number of studies (number of participants)	1 (n=201)
Countries and setting	Conducted in Canada; Setting: Toronto Western Hospital
Line of therapy	Not applicable
Duration of study	Intervention + follow up: Surgery and 3 months follow-up
Method of assessment of guideline condition	Adequate method of assessment/diagnosis
Stratum	Overall
Subgroup analysis within study	Not applicable
Inclusion criteria	People capable of ambulating independently, 18-80 years old, BMI 18-40, ASA I-III undergoing elective unilateral TKA.
Exclusion criteria	Revision, bilateral TKA, contraindications to regional anaesthesia, existing neuropathic pain or neurologic disorder of the surgical limb, preoperative opioid therapy.
Recruitment/selection of patients	January 2014 to September 2016.
Age, gender and ethnicity	Age - Mean (SD): 64 (8), 64 (8), 65 (9). Gender (M:F): 81/113. Ethnicity: Not detailed
Further population details	1. Age: Mixed 2. ASA grade: Mixed (I-III).
Indirectness of population	No indirectness
Interventions	(n=69) Intervention 1: Regional - Regional anaesthesia with nerve block and local infiltration analgesia (during or after surgery). Adductor canal block (ACB). Spinal anaesthesia using bupivacaine. LIA through ropivacaine, ketorolac and epinephrine. Solution administered intraoperatively: half before insertion of implants and the other half before skin closure. Duration Surgery and follow up for 5 days. Concurrent medication/care: Midazolam and fentanyl used for sedation. Postoperative multimodal oral analgesics given: acetaminophen, celecoxib, NSAIDs, hydromorphone, oxycodone. Indirectness: No indirectness (n=65) Intervention 2: Regional - Regional anaesthesia with local infiltration analgesia (during or after surgery). Sham adductor canal block (ACB). Spinal anaesthesia using bupivacaine. LIA through ropivacaine, ketorolac and epinephrine. Solution administered intraoperatively: half before insertion of implants and the other half before skin closure. Duration Surgery and follow up for 5 days. Concurrent medication/care: Midazolam and fentanyl used for sedation. Postoperative multimodal oral analgesics given: acetaminophen, celecoxib, NSAIDs, hydromorphone, oxycodone. Indirectness: No indirectness
Funding	Funding not stated

RESULTS (NUMBERS ANALYSED) AND RISK OF BIAS FOR COMPARISON: REGIONAL ANAESTHESIA WITH NERVE BLOCK AND LOCAL INFILTRATION ANALGESIA (DURING OR AFTER SURGERY) versus REGIONAL ANAESTHESIA WITH LOCAL INFILTRATION ANALGESIA (DURING OR AFTER SURGERY)

Protocol outcome 1: Postoperative pain at within 30 days

- Actual outcome: Uncontrolled pain: requiring rescue IV PCA at Within hospital period; Group 1: 23/68, Group 2: 26/62
Risk of bias: All domain - High, Selection - High, Blinding - Low, Incomplete outcome data - Low, Outcome reporting - Low, Measurement - Low, Crossover - Low, Subgroups - Low; Indirectness of outcome: No indirectness; Group 1 Number missing: 1, Reason: Protocol violation; Group 2 Number missing: 3, Reason: Protocol violation

Protocol outcome 2: Postoperative use of analgesia at as reported

- Actual outcome: Opioid requirements at 12 hours after surgery; Group 1: mean 12 mg (SD 14); n=68, Group 2: mean 16 mg (SD 19); n=62 Risk of bias: All domain - High, Selection - High, Blinding - Low, Incomplete outcome data - Low, Outcome reporting - Low, Measurement - Low, Crossover - Low, Subgroups - Low; Indirectness of outcome: No indirectness; Group 1 Number missing: 1, Reason: Protocol violation; Group 2 Number missing: 3, Reason: Protocol violation

Protocol outcome 3: Nausea at within 30 days

- Actual outcome: Nausea/vomiting at Within hospital period; Group 1: 39/68, Group 2: 41/62

Risk of bias: All domain - High, Selection - High, Blinding - Low, Incomplete outcome data - Low, Outcome reporting - Low, Measurement - Low, Crossover - Low, Subgroups - Low; Indirectness of outcome: No indirectness; Group 1 Number missing: 1, Reason: Protocol violation; Group 2 Number missing: 3, Reason: Protocol violation

Protocol outcomes not reported by the study

Mortality at within 90 days; Quality of life at within 30 days; Postoperative neurocognitive decline at within 30 days; Thromboembolic complications at within 90 days; Hospital readmissions at within 30 days; Length of stay at .; Mobilisation within 24 hours after surgery at .

Study	Chan 2014 ³⁶
Study type	RCT (Patient randomised; Parallel)
Number of studies (number of participants)	1 (n=40)
Countries and setting	Conducted in Taiwan
Line of therapy	Not applicable
Duration of study	Intervention + follow up: Surgery and 3 days follow-up
Method of assessment of guideline condition	Adequate method of assessment/diagnosis
Stratum	Overall
Subgroup analysis within study	Not applicable
Inclusion criteria	People 40-80 years old, ASA I-III, scheduled for unilateral, primary TKA.
Exclusion criteria	Known hypersensitivities to any of the test substances used in this study, a history of substance abuse, contraindications to spinal anesthesia, having femoral neuropathy or a poor ability to communicate. Premedication was omitted.
Age, gender and ethnicity	Age - Mean (SD): 68 (9) and 71 (9). Gender (M:F): 9/31. Ethnicity: Not detailed
Further population details	1. Age: Mixed 2. ASA grade: Mixed (I-III).
Indirectness of population	No indirectness
Interventions	(n=20) Intervention 1: Regional - Regional anaesthesia with nerve block. Spinal anesthesia with hyperbaric bupivacaine at the L2-5 interspace followed by femoral Nerve Block with bupivacaine and epinephrine Duration In hospital period. Concurrent medication/care: Intraoperative sedation with incremental midazolam of was left to the discretion of the anesthesiologist in charge. A PCA pump was started to convey morphine hydrochloride when the patient arrived in the post anesthesia care unit (PACU) Indirectness: No indirectness
	(n=20) Intervention 2: Regional - Regional anaesthesia. Spinal anesthesia with hyperbaric bupivacaine at the L2-5 interspace followed by sham femoral Nerve Block with saline Duration In hospital period. Concurrent medication/care: Intraoperative sedation with incremental midazolam of was left to the discretion of the anesthesiologist in charge. A PCA pump was started to convey morphine hydrochloride when the patient arrived in the post anesthesia care unit (PACU) Indirectness: No indirectness
Funding	Academic or government funding (VGHKS98-065, VGHKS97-084 from Kaohsiung Veterans General Hospital)

RESULTS (NUMBERS ANALYSED) AND RISK OF BIAS FOR COMPARISON: REGIONAL ANAESTHESIA WITH NERVE BLOCK versus REGIONAL ANAESTHESIA

Protocol outcome 1: Postoperative pain at within 30 days

- Actual outcome: Pain at 2 hours after surgery; Group 1: mean 1.7 (SD 1.5); n=20, Group 2: mean 3.2 (SD 1.6); n=20 Risk of bias: All domain - High, Selection - High, Blinding - Low, Incomplete outcome data - Low, Outcome reporting - Low, Measurement - Low, Crossover - Low, Subgroups - Low; Indirectness of outcome: No indirectness; Group 1 Number missing:

Protocol outcome 2: Postoperative use of analgesia at as reported

- Actual outcome: Accumulated morphine consumption at 24 hours after surgery; Group 1: mean 18.24 mg (SD 12.68); n=20, Group 2: mean 28.32 mg (SD 12.48); n=20

Risk of bias: All domain - High, Selection - High, Blinding - Low, Incomplete outcome data - Low, Outcome reporting - Low, Measurement - Low, Crossover - Low, Subgroups - Low; Indirectness of outcome: No indirectness; Group 1 Number missing: ; Group 2 Number missing:

Protocol outcome 3: Nausea at within 30 days

- Actual outcome: Nausea at Inpatient period; Group 1: 0/20, Group 2: 0/20

Risk of bias: All domain - High, Selection - High, Blinding - Low, Incomplete outcome data - Low, Outcome reporting - Low, Measurement - Low, Crossover - Low, Subgroups - Low; Indirectness of outcome: No indirectness; Group 1 Number missing: ; Group 2 Number missing:

Protocol outcomes not reported by the study

Mortality at within 90 days; Quality of life at within 30 days; Postoperative neurocognitive decline at within 30 days; Thromboembolic complications at within 90 days; Hospital readmissions at within 30 days; Length of stay at .; Mobilisation within 24 hours after surgery at .

Study	Choi 2016 ⁴³
Study type	RCT (Patient randomised; Parallel)
Number of studies (number of participants)	1 (n=120)
Countries and setting	Conducted in Canada; Setting: 2 tertiary care academic health centers.
Line of therapy	Not applicable
Duration of study	Intervention + follow up: Surgery and 4.5 months follow-up
Method of assessment of guideline condition	Adequate method of assessment/diagnosis
Stratum	Overall
Subgroup analysis within study	Not applicable
Inclusion criteria	Adults 85 years old or younger, ASA I-III., scheduled to undergo primary tricompartmental TKA
Exclusion criteria	Allergy, intolerance, contraindication to any study medications, inability to walk independently before TKA, inability to comprehend French or English, use of antipsychotics, BMI >40, opioid tolerance.
Recruitment/selection of patients	July 2012 to October 2012.
Age, gender and ethnicity	Age - Mean (SD): 64 (7), 65 (9), 66 (8). Gender (M:F): 58/63 (as reported). Ethnicity: Not detailed
Further population details	1. Age: Mixed 2. ASA grade: Mixed (I-III).
Indirectness of population	No indirectness
Interventions	(n=39) Intervention 1: Regional - Regional anaesthesia with nerve block. Spinal anaesthesia using bupivacauine and fentanyl. Single injection femoral nerve block using ropivacaine. Sham LIA using saline Duration Surgery until discharge. Concurrent medication/care: Premedication: acetaminophen, celecoxib, gabapentin. Postoperative medication: PCA using hydromorphone. Acetaminophen, celecoxib, and gabapentin administered Indirectness: No indirectness
	(n=41) Intervention 2: Regional - Regional anaesthesia with local infiltration analgesia (during or after surgery). Spinal anaesthesia using bupivacauine and fentanyl. Sham femoral nerve block. Intraoperative LIA using ropivacaine, epinephrine, and ketorolac Duration Surgery until discharge. Concurrent medication/care: Premedication: acetaminophen, celecoxib, gabapentin. Postoperative medication: PCA using hydromorphone. Acetaminophen, celecoxib, and gabapentin administered Indirectness: No indirectness
Funding	Academic or government funding (Supported by Canadian Anesthesia Research Foundation (CARF) in Toronto, Physicians' Services Incorporated Foundation (PSI) in Toronto, Department of Anesthesia at Sunnybrook Health Sciences Centre.)

RESULTS (NUMBERS ANALYSED) AND RISK OF BIAS FOR COMPARISON: REGIONAL ANAESTHESIA WITH LOCAL INFILTRATION ANALGESIA (DURING OR AFTER SURGERY) versus REGIONAL ANAESTHESIA WITH NERVE BLOCK

Protocol outcome 1: Postoperative pain at within 30 days

- Actual outcome: Pain at rest at 9am on postoperative day 1; Group 1: mean 2.5 (SD 2.3); n=41, Group 2: mean 3.9 (SD 2.2); n=39; Numerical Rating Scale 0-10 Top=High is poor outcome

Risk of bias: All domain - Low, Selection - Low, Blinding - Low, Incomplete outcome data - Low, Outcome reporting - Low, Measurement - Low, Crossover - Low, Subgroups - Low; Indirectness of outcome: No indirectness; Group 1 Number missing: ; Group 2 Number missing:

Protocol outcome 2: Postoperative use of analgesia at as reported

- Actual outcome: Equivalent morphine consumption at 48 hours after surgery; Group 1: mean 77.2 mg (SD 40.8); n=41, Group 2: mean 93.7 mg (SD 45.2); n=39

Risk of bias: All domain - Low, Selection - Low, Blinding - Low, Incomplete outcome data - Low, Outcome reporting - Low, Measurement - Low, Crossover - Low, Subgroups - Low; Indirectness of outcome: No indirectness; Group 1 Number missing: ; Group 2 Number missing:

Protocol outcomes not reported by the study

Mortality at within 90 days; Quality of life at within 30 days; Postoperative neurocognitive decline at within 30 days; Thromboembolic complications at within 90 days; Hospital readmissions at within 30 days; Length of stay at .; Nausea at within 30 days; Mobilisation within 24 hours after surgery at .

Anaesthesia for elective knee joint replacement

FOR

CONSULTATION

Study	Davies 2004 ⁵¹
Study type	RCT (Patient randomised; Parallel)
Number of studies (number of participants)	1 (n=60)
Countries and setting	Conducted in United Kingdom
Line of therapy	Not applicable
Duration of study	: Surgery and 48 hour follow-up
Method of assessment of guideline condition	Adequate method of assessment/diagnosis
Stratum	Overall
Subgroup analysis within study	Not applicable
Inclusion criteria	Adults undergoing unilateral primary total knee replacement
Exclusion criteria	ASA classification >3 or had a contraindication to the use of non-steroidal anti-inflammatory drugs, local anaesthetic agent, neuraxial blockade or tourniquet usage; painful polyarthralgia.
Age, gender and ethnicity	Age - Mean (SD): 73 (9) and 72 (10). Gender (M:F): 32/28. Ethnicity: Not detailed
Further population details	1. Age: Not stated / Unclear 2. ASA grade: Mixed (I-III).
Indirectness of population	No indirectness
Interventions	(n=30) Intervention 1: General and regional - General and regional anaesthesia. Neural blocks were inserted before induction of anaesthesia. Epidural catheter utilised with an infusion of bupivacaine commenced after surgical incision. General anaesthesia was induced with propofol and fentanyl. Anaesthesia was maintained with nitrous oxide in oxygen and isoflurane Duration Surgery and inpatient period. Concurrent medication/care: Preoperatively medicated with lormetazepam, diclofenac and ranitidine 1.5 hours before surgery. Postoperatively people were given patient-controlled analgesia of parenteral morphine to be used as rescue analgesia until the second postoperative day Indirectness: No indirectness
	(n=30) Intervention 2: General - General anaesthesia with nerve block. Neural blocks were inserted before induction of anaesthesia. Epidural catheter utilised with an infusion of bupivacaine commenced after surgical incision. General anaesthesia was induced with propofol and fentanyl. Anaesthesia was maintained with nitrous oxide in oxygen and isoflurane Duration Surgery and inpatient period. Concurrent medication/care: Preoperatively medicated with lormetazepam, diclofenac and ranitidine 1.5 hours before surgery. Postoperatively people were given patient-controlled analgesia of parenteral morphine to be used as rescue analgesia until the second postoperative day Indirectness: No indirectness
Funding	Funding not stated

RESULTS (NUMBERS ANALYSED) AND RISK OF BIAS FOR COMPARISON: GENERAL AND REGIONAL ANAESTHESIA versus GENERAL ANAESTHESIA WITH NERVE BLOCK

Protocol outcome 1: Postoperative pain at within 30 days

- Actual outcome: No pain on attempted movement at In recovery; Group 1: 23/29, Group 2: 16/30 Risk of bias: All domain - Very high, Selection - High, Blinding - Low, Incomplete outcome data - Low, Outcome reporting - Low, Measurement - High, Crossover - Low, Subgroups - Low; Indirectness of outcome: No indirectness; Baseline details: Pain; Group 1 Number missing: 1, Reason: failed epidural; Group 2 Number missing: 0

Protocol outcomes not reported by the study

Mortality at within 90 days; Quality of life at within 30 days; Postoperative neurocognitive decline at within 30 days; Thromboembolic complications at within 90 days; Hospital readmissions at within 30 days; Postoperative use of analgesia at as reported; Length of stay at .; Nausea at within 30 days; Mobilisation within 24 hours after surgery at .

Anaesthesia for elective knee joint replacement

FOR

CONSULTATION

Study	Dimaculangan 2019 ⁵⁵
Study type	RCT (Patient randomised; Parallel)
Number of studies (number of participants)	1 (n=44)
Countries and setting	Conducted in USA
Line of therapy	Not applicable
Duration of study	Intervention + follow up: Surgery and followed until discharge
Method of assessment of guideline condition	Adequate method of assessment/diagnosis
Stratum	Overall
Subgroup analysis within study	Not applicable
Inclusion criteria	Adults with primary osteoarthritis who are scheduled for elective unilateral primary TKA
Exclusion criteria	Weight >120kg, inability to understand pain scales or the use of a PCA device, history of chronic opioid consumption, chronic pain syndromes, allergy to local anaesthetics or opioids, previous lower extremity vascular surgery, peripheral neuropathy
Age, gender and ethnicity	Age - Mean (SD): 65 (8), 62 (11). Gender (M:F): 9/35. Ethnicity: Not detailed
Further population details	1. Age: Mixed 2. ASA grade: Mixed (II-III).
Indirectness of population	No indirectness
Interventions	(n=23) Intervention 1: Regional - Regional anaesthesia with local infiltration analgesia (during or after surgery). Spinal anaesthesia using bupivacaine. LIA using ropivacaine, epinephrine, ketorlac, morphine, and saline. Duration Surgery until discharge. Concurrent medication/care: Continuous femoral nerve block utilised. Postoperative PCA using morphine. Indirectness: No indirectness
	(n=21) Intervention 2: Regional - Regional anaesthesia. Spinal anaesthesia using bupivacaine. Sham LIA using saline. Duration Surgery until discharge. Concurrent medication/care: Continuous femoral nerve block utilised. Postoperative PCA using morphine. Indirectness: No indirectness
Funding	Funding not stated (It was stated that there were no conflicts of interest)

Anaesthesia for elective knee joint replacement

FOR CONSULTATION

RESULTS (NUMBERS ANALYSED) AND RISK OF BIAS FOR COMPARISON: REGIONAL ANAESTHESIA WITH LOCAL INFILTRATION ANALGESIA (DURING OR AFTER SURGERY) versus REGIONAL ANAESTHESIA

Protocol outcome 1: Postoperative pain at within 30 days - Actual outcome: Pain at rest at Postoperative day 1; Group 1: mean 37.6 (SD 35.3); n=23, Group 2: mean 35.2 (SD 27.9); n=21; VAS 0-100 Top=High

is poor outcome

Risk of bias: All domain - High, Selection - High, Blinding - Low, Incomplete outcome data - Low, Outcome reporting - Low, Measurement - Low, Crossover - Low, Subgroups - Low; Indirectness of outcome: No indirectness; Group 1 Number missing: ; Group 2 Number missing:

Protocol outcome 2: Postoperative use of analgesia at as reported

- Actual outcome: PCA morphine consumption at 48 hours after surgery; Group 1: mean 41.5 mg (SD 32.9); n=23, Group 2: mean 52.6 mg (SD 40.6); n=21

Risk of bias: All domain - High, Selection - High, Blinding - Low, Incomplete outcome data - Low, Outcome reporting - Low, Measurement - Low, Crossover - Low, Subgroups - Low; Indirectness of outcome: No indirectness; Group 1 Number missing; Group 2 Number missing;

Protocol outcome 3: Length of stay at .

- Actual outcome: Length of stay at .; Group 1: mean 5.1 days (SD 2.1); n=23, Group 2: mean 3.8 days (SD 1.6); n=21 Risk of bias: All domain - High, Selection - High, Blinding - Low, Incomplete outcome data - Low, Outcome reporting - Low, Measurement - Low, Crossover - Low, Subgroups - Low; Indirectness of outcome: No indirectness; Group 1 Number missing: ; Group 2 Number missing:

Protocol outcomes not reported by the study

Mortality at within 90 days; Quality of life at within 30 days; Postoperative neurocognitive decline at within 30 days; Thromboembolic complications at within 90 days; Hospital readmissions at within 30 days; Nausea at within 30 days; Mobilisation within 24 hours after surgery at .

Anaesthesia for elective knee joint replacement

FOR

CONSULTATION

Study	Goyal 2013 ⁸⁶
Study type	RCT (Patient randomised; Parallel)
Number of studies (number of participants)	1 (n=160)
Countries and setting	Conducted in USA
Line of therapy	Not applicable
Duration of study	Intervention + follow up: Surgery and in hospital period
Method of assessment of guideline condition	Adequate method of assessment/diagnosis
Stratum	Overall
Subgroup analysis within study	Not applicable
Inclusion criteria	Adults undergoing primary, unilateral TKA for degenerative arthritis.
Exclusion criteria	Medical history included peripheral inflammatory disease, hypersensitivity to opiates, fibromyalgia, Paget's disease, allergy or intolerance to local anesthetic medications, sleep apnea (contraindication for the intrathecal opioid), and chronic opioid use possibly leading to opioid tolerance or opioid-induced hyperalgesia, body mass index (BMI) greater than 40 kg/m2, American Society of Anesthesiologists score of 4 or higher, or any major renal (potential contraindication to nonsteroidal antiinflammatory drugs) or liver (potential contraindication to acetaminophen) impairment were excluded as well.
Recruitment/selection of patients	June 2919 to May 2011.
Age, gender and ethnicity	Age - Mean (SD): 63 and 65. Gender (M:F): 65/85. Ethnicity: Not detailed
Further population details	1. Age: Mixed 2. ASA grade: Mixed (I-III).
Indirectness of population	No indirectness
Interventions	(n=80) Intervention 1: Regional - Regional anaesthesia with local infiltration analgesia (during or after surgery). Spinal anaesthesia with bupivacaine. LIA immediately after the operation using bupivacaine. Elastomeric pump released fluid at a constant rate until 2nd postoperative day Duration Surgery and inhospital period. Concurrent medication/care: Standard analgesia protocol was used for all people. Preoperative oral doses of acetaminophen, pregabalin, and celecoxib. Postoperative oral doses of acetaminophen, pregabalin and IV ketorolac every 6 hours. People were offered narcotic medication as necessary to alleviate breakthrough pain not managed through the scheduled drug administration Indirectness: No indirectness
	(n=80) Intervention 2: Regional - Regional anaesthesia. Spinal anaesthesia with bupivacaine. LIA placebo using saline Duration Surgery and in-hospital period. Concurrent medication/care: Standard analgesia protocol was used for all people. Preoperative oral doses of acetaminophen, pregabalin, and celecoxib.

	Postoperative oral doses of acetaminophen, pregabalin and IV ketorolac every 6 hours. People were offered narcotic medication as necessary to alleviate breakthrough pain not managed through the scheduled drug administration Indirectness: No indirectness
Funding	Funding not stated (It was stated there were no conflicts of interest amongst the authors)

RESULTS (NUMBERS ANALYSED) AND RISK OF BIAS FOR COMPARISON: REGIONAL ANAESTHESIA WITH LOCAL INFILTRATION ANALGESIA (DURING OR AFTER SURGERY) versus REGIONAL ANAESTHESIA

Protocol outcome 1: Postoperative pain at within 30 days

- Actual outcome: Pain at Postoperative day 1; Group 1: mean 30.3 (SD 23.11); n=75, Group 2: mean 39.59 (SD 23.11); n=75; VAS 0-100 Top=High is poor outcome

Risk of bias: All domain - High, Selection - High, Blinding - Low, Incomplete outcome data - Low, Outcome reporting - Low, Measurement - Low, Crossover - Low, Subgroups - Low; Indirectness of outcome: No indirectness; Baseline details: ASA not specified; Group 1 Number missing: 5, Reason: Four patients were excluded postoperatively because of leaking from the catheter site during physical therapy requiring early removal, and six patients were excluded for having comorbidities that contraindicated spinal anesthesia and/or Duramorph as part of their anesthesia.; Group 2 Number missing: 5, Reason: Four patients were excluded postoperatively because of leaking from the catheter site during physical therapy requiring early removal, and six patients were excluded for having comorbidities that contraindicated spinal anesthesia and/or Duramorph as part of their anesthesia.

Protocol outcome 2: Thromboembolic complications at within 90 days

- Actual outcome: Pulmonary embolism at Unclear; Group 1: 1/75, Group 2: 0/75

Risk of bias: All domain - High, Selection - High, Blinding - Low, Incomplete outcome data - Low, Outcome reporting - Low, Measurement - Low, Crossover - Low, Subgroups - Low; Indirectness of outcome: No indirectness; Baseline details: ASA not specified; Group 1 Number missing: 5, Reason: Four patients were excluded postoperatively because of leaking from the catheter site during physical therapy requiring early removal, and six patients were excluded for having comorbidities that contraindicated spinal anesthesia and/or Duramorph as part of their anesthesia.; Group 2 Number missing: 5, Reason: Four patients were excluded postoperatively because of leaking from the catheter site during physical therapy requiring early removal, and six patients were excluded for having comorbidities that contraindicated spinal anesthesia and/or Duramorph as part of their anesthesia.

Protocol outcome 3: Hospital readmissions at within 30 days

- Actual outcome: Reoperations at Unclear; Group 1: 3/75, Group 2: 5/75

Risk of bias: All domain - High, Selection - High, Blinding - Low, Incomplete outcome data - Low, Outcome reporting - Low, Measurement - Low, Crossover - Low, Subgroups - Low; Indirectness of outcome: No indirectness; Baseline details: ASA not specified; Group 1 Number missing: 5, Reason: Four patients were excluded postoperatively because of leaking from the catheter site during physical therapy requiring early removal, and six patients were excluded for having comorbidities that contraindicated spinal anesthesia and/or Duramorph as part of their anesthesia.; Group 2 Number missing: 5, Reason: Four patients were excluded postoperatively because of leaking from the catheter site during physical therapy requiring early removal, and six patients were excluded for having comorbidities that contraindicated spinal anesthesia and/or Duramorph as part of their anesthesia.

- Actual outcome: Manipulation under anesthesia for postoperative stiffness at 6 weeks after the operation; Group 1: 3/75, Group 2: 3/75 Risk of bias: All domain - High, Selection - High, Blinding - Low, Incomplete outcome data - Low, Outcome reporting - Low, Measurement - Low,

Crossover - Low, Subgroups - Low; Indirectness of outcome: No indirectness; Baseline details: ASA not specified; Group 1 Number missing: 5, Reason: Four patients were excluded postoperatively because of leaking from the catheter site during physical therapy requiring early removal, and six patients were excluded for having comorbidities that contraindicated spinal anesthesia and/or Duramorph as part of their anesthesia.; Group 2 Number missing: 5, Reason: Four patients were excluded postoperatively because of leaking from the catheter site during physical therapy requiring early removal, and six patients were excluded for having comorbidities that contraindicated spinal anesthesia and/or Duramorph as part of their anesthesia.

Protocol outcome 4: Postoperative use of analgesia at as reported

- Actual outcome: Narcotic consumption at Postoperative day 1; Group 1: mean 11.73 mg (SD 12.47); n=75, Group 2: mean 11.84 mg (SD 12.47); n=75 Risk of bias: All domain - High, Selection - High, Blinding - Low, Incomplete outcome data - Low, Outcome reporting - Low, Measurement - Low, Crossover - Low, Subgroups - Low; Indirectness of outcome: Serious indirectness, Comments: 1 person in the experimental group whose consumption was very high was excluded from analysis.; Baseline details: ASA not specified; Group 1 Number missing: 5, Reason: Four patients were excluded postoperatively because of leaking from the catheter site during physical therapy requiring early removal, and six patients were excluded for having comorbidities that contraindicated spinal anesthesia and/or Duramorph as part of their anesthesia.; Group 2 Number missing: 5, Reason: Four patients were excluded for having comorbidities that contraindicated spinal anesthesia and/or Duramorph as part of their anesthesia.

Protocol outcomes not reported by the study

Mortality at within 90 days; Quality of life at within 30 days; Postoperative neurocognitive decline at within 30 days; Length of stay at .; Nausea at within 30 days; Mobilisation within 24 hours after surgery at .

	٠.	ı
	П	
	107	
	$\widetilde{}$	
	_	
	9	
	\geq	
	_	
(rights	
	\supset	
	S	
	_	
	ന്	
	Ś	
	reserv	
	-	
	_	
	ò	
	ea.	
	•	
	Subo	١
	č	
	ᇹ	
•	<u>~</u>	
	rn	
	v	
	Ğ	
	2	
	Ö	
	Ö	
	Ö	
	Ö	
	Ö	
=	to Notice	
=	to Notice	
=	to Notice of	
=	to Notice	

Study	Grosso 2018 ⁸⁹
Study type	RCT (Patient randomised; Parallel)
Number of studies (number of participants)	1 (n=155)
Countries and setting	Conducted in USA
Line of therapy	Not applicable
Duration of study	Intervention + follow up: Surgery and 3 weeks follow-up
Method of assessment of guideline condition	Adequate method of assessment/diagnosis
Stratum	Overall
Subgroup analysis within study	Not applicable
Inclusion criteria	People undergoing elective unilateral primary TKA
Exclusion criteria	Contraindications to spinal anaesthesia or nerve block, allergic to bupivacaine.
Age, gender and ethnicity	Age - Mean (SD): 69, 73, 71. Gender (M:F): 51/99. Ethnicity: Not detailed
Further population details	1. Age: Mixed 2. ASA grade: Not stated / Unclear
Indirectness of population	No indirectness

Interventions	(n=54) Intervention 1: Regional - Regional anaesthesia with nerve block and local infiltration analgesia (during or after surgery). Spinal anaesthesia. Adductor canal block (ACB) using bupivacaine. LIA performed intraoperatively using bupivacaine at two points during surgery. Duration Surgery until discharge. Concurrent medication/care: Premedication: acetaminophen, oxycodone, celecoxib, and gabapentin. Postoperative medication: acetaminophen, ketorolac, gabapentin, oral opioids as needed, IV hydromorphone. Indirectness: No indirectness (n=55) Intervention 2: Regional - Regional anaesthesia with nerve block. Spinal anaesthesia. Adductor canal block (ACB) using bupivacaine. Duration Surgery until discharge. Concurrent medication/care: Premedication: acetaminophen, oxycodone, celecoxib, and gabapentin. Postoperative medication: acetaminophen, ketorolac, gabapentin, oral opioids as needed, IV hydromorphone. Indirectness: No indirectness (n=54) Intervention 3: Regional - Regional anaesthesia with local infiltration analgesia (during or after surgery). Spinal anaesthesia. LIA performed intraoperatively using bupivacaine at two points during surgery. Duration Surgery until discharge. Concurrent medication/care: Premedication: acetaminophen, oxycodone, celecoxib, and gabapentin. Postoperative medication: acetaminophen, ketorolac, gabapentin, oral opioids as needed, IV hydromorphone. Indirectness: No indirectness
Funding	Academic or government funding (Partially funded by Orthopaedic Research and Education Foundation (OREF))

Anaesthesia for elective knee joint replacement

RESULTS (NUMBERS ANALYSED) AND RISK OF BIAS FOR COMPARISON: REGIONAL ANAESTHESIA WITH NERVE BLOCK AND LOCAL INFILTRATION ANALGESIA (DURING OR AFTER SURGERY) versus REGIONAL ANAESTHESIA WITH NERVE BLOCK

Protocol outcome 1: Postoperative pain at within 30 days

- Actual outcome: Pain at Postoperative day 1; Group 1: mean 3 (SD 2.1); n=51, Group 2: mean 3.9 (SD 2.3); n=53; VAS 0-10 Top=High is poor outcome

Risk of bias: All domain - High, Selection - High, Blinding - Low, Incomplete outcome data - Low, Outcome reporting - Low, Measurement - Low, Crossover - Low, Subgroups - Low; Indirectness of outcome: No indirectness; Baseline details: ASA not detailed; Group 1 Number missing: 3, Reason: Received general anaesthesia: Group 2 Number missing: 2, Reason: Received general anaesthesia

Protocol outcome 2: Postoperative use of analgesia at as reported

- Actual outcome: Total opioid consumption at Postoperative day 3; Group 1: mean 98 mg (SD 62); n=51, Group 2: mean 131 mg (SD 74); n=53 Risk of bias: All domain - High, Selection - High, Blinding - Low, Incomplete outcome data - Low, Outcome reporting - Low, Measurement - Low, Crossover - Low, Subgroups - Low; Indirectness of outcome: No indirectness : Baseline details: ASA not detailed; Group 1 Number missing: 3, Reason: Received general anaesthesia: Group 2 Number missing: 2, Reason: Received general anaesthesia

Protocol outcome 3: Length of stay at .

- Actual outcome: Length of stay at .; Group 1: mean 2.5 days (SD 2.1); n=51, Group 2: mean 2.9 days (SD 1.5); n=53
Risk of bias: All domain - High, Selection - High, Blinding - Low, Incomplete outcome data - Low, Outcome reporting - Low, Measurement - Low,
Crossover - Low, Subgroups - Low; Indirectness of outcome: No indirectness; Baseline details: ASA not detailed; Group 1 Number missing: 3, Reason:
Received general anaesthesia; Group 2 Number missing: 2, Reason: Received general anaesthesia

RESULTS (NUMBERS ANALYSED) AND RISK OF BIAS FOR COMPARISON: REGIONAL ANAESTHESIA WITH NERVE BLOCK AND LOCAL INFILTRATION ANALGESIA (DURING OR AFTER SURGERY) versus REGIONAL ANAESTHESIA WITH LOCAL INFILTRATION ANALGESIA (DURING OR AFTER SURGERY)

Protocol outcome 1: Postoperative pain at within 30 days

- Actual outcome: Pain at Postoperative day 1; Group 1: mean 3 (SD 2.1); n=51, Group 2: mean 3.8 (SD 2.4); n=51; VAS 0-10 Top=High is poor outcome

Risk of bias: All domain - High, Selection - High, Blinding - Low, Incomplete outcome data - Low, Outcome reporting - Low, Measurement - Low, Crossover - Low, Subgroups - Low; Indirectness of outcome: No indirectness; Baseline details: ASA not detailed; Group 1 Number missing: 2, Reason: Received general anaesthesia; Group 2 Number missing: 2, Reason: Received general anaesthesia

Protocol outcome 2: Postoperative use of analgesia at as reported

- Actual outcome: Total opioid consumption at Postoperative day 3; Group 1: mean 98 mg (SD 62); n=51, Group 2: mean 100 mg (SD 62); n=51 Risk of bias: All domain - High, Selection - High, Blinding - Low, Incomplete outcome data - Low, Outcome reporting - Low, Measurement - Low, Crossover - Low, Subgroups - Low; Indirectness of outcome: No indirectness; Baseline details: ASA not detailed; Group 1 Number missing: 2, Reason: Received general anaesthesia; Group 2 Number missing: 2, Reason: Received general anaesthesia

Protocol outcome 3: Length of stay at .

- Actual outcome: Length of stay at .; Group 1: mean 2.5 days (SD 2.1); n=51, Group 2: mean 2.5 days (SD 1.2); n=51
Risk of bias: All domain - High, Selection - High, Blinding - Low, Incomplete outcome data - Low, Outcome reporting - Low, Measurement - Low,
Crossover - Low, Subgroups - Low; Indirectness of outcome: No indirectness; Baseline details: ASA not detailed; Group 1 Number missing: 2, Reason:
Received general anaesthesia; Group 2 Number missing: 2, Reason: Received general anaesthesia

RESULTS (NUMBERS ANALYSED) AND RISK OF BIAS FOR COMPARISON: REGIONAL ANAESTHESIA WITH LOCAL INFILTRATION ANALGESIA (DURING OR AFTER SURGERY) versus REGIONAL ANAESTHESIA WITH NERVE BLOCK

Protocol outcome 1: Postoperative pain at within 30 days

- Actual outcome: Pain at Postoperative day 1; Group 1: mean 3.8 (SD 2.4); n=51, Group 2: mean 3.9 (SD 2.3); n=53; VAS 0-10 Top=High is poor outcome

Risk of bias: All domain - High, Selection - High, Blinding - Low, Incomplete outcome data - Low, Outcome reporting - Low, Measurement - Low, Crossover - Low, Subgroups - Low; Indirectness of outcome: No indirectness; Baseline details: ASA not detailed; Group 1 Number missing: 3, Reason:

Received general anaesthesia; Group 2 Number missing: 2, Reason: Received general anaesthesia

Protocol outcome 2: Postoperative use of analgesia at as reported

- Actual outcome: Total opioid consumption at Postoperative day 3; Group 1: mean 100 mg (SD 62); n=51, Group 2: mean 131 mg (SD 74); n=53 Risk of bias: All domain - High, Selection - High, Blinding - Low, Incomplete outcome data - Low, Outcome reporting - Low, Measurement - Low, Crossover - Low, Subgroups - Low; Indirectness of outcome: No indirectness; Baseline details: ASA not detailed; Group 1 Number missing: 3, Reason: Received general anaesthesia; Group 2 Number missing: 2, Reason: Received general anaesthesia

Protocol outcome 3: Length of stay at .

- Actual outcome: Length of stay at .; Group 1: mean 2.5 days (SD 1.2); n=51, Group 2: mean 2.9 days (SD 1.5); n=53
Risk of bias: All domain - High, Selection - High, Blinding - Low, Incomplete outcome data - Low, Outcome reporting - Low, Measurement - Low,
Crossover - Low, Subgroups - Low; Indirectness of outcome: No indirectness; Baseline details: ASA not detailed; Group 1 Number missing: 3, Reason:
Received general anaesthesia; Group 2 Number missing: 2, Reason: Received general anaesthesia

Protocol outcomes not reported by the study

Mortality at within 90 days; Quality of life at within 30 days; Postoperative neurocognitive decline at within 30 days; Thromboembolic complications at within 90 days; Hospital readmissions at within 30 days; Nausea at within 30 days; Mobilisation within 24 hours after surgery at .

Study	Han 2007 ⁹⁵
Study type	RCT (Patient randomised; Parallel)
Number of studies (number of participants)	1 (n=90)
Countries and setting	Conducted in South Korea
Line of therapy	Not applicable
Duration of study	Intervention + follow up: Surgery and 48 hours follow-up
Method of assessment of guideline condition	Adequate method of assessment/diagnosis
Stratum	Overall
Subgroup analysis within study	Not applicable
Inclusion criteria	People scheduled for primary TKA
Exclusion criteria	Over 80 years old, body weight over 100kg, ASA IV and higher, alcohol of narcotics abuse, hypersensitivity to morphine or local anaesthesia.
Recruitment/selection of patients	December 2005 to February 2006.
Age, gender and ethnicity	Age - Mean (range): 69 (58-78), 68 (52-79), 67 (52-78). Gender (M:F): 12/78. Ethnicity: Not detailed
Further population details	1. Age: Mixed 2. ASA grade: ASA grade I or II (I-II).
Indirectness of population	No indirectness
Interventions	(n=30) Intervention 1: Regional - Regional anaesthesia with local infiltration analgesia (during or after surgery). Spinal anaesthesia using tetracaine. LIA using ropivacaine, epinephrine and morphine injected into 10 different areas around the synovium. Duration Surgery and 24 hours PCA. Concurrent medication/care: PCA via epidural infusion pump using ropivacaine, sufentanyl, nalaxone and saline. Indirectness: Serious indirectness; Indirectness comment: Included morphine in LIA on top of local anaesthetics (n=30) Intervention 2: Regional - Regional anaesthesia with local infiltration analgesia (during or after surgery). Spinal anaesthesia using tetracaine. LIA using ropivacaine and epinephrine injected into 10 different areas around the synovium. Duration Surgery and 24 hours PCA. Concurrent medication/care: PCA via epidural infusion pump using ropivacaine, sufentanyl, nalaxone and saline. Indirectness: No
	indirectness (n=30) Intervention 3: Regional - Regional anaesthesia. Spinal anaesthesia using tetracaine Duration Surgery and 24 hours PCA. Concurrent medication/care: PCA via epidural infusion pump using ropivacaine, sufentanyl, nalaxone and saline Indirectness: No indirectness

Funding

Funding not stated

RESULTS (NUMBERS ANALYSED) AND RISK OF BIAS FOR COMPARISON: REGIONAL ANAESTHESIA WITH LOCAL INFILTRATION ANALGESIA (DURING OR AFTER SURGERY): MORPHINE versus REGIONAL ANAESTHESIA

Protocol outcome 1: Postoperative pain at within 30 days

- Actual outcome: Pain without exercise at 2 hours after surgery; Group 1: mean 2.3 (SD 3.1); n=30, Group 2: mean 1.8 (SD 3.1); n=30; VAS 0-10 Top=High is poor outcome

Risk of bias: All domain - High, Selection - High, Blinding - Low, Incomplete outcome data - Low, Outcome reporting - Low, Measurement - Low, Crossover - Low, Subgroups - Low; Indirectness of outcome: No indirectness; Group 1 Number missing: N/A; Group 2 Number missing: N/A

Protocol outcome 2: Postoperative use of analgesia at as reported

- Actual outcome: Use of PCA at First postoperative day; Group 1: mean 29.7 mg (SD 10.6); n=30, Group 2: mean 33.8 mg (SD 7.4); n=30 Risk of bias: All domain - High, Selection - High, Blinding - Low, Incomplete outcome data - Low, Outcome reporting - Low, Measurement - Low, Crossover - Low, Subgroups - Low; Indirectness of outcome: No indirectness; Group 1 Number missing: N/A; Group 2 Number missing: N/A

Protocol outcome 3: Nausea at within 30 days

- Actual outcome: Nausea at Within 48 hours of surgery; Group 1: 14/30, Group 2: 12/30

Risk of bias: All domain - High, Selection - High, Blinding - Low, Incomplete outcome data - Low, Outcome reporting - Low, Measurement - Low, Crossover - Low, Subgroups - Low; Indirectness of outcome: No indirectness; Group 1 Number missing: N/A; Group 2 Number missing: N/A

RESULTS (NUMBERS ANALYSED) AND RISK OF BIAS FOR COMPARISON: REGIONAL ANAESTHESIA WITH LOCAL INFILTRATION ANALGESIA (DURING OR AFTER SURGERY) versus REGIONAL ANAESTHESIA

Protocol outcome 1: Postoperative pain at within 30 days

- Actual outcome: Pain without exercise at 2 hours after surgery; Group 1: mean 1.7 (SD 2.7); n=30, Group 2: mean 1.8 (SD 3.1); n=30; VAS 0-10 Top=High is poor outcome

Risk of bias: All domain - High, Selection - High, Blinding - Low, Incomplete outcome data - Low, Outcome reporting - Low, Measurement - Low, Crossover - Low, Subgroups - Low; Indirectness of outcome: No indirectness; Group 1 Number missing: N/A; Group 2 Number missing: N/A

Protocol outcome 2: Postoperative use of analgesia at as reported

- Actual outcome: Use of PCA at First postoperative day; Group 1: mean 32.7 mg (SD 11); n=30, Group 2: mean 33.8 mg (SD 7.4); n=30 Risk of bias: All domain - High, Selection - High, Blinding - Low, Incomplete outcome data - Low, Outcome reporting - Low, Measurement - Low, Crossover - Low, Subgroups - Low; Indirectness of outcome: No indirectness; Group 1 Number missing: N/A; Group 2 Number missing: N/A

Protocol outcome 3: Nausea at within 30 days

- Actual outcome: Nausea at Within 48 hours of surgery; Group 1: 12/30, Group 2: 12/30

Risk of bias: All domain - High, Selection - High, Blinding - Low, Incomplete outcome data - Low, Outcome reporting - Low, Measurement - Low,

Crossover - I	Low, 🤄	Subgroups -	Low;	Indirectness of	of outcome: I	No ind	directness ; (Group 1	Numbe	r missing:	N/A; Grou	p 2 Nui	mber missin	g: N/A

Protocol outcomes not reported by the study

Mortality at within 90 days; Quality of life at within 30 days; Postoperative neurocognitive decline at within 30 days; Thromboembolic complications at within 90 days; Hospital readmissions at within 30 days; Length of stay at .; Mobilisation within 24 hours after surgery at .

Anaesthesia for elective knee joint replacement

Joint replacement: DRAFT

FOR CONSULTATION

Study	Harsten 2013 ⁹⁸
Study type	RCT (Patient randomised; Parallel)
Number of studies (number of participants)	1 (n=120)
Countries and setting	Conducted in Sweden; Setting: Department of Orthopaedic Surgery, Ha"ssleholm Hospital, Sweden. September 2011 to June 2012
Line of therapy	Not applicable
Duration of study	Intervention + follow up: Surgery and 6 months follow-up
Method of assessment of guideline condition	Adequate method of assessment/diagnosis
Stratum	Overall
Subgroup analysis within study	Not applicable
Inclusion criteria	People with osteoarthritis undergoing TKA. Inclusion criteria: ASA I–III, able to understand the given information, Between 45 and 85 years of age,
Exclusion criteria	Previous major knee surgery to the same knee, obesity (BMI>35), rheumatoid arthritis, immunological depression, and allergy to any of the drugs used in this study, taking opioids or steroids, a history of stroke or psychiatric disease that could affect the perception of pain.
Age, gender and ethnicity	Age - Mean (SD): 68 (7) and 67 (7). Gender (M:F): 59/61. Ethnicity: Not detailed
Further population details	1. Age: Mixed 2. ASA grade: Mixed (I-III).
Indirectness of population	No indirectness

Interventions	(n=60) Intervention 1: Regional - Regional anaesthesia with local infiltration analgesia (during or after surgery). Spinal anaesthesia using bupivacaine. Towards the end of surgery, all subjects received infiltration of local anaesthetic (epinephrine and ropivacaine) in the perisurgical area. Duration Surgery in hospital period. Concurrent medication/care: Light sedation using propofol during surgery. Patient controlled analgesia (PCA) delivering IV morphine used for for postoperative pain medication during the first postoperative 24 h Indirectness: No indirectness (n=60) Intervention 2: General - General anaesthesia with local infiltration analgesia (during or after procedure). General anaesthesia via target controlled infusion (TCI) with propofol and remifentanil. Towards the end of surgery, all subjects received infiltration of local anaesthetic (epinephrine and ropivacaine) in the perisurgical area. Duration Surgery in hospital period. Concurrent medication/care: Patient controlled analgesia (PCA) delivering IV morphine used for for postoperative pain medication during the first postoperative 24 h Indirectness: No indirectness
Funding	Academic or government funding (The study was supported with institutional grants.

RESULTS (NUMBERS ANALYSED) AND RISK OF BIAS FOR COMPARISON: REGIONAL ANAESTHESIA WITH LOCAL INFILTRATION ANALGESIA (DURING OR AFTER SURGERY) versus GENERAL ANAESTHESIA WITH LOCAL INFILTRATION ANALGESIA (DURING OR AFTER PROCEDURE)

Protocol outcome 1: Thromboembolic complications at within 90 days

- Actual outcome: Pulmonary embolism at Unclear; Group 1: 1/60, Group 2: 1/60

Risk of bias: All domain - High, Selection - High, Blinding - Low, Incomplete outcome data - Low, Outcome reporting - Low, Measurement - Low, Crossover - Low, Subgroups - Low; Indirectness of outcome: No indirectness; Baseline details: Regional group had slightly worse ASA ratings; Group 1 Number missing: ; Group 2 Number missing:

Protocol outcome 2: Length of stay at .

- Actual outcome: Length of stay at .; Group 1: mean 52 hours (SD 9.74); n=60, Group 2: mean 46 hours (SD 9.74); n=60
Risk of bias: All domain - High, Selection - High, Blinding - Low, Incomplete outcome data - Low, Outcome reporting - Low, Measurement - Low,
Crossover - Low, Subgroups - Low; Indirectness of outcome: No indirectness; Baseline details: Regional group had slightly worse ASA ratings; Group 1
Number missing: ; Group 2 Number missing:

Protocol outcome 3: Nausea at within 30 days

- Actual outcome: Nausea at Morning on day after surgery; Group 1: 0/60, Group 2: 17/60
Risk of bias: All domain - High, Selection - High, Blinding - Low, Incomplete outcome data - Low, Outcome reporting - Low, Measurement - Low,
Crossover - Low, Subgroups - Low; Indirectness of outcome: No indirectness; Baseline details: Regional group had slightly worse ASA ratings; Group 1
Number missing: ; Group 2 Number missing:

- Actual outcome: Nausea at Afternoon on day after surgery; Group 1: 0/60, Group 2: 0/60 Risk of bias: All domain - High, Selection - High, Blinding - Low, Incomplete outcome data - Low, Outcome reporting - Low, Measurement - Low, Crossover - Low, Subgroups - Low; Indirectness of outcome: No indirectness; Baseline details: Regional group had slightly worse ASA ratings; Group 1 Number missing: ; Group 2 Number missing:

Protocol outcome 4: Mobilisation within 24 hours after surgery at .

- Actual outcome: Able to walk 5 metres at 24 hours after surgery; Group 1: 59/60, Group 2: 60/60 Risk of bias: All domain - High, Selection - High, Blinding - Low, Incomplete outcome data - Low, Outcome reporting - Low, Measurement - Low, Crossover - Low, Subgroups - Low; Indirectness of outcome: No indirectness; Baseline details: Regional group had slightly worse ASA ratings; Group 1 Number missing: ; Group 2 Number missing:

Protocol outcomes not reported by the study

Mortality at within 90 days; Quality of life at within 30 days; Postoperative pain at within 30 days; Postoperative neurocognitive decline at within 30 days; Hospital readmissions at within 30 days; Postoperative use of analgesia at as reported

Anaesthesia for elective knee joint replacement

FOR

CONSULTATION

Study	Hinarejos 2016 ¹⁰⁴
Study type	RCT (Patient randomised; Parallel)
Number of studies (number of participants)	1 (n=101)
Countries and setting	Conducted in Spain
Line of therapy	Not applicable
Duration of study	Intervention + follow up: Surgery and 6 months follow-up
Method of assessment of guideline condition	Adequate method of assessment/diagnosis
Stratum	Overall
Subgroup analysis within study	Not applicable
Inclusion criteria	People with knee osteoarthritis who are 40-85 years old.
Exclusion criteria	Allergy to study medications, contraindications to or failure of spinal anaesthesia, psychiatric disease, polyneuropathy, weight under 60kg, treatment with skin patches of morphic derivatives, treatment with antiarrhythmic drugs class III, treatment with portent CYP1A2 inhibitors, no withdrawal of NSAIDs or corticosteroids 24 hours before surgery, known drug or alcohol abuse, inflammatory arthritis, previous major surgery on operated knee.
Recruitment/selection of patients	September 2013 to June 2014.
Age, gender and ethnicity	Age - Mean (SD): 72 (7). Gender (M:F): 25/75. Ethnicity: Not detailed
Further population details	1. Age: Mixed 2. ASA grade: Not stated / Unclear
Indirectness of population	No indirectness
Interventions	(n=51) Intervention 1: Regional - Regional anaesthesia with local infiltration analgesia (during or after surgery). Spinal anaesthesia using bupivacaine. LIA using ropivacaine, epinephrine, and ketorolac in the soft tissues around the join before closure Duration Surgery and in-hospital period Concurrent medication/care: Intraoperative conscious sedation not restricted. Femoral and sciatic nerve blocks postoperatively using bupivacaine and adrenaline. Postoperative analgesia via paracetamol and dexketoprofen. Rescue medication using tramadol or morphine where required Indirectness: No indirectness
	(n=50) Intervention 2: Regional - Regional anaesthesia. Spinal anaesthesia using bupivacaine Duration Surgery and in-hospital period Concurrent medication/care: Intraoperative conscious sedation not restricted. Femoral and sciatic nerve blocks postoperatively using bupivacaine and adrenaline. Postoperative analgesia via paracetamol and dexketoprofen. Rescue medication using tramadol or

	morphine where required Indirectness: No indirectness
Funding	Funding not stated (It was stated that the authors had no conflicts of interest)

RESULTS (NUMBERS ANALYSED) AND RISK OF BIAS FOR COMPARISON: REGIONAL ANAESTHESIA WITH LOCAL INFILTRATION ANALGESIA (DURING OR AFTER SURGERY) versus REGIONAL ANAESTHESIA

Anaesthesia for elective knee joint replacement

FOR

CONSULTATION

Protocol outcome 1: Thromboembolic complications at within 90 days

- Actual outcome: Pulmonary embolism at Postoperative period; Group 1: 0/50, Group 2: 1/50

Risk of bias: All domain - High, Selection - High, Blinding - Low, Incomplete outcome data - Low, Outcome reporting - Low, Measurement - Low, Crossover - Low, Subgroups - Low; Indirectness of outcome: No indirectness; Baseline details: Unclear about distribution of ASA scores; Group 1 Number missing: 1; Group 2 Number missing: 0

Protocol outcome 2: Hospital readmissions at within 30 days

- Actual outcome: Stiffness requiring arthroscopic arthrolysis at Postoperative period; Group 1: 0/50, Group 2: 2/50 Risk of bias: All domain - High, Selection - High, Blinding - Low, Incomplete outcome data - Low, Outcome reporting - Low, Measurement - Low, Crossover - Low, Subgroups - Low; Indirectness of outcome: No indirectness; Baseline details: Unclear about distribution of ASA scores; Group 1 Number missing: 1; Group 2 Number missing: 0

Protocol outcome 3: Postoperative use of analgesia at as reported

- Actual outcome: Morphine used as rescue medication at On postoperative day 1; Group 1: 18/50, Group 2: 23/50 Risk of bias: All domain - High, Selection - High, Blinding - Low, Incomplete outcome data - Low, Outcome reporting - Low, Measurement - Low, Crossover - Low, Subgroups - Low; Indirectness of outcome: No indirectness; Baseline details: Unclear about distribution of ASA scores; Group 1 Number missing: 1; Group 2 Number missing: 0

Protocol outcomes not reported by the Mortality at within 90 days; Quality of life at within 30 days; Postoperative pain at within 30 days; Postoperative neurocognitive decline at within 30 days; Length of stay at .; Nausea at within 30 days; study Mobilisation within 24 hours after surgery at .

Study	Kastelik 2019 ¹³⁴			
Study type	RCT (Patient randomised; Parallel)			
Number of studies (number of participants)	1 (n=40)			
Countries and setting	Conducted in Germany; Setting: Charite – Universitatsmedizin Berlin, Campus Charite Mitte, Germany			
Line of therapy	Not applicable			
Duration of study	Intervention + follow up: Surgery with 5 days follow-up			
Method of assessment of guideline condition	Adequate method of assessment/diagnosis			
Stratum	Overall			
Subgroup analysis within study	Not applicable			
Inclusion criteria	Adults undergoing elective, primary TKA under general anaesthesia			
Exclusion criteria	Heart insufficiency, liver insufficiency, evidence of diabetic polyneuropathy, severe obesity, pregnancy, patients in police custody, participation in another interventional RCT, chronic opioid therapy for more than 3 months before scheduled surgery and allergy to any of the medications required for anaesthesia.			
Age, gender and ethnicity	Age - Mean (SD): 66.6 (10). Gender (M:F): 23/17. Ethnicity: Not detailed			
Further population details	1. Age: Not stated / Unclear 2. ASA grade: Mixed (I-III).			
Indirectness of population	No indirectness			
Interventions	(n=20) Intervention 1: General - General anaesthesia with nerve block. Single shot sciatic nerve block using ropivacaine and adductor canal block using prilocaine. General anaesthesia was maintained with propofol or sevoflurane and bolus doses of fentanyl or continuous administration of remifentanil depending on the person's requirements in accordance with the local SOP Duration Surgery and until hospital discharge. Concurrent medication/care: Patient-controlled analgesia device was programmed and connected to the saphenous nerve catheter in the postanaesthesia care unit for postoperative pain management (ropivacaine 0.2%, infusion at 6 ml with lock-out time 30 min, 4 ml bolus dose on demand). Postoperatively, all people were treated for pain with oral tramadol (sustained release) 100mg twice daily with acute rescue pain medication of oral morphine 10mg (maximum six times a day). In addition, all people received combined cyclo-oxygenase inhibition with oral ibuprofen 600mg three times daily and dipyrone 1000mg three times daily. Rescue adductor canal catheter placement was available in LIA patients with insufficient pain control Indirectness: No indirectness			
	(n=20) Intervention 2: General - General anaesthesia with local infiltration analgesia (during or after procedure). General anaesthesia was maintained with propofol or sevoflurane and bolus doses of fentanyl or continuous administration of remifentanil depending on the person's requirements in accordance with the local SOP. Periarticular infiltration with local anaesthetics around knee joint capsule including the posterior			

	=
	Sill
,	ounded
	C
	AOUCE
(Silling
	Ouplect

	joint structures, periarticular soft tissue and subcutaneous soft tissue. Infiltration was performed after the implantation of the femoral and tibial component before positioning the liner following a routinely used protocol with 150 ml of ropivacaine Duration Surgery and until hospital discharge. Concurrent medication/care: Patient-controlled analgesia device was programmed and connected to the saphenous nerve catheter in the postanaesthesia care unit for postoperative pain management (ropivacaine 0.2%, infusion at 6 ml with lock-out time 30 min, 4 ml bolus dose on demand). Postoperatively, all people were treated for pain with oral tramadol (sustained release) 100mg twice daily with acute rescue pain medication of oral morphine 10mg (maximum six times a day). In addition, all people received combined cyclooxygenase inhibition with oral ibuprofen 600mg three times daily and dipyrone 1000mg three times daily. Rescue adductor canal catheter placement was available in LIA patients with insufficient pain control Indirectness: No indirectness
Funding	No funding (Financial support and sponsorship: none)

RESULTS (NUMBERS ANALYSED) AND RISK OF BIAS FOR COMPARISON: GENERAL ANAESTHESIA WITH LOCAL INFILTRATION ANALGESIA (DURING OR AFTER PROCEDURE) versus GENERAL ANAESTHESIA WITH NERVE BLOCK

Protocol outcome 1: Length of stay at .

- Actual outcome: Time to discharge at .; Group 1: mean 6.2 days (SD 0.5); n=20, Group 2: mean 6.3 days (SD 0.7); n=20 Risk of bias: All domain - Low, Selection - Low, Blinding - Low, Incomplete outcome data - Low, Outcome reporting - Low, Measurement - Low, Crossover
- Low, Subgroups Low; Indirectness of outcome: No indirectness; Group 1 Number missing:; Group 2 Number missing:

Protocol outcome 2: Mobilisation within 24 hours after surgery at .

- Actual outcome: Mobilised at 31 hours after surgery; Group 1: 20/20, Group 2: 20/20
- Risk of bias: All domain Low, Selection Low, Blinding Low, Incomplete outcome data Low, Outcome reporting Low, Measurement Low, Crossover
- Low, Subgroups Low; Indirectness of outcome: No indirectness; Group 1 Number missing: ; Group 2 Number missing:

Protocol outcomes not reported by the study

Mortality at within 90 days; Quality of life at within 30 days; Postoperative pain at within 30 days; Postoperative neurocognitive decline at within 30 days; Thromboembolic complications at within 90 days; Hospital readmissions at within 30 days days; Postoperative use of analgesia at as reported; Nausea at within 30 days days

Anaesthesia for elective knee joint replacement

FOR

CONSULTATION

Study	Kayupov 2018 ¹³⁵
Study type	RCT (Patient randomised; Parallel)
Number of studies (number of participants)	1 (n=145)
Countries and setting	Conducted in USA
Line of therapy	Not applicable
Duration of study	Intervention + follow up: Surgery until discharge
Method of assessment of guideline condition	Adequate method of assessment/diagnosis
Stratum	Overall
Subgroup analysis within study	Not applicable
Inclusion criteria	People with osteoarthritis who are scheduled to undergo primary unilateral TKA
Exclusion criteria	BMI>40, history of drug or alcohol abuse, taking opioids for pain medications for longer than 6 months, contraindication to spinal or general anaesthesia, not able to ambulate at baseline.
Recruitment/selection of patients	January 2015 to March 2016.
Age, gender and ethnicity	Age - Mean (SD): 64, 63, 60. Gender (M:F): 67/65. Ethnicity: Not detailed
Further population details	1. Age: Mixed 2. ASA grade: Not stated / Unclear
Indirectness of population	No indirectness
Interventions	(n=46) Intervention 1: Regional - Regional anaesthesia with nerve block. Spinal anaesthetic. Continuous adductor canal block (CACB). Duration Surgery until discharge. Concurrent medication/care: Premedication: celecoxib, pregabalin, scopolamine transdermal patch. Intraoperatively people received dexamethasone, ketorolac, acetaminophen, and ondansetron. Postoperative medication: oxycontin, hydrocodone/acetaminophen, celecoxib, and pregabalin Indirectness: No indirectness
	(n=48) Intervention 2: General - General anaesthesia with nerve block. General anaesthesia. Continuous adductor canal block (CACB) . Duration Surgery until discharge. Concurrent medication/care: Premedication: celecoxib, pregabalin, scopolamine transdermal patch. Intraoperatively people received dexamethasone, ketorolac, acetaminophen, and ondansetron. Postoperative medication: oxycontin, hydrocodone/acetaminophen, celecoxib, and pregabalin Indirectness: No indirectness
	(n=51) Intervention 3: Regional - Regional anaesthesia. Combined spinal/epidural anaesthesia. Duration Surgery until discharge. Concurrent medication/care: Premedication: celecoxib, pregabalin, scopolamine transdermal patch. Intraoperatively people received dexamethasone, ketorolac, acetaminophen, and ondansetron. Postoperative medication: oxycontin, hydrocodone/acetaminophen, celecoxib, and pregabalin.

	. Indirectness: No indirectness
Funding	Academic or government funding ("Departmental funding")

RESULTS (NUMBERS ANALYSED) AND RISK OF BIAS FOR COMPARISON: REGIONAL ANAESTHESIA WITH NERVE BLOCK versus GENERAL ANAESTHESIA WITH NERVE BLOCK

Protocol outcome 1: Postoperative pain at within 30 days

- Actual outcome: Pain at Postoperative day 1; Group 1: mean 2.9 (SD 1.8); n=41, Group 2: mean 3.3 (SD 2.2); n=47; Defence and Veterans Pain Rating Scale 0-10 Top=High is poor outcome

Risk of bias: All domain - Low, Selection - Low, Blinding - Low, Incomplete outcome data - Low, Outcome reporting - Low, Measurement - Low, Crossover - Low, Subgroups - Low; Indirectness of outcome: No indirectness; Group 1 Number missing: 5; Group 2 Number missing: 1

Protocol outcome 2: Length of stay at .

- Actual outcome: Length of stay at .; Group 1: mean 51 hours (SD 16.28); n=41, Group 2: mean 53 hours (SD 37.57); n=47
Risk of bias: All domain - Low, Selection - Low, Blinding - Low, Incomplete outcome data - Low, Outcome reporting - Low, Measurement - Low, Crossover - Low, Subgroups - Low; Indirectness of outcome: No indirectness; Group 1 Number missing: 5; Group 2 Number missing: 1

Protocol outcome 3: Mobilisation within 24 hours after surgery at .

- Actual outcome: Ambulation distance at Postoperative day 1; Group 1: mean 235 feet (SD 142); n=41, Group 2: mean 218 feet (SD 126); n=47 Risk of bias: All domain - High, Selection - Low, Blinding - High, Incomplete outcome data - Low, Outcome reporting - Low, Measurement - Low, Crossover - Low, Subgroups - Low; Indirectness of outcome: No indirectness; Group 1 Number missing: 5; Group 2 Number missing: 1

RESULTS (NUMBERS ANALYSED) AND RISK OF BIAS FOR COMPARISON: REGIONAL ANAESTHESIA WITH NERVE BLOCK versus REGIONAL ANAESTHESIA

Protocol outcome 1: Postoperative pain at within 30 days

- Actual outcome: Pain at Postoperative day 1; Group 1: mean 2.9 (SD 1.8); n=41, Group 2: mean 4.1 (SD 2.5); n=44; Defence and Veterans Pain Rating Scale 0-10 Top=High is poor outcome

Risk of bias: All domain - Low, Selection - Low, Blinding - Low, Incomplete outcome data - Low, Outcome reporting - Low, Measurement - Low, Crossover - Low, Subgroups - Low; Indirectness of outcome: No indirectness; Group 1 Number missing: 5; Group 2 Number missing: 7

Protocol outcome 2: Length of stay at .

- Actual outcome: Length of stay at .; Group 1: mean 51 hours (SD 16.28); n=41, Group 2: mean 59 hours (SD 23.32); n=44
Risk of bias: All domain - Low, Selection - Low, Blinding - Low, Incomplete outcome data - Low, Outcome reporting - Low, Measurement - Low, Crossover - Low, Subgroups - Low; Indirectness of outcome: No indirectness; Group 1 Number missing: 5; Group 2 Number missing: 7

Protocol outcome 3: Mobilisation within 24 hours after surgery at .

- Actual outcome: Ambulation distance at Postoperative day 1; Group 1: mean 235 feet (SD 142); n=41, Group 2: mean 146 feet (SD 116); n=44 Risk of bias: All domain - High, Selection - Low, Blinding - High, Incomplete outcome data - Low, Outcome reporting - Low, Measurement - Low, Crossover - Low, Subgroups - Low; Indirectness of outcome: No indirectness; Group 1 Number missing: 5; Group 2 Number missing: 7

RESULTS (NUMBERS ANALYSED) AND RISK OF BIAS FOR COMPARISON: REGIONAL ANAESTHESIA versus GENERAL ANAESTHESIA WITH NERVE BLOCK

Protocol outcome 1: Postoperative pain at within 30 days

- Actual outcome: Pain at Postoperative day 1; Group 1: mean 4.1 (SD 2.5); n=44, Group 2: mean 3.3 (SD 2.2); n=47; Defence and Veterans Pain Rating Scale 0-10 Top=High is poor outcome

Risk of bias: All domain - Very high, Selection - Low, Blinding - High, Incomplete outcome data - High, Outcome reporting - Low, Measurement - Low, Crossover - Low, Subgroups - Low; Indirectness of outcome: No indirectness; Group 1 Number missing: 7; Group 2 Number missing: 1

Protocol outcome 2: Length of stay at .

- Actual outcome: Length of stay at .; Group 1: mean 59 hours (SD 23.32); n=44, Group 2: mean 53 hours (SD 37.57); n=47
Risk of bias: All domain - High, Selection - Low, Blinding - Low, Incomplete outcome data - High, Outcome reporting - Low, Measurement - Low, Crossover - Low, Subgroups - Low; Indirectness of outcome: No indirectness; Group 1 Number missing: 7; Group 2 Number missing: 1

Protocol outcome 3: Mobilisation within 24 hours after surgery at .

- Actual outcome: Ambulation distance at Postoperative day 1; Group 1: mean 146 feet (SD 116); n=44, Group 2: mean 235 feet (SD 142); n=41 Risk of bias: All domain - Very high, Selection - Low, Blinding - High, Incomplete outcome data - High, Outcome reporting - Low, Measurement - Low, Crossover - Low, Subgroups - Low; Indirectness of outcome: No indirectness; Group 1 Number missing: 7; Group 2 Number missing: 1

Protocol outcomes not reported by the study

Mortality at within 90 days; Quality of life at within 30 days; Postoperative neurocognitive decline at within 30 days; Thromboembolic complications at within 90 days; Hospital readmissions at within 30 days; Postoperative use of analgesia at as reported; Nausea at within 30 days

Study	Kim 2018 ¹³⁹
Study type	RCT (Patient randomised; Parallel)
Number of studies (number of participants)	1 (n=86)
Countries and setting	Conducted in USA; Setting: Single centre study.
Line of therapy	Not applicable
Duration of study	Intervention + follow up: Surgery with follow-up until discharge
Method of assessment of guideline condition	Adequate method of assessment/diagnosis
Stratum	Overall
Subgroup analysis within study	Not applicable
Inclusion criteria	Adults, 80 years old or younger, with osteoarthritis who are scheduled for primary unilateral TKA. People must be able to speak English.
Exclusion criteria	Inability to follow study protocol, hepatic or renal insufficiency, scheduled for general anaesthesia, allergy or intolerance to any study medications, BMI >40, diabetes, ASA class IV, chronic gabapentin or pregabalin use, chronic opioid use, severe vagus deformity and flexion contracture.
Recruitment/selection of patients	March to October 2017.
Age, gender and ethnicity	Age - Mean (SD): 67 (8) and 68 (7). Gender (M:F): 33/53. Ethnicity: Not detailed
Further population details	1. Age: Mixed 2. ASA grade: Mixed (I-III).
Indirectness of population	No indirectness
Interventions	(n=43) Intervention 1: Regional - Regional anaesthesia with nerve block and local infiltration analgesia (during or after surgery). Combined spinal epidural anaesthetic using mepivacaine. LIA using bupivacaine, epinephrine, methylprednisoline, cefazolin, and saline. This was injected at 2 times during the surgery. ACB and IPACK blocks using bupivacaine Duration Surgery until discharge. Concurrent medication/care: Peroperative: meloxicam and oxycodone. Sedation via midazolam and propofol. Fentanyl given at anesthesiologist's discretion Indirectness: No indirectness
	(n=43) Intervention 2: Regional - Regional anaesthesia with local infiltration analgesia (during or after surgery). Combined spinal epidural anaesthetic using mepivacaine. LIA using bupivacaine, epinephrine, methylprednisoline, cefazolin, and saline. This was injected at 2 times during the surgery Duration Surgery until discharge. Concurrent medication/care: Peroperative: meloxicam and oxycodone. Sedation via midazolam and propofol. Fentanyl given at anesthesiologist's discretion Indirectness: No indirectness
Funding	Funding not stated (It was stated that authors had no conflicts of interest)

RESULTS (NUMBERS ANALYSED) AND RISK OF BIAS FOR COMPARISON: REGIONAL ANAESTHESIA WITH NERVE BLOCK AND LOCAL INFILTRATION ANALGESIA (DURING OR AFTER SURGERY) versus REGIONAL ANAESTHESIA WITH LOCAL INFILTRATION ANALGESIA (DURING OR AFTER SURGERY)

Protocol outcome 1: Postoperative pain at within 30 days

- Actual outcome: Pain at rest at Postoperative day 0; Group 1: mean 0.8 (SD 1.1); n=43, Group 2: mean 3.5 (SD 2.4); n=43; Numerical Rating Scale 0-10 Top=High is poor outcome

Risk of bias: All domain - Low, Selection - Low, Blinding - Low, Incomplete outcome data - Low, Outcome reporting - Low, Measurement - Low, Crossover - Low, Subgroups - Low; Indirectness of outcome: No indirectness; Group 1 Number missing; Group 2 Number missing:

Protocol outcome 2: Postoperative use of analgesia at as reported

- Actual outcome: Total opioid consumption at 0-24 hours after surgery; Group 1: mean 40.6 mg (SD 32.1); n=43, Group 2: mean 69.1 mg (SD 79.9); n=43 Risk of bias: All domain - Low, Selection - Low, Blinding - Low, Incomplete outcome data - Low, Outcome reporting - Low, Measurement - Low, Crossover - Low, Subgroups - Low; Indirectness of outcome: No indirectness; Group 1 Number missing: ; Group 2 Number missing:

Protocol outcome 3: Mobilisation within 24 hours after surgery at .

- Actual outcome: Distance walked at Postoperative day 1; Group 1: mean 87.7 feet (SD 46.2); n=43, Group 2: mean 81.1 feet (SD 61); n=42 Risk of bias: All domain - Low, Selection - Low, Blinding - Low, Incomplete outcome data - Low, Outcome reporting - Low, Measurement - Low, Crossover - Low, Subgroups - Low; Indirectness of outcome: No indirectness; Group 1 Number missing: ; Group 2 Number missing: 1, Reason: Unclear

Protocol outcomes not reported by the study

Mortality at within 90 days; Quality of life at within 30 days; Postoperative neurocognitive decline at within 30 days; Thromboembolic complications at within 90 days; Hospital readmissions at within 30 days; Length of stay at .: Nausea at within 30 days

Study	Mcnamee 2001 ¹⁷⁶
Study type	RCT (Patient randomised; Parallel)
Number of studies (number of participants)	1 (n=75)
Countries and setting	Conducted in United Kingdom
Line of therapy	Not applicable
Duration of study	Intervention + follow up: Surgery and in hospital period
Method of assessment of guideline condition	Adequate method of assessment/diagnosis
Stratum	Overall
Subgroup analysis within study	Not applicable
Inclusion criteria	Adults under 86 years of age, from 40kg-95kg, no contraindications to regional anaesthesia and ASA I-III scheduled to undergo primary unilateral TKA.
Exclusion criteria	Not detailed
Age, gender and ethnicity	Age - Mean (range): 70 (54-84), 69 (58-83), 68 (47-83). Gender (M:F): 26/48. Ethnicity: Not detailed
Further population details	1. Age: Mixed 2. ASA grade: Mixed (I-III).
Indirectness of population	No indirectness
Interventions	(n=25) Intervention 1: Regional - Regional anaesthesia. Spinal anaesthesia using bupivacaine. Nerve blockade area dressed and prepared appropriately though no nerve block used Duration Surgery and hospital period Concurrent medication/care: Premedicated with diazepam. Propofol used for sedation. Postoperative PCA with morphine utilised Indirectness: No indirectness
	(n=25) Intervention 2: Regional - Regional anaesthesia with nerve block. Spinal anaesthesia using bupivacaine. Femoral and sciatic nerve block using bupivacaine. Duration Surgery and hospital period. Concurrent medication/care: Premedicated with diazepam. Propofol used for sedation. Postoperative PCA with morphine utilised. Indirectness: No indirectness
	(n=25) Intervention 3: Regional - Regional anaesthesia with nerve block. Spinal anaesthesia using bupivacaine. Femoral and sciatic nerve block using bupivacaine. Duration Surgery and hospital period. Concurrent medication/care: Premedicated with diazepam. Propofol used for sedation. Postoperative PCA with morphine utilised. Indirectness: No indirectness
Funding	Funding not stated

Protocol outcomes not reported by the	
study	

Mortality at within 90 days; Quality of life at within 30 days; Postoperative pain at within 30 days; Postoperative neurocognitive decline at within 30 days; Thromboembolic complications at within 90 days; Hospital readmissions at within 30 days; Postoperative use of analgesia at as reported; Length of stay at .; Nausea at within 30 days; Mobilisation within 24 hours after surgery at .

Anaesthesia for elective knee joint replacement

Joint replacement: DRAFT

Study	Milani 2015 ¹⁸¹
Study type	RCT (Patient randomised; Parallel)
Number of studies (number of participants)	1 (n=64)
Countries and setting	Conducted in Italy
Line of therapy	Not applicable
Duration of study	Intervention + follow up: Surgery until discharge from hospital
Method of assessment of guideline condition	Adequate method of assessment/diagnosis: 71 (8)
Stratum	Overall
Subgroup analysis within study	Not applicable
Inclusion criteria	Adults over 60 years of age, with primary knee osteoarthritis, who are scheduled for primary unilateral TKA.
Exclusion criteria	Cognitive impairment, sensory or motor disorders in the operated limb, known allergy to study medications, history of drug abuse.
Recruitment/selection of patients	January to December 2013.
Age, gender and ethnicity	Age - Mean (SD): . Gender (M:F): Precise numbers unclear thuogh 1:2 ratio was stated. Ethnicity: Not detailed
Further population details	1. Age: 60 years or older (Over 60 years of age.). 2. ASA grade: Not stated / Unclear
Indirectness of population	No indirectness
Interventions	(n=32) Intervention 1: Regional - Regional anaesthesia with local infiltration analgesia (during or after surgery). Single shot spinal anaesthesia using bupivacaine. Periarticular ropivacaine administered before would closure. Duration Surgery until discharge. Concurrent medication/care: Oral and IV multimodal analgesia: oxycodone/naloxone prior to surgery and post surgery, methylprednisolone prior to surgery, IM ketorolac utilised when people report high pain after surgery. Indirectness: No indirectness (n=32) Intervention 2: Regional - Regional anaesthesia. Single shot spinal anaesthesia using bupivacaine. Periarticular saline administered before would closure. Duration Surgery until discharge. Concurrent medication/care: Oral and IV multimodal analgesia: oxycodone/naloxone prior to surgery and post surgery, methylprednisolone prior to surgery, IM ketorolac utilised when people report high pain after surgery. Indirectness: No indirectness
Funding	Funding not stated (It was stated that the authors have no conflicts of interest)

Protocol outcomes not reported by the	
study	

Mortality at within 90 days; Quality of life at within 30 days; Postoperative pain at within 30 days; Postoperative neurocognitive decline at within 30 days; Thromboembolic complications at within 90 days; Hospital readmissions at within 30 days; Postoperative use of analgesia at as reported; Length of stay at .; Nausea at within 30 days; Mobilisation within 24 hours after surgery at .

Anaesthesia for elective knee joint replacement

Joint replacement: DRAFT

Study	Mitchell 1991 ¹⁸⁵
Study type	RCT (Patient randomised; Parallel)
Number of studies (number of participants)	1 (n=72)
Countries and setting	Conducted in USA
Line of therapy	Not applicable
Duration of study	Intervention time: Surgery
Method of assessment of guideline condition	Adequate method of assessment/diagnosis
Stratum	Overall
Subgroup analysis within study	Not applicable
Inclusion criteria	Adults with osteoarthritis or rheumatoid arthritis who are over 40 years of age and scheduled for primary TKA. They must have normal haematological, renal and nutritional parameters.
Exclusion criteria	Previous surgery to the affected knee, malignancy, history of DVT or PE.
Recruitment/selection of patients	January 1987 to June 1988. Consecutive patients.
Age, gender and ethnicity	Age - Mean (range): 64 (38-84). Gender (M:F): 45/27. Ethnicity: Not detailed
Further population details	1. Age: Mixed 2. ASA grade: Not stated / Unclear
Indirectness of population	No indirectness
Interventions	(n=34) Intervention 1: Regional - Regional anaesthesia. Epidural anaesthesia Duration Surgery and follow-up until discharge. Concurrent medication/care: Premedication: aspirin for male people and warfarin for female people. Postoperative medication unclear Indirectness: No indirectness
	(n=38) Intervention 2: General - General anaesthesia. General anaesthesia: sodium thiopental used for induction. Adjunctive IV medications used Duration Surgery and follow-up until discharge. Concurrent medication/care: Premedication: aspirin for male people and warfarin for female people. Postoperative medication unclear Indirectness: No indirectness
Funding	Funding not stated

Anaesthesia for elective knee joint replacement

RESULTS (NUMBERS ANALYSED) AND RISK OF BIAS FOR COMPARISON: REGIONAL ANAESTHESIA versus GENERAL ANAESTHESIA

Protocol outcome 1: Thromboembolic complications at within 90 days

- Actual outcome: DVT or PE at Before discharge; Group 1: 12/34, Group 2: 10/38
Risk of bias: All domain - High, Selection - High, Blinding - Low, Incomplete outcome data - Low, Outcome reporting - Low, Measurement - Low,

Crossover - Low, Subgroups - Low; Indirect ; Group 2 Number missing:	tness of outcome: No indirectness; Baseline details: ASA or equivalent not reported; Group 1 Number missing:
Protocol outcomes not reported by the study	Mortality at within 90 days; Quality of life at within 30 days; Postoperative pain at within 30 days; Postoperative neurocognitive decline at within 30 days; Hospital readmissions at within 30 days; Postoperative use of analgesia at as reported; Length of stay at .; Nausea at within 30 days; Mobilisation within 24 hours after surgery at .

Study	Moghtadaei 2014 ¹⁸⁶
Study type	RCT (Patient randomised; Parallel)
Number of studies (number of participants)	1 (n=40)
Countries and setting	Conducted in Iran; Setting: Single centre study on orthopaedic ward in Rasoul Akram Hospital, Tehran, Iran.
Line of therapy	Not applicable
Duration of study	Intervention + follow up: Surgery and 3 months follow-up
Method of assessment of guideline condition	Adequate method of assessment/diagnosis
Stratum	Overall
Subgroup analysis within study	Not applicable
Inclusion criteria	People with osteoarthritis, aged 20 to 85 years old, ASA I-III, normal preoperative mobility, scheduled for TKA.
Exclusion criteria	Neuropathic pain or sensory disorders of the leg being operated, failed spinal anesthesia, therefore conversed to general anesthesia, a medical history showing previous operations on the suffering knee, allergy to the medicine used in the study, BMI > 40, diseases of kidney, heart or liver, joint inflammatory disease, chronic pain, disorders resulting in bleeding, such as GI bleeding.
Age, gender and ethnicity	Age - Mean (SD): 67 (7) and 64 (7). Gender (M:F): 25/11. Ethnicity: Not detailed
Further population details	1. Age: Mixed 2. ASA grade: Mixed (I-III).
Indirectness of population	No indirectness
Interventions	(n=20) Intervention 1: Regional - Regional anaesthesia with local infiltration analgesia (during or after surgery). Spinal anesthesia using bupivacaine hydrochloride. LIA using ropivacaine, ketorolac, and epinephrine in 3 syringes utilised at 3 points during surgery Duration Surgery and in-hospital period. Concurrent medication/care: Premedication: midazolam was administered. Postoperative oral acetaminophen, Ibuprofen, and ranitidine administered. Rescue IV morphine used on request. Pain was controlled after 48 hours only with acetaminophen and oral tramadol Indirectness: No indirectness (n=20) Intervention 2: Regional - Regional anaesthesia with nerve block. Spinal anesthesia using bupivacaine hydrochloride. Femoral nerve block using ropivacaine Duration Surgery and in-hospital period. Concurrent medication/care: Premedication: midazolam was administered. Postoperative oral acetaminophen, Ibuprofen, and ranitidine administered. Rescue IV morphine used on request. Pain was controlled after 48 hours only with acetaminophen and oral tramadol Indirectness: No indirectness
Funding	Academic or government funding (Funded by Iran University of Medical Sciences Thesis grants)

RESULTS (NUMBERS ANALYSED) AND RISK OF BIAS FOR COMPARISON: REGIONAL ANAESTHESIA WITH LOCAL INFILTRATION ANALGESIA (DURING OR AFTER SURGERY) versus REGIONAL ANAESTHESIA WITH NERVE BLOCK

Protocol outcome 1: Hospital readmissions at within 30 days

- Actual outcome: Readmission for irrigation, debridement and polythene exchange at 4 weeks after surgery; Group 1: 1/20, Group 2: 0/20 Risk of bias: All domain - High, Selection - High, Blinding - Low, Incomplete outcome data - Low, Outcome reporting - Low, Measurement - Low, Crossover - Low, Subgroups - Low; Indirectness of outcome: No indirectness; Group 1 Number missing:; Group 2 Number missing:

Protocol outcome 2: Nausea at within 30 days

- Actual outcome: Nausea at Unclear; Group 1: 0/20, Group 2: 1/20

Risk of bias: All domain - High, Selection - High, Blinding - Low, Incomplete outcome data - Low, Outcome reporting - Low, Measurement - Low, Crossover - Low, Subgroups - Low; Indirectness of outcome: No indirectness; Group 1 Number missing: ; Group 2 Number missing:

Protocol outcomes not reported by the study

Mortality at within 90 days; Quality of life at within 30 days; Postoperative pain at within 30 days; Postoperative neurocognitive decline at within 30 days; Thromboembolic complications at within 90 days; Postoperative use of analgesia at as reported; Length of stay at .; Mobilisation within 24 hours after surgery Anaesthesia for elective knee joint replacement

FOR

CONSULTATION

Study	Niemelainen 2014 ²⁰¹
Study type	RCT (Patient randomised; Parallel)
Number of studies (number of participants)	1 (n=60)
Countries and setting	Conducted in Finland; Setting: Surgery at 1 institution between March 2011 and March 2012
Line of therapy	Not applicable
Duration of study	Intervention + follow up: Surgery with 1 year follow-up
Method of assessment of guideline condition	Adequate method of assessment/diagnosis
Stratum	Overall
Subgroup analysis within study	Not applicable
Inclusion criteria	People aged 18–75 years with osteoarthritis undergoing unilateral primary TKA
Exclusion criteria	Rheumatoid arthritis or other inflammatory diseases, BMI > 35, American Society of Anesthesiologists physical score > 3, renal dysfunction, allergy to any of the study drugs, previous high tibial osteotomy or previous osteosynthesis,> 15 degrees varus or valgus malalignment, physical, emotional, or neurological conditions that could compromise the patient's compliance to postoperative rehabilitation
Age, gender and ethnicity	Age - Mean (SD): 65 (5) and 64 (7). Gender (M:F): 27/29. Ethnicity: Not detailed
Further population details	1. Age: Mixed 2. ASA grade: Mixed (I-III).
Indirectness of population	No indirectness
Interventions	(n=30) Intervention 1: Regional - Regional anaesthesia with local infiltration analgesia (during or after surgery). Single-shot spinal anesthesia induced using bupivacaine. Intraoperative LIA at 2 stages with a solution containing levobupivacaine, ketorolac and adrenaline Duration Surgery and in-hospital period. Concurrent medication/care: Premedication: oral paracetamol was given approximately 1 h before surgery. Postoperative medication: oral paracetamol, oral meloxicam, patient-controlled analgesia (PCA) with oxycodone. If the pain management was insufficient, a lumbar epidural catheter was inserted and levobupivacaine infusion was initiated as rescue analgesic, causing the patient to drop out from the study Indirectness: No indirectness
	(n=30) Intervention 2: Regional - Regional anaesthesia. Single-shot spinal anesthesia induced using bupivacaine. Intraoperative placebo LIA at 2 stages with a solution containing saline Duration Surgery and in-hospital period. Concurrent medication/care: Premedication: oral paracetamol was given approximately 1 h before surgery. Postoperative medication: oral paracetamol, oral meloxicam, patient-controlled analgesia (PCA) with oxycodone. If the pain management was insufficient, a lumbar epidural catheter was inserted and levobupivacaine infusion was initiated as rescue analgesic, causing the patient to drop out from the study Indirectness: No indirectness

Funding	Funding not stated (It was stated there were no "competing interests" declared)

RESULTS (NUMBERS ANALYSED) AND RISK OF BIAS FOR COMPARISON: REGIONAL ANAESTHESIA WITH LOCAL INFILTRATION ANALGESIA (DURING OR AFTER SURGERY) versus REGIONAL ANAESTHESIA

Protocol outcome 1: Postoperative pain at within 30 days

- Actual outcome: Removed from the study: epidural analgesia due to intense postoperative pain at While in hospital; Group 1: 0/27, Group 2: 3/29 Risk of bias: All domain - High, Selection - High, Blinding - Low, Incomplete outcome data - Low, Outcome reporting - Low, Measurement - Low, Crossover - Low, Subgroups - Low; Indirectness of outcome: No indirectness; Group 1 Number missing: 3, Reason: Refused to participate; Group 2 Number missing: 1, Reason: Refused to participate

Protocol outcome 2: Postoperative use of analgesia at as reported

- Actual outcome: Oxycodone via PCA at 0-6 hours after surgery; Group 1: mean 14 mg (SD 9.5); n=27, Group 2: mean 30 mg (SD 9.5); n=29 Risk of bias: All domain - High, Selection - High, Blinding - Low, Incomplete outcome data - Low, Outcome reporting - Low, Measurement - Low, Crossover - Low, Subgroups - Low; Indirectness of outcome: No indirectness; Group 1 Number missing: 3, Reason: Refused to participate; Group 2 Number missing: 1, Reason: Refused to participate

Protocol outcome 3: Nausea at within 30 days

- Actual outcome: Discontinued the study due to nausea at While in hospital; Group 1: 1/27, Group 2: 1/29 Risk of bias: All domain - High, Selection - High, Blinding - Low, Incomplete outcome data - Low, Outcome reporting - Low, Measurement - Low, Crossover - Low, Subgroups - Low; Indirectness of outcome: No indirectness; Group 1 Number missing: 3, Reason: Refused to participate; Group 2 Number missing: 1, Reason: Refused to participate

Protocol outcomes not reported by the study

Mortality at within 90 days; Quality of life at within 30 days; Postoperative neurocognitive decline at within 30 days; Thromboembolic complications at within 90 days; Hospital readmissions at within 30 days; Length of stay at .; Mobilisation within 24 hours after surgery at .

Anaesthesia for elective knee joint replacement

FOR

CONSULTATION

Study	Rizk 2017 ²²⁵
Study type	RCT (Patient randomised; Parallel)
Number of studies (number of participants)	1 (n=75)
Countries and setting	Conducted in Egypt
Line of therapy	Not applicable
Duration of study	Intervention + follow up: Surgery until discharge
Method of assessment of guideline condition	Adequate method of assessment/diagnosis
Stratum	Overall
Subgroup analysis within study	Not applicable
Inclusion criteria	People with primary osteoarthritis scheduled for unilateral primary TKA
Exclusion criteria	History of septic arthritis or rheumatic disease, contraindications to regional or local anaesthetic, severe deformity of the knee, nerve affection of the leg, inability to understand the VAS, allergic to study medications.
Recruitment/selection of patients	September 2014 to October 2014.
Age, gender and ethnicity	Age - Mean (SD): 67 (7) and 69 (7). Gender (M:F): 25/50. Ethnicity: Not detailed
Further population details	1. Age: Mixed 2. ASA grade: Not stated / Unclear
Indirectness of population	No indirectness
Interventions	(n=41) Intervention 1: General - General anaesthesia with local infiltration analgesia (during or after procedure). General anaesthesia. LIA using ropivacaine, ketorolac, epinephrine, and morphine. Intraarticular and periarticular injections used Duration Surgery until discharge. Concurrent medication/care: Unclear. Indirectness: No indirectness
	(n=34) Intervention 2: General - General anaesthesia with nerve block. General anaesthesia. Adductor canal block (ACB) and sciatic nerve block (SNB) using ropivacaine Duration Surgery until discharge. Concurrent medication/care: Unclear. Indirectness: No indirectness
Funding	Funding not stated

RESULTS (NUMBERS ANALYSED) AND RISK OF BIAS FOR COMPARISON: GENERAL ANAESTHESIA WITH LOCAL INFILTRATION ANALGESIA (DURING OR AFTER PROCEDURE) versus GENERAL ANAESTHESIA WITH NERVE BLOCK

Protocol outcome 1: Postoperative use of analgesia at as reported

Anaesthesia for elective knee joint replacement

- Actual outcome: Opiate consumption at 48 hours after surgery; Group 1: mean 48.09 mg (SD 8.73); n=41, Group 2: mean 51.08 mg (SD 12.96); n=34 Risk of bias: All domain - Very high, Selection - Very high, Blinding - Low, Incomplete outcome data - Low, Outcome reporting - Low, Measurement - Low, Crossover - Low, Subgroups - Low; Indirectness of outcome: No indirectness; Baseline details: No ASA detailed; Group 1 Number missing: ; Group 2 Number missing:

Protocol outcome 2: Length of stay at .

- Actual outcome: Length of stay at .; Group 1: mean 3.7 days (SD 0.54); n=41, Group 2: mean 4 days (SD 0.49); n=34
Risk of bias: All domain - Very high, Selection - Very high, Blinding - Low, Incomplete outcome data - Low, Outcome reporting - Low, Measurement - Low, Crossover - Low, Subgroups - Low; Indirectness of outcome: No indirectness; Baseline details: No ASA detailed; Group 1 Number missing: ; Group 2 Number missing:

Protocol outcome 3: Mobilisation within 24 hours after surgery at .

- Actual outcome: Walk at least 10 meters at Postoperative day 1; Group 1: 40/41, Group 2: 33/34 Risk of bias: All domain - Very high, Selection - Very high, Blinding - High, Incomplete outcome data - Low, Outcome reporting - Low, Measurement - Low,

Crossover - Low, Subgroups - Low; Indirectness of outcome: No indirectness; Baseline details: No ASA detailed; Group 1 Number missing: ; Group 2 Number missing:

Protocol outcomes not reported by the study

Mortality at within 90 days; Quality of life at within 30 days; Postoperative pain at within 30 days; Postoperative neurocognitive decline at within 30 days; Thromboembolic complications at within 90 days; Hospital readmissions at within 30 days; Nausea at within 30 days

Study	Rosen 2010 ²²⁷
Study type	RCT (Patient randomised; Parallel)
Number of studies (number of participants)	1 (n=48)
Countries and setting	Conducted in USA; Setting:
Line of therapy	Not applicable
Duration of study	Intervention + follow up: Surgery and 24 hours follow-up
Method of assessment of guideline condition	Adequate method of assessment/diagnosis
Stratum	Overall
Subgroup analysis within study	Not applicable
Inclusion criteria	Adults scheduled to have unilateral elective primary TKA.
Exclusion criteria	Known allergy or hypersensitivity to any local anesthetic of the amide type, had a history of prior infection or prior joint surgery (other than arthroscopy), required the use of a regional, spinal, or epidural anesthetic perioperatively, required the use of any MAOI, tryptalines, or imipramine type of antidepressant medication pre- and postoperatively, had evidence of abuse of legal or illicit drugs, consumed more than three alcoholic beverages per 24-hr period, had a history of chronic pain (e.g., fibromyalgia, complex regional pain syndrome, neuropathy), or had a history of cardiac disease requiring special monitoring or the use of antiarrhythmic medications.
Recruitment/selection of patients	People approached and were enrolled from a preoperative history and physical clinic.
Age, gender and ethnicity	Age - Mean (SD): 71. Gender (M:F): 12/36. Ethnicity: Not detailed
Further population details	1. Age: Not stated / Unclear 2. ASA grade: Not stated / Unclear
Extra comments	
Indirectness of population	No indirectness
Interventions	(n=24) Intervention 1: General - General anaesthesia with local infiltration analgesia (during or after procedure). General anesthesia. LIA using ropivacaine injected into the intraarticular capsule after closure Duration Surgery and in-hospital period. Concurrent medication/care: IV pain medication given postoperatively. PCA with morphine utilised Indirectness: No indirectness
	(n=24) Intervention 2: General - General anaesthesia. General anesthesia. LIA placebo using saline injected into the intraarticular capsule after closure Duration Surgery and in-hospital period. Concurrent medication/care: Known allergy or hypersensitivity to any local anesthetic of the amide type, had a history of prior infection or prior joint surgery (other than arthroscopy), required the use of a regional, spinal, or epidural anesthetic perioperatively, required the use of any MAOI, tryptalines, or imipramine type of

	antidepressant medication pre- and postoperatively, had evidence of abuse of legal or illicit drugs, consumed more than three alcoholic beverages per 24-hr period, had a history of chronic pain (e.g., fibromyalgia, complex regional pain syndrome, neuropathy), or had a history of cardiac disease requiring special monitoring or the use of antiarrhythmic medications Indirectness: No indirectness
Funding	Funding not stated (It was stated that authors had no conflicts of interest)

RESULTS (NUMBERS ANALYSED) AND RISK OF BIAS FOR COMPARISON: GENERAL ANAESTHESIA WITH LOCAL INFILTRATION ANALGESIA (DURING OR AFTER PROCEDURE) versus GENERAL ANAESTHESIA

Anaesthesia for elective knee joint replacement

FOR

CONSULTATION

Protocol outcome 1: Thromboembolic complications at within 90 days

- Actual outcome: Proximal DVT at Unclear; Group 1: 1/24, Group 2: 0/24

Risk of bias: All domain - High, Selection - High, Blinding - Low, Incomplete outcome data - Low, Outcome reporting - Low, Measurement - Low, Crossover - Low, Subgroups - Low; Indirectness of outcome: No indirectness; Baseline details: No ACA; Group 1 Number missing: ; Group 2 Number missing:

Protocol outcome 2: Length of stay at .

- Actual outcome: Duration of the PACU stay at .; Group 1: mean 126 minutes (SD 55); n=24, Group 2: mean 142 minutes (SD 55); n=24 Risk of bias: All domain - High, Selection - High, Blinding - Low, Incomplete outcome data - Low, Outcome reporting - Low, Measurement - Low, Crossover - Low, Subgroups - Low; Indirectness of outcome: No indirectness; Baseline details: No ACA; Group 1 Number missing; Group 2 Number missing:

Protocol outcome 3: Nausea at within 30 days

- Actual outcome: Nausea at Unclear; Group 1: 9/24, Group 2: 11/24

Risk of bias: All domain - High, Selection - High, Blinding - Low, Incomplete outcome data - Low, Outcome reporting - Low, Measurement - Low, Crossover - Low, Subgroups - Low; Indirectness of outcome: No indirectness; Baseline details: No ACA; Group 1 Number missing: ; Group 2 Number missing:

Protocol outcomes not reported by the	Mortality at within 90 days; Quality of life at within 30 days; Postoperative pain at within 30 days;
study	Postoperative neurocognitive decline at within 30 days; Hospital readmissions at within 30 days;
	Postoperative use of analgesia at as reported; Mobilisation within 24 hours after surgery at .

Study	Runge 2016 ²³⁰
Study type	RCT (Patient randomised; Parallel)
Number of studies (number of participants)	1 (n=78)
Countries and setting	Conducted in Denmark; Setting: Silkeborg Regional Hospital, February 2014 to December 2014.
Line of therapy	Not applicable
Duration of study	:
Method of assessment of guideline condition	Adequate method of assessment/diagnosis
Stratum	Overall
Subgroup analysis within study	Not applicable
Inclusion criteria	Adults over 50 years of age, ASA I-III, undergoing cemented unilateral primary TKA
Exclusion criteria	Inability to cooperate, linguistic barrier, immunosuppressive therapy, diabetes, lower limb neuropathy, daily intake of opioids, allergy to any study medication, alcohol or drugs abuse, intolerance to NSAIDs.
Age, gender and ethnicity	Age - Mean (SD): 71 (8), 73 (7), 70 (8). Gender (M:F): 39/38. Ethnicity: Not detailed
Further population details	1. Age: Mixed 2. ASA grade: Mixed (I-III).
Indirectness of population	No indirectness
Interventions	(n=27) Intervention 1: Regional - Regional anaesthesia with nerve block. Spinal anaesthesia using bupivacaine. Femoral triangle block and obturator nerve block using bupivacaine, epinephrine, clonidine, and dexamethasone. Sham LIA using saline Duration Surgery until discharge. Concurrent medication/care: Premedication: acetaminophen, ibuprofen, and gabapentin. Propofol used for sedation at discretion of the anaesthetist. Postoperative medication: acetaminophen, ibuprofen, and gabapentin Indirectness: No indirectness
	(n=24) Intervention 2: Regional - Regional anaesthesia with nerve block. Spinal anaesthesia using bupivacaine. Femoral triangle block using bupivacaine, epinephrine, clonidine, and dexamethasone. Sham obturator nerve block and LIA using saline Duration Surgery until discharge. Concurrent medication/care: Premedication: acetaminophen, ibuprofen, and gabapentin. Propofol used for sedation at discretion of the anaesthetist. Postoperative medication acetaminophen, ibuprofen, and gabapentin Indirectness: No indirectness
	(n=27) Intervention 3: Regional - Regional anaesthesia with local infiltration analgesia (during or after surgery). Spinal anaesthesia using bupivacaine. Sham femoral triangle block and obturator nerve block using saline. Intraoperative LIA using ropivacaine, epinephrine, and ketorolac Duration Surgery until discharge. Concurrent medication/care: Premedication: acetaminophen, ibuprofen, and gabapentin. Propofol

	used for sedation at discretion of the anaesthetist. Postoperative medication: acetaminophen, ibuprofen, and gabapentin Indirectness: No indirectness
Funding	Academic or government funding (Supported by the Moller Foundation,)
Protocol outcomes not reported by the study	Mortality at within 90 days; Quality of life at within 30 days; Postoperative pain at within 30 days; Postoperative neurocognitive decline at within 30 days; Thromboembolic complications at within 90 days; Hospital readmissions at within 30 days; Postoperative use of analgesia at as reported; Length of stay at .; Nausea at within 30 days; Mobilisation within 24 hours after surgery at .

Study	Safa 2014 ²³²
Study type	RCT (Patient randomised; Parallel)
7 7 7	
Number of studies (number of participants)	1 (n=100)
Countries and setting	Conducted in Canada
Line of therapy	Not applicable
Duration of study	Intervention + follow up: Surgery and 3 months follow-up
Method of assessment of guideline condition	Adequate method of assessment/diagnosis
Stratum	Overall
Subgroup analysis within study	Not applicable
Inclusion criteria	Adults 18-75 years old who are ASA I-III and scheduled for unilateral primary TKA
Exclusion criteria	Contraindicated to spinal anaesthesia or peripheral nerve blocks, allergy to any study medications, history of drug or alcohol abuse, chronic pain and on slow release preparations of an opioid, inability to comprehend pain scales, unable to use a PCA device, diabetes with impaired renal function, BMI >45.
Age, gender and ethnicity	Age - Mean (SD): 61. Gender (M:F): 64/46. Ethnicity: Not detailed
Further population details	1. Age: Mixed 2. ASA grade: Mixed (I-III).
Indirectness of population	No indirectness
Interventions	(n=35) Intervention 1: Regional - Regional anaesthesia with nerve block. Femoral nerve block using ropivacaine. Spinal anaesthesia using hypobaric bupivacaine. Placebo sciatic nerve block and LIA using saline. Duration Surgery until discharge. Concurrent medication/care: Premedication: acetaminophen, celecoxib, gabapentin. Sedation with midazolam at discretion of anesthetist. Intraoperative sedation using propofol. Postoperative medication: celecoxib, gabapentin, acetaminophen, IV PCA using oxycodone Indirectness: No indirectness
	(n=32) Intervention 2: Regional - Regional anaesthesia with nerve block and local infiltration analgesia (during or after surgery). Spinal anaesthesia using hypobaric bupivacaine. LIA using ropivacaine utilised at the end of the surgical procedure. Placebo nerve blocks using saline Duration Surgery until discharge. Concurrent medication/care: Premedication: acetaminophen, celecoxib, gabapentin. Sedation with midazolam at discretion of anesthetist. Intraoperative sedation using propofol. Postoperative medication: celecoxib, gabapentin, acetaminophen, IV PCA using oxycodone Indirectness: No indirectness
Funding	Academic or government funding (Physician Services Incorporated Foundation (PSIF))

RESULTS (NUMBERS ANALYSED) AND RISK OF BIAS FOR COMPARISON: REGIONAL ANAESTHESIA WITH NERVE BLOCK AND LOCAL INFILTRATION ANALGESIA (DURING OR AFTER SURGERY) versus REGIONAL ANAESTHESIA WITH SINGLE NERVE BLOCK

Protocol outcome 1: Length of stay at .

- Actual outcome: Length of stay at .; Group 1: mean 4.2 days (SD 0.99); n=32, Group 2: mean 4.3 days (SD 0.68); n=35 Risk of bias: All domain - High, Selection - High, Blinding - Low, Incomplete outcome data - Low, Outcome reporting - Low, Measurement - Low, Crossover - Low, Subgroups - Low; Indirectness of outcome: No indirectness; Baseline details: No ASA details; Group 1 Number missing: ; Group 2 Number missing:

Protocol outcomes not reported by the study

Mortality at within 90 days; Quality of life at within 30 days; Postoperative pain at within 30 days; Postoperative neurocognitive decline at within 30 days; Thromboembolic complications at within 90 days; Hospital readmissions at within 30 days; Postoperative use of analgesia at as reported; Nausea at within 30 days; Mobilisation within 24 hours after surgery at .

Anaesthesia for elective knee joint replacement

FOR

CONSULTATION

Study	Sakai 2013 ²³⁶
Study type	RCT (Patient randomised; Parallel)
Number of studies (number of participants)	1 (n=66)
Countries and setting	Conducted in Japan; Setting: Osaka University Medical Hospital.
Line of therapy	Not applicable
Duration of study	Intervention + follow up: Surgery with 3 weeks follow-up
Method of assessment of guideline condition	Adequate method of assessment/diagnosis
Stratum	Overall
Subgroup analysis within study	Not applicable
Inclusion criteria	Adults who are ASA I-III scheduled for primary unilateral TKA
Exclusion criteria	Bilateral TKA, contraindications to analgesia techniques, allergy to any study medications, diabetes with sensory disorders, neurological disability, revision arthroplasty, chronic pain syndrome unrelated to knee pathology, chronic opioid use.
Recruitment/selection of patients	July 2010 to July 2011.
Age, gender and ethnicity	Age - Median (range): 73 (53-86) and 72 (48-84). Gender (M:F): 8/52. Ethnicity: Not detailed
Further population details	1. Age: Mixed 2. ASA grade: Mixed (I-III).
Indirectness of population	No indirectness
Interventions	(n=33) Intervention 1: General - General anaesthesia with nerve block. Continuous femoral nerve block induced using ropivacaine. General anaesthesia induced using propofol Duration Surgery until discharge. Concurrent medication/care: No premedication given. Postoperatively people were given oral loxoprofen. Higher levels of pain were addressed with diclofenac suppositories and then IM pentazocine. IV fentanyl was available for further pain management if required Indirectness: No indirectness
	(n=33) Intervention 2: General and regional - General and regional anaesthesia. Epidural anaesthesia using ropivacaine. General anaesthesia induced using propofol Duration Surgery until discharge. Concurrent medication/care: No premedication given. Postoperatively people were given oral loxoprofen. Higher levels of pain were addressed with diclofenac suppositories and then IM pentazocine. IV fentanyl was available for further pain management if required Indirectness: No indirectness
Funding	Funding not stated
RESULTS (NUMBERS ANALYSED) AND R	ISK OF BIAS FOR COMPARISON: GENERAL ANAESTHESIA WITH NERVE BLOCK versus GENERAL

FOR CONSULTATION

AND REGIONAL ANAESTHESIA

Protocol outcome 1: Nausea at within 30 days

- Actual outcome: Nausea/vomiting at Prior to discharge; Group 1: 4/30, Group 2: 6/30

Risk of bias: All domain - High, Selection - High, Blinding - Low, Incomplete outcome data - Low, Outcome reporting - Low, Measurement - Low, Crossover - Low, Subgroups - Low; Indirectness of outcome: No indirectness; Group 1 Number missing: 3, Reason: Cancelled surgery, accidental catheter extraction, failure of catheter insertion.; Group 2 Number missing: 3, Reason: Defective agreement document, 2 converted to another operative procedure.

Protocol outcome 2: Mobilisation within 24 hours after surgery at .

- Actual outcome: Ability to perform a straight-leg raise at Postoperative day 1; Group 1: 7/30, Group 2: 4/30 Risk of bias: All domain - High, Selection - High, Blinding - Low, Incomplete outcome data - Low, Outcome reporting - Low, Measurement - Low, Crossover - Low, Subgroups - Low; Indirectness of outcome: No indirectness; Group 1 Number missing: 3, Reason: Cancelled surgery, accidental catheter extraction, failure of catheter insertion.; Group 2 Number missing: 3, Reason: Defective agreement document, 2 converted to another operative procedure.

Protocol outcomes not reported by the	Ν
study	F

Mortality at within 90 days; Quality of life at within 30 days; Postoperative pain at within 30 days; Postoperative neurocognitive decline at within 30 days; Thromboembolic complications at within 90 days; Hospital readmissions at within 30 days; Postoperative use of analgesia at as reported; Length of stay at . Anaesthesia for elective knee joint replacement

Joint replacement:

FOR

CONSULTATION

Study	Sawhney 2016 ²⁴⁴
Study type	RCT (Patient randomised; Parallel)
Number of studies (number of participants)	1 (n=150)
Countries and setting	Conducted in Canada
Line of therapy	Not applicable
Duration of study	Intervention + follow up: Surgery with follow-up until discharge
Method of assessment of guideline condition	Adequate method of assessment/diagnosis
Stratum	Overall
Subgroup analysis within study	Not applicable
Inclusion criteria	Adults, ASA I-III, able to speak and read English who are scheduled for primary TKA.
Exclusion criteria	Contraindication to neuraxial or regional anaesthesia, allergy to local anaesthetics, chronic pain unrelated to knee joint, chronic opioid use, preexisting neuropathy involving the operative site.
Recruitment/selection of patients	May 2013 to February 2014.
Age, gender and ethnicity	Age - Mean (SD): 67 (10). Gender (M:F): 50/100. Ethnicity: Not detailed
Further population details	1. Age: Mixed 2. ASA grade: Mixed (I-III).
Indirectness of population	No indirectness
Interventions	(n=54) Intervention 1: Regional - Regional anaesthesia with nerve block and local infiltration analgesia (during or after surgery). AC block using ropivacaine. Spinal anaesthesia using bupivacaine. LIA during surgery using ropivacaine, morphine, ketorolac, and saline. Infiltrated at 3 points during surgery. Duration Surgery until discharge. Concurrent medication/care: Premedication: acetaminophen, celecoxib, and gabapentin. Sedation with fentanyl and midazolam. PCA using hydromorphone. Acetaminophen, celecoxib, and gabapentin administered. Indirectness: No indirectness
	(n=51) Intervention 2: Regional - Regional anaesthesia with nerve block. AC block using ropivacaine. Spinal anaesthesia using bupivacaine. Sham LIA during surgery using saline Duration Surgery until discharge. Concurrent medication/care: Premedication: acetaminophen, celecoxib, and gabapentin. Sedation with fentanyl and midazolam. PCA using hydromorphone. Acetaminophen, celecoxib, and gabapentin administered Indirectness: No indirectness
	(n=54) Intervention 3: Regional - Regional anaesthesia with local infiltration analgesia (during or after surgery). Sham AC block. Spinal anaesthesia using bupivacaine. LIA during surgery using ropivacaine, morphine, ketorolac, and saline. Infiltrated at 3 points during surgery Duration Surgery until discharge.

	Concurrent medication/care: Premedication: acetaminophen, celecoxib, and gabapentin. Sedation with fentanyl and midazolam. PCA using hydromorphone. Acetaminophen, celecoxib, and gabapentin administered Indirectness: No indirectness
Funding	Academic or government funding (New York General Hospital Exploration Fund)

RESULTS (NUMBERS ANALYSED) AND RISK OF BIAS FOR COMPARISON: REGIONAL ANAESTHESIA WITH NERVE BLOCK AND LOCAL INFILTRATION ANALGESIA (DURING OR AFTER SURGERY) versus REGIONAL ANAESTHESIA WITH NERVE BLOCK

Protocol outcome 1: Postoperative pain at within 30 days

- Actual outcome: Pain while walking at Postoperative day 1; Group 1: mean 3.3 (SD 2.82); n=50, Group 2: mean 6.2 (SD 2.82); n=46; Numerical Rating Scale 0-10 Top=High is poor outcome

Risk of bias: All domain - Very high, Selection - High, Blinding - Low, Incomplete outcome data - Low, Outcome reporting - High, Measurement - Low, Crossover - Low, Subgroups - Low; Indirectness of outcome: No indirectness; Baseline details: No ASA score details; Group 1 Number missing: 4, Reason: 2 Withdrew, 2 surgery changed/cancelled; Group 2 Number missing: 5, Reason: 3 Withdrew, 2 surgery changed/cancelled

Protocol outcome 2: Postoperative use of analgesia at as reported

- Actual outcome: PCA hydromorphone at Total use after 48 hours; Group 1: mean 3.5 mg (SD 3.5); n=50, Group 2: mean 7 mg (SD 5.6); n=46 Risk of bias: All domain - High, Selection - High, Blinding - Low, Incomplete outcome data - Low, Outcome reporting - Low, Measurement - Low, Crossover - Low, Subgroups - Low; Indirectness of outcome: No indirectness; Baseline details: No ASA score details; Group 1 Number missing: 4, Reason: 2 Withdrew, 2 surgery changed/cancelled; Group 2 Number missing: 5, Reason: 3 Withdrew, 2 surgery changed/cancelled

RESULTS (NUMBERS ANALYSED) AND RISK OF BIAS FOR COMPARISON: REGIONAL ANAESTHESIA WITH NERVE BLOCK AND LOCAL INFILTRATION ANALGESIA (DURING OR AFTER SURGERY) versus REGIONAL ANAESTHESIA WITH LOCAL INFILTRATION ANALGESIA (DURING OR AFTER SURGERY)

Protocol outcome 1: Postoperative pain at within 30 days

- Actual outcome: Pain while walking at Postoperative day 1; Group 1: mean 3.3 (SD 3.2); n=50, Group 2: mean 4.9 (SD 3.2); n=49; Numerical Rating Scale 0-10 Top=High is poor outcome

Risk of bias: All domain - Very high, Selection - High, Blinding - Low, Incomplete outcome data - Low, Outcome reporting - High, Measurement - Low, Crossover - Low, Subgroups - Low; Indirectness of outcome: No indirectness; Baseline details: No ASA score details; Group 1 Number missing: 0; Group 2 Number missing: 1

Protocol outcome 2: Postoperative use of analgesia at as reported

- Actual outcome: PCA hydromorphone at Total use after 48 hours; Group 1: mean 3.5 mg (SD 3.5); n=50, Group 2: mean 5 mg (SD 6.9); n=49 Risk of bias: All domain - High, Selection - High, Blinding - Low, Incomplete outcome data - Low, Outcome reporting - Low, Measurement - Low, Crossover - Low, Subgroups - Low; Indirectness of outcome: No indirectness; Baseline details: No ASA score details; Group 1 Number missing: 0; Group 2 Number missing: 1

RESULTS (NUMBERS ANALYSED) AND RISK OF BIAS FOR COMPARISON: REGIONAL ANAESTHESIA WITH LOCAL INFILTRATION ANALGESIA (DURING OR AFTER SURGERY) versus REGIONAL ANAESTHESIA WITH NERVE BLOCK

Protocol outcome 1: Postoperative pain at within 30 days

- Actual outcome: Pain while walking at Postoperative day 1; Group 1: mean 4.9 (SD 3.1); n=49, Group 2: mean 6.2 (SD 3.1); n=46; Numerical Rating Scale 0-10 Top=High is poor outcome

Risk of bias: All domain - Very high, Selection - High, Blinding - Low, Incomplete outcome data - Low, Outcome reporting - High, Measurement - Low, Crossover - Low, Subgroups - Low; Indirectness of outcome: No indirectness; Baseline details: No ASA score details; Group 1 Number missing: 5, Reason: 3 Withdrew, 2 surgery changed/cancelled; Group 2 Number missing: 5, Reason: 3 Withdrew, 2 surgery changed/cancelled

Protocol outcome 2: Postoperative use of analgesia at as reported

- Actual outcome: PCA hydromorphone at Total use after 48 hours; Group 1: mean 5 mg (SD 6.9); n=49, Group 2: mean 7 mg (SD 5.6); n=46 Risk of bias: All domain - High, Selection - High, Blinding - Low, Incomplete outcome data - Low, Outcome reporting - Low, Measurement - Low, Crossover - Low, Subgroups - Low; Indirectness of outcome: No indirectness; Baseline details: No ASA score details; Group 1 Number missing: 5, Reason: 3 Withdrew, 2 surgery changed/cancelled; Group 2 Number missing: 5, Reason: 3 Withdrew, 2 surgery changed/cancelled

Protocol outcomes not reported by the study

Mortality at within 90 days; Quality of life at within 30 days; Postoperative neurocognitive decline at within 30 days; Thromboembolic complications at within 90 days; Hospital readmissions at within 30 days; Length of stay at .; Nausea at within 30 days; Mobilisation within 24 hours after surgery at .

Study	Sogbein 2017 ²⁶⁷
Study type	RCT (Patient randomised; Parallel)
Number of studies (number of participants)	1 (n=82)
Countries and setting	Conducted in Canada; Setting:
Line of therapy	Not applicable
Duration of study	Intervention + follow up: Surgery and 3 months follow-up
Method of assessment of guideline condition	Adequate method of assessment/diagnosis
Stratum	Overall
Subgroup analysis within study	Not applicable
Inclusion criteria	People 18 to 85 years old, ASA I-III, who are scheduled for elective primary TKA.
Exclusion criteria	Psychiatric illness, cognitive impairment, narcotic dependency, extraneous sources of chronic pain, allergy to any study medications, contraindications to nerve blocks or multimodal analgesia, people in wheelchairs, when there is a language barrier.
Recruitment/selection of patients	June 2104 to June 2015. Recruited from 4 practices.
Age, gender and ethnicity	Age - Mean (SD): 68 (8) and 63 (9). Gender (M:F): 28/54. Ethnicity: Not detailed
Further population details	1. Age: Mixed 2. ASA grade: Mixed (I-III).
Indirectness of population	No indirectness
Interventions	(n=41) Intervention 1: Regional - Regional anaesthesia with nerve block. Spinal anaesthesia using hyperbaric bupivacaine. Motor sparing block using ropivacaine, epinephrine, morphine and ketorolac. This involved a adductor canal block (ACB), posterior pericapsular injection, and lateral femoral cutaneous nerve block. Sham LIA used Duration Surgery until discharge. Concurrent medication/care: Multimodal preoperative analgesia: acetaminophen, naproxen, gabapentin, granisetron Indirectness: No indirectness (n=41) Intervention 2: Regional - Regional anaesthesia with local infiltration analgesia (during or after surgery). Spinal anaesthesia using hyperbaric bupivacaine. LIA ropivacaine, epinephrine, morphine, and ketorolac. Injected at 3 points during surgery. Sham nerve blocks used Duration Surgery until discharge. Concurrent medication/care: Multimodal preoperative analgesia: acetaminophen, naproxen, gabapentin, granisetron Indirectness: No indirectness
Funding	No funding (Self funded study)

FOR CONSULTATION

(DURING OR AFTER SURGERY) versus REGIONAL ANAESTHESIA WITH NERVE BLOCK

Protocol outcome 1: Thromboembolic complications at within 90 days

- Actual outcome: Deep vein thrombosis at Prior to hospital discharge; Group 1: 0/35, Group 2: 1/35 Risk of bias: All domain - High, Selection - High, Blinding - Low, Incomplete outcome data - Low, Outcome reporting - Low, Measurement - Low, Crossover - Low, Subgroups - Low; Indirectness of outcome: No indirectness; Group 1 Number missing: 6; Group 2 Number missing: 6

Protocol outcome 2: Postoperative use of analgesia at as reported

- Actual outcome: Oxycodone consumption at Within 12 hours of surgery; Group 1: mean 8.88 mg (SD 1.79); n=35, Group 2: mean 8.27 mg (SD 1.73); n=35

Risk of bias: All domain - High, Selection - High, Blinding - Low, Incomplete outcome data - Low, Outcome reporting - Low, Measurement - Low, Crossover - Low, Subgroups - Low; Indirectness of outcome: No indirectness; Group 1 Number missing: 6; Group 2 Number missing: 6

Protocol outcome 3: Length of stay at .

- Actual outcome: Length of stay at .; Group 1: mean 2.2 days (SD 1); n=35, Group 2: mean 2.4 days (SD 1); n=35 Risk of bias: All domain - High, Selection - High, Blinding - Low, Incomplete outcome data - Low, Outcome reporting - Low, Measurement - Low, Crossover - Low, Subgroups - Low; Indirectness of outcome: No indirectness; Group 1 Number missing: 6; Group 2 Number missing: 6

Protocol outcomes not reported by the study

Mortality at within 90 days; Quality of life at within 30 days; Postoperative pain at within 30 days; Postoperative neurocognitive decline at within 30 days; Hospital readmissions at within 30 days; Nausea at within 30 days; Mobilisation within 24 hours after surgery at .

Anaesthesia for elective knee joint replacement

FOR

CONSULTATION

Study	Stav 2017 ²⁷³
Study type	RCT (Patient randomised; Parallel)
Number of studies (number of participants)	1 (n=107)
Countries and setting	Conducted in Israel
Line of therapy	Not applicable
Duration of study	Intervention + follow up: Surgery with follow-up till postoperative day 2
Method of assessment of guideline condition	Adequate method of assessment/diagnosis
Stratum	Overall
Subgroup analysis within study	Not applicable
Inclusion criteria	Adults with osteoarthritis and ASA I-III who are scheduled to undergo elective TKA
Exclusion criteria	Previous TKA, TKA revision, TKA due to trauma or etiology other than osteoarthritis, under 18 years of age, presence of a local skin infection near the block injection site, allergy to local anesthetics, pre-existing peripheral neuropathy of the involved limb, demonstrated opioid dependency,23 coagulopathy, chronic pain syndrome, dementia, and/or an inability to comprehend the pain scale or use the PCA IV MO device.
Age, gender and ethnicity	Age - Mean (SD): 69 (7), 69 (9), 67 (7). Gender (M:F): 32/58. Ethnicity: Not detailed
Further population details	1. Age: Mixed 2. ASA grade: Mixed (I-III).
Indirectness of population	No indirectness
Interventions	(n=36) Intervention 1: General - General anaesthesia. Total intravenous anesthesia with propofol and remifentanil Duration Surgery and in-hospital period. Concurrent medication/care: Premedication was IV fentanyl, midazolam, and local anes-thesia via injection of lidocaine. Postoperative pain control via PCA providing IV morphine. Indirectness: No indirectness
	(n=36) Intervention 2: General - General anaesthesia with nerve block. Total intravenous anesthesia with propofol and remifentanil. Single injection femoral nerve block using bupivacaine and adrenaline Duration Surgery and in-hospital period. Concurrent medication/care: Premedication was IV fentanyl, midazolam, and local anes-thesia via injection of lidocaine. Postoperative pain control via PCA providing IV morphine. Indirectness: No indirectness
	(n=35) Intervention 3: General - General anaesthesia with nerve block. Total intravenous anesthesia with propofol and remifentanil. Multiple nerve block: single injection into femoral, sciatic, obturator, and lateral femoral cutaneous nerve blocks using bupivacaine and adrenaline Duration Surgery and in-hospital period. Concurrent medication/care: Premedication was IV fentanyl, midazolam, and local anes-thesia via injection

	of lidocaine. Postoperative pain control via PCA providing IV morphine. Indirectness: No indirectness
Funding	Funding not stated (It was stated that authors had no conflicts of interest)

RESULTS (NUMBERS ANALYSED) AND RISK OF BIAS FOR COMPARISON: GENERAL ANAESTHESIA WITH NERVE BLOCK: SINGLE versus GENERAL ANAESTHESIA

Protocol outcome 1: Postoperative pain at within 30 days

- Actual outcome: Pain at rest at Postoperative day 0; Group 1: mean 49 (SD 27); n=30, Group 2: mean 48.34 (SD 24); n=29; VAS 0-100 Top=High is poor outcome

Risk of bias: All domain - Very high, Selection - Very high, Blinding - Low, Incomplete outcome data - High, Outcome reporting - Low, Measurement - Low, Crossover - Low, Subgroups - Low; Indirectness of outcome: No indirectness; Baseline details: Pain in nerve block group was lower; Group 1 Number missing: 6, Reason: 3 inappropriate follow-up, 1 sensitivity to adrenaline, 2 inability to use pain scale or PCA device; Group 2 Number missing: 7, Reason: 1 post-op treatment with droperidol, 3 inappropriate follow-up, 2 inability to use pain scale or PCA device, 1 PONV during post-op day 1

Protocol outcome 2: Postoperative use of analgesia at as reported

- Actual outcome: Morphine consumption via PCA at Postoperative day 0; Group 1: mean 14.77 mg (SD 10); n=30, Group 2: mean 21.97 mg (SD 12); n=29

Risk of bias: All domain - Very high, Selection - Very high, Blinding - Low, Incomplete outcome data - High, Outcome reporting - Low, Measurement - Low, Crossover - Low, Subgroups - Low; Indirectness of outcome: No indirectness; Baseline details: Pain in nerve block group was lower; Group 1 Number missing: 6, Reason: 3 inappropriate follow-up, 1 sensitivity to adrenaline, 2 inability to use pain scale or PCA device; Group 2 Number missing: 7, Reason: 1 post-op treatment with droperidol, 3 inappropriate follow-up, 2 inability to use pain scale or PCA device, 1 PONV during post-op day 1

RESULTS (NUMBERS ANALYSED) AND RISK OF BIAS FOR COMPARISON: GENERAL ANAESTHESIA WITH NERVE BLOCK: MULTIPLE versus GENERAL ANAESTHESIA

Protocol outcome 1: Postoperative pain at within 30 days

- Actual outcome: Pain at rest at Postoperative day 0; Group 1: mean 26.87 (SD 29); n=31, Group 2: mean 48.34 (SD 24); n=29; VAS 0-100 Top=High is poor outcome

Risk of bias: All domain - Very high, Selection - Very high, Blinding - Low, Incomplete outcome data - High, Outcome reporting - Low, Measurement - Low, Crossover - Low, Subgroups - Low; Indirectness of outcome: No indirectness; Baseline details: Pain in nerve block group was lower; Group 1 Number missing: 4, Reason: 1 Bradycardia during surgery, 3 inappropriate follow-up; Group 2 Number missing: 7, Reason: 1 post-op treatment with droperidol, 3 inappropriate follow-up, 2 inability to use pain scale or PCA device, 1 PONV during post-op day 1

Protocol outcome 2: Postoperative use of analgesia at as reported

- Actual outcome: Morphine consumption via PCA at Postoperative day 0; Group 1: mean 2.32 mg (SD 4); n=31, Group 2: mean 21.97 mg (SD 12); n=29 Risk of bias: All domain - Very high, Selection - Very high, Blinding - Low, Incomplete outcome data - High, Outcome reporting - Low, Measurement - Low, Crossover - Low, Subgroups - Low; Indirectness of outcome: No indirectness; Baseline details: Pain in nerve block group was lower; Group 1 Number

	urgery, 3 inappropriate follow-up; Group 2 Number missing: 7, Reason: 1 post-op treatment with droperidol, 3 in scale or PCA device, 1 PONV during post-op day 1
Protocol outcomes not reported by the study	Mortality at within 90 days; Quality of life at within 30 days; Postoperative neurocognitive decline at within 30 days; Thromboembolic complications at within 90 days; Hospital readmissions at within 30 days; Length of stay at .; Nausea at within 30 days; Mobilisation within 24 hours after surgery at .

Anaesthesia for elective knee joint replacement

Joint replacement: DRAFT FOR CONSULTATION

Study type	RCT (Patient randomised; Parallel)
Number of studies (number of participants)	1 (n=40)
Countries and setting	Conducted in Greece
Line of therapy	Not applicable
Duration of study	Intervention + follow up: Surgery until discharge
Method of assessment of guideline condition	Adequate method of assessment/diagnosis
Stratum	Overall
Subgroup analysis within study	Not applicable
Inclusion criteria	Adults with ASA I-III who are scheduled for primary unilateral cemented TKA
Exclusion criteria	Contraindications to central and/or peripheral nerve blockade, previous major bone operation in the knee, bilateral or cementless TKA, allergy to any study medications, chronic opioid or gabapentin use, serious psychiatric, mental or cognitive disorder, language barrier or difficulty understanding or using PCA device.
Recruitment/selection of patients	September 2015 to March 2016.
Age, gender and ethnicity	Age - Mean (SD): 73 (7) and 72 (9). Gender (M:F): 9/31. Ethnicity: Not detailed
Further population details	1. Age: Mixed 2. ASA grade: Mixed (I-III).
Indirectness of population	No indirectness
Interventions	(n=20) Intervention 1: Regional - Regional anaesthesia with nerve block and local infiltration analgesia (during or after surgery). Ultrasound guided ACB using ropivacaine and dexamethasone. Spinal anaesthesia using ropivacaine. LIA using ropivacaine, adrenaline, and saline injected twice during surgery Duration Surgery until discharge. Concurrent medication/care: Premedication: pregabalin. Postoperative PCA using morphine Indirectness: No indirectness
	(n=20) Intervention 2: Regional - Regional anaesthesia with nerve block. Ultrasound guided ACB using ropivacaine and dexamethasone. Spinal anaesthesia using ropivacaine. Shame LIA using saline injected twice during surgery Duration Surgery until discharge. Concurrent medication/care: Premedication: pregabalin. Postoperative PCA using morphine Indirectness: No indirectness
Funding	Funding not stated (Authors stated no conflicts of interest)

RESULTS (NUMBERS ANALYSED) AND RISK OF BIAS FOR COMPARISON: REGIONAL ANAESTHESIA WITH NERVE BLOCK AND LOCAL INFILTRATION ANALGESIA (DURING OR AFTER SURGERY) versus REGIONAL ANAESTHESIA WITH NERVE BLOCK

Joint replacement: DRAFT FOR CONSULT Anaesthesia for elective knee joint replacement

FOR CONSULTATION

- Actual outcome: Pain while at rest at 6 hours after surgery; Group 1: mean 3 (SD 1.49); n=20, Group 2: mean 4.9 (SD 1.48); n=20; Numerical Rating Scale 0-10 Top=High is poor outcome

Risk of bias: All domain - High, Selection - High, Blinding - Low, Incomplete outcome data - Low, Outcome reporting - Low, Measurement - Low, Crossover - Low, Subgroups - Low; Indirectness of outcome: No indirectness; Group 1 Number missing: ; Group 2 Number missing:

Protocol outcome 2: Postoperative use of analgesia at as reported

- Actual outcome: Morphine consumption at 24 hours after surgery; Group 1: mean 16.75 mg (SD 9.51); n=20, Group 2: mean 28.45 mg (SD 14.09); n=20 Risk of bias: All domain - High, Selection - High, Blinding - Low, Incomplete outcome data - Low, Outcome reporting - Low, Measurement - Low, Crossover - Low, Subgroups - Low; Indirectness of outcome: No indirectness; Group 1 Number missing: ; Group 2 Number missing:

Protocol outcome 3: Nausea at within 30 days

- Actual outcome: Nausea at Within 24 hours of surgery; Group 1: 1/20, Group 2: 2/20
Risk of bias: All domain - High, Selection - High, Blinding - Low, Incomplete outcome data - Low, Outcome reporting - Low, Measurement - Low, Crossover - Low, Subgroups - Low; Indirectness of outcome: No indirectness; Group 1 Number missing: ; Group 2 Number missing:

Protocol outcomes not reported by the study

Mortality at within 90 days; Quality of life at within 30 days; Postoperative neurocognitive decline at within 30 days; Thromboembolic complications at within 90 days; Hospital readmissions at within 30 days; Length of stay at .; Mobilisation within 24 hours after surgery at .

Study	Uesugi 2014 ²⁹³
Study type	RCT (Patient randomised; Parallel)
Number of studies (number of participants)	1 (n=210)
Countries and setting	Conducted in Japan
Line of therapy	Not applicable
Duration of study	Intervention + follow up: Surgery and 48 hours follow-up
Method of assessment of guideline condition	Adequate method of assessment/diagnosis
Stratum	Overall
Subgroup analysis within study	Not applicable
Inclusion criteria	People with osteoarthritis of the knee who were scheduled to undergo TKA.
Exclusion criteria	Scheduled to undergo simultaneous bilateral TKA and those with a previous history of knee joint surgery,rheumatoid arthritis, regular narcotic use, psychiatric disorder, neuromuscular disorder,severe systemic disorder (heart failure, respiratory organ failure, kidney failure, liver failure, or clotting disorder), drug allergy to study medications.
Recruitment/selection of patients	August to December in 2012.
Age, gender and ethnicity	Age - Mean (SD): 76 (6) and 76 (7). Gender (M:F): 41/159. Ethnicity: Not detailed
Further population details	1. Age: Not stated / Unclear 2. ASA grade: ASA grade I or II (I-II).
Indirectness of population	No indirectness
Interventions	(n=105) Intervention 1: Regional - Regional anaesthesia with local infiltration analgesia (during or after surgery). Spinal anaesthesia using bupivacaine. LIA using ropivacaine, adrenaline, morphine hydrochloride, dexamethasone and saline. This was injected at 2 points during surgery Duration Surgery until discharge. Concurrent medication/care: If people complained of postoperative pain they were given diclofenac sodium suppositories Indirectness: No indirectness
	(n=105) Intervention 2: Regional - Regional anaesthesia with nerve block. Spinal anaesthesia using bupivacaine. Femoral and sciatic nerve block using ropivacaine. Duration Surgery until discharge. Concurrent medication/care: If people complained of postoperative pain they were given diclofenac sodium suppositories Indirectness: No indirectness
Funding	No funding ("This research did not receive any external funding")

RESULTS (NUMBERS ANALYSED) AND RISK OF BIAS FOR COMPARISON: REGIONAL ANAESTHESIA WITH LOCAL INFILTRATION ANALGESIA (DURING OR AFTER SURGERY) versus REGIONAL ANAESTHESIA WITH NERVE BLOCK

Protocol outcome 1: Postoperative pain at within 30 days

- Actual outcome: Time until onset of pain at .; Group 1: mean 8.4 hours (SD 9.2); n=100, Group 2: mean 15.3 hours (SD 8.4); n=100
 Risk of bias: All domain High, Selection High, Blinding Low, Incomplete outcome data Low, Outcome reporting Low, Measurement Low, Crossover Low, Subgroups Low; Indirectness of outcome: No indirectness; Group 1 Number missing: 5, Reason: Excluded from analysis due to postoperative delirium
- ; Group 2 Number missing: 5, Reason: Excluded from analysis due to postoperative delirium

Protocol outcome 2: Postoperative use of analgesia at as reported

- Actual outcome: Number of suppositories used at 48 hours after surgery; Group 1: mean 2.9 (SD 1.4); n=100, Group 2: mean 2.8 (SD 1.3); n=100 Risk of bias: All domain High, Selection High, Blinding Low, Incomplete outcome data Low, Outcome reporting Low, Measurement Low, Crossover Low, Subgroups Low; Indirectness of outcome: No indirectness; Group 1 Number missing: 5, Reason: Excluded from analysis due to postoperative delirium
- ; Group 2 Number missing: 5, Reason: Excluded from analysis due to postoperative delirium

Protocol outcome 3: Nausea at within 30 days

- Actual outcome: Nausea and vomiting at Postoperative period; Group 1: 12/100, Group 2: 8/100

Risk of bias: All domain - High, Selection - High, Blinding - Low, Incomplete outcome data - Low, Outcome reporting - Low, Measurement - Low, Crossover - Low, Subgroups - Low; Indirectness of outcome: No indirectness; Group 1 Number missing: 5, Reason: Excluded from analysis due to postoperative delirium

; Group 2 Number missing: 5, Reason: Excluded from analysis due to postoperative delirium

Protocol outcomes not reported by the study

Mortality at within 90 days; Quality of life at within 30 days; Postoperative neurocognitive decline at within 30 days; Thromboembolic complications at within 90 days; Hospital readmissions at within 30 days; Length of stay at .; Mobilisation within 24 hours after surgery at .

Study	Vaishya 2015 ²⁹⁴
Study type	RCT (Patient randomised; Parallel)
Number of studies (number of participants)	1 (n=100)
Countries and setting	Conducted in India; Setting:
Line of therapy	Not applicable
Duration of study	Intervention + follow up: Surgery and follow-up for 4-7 days.
Method of assessment of guideline condition	Adequate method of assessment/diagnosis
Stratum	Overall
Subgroup analysis within study	Not applicable
Inclusion criteria	People scheduled for unilateral primary TKA with American society of anaesthesiologists (ASA) physical status I to III
Exclusion criteria	People with history of allergy to any of the study drugs, drug abuse, uncontrolled hypertension, history of stroke or a major neurological deficit, uncontrolled angina or chronic medical illness
Recruitment/selection of patients	May - December 2012.
Age, gender and ethnicity	Age - Mean (SD): 64 (10) and 65 (9). Gender (M:F): 21/59. Ethnicity: Not detailed
Further population details	1. Age: Mixed 2. ASA grade: Mixed (I-III).
Indirectness of population	No indirectness
Interventions	(n=40) Intervention 1: Regional - Regional anaesthesia with local infiltration analgesia (during or after surgery). Spinal anaesthesia using bupivacaine heavy with preservative free fentanyl. LIA using bupivacaine, morphine, ketorolac, adrenaline, gentamycin, and saline. It was injected at 3 points during surgery. Duration Surgery until discharge. Concurrent medication/care: Postoperative pain relief: patient controlled analgesia (PCA) using morphine, IV Amoxicillin-clavulanate, IV paracetamol, IV diclofenac, subcut enoxparin Indirectness: No indirectness (n=40) Intervention 2: Regional - Regional anaesthesia. Spinal anaesthesia using bupivacaine heavy with preservative free fentanyl. LIA placebo using saline. It was injected at 3 points during surgery Duration
Eunding	Surgery until discharge. Concurrent medication/care: Postoperative pain relief: patient controlled analgesia (PCA) using morphine, IV Amoxicillin-clavulanate, IV paracetamol, IV diclofenac, subcut enoxparin Indirectness: No indirectness
Funding	No funding ("No benefits or funds were received in support of this study")

RESULTS (NUMBERS ANALYSED) AND RISK OF BIAS FOR COMPARISON: REGIONAL ANAESTHESIA WITH LOCAL INFILTRATION ANALGESIA (DURING OR AFTER SURGERY) versus REGIONAL ANAESTHESIA

Protocol outcome 1: Postoperative pain at within 30 days

- Actual outcome: Pain during exercise at 1st postoperative day; Group 1: mean 3.5 (SD 1.89); n=40, Group 2: mean 4.32 (SD 1.89); n=40; VAS 0-10 Top=High is poor outcome

Risk of bias: All domain - Very high, Selection - Very high, Blinding - Low, Incomplete outcome data - Low, Outcome reporting - Low, Measurement - Low, Crossover - Low, Subgroups - Low; Indirectness of outcome: No indirectness; Baseline details: ASA not detailed; Group 1 Number missing: ; Group 2 Number missing:

Protocol outcome 2: Length of stay at .

- Actual outcome: Length of stay at .; Group 1: mean 4.5 days (SD 0.67); n=40, Group 2: mean 5.7 days (SD 0.64); n=40 Risk of bias: All domain - Very high, Selection - Very high, Blinding - Low, Incomplete outcome data - Low, Outcome reporting - Low, Measurement - Low, Crossover - Low, Subgroups - Low; Indirectness of outcome: No indirectness; Baseline details: ASA not detailed; Group 1 Number missing: ; Group 2 Number missing:

Protocol outcome 3: Nausea at within 30 days

- Actual outcome: Nausea at Postoperative period in hospital; Group 1: 3/40, Group 2: 5/40
Risk of bias: All domain - Very high, Selection - Very high, Blinding - Low, Incomplete outcome data - Low, Outcome reporting - Low, Measurement - Low, Crossover - Low, Subgroups - Low; Indirectness of outcome: No indirectness; Baseline details: ASA not detailed; Group 1 Number missing:; Group 2 Number missing:

Protocol outcomes not reported by the study

Mortality at within 90 days; Quality of life at within 30 days; Postoperative neurocognitive decline at within 30 days; Thromboembolic complications at within 90 days; Hospital readmissions at within 30 days; Postoperative use of analgesia at as reported; Mobilisation within 24 hours after surgery at .

Study	Wallace 2012 ³⁰⁰
Study type	RCT (Patient randomised; Parallel)
Number of studies (number of participants)	1 (n=46)
Countries and setting	Conducted in United Kingdom; Setting: Single university hospital.
Line of therapy	Not applicable
Duration of study	Intervention + follow up: Surgery and in-hospital period
•	
Method of assessment of guideline condition	Adequate method of assessment/diagnosis
Stratum	Overall
Subgroup analysis within study	Not applicable
Inclusion criteria	People undergoing primary unilateral TKR
Exclusion criteria	People who lacked capacity to give consent, contraindication to study analgesics, renal failure.
Age, gender and ethnicity	Age - Median (IQR): 63.5 (61-74) and 63.5 (55.5 to 65). Gender (M:F): 23/23. Ethnicity: Not detailed
Further population details	1. Age: Mixed 2. ASA grade: Not stated / Unclear
Indirectness of population	No indirectness
Interventions	(n=23) Intervention 1: General - General anaesthesia with local infiltration analgesia (during or after procedure). General anaesthesia. Peri-articular infiltration using levobupivacaine, morphine, ketorolac, adrenaline, and saline. Half before implantation and half before closure Duration Surgery and in-hospital period. Concurrent medication/care: Auto-transfusion drain used Indirectness: No indirectness
	(n=23) Intervention 2: General - General anaesthesia with nerve block. General anaesthesia. Femoral nerve block using levobupivacaine Duration Surgery and in-hospital period. Concurrent medication/care: Autotransfusion drain used Indirectness: No indirectness
Funding	Study funded by industry (Funded by grant from Astra Tech Ltd.)
Protocol outcomes not reported by the study	Mortality at within 90 days; Quality of life at within 30 days; Postoperative pain at within 30 days; Postoperative neurocognitive decline at within 30 days; Thromboembolic complications at within 90 days; Hospital readmissions at within 30 days; Postoperative use of analgesia at as reported; Length of stay at .; Nausea at within 30 days; Mobilisation within 24 hours after surgery at .

Study	Watson 2005 ³⁰⁵
Study type	RCT (Patient randomised; Parallel)
Number of studies (number of participants)	1 (n=32)
Countries and setting	Conducted in United Kingdom
Line of therapy	Not applicable
Duration of study	Intervention + follow up: Surgery until discharge
Method of assessment of guideline condition	Adequate method of assessment/diagnosis
Stratum	Overall
Subgroup analysis within study	Not applicable
Inclusion criteria	Adults with osteoarthritis scheduled for primary unilateral bicompartmental cemented TKA.
Exclusion criteria	Morbid obesity, contraindication to regional anaesthesia, ASA IV or V, peripheral neuropathy, chronic opioid use, allergy to local anaesthetic or morphine.
Age, gender and ethnicity	Age - Mean (SD): 69 (7) and 72 (7). Gender (M:F): 17/15. Ethnicity: Not detailed
Further population details	1. Age: Not stated / Unclear 2. ASA grade: Mixed (ASA I-III).
Indirectness of population	No indirectness
Interventions	(n=16) Intervention 1: Regional - Regional anaesthesia with nerve block and local infiltration analgesia (during or after surgery). Spinal anaesthesia using bupivacaine. Lumbar plexus block using levobupivacaine. Sciatic nerve block using levobupivacaine. LIA using levobupivacaine infused into the plexus block catheter postoperatively. Duration Surgery and 48 subsequent hours. Concurrent medication/care: Premedication: temazepam. Sedation using fentanyl and midazolam. Postoperative oral analgesics given and PCA using morphine. Indirectness: No indirectness (n=16) Intervention 2: Regional - Regional anaesthesia with nerve block. Spinal anaesthesia using bupivacaine. Lumbar plexus block using levobupivacaine. Sciatic nerve block using levobupivacaine. LIA placebo using saline infused into the plexus block catheter postoperatively. Duration Surgery and 48 subsequent hours. Concurrent medication/care: Premedication: temazepam. Sedation using fentanyl and
Funding	midazolam. Postoperative oral analgesics given and PCA using morphine Indirectness: No indirectness Academic or government funding (Likely to have been NHS funded)
i unung	Academic of government failuling (Likely to flave been fill to failued)
	ISK OF BIAS FOR COMPARISON: REGIONAL ANAESTHESIA WITH NERVE BLOCK AND LOCAL AFTER SURGERY) versus REGIONAL ANAESTHESIA WITH NERVE BLOCK

FOR CONSULTATION

Protocol outcome 1: Mobilisation within 24 hours after surgery at .

- Actual outcome: Mobilisation at first postoperative day; Group 1: 5/16, Group 2: 0/16 Risk of bias: All domain - High, Selection - High, Blinding - Low, Incomplete outcome data - Low, Outcome reporting - Low, Measurement - Low, Crossover - Low, Subgroups - Low; Indirectness of outcome: No indirectness; Group 1 Number missing: ; Group 2 Number missing:

Protocol outcomes not reported by the study

Mortality at within 90 days; Quality of life at within 30 days; Postoperative pain at within 30 days; Postoperative neurocognitive decline at within 30 days; Thromboembolic complications at within 90 days; Hospital readmissions at within 30 days; Postoperative use of analgesia at as reported; Length of stay at .; Nausea at within 30 days

Anaesthesia for elective knee joint replacement

Joint replacement: DRAFT

Study	Widmer 2012 ³⁰⁷
Study type	RCT (Patient randomised; Parallel)
Number of studies (number of participants)	1 (n=55)
Countries and setting	Conducted in Australia
Line of therapy	Not applicable
Duration of study	Intervention + follow up: Surgery and 1 year follow-up
Method of assessment of guideline condition	Adequate method of assessment/diagnosis
Stratum	Overall
Subgroup analysis within study	Not applicable
Inclusion criteria	Adults under 86 years old scheduled for unilateral primary TKA
Exclusion criteria	Allergy to a study medication, anatomical aberrations in the inguinal area, history of drug or alcohol abuse, significant cognitive impairment, postoperative endotracheal intubation, postoperative use of greater than 40mg oral morphine, severe cardiac, hepatic or renal disease.
Recruitment/selection of patients	People presenting to either of two senior authors.
Age, gender and ethnicity	Age - Median (IQR): 72 (64-77) and 69 (63-76). Gender (M:F): 30/24. Ethnicity: Not detailed
Further population details	1. Age: Mixed 2. ASA grade: Not stated / Unclear
Indirectness of population	No indirectness
Interventions	(n=27) Intervention 1: General - General anaesthesia with nerve block and local infiltration analgesia (during or after procedure). General using propofol. Sevoflurane used for maintenance. Preoperative femoral nerve block using ropivacaine. LIA during the surgery using ropivacaine and adrenaline. Duration Surgery and in hospital period. Concurrent medication/care: Premedication using IV midazolam. Postoperative PCA given to all people programmed to deliver fentanyl. Indirectness: No indirectness
	(n=28) Intervention 2: General - General anaesthesia with local infiltration analgesia (during or after procedure). General using propofol. Sevoflurane used for maintenance. Sham preoperative femoral nerve block used. LIA during the surgery using ropivacaine and adrenaline. Duration Surgery and in hospital period. Concurrent medication/care: Premedication using IV midazolam. Postoperative PCA given to all people programmed to deliver fentanyl. Indirectness: No indirectness
Funding	Funding not stated (No conflicts of interest was stated)
RESULTS (NUMBERS ANALYSED) AND R	ISK OF BIAS FOR COMPARISON: GENERAL ANAESTHESIA WITH NERVE BLOCK AND LOCAL

INFILTRATION ANALGESIA (DURING OR AFTER PROCEDURE) versus GENERAL ANAESTHESIA WITH LOCAL INFILTRATION ANALGESIA (DURING OR AFTER PROCEDURE)

Protocol outcome 1: Postoperative pain at within 30 days

- Actual outcome: Pain at 24 hours after surgery; Group 1: mean 2.4 (SD 0.9); n=27, Group 2: mean 2.5 (SD 0.9); n=28; Unclear 0-4 Top=High is poor outcome

Risk of bias: All domain - Very high, Selection - Very high, Blinding - Low, Incomplete outcome data - Low, Outcome reporting - Low, Measurement - Low, Crossover - Low, Subgroups - Low; Indirectness of outcome: No indirectness; Baseline details: Some difference in WOMAC score and KSS knee score and SD-36 physical scale.; Group 1 Number missing:

Protocol outcome 2: Thromboembolic complications at within 90 days

- Actual outcome: Thromboembolic events at In-hospital period; Group 1: 0/27, Group 2: 0/28

Risk of bias: All domain - Very high, Selection - Very high, Blinding - Low, Incomplete outcome data - Low, Outcome reporting - Low, Measurement - Low, Crossover - Low, Subgroups - Low; Indirectness of outcome: No indirectness; Baseline details: Some difference in WOMAC score and KSS knee score and SD-36 physical scale.; Group 1 Number missing: Group 2 Number missing:

Protocol outcome 3: Postoperative use of analgesia at as reported

- Actual outcome: PCA fentanyl use at Within 24 hours of surgery; Group 1: mean 0.973 mg (SD 0.4267); n=27, Group 2: mean 1.502 mg (SD 0.7063); n=28

Risk of bias: All domain - Very high, Selection - Very high, Blinding - Low, Incomplete outcome data - Low, Outcome reporting - Low, Measurement - Low, Crossover - Low, Subgroups - Low; Indirectness of outcome: No indirectness; Baseline details: Some difference in WOMAC score and KSS knee score and SD-36 physical scale.; Group 1 Number missing:

Protocol outcomes not reported by the study

Mortality at within 90 days; Quality of life at within 30 days; Postoperative neurocognitive decline at within 30 days; Hospital readmissions at within 30 days; Length of stay at .; Nausea at within 30 days; Mobilisation within 24 hours after surgery at .

Study	Williams 2013 ³¹¹
Study type	RCT (Patient randomised; Parallel)
Number of studies (number of participants)	1 (n=67)
Countries and setting	Conducted in Canada
Line of therapy	Not applicable
Duration of study	Intervention + follow up: Surgery and 1 year follow-up
Method of assessment of guideline condition	Adequate method of assessment/diagnosis
Stratum	Overall
Subgroup analysis within study	Not applicable
Inclusion criteria	Adults 18-90 years old with osteoarthritis who are scheduled to undergo primary unilateral TKA
Exclusion criteria	Inflammatory arthritis, significant pain of other origin, chronic pain or neuromuscular disorder, allergy to any study medications, contraindications to spinal anaesthesia, inability to tolerate narcotics, liver or kidney dysfunction.
Age, gender and ethnicity	Age - Mean (SD): 66 (10) and 67 (13). Gender (M:F): 21/30. Ethnicity: Not detailed
Further population details	1. Age: Mixed 2. ASA grade: Mixed (ASA I-IV).
Indirectness of population	No indirectness
Interventions	(n=26) Intervention 1: Regional - Regional anaesthesia with local infiltration analgesia (during or after surgery). Spinal anaesthetic using bupivacaine and fentanyl. Continuous LIA via a catheter using bupivacaine for 48 hours after the surgery. Duration Surgery until discharge. Concurrent medication/care: People sedated with midazolam and propofol. Two standard intraoperative loading dose of bupivacaine and epinephrine. Postoperative PCA using morphine. Indirectness: No indirectness (n=25) Intervention 2: Regional - Regional anaesthesia. Spinal anaesthetic using bupivacaine and fentanyl. Continuous LIA placebo via a catheter using saline for 48 hours after the surgery. Duration Surgery until discharge. Concurrent medication/care: People sedated with midazolam and propofol. Two standard
Funding	intraoperative loading dose of bupivacaine and epinephrine. Postoperative PCA using morphine. Indirectness: No indirectness

RESULTS (NUMBERS ANALYSED) AND RISK OF BIAS FOR COMPARISON: REGIONAL ANAESTHESIA WITH LOCAL INFILTRATION ANALGESIA (DURING OR AFTER SURGERY) versus REGIONAL ANAESTHESIA

Protocol outcome 1: Postoperative pain at within 30 days

- Actual outcome: Pain at 6-8 hours after surgery; Group 1: mean 2.4 (SD 2.3); n=24, Group 2: mean 3.1 (SD 2.9); n=25; VAS 0-10 Top=High is poor outcome

Risk of bias: All domain - High, Selection - High, Blinding - Low, Incomplete outcome data - Low, Outcome reporting - Low, Measurement - Low, Crossover - Low, Subgroups - Low; Indirectness of outcome: No indirectness; Baseline details: More ASA 4 people in treatment group; Group 1 Number missing: 2, Reason: One person could not tolerate analgesic medication, another was removed to the cardia unit; Group 2 Number missing:

Protocol outcome 2: Postoperative use of analgesia at as reported

- Actual outcome: Morphine consumption via PCA at 48 hours after surgery; Group 1: mean 39 mg (SD 27.1); n=24, Group 2: mean 53 mg (SD 30.4); n=25

Risk of bias: All domain - High, Selection - High, Blinding - Low, Incomplete outcome data - Low, Outcome reporting - Low, Measurement - Low, Crossover - Low, Subgroups - Low; Indirectness of outcome: No indirectness; Baseline details: More ASA 4 people in treatment group; Group 1 Number missing: 2, Reason: One person could not tolerate analgesic medication, another was removed to the cardia unit; Group 2 Number missing:

Protocol outcome 3: Length of stay at .

- Actual outcome: Hospital length of stay at .; Group 1: mean 4.7 days (SD 2.3); n=24, Group 2: mean 3.9 days (SD 1.1); n=25
Risk of bias: All domain - High, Selection - High, Blinding - Low, Incomplete outcome data - Low, Outcome reporting - Low, Measurement - Low,
Crossover - Low, Subgroups - Low; Indirectness of outcome: No indirectness; Baseline details: More ASA 4 people in treatment group; Group 1 Number missing: 2, Reason: One person could not tolerate analgesic medication, another was removed to the cardia unit; Group 2 Number missing:

Protocol outcome 4: Nausea at within 30 days

- Actual outcome: Nausea/vomit at Within 24 hours of surgery; Group 1: 1/24, Group 2: 3/25
Risk of bias: All domain - High, Selection - High, Blinding - Low, Incomplete outcome data - Low, Outcome reporting - Low, Measurement - Low,
Crossover - Low, Subgroups - Low; Indirectness of outcome: No indirectness; Baseline details: More ASA 4 people in treatment group; Group 1 Number missing: 2, Reason: One person could not tolerate analgesic medication, another was removed to the cardia unit; Group 2 Number missing:

Protocol outcomes not reported by the study

Mortality at within 90 days; Quality of life at within 30 days; Postoperative neurocognitive decline at within 30 days; Thromboembolic complications at within 90 days; Hospital readmissions at within 30 days; Mobilisation within 24 hours after surgery at .

Study (subsidiary papers)	Williams-russo 1995 ³¹⁰ (Williams-russo 1996 ³⁰⁹)
Study type	RCT (Patient randomised; Parallel)
Number of studies (number of participants)	1 (n=262)
Countries and setting	Conducted in USA; Setting: Hospital for Special Surgery, New York.
Line of therapy	Not applicable
Duration of study	Intervention + follow up: Surgery and 6 months follow-up
Method of assessment of guideline condition	Adequate method of assessment/diagnosis
Stratum	Overall
Subgroup analysis within study	Not applicable
Inclusion criteria	People undergoing elective unilateral TKA. People had to be over 40 years of age, able to speak English, absence of serious hearing or visual impairment.
Exclusion criteria	Surgery performed with regional or general anaesthetic within past 3 months, contraindications to epidural anaesthesia, history of extensive Harrington rod spinal fusion, cancer metastatic to lumbar or thoracic vertebrae, history of bleeding diathesis, local infection at the site of epidural anaesthesia, contraindications to general anaesthesia.
Recruitment/selection of patients	1989-1992
Age, gender and ethnicity	Age - Median (range): 69. Gender (M:F): 121/141. Ethnicity: Not detailed
Further population details	1. Age: Mixed 2. ASA grade: Not stated / Unclear
Indirectness of population	Serious indirectness: Treatments contain varying postoperative analgesia.
Interventions	(n=134) Intervention 1: Regional - Regional anaesthesia. Epidural anaesthesia using lidocaine or bupivacaine Duration Surgery and in-hospital period. Concurrent medication/care: Preoperative sedation not utilised. 95% of people received postoperative epidural anaesthesia for 12 to 72 hours Indirectness: No indirectness
	(n=128) Intervention 2: General - General anaesthesia. Induction using thiopental sodium, fentanyl and vecuronium. Maintenance with fentanyl and nitrous oxide Duration Surgery and in-hospital period. Concurrent medication/care: Preoperative sedation not utilised. All people received postoperative IV analgesia Indirectness: No indirectness
Funding	Academic or government funding (Supported by a grant from National Institute of Aging and in part by the Cornell Arthritis and Disease Musculoskeletal Diseases Center.)

RESULTS (NUMBERS ANALYSED) AND RISK OF BIAS FOR COMPARISON: REGIONAL ANAESTHESIA versus GENERAL ANAESTHESIA

Protocol outcome 1: Mortality at within 90 days

- Actual outcome: Mortality at 2 months after surgery; Group 1: 1/133, Group 2: 1/120

Risk of bias: All domain - Very high, Selection - High, Blinding - Low, Incomplete outcome data - Low, Outcome reporting - Low, Measurement - Low, Crossover - Low, Subgroups - Low; Indirectness of outcome: No indirectness; Group 1 Number missing: 1, Reason: 3 postoperative complications and transferred to intensive care unit, 2 combined general and regional, 4 did not have complete forms.; Group 2 Number missing: 8, Reason: 3 postoperative complications and transferred to intensive care unit, 2 combined general and regional, 4 did not have complete forms.

Protocol outcome 2: Postoperative neurocognitive decline at within 30 days

- Actual outcome: Linguistic domain: Boston Naming test at 1 week after surgery; Group 1: mean -0.3 (SD 2.6); n=133, Group 2: mean 0 (SD 2.5); n=120: Boston Naming 0-30 Top=High is good outcome

Risk of bias: All domain - Very high, Selection - High, Blinding - High, Incomplete outcome data - Low, Outcome reporting - Low, Measurement - Low, Crossover - Low, Subgroups - Low; Indirectness of outcome: No indirectness; Group 1 Number missing: 1, Reason: 3 postoperative complications and transferred to intensive care unit, 2 combined general and regional, 4 did not have complete forms.; Group 2 Number missing: 8, Reason: 3 postoperative complications and transferred to intensive care unit, 2 combined general and regional, 4 did not have complete forms.

- Actual outcome: Psychomotor/Attention domain: digit symbol at 1 week after surgery; Group 1: mean -3.7 (SD 6.1); n=133, Group 2: mean -2.7 (SD 6); n=120

Risk of bias: All domain - Very high, Selection - High, Blinding - High, Incomplete outcome data - Low, Outcome reporting - Low, Measurement - Low, Crossover - Low, Subgroups - Low; Indirectness of outcome: No indirectness; Group 1 Number missing: 1, Reason: 3 postoperative complications and transferred to intensive care unit, 2 combined general and regional, 4 did not have complete forms.; Group 2 Number missing: 8, Reason: 3 postoperative complications and transferred to intensive care unit, 2 combined general and regional, 4 did not have complete forms.

- Actual outcome: Memory domain: Benton Visual Retention at 1 week after surgery; Group 1: mean -0.8 (SD 2); n=133, Group 2: mean -0.8 (SD 1.9); n=120; Benton Visual Retention 0-10 Top=High is good outcome

Risk of bias: All domain - Very high, Selection - High, Blinding - High, Incomplete outcome data - Low, Outcome reporting - Low, Measurement - Low, Crossover - Low, Subgroups - Low; Indirectness of outcome: No indirectness; Group 1 Number missing: 1, Reason: 3 postoperative complications and transferred to intensive care unit, 2 combined general and regional, 4 did not have complete forms.; Group 2 Number missing: 8, Reason: 3 postoperative complications and transferred to intensive care unit, 2 combined general and regional, 4 did not have complete forms.

- Actual outcome: Delirium at Unclear; Group 1: 16/133, Group 2: 12/120

Risk of bias: All domain - Very high, Selection - High, Blinding - High, Incomplete outcome data - Low, Outcome reporting - Low, Measurement - Low, Crossover - Low, Subgroups - Low; Indirectness of outcome: No indirectness; Group 1 Number missing: 1, Reason: 3 postoperative complications and transferred to intensive care unit, 2 combined general and regional, 4 did not have complete forms.; Group 2 Number missing: 8, Reason: 3 postoperative complications and transferred to intensive care unit, 2 combined general and regional, 4 did not have complete forms.

Protocol outcome 3: Thromboembolic complications at within 90 days

- Actual outcome: DVT at Unclear; Group 1: 39/97, Group 2: 39/81

Risk of bias: All domain - Very high, Selection - High, Blinding - Low, Incomplete outcome data - Low, Outcome reporting - Low, Measurement - Low, Crossover - Low, Subgroups - Low; Indirectness of outcome: No indirectness; Group 1 Number missing: 1, Reason: 3 postoperative complications and

transferred to intensive care unit, 2 combined general and regional, 4 did not have complete forms. ; Group 2 Number missing: 8, Reason: 3 postoperative complications and transferred to intensive care unit, 2 combined general and regional, 4 did not have complete forms.

Protocol outcome 4: Length of stay at .

- Actual outcome: Length of stay at .; Group 1: mean 12.1 days (SD 4.5); n=133, Group 2: mean 12.7 days (SD 4.3); n=120 Risk of bias: All domain - Very high, Selection - High, Blinding - Low, Incomplete outcome data - Low, Outcome reporting - Low, Measurement - Low, Crossover - Low, Subgroups - Low; Indirectness of outcome: No indirectness; Group 1 Number missing: 1, Reason: 3 postoperative complications and transferred to intensive care unit, 2 combined general and regional, 4 did not have complete forms.

Protocol outcome 5: Mobilisation within 24 hours after surgery at .

- Actual outcome: Time until able to transfer unassisted at .; Group 1: mean 6.6 days (SD 2.9); n=133, Group 2: mean 6.9 days (SD 3.4); n=120 Risk of bias: All domain - Very high, Selection - High, Blinding - Low, Incomplete outcome data - Low, Outcome reporting - Low, Measurement - Low, Crossover - Low, Subgroups - Low; Indirectness of outcome: No indirectness; Group 1 Number missing: 1, Reason: 3 postoperative complications and transferred to intensive care unit, 2 combined general and regional, 4 did not have complete forms.

Protocol outcomes not reported by the study

Quality of life at within 30 days; Postoperative pain at within 30 days; Hospital readmissions at within 30 days; Postoperative use of analgesia at as reported; Nausea at within 30 days

Study	Yadeau 2005 ³¹⁷
Study type	RCT (Patient randomised; Parallel)
Number of studies (number of participants)	1 (n=80)
Countries and setting	Conducted in USA
Line of therapy	Not applicable
Duration of study	Intervention + follow up: Surgery with follow-up until discharge
Method of assessment of guideline condition	Adequate method of assessment/diagnosis
Stratum	Overall
Subgroup analysis within study	Not applicable
Inclusion criteria	People under 85 years old with osteoarthritis scheduled for primary TKA
Exclusion criteria	previous knee trauma, previous surgery to operative knee, peripheral neuropathy, chronic preoperative opioid usage, non palpable femoral artery, previous lower extremity vascular bypass surgery.
Age, gender and ethnicity	Age - Mean (SD): 72 (8) and 73 (8). Gender (M:F): Not detailed. Ethnicity: Not detailed
Further population details	1. Age: Not stated / Unclear 2. ASA grade: Not stated / Unclear
Indirectness of population	No indirectness
Interventions	(n=41) Intervention 1: Regional - Regional anaesthesia with nerve block. Combine spinal epidural anaesthesia using bupivacaine. Femoral nerve block using bupivacaine and epinephrine. Duration Surgery until discharge. Concurrent medication/care: Postoperative patient controlled epidural anaesthesia using bupivacaine and hydromorphone. Oral analgesics (acetaminophen, hydrocodone, oxycodone) offered when PCEA removed. Indirectness: No indirectness
	(n=39) Intervention 2: Regional - Regional anaesthesia. Combine spinal epidural anaesthesia using bupivacaine. Femoral nerve block placebo using saline. Duration Surgery until discharge. Concurrent medication/care: Postoperative patient controlled epidural anaesthesia using bupivacaine and hydromorphone. Oral analgesics (acetaminophen, hydrocodone, oxycodone) offered when PCEA removed Indirectness: No indirectness
Funding	Academic or government funding

FOR CONSULTATION

RESULTS (NUMBERS ANALYSED) AND RISK OF BIAS FOR COMPARISON: REGIONAL ANAESTHESIA WITH NERVE BLOCK versus REGIONAL ANAESTHÈSIA

Protocol outcome 1: Postoperative pain at within 30 days

- Actual outcome: VAS pain >/=6 at On postoperative day 1; Group 1: 2/41, Group 2: 12/39 Risk of bias: All domain - High, Selection - High, Blinding - Low, Incomplete outcome data - Low, Outcome reporting - Low, Measurement - Low, Crossover - Low, Subgroups - Low; Indirectness of outcome: No indirectness; Group 1 Number missing: ; Group 2 Number missing:

Protocol outcome 2: Nausea at within 30 days

- Actual outcome: Nausea at Within 3 days of surgery; Group 1: 11/41, Group 2: 11/39 Risk of bias: All domain - High, Selection - High, Blinding - Low, Incomplete outcome data - Low, Outcome reporting - Low, Measurement - Low, Crossover - Low, Subgroups - Low; Indirectness of outcome: No indirectness; Group 1 Number missing; Group 2 Number missing;

Protocol outcomes not reported by the study

Mortality at within 90 days; Quality of life at within 30 days; Postoperative neurocognitive decline at within 30 days; Thromboembolic complications at within 90 days; Hospital readmissions at within 30 days; Postoperative use of analgesia at as reported; Length of stay at .; Mobilisation within 24 hours after surgery Anaesthesia for elective knee joint replacement

FOR CONSULTATION

	V 0040 ³²⁰
Study	Youm 2016 ³²⁰
Study type	RCT (Patient randomised; Parallel)
Number of studies (number of participants)	1 (n=90)
Countries and setting	Conducted in South Korea; Setting:
Line of therapy	Not applicable
Duration of study	Intervention + follow up: Surgery and 3 months follow-up
Method of assessment of guideline condition	Adequate method of assessment/diagnosis
Stratum	Overall
Subgroup analysis within study	Not applicable
Inclusion criteria	People 80 years old or younger with osteoarthritis who are scheduled to have unilateral TKA.
Exclusion criteria	Bilateral or revision arthroplasty, neurologic disorder, coagulopathy, hypersensitive to local anaesthetics, unable to understand pain scales or use PCA.
Recruitment/selection of patients	March 2014 to March 2015.
Age, gender and ethnicity	Age - Mean (SD): 68, 70, 68. Gender (M:F): 11/79. Ethnicity: Not detailed
Further population details	1. Age: Not stated / Unclear 2. ASA grade: Not stated / Unclear
Indirectness of population	No indirectness
Interventions	(n=30) Intervention 1: General - General anaesthesia with nerve block and local infiltration analgesia (during or after procedure). General anaesthesia. Femoral nerve block using ropivacaine. LIA using ropivacaine, morphine, epinephrine, methylprednisoline, ketorolac, cefoxitin, and saline. Injected before fixation of the implants Duration Surgery until discharge. Concurrent medication/care: Premedication: celecoxib, acetaminophen, tramadol, and pregabalin. Postoperative pain control via IV PCA using fentanyl and nefopam. People also given celecoxib, acetaminophen, tramadol, and pregabalin. IV morphine used for severe pain Indirectness: No indirectness
	(n=30) Intervention 2: General - General anaesthesia with local infiltration analgesia (during or after procedure). General anaesthesia. LIA using ropivacaine, morphine, epinephrine, methylprednisoline, ketorolac, cefoxitin, and saline. Injected before fixation of the implants Duration Surgery until discharge. Concurrent medication/care: Premedication: celecoxib, acetaminophen, tramadol, and pregabalin. Postoperative pain control via IV PCA using fentanyl and nefopam. People also given celecoxib, acetaminophen, tramadol, and pregabalin. IV morphine used for severe pain Indirectness: No indirectness
	(n=30) Intervention 3: General - General anaesthesia with nerve block. General anaesthesia. Femoral nerve

	block using ropivacaine Duration Surgery until discharge. Concurrent medication/care: Premedication: celecoxib, acetaminophen, tramadol, and pregabalin. Postoperative pain control via IV PCA using fentanyl and nefopam. People also given celecoxib, acetaminophen, tramadol, and pregabalin. IV morphine used for severe pain Indirectness: No indirectness
Funding	Funding not stated (It was stated that the authors have no conflicts of interest)
Protocol outcomes not reported by the study	Mortality at within 90 days; Quality of life at within 30 days; Postoperative pain at within 30 days; Postoperative neurocognitive decline at within 30 days; Thromboembolic complications at within 90 days; Hospital readmissions at within 30 days; Postoperative use of analgesia at as reported; Length of stay at .; Nausea at within 30 days; Mobilisation within 24 hours after surgery at .

Appendix E: Forest plots

E.12 Regional anaesthesia versus general anaesthesia

Figure 2: Mortality up to 90 days

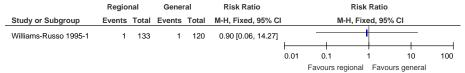


Figure 3: Postoperative neurocognitive decline up to 30 days

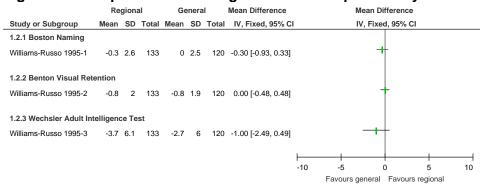


Figure 4: Postoperative neurocognitive decline via delirium in hospital



Figure 5: Thromboembolic complications up to 90 days

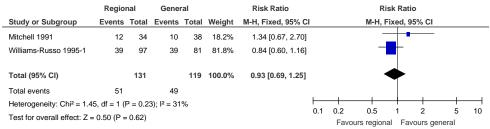


Figure 6: Length of stay

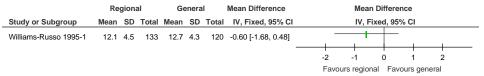
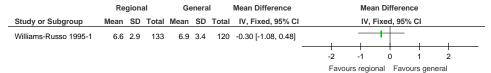


Figure 7: Mobilisation: time until transfer unassisted



E.21 Regional anaesthesia versus general anaesthesia with 2 nerve block

Figure 8: Postoperative pain up to 30 days

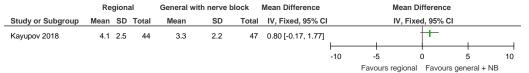
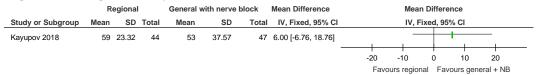
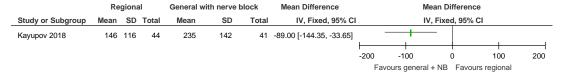


Figure 9: Length of stay



3

Figure 10: Mobilisation: ambulating distance on postoperative day 1



E.34 Regional anaesthesia with LIA versus general anaesthesia 5 with LIA

Figure 11: Thromboembolic complications up to 90 days



Figure 12: Length of stay

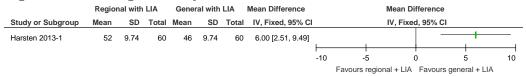


Figure 13: Nausea up to 30 days

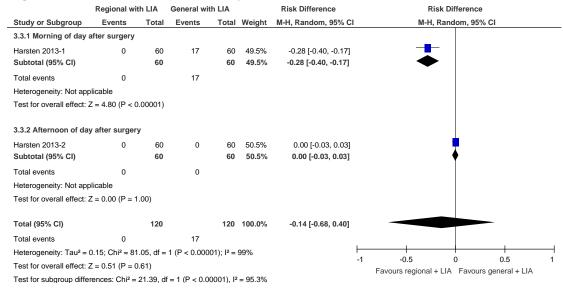
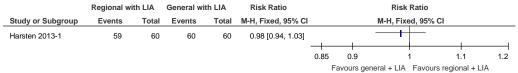


Figure 14: Mobilisation within 24 hours after surgery



2

1

E.44 Regional anaesthesia with nerve block versus general anaesthesia with nerve block

Figure 15: Postoperative pain up to 30 days

	Regional w	ith nerve	General wi	th nerve	block	Mean Difference	Mean Difference						
Study or Subgroup	Mean	SD	Total	Mean	SD	Total	IV, Fixed, 95% CI		IV	, Fixed, 95%	6 CI		
Kayupov 2018	2.9	1.8	41	3.3	2.2	47	-0.40 [-1.24, 0.44]		-	+			
							_						
								-4	-2	0	2	4	
								Favours regional + NB Favours general + NB					

Figure 16: Length of stay

	Regional v	with nerve	block	General with nerve block Mean Diff			Mean Difference		P	e		
Study or Subgroup	Mean	SD	Total	Mean	SD	Total	IV, Fixed, 95% CI		- 1	V, Fixed, 95%	CI	
Kayupov 2018	51	16.28	41	53	37.57	47	-2.00 [-13.84, 9.84]					
								\vdash				$\overline{}$
								-50	-25	0	25	50
									Favours regiona	ırs general + N	В	

Figure 17: Mobilisation: ambulation distance on postoperative day 1

	Regional w	ith nerve	block	General w	ith nerve	block	Mean Difference	M	ean Difference	Э		
Study or Subgroup	Mean	SD	Total	Mean	SD	Total	IV, Fixed, 95% CI	IV, Fixed, 95% CI			CI	
Kayupov 2018	235	142	41	218	126	47	17.00 [-39.45, 73.45]					-
								-100	-50	0	50	100
								Favours general + NB Favours regiona				

E.51 General and regional anaesthesia versus general anaesthesia and nerve block

Figure 18: Postoperative pain: no pain on movement

	General and re	egional	General with ner	ve block	Risk Ratio			Risk	Ratio			
Study or Subgroup	Events	Total	Events	Total	M-H, Fixed, 95% CI			M-H, Fix	ed, 95%	6 CI		
Davies 2004	23 29		16	30	1.49 [1.01, 2.18]			—	_			
						\vdash			+			-
						0.1	0.2	0.5	1	2	5	10
							Favou	rs general±NR	Favor	irs gener	al+region	al

Figure 19: Nausea up to 30 days

	General and re	egional	General with ner	ve block	Risk Ratio			R	lisk Rat	io		
Study or Subgroup	Events	Total	Events	Total	M-H, Fixed, 95% CI			M-H,	Fixed, 9	95% CI		
Sakai 2013	6	30	4	30	1.50 [0.47, 4.78]		_	1				
						_			_			
						0.1	0.2	0.5	1	2	5	10
						F	avours ge	reral+regior	nal Fa	vours gene	ral+NB	

Figure 20: Mobilisation within 24 hours after surgery

	General and regional		eral and regional General with nerve block Risk Ratio					Risk Ratio						
Study or Subgroup	Events Total		Events	Events Total				M-H, Fix	ed, 95% (CI				
					0.57 [0.19, 1.75]									
Sakai 2013	4	4 30		7 30										
						1	- 1	1		1	1			
							- 1		1					
						0.1	0.2	0.5	1 :	2	5	10		
							Eavou	re general MP	Egyoure	gonoralir	aion	al.		

E.63 Regional anaesthesia with LIA versus regional anaesthesia

Figure 21: Postoperative pain up to 30 days

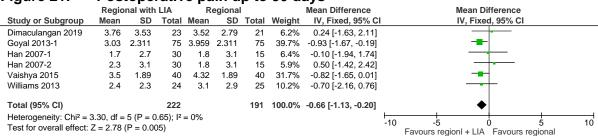


Figure 22: Postoperative pain: removed from study due to severe pain



Figure 23: Thromboembolic complications up to 90 days

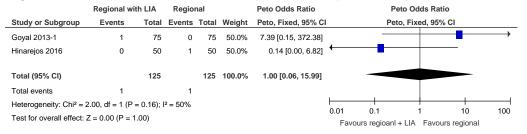


Figure 24: Hospital readmission up to 30 days

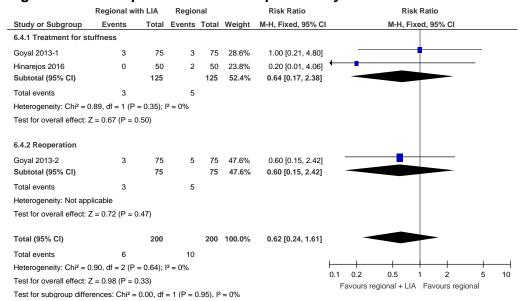


Figure 25: Postoperative use of analgesia: use of rescue medication

	Regional with LIA		Regio	nal	Risk Ratio			Ri	isk Rati	0		
Study or Subgroup	Events	Total	Events	Total	M-H, Fixed, 95% CI			M-H, I	ixed, 9	5% CI		
Hinarejos 2016	18	50	23	50	0.78 [0.49, 1.26]				+			
						0.1	0.2	0.5	1	2	5	10
						Favours regional + LIA			IA Fav	ours reg	ional	

Figure 26: Postoperative use of analgesia

	Regio	nal with	LIA	Regional			;	Std. Mean Difference	Std. Mean Difference
Study or Subgroup	Mean	SD	Total	Mean	SD	Total	Weight	IV, Random, 95% CI	IV, Random, 95% CI
Dimaculangan 2019	41.5	32.9	23	52.6	40.6	21	16.2%	-0.30 [-0.89, 0.30]	
Goyal 2013-1	11.73	12.47	75	11.84	12.47	75	19.9%	-0.01 [-0.33, 0.31]	-+ -
Han 2007-1	29.7	10.6	30	33.8	7.4	15	15.7%	-0.42 [-1.04, 0.21]	
Han 2007-2	32.7	11	30	33.8	7.4	15	15.8%	-0.11 [-0.73, 0.51]	
Niemelainen 2014	14	9.5	27	30	9.5	29	15.9%	-1.66 [-2.27, -1.05]	 -
Williams 2013	39	27.1	24	53	30.4	25	16.5%	-0.48 [-1.05, 0.09]	
Total (95% CI)			209			180	100.0%	-0.48 [-0.94, -0.01]	•
Heterogeneity: Tau ² =	0.26; Chi	² = 22.7	5, df = 5	(P = 0.	0004); [_	1 1 1 1		
Test for overall effect:	Z = 1.99	(P = 0.05)	5)						Favours regional + LIA Favours regional

Figure 27: Length of stay

_	Regio	nal with	LIA	Re	Regional			Mean Difference	Mean Difference
Study or Subgroup	Mean	SD	Total	Mean	SD	Total	Weight	IV, Random, 95% CI	IV, Random, 95% CI
Dimaculangan 2019	5.1	2.1	23	3.8	1.6	21	31.8%	1.30 [0.20, 2.40]	-
Vaishya 2015	4.5	0.67	40	5.7	0.64	40	35.8%	-1.20 [-1.49, -0.91]	=
Williams 2013	4.7	2.3	24	3.9	1.1	25	32.4%	0.80 [-0.22, 1.82]	 -
Total (95% CI)			87			86	100.0%	0.24 [-1.54, 2.02]	
Heterogeneity: Tau ² = Test for overall effect:				? (P < 0.	00001); I ² = 9	3%		-10 -5 0 5 10
rest for overall effect.	Z = 0.27 (P = 0.73	9)						Favours regional + LIA Favours regional

Figure 28: Nausea up to 30 days

	Regional wit	· ·			Risk Ratio	Risk Ratio	
Study or Subgroup	Events	Total	Events	Total	Weight	M-H, Fixed, 95% CI	M-H, Fixed, 95% CI
Han 2007-1	12	30	6	15	32.1%	1.00 [0.47, 2.14]	
Han 2007-2	14	30	6	15	32.1%	1.17 [0.56, 2.42]	- •
Niemelainen 2014	1	27	1	29	3.9%	1.07 [0.07, 16.33]	-
Vaishya 2015	3	40	5	40	20.1%	0.60 [0.15, 2.34]	
Williams 2013	1	24	3	25	11.8%	0.35 [0.04, 3.11]	•
Total (95% CI)		151		124	100.0%	0.90 [0.56, 1.45]	
Total events	31		21				
Heterogeneity: Chi ² = 1	.65, df = 4 (P =	= 0.80); I	$^{2} = 0\%$				0.1 0.2 0.5 1 2 5 10
Test for overall effect: 2	Z = 0.44 (P = 0)	.66)					Favours regional + LIA Favours regional

E.71 Regional anaesthesia with nerve block versus regional 2 anaesthesia

Figure 29: Postoperative pain on day 1 (VAS >/= 6)

	Regional with nerve	egional with nerve block Regional Risk Ratio						Risk Ratio						
Study or Subgroup	,,							ixed, 95%	% CI					
YaDeau 2005	2	41	12	39	0.16 [0.04, 0.66]									
					-	0.05	0.2	1	5	20				
						Favour	s regional + N	R Favoi	irs regional					

Figure 30: Postoperative pain up to 30 days

	lock	Re	gion	al		Mean Difference		M	ean Differen	ce			
Study or Subgroup	Mean	SD	Total	Mean	SD	Total	Weight	IV, Fixed, 95% CI		I\	/, Fixed, 95%	CI	
Chan 2012	1.7	1.5	20	3.2	1.6	20	47.9%	-1.50 [-2.46, -0.54]			-		
Kayupov 2018	2.9	1.8	41	4.1	2.5	44	52.1%	-1.20 [-2.12, -0.28]			-		
Total (95% CI)			61			64	100.0%	-1.34 [-2.01, -0.68]			♦		
Heterogeneity: Chi ² =	0.19, df = 1 (P :	= 0.66); l ² =	= 0%						10				
Test for overall effect:					-10 Fav	-5 ours regional	+ NB Favor	5 urs regional	10				

Figure 31: Postoperative use of analgesia

	Regional with nerve block			Regional Me			Mean Difference Mean			n Differe	nce			
Study or Subgroup	Mean	SD	Total	Mean	SD	Total	IV, Fixed, 95% CI	IV, Fixed, 95% CI						
Chan 2012	18.24	12.68	20	28.32	12.48	20	-10.08 [-17.88, -2.28]							
							_	-20)	-10	0	10	20	_
								Favoure regional + NR Favoure regional						

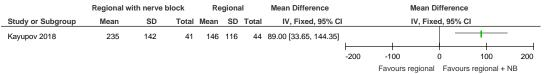
Figure 32: Length of stay

	Regional v	with nerve	block	k Regional Mean Difference					M	ean Differenc	e	
Study or Subgroup	Mean	SD	Total	Mean	SD	Total	IV, Fixed, 95% CI		IV	, Fixed, 95%	CI	
Kayupov 2018	51	16.28	41	59	23.32	44	-8.00 [-16.50, 0.50]		_	+		1
								-50	-25	0	25	50
								Favo	ours regional	+ NB Favou	irs regional	

Figure 33: Nausea up to 30 days



Figure 34: Mobilisation: ambulation distance on Postoperative day 1



E.81 Regional anaesthesia with LIA versus regional anaesthesia with nerve block

Figure 35: Postoperative pain up to 30 days

	Region	al with	LIA	Regional w	onal with nerve block			Mean Difference		Mean Difference	
Study or Subgroup	Mean	SD	Total	Mean	SD	Total	Weight	IV, Fixed, 95% CI		IV, Fixed, 95% CI	
Ashraf 2013	1.6	2.4	19	3.6	3.2	21	10.2%	-2.00 [-3.74, -0.26]			
Choi 2016	2.5	2.3	41	3.9	2.2	39	31.9%	-1.40 [-2.39, -0.41]			
Grosso 2018	3.8	2.4	51	3.9	2.3	53	38.0%	-0.10 [-1.00, 0.80]		 -	
Sawhney 2016	4.9	3.1	49	6.2	3.1	46	19.9%	-1.30 [-2.55, -0.05]		-	
Total (95% CI)			160			159	100.0%	-0.95 [-1.50, -0.39]		•	
Heterogeneity: Chi² = 5.89, df = 3 (P = 0.12); I^2 = 49% Test for overall effect: Z = 3.34 (P = 0.0009)									-10	-5 0 5 Favours regional + LIA Favours regional + NE	10 B

Figure 36: Postoperative pain: time to onset

	Region	al with	LIA	Regional w	ith nerve b	lock	Mean Difference		Mean	Differenc	e	
Study or Subgroup	Mean	SD	Total	Mean	SD	Total	IV, Fixed, 95% CI		IV, Fix	ed, 95%	CI	
Uesugi 2014	8.4	9.2	100	15.3	8.4	100	-6.90 [-9.34, -4.46]	. —			,	
								-10	-5	0 B Favou	5	10

Figure 37: Thromboembolic complications up to 90 days

	Regional w	ith LIA	Regional with nerve	e block	Peto Odds Ratio		Peto	Odds Rati	o	
Study or Subgroup	Events	Total	Events	Total	Peto, Fixed, 95% CI		Peto,	Fixed, 95%	CI	
Sogbein 2017	0	35	1	35	0.14 [0.00, 6.82]		1			
						0.002	0.1	1	10	500
						Favours	regioanI + I	IA Favou	rs regional	+ NR

Figure 38: Hospital readmission up to 30 days

	Regional wi	ith LIA	Regional with nerv	e block	Peto Odds Ratio		Peto O	dds Ratio	
Study or Subgroup	Events	Total	Events	Total	Peto, Fixed, 95% CI		Peto, Fix	ed, 95% CI	
Moghtadaei 2014	1	20	0	20	7.39 [0.15, 372.38]			 	
						0.002	0,1	1 10	500
						Favor	ure regional + LIA	Favoure regional + I	NR.

Figure 39: Postoperative use of analgesia in mg

_	Region	al with	LIA	Regional w	ith nerve l	olock	Mean Difference		P	lean Di	fference		
Study or Subgroup	Mean	SD	Total	Mean	SD	Total	IV, Fixed, 95% CI		l l	V, Fixed	l, 95% CI		
Uesugi 2014	2.9	1.4	100	2.8	1.3	100	0.10 [-0.27, 0.47]			-	-		
								-10)	5	10
									Favours regiona	ıl + LIA	Favours reg	ional + NB	

Figure 40: Postoperative use of analgesia in mg

ga. o .o.		,,,,	P 0 . 0		.	aa.	900.0				
_	Regio	nal with	LIA	Regional	with nerve	block	_ ;	Std. Mean Difference		Std. Mean Difference	
Study or Subgroup	Mean	SD	Total	Mean	SD	Total	Weight	IV, Random, 95% CI	1	IV, Random, 95% CI	
Ashraf 2013	115	50.3	19	176.5	103.2	21	14.3%	-0.73 [-1.37, -0.09]			
Choi 2016	77.2	40.8	41	93.7	45.2	39	20.8%	-0.38 [-0.82, 0.06]			
Grosso 2018	100	62	51	131	74	53	22.9%	-0.45 [-0.84, -0.06]			
Sawhney 2016	5	6.9	49	7	5.6	46	22.3%	-0.31 [-0.72, 0.09]			
Sogbein 2017	8.88	1.79	35	8.27	1.73	35	19.7%	0.34 [-0.13, 0.81]		-	
Total (95% CI)			195			194	100.0%	-0.29 [-0.61, 0.03]		•	
Heterogeneity: Tau ² =	0.07; Chi	$^{2} = 9.52$	df = 4	$P = 0.05$; I^2	= 58%				<u> </u>		
Test for overall effect:	Z = 1.79	(P = 0.0)	7)						-2	Favours regional + LIA Favours regional + NB	

Figure 41: Length of stay

	Region	al with	LIA	Regional with nerve block				Mean Difference	Mean Difference
Study or Subgroup	Mean	SD	Total	Mean	SD	Total	Weight	IV, Fixed, 95% CI	IV, Fixed, 95% CI
Ashraf 2013	5.4	1.2	19	5.7	1.3	21	16.8%	-0.30 [-1.07, 0.47]	
Grosso 2018	2.5	1.2	51	2.9	1.5	53	37.2%	-0.40 [-0.92, 0.12]	
Sogbein 2017	2.2	1	35	2.4	1	35	46.0%	-0.20 [-0.67, 0.27]	
Total (95% CI)			105			109	100.0%	-0.29 [-0.61, 0.03]	•
Heterogeneity: Chi ² =				= 0%					-2 -1 0 1 2
Test for overall effect:	Z = 1.80 (1	P = 0.0	()						Favours [experimental] Favours [control]

Figure 42: Mobilisation within 24 hours after surgery



Figure 43: Nausea

•							
	Regional wi	th LIA	Regional with nerve	e block		Risk Ratio	Risk Ratio
Study or Subgroup	Events	Total	Events	Total	Weight	M-H, Fixed, 95% CI	M-H, Fixed, 95% CI
Moghtadaei 2014	0	20	1	20	15.8%	0.33 [0.01, 7.72]	• · · · · · · · · · · · · · · · · · · ·
Uesugi 2014	12	100	8	100	84.2%	1.50 [0.64, 3.51]	-
Total (95% CI)		120		120	100.0%	1.32 [0.59, 2.94]	
Total events	12		9				
Heterogeneity: Chi ² =	0.82, df = 1 (P	= 0.36); I	2 = 0%				0.01 0.1 1 10 100
Test for overall effect:	Z = 0.67 (P = 0.00)).50)					Favours regional + LIA Favours regional + NB

E.91 Regional anaesthesia with nerve block and LIA versus 2 regional anaesthesia with LIA

Figure 44: Postoperative pain requiring rescue IV PCA

	Regional + N	B + LIA	Regional	+ LIA	Risk Ratio			R	isk Ratio	D		
Study or Subgroup	Events	Total	Events	Total	M-H, Fixed, 95% CI			M-H,	Fixed, 9	5% CI		
Biswas 2018	23	68	26	62	0.81 [0.52, 1.26]	-+-				1		
						0.1	0.2	0.5	1	2	5	10
						Fa	avours rec	ional+NB+L	.IA Fav	ours regio	nal+LIA	

Figure 45: Postoperative pain up to 30 days

_				-				-					
Regional + NB + LIA	Regio	Regional + LIA		Mean Difference			Mean Difference						
Study or Subgroup	Mean	SD	Total	Mean	SD	Total	Weight	IV, Fixed, 95% C	1	ľ	/, Fixed, 95% (CI	
Grosso 2018	3	2.1	51	3.8	2.4	51	36.9%	-0.80 [-1.68, 0.08]			-		
Kim 2018	0.8	1.1	43	3.5	2.4	43	45.4%	-2.70 [-3.49, -1.91]		-	-		
Sawhney 2016	3.3	3.2	50	4.9	3.2	49	17.8%	-1.60 [-2.86, -0.34]		_	-		
Total (95% CI)			144			143	100.0%	-1.80 [-2.34, -1.27]					
Heterogeneity: Chi ² = 1	10.11, df = 2	2 (P = 0.	.006); I²	= 80%					10				
Test for overall effect:	Z = 6.65 (P	< 0.000	01)						-10 Favo	-5 ours regional+N	0 B+LIA Favour	5 s regional+LIA	10

Figure 46: Postoperative use of analgesia

_	Regional v	with NB an	d LIA	Regio	nal with	LIA	_ ;	Std. Mean Difference	Std. Mean Difference
Study or Subgroup	Mean	SD	Total	Mean	SD	Total	Weight	IV, Fixed, 95% CI	IV, Fixed, 95% CI
Biswas 2018	12	14	68	16	19	62	31.2%	-0.24 [-0.59, 0.11]	
Grosso 2018	98	62	51	100	62	51	24.7%	-0.03 [-0.42, 0.36]	
Kim 2018	40.6	32.1	43	69.1	79.9	43	20.3%	-0.46 [-0.89, -0.04]	
Sawhney 2016	3.5	3.5	50	5	6.9	49	23.8%	-0.27 [-0.67, 0.12]	
Total (95% CI)			212			205	100.0%	-0.24 [-0.43, -0.05]	•
Heterogeneity: Chi ² = 2 Test for overall effect: 2			= 0%					!	-2 -1 0 1 2 Favours regional+NB+LIA Favours regional+LIA

Figure 47: Length of stay

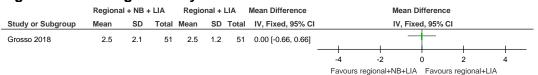


Figure 48: Nausea up to 30 days

	Regional with NB	and LIA	Regional w	ith LIA	Risk Ratio	Risk Ratio						
Study or Subgroup	Events Total		tal Events Total M-H, Fixed, 95% CI			M-H, Fix	ed, 95% CI					
Biswas 2018	39	68	41	62	0.87 [0.66, 1.14]			+				
					-			+	+-+			
						0.5	0.7	1 1	.5 2	?		
						Favoure regi	onal±NR±LIA	Favoure r	الالدمانات	IΔ		

Figure 49: Mobilisation: distance walked on postoperative day 1

	Regional with NB and LIA			Region	nal with	LIA	Mean Difference	Mean Difference				
Study or Subgroup	Mean	SD	Total	Mean	SD	Total	IV, Fixed, 95% CI		IV	, Fixed, 95%	CI	
Kim 2018	87.7	46.2	43	81.1	61	42	6.60 [-16.44, 29.64]			+	-	
								-100	-50	0	50	100
									Favours regiona	I+LIA Favou	rs regional+NB	+I IA

E.101 Regional anaesthesia with nerve block and LIA versus 2 regional anaesthesia with nerve block

Figure 50: Postoperative pain up to 30 days

	Regional + NB + LIA			Regi	oanl +	NB		Mean Difference		Mean Di	fference		
Study or Subgroup	Mean	SD	Total	Mean	SD	Total	Weight	IV, Fixed, 95% C		IV, Fixe	d, 95% CI		
Grosso 2018	3	2.1	51	3.9	2.3	53	41.6%	-0.90 [-1.75, -0.05]		-			
Sawhney 2016	3.3	2.82	50	6.2	2.82	46	23.3%	-2.90 [-4.03, -1.77]		_			
Tziona 2018	3	1.49	20	4.9	1.48	20	35.1%	-1.90 [-2.82, -0.98]		-			
Total (95% CI)			121			119	100.0%	-1.72 [-2.26, -1.17]		•			
Heterogeneity: Chi ² = 7			,.	75%		-10	-5) D	5	10			
Test for overall effect: $Z = 6.17$ (P < 0.00001)										Favours regional+NB+LIA			

Figure 51: Postoperative use of analgesia

	Regional + NB + LIA		Reg	ioanl +	NB		Std. Mean Difference		Std. M	lean Differer	ice		
Study or Subgroup	Mean	SD	Total	Mean	SD	Total	Weight	IV, Fixed, 95% CI		IV,	Fixed, 95% C	CI .	
Grosso 2018	98	62	51	131	74	53	44.7%	-0.48 [-0.87, -0.09]					
Sawhney 2016	3.5	3.5	50	7	5.6	46	39.6%	-0.75 [-1.17, -0.34]		_			
Tziona 2018	16.75	9.51	20	28.45	14.09	20	15.7%	-0.95 [-1.61, -0.30]		•	-		
Total (95% CI)			121			119	100.0%	-0.66 [-0.92, -0.40]		•			
Heterogeneity: Chi ² = 1	1.78, df = 2	(P = 0.4	1); I ² = 0)%					-2	-1		 	
Test for overall effect:	est for overall effect: Z = 4.97 (P < 0.00001)										0 -LIA Favour	1 s regional+NB	2

Figure 52: Length of stay

	Region	al + NB -	+ LIA	Regi	oanl +	NB		Mean Difference		Me	ean Differen	ce	
Study or Subgroup	Mean	SD	Total	Mean	SD	Total	Weight	IV, Fixed, 95% CI		IV	, Fixed, 95%	CI	
Grosso 2018	2.5	2.1	51	2.9	1.5	53	25.4%	-0.40 [-1.10, 0.30]		-	-		
Safa 2014	4.2	0.99	32	4.3	0.68	35	74.6%	-0.10 [-0.51, 0.31]			-		
Total (95% CI)			83			88	100.0%	-0.18 [-0.53, 0.18]			•		
Heterogeneity: Chi ² =	0.52, df = 1	(P = 0.4	7); I ² = ()%				-	+	 		 	- +
Test for overall effect:	Z = 0.97 (F	P = 0.33							-4	-2	0	2	4
rest for overall effect.	St 101 Overall effect. Z = 0.97 (F = 0.33)								Favours	regional+NB	+LIA Favo	urs regional+	-NB

Figure 53: Nausea up to 30 days

	Regional + N	B + LIA	Regioan	I + NB	Risk Ratio			Risk Ratio		
Study or Subgroup	Events	Total	Events	Total	M-H, Fixed, 95% CI		M-H	l, Fixed, 95%	6 CI	
Tziona 2018	1	20	2	20	0.50 [0.05, 5.08]		1			
					-	0.05	0.2	1	5	20
						Favours	regional+NB	+LIA Favou	ırs regional+	NB





E.111 General anaesthesia with LIA versus general anaesthesia

Figure 55: Thromboembolic complications up to 90 days

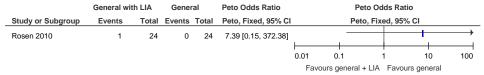


Figure 56: Length of stay


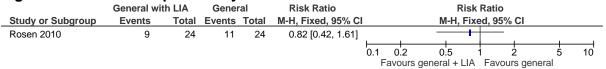


Figure 57: Nausea up to 30 days



E.122 General anaesthesia with nerve block versus general anaesthesia

Figure 58: Postoperative pain up to 30 days

	General wi	th nerve b	lock	Ge	enera	ıl		Mean Difference		M	ean Differen	ce	
Study or Subgroup	Mean	SD	Total	Mean	SD	Total	Weight	IV, Fixed, 95% C		I۱	/, Fixed, 95%	CI	
Stav 2017-1	49	27	30	48.34	24	15	51.1%	0.66 [-14.86, 16.18]			-		
Stav 2017-2	26.87	29	31	48.34	24	15	48.9%	-21.47 [-37.34, -5.60]		_	-		
Total (95% CI)			61			30	100.0%	-10.16 [-21.26, 0.93]			•		
Heterogeneity: Chi ² = 3	3.82, df = 1 (P	= 0.05); l ²	= 74%						-100	-50	0	50	100
Test for overall effect:	st for overall effect: Z = 1.80 (P = 0.07)									ours general	+ NB Favor	urs general	

Figure 59: Postoperative use of analgesia

	General wit	Ge	enera	ıI		Mean Difference		Me	ean Difference	e			
Study or Subgroup	Mean	SD	Total	Mean	SD	Total	Weight	IV, Fixed, 95% CI		IV	, Fixed, 95%	CI	
Stav 2017-1	14.77	10	30	21.97	12	15	43.9%	-7.20 [-14.25, -0.15]		_	-		
Stav 2017-2	2.32	4	31	21.97	12	15	56.1%	-19.65 [-25.88, -13.42]		-			
Total (95% CI)			61			30	100.0%	-14.19 [-18.86, -9.52]	i	•	•		
Heterogeneity: Chi ² = 6	6.72, df = 1 (P	= 0.010);	$I^2 = 85\%$						-50	-25		25	50
Test for overall effect: Z = 5.95 (P < 0.00001)										vours general	+ NB Favou	urs general	50

E.131 General anaesthesia with LIA versus general anaesthesia with nerve block

Figure 60: Postoperative use of analgesia

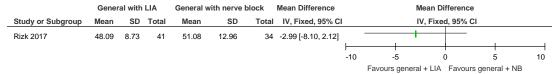


Figure 61: Length of stay

	Gener	al with	LIA	General w	ith nerve b	olock		Mean Difference	Mean Difference
Study or Subgroup	Mean	SD	Total	Mean	SD	Total	Weight	IV, Fixed, 95% CI	IV, Fixed, 95% CI
Kastelik 2019	6.2	0.5	20	6.3	0.7	20	27.7%	-0.10 [-0.48, 0.28]	
Rizk 2017	3.7	0.54	41	4	0.49	34	72.3%	-0.30 [-0.53, -0.07]	-
Total (95% CI)			61			54	100.0%	-0.24 [-0.44, -0.05]	•
Heterogeneity: Chi ² = Test for overall effect:				= 0%					-2 -1 0 1 2 Favours general + NB

Figure 62: Mobilisation within 24 hours after surgery

	General with	th LIA	General with nerv	e block		Risk Ratio	Risk Ratio
Study or Subgroup	Events	Total	Events	Total	Weight	M-H, Fixed, 95% CI	M-H, Fixed, 95% CI
Kastelik 2019	20	20	20	20	36.2%	1.00 [0.91, 1.10]	
Rizk 2017	40	41	33	34	63.8%	1.01 [0.93, 1.08]	
Total (95% CI)		61		54	100.0%	1.00 [0.95, 1.06]	
Total events	60		53				
Heterogeneity: Chi ² = 0			$I^2 = 0\%$				0.85 0.9 1 1.1 1.2
Test for overall effect: 2	Z = 0.11 (P =	0.91)					Favours general + NB Favours general + LIA

E.143 General anaesthesia with nerve block and LIA versus 4 general anaesthesia with LIA

Figure 63: Postoperative pain up to 30 days

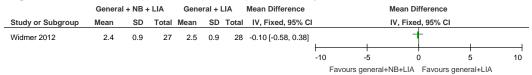


Figure 64: Thromboembolic complications up to 90 days

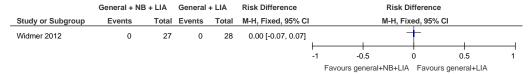
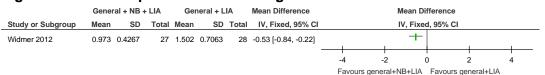


Figure 65: Postoperative use of analgesia



5

6

¹ Appendix F: GRADE tables

2 Table 23: Clinical evidence profile: Regional anaesthesia versus general anaesthesia

			Quality as	sessment			No of patie	ents		Effect			
No of studies	Design	Risk of bias	Inconsistency	Indirectness	Imprecision	Other considerations	Regional versus general	Control	Relative (95% CI)	Absolute	Quality	Importance	
Mortality	(follow-up 2 n	nonths)											
1	randomised trials	very serious ¹	no serious inconsistency	no serious indirectness	very serious ²	none	1/133 (0.75%)	1/120 (0.83%)	RR 0.9 (0.06 to 14.27)	1 fewer per 1000 (from 8 fewer to 111 more)	⊕OOO VERY LOW	CRITICAL	
Postopera	ative neuroco	gnitive de	cline ³ (follow-up 1	weeks; measur	ed with: Boston	Naming; range of	scores: 0-30; I	Better in	dicated by hig	gher values)			
1	randomised trials	very serious ¹			no serious imprecision	none	133	120	-	MD 0.3 lower (0.93 lower to 0.33 higher)	⊕⊕OO LOW	CRITICAL	
Postopera	ative neuroco	gnitive de	cline ³ (follow-up 1	weeks; measur	ed with: Benton	Visual Retention;	range of score	es: 0-10;	Better indicat	ted by higher values)			
1	randomised trials	very serious ¹			no serious imprecision	none	133	120	-	MD 0 higher (0.48 lower to 0.48 higher)	⊕⊕OO LOW	CRITICAL	
Postopera	ostoperative neurocognitive decline ³ (follow-up 1 weeks; measured with: Wechsler Adult Intelligence Test; range of scores: 0-93; Better indicated by higher values)												

1	randomised trials	- ,	no serious inconsistency	no serious indirectness	no serious imprecision	none	133	120	-	MD 1 lower (2.49 lower to 0.49 higher)	⊕⊕OO LOW	CRITICAL
Postopera	ative neuroco	gnitive de	cline ³ (follow-up 1	weeks; assesse	ed with: Deliriun	1)						
1	randomised trials	very serious ¹	no serious inconsistency	no serious indirectness	very serious ²	none	16/133 (12%)	12/120 (10%)	RR 1.2 (0.59 to 2.44)	20 more per 1000 (from 41 fewer to 144 more)	⊕OOO VERY LOW	CRITICAL
Thrombo	embolic comp	olications	(follow-up prior to	discharge; asse	essed with: DVT	or PE)						
2	randomised trials	very serious ¹	no serious inconsistency	no serious indirectness	very serious ²	none	51/131 (38.9%)	49/119 (41.2%)	RR 0.93 (0.69 to 1.25)	29 fewer per 1000 (from 128 fewer to 103 more)	⊕OOO VERY LOW	CRITICAL
Length of	stay (Better i	ndicated	by lower values)									
1	randomised trials	,	no serious inconsistency	no serious indirectness	no serious imprecision	none	133	120	-	MD 0.6 lower (1.68 lower to 0.48 higher)	⊕⊕OO LOW	IMPORTANT
Mobilisati	on (measure	d with: tim	e until transfer ur	assisted; Better	indicated by lo	wer values)						
1	randomised trials	- ,	no serious inconsistency	no serious indirectness	no serious imprecision	none	133	120	-	MD 0.3 lower (1.08 lower to 0.48 higher)	⊕⊕OO LOW	IMPORTANT

Anaesthesia for elective knee joint replacement

¹ Downgraded by 1 increment if the majority of the evidence was at high risk of bias and downgraded by 2 increments if the majority of the evidence was at very high risk of bias.

² Downgraded by 1 increment if the confidence interval crossed 1 MID or by 2 increments if the confidence interval crossed both MIDs.

² Neurocognitive decline outcomes could not be meta-analysed because the 3 continuous outcomes came from the same study and the 4th outcome was dichotomous.

1 Table 24: Clinical evidence profile: Regional anaesthesia versus general anaesthesia with nerve block

			Quality asse			, and the second	No of patients			Effect		
No of studies	Design	Risk of bias	Inconsistency	Indirectness	Imprecision	Other considerations	Regional versus general with nerve block	Control	Relative (95% CI)	Absolute	Quality	Importance
Postopera	itive pain (foll	ow-up 1 d	ays; measured wi	h: Defence and \	/eterans Pai	n Rating Scale; ran	nge of scores: 0-10; Be	tter indi	cated by	lower values)		
		very serious ¹	no serious inconsistency	no serious indirectness	serious ²	none	44	47	-	MD 0.8 higher (0.17 lower to 1.77 higher)	⊕OOO VERY LOW	CRITICAL
Length of	stay (Better in	ndicated b	by lower values)									
	randomised trials	serious ¹	no serious inconsistency	no serious indirectness	serious ²	none	44	47	-	MD 6 higher (6.76 lower to 18.76 higher)	⊕⊕OO LOW	IMPORTANT
Mobilisatio	on (measured	with: aml	bulating distance	on postoperative	day 1; Bette	r indicated by high	er values)					
		very serious ¹	no serious inconsistency	no serious indirectness	serious ²	none	44	41	-	MD 89 lower (144.35 to 33.65 lower)	⊕OOO VERY LOW	IMPORTANT

Joint replacement: DRAFT FOR CONSULT Anaesthesia for elective knee joint replacement

² Downgraded by 1 increment if the majority of the evidence was at high risk of bias and downgraded by 2 increments if the majority of the evidence was at very high risk of bias. 3 Downgraded by 1 increment if the confidence interval crossed 1 MID or by 2 increments if the confidence interval crossed both MIDs.

1 Table 25: Clinical evidence profile: Regional anaesthesia with LIA versus general anaesthesia with LIA

			Quality as				No of patien			Effect				
No of studies	Design	Risk of bias	Inconsistency	Indirectness	Imprecision	Other considerations	Regional with LIA versus general with LIA	Control	Relative (95% CI)	Absolute	Quality	Importance		
Thrombo	embolic com	plications	s (follow-up uncle	ear; assessed w	ith: Pulmonary	embolism)								
1	randomised trials			no serious indirectness	very serious ²	none	1/60 (1.7%)	1/60 (1.7%)	RR 1 (0.06 to 15.62)	0 fewer per 1000 (from 16 fewer to 244 more)	⊕OOO VERY LOW	CRITICAL		
Length of	ngth of stay (Better indicated by lower values)													
1	randomised trials		no serious inconsistency	no serious indirectness	serious ²	none	60	60	ı	MD 6 higher (2.51 to 9.49 higher)	⊕⊕OO LOW	IMPORTANT		
Nausea (a	assessed wit	h: Mornin	g and afternoon	of day after sur	gery)									
2	randomised trials	serious ¹	very serious ³	no serious indirectness	very serious ²	none	0/120 (0%)	17/120 (14.2%)	See comment ⁴	140 fewer per 1000 (from 680 fewer to 400 more) ⁵	⊕OOO VERY LOW	IMPORTANT		
Mobilisat	ion within 24	hours aft	er surgery											
1	randomised trials			no serious indirectness	no serious imprecision	none	59/60 (98.3%)	60/60 (100%)	RR 0.98 (0.94 to 1.03)	20 fewer per 1000 (from 60 fewer to 30 more)		IMPORTANT		

- ¹ Downgraded by 1 increment if the majority of the evidence was at high risk of bias and downgraded by 2 increments if the majority of the evidence was at very high risk of bias.

 ² Downgraded by 1 increment if the confidence interval crossed 1 MID or by 2 increments if the confidence interval crossed both MIDs.

 ³ Downgraded by 1 or 2 increments because the point estimate varies widely across studies, unexplained by subgroup analysis. Random effects (DerSimonian and Laird) model was employed.

 ⁴ Analysis with risk difference due to low events rate

 ⁵ Absolute effect calculated with risk difference

6 Table 26: Clinical evidence profile: Regional anaesthesia with nerve block versus general anaesthesia with nerve block

			Quality asse	essment			No of patients			Effect		
No of studies	Design	Risk of bias	Inconsistency	Indirectness	Imprecision	Other considerations	Regional with nerve block versus general with nerve block		Relative (95% CI)	Absolute	Quality	Importance
Postoper	ative pain (fo	llow-up 1 da	ays; measured wi	th: Defence and	l Veterans Pair	n Rating Scale; rai	nge of scores: 0-10; Be	tter indic	cated by	lower values)		
-				no serious indirectness	serious ¹	none	41	47	-	MD 0.4 lower (1.24 lower to 0.44 higher)	⊕⊕⊕O MODERATE	CRITICAL
Length o	f stay (Better	indicated b	y lower values)									
					no serious imprecision	none	41	47	-	MD 2 lower (13.84 lower to 9.84 higher)	⊕⊕⊕⊕ HIGH	IMPORTANT
Mobilisat	ion (measure	d with: amb	oulation distance	on postoperativ	ve day 1; Better	indicated by high	ner values)					
	randomised trials		no serious inconsistency		no serious imprecision	none	41	47	-	MD 17 higher (39.45 lower to 73.45 higher)	⊕⊕⊕O MODERATE	IMPORTANT

¹ Downgraded by 1 increment if the confidence interval crossed 1 MID or by 2 increments if the confidence interval crossed both MIDs.

² Downgraded by 1 increment if the majority of the evidence was at high risk of bias and downgraded by 2 increments if the majority of the evidence was at very high risk of bias.

3 Table 27: Clinical evidence profile: General and regional anaesthesia versus general anaesthesia and nerve block

			Quality asse	essment			No of patients			Effect		
No of studies	Design	Risk of bias	Inconsistency	Indirectness	Imprecision	Other considerations	General and regional versus general and nerve block	Control	Relative (95% CI)	Absolute	Quality	Importance
Postoper	ative pain (fo	llow-up d										
1	randomised trials	very serious ¹		no serious indirectness	serious ²	none	23/29 (79.3%)	16/30 (53.3%)	RR 1.49 (1.01 to 2.18)	261 more per 1000 (from 5 more to 629 more)	⊕000 VERY LOW	CRITICAL
Nausea/V	omiting (folio	ow-up pric	or to hospital disc	harge)								
	randomised trials	serious ¹		no serious indirectness	very serious ²	none	6/30 (20%)	4/30 (13.3%)	RR 1.5 (0.47 to 4.78)	67 more per 1000 (from 71 fewer to 504 more)	⊕OOO VERY LOW	IMPORTANT
Mobilisat	ion within 24	hours aft	er surgery (asses	sed with: Ability	to perform	a straight-leg rais	e)					
	randomised trials	serious ¹		no serious indirectness	very serious ²	none	4/30 (13.3%)	7/30 (23.3%)	RR 0.57 (0.19 to 1.75)	100 fewer per 1000 (from 189 fewer to 175 more)	⊕000 VERY LOW	IMPORTANT

¹ Downgraded by 1 increment if the majority of the evidence was at high risk of bias and downgraded by 2 increments if the majority of the evidence was at very high risk of bias. ² Downgraded by 1 increment if the confidence interval crossed 1 MID or by 2 increments if the confidence interval crossed both MIDs.

1 Table 28: Clinical evidence profile: Regional anaesthesia with LIA versus regional anaesthesia

Table 2	8: Clinica												
			Quality asse	essment			No of patien	ts		Effect	Quality	Importance	
No of studies	Design	Risk of bias	Inconsistency	Indirectness	Imprecision	Other considerations	Regional with LIA versus regional	Control	Relative (95% CI)	Absolute	Quanty	Importance	
Postoperative pain (follow-up 0-1 days; measured with: VAS; range of scores: 0-10; Better indicated by lower values)													
6 ¹	randomised trials	serious ²	no serious inconsistency	no serious indirectness	serious ³	none	222	191	-	MD 0.66 lower (1.13 to 0.2 lower)	⊕⊕OO LOW	CRITICAL	
Postoper	coperative pain (follow-up while still admitted in hospital; assessed with: Person removed from study due to pain)												
1	randomised trials	serious ²		no serious indirectness	very serious ³	none	0/27 (0%)	3/29 (10.3%)	Peto OR 0.13 (0.01 to 1.35)	90 fewer per 1000 (from 102 fewer to 36 more)	⊕OOO VERY LOW	CRITICAL	
Thrombo	embolic comp	olications	(follow-up unclea	r; assessed with	n: Pulmonary	embolism)							
2	randomised trials	serious ²	serious ⁴	no serious indirectness	very serious ³	none	1/125 (0.8%)	1/125 (0.8%)	Peto OR 1 (0.14 to 7.01)	0 fewer per 1000 (from 7 fewer to 48 more)	⊕OOO VERY LOW	CRITICAL	
Hospital ı	eadmissions	(follow-u	p within 6 weeks o	of surgery; asse	ssed with: Tr	eatment for stiffn	ess or reoperation)					
3	randomised trials		no serious inconsistency	no serious indirectness	very serious³	none	6/200 (3%)	10/200 (5%)	RR 0.62 (0.24 to 1.61)	19 fewer per 1000 (from 38 fewer to 31 more)	⊕OOO VERY LOW	CRITICAL	

	10000
ORTANT	200
	0014 0 1411
ORTANT	
	2001101
ORTANT	
ORTANT	

Postoper	Postoperative use of analgesia (follow-up 1 days; assessed with: Use of rescue medication)													
1	randomised trials		no serious inconsistency	no serious indirectness	very serious ³	none	18/50 (36%)	23/50 (46%)	RR 0.78 (0.49 to 1.26)	101 fewer per 1000 (from 235 fewer to 120 more)		IMPORTANT		
Postoper	Postoperative use of analgesia (follow-up at varying in-hospital time points; measured with: PCA use or narcotic consumption; Better indicated by lower values)													
6 ¹	randomised trials	serious ²	very serious ⁴	no serious indirectness	serious ³	none	209	210	-	SMD 0.34 lower (0.54 to 0.15 lower)	⊕OOO VERY LOW	IMPORTANT		
Length of	ength of stay (Better indicated by lower values)													
3		very serious ²	very serious ⁴	no serious indirectness	serious ³	none	87	86	-	MD 0.24 higher (1.54 lower to 2.02 higher)	⊕OOO VERY LOW	IMPORTANT		
Nausea (or vomiting in	1 study)	(follow-up varying	in-hospital time	points)									
5	randomised trials		no serious inconsistency	no serious indirectness	very serious ³	none	31/151 (20.5%)	21/124 (16.9%)	RR 0.90 (0.56 to 1.45)	17 fewer per 1000 (from 75 fewer to 76 more)	⊕OOO VERY LOW	IMPORTANT		

¹ 2 intervention groups from Han 2007 utilised in this analysis. Comparator group halved in size to prevent double counting.

² Downgraded by 1 increment if the majority of the evidence was at high risk of bias and downgraded by 2 increments if the majority of the evidence was at very high risk of bias.

³ Downgraded by 1 increment if the confidence interval crossed 1 MID or by 2 increments if the confidence interval crossed both MIDs.

1 Table 29: Clinical evidence profile: Regional anaesthesia with nerve block versus regional anaesthesia

Table 2	es. Cilnica	ıı eviden	ce prome: R	egionai ana	iestnesia w	itti nerve bio	ock versus re	gional	anaestne	251d			
			Quality ass	essment			No of patien	its		Effect			
No of studies	Design	Risk of bias	Inconsistency	Indirectness	Imprecision	Other considerations	Regional with nerve block versus regional	Control	Relative (95% CI)	Absolute	Quality	Importance	
-	estoperative pain (follow-up 2 hours after surgery or postoperative day 1; measured with: Defence and Veterans Pain Rating Scale or VAS; range of scores: 0-10; Better indicated lower values)												
			no serious inconsistency	no serious indirectness	no serious imprecision	none	61	64	-	MD 1.34 lower (2.01 to 0.68 lower)	⊕⊕⊕⊕ HIGH	CRITICAL	
Postopera	stoperative pain (follow-up postoperative day 1; assessed with: VAS >/= 6)												
	randomised trials	serious ¹	no serious inconsistency	no serious indirectness	no serious imprecision	none	2/41 (4.9%)	12/39 (30.8%)	RR 0.16 (0.04 to 0.66)	258 fewer per 1000 (from 105 fewer to 295 fewer)	⊕⊕⊕O MODERATE	CRITICAL	
Postopera	ative use of a	analgesia (f	ollow-up 1 days;	measured with:	Accumulated	morphine consun	nption ; Better indi	icated by	lower value	es)			
	randomised trials	serious ¹	no serious inconsistency	no serious indirectness	serious ²	none	20	20	-	MD 10.08 lower (17.88 to 2.28 lower)	⊕⊕OO LOW	IMPORTANT	
Length of	stay (Better	indicated b	y lower values)					,					
	randomised trials		no serious inconsistency	no serious indirectness	serious ²	none	41	44	-	MD 8 lower (16.5 lower to 0.5 higher)		IMPORTANT	

Joint replacement: DRAFT FOR CONSULTATION Anaesthesia for elective knee joint replacement

Nausea (lausea (follow-up while in hospital)													
	randomised trials			no serious indirectness	serious ³	none	0/20 (0%)	0/20 (0%)	See comment ⁴	0 fewer per 1000 (from 90 fewer to 90 more) ⁵		IMPORTANT		
Mobilisat	Mobilisation: (follow-up mean 1 days; measured with: Ambulation distance on postoperative day 1; Better indicated by higher values)													
	randomised trials			no serious indirectness	serious ²	none	41	44	-	MD 89 higher (33.65 to 144.35 higher)	⊕⊕OO LOW	IMPORTANT		

Anaesthesia for elective knee joint replacement

6 Table 30: Clinical evidence profile: Regional anaesthesia with LIA versus regional anaesthesia with nerve block

			Quality as	sessment			No of patient	s	ı	Effect			
No of studies	Design	Risk of bias	Inconsistency	Indirectness	Imprecision	Other considerations	Regional with LIA versus regional with nerve block	Control	Relative (95% CI)	Absolute	Quality	Importance	
Postoper	Postoperative pain (follow-up all at some point before the end of postoperative day 1; measured with: VAS or NRS; range of scores: 0-10; Better indicated by lower values)												
	randomised trials		no serious inconsistency	no serious indirectness	serious ²	none	160	159	-	MD 0.95 lower (1.5 to 0.39 lower)	⊕⊕OO LOW	CRITICAL	

Downgraded by 1 increment if the majority of the evidence was at high risk of bias and downgraded by 2 increments if the majority of the evidence was at very high risk of bias.

Downgraded by 1 increment if the confidence interval crossed 1 MID or by 2 increments if the confidence interval crossed both MIDs.

Downgraded one increment for imprecision as it is a small study with no events.

Analysed using risk difference due to zero events in both groups

Absolute effect calculated using the risk difference

	randomised trials	serious ¹	no serious inconsistency	no serious indirectness	no serious imprecision	none	100	100	-	MD 6.9 lower (9.34 to 4.46 lower)	⊕⊕⊕O MODERATE	CRITICA
romb	pembolic com	plication	s (follow-up und	elear; assessed	with: DVT)							
	randomised trials	serious ¹	no serious inconsistency	no serious indirectness	very serious ²	none	0/35 (0%)	1/35 (2.9%)	Peto OR 0.14 (0.0 to 6.82)	25 fewer per 1000 (from 29 fewer to 166 more)	⊕OOO VERY LOW	CRITIC
spital	readmission	s (follow-	up mean 4 week	s; assessed with	th: For irrigation	n, debridement an	d polythene exchan	ge)	l			
	randomised trials	serious ¹	no serious inconsistency	no serious indirectness	very serious ²	none	1/20 (5%)	0/20 (0%)	Peto OR 7.39 (0.15 to 372.38)	50 more per 1000 (from 80 fewer to 180 more) ³	⊕000 VERY LOW	CRITIC
stope	rative use of	analgesia	(follow-up 48 h	ours after surge	ery; measured w	vith: Number of s	uppositories used; B	setter inc	licated by low	er values)		
	randomised trials	serious ¹	no serious inconsistency	no serious indirectness	no serious imprecision	none	100	100	-	MD 0.1 higher (0.27 lower to 0.47 higher)		IMPORT
stope	rative use of	analgesia	(follow-up vary	ing time points	no later than po	ostoperative day 3	; measured with: Us	sage in n	ng; Better indi	cated by lower valu	ıes)	
	randomised trials	serious ¹	serious ⁴	no serious indirectness	serious ²	none	195	194	-	SMD 0.29 lower (0.61 lower to 0.03 higher)	0000	IMPORT

Joint replacement: DRAFT FOR CONSULTATION Anaesthesia for elective knee joint replacement

4		randomised trials		no serious inconsistency		no serious imprecision	none	105	109	-	MD 0.29 lower (0.61 lower to 0.03 higher)		IMPORTANT	
ľ	Nausea (and vomiting in one paper) (follow-up unclear)													
2		randomised trials		no serious inconsistency	no serious indirectness	very serious ²	none	12/120 (10%)	9/120 (7.5%)	`	24 more per 1000 (from 31 fewer to 146 more)		IMPORTANT	

Anaesthesia for elective knee joint replacement

FOR CONSULTATION

5 Table 31: Clinical evidence profile: Regional anaesthesia with nerve block and LIA versus regional anaesthesia with LIA

			Quality ass	essment			No of patients			Effect			
No of studies	Design	Risk of bias	Inconsistency	Indirectness	Imprecision	Other	Regional with nerve block and LIA versus regional with LIA		Relative (95% CI)	Absolute	Quality	Importance	
Postoper	Postoperative pain (follow-up in-hospital period; assessed with: Requiring rescue IV PCA)												
1	randomised trials			no serious indirectness	very serious ²	none	23/68 (33.8%)	26/62 (41.9%)	RR 0.81 (0.52 to 1.26)	80 fewer per 1000 (from 201 fewer to 109 more)	⊕OOO VERY LOW	CRITICAL	
Postoper	ostoperative pain (follow-up varying within 1 day of surgery ; measured with: VAS or NRS; range of scores: 0-10; Better indicated by lower values)												

¹ Downgraded by 1 increment if the majority of the evidence was at high risk of bias and downgraded by 2 increments if the majority of the evidence was at very high risk of bias.

² Downgraded by 1 increment if the confidence interval crossed 1 MID or by 2 increments if the confidence interval crossed both MIDs.

³ Absolute effect calculated using the risk difference. RD: 0.05 [-0.08, 0.18]

⁴ Downgraded by 1 or 2 increments because the point estimate varies widely across studies, unexplained by subgroup analysis. Random effects model used.

										10 1121 101101,	VEIXI LOW			
Postoper	Postoperative use of analgesia (follow-up varying within 3 days of surgery; measured with: Opioid consumption; Better indicated by lower values)													
4	randomised trials			no serious indirectness	serious ²	none	212	205	-	SMD 0.24 lower (0.43 to 0.05 lower)	⊕⊕OO LOW	IMPORTANT		
Length o	ength of stay (Better indicated by lower values)													
1	randomised trials				no serious imprecision	none	51	51	-	MD 0 higher (0.66 lower to 0.66 higher)	⊕⊕⊕O MODERATE	IMPORTANT		
Nausea c	or vomiting (f	ollow-up w	hile in hospital)											
1	randomised trials			no serious indirectness	serious ²	none	39/68 (57.4%)	41/62 (66.1%)	RR 0.87 (0.66 to 1.14)	86 fewer per 1000 (from 225 fewer to 93 more)	⊕⊕OO LOW	IMPORTANT		
Mobilisat	tion (measure	ed with: Dis	tance walked on	postoperative	day 1; Better ir	ndicated by highe	r values)							
1		no serious risk of bias		no serious indirectness	serious ²	none	43	42	-	MD 6.6 higher (16.44 lower to	⊕⊕⊕O MODERATE	IMPORTANT		

144

143

Anaesthesia for elective knee joint replacement

MD 1.8 lower (2.34

to 1.27 lower)

29.64 higher)

 $\oplus OOO$

VERY LOW

very serious³

serious1

randomised

serious²

none

no serious

indirectness

 ¹ Downgraded by 1 increment if the majority of the evidence was at high risk of bias and downgraded by 2 increments if the majority of the evidence was at very high risk of bias.
 2 Downgraded by 1 increment if the confidence interval crossed 1 MID or by 2 increments if the confidence interval crossed both MIDs.
 3 Downgraded by 1 or 2 increments because the point estimate varies widely across studies, unexplained by subgroup analysis. Random effects model used.

	_
	7
	_
5	\overline{z}
_	\subset
	Ξ
	ά
	(I

1 Table 32: Clinical evidence profile: Regional anaesthesia with nerve block and LIA versus regional anaesthesia with nerve block

Table	Table 32: Clinical evidence profile: Regional anaestnesia with nerve block and LIA versus regional anaestnesia with nerve block											
			Quality as	sessment			No of patients			Effect		
No of studies	Design	Risk of bias	Inconsistency	Indirectness	Imprecision	Other considerations	Regional with nerve block and LIA versus regional with nerve block	Control	Relative (95% CI)	Absolute	Quality	Importance
Postoper	Postoperative pain (follow-up varies within 1 day surgery; measured with: VAS or NRS; range of scores: 0-10; Better indicated by lower values)											
3	randomised trials	serious ¹	very serious ²	no serious indirectness	serious ³	none	121	119	-	MD 1.72 lower (2.26 to 1.17 lower)	⊕OOO VERY LOW	CRITICAL
Postope	ative use of	analgesia	ı (follow-up varie	s within 3 days	of surgery; me	easured with: Opi	oid consumption; Better	rindicat	ed by lower	values)		
3	randomised trials	serious ¹	no serious inconsistency	no serious indirectness	serious ³	none	121	119	-	SMD 0.66 lower (0.92 to 0.4 lower)	⊕⊕OO LOW	IMPORTANT
Length o	f stay (Better	indicate	d by lower values	s)								
2	randomised trials	serious ¹	no serious inconsistency	no serious indirectness	no serious imprecision	none	83	88	-	MD 0.18 lower (0.53 lower to 0.18 higher)		IMPORTANT
Nausea (follow-up wit	hin 24 ho	ours of surgery)									
1	randomised trials	serious ¹	no serious inconsistency	no serious indirectness	very serious ³	none	1/20 (5%)	2/20 (10%)	RR 0.5 (0.05 to	50 fewer per 1000 (from 95 fewer to	⊕OOO VERY LOW	IMPORTANT

Joint replacement: DRAFT FOR CONSULTATION Anaesthesia for elective knee joint replacement

		C
Ν		_
ċ	i	d
	_	C
		5
		c
		Ò
		į
		ζ
		1
		-
		-

								5.08)	408 more)	
Mobilis	ation within 24	l hours at	fter surgery							
1	randomised trials		no serious inconsistency	no serious imprecision	none	5/16 (31.3%)	0/16 (0%)	RR 9.94 (1.52 to 65.02)	310 more per 1000 (from 80 more to 550 more) ⁴	 IMPORTANT

Anaesthesia for elective knee joint replacement

5 Table 33: Clinical evidence profile: General anaesthesia with LIA versus general anaesthesia

	Quality assessment					No of patients		Effect		Quality	Importance	
No of studies	Design	Risk of bias	Inconsistency	Indirectness	Imprecision	Other considerations	General with LIA versus general	Control	Relative (95% CI)	Absolute	Quanty	in portained
Thrombo	romboembolic complications (follow-up unclear; assessed with: Proximal DVT)											
	randomised trials	serious ¹			very serious ²	none	1/24 (4.2%)	0/24 (0%)		40 more per 1000 (from 70 fewer to 150 more) ³	⊕OOO VERY LOW	CRITICAL
Length of	stay (Better i	ndicated	by lower values)									
	randomised trials			no serious indirectness	serious ²	none	24	24	-	MD 16 lower (47.12 lower to 15.12 higher)	⊕⊕OO LOW	IMPORTANT

¹ Downgraded by 1 increment if the majority of the evidence was at high risk of bias and downgraded by 2 increments if the majority of the evidence was at very high risk of bias. ² Downgraded by 1 or 2 increments because the point estimate varies widely across studies, unexplained by subgroup analysis. Random effects model used. ³ Downgraded by 1 increment if the confidence interval crossed 1 MID or by 2 increments if the confidence interval crossed both MIDs. ⁴ Absolute effect calculated using the risk difference. RD: 0.31 [0.08, 0.55]]

Nausea (f	Nausea (follow-up unclear)											
	randomised trials			no serious indirectness	very serious ²	none	9/24 (37.5%)	11/24 (45.8%)	RR 0.82 (0.42 to 1.61)	82 fewer per 1000 (from 266 fewer to 280 more)		IMPORTANT

Anaesthesia for elective knee joint replacement

FOR CONSULTATION

Table 34: Clinical evidence profile: General anaesthesia with nerve block versus general anaesthesia

	Quality assessment						No of patients		Effect			
No of studies	Design	Risk of bias	Inconsistency	Indirectness	Imprecision	Other considerations	General with nerve block versus general	Control	Relative (95% CI)	(95% Absolute		Importance
Postoperative pain (measured with: VAS at rest on postoperative day 0; range of scores: 0-100; Better indicated by lower values)												
	randomised trials	very serious ²		no serious indirectness	serious ⁴	none	61	30	-	MD 10.34 lower (32.03 lower to 11.35 higher)	⊕OOO VERY LOW	CRITICAL
Postopera	Postoperative use of analgesia (measured with: Morphine consumption via PCA in mg on postoperative day 0; Better indicated by lower values)											
	randomised trials	very serious ²	,		no serious imprecision	none	61	30	-	MD 13.54 lower (25.74 to 1.34 lower)	⊕OOO VERY LOW	IMPORTANT

¹ Downgraded by 1 increment if the majority of the evidence was at high risk of bias and downgraded by 2 increments if the majority of the evidence was at very high risk of bias ² Downgraded by 1 increment if the confidence interval crossed 1 MID or by 2 increments if the confidence interval crossed both MIDs ³ Absolute effect calculated using the risk difference. RD: 0.04 (-0.07, 0.15)

¹ Both results from the same study but utilising different treatment groups ² Downgraded by 1 increment if the majority of the evidence was at high risk of bias and downgraded by 2 increments if the majority of the evidence was at very high risk of bias.

1 ³ Downgraded by 1 or 2 increments because the point estimate varies widely across studies, unexplained by subgroup analysis. Random effects model used. ⁴ Downgraded by 1 increment if the confidence interval crossed 1 MID or by 2 increments if the confidence interval crossed both MIDs.

3 Table 35: Clinical evidence profile: General anaesthesia with LIA versus general anaesthesia with nerve block

	Quality assessment						No of patients		Effect		Quality	
No of studies	Design	Risk of bias	Inconsistency	Indirectness	Imprecision	Other considerations	General with LIA versus general with nerve block	Control	Relative (95% CI)	Absolute	Quality	Importance
Postoper	Postoperative use of analgesia (follow-up 48 hours after surgery; measured with: Opioid consumption; Better indicated by lower values)											
1	randomised trials	very serious ¹	no serious inconsistency	no serious indirectness	serious ²	none	41	34	-	MD 2.99 lower (8.1 lower to 2.12 higher)	⊕OOO VERY LOW	IMPORTANT
Length of	f stay (Better	indicated	by lower values)									
2	randomised trials	very serious ¹	no serious inconsistency	no serious indirectness	serious ²	none	61	54	-	MD 0.24 lower (0.44 to 0.05 lower)	⊕OOO VERY LOW	IMPORTANT
Mobilisat	ion 24 or 31 h	nours afte	r surgery (follow-	up postoperativ	e day 1; assess	ed with: Varying:	walking 10m or mobi	lised to	stand)			
2	randomised trials	very serious ¹	no serious inconsistency	no serious indirectness	no serious imprecision	none	60/61 (98.4%)	53/54 (98.1%)	RR 1.01 (0.93 to 1.08)	10 more per 1000 (from 69 fewer to 79 more)	⊕⊕OO LOW	IMPORTANT

⁴ Downgraded by 1 increment if the majority of the evidence was at high risk of bias and downgraded by 2 increments if the majority of the evidence was at very high risk of bias. 5 Downgraded by 1 increment if the confidence interval crossed 1 MID or by 2 increments if the confidence interval crossed both MIDs.

1 Table 36: Clinical evidence profile: General anaesthesia with nerve block and LIA versus general anaesthesia with LIA

	Quality assessment					No of patients		Effect		Quality		
No of studies	Design	Risk of bias	Inconsistency	Indirectness	Imprecision	Other considerations	General with nerve block and LIA versus general with LIA	Control	Relative (95% CI)	Absolute	Quality	Importance
Postopera	ative pain (fo	llow-up 24	I hours after surg	ery; measured v	vith: Unclear	scale; range of s	cores: 0-4; Better indicat	ed by lo	wer values)			
		very serious ¹	no serious inconsistency	no serious indirectness	serious ²	none	27	28	-	MD 0.1 lower (0.58 lower to 0.38 higher)	⊕OOO VERY LOW	CRITICAL
Thrombo	embolic com	olications	(follow-up while i	n hospital; asse	essed with: T	hromboembolic e	events)					
		very serious ¹	no serious inconsistency	no serious indirectness	serious ³	none	0/27 (0%)	0/28 (0%)	See comment ⁴	0 fewer per 1000 (from 70 fewer to 70 more) ⁵	⊕OOO VERY LOW	CRITICAL
Postopera	Postoperative use of analgesia (follow-up within 24 hours of surgery; measured with: Fentanyl use via PCA; Better indicated by lower values)											
		very serious ¹	no serious inconsistency	no serious indirectness	serious ²	none	27	28	-	MD 0.53 lower (0.84 to 0.22 lower)	⊕OOO VERY LOW	IMPORTANT

Anaesthesia for elective knee joint replacement

¹ Downgraded by 1 increment if the majority of the evidence was at high risk of bias and downgraded by 2 increments if the majority of the evidence was at very high risk of bias.

² Downgraded by 1 increment if the confidence interval crossed 1 MID or by 2 increments if the confidence interval crossed both MIDs.

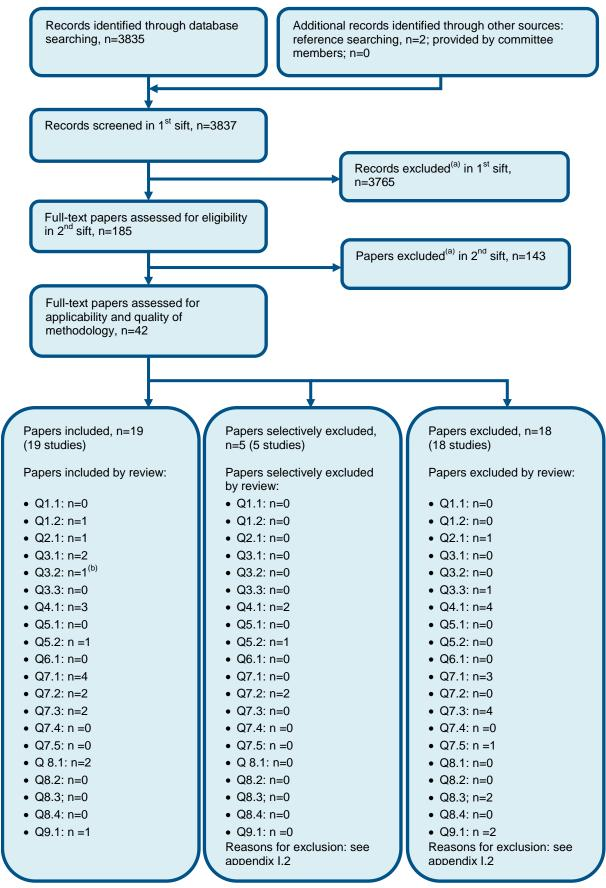
³ Downgraded one increment for imprecision as it is a small study with no events.

⁴ Analysis by risk difference due to zero events in both treatment arms

⁵ Absolute effect calculated using the risk difference

1 Appendix G: Health economic evidence ₂ selection

Figure 66: Flow chart of health economic study selection for the guideline



- a) Non-relevant population, intervention, comparison, design or setting; non-English language
- b) One study was applicable to both Q3.1 and Q3.2

Appendix H: Health economic evidence tables

Study	Marques 2015 ¹⁷⁰			
Study details	Population & interventions	Costs	Health outcomes	Cost effectiveness
Economic analysis: Cost-utility analysis Study design: Within-trial analysis (APEX trial) Approach to analysis: Analysis of the costs and outcomes of different anaesthetic regimens for people undergoing TKR Perspective: UK NHS Follow-up: 12 months post operatively Discounting: Costs: N/A; Outcomes: N/A	Population: People who have undergone primary TKR Cohort characteristics: n=316 Start age: NR Male: NR Intervention 1: Standard anaesthetic regimen which consisted of a femoral nerve block in addition to spinal or general anaesthesia Intervention 2: Intra-operative LAI, administered before wound closure, in addition to the standard anaesthetic regimen	Intervention 1: NR Intervention 2: NR Intervention 2: NR Incremental (2–1): Intervention 2 saved £77 per person (95% CI: -£451 to £296; p=0.68) Currency & cost year: 2013 UK Pounds Cost components incorporated: Operating theatre time, intra-operative LAI injection (for intervention group), time spent in recovery, number of days admitted to ward after surgery. After discharge costs included, accident and emergency visits, inpatient and outpatient visits. Secondary care, community based care, medication and social service use were recorded via questionnaire.	QALYs (mean per patient): Intervention 1: NR Intervention 2: NR Incremental (2–1): Intervention 2 gave 0.009 more QALYs (95% CI: -0.030 to 0.049; p=0.64) Inpatient admissions after discharge (total): Intervention 1: 110/159 (69.2%) ^(a) Intervention 2: 103/157 (65.6%)	Intervention 2 dominates Intervention 1 Analysis of uncertainty: A probabilistic sensitivity analysis investigating 4 scenarios was conducted; excluding PSS costs, using macro-costed prescribed medications, 50% higher local inpatient costs and 50% lower local inpatient costs. Intervention 2 remained dominant in all instances. In the base case there was a 60% probability that LAI was cost effective at a threshold of £20,000 per QALY gained.

Data sources

Health outcomes: QALYs calculated from patient questionnaires filled out at 3, 6 and 12 months after surgery Quality-of-life weights: Trial participants filled out the EQ-5D-3L questionnaire. Cost sources: Resource use was estimated from medical records and patient logs and questionnaires. Unit costs for the initial hospital stay were obtained from the North Bristol Trust finance department. Unit costs for LAI injections were provided by the Management and Procurement Department at North Bristol NHS Trust. HRGs for secondary care visits were valued using 2012/13 NHS Reference Costs. Community-based costs were obtained from Curtis' unit costs for health and social care. Costs for prescribed medications were taken from the BNF.

Comments

Source of funding: National Institute for Health Research **Limitations:** Complete cost and QALY data was available for only 142/316 (45%) of participants. The final dataset therefore included imputed missing costs and outcome data; outcomes from a single RCT excluded from the clinical review as it is not possible to tell if patients received general or regional anaesthesia.

10

11

Overall applicability: (b) Partially applicable Overall quality: (c) Potentially serious limitations

Abbreviations: BNF; British National Formulary; EQ-5D= Euroqol 5 dimensions (scale: 0.0 [death] to 1.0 [full health], negative values mean worse than death); HRGs; healthcare resource groups; ICER= incremental cost-effectiveness ratio; LAI: local anaesthetic wound infiltration; NR= not reported; PSS: personal social services; QALYs= quality-adjusted life years; TKR: total knee replacement.

- (a) Figures from available cases before imputation for missing data
- (b) Directly applicable / Partially applicable / Not applicable
- (c) Minor limitations / Potentially serious limitations / Very serious limitations
- (d) This study was excluded from the clinical review as it was not possible to determine if participants had received spinal or general anaesthesia. It has been included as economic evidence as it may still provide useful cost information for the committee

Appendix I: Nerve block threshold analysis

- 2 A threshold analysis was conducted in order to determine the likelihood of the addition of
- 3 nerve block to any anaesthetic regimen being cost effective. The analysis was deemed
- 4 necessary by the committee given the lack of health economic evidence about the addition of
- 5 nerve block.

I.16 Method

- 7 The analysis uses estimates of incremental cost to find what QALY or health related quality
- 8 of life (HRQoL) gain is required at a given threshold of cost effectiveness. The threshold
- 9 selected for this analysis was £20,000 in line with the NICE reference case. A range of
- 10 incremental costs (see Table 37) driven by the time required to administer the nerve block
- 11 (30 minutes, 10 minutes and 5 minutes) and if the cost of theatre time was incorporated (yes
- 12 or no) were included in the analysis. The rationale for having theatre time included as a cost
- 13 variable was that the committee suggested that if 2 anaesthetists are available a nerve block
- 14 can be administered in the anaesthesia room, not incurring additional theatre time costs.
- 15 Therefore, for scenarios where theatre time was not included, 2 consultant anaesthetists
- 16 were costed in. Whereas when theatre time was included, only one consultant anaesthetist
- 17 was costed in. The time required to administer a nerve block reflected the experience of the
- 18 staff member in giving it, a quicker time equates to a more experienced staff member. These
- 19 factors were investigated in line with the committee's agreement that they were variable in
- 20 current practice. Other resources used for nerve block administration were taken from
- 21 CG124¹⁹⁶ and agreed by the committee.
- 22 The different incremental cost estimates were substituted into the equation for the
- 23 incremental cost-effectiveness ratio (ICER). The equation was then rearranged (see equation
- 24 below) to find the incremental QALY gain needed for the nerve block intervention to be cost
- 25 effective at £20,000.
- 26 ICER = Incremental costs ÷ Incremental QALY
- 27 Therefore:
- 28 Incremental QALY = Incremental costs ÷ ICER
- 29 Following this an additional factor was analysed that was deemed variable by the committee;
- 30 the time that nerve blocks have an effect upon people. The committee suggested that it could
- 31 be argued the effect ranges from a matter of hours to a lifetime. The analgesic effect of a
- 32 nerve block is variable but may be 8 hours on average for knee replacements. However, a 24
- 33 hour time horizon may be the most appropriate when considering acute post-operative
- 34 outcomes (for example, pain, post-operative nausea and vomiting). A longer time horizon of
- 35 10 days to 30 days may be most appropriate to account for the possible effect of anaesthetic
- 36 choice on adverse clinical outcomes (for example post-operative morbidity and mortality).
- 37 Lastly, an even longer time horizon would be needed to account for long term outcomes
- 38 (such as chronic pain, opioid dependence and range of motion). However, in line with the
- 39 pain score outcome included in the protocol, the maximum effect horizon included in the
- 40 analysis was 30 days. The different QALY gains calculated as outlined above were then
- 41 substituted into the QALY equation with the different time horizons (24 hours, 3 days, 10
- 42 days and 30 days). The equation was then rearranged to find the gain in HRQoL gain
- 43 needed to be cost effective at a threshold of £20,000 under each scenario.
- Incremental QALY = Incremental life years gained x Incremental utility (HRQoL)
- 45 Therefore:

- 1 Incremental utility (HRQoL) = Incremental QALY ÷ Incremental Life years gained
- 2 If the requisite HRQoL gain was greater than 1, then it was deemed not possible for the
- 3 addition of nerve blocks to be cost effective under that scenario. The assumed scale of
- 4 health related quality of life was 0 to 1 where 1 is the maximum health related quality of life
- 5 and 0 the least. This was chosen as the NICE Reference case states to use the EQ-5D
- 6 instrument that also uses a 0 to 1 scale. The smaller the gain needed in HRQoL, the more
- 7 likely the addition of nerve block was to be cost effective.
- 8 Table 37 shows the unit costs used to calculate the cost for the addition of a nerve block to
- 9 an anaesthetic regimen for a the different scenarios likely to represent current practice ion
- 10 the NHS
- 11 Table 37: UK 2018 cost for the addition of a nerve block to an anaesthetic regimen for
- 12 primary elective joint replacement when varying administration time and the inclusion
- 13 of theatre time cost

Extra time in theatre	Resource	Unit cost	Source
	Biogel	£1.07	NHS Hospital
	Chlorhexidine	£1.08	NHS Hospital
	Vial with Lidocaine 1% 10ml ampoule	£0.38	BNF
	Vial of 0.5% Levobupivacaine (5mg/ml)	£3.88	BNF
	Syringes (10ml)	£0.06	NHS Hospital
F'	Filter needle	£0.23	NHS Hospital
5 min	Regional block needle	£5.78	NHS Hospital
	Hypodermic needle	£1.35	NHS Hospital
	Cost per consultant anaesthetist (£1.80 per minute)	£9.00	PSSRU 2018
	Total cost excluding theatre time ^(a)	£31.83	
	Cost of theatre time (£20.50 per min)	£102.50	CG124
	Total cost including theatre time ^(b)	£125.33	
	Biogel	£1.07	NHS Hospital
	Chlorhexidine	£1.08	NHS Hospital
	Vial with Lidocaine 1% 10ml ampoule	£0.38	BNF
	Vial of 0.5% Levobupivacaine (5mg/ml)	£3.88	BNF
	Syringes (10ml)	£0.06	NHS Hospital
40	Filter needle	£0.23	NHS Hospital
10 min	Regional block needle	£5.78	NHS Hospital
	Hypodermic needle	£1.35	NHS Hospital
	Cost per consultant anaesthetist (£1.80 per minute)	£18.00	PSSRU 2018
	Total cost excluding theatre time ^(a)	£49.83	
	Cost of theatre time (£20.50 per min)	£205.00	CG124
	Total cost including theatre time ^(b)	£236.83	NHS Hospital
30 min	Biogel	£1.07	NHS Hospital

Chlorhexidine	£1.08	NHS Hospital
Vial with Lidocaine 1% 10ml ampoule	£0.38	BNF
Vial of 0.5% Levobupivacaine (5mg/ml)	£3.88	BNF
Syringes (10ml)	£0.06	NHS Hospital
Filter needle	£0.23	NHS Hospital
Regional block needle	£5.78	NHS Hospital
Hypodermic needle	£1.35	NHS Hospital
Cost per consultant anaesthetist (£1.80 per minute)	£54.00	PSSRU 2018
Total cost excluding theatre time ^(a)	£121.83	
Cost of theatre time (£20.50 per min)	£615.00	CG124
Total cost including theatre time ^(b)	£682.83	NHS Hospital

- 1 Source: PSSRU (Personal Social Services Research Unit)⁴⁹; CG124¹⁹⁶
- 2 (a) Total costs excluding theatre time included the cost of 2 anaesthetists
- 3 (b) It was assumed that the cost of theatre time from CG124 did not include personnel costs
- 4 (c) NHS hospital is Peterborough and Stamford Hospitals NHS Foundation Trust which provided information for
- 5 CG124¹⁹⁶

I.26 Results

- 7 The gain in QALY and gain in HRQoL needed under a range of different scenarios is shown
- 8 in Table 38. For a number of scenarios; particularly when the time to administer was 30
- 9 minutes, the intervention effect was 24 hours and when theatre time was included; the
- 10 likelihood of nerve blocks being cost effective was impossible given that the gain in HRQoL
- 11 needed was greater than 1. When the assumptions were softened to the middle values, the
- 12 gain in HRQoL was often not impossible (the gain needed was less than 1) but improbable.
- 13 Finally, when time to administer was 5 minutes, the intervention effect was 30 days and
- 14 when theatre time was excluded, the gain in HRQoL and therefore cost-effectiveness was
- 15 more realistic.

16 Table 38: Threshold analysis results

	Theatre		Gain in	Health re needed in	•	lity of life	gain
Time to add nerve block	time included	Incremental cost	QALY needed	24 hours	3 days	10 days	30 days
30 mins	Yes	£682.83	0.034	12.462	4.154	1.246	0.415
10 mins	Yes	£236.83	0.012	4.322	1.441	0.432	0.144
5 mins	Yes	£125.33	0.006	2.287	0.762	0.229	0.076
30 mins	No	£121.83	0.006	2.223	0.741	0.222	0.074
10 mins	No	£49.83	0.002	0.909	0.303	0.091	0.030

	Theatre		Gain in	Health related quality of life gain needed in:			
Time to add nerve block	time included	Incremental cost	QALY needed	24 hours	3 days	10 days	30 days
5 mins	No	£31.83	0.002	0.581	0.194	0.058	0.019

I.31 Conclusions

11

12

13

14

15

16

17

18

19

20

21

22

23

24

25

- 2 The results indicated that for some scenarios it is impossible for nerve blocks to be cost
- 3 effective, for others cost effectiveness is improbable, whilst for some it is possible.
- 4 The committee agreed that there is clinical benefit to the addition of nerve blocks, although
- 5 they are only likely to be cost effective when administered by an experienced anaesthetist
- 6 (leading to reduced administration time), theatre time is not included (so two anaesthetists
- 7 are present) and the time horizon is longer (as discussed, the most appropriate time horizon
- 8 is arguable). The circumstances when nerve blocks are cost effective may be found in some
- 9 hospitals but not in others. Therefore the committee decided on a recommendation to
- 10 consider the addition of a nerve block to LIA and regional or general anaesthesia.

26 Appendix J: Excluded studies

J.127 Excluded clinical studies

28 Table 39: Studies excluded from the clinical review

Study Exclusion reason

Study	Exclusion reason
Abdallah 2014 ¹	Inappropriate comparison
Affas 2011 ²	Incorrect interventions
Affas 2012 ³	Incorrect interventions
Aksoy 2013 ⁴	Unclear if the study population is people undergoing primary knee arthroplasty
Ali 2015 ⁶	Unclear if the study population is people undergoing primary knee arthroplasty
Allen 1998 ⁷	Unclear if the study population is people undergoing primary knee arthroplasty
Al-zahrani 2015 ⁵	Inappropriate comparison
Amundson 2017 ⁸	Incorrect interventions
Anastase 2014 ⁹	Inappropriate comparison
Andersen 2008 ¹³	Inappropriate comparison
Andersen 2010 ¹²	Unclear if the study population is people undergoing primary knee arthroplasty
Andersen 2010 ¹¹	Incorrect interventions
Andersen 2013 ¹⁰	Unclear if the study population is people undergoing primary knee arthroplasty
Angers 2019 ¹⁴	Inappropriate comparison
Ashraf 2013 ¹⁵	Unable to obtain
Axelsson 2005 ¹⁸	Unclear if the study population is people undergoing primary knee arthroplasty
Baldini 2006 ¹⁹	Conference abstract
Bali 2016 ²⁰	Unclear if the study population is people undergoing primary knee arthroplasty
Baranovic 2011 ²¹	Inappropriate comparison
Barastegui 2017 ²²	Unclear if the study population is people undergoing primary knee arthroplasty
Barrington 2005 ²³	Inappropriate comparison
Beaupre 2012 ²⁴	Observational study without adjustment for confounding
Bergeron 2009 ²⁵	Incorrect interventions
Bergese 2012 ²⁶	Inappropriate comparison
Bianconi 2003 ²⁷	Not review population
Binici bedir 2014 ²⁸	Incorrect interventions
Busch 2006 ³⁰	Unclear if the study population is people undergoing primary knee arthroplasty
Campbell 2008 ³¹	Unclear if the study population is people undergoing primary knee arthroplasty
Canakci 2017 ³²	Unclear if the study population is people undergoing primary knee arthroplasty
Canata 2016 ³³	Incorrect interventions
Carli 2010 ³⁴	Incorrect interventions
Chan 2012 ³⁷	Incorrect interventions
Chan 2013 ³⁵	Incorrect interventions
Chandy 2019 ³⁸	Incorrect interventions
Chaubey 2017 ³⁹	Unclear if the study population is people undergoing primary knee arthroplasty
Chaumeron 2013 ⁴⁰	Incorrect interventions

Study	Exclusion reason
Chinachoti 2012 ⁴¹	Unclear if the study population is people undergoing primary knee arthroplasty
Choi 2006 ⁴²	Not in English
Chong 2017 ⁴⁴	Systematic review with different inclusion criteria however included studies were checked for this review
Chu 2006 ⁴⁵	Incorrect interventions
Chun 2009 ⁴⁶	Not in English
Churadze 2013 ⁴⁷	Not in English
Cip 2016 ⁴⁸	Observational study without adjustment for confounding factors
D'ambrosio 2015 ⁵⁰	Incorrect interventions
De andres 1993 ⁵²	Not review population
Den hartog 2015 ⁵³	Not review population
Deng 2017 ⁵⁴	Not in English
Dong 2016 ⁵⁶	Systematic review with different inclusion criteria however included studies were checked for this review
Drakeford 1991 ⁵⁷	Unclear if the study population is people undergoing primary knee arthroplasty
Duggal 2015 ⁵⁸	Observational study without adjustment for confounding factors
Edwards 1992 ⁵⁹	Unclear if the study population is people undergoing primary knee arthroplasty
Ekin 2013 ⁶⁰	Not in English
Eledjam 2002 ⁶¹	Not review population
Eskandr 2016 ⁶²	Unclear if the study population is people undergoing primary knee arthroplasty
Essving 2009 ⁶⁴	Unclear if the study population is people undergoing primary knee arthroplasty
Essving 2010 ⁶⁵	Unclear if the study population is people undergoing primary knee arthroplasty
Essving 2011 ⁶³	Unclear if the study population is people undergoing primary knee arthroplasty
Etches 1995 ⁶⁶	Not review population
Ezri 2006 ⁶⁷	Inappropriate comparison
Fan 2015 ⁶⁹	Systematic review with different inclusion criteria however included studies were checked for this review
Fan 2016 ⁶⁸	Incorrect interventions
Fenten 2018 ⁷⁰	Incorrect interventions
Finn 2016 ⁷¹	Observational study without adjustment for confounding factors
Frassanito 2010 ⁷²	Incorrect interventions
Fu 2017 ⁷³	Systematic review with different inclusion criteria however included studies were checked for this review
Gallardo 2011 ⁷⁴	Not in English
Ganapathy 1997 ⁷⁵	Not review population
Ganapathy 1999 ⁷⁶	Unclear if the study population is people undergoing primary knee arthroplasty
Gandhi 2011 ⁷⁷	Inappropriate comparison
Gao 2017 ⁷⁸	Systematic review with different inclusion criteria however included studies were checked for this review
Gao 2017 ⁷⁹	Not in English

Study	Exclusion reason
Gao 2017 ⁸⁰	Not in English
Ghoneim 1988 ⁸¹	Not review population
Gi 2014 ⁸²	Unclear if the study population is people undergoing primary knee arthroplasty
Gomez-cardero 2010 ⁸³	Unclear if the study population is people undergoing primary knee arthroplasty
Gonano 2006 ⁸⁴	Not review population
Good 2007 ⁸⁵	Unclear if the study population is people undergoing primary knee arthroplasty
Grabowska-gawel 2003 ⁸⁷	Not in English
Grace 1995 ⁸⁸	Unclear if the study population is people undergoing primary knee arthroplasty
Guo 2015 ⁹⁰	Not in English
Gwam 2017 ⁹¹	Observational study without adjustment for confounding factors
Hadzic 2005 ⁹²	Not review population
Hadzic 2016 ⁹³	Inappropriate comparison
Han 2006 ⁹⁴	Not in English
Hanson 2016 ⁹⁶	Observational study without adjustment for confounding factors
Harsten 2013 ⁹⁷	Incorrect interventions
Hartrick 2006 ⁹⁹	Unclear if the study population is people undergoing primary knee arthroplasty
Hartrick 2011 ¹⁰⁰	Incorrect interventions
Hebl 2008 ¹⁰¹	Not review population
Hidaka 2005 ¹⁰²	Not review population
Himmelseher 2001 ¹⁰³	Unclear if the study population is people undergoing primary knee arthroplasty
Hirst 1996 ¹⁰⁵	Unclear if the study population is people undergoing primary knee arthroplasty
Horasanli 2010 ¹⁰⁶	Unclear if the study population is people undergoing primary knee arthroplasty
Horn 2015 ¹⁰⁷	Observational study without adjustment for confounding factors
Hou 2018 ¹⁰⁸	Not in English
Hsu 2013 ¹⁰⁹	Not review population
Hunt 2009 ¹¹⁰	Unclear if the study population is people undergoing primary knee arthroplasty
Ilfeld 2008 ¹¹²	Incorrect interventions
Ilfeld 2009 ¹¹⁴	Incorrect interventions
Ilfeld 2010 ¹¹³	Incorrect interventions
Ilfeld 2011 ¹¹⁵	Incorrect interventions
Ilfeld 2017 ¹¹¹	Incorrect interventions
Ishida 2016 ¹¹⁶	Observational study without adjustment for confounding factors
Jenstrup 2012 ¹¹⁷	Incorrect interventions
Jeong 2011 ¹¹⁸	Not in English
Johnson 2011 ¹¹⁹	Unclear if the study population is people undergoing primary knee arthroplasty
Jones 1990 ¹²⁰	Not review population
Jorgensen 1991 ¹²¹	Population includes people undergoing revision surgery
Jun 2015 ¹²²	Not in English

Study	Exclusion reason
Kacha 2018 ¹²³	Not review population
Kadic 2009 ¹²⁴	Incorrect interventions
Kadic 2016 ¹²⁵	Incorrect interventions
Kaloul 2004 ¹²⁶	Inappropriate comparison
Kampe 2002 ¹²⁷	Unclear if the study population is people undergoing primary knee arthroplasty
Kampe 2003 ¹²⁸	Unclear if the study population is people undergoing primary knee arthroplasty
Kampitak 2018 ¹³⁰	Incorrect interventions
Kampitak 2018 ¹²⁹	Unclear if the study population is people undergoing primary knee arthroplasty
Kandikatu 2006 ¹³¹	Unable to obtain
Kao 2015 ¹³²	Observational study without adjustment for confounding factors
Karlsen 2017 ¹³³	Systematic review with different inclusion criteria however included studies were checked for this review
Khan 2018 ¹³⁷	Unclear if the study population is people undergoing primary knee arthroplasty
Khan 2018 ¹³⁶	Unclear if the study population is people undergoing primary knee arthroplasty
Kilickaya 2016 ¹³⁸	Unclear if the study population is people undergoing primary knee arthroplasty
Kirkness 2016 ¹⁴⁰	Unclear if the study population is people undergoing primary knee arthroplasty
Kovalak 2015 ¹⁴¹	Unclear if the study population is people undergoing primary knee arthroplasty
Krenzel 2009 ¹⁴²	Incorrect interventions
Kudoh 2004 ¹⁴³	Unclear if the study population is people undergoing primary knee arthroplasty
Kurosaka 2016 ¹⁴⁴	Unclear if the study population is people undergoing primary knee arthroplasty
Kutzner 2015 ¹⁴⁵	Not in English
Lee 2007 ¹⁴⁶	Not in English
Lee 2009 ¹⁴⁸	Varying preoperative and postoperative pain relief between treatment groups
Lee 2012 ¹⁴⁷	Unclear if the study population is people undergoing primary knee arthroplasty
Lee 2012 ¹⁴⁹	Observational study without adjustment for confounding factors
Leung 2018 ¹⁵⁰	Unclear if the study population is people undergoing primary knee arthroplasty
Li 2017 ¹⁵¹	Unclear anaesthesia utilised
Liu 2013 ¹⁵²	Not in English
Liu 2014 ¹⁵³	Unclear if the study population is people undergoing primary knee arthroplasty
Liu 2015 ¹⁵⁴	Observational study without adjustment for confounding factors
Long 2006 ¹⁵⁵	Unclear if the study population is people undergoing primary knee arthroplasty
Looseley 2013 ¹⁵⁶	Unable to obtain
Lopez gonzalez 2012 ¹⁵⁷	Not in English
Lorenzini 2002 ¹⁵⁸	Not review population

Study	Exclusion reason
Lu 2014 ¹⁵⁹	Not in English
Lu 2017 ¹⁶⁰	Incorrect interventions
Lund 2011 ¹⁶¹	Incorrect study design
Ma 2016 ¹⁶²	Systematic review with different inclusion criteria however included studies were checked for this review
Machi 2015 ¹⁶³	Inappropriate comparison
Macrinici 2016 ¹⁶⁴	Conference poster
Macrinici 2017 ¹⁶⁵	Inappropriate comparison
Mahadevan 2010 ¹⁶⁶	Unable to obtain
Mahadevan 2012 ¹⁶⁷	Inappropriate comparison
Mandal 2011 ¹⁶⁸	Not review population
Mangar 2014 ¹⁶⁹	Inappropriate comparison
Martikainen 2001 ¹⁷¹	Not review population
Mas 2011 ¹⁷²	Unclear if the study population is people undergoing primary knee arthroplasty
Masoudifar 2012 ¹⁷³	Not in English
Mcbeath 1995 ¹⁷⁴	Observational study without adjustment for confounding factors
Mcdonald 2016 ¹⁷⁵	Incorrect interventions
Mcnamee 2002 ¹⁷⁷	Inappropriate comparison
Meftah 2012 ¹⁷⁸	Inappropriate comparison
Mei 2015 ¹⁷⁹	Systematic review with different inclusion criteria however included studies were checked for this review
Mejia-terrazas 2007 ¹⁸⁰	Not in English
Minkowitz 2013 ¹⁸²	Unclear if the study population is people undergoing primary knee arthroplasty
Misiran 2013 ¹⁸³	Unclear if the study population is people undergoing primary knee arthroplasty
Mistraletti 2006 ¹⁸⁴	Inappropriate comparison
Moghtadaei 2013 ¹⁸⁷	Not in English
Mont 2018 ¹⁸⁸	Inappropriate comparison
Morin 2005 ¹⁸⁹	Unclear if the study population is people undergoing primary knee arthroplasty
Mouzopoulos 2014 ¹⁹⁰	Unable to obtain
Mulford 2016 ¹⁹¹	Inappropriate comparison
Nader 2012 ¹⁹³	Inappropriate comparison
Nader 2016 ¹⁹²	Unclear if the study population is people undergoing primary knee arthroplasty
Nagafuchi 2015 ¹⁹⁴	Unclear if the study population is people undergoing primary knee arthroplasty
Ng 2001 ¹⁹⁸	Unclear if the study population is people undergoing primary knee arthroplasty
Ng 2012 ¹⁹⁷	Incorrect study design
Nielsen 1990 ¹⁹⁹	Primary and revision surgeries included in the trial
Nielson 1990 ²⁰⁰	Unclear if the study population is people undergoing primary knee arthroplasty
Niemi 1996 ²⁰²	Not review population
Niskanen 2005 ²⁰³	Incorrect interventions
Oberhofer 2011 ²⁰⁴	Not review population

Study	Exclusion reason
Olive 2015 ²⁰⁵	Inappropriate comparison
Ong 2010 ²⁰⁶	Unclear if the study population is people undergoing primary knee arthroplasty
Ortiz-gomez 2017 ²⁰⁷	Unclear if the study population is people undergoing primary knee arthroplasty
Ozen 2006 ²⁰⁸	Unclear if the study population is people undergoing primary knee arthroplasty
Ozhan 2012 ²⁰⁹	Not in English
Ozkan 2013 ²¹⁰	Unclear if the study population is people undergoing primary knee arthroplasty
Panwar 2017 ²¹¹	Unclear if the study population is people undergoing primary knee arthroplasty
Park 2006 ²¹²	Not in English
Park 2014 ²¹³	Not in English
Parvataneni 2007 ²¹⁴	Not review population
Peng 2014 ²¹⁶	Inappropriate comparison
Peng 2015 ²¹⁵	Not in English
Pinsornsak 2017 ²¹⁷	Inappropriate comparison
Raimer 2007 ²¹⁸	Unclear if the study population is people undergoing primary knee arthroplasty
Raj 1987 ²¹⁹	Inappropriate comparison
Rajeev 2016 ²²⁰	Observational study without adjustment for confounding factors
Reeves 2009 ²²¹	Unclear if the study population is people undergoing primary knee arthroplasty
Reinhardt 2014 ²²²	Inappropriate comparison
Ren 2015 ²²³	Not in English
Riad 2002 ²²⁴	Systematic review with different inclusion criteria however included studies were checked for this review
Romberg 2007 ²²⁶	Unclear if the study population is people undergoing primary knee arthroplasty
Rosseland 1999 ²²⁸	Not review population
Rousseau-saine 2018 ²²⁹	Incorrect interventions
Runge 2018 ²³¹	Incorrect interventions
Safa 2011 ²³³	Unable to obtain
Saglik 2015 ²³⁴	Not review population
Sahin 2014 ²³⁵	Unclear if the study population is people undergoing primary knee arthroplasty
Sakai 2016 ²³⁷	Incorrect interventions
Sankineani 2018 ²³⁸	Incorrect interventions
Santiveri papiol 2009 ²³⁹	Not in English
Sarridou 2015 ²⁴⁰	Unclear if the study population is people undergoing primary knee arthroplasty
Sathitkarnmanee 2014 ²⁴¹	Unclear if the study population is people undergoing primary knee arthroplasty
Sato 2011 ²⁴³	Observational study without adjustment for confounding factors
Sato 2014 ²⁴²	Inappropriate comparison
Scardino 2018 ²⁴⁵	Observational study without adjustment for confounding factors
Schmidt 2009 ²⁴⁶	Observational study without adjustment for confounding factors

Study	Exclusion reason
Schultz 1991 ²⁴⁷	Unclear if the study population is people undergoing primary knee
	arthroplasty
Schumer 2018 ²⁴⁸	Inappropriate comparison
Seet 2006 ²⁴⁹	Unclear if the study population is people undergoing primary knee arthroplasty
Serpell 1991 ²⁵⁰	Unclear if the study population is people undergoing primary knee arthroplasty
Shah 2014 ²⁵¹	Inappropriate comparison
Shah 2015 ²⁵²	Inappropriate comparison
Shanthanna 2012 ²⁵³	Unclear if the study population is people undergoing primary knee arthroplasty
Sharrock 1992 ²⁵⁴	Unable to obtain
Sharrock 1993 ²⁵⁵	Unable to obtain
Sharrock 1997 ²⁵⁶	Subgroup analysis from an included study
Shin 2018 ²⁵⁷	Unclear if the study population is people undergoing primary knee
	arthroplasty
Shum 2009 ²⁵⁸	Unclear if the study population is people undergoing primary knee arthroplasty
Sigirci 2017 ²⁵⁹	Unclear if the study population is people undergoing primary knee arthroplasty
Silvasti 2001 ²⁶⁰	Incorrect interventions
Singelyn 1998 ²⁶¹	Unclear if the study population is people undergoing primary knee arthroplasty
Singelyn 2000 ²⁶²	Unclear if the study population is people undergoing primary knee arthroplasty
Sinha 2012 ²⁶³	Inappropriate comparison
Sites 2004 ²⁶⁴	Unclear if the study population is people undergoing primary knee arthroplasty
Sitsen 2007 ²⁶⁵	Unclear if the study population is people undergoing primary knee arthroplasty
Smet 2008 ²⁶⁶	Not review population
Song 2016 ²⁶⁸	Unclear if the study population is people undergoing primary knee arthroplasty
Sorensen 2016 ²⁶⁹	Unclear if the study population is people undergoing primary knee arthroplasty
Spangehl 2015 ²⁷⁰	Unclear if the study population is people undergoing primary knee arthroplasty
Spreng 2010 ²⁷¹	Unclear if the study population is people undergoing primary knee arthroplasty
Stathellis 2017 ²⁷²	Unclear if the study population is people undergoing primary knee arthroplasty
Sugar 2011 ²⁷⁴	Observational study without adjustment for confounding factors
Sundarathiti 2009 ²⁷⁵	Unclear if the study population is people undergoing primary knee arthroplasty
Sundarathiti 2016 ²⁷⁶	Unclear if the study population is people undergoing primary knee arthroplasty
Surdam 2015 ²⁷⁷	Unclear if the study population is people undergoing primary knee arthroplasty
Sveticic 2004 ²⁷⁸	Not review population
Talmo 2018 ²⁷⁹	Incorrect interventions
Tallilo 2010	

Study	Exclusion reason
Tan 2001 ²⁸⁰	Unclear if the study population is people undergoing primary knee
	arthroplasty
Tanikawa 2014 ²⁸²	Inappropriate comparison
Tanikawa 2017 ²⁸¹	Inappropriate comparison
Teng 2012 ²⁸³	Observational study without adjustment for confounding factors
Thomas 2014 ²⁸⁴	Observational study without adjustment for confounding factors
Thorsell 2010 ²⁸⁵	Inappropriate comparison
Tierney 1987 ²⁸⁶	Not review population
Toftdahl 2007 ²⁸⁷	Incorrect interventions
Tong 2018 ²⁸⁸	Incorrect interventions
Tontisirin 2017 ²⁸⁹	Unclear if the study population is people undergoing primary knee arthroplasty
Tsukada 2015 ²⁹⁰	Unclear if the study population is people undergoing primary knee arthroplasty
Tugay 2006 ²⁹¹	Unclear if the study population is people undergoing primary knee arthroplasty
Van beek 2017 ²⁹⁵	Incorrect interventions
Vendittoli 2006 ²⁹⁶	Unclear if the study population is people undergoing primary knee arthroplasty
Vintar 2010 ²⁹⁷	Not review population
Vishwanatha 2017 ²⁹⁸	Unclear if the study population is people undergoing primary knee arthroplasty
Wall 2017 ²⁹⁹	Incorrect interventions
Wang 2002 ³⁰²	Unclear if the study population is people undergoing primary knee arthroplasty
Wang 2010 ³⁰³	Not in English
Wang 2015 ³⁰¹	Unclear if the study population is people undergoing primary knee arthroplasty
Wang 2015 ³⁰⁴	Not in English
Weston-simons 2012 ³⁰⁶	Unclear if the study population is people undergoing primary knee arthroplasty
Wiesmann 2016 ³⁰⁸	Inappropriate comparison
Wright 1992 ³¹²	Unclear if the study population is people undergoing primary knee arthroplasty
Wu 2014 ³¹³	Incorrect interventions
Wyatt 2015 ³¹⁴	Inappropriate comparison
Wylde 2015 ³¹⁵	Incorrect interventions
Xie 2012 ³¹⁶	Unclear if the study population is people undergoing primary knee arthroplasty
Yadeau 2013 ³¹⁸	Inappropriate comparison
Yang 2016 ³¹⁹	Not in English
Yu 2010 ³²²	Not in English
Yu 2015 ³²¹	Inappropriate comparison
Yu 2017 ³²³	Observational study without adjustment for confounding factors
Yu 2018 ³²⁴	Unclear if the study population is people undergoing primary knee arthroplasty
Zajonz 2017 ³²⁵	Observational study without adjustment for confounding factors
Zaric 2006 ³²⁶	Unclear if the study population is people undergoing primary knee

Study	Exclusion reason
	arthroplasty
Zhang 2011 ³²⁸	Inappropriate comparison
Zhang 2012 ³²⁷	Not in English
Zhu 2017 ³²⁹	Not in English
Zinkus 2017 ³³⁰	Incorrect interventions

J.21 Excluded health economic studies

- 2 Studies that meet the review protocol population and interventions, and the economic study
- 3 inclusion criteria but have not been included in the review based on applicability and/or
- 4 methodological quality are summarised below with reasons for exclusion.

5 Table 40: Studies excluded from the health economic review

Reference	Reason for exclusion
None	

6

Appendix K: Research recommendations

K.12 Anaesthesia for hip or knee replacement

- 3 Research question: What is the clinical and cost effectiveness of adding a nerve block to
- 4 regional or general anaesthesia, in combination with LIA, for primary elective knee
- 5 replacements?

6 Why this is important:

- 7 In 2017, there were 108,000 knee replacements performed in the UK, at a cost of over
- 8 £1Billion to the NHS. These are painful operations, with prolonged recovery times. Better
- 9 pain relief after surgery is good for patients, may reduce the need for opiates after surgery
- 10 with their consequent side effects, and may improve rehabilitation and reduce the time spent
- 11 in hospital. Also, there is some evidence that better pain relief after surgery reduces long
- 12 term pain after surgery.
- 13 One commonly used method for reducing pain after surgery is for the anaesthetist to inject
- 14 local anaesthetic around some of the nerves that supply the joint, this is called a nerve block.
- 15 Although the equipment is cheap, performing a nerve block may take up theatre time which
- 16 can be expensive. There is a small risk of nerve injury, although this is rare. The NICE review
- 17 was unable to determine whether the addition of a nerve block was clinically effective or cost
- 18 effective for knee replacement, and could not make a clear recommendation. Local
- 19 anaesthetic infiltration (LIA) by the surgeon is cheaper, but the use of a block may have
- 20 benefits over and above that. The relevance of this question to a large number of people, the
- 21 potential benefit of reducing pain balanced against the potential cost, and the wide variation
- 22 in practice around the UK, meant that the committee considered this to be a high priority
- 23 research question.

24 Criteria for selecting high-priority research recommendations:

PICO question	Population: People undergoing knee replacement surgery Intervention(s): General and/or regional anaethetic, with local anaesthetic infiltration, and the addition of a nerve block Comparison: General and/or regional anaethetic, with local anaesthetic infiltration, and placebo (to be defined by the board or investigators) Outcome(s): 1) Acute pain, determined using a patient reported scale (eg numerical rating scale or visual analogue scale) within the first 24 hours, at day 1,2 and 3 2) Chronic pain, determined using a patient reported scale 12 months after surgery 3) Opiate use 4) Length of hospital stay 5) Health utility (EQ5D) 6) Adverse events 7) Costs and resource use
Importance to patients or the population	Pain is unpleasant, and reduced pain may improve recovery and rehabilitation. Improved pain control may reduce opiate consumption (with consequent side effects such as nausea and drowsiness) and may reduce length of stay. There is also a recognised association between acute and chronic post-surgical pain, but the strength of the association is not known.
Relevance to NICE	The committee were unable to recommend whether or not to use nerve

guidance	blocks for knee replacement. The proposed research would directly influence these guidelines.
Relevance to the NHS	The economic impact of use of nerve blocks is likely to be substantial. Depending on the effect on theatre time and costs of consumables, nerve blocks costing £100-200 per case could have a £20-40M impact on NHS finances overall. These costs might be offset by reductions in length of stay or improved quality of life.
National priorities	This goes towards addressing the James Lind Alliance (Hip and Knee Replacement) Top 10 question: 'What is the best pain control regime pre-operatively, peri-operatively and immediately post-operatively for hip and knee joint replacement surgery for people with osteoarthritis?'
Current evidence base	The review found multiple papers but was not able to determine the clinical or cost effectiveness of nerve blocks when used in addition to LIA, this is the current outstanding clinical question.
Equality	All patient groups suffer with knee arthritis, there is no reason to think that there will be any equality issues. The study will include older and younger people, with a range of disabilities.
Study design	A participant-assessor blinded randomised controlled trial across multiple centres in the UK.
Feasibility	Studies of similar interventions (but different research questions) have been performed previously in the UK and have recruited on time and target (such as APEX, Bristol and PAKA, Warwick), so the study is very likely to be feasible. An internal pilot may be appropriate but a separate feasibility study is not required.
Other comments	
Importance	 High: the research is essential to inform future updates of key recommendations in the guideline.