National Institute for Health and Care Excellence

Draft for consultation

Rehabilitation after traumatic injury

C.2 Specific programmes and packages in nerve injury for people with complex rehabilitation needs after traumatic injury

NICE guideline < number>

Evidence review underpinning recommendations 1.16.1, 1.16.2, 1.16.3, 1.16.4, 1.16.5, 1.16.6, 1.16.7, 1.16.8 and 1.16.9 in the NICE guideline

July 2021

Draft for Consultation

These evidence reviews were developed by the National Guideline Alliance which is part of the Royal College of Obstetricians and Gynaecologists



Disclaimer

The recommendations in this guideline represent the view of NICE, arrived at after careful consideration of the evidence available. When exercising their judgement, professionals are expected to take this guideline fully into account, alongside the individual needs, preferences and values of their patients or service users. The recommendations in this guideline are not mandatory and the guideline does not override the responsibility of healthcare professionals to make decisions appropriate to the circumstances of the individual patient, in consultation with the patient and/or their carer or guardian.

Local commissioners and/or providers have a responsibility to enable the guideline to be applied when individual health professionals and their patients or service users wish to use it. They should do so in the context of local and national priorities for funding and developing services, and in light of their duties to have due regard to the need to eliminate unlawful discrimination, to advance equality of opportunity and to reduce health inequalities. Nothing in this guideline should be interpreted in a way that would be inconsistent with compliance with those duties.

NICE guidelines cover health and care in England. Decisions on how they apply in other UK countries are made by ministers in the <u>Welsh Government</u>, <u>Scottish Government</u>, and <u>Northern Ireland Executive</u>. All NICE guidance is subject to regular review and may be updated or withdrawn.

Copyright

© NICE 2021. All rights reserved. Subject to Notice of Rights.

ISBN:

Contents

•	review questions covered in this report	8
	grammes and packages in nerve injury for people with complex ation needs after traumatic injury	9
	uestion	
	oduction	
	mmary of the protocol	
	thods and process	
Clir	nical evidence: Adults	12
Sur	mmary of clinical studies included in the evidence review	12
Res	sults and quality assessment of clinical outcomes included in the evidence review	15
Clir	nical evidence: Children and young people	16
Sur	mmary of clinical studies included in the evidence review	16
Res	sults and quality assessment of clinical outcomes included in the evidence review	16
Eco	onomic evidence: Adults and children and young people	16
Sur	mmary of studies included in the economic evidence review	17
Eco	onomic model	17
The	e committee's discussion of the evidence	17
Ref	ferences	21
Appendices.		22
Appendi	x A – Review protocols	22
Re	view protocol for review question: C.2a For adults with complex rehabilitation needs after traumatic injury that involves nerve injury, what specific rehabilitation programmes and packages are effective and acceptable?	22
Re	view protocol for review question: C.2b For children and young people with complex rehabilitation needs after traumatic injury that involves nerve injury, what specific rehabilitation	
Annondi	programmes and packages are effective and acceptable?x B – Literature search strategies	
	erature search strategies for review question: C.2a For adults with complex	აა
Lite	rehabilitation needs after traumatic injury that involves nerve injury, what specific rehabilitation programmes and packages are effective and acceptable?	35
Lite	prature search strategies for review question: C.2b For children and young people with complex rehabilitation needs after traumatic injury that involves nerve injury, what specific rehabilitation programmes and packages are effective and acceptable?	44
	view question search strategies	44
Dat	abases: Medline; Medline EPub Ahead of Print; and Medline In-Process &	

		Other Non-Indexed Citations	. 44
	Databa	ases: Embase; and Embase Classic	. 45
	Databa	ases: Cochrane Central Register of Controlled Trials; and Cochrane Database of Systematic Reviews	. 47
	Health	economics search strategies	. 48
		ases: Medline; Medline EPub Ahead of Print; and Medline In-Process & Other Non-Indexed Citations	
	Databa	ases: Embase; and Embase Classic	. 50
	Databa	ase: Cochrane Central Register of Controlled Trials	. 51
Appe	ndix C	– Clinical evidence study selection	. 54
	Clinica	l study selection for:	. 54
	C.2a	For adults with complex rehabilitation needs after traumatic injury that involves nerve injury, what specific rehabilitation programmes and packages are effective and acceptable?	. 54
	C.2b	For children and young people with complex rehabilitation needs after traumatic injury that involves nerve injury, what specific rehabilitation programmes and packages are effective and acceptable?	. 54
Appe	ndix D	– Clinical evidence tables	. 56
	Clinica	l evidence tables for review question: C.2a For adults with complex rehabilitation needs after traumatic injury that involves nerve injury, what specific rehabilitation programmes and packages are effective and acceptable?	. 56
	Clinica	I evidence tables for review question: C.2b For children and young people with complex rehabilitation needs after traumatic injury that involves nerve injury, what specific rehabilitation programmes and packages are effective and acceptable?	. 89
Appe	ndix E	– Forest plots	. 90
	Forest	plots for review question: C.2a For adults with complex rehabilitation needs after traumatic injury that involves nerve injury, what specific rehabilitation programmes and packages are effective and acceptable?	. 90
	Forest	plots for review question: C.2b For children and young people with complex rehabilitation needs after traumatic injury that involves nerve injury, what specific rehabilitation programmes and packages are effective and acceptable?	. 90
Appe	ndix F -	- GRADE tables	. 91
	GRAD	E tables for review question: C.2a For adults with complex rehabilitation needs after traumatic injury that involves nerve injury, what specific rehabilitation programmes and packages are effective and acceptable?	. 91
	GRAD	E tables for review question: C.2b For children and young people with complex rehabilitation needs after traumatic injury that involves nerve injury, what specific rehabilitation programmes and packages are effective and acceptable?	. 96
Appe	ndix G	Economic evidence study selection	. 98
	Econo	mic study selection for:	. 98
	C.2a	For adults with complex rehabilitation needs after traumatic injury that involves nerve injury, what specific rehabilitation programmes and packages are effective and acceptable?	98

	C.2b	For children and young people with complex rehabilitation needs after traumatic injury that involves nerve injury, what specific rehabilitation programmes and packages are effective and acceptable?	98
	Figure	4: Study selection flow chart: Children and young people	98
Appe	ndix H	– Economic evidence tables	100
	Econo	mic evidence tables for review question: C.2a For adults with complex rehabilitation needs after traumatic injury that involves nerve injury, what specific rehabilitation programmes and packages are effective and acceptable?	100
	Econo	mic evidence tables for review question: C.2b For children and young people with complex rehabilitation needs after traumatic injury that involves nerve injury, what specific rehabilitation programmes and packages are effective and acceptable?	100
Appe	ndix I –	Economic evidence profiles	101
	Econo	mic evidence tables for review question: C.2a For adults with complex rehabilitation needs after traumatic injury that involves nerve injury, what specific rehabilitation programmes and packages are effective and acceptable?	101
	Econo	mic evidence profiles for review question: C.2b For children and young people with complex rehabilitation needs after traumatic injury that involves nerve injury, what specific rehabilitation programmes and packages are effective and acceptable?	101
Appe	ndix J -	- Economic analysis	102
	Econo	mic evidence analysis for review question: C.2a For adults with complex rehabilitation needs after traumatic injury that involves nerve injury, what specific rehabilitation programmes and packages are effective and acceptable?	102
	Econo	mic evidence tables for review question: C.2b For children and young people with complex rehabilitation needs after traumatic injury that involves nerve injury, what specific rehabilitation programmes and packages are effective and acceptable?	102
Appe	ndix K -	- Excluded studies	103
	Exclud	ed clinical and economic studies for review question: C.2a For adults with complex rehabilitation needs after traumatic injury that involves nerve injury, what specific rehabilitation programmes and packages are	
		effective and acceptable?	103
	Clinica	l studies	103
	Econo	mic studies	107
	Exclud	ed clinical and economic studies for review question: C.2b For children and young people with complex rehabilitation needs after traumatic injury that involves nerve injury, what specific rehabilitation programmes and packages are effective and acceptable?	107
	Clinica	I studies	
		mic studies	
Appe		- Research recommendations	
112		rch recommendations for review question: C.2a For adults with complex rehabilitation needs after traumatic injury that involves nerve injury, what specific rehabilitation programmes and packages are effective	

DRAFT FOR CONSULTATION Contents

and acceptable?	109
Research recommendations for review question: C.2b For children and young	
people with complex rehabilitation needs after traumatic injury that	
involves nerve injury, what specific rehabilitation programmes and	
packages are effective and acceptable?	109

Summary of review questions covered in this report

- 3 This evidence report contains information on 2 reviews
- 4 C.2a For adults with complex rehabilitation needs after traumatic injury that involves nerve injury, what specific rehabilitation programmes and packages are effective and acceptable?
- 7 C.2b For children and young people with complex rehabilitation needs after 8 traumatic injury that involves nerve injury, what specific rehabilitation 9 programmes and packages are effective and acceptable?

Specific programmes and packages in

2 nerve injury for people with complex

3 rehabilitation needs after traumatic

4 injury

5	Raviaw	question
S	IZCAICA	question

- 6 This evidence report contains information on 2 reviews relating to specific
- 7 rehabilitation programmes and packages for nerve injury:
- 8 C.2a For adults with complex rehabilitation needs after traumatic injury that involves nerve injury, what specific rehabilitation programmes and packages are
- 10 effective and acceptable?
- 11 C.2b For children and young people with complex rehabilitation needs after
- traumatic injury that involves nerve injury, what specific rehabilitation
- programmes and packages are effective and acceptable?

14 Introduction

- 15 Peripheral nerve injury is relatively uncommon as part of a traumatic injury. However
- when it occurs, it can cause significant impact on a person's quality of life as it can
- affect both sensory and motor function, but can also be a cause of pain.
- Nerves can become injured through a variety of mechanisms. Most commonly
- 19 traction causes damage, but compression, crush or transection may occur. This
- 20 might come about through development of haematoma in a confined space, tenting
- around a displaced fracture or dislocation, or laceration by a sharp bone end, or stab
- or ballistic injury.
- Nerves can have either a conduction block, where the ability to transmit a signal is
- affected, but the nerve cells remain intact, or more severely, the nerve cell itself can
- be damaged, or worse transected. The more severe the injury the less likely
- spontaneous recovery will take place, and the more likely surgery will be indicated, to
- 27 achieve a functional recovery.
- However the nerve is treated, the recovery time can be a long process. In order to
- 29 achieve a functional recovery at the end of this process it is important to avoid
- irreparable loss of movements of the affected joints, or develop contractures. If the
- 31 joints become stiff whilst the nerves are recovering it can be difficult to regain this
- 32 movement later on. Patients at particular risk of this are those who are unable to
- maintain their own range of movement if their other injuries inhibit their ability to
- undertake passive movements of the affected joints.
- 35 The objectives of these reviews were to examine what specific rehabilitation
- 36 programmes and packages are effective and acceptable for people with complex
- 37 rehabilitation needs after traumatic injury that involves nerve injury.

Specific programmes and packages in nerve injury for people with complex rehabilitation needs after traumatic injury

1 Summary of the protocol

- 2 Please see Table 1 and Table 2 for a summary of the Population, Intervention,
- Comparison and Outcome (PICO) characteristics of this review in the adult and 3
- 4 children and young people populations, respectively.

5 Table 1: Summary of the adult protocol (PICO table)

ARMA: Arm activity measure; ADL: Activities of daily living; BDI: Beck depression inventory; DAS: Disability assessment schedule; DASH: Disabilities of the arm, shoulder and hand; EADL: Erlangen Activities of Daily Living test; EURO-QoL 5D 3L: EuroQol 5 dimensions and 3 levels; HADS: Hospital anxiety and depression scale; OARS: Older Americans resources and services; PAT: Performance ADL; PH-Q9: Patient health questionnaire with 9 questions; PSMS: Physical self-maintenance scale; SF-12:

6 7 8 9 10 11 12 item short-form survey; SF-36: 36 item short-form survey; SF-6D: 6-dimension short-form; VAS:

12 Visual analogue scale

13 Table 2: Summary of the children and young people protocol (PICO table)

Population	Children and young people (aged below 18 years) with complex
	rehabilitation needs resulting from traumatic injury that involves
	nerve injury and requires admission to hospital

Specific programmes and packages in nerve injury for people with complex rehabilitation needs after traumatic injury

Intervention	Standard care consisting of at least 2 of the followings: physiotherapy [range of movement exercises, exercises to maintain muscle function, mobilisation and training with mobilisation aids such as crutches or frame], occupational therapy assessment, identification and support of activities of daily living through training or aids (AFO/UFO Ankle-foot orthosis and Universal foot orthosis) in addition to at least one of the following: Electrical Nerve stimulation PNF (proprioceptive neuromuscular facilitation) Desensitization (physical) Splinting Post-surgery sensory motor cortical remapping Psychological therapies for adjustment and engagement Educational support/rehabilitation and school-based interventions Hydrotherapy Play therapy/specialist play therapy Theraband
Comparison	Standard care as defined above
Outcomes	 Critical Overall quality of life (CHQ-CF80, CHQ-PF-50, PEDS-QL, EURO-QoL 5D 3L, SF-36, SF-12, SF-6D) Changes in activity of daily living (Barthel ADL index, COPM, EADL-Test, Katz, OARS, PAT, PSMS) Pain (VAS, any measure) Patient acceptability Important Return to work or education Changes in mood (Any measure, PEDS-QL, Depression measures - HADS, PH-Q9, BDI, DAS) Changes in mobility (WeeFIM, any measure) Upper limb function (DASH, ARMA)

Barthel ADL index: Barthel Index for Activities of Daily Living; BDI: Beck's Depression Inventory; CHQ-CF80: a self-report measure of child health questionnaires; CHQ-PF-50: a measure of child health questionnaires for parents; COPM: Canadian Occupational Performance Measure; DASS: Depression Anxiety Stress Scales; EADL-Test: Erlangen Activities of Daily Living test; EQ-5D-Y: an child-friendly EQ-5D version for measuring quality of life; HADS: Hospital Anxiety and Depression Scale; Katz: a tool to assess independence in activities of daily living; OARS: Older Americans Resources and Services; OTs: occupational therapists; PAT: Performance ADL Test; Peds-QL: Pediatric Quality of Life Inventory; PHQ-9: Patient health questionnaire; PSMS: Physical Self-Maintenance Scale; PT: physical therapists; SF-6D: short-form six-dimension to assess the cost-effectiveness of health care interventions; SF-12: a short-form survey with 12 questionnaires selected from SF-36 to create 2 scales to assess mental and physical functioning and overall health-related quality of life; SF-36: Short form health survey-36; VAS: visual analog scale; WeeFIM: standardized measure of functional independence for use in children

13 For further details see the review protocols in appendix A.

14 Methods and process

- 15 This evidence review was developed using the methods and process described in
- 16 Developing NICE guidelines: the manual. Methods specific to this review guestion
- are described in the review protocol in appendix A and in the methods chapter
- 18 (Supplement 1).
- 19 Declarations of interest were recorded according to NICE's 2018 conflicts of interest
- 20 policy.

123456789 10

11

12

Specific programmes and packages in nerve injury for people with complex rehabilitation needs after traumatic injury

1 Clinical evidence: Adults

2 Included studies

- 5 studies were identified for this review, all randomised controlled trials (RCTs) (Hsu
- 4 2019, Paula 2016, Piccinini 2020, Rosen 2015, and Rostami 2017).
- 5 The studies were carried out in Taiwan (Hsu 2019), Brazil (Paula 2016), Italy
- 6 (Piccinini 2020), Iran (Rostami 2017) or in multiple countries (Rosen 2015: Sweden,
- 7 the Netherlands, and the UK).
- 8 All RCTs compared post-operative rehabilitation programmes for people with median,
- 9 ulnar, peronial, radial, femoral or tibial nerve injuries. The RCTs compared the
- 10 following interventions: Mirror therapy versus classical sensory re-education (Hsu
- 11 2019, Paula 2016), electrical stimulation of denervated muscles versus sham
- 12 stimulation (Piccinini 2020), and an early sensory and motor re-learning regime
- 13 (using mirror visual feedback and observation) versus a general rehabilitation
- programme (starting when re-innervation could be detected; Rosen 2015). The last
- included study was a 3-arm RCT, which compared the effectiveness of 2 modified
- 16 constraint-induced movement interventions (i.e. occupation-based therapy, rote
- 17 exercise-based therapy) to a classic rehabilitation therapy (Rostami 2017).
- 18 See the literature search strategy in appendix B and study selection flow chart in
- 19 appendix C.

20 Excluded studies

- 21 Studies not included in this review with reasons for their exclusions are provided in
- 22 appendix K.

23 Summary of clinical studies included in the evidence review

A summary of the studies that were included in this review are presented in Table 3.

25 Table 3: Summary of included studies

Study	Population	Intervention ^a	Comparisona	Outcomes
Hsu 2019 RCT Taiwan	N=12 (11 analysed) • Age in years [Mean (SD)]: • Mirror therapy: 35.7 (9.3) • Classical sensory re-reeducation: 39 (12.4) • Injured Nerve: • Mirror therapy (N) - Median: 4; - Ulnar: 1 • Classical sensory re-reeducation (N) - Median: 4; - Ulnar: 1	Touch-observation and task-based mirror therapy + hand therapy + physiotherapy	Classical sensory re-re- education + hand therapy + physiotherapy	 Critical None Important Upper limb function (at treatment completion and at 12 weeks)

Specific programmes and packages in nerve injury for people with complex rehabilitation needs after traumatic injury

Study	Population	Intervention ^a	Comparisona	Outcomes
Paula 2016 RCT Brazil	N=32 (20 analysed) • Age in years [Mean (SD)]: • Early sensory re-education/ mirror therapy: 24.3 (4.8) • Conventional: 29.6 (12.2) • Injured Nerve: • Early sensory re-education/ mirror therapy (N) - Median: 5; - Ulnar: 3; - Combined: 2; - Other: 0 • Conventional (N) - Median: 3; - Ulnar: 5; - Combined Other: 0	Early sensory reeducation program (based on mirror therapy - initiated in the 1st postoperative week).	Conventional rehabilitation therapy (initiated only 3 months after nerve repair)	 Critical None Important Changes in mobility (at 3 and 6 months after nerve injury/repair Upper limb function (at 3 and 6 months after nerve repair/surgery)
Piccinini 2020 RCT Italy	N=38 patients with 76 randomised muscles • Age in years [Mean (SD)]: ○ Electrical stimulation and sham (same patients): 37 (21) • Injured Nerve: ○ Electrical stimulation and sham (same patients; N): - Peronial: 23; - Ulnar: 9; - Radial: 2; - Femoral: 2 - Tibial: 1	Electrical stimulation to one muscle + traditional rehabilitation	Sham stimulation to another muscle (innervated by same injured nerve) + traditional rehabilitation	Critical None Important Upper limb function (at treatment completion and at 3 months)
Rosen 2015 RCT Sweden, The Netherlands, UK	N=37 (27 analysed) Age in years [Median (range)]: Enhanced early sensory reeducation: 40 (19–63) Conventional:	Enhanced early sensory re- education (consisting of mirror visual feedback-training and the observation of	Conventional rehabilitation therapy	 Critical None Important Changes in mobility (at 3 and 6 months after nerve repair/surgery)

Rehabilitation After Traumatic Injury: evidence reviews for specific programmes and packages for nerve injury DRAFT (July 2021)

Specific programmes and packages in nerve injury for people with complex rehabilitation needs after traumatic injury

Study	Population	Interventiona	Comparison ^a	Outcomes
	41 (18–69) Injured Nerve: Enhanced early sensory reeducation (N) Median: 3; Ulnar: 12; Combined: 0; Other: 0 Conventional (N) Median: 6; Ulnar: 8; Combined: 0;	touch) + conventional rehabilitation therapy		
Rostami 2017 RCT Iran	N=36 • Age in years [Mean (SD)]: • Occupation-based: 31.0 (8.0); • Rote-based: 39.0 (10.0); • Conventional: 34.0 (6.0) • Injured Nerve: • Occupation-based (N) • Median: 4; • Ulnar: 2; • Combined: 6; • Other: 0; • Rote-based 2 (N) • Median: 4; • Ulnar: 3; • Combined: 5; • Other: 0 • Conventional (N) • Median: 3; • Ulnar: 2; • Combined: 5; • Other: 0	Modified constraint-induced movement therapy • Occupation- based rehabilitation • Rote exercise- based rehabilitation	Conventional rehabilitation therapy	Critical Changes in activity of daily living (at 1 month) Patient acceptability (at 1 month) Important Changes in mobility (at 1 month) Upper limb function (at 1 month)

- 1 N: Number; SD: Standard deviation; RCT: Randomised controlled trial
 (a) For full details about the intervention/comparison, please see the evidence tables in Appendix D
- 3 See the full evidence tables in appendix D. No meta-analysis was conducted (and so
- 4 there are no forest plots in appendix E).

Specific programmes and packages in nerve injury for people with complex rehabilitation needs after traumatic injury

1 Results and quality assessment of clinical outcomes included in the

2 evidence review

3 Summary of the evidence

- 4 No meta-analyses were performed as the interventions or outcomes were either not
- 5 sufficiently similar to allow them to be combined or they were not reported by more
- 6 than 1 study.
- 7 Of the pre-defined outcomes, evidence was found for changes in activities of daily
- 8 living, patient acceptability, changes in mobility and upper limb function. There was
- 9 no evidence for quality of life, pain, return to work and changes to mood.

10 Early sensory re-education

- 11 One RCT compared early sensory re-education (based on mirror therapy) with
- 12 conventional rehabilitation (Paula 2016). There were no statistically significant or
- 13 clinically important differences in mobility and upper limb function between patients
- 14 who received early sensory re-education (using mirror therapy) and those who
- received a standard rehabilitation therapy after nerve repair at 3 or 6 months. The
- 16 evidence was of very low quality.

Enhanced early sensory re-education

- 18 One RCT compared enhanced early sensory re-education (using mirror therapy
- 19 combined with observation of touch) + standard rehabilitation with standard
- 20 rehabilitation therapy alone (Rosen 2015). There was no statistically significant or
- 21 clinically important difference in mobility between patients who received enhanced
- 22 early sensory re-education (using mirror therapy combined with observation of touch)
- + standard rehabilitation and those who received a standard rehabilitation therapy
- alone after nerve repair at 3 months, however, at 6 months, enhanced early
- 25 rehabilitation was associated with statistically significantly and clinically importantly
- 26 better mobility than conventional rehabilitation alone. The evidence was of very low
- 27 quality.

17

28

39

Mirror therapy

- 29 One RCT compared touch-observation and task-based mirror therapy (+ hand
- therapy + physiotherapy) with classical sensory re-education (+ hand therapy +
- 31 physiotherapy) (Hsu 2019). There were no statistically significant or clinically
- 32 important differences in upper limb function measured by the Perdue Pegbord Test
- 33 (unilateral pin insertion, bilateral pin insertion, and assembly) and the Minnesota
- 34 Manual Dexterity Test (placing and turning) immediately after treatment ended and 3
- 35 months later between patients who received touch-observation and task-based mirror
- therapy (+ hand therapy + physiotherapy; n=6) and patients who received classical
- sensory re-education (+ hand therapy + physiotherapy; n=5). All the evidence was
- 38 very low quality.

Modified constraint-induced movement therapies

- 40 One RCT compared modified constraint-induced movement therapies (i.e., either
- 41 occupation-based rehabilitation therapy or rote exercise-based rehabilitation therapy)
- 42 with standard rehabilitation therapy after nerve repair (Rostami 2017). Activities of
- daily living, patient acceptability, mobility, and upper limb function were all statistically
- significantly and clinically importantly better in patients receiving modified constraint-
- induced movement therapies (i.e., either occupation-based rehabilitation therapy or
- rote exercise-based rehabilitation therapy) versus standard rehabilitation therapy
- 47 after nerve repair. All the evidence was of low quality.

Specific programmes and packages in nerve injury for people with complex rehabilitation needs after traumatic injury

1 Electrical stimulation

- 2 One RCT compared electrical stimulation + traditional rehabilitation with sham
- 3 stimulation + traditional rehabilitation (Piccinini 2020). There were no statistically
- 4 significant or clinically important differences between muscles that received electrical
- 5 stimulation + traditional rehabilitation and muscles that received sham stimulation +
- 6 traditional rehabilitation in change in different functional/mobility outcomes
- 7 (segmental muscle strength as measured by the MRC scale and dynamometry and
- 8 number of sites with fibrillation potentials) from baseline, to treatment end or to 3
- 9 months after treatment end, and also no clinically important differences in the change
- in these outcomes between the latter 2 time points. The quality of the evidence
- 11 ranged from very low to moderate.
- 12 The quality of the evidence was assessed using GRADE. See the clinical evidence
- 13 profiles in appendix F.

14 Clinical evidence: Children and young people

15 Included studies

- 16 A systematic review of the clinical literature was conducted but no studies were
- 17 identified which were applicable to this review question.
- 18 See the literature search strategy in appendix B and study selection flow chart in
- 19 appendix C.

20 Excluded studies

21 No studies were identified which were applicable to this review question.

22 Summary of clinical studies included in the evidence review

- 23 No studies were identified which were applicable to this review question (and so
- there are no evidence tables in Appendix D). No meta-analysis was undertaken for
- 25 this review (and so there are no forest plots in Appendix E).

26 Results and quality assessment of clinical outcomes included in the

27 evidence review

28 Summary of the evidence

29 No studies were identified which were applicable to this review question.

30 Economic evidence: Adults and children and young people

31 Included studies

- 32 A systematic review of the economic literature was conducted but no economic
- 33 studies were identified which were applicable to these review questions. See the
- 34 study selection flow chart in appendix G.

35 Excluded studies

36 No studies were identified which were applicable to these review questions.

Specific programmes and packages in nerve injury for people with complex rehabilitation needs after traumatic injury

1 Summary of studies included in the economic evidence review

- 2 No economic evidence was identified which was applicable to these review
- 3 questions.

4 Economic model

- 5 No economic modelling was undertaken for these reviews because the committee
- 6 agreed that other topics were higher priorities for economic evaluation.

7 The committee's discussion of the evidence

8 Interpreting the evidence

9 The outcomes that matter most

- When selecting the critical and important outcomes, the committee agreed that the
- 11 outcomes needed to be sufficiently generalisable to adequately capture patient-
- important outcomes for the whole adult and child and young people populations,
- 13 respectively, which they recognised are quite large and very heterogeneous.
- 14 For both adults and children and young people, they therefore prioritised overall
- 15 quality of life and activities of daily living as critical outcomes because the committee
- 16 considered that one of the main aims of people with nerve injury would be to achieve
- 17 similar quality of life and activity of daily living level as before the injury. Pain was
- also selected as a critical outcome because pain plays a pivotal role in patients'
- 19 compliance with rehabilitation programmes and critically affects quality of life and the
- ability to undertake activities of daily living, and finally patient acceptability was also
- 21 included because how acceptable a patient finds the rehabilitation intervention is
- 22 likely to have a large impact in their compliance.
- 23 The committee also selected return to education or work as well as changes in
- 24 mobility, and upper limb function as important outcomes as these measure the level
- of functional independence of the patient after traumatic injury. Changes in mood
- 26 was also considered to be important because depression and post-traumatic stress
- 27 disorders are common in people with traumatic injury and this outcome reflects their
- 28 psychological wellbeing.
- 29 Evidence was found for activities of daily living, patient acceptability, mobility, and
- 30 upper limb function in adults.

31 The quality of the evidence

- 32 The evidence in the pairwise comparisons was assessed using the GRADE
- 33 methodology. Although the guality of the evidence across all outcomes ranged from
- very low to moderate, the vast majority of the results were of very low quality, and
- 35 was downgraded because of design limitations of the studies and serious or very
- 36 serious imprecision in the effect estimates, due to small numbers of events. Most
- often, design limitations in the studies were due to attrition bias arising from a high
- proportion of incomplete outcome data for each outcome (i.e., high rates of patients
- lost to follow-up and absence of intention-to-treat analysis), and unclear risk of
- 40 performance bias (as it was unclear whether study participants were blinded from
- 41 knowledge of which intervention they were allocated to)...
- 42 Moreover, all the included studies were small and did not cover all the target
- interventions and none of the studies compared the same interventions, but rather all

Specific programmes and packages in nerve injury for people with complex rehabilitation needs after traumatic injury

- 1 the studies reported on different comparison or interventions. For the study providing
- 2 moderate quality evidence, it was only for one aspect (segmental strength of targeted
- 3 muscles) of the overall outcome (upper limb function). Taken together, this meant
- 4 that the available results were uncertain and very limited and the committee were
- 5 therefore unable to use them to make recommendations. Instead they made
- 6 recommendations based on their experience and expertise.

7 Benefits and harms

17

18

19

20

21

23 24

- 8 There was no evidence for rehabilitation in children and young people with traumatic
- 9 nerve injury. Moreover, the evidence for adults with traumatic nerve injury was very
- limited by primarily being of low or very low quality and also by only covering some of
- 11 the interventions and outcomes of interest. The committee therefore did not use the
- 12 evidence to make recommendations, which were instead all based on the expertise
- and experience of the committee, and most of the recommendations relate to all
- 14 people, including children and young people.
- The committee discussed how nerve injuries can be missed in patients with multiple injuries for a number of reasons:
 - More obvious injuries can distract the patient and clinicians from recognising more subtle injuries such as nerve injury
 - Nerve injuries particularly are missed in patients as the diagnosis is a clinical one because nerve injuries cannot be seen on standard trauma scans.
 - If the patient is unconscious it is not possible to examine the nerve.
- If the limb is splinted, then it is difficult to examine the function of the nerve.
 - In the presence of previous neurological deficit it can be easy to assume the deficit due to nerve injury was already there previously

They therefore agreed that if someone has multiple traumatic injuries, it is very important for the healthcare professionals to be aware of potential nerve injuries to

ensure that the person is offered the most appropriate patient-centred rehabilitation

28 pathway as such injuries may be hidden, especially in the presence of specific

conditions such as cognitive impairments, head injuries, intensive care, complex

30 fractures or other neurological conditions. The committee discussed that in patients

31 with suspected nerve injury the peripheral nerve of the affected limb needs to be

- assessed, in order to identify the involved nerve and to define the functional deficit.
- They highlighted the need to be aware of the risk to tissue viability if there is sensory
- or motor loss secondary to peripheral nerve injury in order to be able to manage the
- risk and not jeopardise the person's functional recovery.
- Patients whose nerves are not working lose the normal movements, which leads to
- 37 the joint resting in an unnatural position and to a fixed deformity that occurs because
- 38 of contracture of the capsule and muscle, and this is difficult to correct once
- 39 established. The committee therefore agreed that rehabilitation therapy that focuses
- 40 on maintaining the range of movement and regaining function should be offered to
- patients from the time they are diagnosed with nerve injury because such therapy will
- help prevent the loss of range of movement, avoid muscle contracture and preserve
- 43 function. They further highlighted that this rehabilitation may include splinting
- 44 exercise, because these are all commonly used treatments that can easily be
- 45 adapted based on progress of recovery, which can be variable. In addition to these
- 46 therapeutic options, hydrotherapy and sensory interventions including mirror therapy,
- 47 electrical stimulation and hand therapy should also be considered because they can
- all play a part in stimulating and aiding functional recovery as the nerve recovers, for
- 49 example by helping to allow movement in weak muscles by reducing the effects of
- gravity in the case of hydrotherapy. Adequate analgesia is important in recovering

Specific programmes and packages in nerve injury for people with complex rehabilitation needs after traumatic injury

- 1 nerves to allow the progress with regaining movement and functional and vocational
- 2 therapy will help the person to return to their usual activities of daily living, such as
- work or education while recovery is ongoing because recovery can take a long time.
- 4 The committee also agreed that the recovery of the nerve needs to be regularly
- 5 assessed and the programme of therapy reviewed in response to these assessments
- 6 in order to promote optimal functional recovery.
- 7 The committee discussed that nerve injuries can be complex and sometimes need
- 8 additional specialist input or nerve conduction studies to further examine them. The
- 9 committee agreed that specialist input may be required for people with nerve injuries
- 10 not showing any signs of recovery or who were unlikely to recover following nerve
- 11 conduction studies in order to assess other options for functional recovery, and they
- 12 therefore recommended referral to a specialist peripheral nerve injury service in
- those cases. Some patients may benefit from surgical interventions such as nerve
- 14 repair, muscle reinnervation or tendon transfers, and so suitable candidates for
- 15 surgical intervention should be considered for referral. The committee recognised
- 16 that patients recovering from nerve injury could experience emotional symptoms
- 17 (such as low moods, anxiety and lack of motivation) due to prolonged periods of
- 18 recovery marked by uncertainty about long term prognosis, and that it is very
- important to be aware of this as this may impact on the rehabilitation engagement
- and outcomes.
- 21 Finally, the committee noted that for some people with nerve injury, psychological
- support or specialist psychological input may be needed because of difficulties
- associated with the sometimes initially hidden injury and associated prolonged
- 24 diagnostic process, the variable and sometimes uncertain prognostic outlook, and the
- long recovery time, which in combination with other injuries and rehabilitation needs
- can be challenging to negotiate. The committee agreed that not everyone with nerve
- 27 injury will need psychological support, however, they wanted to ensure that it is
- considered for the minority of people who would benefit from it.
- 29 Despite the limited evidence for these review questions, the committee decided not
- 30 to make a research recommendation in this area. The committee discussed the lack
- 31 of controversy in current clinical management and decided to prioritise other areas
- where new research evidence might be more valuable.

33 Cost effectiveness and resource use

- There was no existing economic evidence for these reviews.
- 35 The recommendations about the monitoring and follow-up of people with a potential
- 36 nerve injury reflect current practice and will not increase consultations.
- 37 Clinicians undertake peripheral nerve assessments in all cases with suspected nerve
- injury, and recommendations will not result in additional resource use.
- 39 The recommended interventions to avoid loss of movement range are currently used
- 40 across the health service and would not incur additional resources. The exact
- interventions used will depend on individual needs and were deemed essential in
- 42 ensuring rehabilitation success.
- Nerve conduction studies may take 15 minutes to 1 hour, depending on how many
- 44 nerves and muscles a clinician will test. The recommendation in this area may result
- in more nerve conduction studies. A conventional nerve conduction study's unit cost
- 46 is £199 (National Schedule of NHS Costs Year: 2018-19, AA33C). The committee
- 47 explained that nerve conduction studies are justified in the absence of any recovery

Specific programmes and packages in nerve injury for people with complex rehabilitation needs after traumatic injury

- and could better identify health needs / subsequent nerve injury treatment at an earlier stage before individuals require resource-intensive management. There was
- 3 no clinical evidence identified on this, and the committee made recommendations
- 4 based on their expert opinion.
- 5 Sensory interventions (including mirror therapy, electrical stimulation and hand
- 6 therapy) and hydrotherapy are not widely available, and this could have some
- 7 resource implications for services. The committee explained that mirror therapy is
- 8 relatively cheap and easy to implement. Similarly, equipment to deliver electrical
- 9 stimulation is relatively inexpensive and, once acquired, could be re-used on many
- people. Hand therapy would involve an occupational therapist or physiotherapist
- 11 providing advice regarding exercise and care. Hydrotherapy involves exercises
- 12 carried out in the water and requires specialist facilities. This would involve referring
- to a service (e.g. within a trauma network) that has such facilities. The committee
- was of the view that the benefits of providing the above would outweigh any
- additional costs. For example, all of the above interventions can play a part in
- stimulating and aiding functional recovery, for example, by helping to allow
- 17 movement in weak muscles by reducing the effects of gravity in the case of
- 18 hydrotherapy. Similarly, low-cost mirror therapy can improve movement in affected
- 19 limbs and improve activities of daily living. This can lead to a quicker recovery, help
- with pain management, and improve the overall quality of life and well-being.
- 21 The recommended options for inclusion in a patient centred therapy package for
- 22 people showing signs of nerve recovery are currently used across the health service
- and would not incur additional resources. The exact interventions used will depend
- on individual needs and were deemed essential in ensuring rehabilitation success.
- 25 Discussing occupational priorities with a patient may require additional consultation
- 26 time. However, the committee noted that this is done across most rehabilitation.
- centres and would have only modest resource implications, if any.
- 28 The committee explained that the recommendation for people with a poor prognosis
- 29 for recovery might result in more referrals to the specialist peripheral nerve injury
- 30 service. However, the committee believed that this was justified and was deemed
- 31 essential, given that these individuals have not responded to conventional
- 32 rehabilitation. The committee also noted that this represents current care pathways
- across many units, and this recommendation will not incur additional resources.

34 Other factors the committee took into account

35 None

36 Recommendations supported by this evidence review

- 37 This evidence review supports recommendations 1.16.1, 1.16.2, 1.16.3, 1.16.4,
- 38 1.16.5, 1.16.6, 1.16.7, 1.16.8 and 1.16.9 in the NICE guideline.

39

40

41

42

43

44

Specific programmes and packages in nerve injury for people with complex rehabilitation needs after traumatic injury

1 References

2 Evidence for adults

3 Hsu 2019

- 4 Hsu HY, Chen PT, Kuan TS, Yang HC, Shieh SJ, Kuo LC. A Touch-Observation and
- 5 Task-Based Mirror Therapy Protocol to Improve Sensorimotor Control and Functional
- 6 Capability of Hands for Patients With Peripheral Nerve Injury, The American journal
- 7 of occupational therapy: official publication of the American Occupational Therapy
- 8 Association, 73, 7302205020p1-7302205020p10, 2019

9 Paula 2016

- 10 Paula, Mayara H., Barbosa, Rafael I., Marcolino, Alexandre M., Elui, Valeria M. C.,
- 11 Rosen, Birgitta, Fonseca, Marisa C. R., Early sensory re-education of the hand after
- 12 peripheral nerve repair based on mirror therapy: a randomized controlled trial,
- 13 Brazilian journal of physical therapy, 20, 58-65, 2016

14 **Piccinini 2020**

- 15 Piccinini G, Cuccagna C, Caliandro P, Coraci D, Germanotta M, Pecchioli C, Padua,
- 16 L. Efficacy of electrical stimulation of denervated muscle: a multicenter, double-blind,
- 17 randomized clinical trial, Muscle & nerve, 61, 773-778, 2020

18 Rosen 2015

- 19 Rosen, B., Vikstrom, P., Turner, S., McGrouther, D. A., Selles, R. W., Schreuders, T.
- 20 A. R., Bjorkman, A., Enhanced early sensory outcome after nerve repair as a result
- 21 of immediate post-operative re-learning: a randomized controlled trial, The Journal of
- 22 hand surgery, European volume, 40, 598-606, 2015

23 Rostami 2017

- 24 Rostami, Hamid Reza, Akbarfahimi, Malahat, Hassani Mehraban, Afsoon, Akbarinia,
- 25 Ali Reza, Samani, Susan, Occupation-based intervention versus rote exercise in
- 26 modified constraint-induced movement therapy for patients with median and ulnar
- 27 nerve injuries: a randomized controlled trial, Clinical rehabilitation, 31, 1087-1097,
- 28 2017

29 Evidence for children and young people

- 30 A systematic review of the literature was conducted but no studies were identified
- 31 which were applicable to this review question.

Appendices

Appendix A – Review protocols

Review protocol for review question: C.2a For adults with complex rehabilitation needs after traumatic injury that involves nerve injury, what specific rehabilitation programmes and packages are effective and acceptable?

Table 4: Review protocol for specific programmes and packages in nerve injury for adults

Field	Content
PROSPERO registration number	CRD42019123912
Review title	Specific programmes and packages in nerve injury for adults
Review question	For adults with complex rehabilitation needs after traumatic injury that involves nerve injury, what specific rehabilitation programmes and packages are effective and acceptable?
Objective	To evaluate the effectiveness of specific rehabilitation programmes and packages among adults with complex rehabilitation needs after traumatic injury that involves nerve injury
Searches	Sources to be searched: Medline, Medline In-Process, CCTR, CDSR, Embase. Limits (e.g. date, study design): All study designs. Apply standard animal/non-English language filters. Date limited to 1995 onwards as there has been significant change in practice since then. Supplementary search techniques: No supplementary search techniques were used. See appendix F for full strategies.
Condition or domain being studied	 Complex rehabilitation needs resulting from traumatic injury 'Complex rehab needs' refers to 'multiple needs, and will always involve coordinated multidisciplinary input from 2 or more allied health professional disciplines, and also include the following: Vocational or educational social support for the person to return to their pervious functional level, including return to work, school or college Emotional, psychological and psychosocial support Equipment or adaptations Ongoing recovery from injury that may change the person's rehabilitation needs (for example, restrictions of weight bearing, cast immobilisation in feature clinic)Further surgery and readmissions to hospital

Field	Content
Population	 Traumatic injury is defined as 'traumatic injury as injury that requires admission to hospital at the time of injury.' Inclusion: Adults (aged 18 years or above) with complex rehabilitation needs resulting from traumatic injury that involves nerve injury and requires admission to hospital Exclusion: Adults with complex rehabilitation needs resulting from traumatic brain injury (including anoxic brain injury, for example, drowning and strangulation) Adults with traumatic injuries who do not have complex rehabilitation needs and/or do not require admission to hospital Adults with complex rehabilitation needs resulting from traumatic injury that involves nerve injury who are admitted to the ICU
Intervention	Standard care consisting of at least 2 of the followings: physiotherapy [range of movement exercises, exercises to maintain muscle function, mobilisation and training with mobilisation aids such as crutches or frame], occupational therapy assessment, identification and support of activities of daily living through training or aids (AFO/UFO Ankle-foot orthosis and Universal foot orthosis) in addition to at least one of the following • Electrical Nerve stimulation (Neuromuscular electrical stimulation and functional electrical stimulation) • Desensitization (physical) • Splinting • Post-surgery sensory motor cortical remapping • Psychological therapies for adjustment and engagement (compassionate mind therapy, acceptance and commitment therapy, mindfulness visualisation or 'mentalisation' to support physical rehab, Relaxation [progressive, or breathing based, or other], Mirror therapy, Cognitive behavioural therapy) • Vocational support/rehabilitation and workplace interventions (ergonomics) Exclusion: • Rehabilitation packages and programmes relating to traumatic brain injury, sight loss and hearing loss
	 Social care interventions (for example, home care or personal assistance) Long-term care and rehabilitation packages for people with long-term care needs Specific pain management interventions
Comparator/Reference standard/Confounding factors	1) Standard care consisting of at least 2 of the followings: physiotherapy [range of movement exercises, exercises to maintain muscle function, mobilisation and training with mobilisation aids such as crutches or frame], occupational therapy assessment, identification and support of activities of daily living through training or aids (AFO/UFO Ankle-foot orthosis and Universal foot orthosis)

Field	Content
	 2) Studies that employ the same intervention program as listed under 'interventions' but vary it in terms of any of the following: Frequency Intensity Timing
Types of study to be included	 Systematic review of RCTs Randomised controlled trial If no RCT data are available for an intervention, evidence from the followings will be considered in order Cluster-randomised trial Systematic review of non-randomised studies Comparative prospective cohort studies with N≥100 per treatment arm Comparative retrospective cohort studies with N≥100 per treatment arm
Other exclusion criteria	Study design: Cross-over design Case-controls Cross-sectional Case series and case reports Audits Language: Non-English Publication status: Abstract only
Context	 Inclusion: All inpatient, outpatient and community settings in which rehabilitation services following traumatic injury are provided Exclusion: Accident and emergency departments

Field	Content
Primary outcomes (critical outcomes)	 Critical care units Prisons Critical: Overall quality of life (EURO-QoL 5D 3L, SF-36, SF-12, SF-6D) Changes in activity of daily living (Barthel ADL index, COPM, EADL-Test, Katz, OARS, PAT, PSMS) Pain (VAS) Patient acceptability (any direct measure) Timeframe for the follow-up will be 6-18 months. This will be grouped into short-term (0-6 months) and long-term (more than 6 months).
Secondary outcomes (important outcomes)	 Important: Return to work or education Changes in mood [Depression measures – HADS, PH-Q9, BDI, DAS] Changes in mobility (any measure) Upper limb function (DASH, ARMA) Timeframe for the follow-up will be 6-18 months. This will be grouped into short-term (0-6 months) and long-term (more than 6 months).
Data extraction (selection and coding)	All references identified by the searches and from other sources will be uploaded into STAR and de-duplicated. 10% of the abstracts will be reviewed by two reviewers, with any disagreements resolved by discussion or, if necessary, a third independent reviewer. The full text of potentially eligible studies will be retrieved and will be assessed in line with the criteria outlined above. A standardised form will be used to extract data from studies (see Developing NICE guidelines: the manual section 6.4.
Risk of bias (quality) assessment	Risk of bias will be assessed using the appropriate checklist as described in Developing NICE guidelines: the manual.
Strategy for data synthesis	NGA STAR software will be used for generating bibliographies/citations, study sifting and data extraction. If pairwise meta-analyses are undertaken, they will be performed using Cochrane Review Manager (RevMan). 'GRADEpro' will be used to assess the quality of evidence for each outcome.

Field	Content				
	MIDs: See methods cha	MIDs: See methods chapter of the guideline.			
Analysis of sub-groups	No subgroups were identified for this question, but if there is heterogeneity, we will look at the following subgroups to try to identify the source of it. • Upper limb / lower limb People with pre-existing physical and/or mental health conditions (including substance misuse), physical and learning disability, or frailty • People who require safeguarding				
Type and method of review	Intervention				
Language	English				
Country	England				
Anticipated or actual start date	10/01/2019				
Anticipated completion date	24/11/2020				
Stage of review at time of this submission	Review stage Preliminary searches Piloting of the study selection process	Started 🗸	Complet ed ✓		
	Formal screening of search results against eligibility criteria				
	Data extraction Risk of bias (quality) assessment Data analysis				
Named contact	National Guideline Alliance				
Review team members	National Guideline Alliance				
Funding sources/sponsor	This systematic review is being completed by the National Guideline Alliance which receives funding from NICE.				
Conflicts of interest	All guideline committee members and anyone who has direct input into NICE guidelines (including the evidence review team and expert witnesses) must declare any potential conflicts of interest in line with NICE's code of practice for				

Field	Content
	declaring and dealing with conflicts of interest. Any relevant interests, or changes to interests, will also be declared publicly at the start of each guideline committee meeting. Before each meeting, any potential conflicts of interest will be considered by the guideline committee Chair and a senior member of the development team. Any decisions to exclude a person from all or part of a meeting will be documented. Any changes to a member's declaration of interests will be recorded in the minutes of the meeting. Declarations of interests will be published with the final guideline.
Collaborators	Development of this systematic review will be overseen by an advisory committee who will use the review to inform the development of evidence-based recommendations in line with section 3 of Developing NICE guidelines: the manual. Members of the guideline committee are available on the NICE website: https://www.nice.org.uk/guidance/indevelopment/gid-ng10105
Other registration details	
Reference/URL for published protocol	https://www.crd.york.ac.uk/prospero/display_record.php?ID=CRD42019123912
Dissemination plans	
Keywords	
Details of existing review of same topic by same authors	
Current review status	
Additional information	
Details of final publication	www.nice.org.uk

ARMA: Arm activity measure; ADL: Activities of daily living; BDI: Beck depression inventory; CCTR: Cochrane Controlled Trials Register; CDSR: Cochrane Database of Systematic Reviews; CENTRAL: Cochrane Central Register of Controlled Trials; DARE: Database of Abstracts of Reviews of Effects; DAS: Disability assessment schedule; DASH: Disabilities of the arm, shoulder and hand; EADL: Erlangen Activities of Daily Living test; EURO-QoL 5D 3L: EuroQol 5 dimensions and 3 levels; GRADE: Grading of Recommendations Assessment, Development and Evaluation; HADS: Hospital anxiety and depression scale; ; HTA: Health Technology Assessment; ICU: intensive care unit; NGA: National Guideline Alliance; NICE: National Institute for Health and Care Excellence; NIHR: National Institute for Health Research; OARS: Older Americans resources and services; PAT: Performance ADL; PH-Q9: Patient health questionnaire with 9 questions; PSMS: Physical self-maintenance scale; RCT(s): randomised controlled trial(s); RoB: risk of bias; SF-12: 12 item short-form survey; SF-36: 36 item short-form survey; SF-6D: 6-dimension short-form; VAS: Visual analogue scale.

Review protocol for review question: C.2b For children and young people with complex rehabilitation needs after traumatic injury that involves nerve injury, what specific rehabilitation programmes and packages are effective and acceptable?

Table 5: Review protocol for specific programmes and packages in nerve injury for children and young people

Field	Content
PROSPERO registration number	CRD42019129990
Review title	Specific programmes and packages in nerve injury for children and young people
Review question	For children and young people with complex rehabilitation needs after traumatic injury that involves nerve injury, what specific rehabilitation programmes and packages are effective and acceptable?
Objective	To evaluate the effectiveness of specific rehabilitation programmes and packages among children and young people with complex rehabilitation needs after traumatic injury that involves nerve injury
Searches	The following databases will be searched:
	Cochrane Central Register of Controlled Trials (CENTRAL)
	 Cochrane Database of Systematic Reviews (CDSR)
	• Embase
	MEDLINE
	Searches will be restricted by:
	• Date: 1995 onwards as there has been significant change in practice since then
	English language
	Human studies
	The full search strategies for MEDLINE database will be published in the final review.
Condition or domain being	Complex rehabilitation needs resulting from traumatic injury
studied	'Complex rehab needs' refers to 'multiple needs, and will always involve coordinated multidisciplinary input from 2 or more allied health professional disciplines, and also include the following:
	 Vocational or educational social support for the person to return to their previous functional level, including return to work, school or college
	Emotional, psychological and psychosocial support
	Equipment or adaptations
	 Ongoing recovery from injury that may change the person's rehabilitation needs (for example,

Field	Content
	restrictions of weight bearing, cast immobilisation in feature clinic) • Further surgery and readmissions to hospital
	• Traumatic injury is defined as 'traumatic injury as injury that requires admission to hospital at the time of injury.'
Population	Inclusion:
	 Children and young people (aged below 18 years) with complex rehabilitation needs resulting from traumatic injury that involves nerve injury and requires admission to hospital Exclusion:
	• Children and young people with complex rehabilitation needs resulting from traumatic brain injury (including anoxic brain injury, for example, drowning and strangulation)
	 Children and young people with traumatic injuries who do not have complex rehabilitation needs and/or do not require admission to hospital
	 Children and young people with complex rehabilitation needs resulting from traumatic injury that involves nerve injury who are currently admitted to the PICU
	Brachial plexus injury in newborn babies
Intervention	 Standard care consisting of at least 2 of the followings: physiotherapy [range of movement exercises, exercises to maintain muscle function, mobilisation and training with mobilisation aids such as crutches or frame], occupational therapy assessment, identification and support of activities of daily living through training or aids (AFO/UFO Ankle-foot orthosis and Universal foot orthosis) in addition to at least one of the following
	 Electrical Nerve stimulation (Neuromuscular electrical stimulation and functional electrical stimulation)
	o PNF (proprioceptive neuromuscular facilitation)
	o Desensitization (physical)
	 Splinting Post-surgery sensory motor cortical remapping
	 Psychological therapies for adjustment and engagement (Family therapy, compassionate mind therapy, acceptance and commitment therapy, mindfulness visualisation or 'mentalisation' to support physical rehab, Relaxation [progressive, or breathing based, or other], Mirror therapy, Cognitive behavioural therapy)
	 Educational support/rehabilitation and school-based interventions (ergonomics)

Field	Content
	 Hydrotherapy Play therapy/specialist play therapy Theraband (stretchy elastic that provides resistance that is widely used by OTs and PTs) Exclusion: Rehabilitation packages and programmes relating to traumatic brain injury, sight loss and hearing
	loss
	Social care interventions (for example, home care or personal assistance)
	 Long-term care and rehabilitation packages for people with long-term care needs Specific pain management interventions
 Comparator/Reference standard/Confounding factors 	 Standard care consisting of at least 2 of the followings: physiotherapy [range of movement exercises, exercises to maintain muscle function, mobilisation and training with mobilisation aids such as crutches or frame], occupational therapy assessment, identification and support of activities of daily living through training or aids (AFO/UFO Ankle-foot orthosis and Universal foot orthosis)
	 2. Studies that employ the same intervention program as listed under 'interventions' but vary it in terms of any of the following: Frequency Intensity Timing
Types of study to be included	 Systematic review of RCTs Randomised controlled trial If no RCT data are available for an intervention, evidence from the followings will be considered in order Cluster-randomised trial Systematic review of non-randomised studies Comparative prospective cohort studies with N≥100 per treatment arm Comparative retrospective cohort studies with N≥100 per treatment arm
Other exclusion criteria	Study design: • Cross-over design

Field	Content
	 Case-controls Cross-sectional Case series and case reports Audits Language: Non-English Publication status: Abstract only
Context	Settings - Inclusion: • All inpatient, outpatient and community settings in which rehabilitation services following traumatic injury are provided Exclusion: • Accident and emergency departments • Critical care units • Prisons
Primary outcomes (critical outcomes)	 Critical: Overall quality of life (CHQ-CF80, CHQ-PF-50, PEDS-QL, EURO-QoL 5D 3L, SF-36, SF-12, SF-6D) Changes in activity of daily living (Barthel ADL index, COPM, EADL-Test, Katz, OARS, PAT, PSMS) Pain (VAS, any measure) Patient acceptability (any direct measure; if not reported, but patient satisfaction is, this will be reported instead) Timeframe for the follow-up will be 0-18 months. This will be grouped into short-term (0-6 months) and long-term (more than 6 months).
Secondary outcomes (important outcomes)	Important: • Return to work or education • Changes in mood (Any measure, PEDS-QL, Depression measures – HADS, PH-Q9, BDI, DAS) • Changes in mobility (WeeFIM, any measure)

Field	Content
	• Upper limb function (DASH, ARMA) Timeframe for the follow-up will be 0-18 months. This will be grouped into short-term (0-6 months) and long-term (more than 6 months).
Data extraction (selection and coding)	All references identified by the searches and from other sources will be uploaded into STAR and deduplicated. The full text of potentially eligible studies will be retrieved and will be assessed in line with the criteria outlined above. A standardised form will be used to extract data from studies (see Developing NICE guidelines: the manual section 6.4.
Risk of bias (quality) assessment	Risk of bias will be assessed using the appropriate checklist as described in Developing NICE guidelines: the manual.
Strategy for data synthesis	 NGA STAR software will be used for generating bibliographies/citations, study sifting and data extraction. If pairwise meta-analyses are undertaken, they will be performed using Cochrane Review Manager (RevMan). 'GRADEpro' will be used to assess the quality of evidence for each outcome.
Analysis of sub-groups	 No subgroups were specified for this question for stratification of the data, but if there is heterogeneity, we will look at the following subgroups to try to identify the source of it. Upper limb versus lower limb Children and young people with pre-existing physical and/or mental health conditions (including substance misuse), physical and learning disability, or prematurity versus no pre-existing conditions Children and young people who are suspected of sustaining non-accidental injuries versus accidental injuries Children and young people whose parents are very involved in their rehabilitation/recovery (e.g., by staying overnight in hospital) versus not involved Age (0-3 versus 4-7 versus 8-12 versus 13-17)
Type and method of review	Intervention
Language	English
Country	England
Anticipated or actual start date	10/01/2019

Field	Content			
Anticipated completion date	24/11/2020			
Stage of review at time of this submission	Review stage	Started	Complet ed	
	Preliminary searches	~		
	Piloting of the study selection process	V		
	Formal screening of search results against eligibility criteria	~		
	Data extraction			
	Risk of bias (quality) assessment			
	Data analysis			
Named contact	National Guideline Allian	ce		
Review team members	National Guideline Allian	ce		
Funding sources/sponsor	This systematic review is being completed by the National Guideline Alliance which receives funding from NICE.			
Conflicts of interest	All guideline committee members and anyone who has direct input into NICE guidelines (including the evidence review team and expert witnesses) must declare any potential conflicts of interest in line with NICE's code of practice for declaring and dealing with conflicts of interest. Any relevant interests, or changes to interests, will also be declared publicly at the start of each guideline committee meeting. Before each meeting, any potential conflicts of interest will be considered by the guideline committee Chair and a senior member of the development team. Any decisions to exclude a person from all or part of a meeting will be documented. Any changes to a member's declaration of interests will be recorded in the minutes of the meeting. Declarations of interests will be published with the final guideline.			

Field	Content
Collaborators	Development of this systematic review will be overseen by an advisory committee who will use the review to inform the development of evidence-based recommendations in line with section 3 of Developing NICE guidelines: the manual. Members of the guideline committee are available on the NICE website: https://www.nice.org.uk/guidance/indevelopment/gid-ng10105
Other registration details	
Reference/URL for published protocol	https://www.crd.york.ac.uk/prospero/display_record.php?ID=CRD42019123912
Dissemination plans	
Keywords	
Details of existing review of	
same topic by same authors	
Current review status	
Additional information	
Details of final publication	www.nice.org.uk

ARMA: Arm activity measure; ADL: Activities of daily living; BDI: Beck depression inventory; CCTR: Cochrane Controlled Trials Register; CDSR: Cochrane Database of Systematic Reviews; CENTRAL: Cochrane Central Register of Controlled Trials; DARE: Database of Abstracts of Reviews of Effects; DAS: Disability assessment schedule; DASH: Disabilities of the arm, shoulder and hand; EADL: Erlangen Activities of Daily Living test; EURO-QoL 5D 3L: EuroQol 5 dimensions and 3 levels; GRADE: Grading of Recommendations Assessment, Development and Evaluation; HADS: Hospital anxiety and depression scale; HTA: Health Technology Assessment; ICU: intensive care unit; NGA: National Guideline Alliance; NICE: National Institute for Health and Care Excellence; NIHR: National Institute for Health Research; OARS: Older Americans resources and services; PAT: Performance ADL; PH-Q9: Patient health questionnaire with 9 questions; PSMS: Physical self-maintenance scale; RCT(s): randomised controlled trial(s); RoB: risk of bias; SF-12: 12 item short-form survey; SF-36: 36 item short-form survey; SF-6D: 6-dimension short-form; VAS: Visual analogue scale.

Appendix B – Literature search strategies

Literature search strategies for review question: C.2a For adults with complex rehabilitation needs after traumatic injury that involves nerve injury, what specific rehabilitation programmes and packages are effective and acceptable?

Note the searches for this review question were re-run on 12/11/2020 but with a randomized controlled trial search filter added. This was in order to capture any high level evidence published since the original search was run on 08/01/2019.

Review question search strategies

Databases: Medline; Medline EPub Ahead of Print; and Medline In-Process & Other Non-Indexed Citations

	-indexed Citations
#	Searches
1	PERIPHERAL NERVE INJURIES/
2	exp CRANIAL NERVE INJURIES/
3	exp PERIPHERAL NERVOUS SYSTEM/in [Injuries]
4	exp COMPLEX REGIONAL PAIN SYNDROMES/ and (injur\$ or damag\$ or lesion? or trauma\$).ti,ab.
5	exp NERVE COMPRESSION SYNDROMES/ and (injur\$ or damag\$ or lesion? or trauma\$).ti,ab.
6	(nerve? adj5 (injur\$ or damag\$ or lesion? or trauma\$)).ti,ab.
7	(nervous tissue? adj5 (injur\$ or damag\$ or lesion? or trauma\$)).ti,ab.
8	((brachial or lumbosacral or lumba or sacral or cervical or coccygeal) adj3 plexus adj5 (injur\$ or damag\$ or lesion? or trauma\$)).ti.ab.
9	(complex regional\$ pain syndrome? adj5 (injur\$ or damag\$ or lesion? or trauma\$)).ti,ab.
10	(causalgia adj5 (injur\$ or damag\$ or lesion? or trauma\$)).ti,ab.
11	(reflex sympathetic dystroph\$ adj5 (injur\$ or damag\$ or lesion? or trauma\$)).ti,ab.
12	((carpal tunnel or piriformis muscle? or tarsal tunnel or thoracic outlet or cervical rib? or cubital tunnel) adj3 syndrome?
13	adj5 (injur\$ or damag\$ or lesion? or trauma\$)).ti,ab.
14	ELECTRIC STIMULATION THERAPY/
15	(electr\$ adj5 (nerve? or neuro\$ or muscl\$ or function\$) adj5 stimulat\$).ti,ab.
16	NMES.ti,ab.
17	FES.ti,ab.
18	((desensiti\$ or de-sensiti\$ or hyposensiti\$ or hypo-sensiti\$ or hypersensiti\$ or hyper-sensiti\$) adj5 (therap\$ or program\$ or train\$ or technique\$ or strateg\$ or condition\$ or progress\$ or massag\$ or textur\$ or velvet or velcro or cloth\$ or moleskin? or mole skin? or towel\$ or touch\$ or immersi\$)).ti,ab.
19	SPLINTS/
20	exp ORTHOTIC DEVICES/
21	splint\$.ti,ab.
22	orthos?s.ti,ab.
23	orthotic?.ti,ab.
24	brace? ti.ab.
25	(Compassion\$ adj3 mind\$ adj3 (therap\$ or train\$)).ti,ab.
26	"ACCEPTANCE AND COMMITMENT THERAPY"/
27	(Accept\$ adj3 commit\$ adj3 (therap\$ or train\$)).ti,ab.
28	MINDFULNESS/
29	Mindfulness.ti,ab.
30	(Visuali?ation adj3 (therap\$ or train\$)).ti,ab.
31	mentali?ation.ti,ab.
	,
32	RELAXATION THERAPY/
33	BREATHING EXERCISES/
34	((Relax\$ or progressive\$ or breath\$) adj3 (therap\$ or train\$ or exercis\$)).ti,ab.
35	(Mirror? adj3 (therap\$ or train\$ or feedback)).ti,ab.
36	COGNITIVE THERAPY/
37	(Cognit\$ adj3 behav\$ adj3 (therap\$ or train\$)).ti,ab.
38	CBT.ti,ab.
39	REHABILITATION, VOCATIONAL/
40	(EMPLOYMENT/ or EMPLOYMENT, SUPPORTED/ or WORKPLACE/) and (ADAPTATION, PHYSIOLOGICAL/ or ACCLIMATIZATION/ or exp ADAPTATION, PSYCHOLOGICAL/ or ERGONOMICS/ or EQUIPMENT DESIGN/ or SELF-HELP DEVICES/)
41	((vocation\$ or work\$ or job? or employment or employee? or profession? or occupation?) adj5 (rehab\$ or support\$ or adjust\$ or adapt\$ or chang\$ or reintegrat\$ or re-integrat\$ or facilitat\$ or intervention? or equipment or ergonomic\$ or assist\$ tech\$)).ti,ab.
42	RETURN TO WORK/
43	(return\$ adj3 work\$).ti,ab.

Specific programmes and packages in nerve injury for people with complex rehabilitation needs after traumatic injury

#	Searches
44	VOCATIONAL GUIDANCE/
45	((vocation\$ or work\$ or job? or employment or employee? or profession? or occupation? or career?) adj5 (guid\$ or counsel\$)).ti,ab.
46	MOTOR CORTEX/ and (remap\$ or re-map\$ or map\$ or reorgani\$ or re-organi\$ or organi\$).ti,ab.
47	((sens\$ or somato\$ or motor\$) adj5 cort\$ adj5 (remap\$ or re-map\$ or map\$ or reorgani\$ or re-organi\$ or organi\$)).ti,ab.
48	or/14-47
49	13 and 48
50	limit 49 to english language
51	limit 50 to yr="1995 -Current"
52	LETTER/
53	EDITORIAL/
54	NEWS/
55	exp HISTORICAL ARTICLE/
56	ANECDOTES AS TOPIC/
57	COMMENT/
58	CASE REPORT/
59	(letter or comment*).ti.
60	or/52-59
61	RANDOMIZED CONTROLLED TRIAL/ or random*.ti,ab.
62	60 not 61
63	ANIMALS/ not HUMANS/
64	exp ANIMALS, LABORATORY/
65	exp ANIMAL EXPERIMENTATION/
66	exp MODELS, ANIMAL/
67	exp RODENTIA/
68	(rat or rats or mouse or mice).ti.
69	or/62-68
70	51 not 69

Databases: Embase; and Embase Classic

#	Searches
1	exp NERVE INJURY/
2	(nerve? adj5 (injur\$ or damag\$ or lesion? or trauma\$)).ti,ab.
3	, , , , , , , , , , , , , , , , , , , ,
4	(nervous tissue? adj5 (injur\$ or damag\$ or lesion? or trauma\$)).ti,ab.
4	((brachial or lumbosacral or lumba or sacral or cervical or coccygeal) adj3 plexus adj5 (injur\$ or damag\$ or lesion? or trauma\$)).ti,ab.
5	(complex regional\$ pain syndrome? adj5 (injur\$ or damag\$ or lesion? or trauma\$)).ti,ab.
6	(causalgia adj5 (injur\$ or damag\$ or lesion? or trauma\$)).ti,ab.
7	(reflex sympathetic dystroph\$ adj5 (injur\$ or damag\$ or lesion? or trauma\$)).ti,ab.
8	((carpal tunnel or piriformis muscle? or tarsal tunnel or thoracic outlet or cervical rib? or cubital tunnel) adj3 syndrome? adj5 (injur\$ or damag\$ or lesion? or trauma\$)).ti,ab.
9	or/1-8
10	ELECTROTHERAPY/
11	*NERVE STIMULATION/
12	FUNCTIONAL ELECTRICAL STIMULATION/
13	NEUROMUSCULAR ELECTRICAL STIMULATION/
14	(electr\$ adj5 (nerve? or neuro\$ or muscl\$ or function\$) adj5 stimulat\$).ti,ab.
15	NMES.ti,ab.
16	FES.ti,ab.
17	((desensiti\$ or de-sensiti\$ or hyposensiti\$ or hypo-sensiti\$ or hypersensiti\$ or hyper-sensiti\$) adj5 (therap\$ or program\$ or train\$ or technique\$ or strateg\$ or condition\$ or progress\$ or massag\$ or textur\$ or velvet or velcro or cloth\$ or moleskin? or mole skin? or towel\$ or touch\$ or immersi\$)).ti,ab.
18	exp ORTHOSIS/
19	splint\$.ti.ab.
20	orthos?s.ti,ab.
21	orthotic?.ti,ab.
22	brace?.ti,ab.
23	(Compassion\$ adj3 mind\$ adj3 (therap\$ or train\$)).ti,ab.
24	"ACCEPTANCE AND COMMITMENT THERAPY"/
25	(Accept\$ adj3 commit\$ adj3 (therap\$ or train\$)).ti,ab.
26	MINDFULNESS/
27	Mindfulness.ti,ab.
28	(Visuali?ation adj3 (therap\$ or train\$)).ti,ab.
29	mentali?ation.ti,ab.
30	RELAXATION TRAINING/
31	BREATHING EXERCISE/
32	((Relax\$ or progressive\$ or breath\$) adj3 (therap\$ or train\$ or exercis\$)).ti,ab.
33	(Mirror? adj3 (therap\$ or train\$ or feedback)).ti,ab.
34	COGNITIVE BEHAVIORAL THERAPY/

Specific programmes and packages in nerve injury for people with complex rehabilitation needs after traumatic injury

#	Searches
35	(Cognit\$ adj3 behav\$ adj3 (therap\$ or train\$)).ti,ab.
36	CBT.ti,ab.
37	VOCATIONAL REHABILITATION/
38	JOB ADAPTATION/
39	(exp EMPLOYMENT/ or WORKPLACE/) and (ADAPTATION/ or ACCLIMATIZATION/ or exp COPING BEHAVIOR/ or ERGONOMICS/ or EQUIPMENT DESIGN/ or SELF HELP DEVICE/ or ASSISTIVE TECHNOLOGY DEVICE/)
40	((vocation\$ or work\$ or job? or employment or employee? or profession? or occupation?) adj5 (rehab\$ or support\$ or adjust\$ or adapt\$ or chang\$ or reintegrat\$ or re-integrat\$ or facilitat\$ or intervention? or equipment or ergonomic\$ or assist\$ tech\$)).ti,ab.
41	RETURN TO WORK/
42	WORK RESUMPTION/
43	(return\$ adj3 work\$).ti,ab.
44	VOCATIONAL GUIDANCE/
45	((vocation\$ or work\$ or job? or employment or employee? or profession? or occupation? or career?) adj5 (guid\$ or counsel\$)).ti,ab.
46	exp MOTOR CORTEX/ and (remap\$ or re-map\$ or map\$ or reorgani\$ or re-organi\$ or organi\$).ti,ab.
47	((sens\$ or somato\$ or motor\$) adj5 cort\$ adj5 (remap\$ or re-map\$ or map\$ or reorgani\$ or re-organi\$ or organi\$)).ti,ab.
48	or/10-47
49	9 and 48
50	limit 49 to english language
51	limit 50 to yr="1995 -Current"
52	letter.pt. or LETTER/
53	note.pt.
54	editorial.pt.
55	CASE REPORT/ or CASE STUDY/
56	(letter or comment*).ti.
57	or/52-56
58	RANDOMIZED CONTROLLED TRIAL/ or random*.ti,ab.
59	57 not 58
60	ANIMAL/ not HUMAN/
61	NONHUMAN/
62	exp ANIMAL EXPERIMENT/
63	exp EXPERIMENTAL ANIMAL/
64	ANIMAL MODEL/
65	exp RODENT/
66	(rat or rats or mouse or mice).ti.
67	or/59-66
68	51 not 67

Databases: Cochrane Central Register of Controlled Trials; and Cochrane Database of Systematic Reviews

#	Searches
#1	[mh ^"PERIPHERAL NERVE INJURIES"]
#2	[mh "CRANIAL NERVE INJURIES"]
#3	[mh "PERIPHERAL NERVOUS SYSTEM"/IN]
#4	[mh "COMPLEX REGIONAL PAIN SYNDROMES"]
#5	[mh "NERVE COMPRESSION SYNDROMES"]
#6	#4 or #5
#7	(injur* or damag* or lesion* or trauma*):ti,ab
#8	#6 and #7
#9	(nerve* near/5 (injur* or damag* or lesion* or trauma*)):ti,ab
#10	("nervous tissue*" near/5 (injur* or damag* or lesion* or trauma*)):ti,ab
#11	((brachial or lumbosacral or lumba or sacral or cervical or coccygeal) near/3 plexus near/5 (injur* or damag* or lesion* or trauma*)):ti,ab
#12	("complex regional* pain syndrome*" near/5 (injur* or damag* or lesion* or trauma*)):ti,ab
#13	(causalgia near/5 (injur* or damag* or lesion* or trauma*)):ti,ab
#14	("reflex sympathetic dystroph*" near/5 (injur* or damag* or lesion* or trauma*)):ti,ab
#15	(("carpal tunnel" or "piriformis muscle*" or "tarsal tunnel" or "thoracic outlet" or "cervical rib*" or "cubital tunnel") near/3 syndrome* near/5 (injur* or damag* or lesion* or trauma*)):ti,ab
#16	#1 or #2 or #3 or #8 or #9 or #10 or #11 or #12 or #13 or #14 or #15
#17	[mh ^"ELECTRIC STIMULATION THERAPY"]
#18	(electr* near/5 (nerve* or neuro* or muscl* or function*) near/5 stimulat*):ti,ab
#19	NMES:ti,ab
#20	FES:ti,ab
#21	((desensiti* or "de-sensiti*" or hyposensiti* or "hypo-sensiti*" or hypersensiti* or "hyper-sensiti*") near/5 (therap* or program* or train* or technique* or strateg* or condition* or progress* or massag* or textur* or velvet or velcro or cloth* or moleskin* or "mole skin*" or towel* or touch* or immersi*)):ti,ab
#22	[mh ^SPLINTS]
#23	[mh ^"ORTHOTIC DEVICES"]

Specific programmes and packages in nerve injury for people with complex rehabilitation needs after traumatic injury

#	Searches
#24	splint*:ti,ab
#25	orthosis:ti,ab
#26	orthoses:ti,ab
#27	orthotic*:ti,ab
#28	brace*:ti,ab
#29	(Compassion* near/3 mind* near/3 (therap* or train*)):ti,ab
#30	[mh ^"ACCEPTANCE AND COMMITMENT THERAPY"]
#31	(Accept* near/3 commit* near/3 (therap* or train*)):ti,ab
#32	[mh ^MINDFULNESS]
#33	Mindfulness:ti,ab
#34	(Visualization near/3 (therap* or train*)):ti,ab
#35	(Visualisation near/3 (therap* or train*)):ti,ab
#36	mentalization:ti,ab
#37	mentalisation:ti,ab
#38	[mh ^"RELAXATION THERAPY"]
#39	[mh ^"BREATHING EXERCISES"]
#40	((Relax* or progressive* or breath*) near/3 (therap* or train* or exercis*)):ti,ab
#41	(Mirror* near/3 (therap* or train* or feedback)):ti,ab
#42	[mh ^"COGNITIVE THERAPY"]
#43	(Cognit* near/3 behav* near/3 (therap* or train*)):ti,ab
#44	CBT:ti,ab
#45	[mh ^"REHABILITATION, VOCATIONAL"]
#46	[mh ^EMPLOYMENT]
#47	[mh ^"EMPLOYMENT, SUPPORTED"]
#48	[mh ^WORKPLACE]
#49	#46 or #47 or #48
#50	[mh ^"ADAPTATION, PHYSIOLOGICAL"]
#51	[mh ^ACCLIMATIZATION]
#52	[mh "ADAPTATION, PSYCHOLOGICAL"]
#53	[mh ^ERGONOMICS]
#54	[mh ^"EQUIPMENT DESIGN"]
#55	[mh ^"SELF-HELP DEVICES"]
#56	#50 or #51 or #52 or #53 or #54 or #55
#57	#49 and #56
#58	((vocation* or work* or job* or employment or employee* or profession* or occupation*) near/5 (rehab* or support* or adjust* or adapt* or chang* or reintegrat* or "re-integrat*" or facilitat* or intervention* or equipment or ergonomic* or
	"assist* tech*")):ti,ab
#59	Imh ^"RETURN TO WORK"]
#60	(return* near/3 work*):ti,ab
#61	Imh ^"VOCATIONAL GUIDANCE"
#62	((vocation* or work* or job* or employment or employee* or profession* or occupation* or career*) near/5 (guid* or
#OL	(counsel*)):ti.ab
#63	[mh ^"MOTOR CORTEX"]
#64	(remap* or "re-map*" or map* or reorgani* or "re-organi*" or organi*):ti,ab
#65	#63 and #64
#66	((sens* or somato* or motor*) near/5 cort* near/5 (remap* or "re-map*" or map* or reorgani* or "re-organi*" or organi*)):ti,ab
#67	#17 or #18 or #19 or #20 or #21 or #22 or #23 or #24 or #25 or #26 or #27 or #28 or #29 or #30 or #31 or #32 or #33 or #34 or #35 or #36 or #37 or #38 or #39 or #40 or #41 or #42 or #43 or #44 or #45 or #57 or #58 or #59 or #60 or #61 or #62 or #65 or #66
#68	#16 and #67 with Publication Year from 1995 to 2019, in Trials
#69	#16 and #67 with Cochrane Library publication date Between Jan 1995 and Jan 2019, in Cochrane Reviews,
1100	Cochrane Protocols

Health economics search strategies

Databases: Medline; Medline EPub Ahead of Print; and Medline In-Process & Other Non-Indexed Citations

#	Searches
1	ECONOMICS/
2	VALUE OF LIFE/
3	exp "COSTS AND COST ANALYSIS"/
4	exp ECONOMICS, HOSPITAL/
5	exp ECONOMICS, MEDICAL/
6	exp RESOURCE ALLOCATION/
7	ECONOMICS, NURSING/
8	ECONOMICS, PHARMACEUTICAL/
9	exp "FEES AND CHARGES"/
10	exp BUDGETS/
11	budget*.ti,ab.

Specific programmes and packages in nerve injury for people with complex rehabilitation needs after traumatic injury

liaui	matic injury
#	Searches
12	cost*.ti,ab.
13	(economic* or pharmaco?economic*).ti,ab.
14 15	(price* or pricing*).ti,ab. (financ* or fee or fees or expenditure* or saving*).ti,ab.
16	(value adj2 (money or monetary)).ti,ab.
17	resourc* allocat*.ti,ab.
18	(fund or funds or funding* or funded).ti,ab.
19	(ration or rations or rationing* or rationed).ti,ab.
20	ec.fs.
21	or/1-20
22	PERIPHERAL NERVE INJURIES/
23 24	exp CRANIAL NERVE INJURIES/ exp PERIPHERAL NERVOUS SYSTEM/in [Injuries]
25	exp COMPLEX REGIONAL PAIN SYNDROMES/ and (injur\$ or damag\$ or lesion? or trauma\$).ti,ab.
26	exp NERVE COMPRESSION SYNDROMES/ and (injur\$ or damag\$ or lesion? or trauma\$).ti,ab.
27	(nerve? adj5 (injur\$ or damag\$ or lesion? or trauma\$)).ti,ab.
28	(nervous tissue? adj5 (injur\$ or damag\$ or lesion? or trauma\$)).ti,ab.
29	((brachial or lumbosacral or lumba or sacral or cervical or coccygeal) adj3 plexus adj5 (injur\$ or damag\$ or lesion? or trauma\$)).ti,ab.
30	(complex regional\$ pain syndrome? adj5 (injur\$ or damag\$ or lesion? or trauma\$)).ti,ab.
31 32	(causalgia adj5 (injur\$ or damag\$ or lesion? or trauma\$)).ti,ab. (reflex sympathetic dystroph\$ adj5 (injur\$ or damag\$ or lesion? or trauma\$)).ti,ab.
33	((carpal tunnel or piriformis muscle? or tarsal tunnel or thoracic outlet or cervical rib? or cubital tunnel) adj3 syndrome?
30	adj5 (injur\$ or damag\$ or lesion? or trauma\$)).ti,ab.
34	or/22-33
35	ELECTRIC STIMULATION THERAPY/
36	(electr\$ adj5 (nerve? or neuro\$ or muscl\$ or function\$) adj5 stimulat\$).ti,ab.
37 38	NMES.ti,ab.
39	((desensiti\$ or de-sensiti\$ or hyposensiti\$ or hypo-sensiti\$ or hypersensiti\$ or hyper-sensiti\$) adj5 (therap\$ or
	program\$ or train\$ or technique\$ or strateg\$ or condition\$ or progress\$ or massag\$ or textur\$ or velvet or velcro or cloth\$ or moleskin? or mole skin? or towel\$ or touch\$ or immersi\$)).ti,ab.
40	SPLINTS/
41	exp ORTHOTIC DEVICES/
42	splint\$.ti,ab.
43 44	orthos?s.ti,ab.
45	brace?.ti,ab.
46	(Compassion\$ adj3 mind\$ adj3 (therap\$ or train\$)).ti,ab.
47	"ACCEPTANCE AND COMMITMENT THERAPY"/
48	(Accept\$ adj3 commit\$ adj3 (therap\$ or train\$)).ti,ab.
49	MINDFULNESS/
50 51	Mindfulness.ti,ab.
52	(Visuali?ation adj3 (therap\$ or train\$)).ti,ab. mentali?ation.ti,ab.
53	RELAXATION THERAPY/
54	BREATHING EXERCISES/
55	((Relax\$ or progressive\$ or breath\$) adj3 (therap\$ or train\$ or exercis\$)).ti,ab.
56	(Mirror? adj3 (therap\$ or train\$ or feedback)).ti,ab.
57 58	COGNITIVE THERAPY/ (Cognit\$ adj3 behav\$ adj3 (therap\$ or train\$)).ti,ab.
59	CBT.ti,ab.
60	REHABILITATION, VOCATIONAL/
61	(EMPLOYMENT/ or EMPLOYMENT, SUPPORTED/ or WORKPLACE/) and (ADAPTATION, PHYSIOLOGICAL/ or ACCLIMATIZATION/ or exp ADAPTATION, PSYCHOLOGICAL/ or ERGONOMICS/ or EQUIPMENT DESIGN/ or SELF-HELP DEVICES/)
62	((vocation\$ or work\$ or job? or employment or employee? or profession? or occupation?) adj5 (rehab\$ or support\$ or adjust\$ or adapt\$ or chang\$ or reintegrat\$ or re-integrat\$ or facilitat\$ or intervention? or equipment or ergonomic\$ or assist\$ tech\$)).ti,ab.
63	RETURN TO WORK/
64	(return\$ adj3 work\$).ti,ab.
65	VOCATIONAL GUIDANCE/
66	((vocation\$ or work\$ or job? or employment or employee? or profession? or occupation? or career?) adj5 (guid\$ or counsel\$)).ti,ab.
67	MOTOR CORTEX/ and (remap\$ or re-map\$ or map\$ or reorgani\$ or re-organi\$ or organi\$).ti,ab.
68	((sens\$ or somato\$ or motor\$) adj5 cort\$ adj5 (remap\$ or re-map\$ or map\$ or reorgani\$ or re-organi\$ or organi\$)).ti,ab.
69	or/35-68
70	34 and 69
71 72	limit 70 to english language limit 71 to yr="1995 -Current"
12	minic / 1 to yr = 1990 -outlett

Specific programmes and packages in nerve injury for people with complex rehabilitation needs after traumatic injury

#	Searches
73	LETTER/
74	EDITORIAL/
75	NEWS/
76	exp HISTORICAL ARTICLE/
77	ANECDOTES AS TOPIC/
78	COMMENT/
79	CASE REPORT/
80	(letter or comment*).ti.
81	or/73-80
82	RANDOMIZED CONTROLLED TRIAL/ or random*.ti,ab.
83	81 not 82
84	ANIMALS/ not HUMANS/
85	exp ANIMALS, LABORATORY/
86	exp ANIMAL EXPERIMENTATION/
87	exp MODELS, ANIMAL/
88	exp RODENTIA/
89	(rat or rats or mouse or mice).ti.
90	or/83-89
91	72 not 90
92	21 and 91

Databases: Embase: and Embase Classic

# Searches 1 HEALTH ECONOMICS/ 2 exp ECONOMIC EVALUATION/ 3 exp HEALTH CARE COST/ 4 exp FEE/ 5 BUDGET/ 6 FUNDING/ 7 RESOURCE ALLOCATION/ 8 budget*.ti,ab. 9 cost*.ti,ab. 10 (economic* or pharmaco?economic*).ti,ab. 11 (price* or pricing*).ti,ab. 12 (financ* or fee or fees or expenditure* or saving*).ti,ab. 13 (value adj2 (money or monetary)).ti,ab. 14 resourc* allocat*.ti,ab. 15 (fund or funds or funding* or funded).ti,ab. 16 (ration or rations or rationing* or rationed).ti,ab. 17 or/1-16 18 exp NERVE INJURY/ 19 (nerve? adj5 (injur\$ or damag\$ or lesion? or trauma\$)).ti,ab. 20 (nervous tissue? adj5 (injur\$ or damag\$ or lesion? or trauma\$)).ti,ab. 21 ((brachial or lumbosacral or lumba or sacral or cervical or coccygeal) adj3 plexus adj5 (injur\$ or damag\$ or lesion? or trauma\$)).ti,ab. 22 (complex regional\$ pain syndrome? adj5 (injur\$ or damag\$ or lesion? or trauma\$)).ti,ab. 23 (causalgia adj5 (injur\$ or damag\$ or lesion? or trauma\$)).ti,ab. 24 (reflex sympathetic dystroph\$ adj5 (injur\$ or damag\$ or lesion? or trauma\$)).ti,ab.	
exp ECONOMIC EVALUATION/ exp HEALTH CARE COST/ exp FEE/ BUDGET/ FUNDING/ FUNDING/ RESOURCE ALLOCATION/ budget*.ti,ab. cost*.ti,ab. (economic* or pharmaco?economic*).ti,ab. (financ* or fee or fees or expenditure* or saving*).ti,ab. (value adj2 (money or monetary)).ti,ab. (fund or funds or funding* or funded).ti,ab. (fund or funds or funding* or rationed).ti,ab. (ration or rations or rationing* or rationed).ti,ab. (nerve? adj5 (injur\$ or damag\$ or lesion? or trauma\$)).ti,ab. ((brachial or lumbosacral or lumba or sacral or cervical or coccygeal) adj3 plexus adj5 (injur\$ or damag\$ or lesion? or trauma\$)).ti,ab. (causalgia adj5 (injur\$ or damag\$ or lesion? or trauma\$)).ti,ab. (causalgia adj5 (injur\$ or damag\$ or lesion? or trauma\$)).ti,ab.	
exp HEALTH CARE COST/ exp FEE/ BUDGET/ FUNDING/ RESOURCE ALLOCATION/ budget*.ti,ab. (economic* or pharmaco?economic*).ti,ab. (price* or pricing*).ti,ab. (financ* or fee or fees or expenditure* or saving*).ti,ab. (value adj2 (money or monetary)).ti,ab. (ration or funding* or funding* or rationed).ti,ab. (ration or rations or rationing* or rationed).ti,ab. (ration or rations or luming* or rationed).ti,ab. (ror/1-16 exp NERVE INJURY/ (nerve? adj5 (injur\$ or damag\$ or lesion? or trauma\$)).ti,ab. ((brachial or lumbosacral or lumba or sacral or cervical or coccygeal) adj3 plexus adj5 (injur\$ or damag\$ or lesion? or trauma\$)).ti,ab. (complex regional\$ pain syndrome? adj5 (injur\$ or damag\$ or lesion? or trauma\$)).ti,ab. (causalgia adj5 (injur\$ or damag\$ or lesion? or trauma\$)).ti,ab. (reflex sympathetic dystroph\$ adj5 (injur\$ or damag\$ or lesion? or trauma\$)).ti,ab.	
 exp FEE/ BUDGET/ FUNDING/ RESOURCE ALLOCATION/ budget*.ti,ab. (economic* or pharmaco?economic*).ti,ab. (price* or pricing*).ti,ab. (financ* or fee or fees or expenditure* or saving*).ti,ab. (value adj2 (money or monetary)).ti,ab. (fund or funds or funding* or funded).ti,ab. (ration or rations or rationing* or rationed).ti,ab. or/1-16 exp NERVE INJURY/ (nerve? adj5 (injur\$ or damag\$ or lesion? or trauma\$)).ti,ab. ((brachial or lumbosacral or lumba or sacral or cervical or coccygeal) adj3 plexus adj5 (injur\$ or damag\$ or lesion? (complex regional\$ pain syndrome? adj5 (injur\$ or damag\$ or lesion? or trauma\$)).ti,ab. (causalgia adj5 (injur\$ or damag\$ or lesion? or trauma\$)).ti,ab. (reflex sympathetic dystroph\$ adj5 (injur\$ or damag\$ or lesion? or trauma\$)).ti,ab. 	
BÜDGET/ FUNDING/ RESOURCE ALLOCATION/ budget*.ti,ab. cost*.ti,ab. (ceconomic* or pharmaco?economic*).ti,ab. (financ* or fee or fees or expenditure* or saving*).ti,ab. (value adj2 (money or monetary)).ti,ab. (fund or funds or funding* or funded).ti,ab. (ration or rations or rationing* or rationed).ti,ab. (ration or rations or rationing* or lesion? or trauma\$)).ti,ab. (nerve? adj5 (injur\$ or damag\$ or lesion? or trauma\$)).ti,ab. ((brachial or lumbosacral or lumba or sacral or cervical or coccygeal) adj3 plexus adj5 (injur\$ or damag\$ or lesion? or trauma\$)).ti,ab. (complex regional\$ pain syndrome? adj5 (injur\$ or damag\$ or lesion? or trauma\$)).ti,ab. (causalgia adj5 (injur\$ or damag\$ or lesion? or trauma\$)).ti,ab. (reflex sympathetic dystroph\$ adj5 (injur\$ or damag\$ or lesion? or trauma\$)).ti,ab.	
FUNDING/ RESOURCE ALLOCATION/ budget*.ti,ab. cost*.ti,ab. (economic* or pharmaco?economic*).ti,ab. (financ* or fee or fees or expenditure* or saving*).ti,ab. (value adj2 (money or monetary)).ti,ab. (fund or funds or funding* or funded).ti,ab. (ration or rations or rationing* or rationed).ti,ab. (ration or rations or rationing* or rationed).ti,ab. (nerve? adj5 (injur\$ or damag\$ or lesion? or trauma\$)).ti,ab. ((hervous tissue? adj5 (injur\$ or damag\$ or lesion? or trauma\$)).ti,ab. ((complex regional\$ pain syndrome? adj5 (injur\$ or damag\$ or lesion? or trauma\$)).ti,ab. (complex regional\$ pain syndrome? adj5 (injur\$ or damag\$ or lesion? or trauma\$)).ti,ab. (reflex sympathetic dystroph\$ adj5 (injur\$ or damag\$ or lesion? or trauma\$)).ti,ab.	
RESOURCE ALLOCATION/ budget*.ti,ab. cost*.ti,ab. (economic* or pharmaco?economic*).ti,ab. (financ* or fee or fees or expenditure* or saving*).ti,ab. (value adj2 (money or monetary)).ti,ab. resourc* allocat*.ti,ab. (fund or funds or funding* or funded).ti,ab. (ration or rations or rationing* or rationed).ti,ab. ror/1-16 exp NERVE INJURY/ nerve? adj5 (injur\$ or damag\$ or lesion? or trauma\$)).ti,ab. ((brachial or lumbosacral or lumba or sacral or cervical or coccygeal) adj3 plexus adj5 (injur\$ or damag\$ or lesion? or trauma\$)).ti,ab. (complex regional\$ pain syndrome? adj5 (injur\$ or damag\$ or lesion? or trauma\$)).ti,ab. (causalgia adj5 (injur\$ or damag\$ or lesion? or trauma\$)).ti,ab. (reflex sympathetic dystroph\$ adj5 (injur\$ or damag\$ or lesion? or trauma\$)).ti,ab.	
budget*.ti,ab. cost*.ti,ab. (economic* or pharmaco?economic*).ti,ab. (financ* or fee or fees or expenditure* or saving*).ti,ab. (value adj2 (money or monetary)).ti,ab. (fund or funds or funding* or funded).ti,ab. (ration or rations or rationing* or rationed).ti,ab. resp NERVE INJURY/ (nerve? adj5 (injur\$ or damag\$ or lesion? or trauma\$)).ti,ab. (furdial or lumbosacral or lumba or sacral or cervical or coccygeal) adj3 plexus adj5 (injur\$ or damag\$ or lesion? or trauma\$).ti,ab. (complex regional\$ pain syndrome? adj5 (injur\$ or damag\$ or lesion? or trauma\$)).ti,ab. (causalgia adj5 (injur\$ or damag\$ or lesion? or trauma\$)).ti,ab.	
cost*.ti,ab. (economic* or pharmaco?economic*).ti,ab. (price* or pricing*).ti,ab. (financ* or fee or fees or expenditure* or saving*).ti,ab. (value adj2 (money or monetary)).ti,ab. (fund or funds or funding* or funded).ti,ab. (ration or rations or rationing* or rationed).ti,ab. (ration or rations or rationing* or rationed).ti,ab. or/1-16 exp NERVE INJURY/ (nerve? adj5 (injur\$ or damag\$ or lesion? or trauma\$)).ti,ab. ((brachial or lumbosacral or lumba or sacral or cervical or coccygeal) adj3 plexus adj5 (injur\$ or damag\$ or lesion? or trauma\$)).ti,ab. (complex regional\$ pain syndrome? adj5 (injur\$ or damag\$ or lesion? or trauma\$)).ti,ab. (causalgia adj5 (injur\$ or damag\$ or lesion? or trauma\$)).ti,ab. (reflex sympathetic dystroph\$ adj5 (injur\$ or damag\$ or lesion? or trauma\$)).ti,ab.	
(economic* or pharmaco?economic*).ti,ab. (price* or pricing*).ti,ab. (financ* or fee or fees or expenditure* or saving*).ti,ab. (value adj2 (money or monetary)).ti,ab. resourc* allocat*.ti,ab. (fund or funds or funding* or funded).ti,ab. (ration or rations or rationing* or rationed).ti,ab. ror/1-16 exp NERVE INJURY/ nerve? adj5 (injur\$ or damag\$ or lesion? or trauma\$)).ti,ab. ((brachial or lumbosacral or lumba or sacral or cervical or coccygeal) adj3 plexus adj5 (injur\$ or damag\$ or lesion? or trauma\$)).ti,ab. (complex regional\$ pain syndrome? adj5 (injur\$ or damag\$ or lesion? or trauma\$)).ti,ab. (causalgia adj5 (injur\$ or damag\$ or lesion? or trauma\$)).ti,ab.	
(price* or pricing*).ti,ab. (financ* or fee or fees or expenditure* or saving*).ti,ab. (value adj2 (money or monetary)).ti,ab. resourc* allocat*.ti,ab. (fund or funds or funding* or funded).ti,ab. (ration or rations or rationing* or rationed).ti,ab. ror/1-16 exp NERVE INJURY/ (nerve? adj5 (injur\$ or damag\$ or lesion? or trauma\$)).ti,ab. ((brachial or lumbosacral or lumba or sacral or cervical or coccygeal) adj3 plexus adj5 (injur\$ or damag\$ or lesion? or trauma\$)).ti,ab. (complex regional\$ pain syndrome? adj5 (injur\$ or damag\$ or lesion? or trauma\$)).ti,ab. (causalgia adj5 (injur\$ or damag\$ or lesion? or trauma\$)).ti,ab. (reflex sympathetic dystroph\$ adj5 (injur\$ or damag\$ or lesion? or trauma\$)).ti,ab.	
(financ* or fees or fees or expenditure* or saving*).ti,ab. (value adj2 (money or monetary)).ti,ab. resourc* allocat*.ti,ab. (fund or funds or funding* or funded).ti,ab. (ration or rations or rationing* or rationed).ti,ab. or/1-16 exp NERVE INJURY/ (nerve? adj5 (injur\$ or damag\$ or lesion? or trauma\$)).ti,ab. (nervous tissue? adj5 (injur\$ or damag\$ or lesion? or trauma\$)).ti,ab. ((brachial or lumbosacral or lumba or sacral or cervical or coccygeal) adj3 plexus adj5 (injur\$ or damag\$ or lesion? or trauma\$)).ti,ab. (complex regional\$ pain syndrome? adj5 (injur\$ or damag\$ or lesion? or trauma\$)).ti,ab. (causalgia adj5 (injur\$ or damag\$ or lesion? or trauma\$)).ti,ab. (reflex sympathetic dystroph\$ adj5 (injur\$ or damag\$ or lesion? or trauma\$)).ti,ab.	
(value adj2 (money or monetary)).ti,ab. resourc* allocat*.ti,ab. (fund or funds or funding* or funded).ti,ab. (ration or rations or rationing* or rationed).ti,ab. ror/1-16 exp NERVE INJURY/ (nerve? adj5 (injur\$ or damag\$ or lesion? or trauma\$)).ti,ab. ((brachial or lumbosacral or lumba or sacral or cervical or coccygeal) adj3 plexus adj5 (injur\$ or damag\$ or lesion? or trauma\$)).ti,ab. (complex regional\$ pain syndrome? adj5 (injur\$ or damag\$ or lesion? or trauma\$)).ti,ab. (causalgia adj5 (injur\$ or damag\$ or lesion? or trauma\$)).ti,ab.	
resourc* allocat*.ti,ab. (fund or funds or funding* or funded).ti,ab. (ration or rations or rationing* or rationed).ti,ab. or/1-16 exp NERVE INJURY/ (nerve? adj5 (injur\$ or damag\$ or lesion? or trauma\$)).ti,ab. ((brachial or lumbosacral or lumba or sacral or cervical or coccygeal) adj3 plexus adj5 (injur\$ or damag\$ or lesion? or trauma\$)).ti,ab. ((complex regional\$ pain syndrome? adj5 (injur\$ or damag\$ or lesion? or trauma\$)).ti,ab. (causalgia adj5 (injur\$ or damag\$ or lesion? or trauma\$)).ti,ab. (reflex sympathetic dystroph\$ adj5 (injur\$ or damag\$ or lesion? or trauma\$)).ti,ab.	
 (fund or funds or funding* or funded).ti,ab. (ration or rations or rationing* or rationed).ti,ab. or/1-16 exp NERVE INJURY/ (nerve? adj5 (injur\$ or damag\$ or lesion? or trauma\$)).ti,ab. ((brachial or lumbosacral or lumba or sacral or cervical or coccygeal) adj3 plexus adj5 (injur\$ or damag\$ or lesion? or trauma\$)).ti,ab. (complex regional\$ pain syndrome? adj5 (injur\$ or damag\$ or lesion? or trauma\$)).ti,ab. (causalgia adj5 (injur\$ or damag\$ or lesion? or trauma\$)).ti,ab. (reflex sympathetic dystroph\$ adj5 (injur\$ or damag\$ or lesion? or trauma\$)).ti,ab. 	
 (ration or rations or rationing* or rationed).ti,ab. or/1-16 exp NERVE INJURY/ (nerve? adj5 (injur\$ or damag\$ or lesion? or trauma\$)).ti,ab. (nervous tissue? adj5 (injur\$ or damag\$ or lesion? or trauma\$)).ti,ab. ((brachial or lumbosacral or lumba or sacral or cervical or coccygeal) adj3 plexus adj5 (injur\$ or damag\$ or lesion trauma\$)).ti,ab. (complex regional\$ pain syndrome? adj5 (injur\$ or damag\$ or lesion? or trauma\$)).ti,ab. (causalgia adj5 (injur\$ or damag\$ or lesion? or trauma\$)).ti,ab. (reflex sympathetic dystroph\$ adj5 (injur\$ or damag\$ or lesion? or trauma\$)).ti,ab. 	
or/1-16 exp NERVE INJURY/ (nerve? adj5 (injur\$ or damag\$ or lesion? or trauma\$)).ti,ab. (nervous tissue? adj5 (injur\$ or damag\$ or lesion? or trauma\$)).ti,ab. ((brachial or lumbosacral or lumba or sacral or cervical or coccygeal) adj3 plexus adj5 (injur\$ or damag\$ or lesion trauma\$)).ti,ab. (complex regional\$ pain syndrome? adj5 (injur\$ or damag\$ or lesion? or trauma\$)).ti,ab. (causalgia adj5 (injur\$ or damag\$ or lesion? or trauma\$)).ti,ab. (reflex sympathetic dystroph\$ adj5 (injur\$ or damag\$ or lesion? or trauma\$)).ti,ab.	
 exp NERVE INJURY/ (nerve? adj5 (injur\$ or damag\$ or lesion? or trauma\$)).ti,ab. (nervous tissue? adj5 (injur\$ or damag\$ or lesion? or trauma\$)).ti,ab. ((brachial or lumbosacral or lumba or sacral or cervical or coccygeal) adj3 plexus adj5 (injur\$ or damag\$ or lesion trauma\$)).ti,ab. (complex regional\$ pain syndrome? adj5 (injur\$ or damag\$ or lesion? or trauma\$)).ti,ab. (causalgia adj5 (injur\$ or damag\$ or lesion? or trauma\$)).ti,ab. (reflex sympathetic dystroph\$ adj5 (injur\$ or damag\$ or lesion? or trauma\$)).ti,ab. 	
 (nerve? adj5 (injur\$ or damag\$ or lesion? or trauma\$)).ti,ab. (nervous tissue? adj5 (injur\$ or damag\$ or lesion? or trauma\$)).ti,ab. ((brachial or lumbosacral or lumba or sacral or cervical or coccygeal) adj3 plexus adj5 (injur\$ or damag\$ or lesion trauma\$)).ti,ab. (complex regional\$ pain syndrome? adj5 (injur\$ or damag\$ or lesion? or trauma\$)).ti,ab. (causalgia adj5 (injur\$ or damag\$ or lesion? or trauma\$)).ti,ab. (reflex sympathetic dystroph\$ adj5 (injur\$ or damag\$ or lesion? or trauma\$)).ti,ab. 	
 20 (nervous tissue? adj5 (injur\$ or damag\$ or lesion? or trauma\$)).ti,ab. 21 ((brachial or lumbosacral or lumba or sacral or cervical or coccygeal) adj3 plexus adj5 (injur\$ or damag\$ or lesion trauma\$)).ti,ab. 22 (complex regional\$ pain syndrome? adj5 (injur\$ or damag\$ or lesion? or trauma\$)).ti,ab. 23 (causalgia adj5 (injur\$ or damag\$ or lesion? or trauma\$)).ti,ab. 24 (reflex sympathetic dystroph\$ adj5 (injur\$ or damag\$ or lesion? or trauma\$)).ti,ab. 	
 21 ((brachial or lumbosacral or lumba or sacral or cervical or coccygeal) adj3 plexus adj5 (injur\$ or damag\$ or lesion trauma\$)).ti,ab. 22 (complex regional\$ pain syndrome? adj5 (injur\$ or damag\$ or lesion? or trauma\$)).ti,ab. 23 (causalgia adj5 (injur\$ or damag\$ or lesion? or trauma\$)).ti,ab. 24 (reflex sympathetic dystroph\$ adj5 (injur\$ or damag\$ or lesion? or trauma\$)).ti,ab. 	
trauma\$)).ti,ab. (complex regional\$ pain syndrome? adj5 (injur\$ or damag\$ or lesion? or trauma\$)).ti,ab. (causalgia adj5 (injur\$ or damag\$ or lesion? or trauma\$)).ti,ab. (reflex sympathetic dystroph\$ adj5 (injur\$ or damag\$ or lesion? or trauma\$)).ti,ab.	
 (causalgia adj5 (injur\$ or damag\$ or lesion? or trauma\$)).ti,ab. (reflex sympathetic dystroph\$ adj5 (injur\$ or damag\$ or lesion? or trauma\$)).ti,ab. 	n? or
24 (reflex sympathetic dystroph\$ adj5 (injur\$ or damag\$ or lesion? or trauma\$)).ti,ab.	
((carpal tunnel or piriformis muscle? or tarsal tunnel or thoracic outlet or cervical rib? or cubital tunnel) adj3 sync adj5 (injur\$ or damag\$ or lesion? or trauma\$)).ti,ab.	rome?
26 or/18-25	
27 ELECTROTHERAPY/	
28 *NERVE STIMULATION/	
29 FUNCTIONAL ELECTRICAL STIMULATION/	
30 NEUROMUSCULAR ELECTRICAL STIMULATION/	
31 (electr\$ adj5 (nerve? or neuro\$ or muscl\$ or function\$) adj5 stimulat\$).ti,ab.	
32 NMES.ti,ab.	
33 FES.ti,ab.	
((desensiti\$ or de-sensiti\$ or hyposensiti\$ or hypo-sensiti\$ or hyper-sensiti\$ or hyper-sensiti\$) adj5 (therap\$ or program\$ or train\$ or technique\$ or strateg\$ or condition\$ or progress\$ or massag\$ or textur\$ or velvet or velctor cloth\$ or moleskin? or mole skin? or towel\$ or touch\$ or immersi\$)).ti,ab.	o or
35 exp ORTHOSIS/	
36 splint\$.ti,ab.	
37 orthos?s.ti,ab.	
38 orthotic?.ti,ab.	
39 brace?.ti,ab.	
40 (Compassion\$ adj3 mind\$ adj3 (therap\$ or train\$)).ti,ab.	
41 "ACCEPTANCE AND COMMITMENT THERAPY"/	
42 (Accept\$ adj3 commit\$ adj3 (therap\$ or train\$)).ti,ab.	
43 MINDFULNESS/	

Specific programmes and packages in nerve injury for people with complex rehabilitation needs after traumatic injury

#	Searches
44	Mindfulness.ti.ab.
45	(Visuali?ation adj3 (therap\$ or train\$)).ti,ab.
46	mentali?ation.ti.ab.
47	RELAXATION TRAINING/
48	BREATHING EXERCISE/
49	((Relax\$ or progressive\$ or breath\$) adj3 (therap\$ or train\$ or exercis\$)).ti,ab.
50	(Mirror? adj3 (therap\$ or train\$ or feedback)).ti,ab.
51	COGNITIVE BEHAVIORAL THERAPY/
52	(Cognit\$ adj3 behav\$ adj3 (therap\$ or train\$)).ti,ab.
53	CBT.ti.ab.
54	VOCATIONAL REHABILITATION/
55	JOB ADAPTATION/
56	(exp EMPLOYMENT/ or WORKPLACE/) and (ADAPTATION/ or ACCLIMATIZATION/ or exp COPING BEHAVIOR/ or
	ERGONOMICS/ or EQUIPMENT DESIGN/ or SELF HELP DEVICE/ or ASSISTIVE TECHNOLOGY DEVICE/)
57	((vocation\$ or work\$ or job? or employment or employee? or profession? or occupation?) adj5 (rehab\$ or support\$ or
	adjust\$ or adapt\$ or chang\$ or reintegrat\$ or re-integrat\$ or facilitat\$ or intervention? or equipment or ergonomic\$ or
	assist\$ tech\$)).ti,ab.
58	RETURN TO WORK/ WORK RESUMPTION/
59	
60	(return\$ adj3 work\$).ti,ab.
61	VOCATIONAL GUIDANCE/
62	((vocation\$ or work\$ or job? or employment or employee? or profession? or occupation? or career?) adj5 (guid\$ or counsel\$)).ti,ab.
63	exp MOTOR CORTEX/ and (remap\$ or re-map\$ or map\$ or reorgani\$ or re-organi\$ or organi\$).ti,ab.
64	((sens\$ or somato\$ or motor\$) adj5 cort\$ adj5 (remap\$ or re-map\$ or map\$ or reorgani\$ or re-organi\$ or organi\$)).ti,ab.
65	or/27-64
66	26 and 65
67	limit 66 to english language
68	limit 67 to yr="1995 -Current"
69	letter.pt. or LETTER/
70	note.pt.
71	editorial.pt.
72	CASE REPORT/ or CASE STUDY/
73	(letter or comment*).ti.
74	or/69-73
75	RANDOMIZED CONTROLLED TRIAL/ or random*.ti,ab.
76	74 not 75
77	ANIMAL/ not HUMAN/
78	NONHUMAN/
79	exp ANIMAL EXPERIMENT/
80	exp EXPERIMENTAL ANIMAL/
81	ANIMAL MODEL/
82	exp RODENT/
83	(rat or rats or mouse or mice).ti.
84	or/76-83
85	68 not 84
70 71 72 73 74 75 76 77 78 79 80 81 82 83	note.pt. editorial.pt. CASE REPORT/ or CASE STUDY/ (letter or comment*).ti. or/69-73 RANDOMIZED CONTROLLED TRIAL/ or random*.ti,ab. 74 not 75 ANIMAL/ not HUMAN/ NONHUMAN/ exp ANIMAL EXPERIMENT/ exp EXPERIMENTAL ANIMAL/ ANIMAL MODEL/ exp RODENT/ (rat or rats or mouse or mice).ti. or/76-83

Database: Cochrane Central Register of Controlled Trials

#	Searches
#1	[mh ^"ECONOMICS"]
#2	[mh ^"VALUE OF LIFE"]
#3	[mh "COSTS AND COST ANALYSIS"]
#4	[mh "ECONOMICS, HOSPITAL"]
#5	[mh "ECONOMICS, MEDICAL"]
#6	[mh "RESOURCE ALLOCATION"]
#7	[mh ^"ECONOMICS, NURSING"]
#8	[mh ^"ECONOMICS, PHARMACEUTICAL"]
#9	[mh "FEES AND CHARGES"]
#10	[mh "BUDGETS"]
#11	budget*:ti,ab
#12	cost*:ti,ab
#13	(economic* or pharmaco?economic*):ti,ab
#14	(price* or pricing*):ti,ab
#15	(financ* or fee or fees or expenditure* or saving*):ti,ab
#16	(value near/2 (money or monetary)):ti,ab
#17	resourc* allocat*:ti,ab
#18	(fund or funds or funding* or funded):ti,ab
#19	(ration or rations or rationing* or rationed) .ti,ab.

Specific programmes and packages in nerve injury for people with complex rehabilitation needs after traumatic injury

traum	atic injury
#	Searches
#20	#1 or #2 or #3 or #4 or #5 or #6 or #7 or #8 or #9 or #10 or #11 or #12 or #13 or #14 or #15 or #16 or #17 or #18 or #19
#21	[mh ^"PERIPHERAL NERVE INJURIES"]
#22	[mh "CRANIAL NERVE INJURIES"]
#23	[mh "PERIPHERAL NERVOUS SYSTEM"/IN]
#24	[mh "COMPLEX REGIONAL PAIN SYNDROMES"]
#25	[mh "NERVE COMPRESSION SYNDROMES"]
#26	#24 or #25
#27	(injur* or damag* or lesion* or trauma*):ti,ab
#28	#26 and #27
#29	(nerve* near/5 (injur* or damag* or lesion* or trauma*)):ti,ab
#30	("nervous tissue*" near/5 (injur* or damag* or lesion* or trauma*)):ti,ab
#31	((brachial or lumbosacral or lumba or sacral or cervical or coccygeal) near/3 plexus near/5 (injur* or damag* or lesion* or trauma*)):ti,ab
#32	("complex regional* pain syndrome*" near/5 (injur* or damag* or lesion* or trauma*)):ti,ab
#33	(causalgia near/5 (injur* or damag* or lesion* or trauma*)):ti,ab
#34 #35	("reflex sympathetic dystroph*" near/5 (injur* or damag* or lesion* or trauma*)):ti,ab (("carpal tunnel" or "piriformis muscle*" or "tarsal tunnel" or "thoracic outlet" or "cervical rib*" or "cubital tunnel") near/3
#36	syndrome* near/5 (injur* or damag* or lesion* or trauma*)):ti,ab #21 or #22 or #23 or #28 or #29 or #30 or #31 or #32 or #33 or #34 or #35
#37	[mh ^"ELECTRIC STIMULATION THERAPY"]
#38	(electr* near/5 (nerve* or neuro* or muscl* or function*) near/5 stimulat*):ti,ab
#39	NMES:ti,ab
#40	FES:ti,ab
#41	((desensiti* or "de-sensiti*" or hyposensiti* or "hypo-sensiti*" or hypersensiti* or "hyper-sensiti*") near/5 (therap* or program* or train* or technique* or strateg* or condition* or progress* or massag* or textur* or velvet or velcro or cloth* or moleskin* or "mole skin*" or towel* or touch* or immersi*)):ti,ab
#42	[mh ^SPLINTS]
#43	[mh ^"ORTHOTIC DEVICES"]
#44	splint*:ti,ab
#45	orthosis:ti,ab
#46	orthoses:ti,ab
#47 #48	orthotic*:ti,ab brace*:ti,ab
#49	(Compassion* near/3 mind* near/3 (therap* or train*)):ti,ab
#50	[mh ^"ACCEPTANCE AND COMMITMENT THERAPY"]
#51	(Accept* near/3 commit* near/3 (therap* or train*)):ti,ab
#52	[mh ^MINDFULNESS]
#53	Mindfulness:ti.ab
#54	(Visualization near/3 (therap* or train*)):ti,ab
#55	(Visualisation near/3 (therap* or train*)):ti,ab
#56	mentalization:ti,ab
#57	mentalisation:ti,ab
#58	[mh ^"RELAXATION THERAPY"]
#59	[mh ^"BREATHING EXERCISES"]
#60	((Relax* or progressive* or breath*) near/3 (therap* or train* or exercis*)):ti,ab
#61	(Mirror* near/3 (therap* or train* or feedback)):ti,ab
#62	[mh ^"COGNITIVE THERAPY"]
#63	(Cognit* near/3 behav* near/3 (therap* or train*)):ti,ab
#64	CBT:ti,ab
#65	[mh ^"REHABILITATION, VOCATIONAL"]
#66	[mh ^EMPLOYMENT]
#67	[mh ^"EMPLOYMENT, SUPPORTED"]
#68 #69	[mh ^WORKPLACE] #66 or #67 or #68
#69 #70	[mh ^"ADAPTATION, PHYSIOLOGICAL"]
#70 #71	[mh ^ACCLIMATIZATION]
#72	[mh "ADAPTATION, PSYCHOLOGICAL"]
#73	[mh ^ERGONOMICS]
#74	[mh ^"EQUIPMENT DESIGN"]
#75	[mh ^"SELF-HELP DEVICES"]
#76	#70 or #71 or #72 or #73 or #74 or #75
#77	#69 and #76
#78	((vocation* or work* or job* or employment or employee* or profession* or occupation*) near/5 (rehab* or support* or adjust* or adapt* or chang* or reintegrat* or "re-integrat*" or facilitat* or intervention* or equipment or ergonomic* or "assist* tech*")):ti,ab
#79	[mh ^"RETURN TO WORK"]
#80	(return* near/3 work*):ti,ab
#81	[mh ^"VOCATIONAL GUIDANCE"]
#82	((vocation* or work* or job* or employment or employee* or profession* or occupation* or career*) near/5 (guid* or
	counsel*)):ti,ab

Specific programmes and packages in nerve injury for people with complex rehabilitation needs after traumatic injury

#	Searches
#83	[mh ^"MOTOR CORTEX"]
#84	(remap* or "re-map*" or map* or reorgani* or "re-organi*" or organi*):ti,ab
#85	#83 and #84
#86	((sens* or somato* or motor*) near/5 cort* near/5 (remap* or "re-map*" or map* or reorgani* or "re-organi*" or organi*)):ti,ab
#87	#37 or #38 or #39 or #40 or #41 or #42 or #43 or #44 or #45 or #46 or #47 or #48 or #49 or #50 or #51 or #52 or #53 or #54 or #55 or #56 or #57 or #58 or #59 or #60 or #61 or #62 or #63 or #64 or #65 or #77 or #78 or #79 or #80 or #81 or #82 or #85 or #86
#88	#36 and #87 with Publication Year from 1995 to 2019, in Trials
#89	#20 and #88

Specific programmes and packages in nerve injury for people with complex rehabilitation needs after traumatic injury

Literature search strategies for review question: C.2b For children and young people with complex rehabilitation needs after traumatic injury that involves nerve injury, what specific rehabilitation programmes and packages are effective and acceptable?

Note the searches for this review question were re-run on 12/11/2020 but with a randomized controlled trial search filter added. This was in order to capture any high level evidence published since the original search was run on 25/02/2019.

Review question search strategies

Databases: Medline; Medline EPub Ahead of Print; and Medline In-Process & Other Non-Indexed Citations

#	Searches
1	ADOLESCENT/ or MINORS/
2	(adolescen\$ or teen\$ or youth\$ or young or juvenile? or minors or highschool\$).ti,ab,jw,nw.
3	exp CHILD/
1	(child\$ or schoolchild\$ or "school age" or "school aged" or preschool\$ or toddler\$ or kid? or kindergar\$ or boy? or
•	girl?).ti,ab,jw,nw.
5	exp INFANT/
	•
3	(infan\$ or neonat\$ or newborn\$ or baby or babies).ti,ab,jw,nw.
7	exp PEDIATRICS/ or exp PUBERTY/
3	(p?ediatric\$ or pubert\$ or prepubert\$ or pubescen\$ or prepubescen\$).ti,ab,jw,nw.
9	or/1-8
10	PERIPHERAL NERVE INJURIES/
11	exp CRANIAL NERVE INJURIES/
12	exp PERIPHERAL NERVOUS SYSTEM/in [Injuries]
13	exp COMPLEX REGIONAL PAIN SYNDROMES/ and (injur\$ or damag\$ or lesion? or trauma\$).ti,ab.
14	exp NERVE COMPRESSION SYNDROMES/ and (injur\$ or damag\$ or lesion? or trauma\$).ti,ab.
15	(nerve? adj5 (injur\$ or damag\$ or lesion? or trauma\$)).ti,ab.
16	(nervous tissue? adj5 (injur\$ or damag\$ or lesion? or trauma\$)).ti,ab.
17	((brachial or lumbosacral or lumba or sacral or cervical or coccygeal) adj3 plexus adj5 (injur\$ or damag\$ or lesion? or
	trauma\$)).ti,ab.
18	(complex regional\$ pain syndrome? adj5 (injur\$ or damag\$ or lesion? or trauma\$)).ti,ab.
19	(causalgia adj5 (injur\$ or damag\$ or lesion? or trauma\$)).ti,ab.
20	(reflex sympathetic dystroph\$ adj5 (injur\$ or damag\$ or lesion? or trauma\$)).ti,ab.
21	((carpal tunnel or piriformis muscle? or tarsal tunnel or thoracic outlet or cervical rib? or cubital tunnel) adj3 syndrome
_ '	adj5 (injur\$ or damag\$ or lesion? or trauma\$)).ti,ab.
22	or/10-21
23	ELECTRIC STIMULATION THERAPY/
24 24	(electr\$ adj5 (nerve? or neuro\$ or muscl\$ or function\$) adj5 stimulat\$).ti,ab.
2 4 25	NMES.ti,ab.
	•
26	FES.ti,ab.
27	MUSCLE STRETCHING EXERCISES/
28	proprioceptive neuromuscular facilitation.ti,ab.
29	PNF.ti,ab.
30	((desensiti\$ or de-sensiti\$ or hyposensiti\$ or hypo-sensiti\$ or hypersensiti\$ or hyper-sensiti\$) adj5 (therap\$ or
	program\$ or train\$ or technique\$ or strateg\$ or condition\$ or progress\$ or massag\$ or textur\$ or velvet or velcro or
	cloth\$ or moleskin? or mole skin? or towel\$ or touch\$ or immersi\$)).ti,ab.
31	SPLINTS/
32	exp ORTHOTIC DEVICES/
33	splint\$.ti,ab.
34	orthos?s.ti,ab.
35	orthotic?.ti,ab.
36	brace?.ti,ab.
37	MOTOR CORTEX/ and (remap\$ or re-map\$ or map\$ or reorgani\$ or re-organi\$ or organi\$).ti,ab.
38	((sens\$ or somato\$ or motor\$) adj5 cort\$ adj5 (remap\$ or re-map\$ or map\$ or reorgani\$ or re-organi\$ or
	organi\$)).ti,ab.
39	FAMILY THERAPY/
40	(famil\$ adj3 therap\$).ti,ab.
41	(Compassion\$ adj3 mind\$ adj3 (therap\$ or train\$)).ti,ab.
+ 1 42	"ACCEPTANCE AND COMMITMENT THERAPY"/
	(Accept\$ adj3 commit\$ adj3 (therap\$ or train\$)).ti,ab.
43	(Accepts adj3 commits adj3 (theraps or trains)).u,ab.
44	IVIIINDFULINE33/

Specific programmes and packages in nerve injury for people with complex rehabilitation needs after traumatic injury

#	Searches
45	Mindfulness.ti,ab.
46	
	(Visuali?ation adj3 (therap\$ or train\$)).ti,ab.
47	mentali?ation.ti,ab. RELAXATION THERAPY/
48	
49	BREATHING EXERCISES/
50	((Relax\$ or progressive\$ or breath\$) adj3 (therap\$ or train\$ or exercis\$)).ti,ab.
51	(Mirror? adj3 (therap\$ or train\$ or feedback)).ti,ab.
52	COGNITIVE THERAPY/
53	(Cognit\$ adj3 behav\$ adj3 (therap\$ or train\$)).ti,ab.
54	CBT.ti,ab.
55	(EDUCATION/ or SCHOOLS/) and (ADAPTATION, PHYSIOLOGICAL/ or ACCLIMATIZATION/ or exp ADAPTATION, PSYCHOLOGICAL/ or ERGONOMICS/ or EQUIPMENT DESIGN/ or SELF-HELP DEVICES/)
56	((education\$ or school\$) adj5 (rehab\$ or support\$ or adjust\$ or adapt\$ or chang\$ or reintegrat\$ or re-integrat\$ or facilitat\$ or intervention? or equipment or ergonomic\$ or assist\$ tech\$)).ti,ab.
57	(return\$ adj3 (education\$ or school\$)).ti,ab.
58	HYDROTHERAPY/
59	hydrotherap\$.ti,ab.
60	PLAY THERAPY/
61	(play\$ adj3 therap\$).ti,ab.
62	theraband?.ti,ab.
63	or/23-62
64	22 and 63
65	limit 64 to english language
66	limit 65 to yr="1995 -Current"
67	LETTER/
68	EDITORIAL/
69	NEWS/
70	exp HISTORICAL ARTICLE/
71	ANECDOTES AS TOPIC/
72	COMMENT/
73	CASE REPORT/
74	(letter or comment*).ti.
75	or/67-74
76	RANDOMIZED CONTROLLED TRIAL/ or random*.ti,ab.
77	75 not 76
78	ANIMALS/ not HUMANS/
79	exp ANIMALS, LABORATORY/
80	exp ANIMAL EXPERIMENTATION/
81	exp MODELS, ANIMAL/
82	exp RODENTIA/
83	(rat or rats or mouse or mice).ti.
84	or/77-83
85	66 not 84
86	9 and 85

Databases: Embase; and Embase Classic

Date of last search 25/02/2019

Dutt	01 105t 0041 011 20/02/20 10
#	Searches
1	exp ADOLESCENT/
2	(adolescen\$ or teen\$ or youth\$ or young or juvenile? or minors or highschool\$).ti,ab,jx.
3	exp CHILD/
4	(child\$ or schoolchild\$ or "school age" or "school aged" or preschool\$ or toddler\$ or kid? or kindergar\$ or boy? or girl?).ti,ab,jx.
5	exp INFANT/
6	(infan\$ or neonat\$ or newborn\$ or baby or babies).ti,ab,jx.
7	exp PEDIATRICS/ or exp PUBERTY/
8	(p?ediatric\$ or pubert\$ or prepubert\$ or pubescen\$ or prepubescen\$).ti,ab,jx,ec.
9	or/1-8
10	exp NERVE INJURY/
11	(nerve? adj5 (injur\$ or damag\$ or lesion? or trauma\$)).ti,ab.
12	(nervous tissue? adj5 (injur\$ or damag\$ or lesion? or trauma\$)).ti,ab.
13	((brachial or lumbosacral or lumba or sacral or cervical or coccygeal) adj3 plexus adj5 (injur\$ or damag\$ or lesion? or trauma\$)).ti,ab.
14	(complex regional\$ pain syndrome? adj5 (injur\$ or damag\$ or lesion? or trauma\$)).ti,ab.
15	(causalgia adj5 (injur\$ or damag\$ or lesion? or trauma\$)).ti,ab.
16	(reflex sympathetic dystroph\$ adj5 (injur\$ or damag\$ or lesion? or trauma\$)).ti,ab.
17	((carpal tunnel or piriformis muscle? or tarsal tunnel or thoracic outlet or cervical rib? or cubital tunnel) adj3 syndrome? adj5 (injur\$ or damag\$ or lesion? or trauma\$)).ti,ab.

Specific programmes and packages in nerve injury for people with complex rehabilitation needs after traumatic injury

#	Searches
18	or/10-17
19	ELECTROTHERAPY/
20	*NERVE STIMULATION/
21 22	FUNCTIONAL ELECTRICAL STIMULATION/ NEUROMUSCULAR ELECTRICAL STIMULATION/
23	(electr\$ adj5 (nerve? or neuro\$ or muscl\$ or function\$) adj5 stimulat\$).ti,ab.
24	NMES.ti,ab.
25	FES.ti,ab.
26	STRETCHING EXERCISE/
27	proprioceptive neuromuscular facilitation.ti,ab.
28	PNF.ti,ab.
29	((desensiti\$ or de-sensiti\$ or hyposensiti\$ or hypo-sensiti\$ or hypersensiti\$ or hyper-sensiti\$) adj5 (therap\$ or program\$ or train\$ or technique\$ or strateg\$ or condition\$ or progress\$ or massag\$ or textur\$ or velvet or velcro or cloth\$ or moleskin? or mole skin? or towel\$ or touch\$ or immersi\$)).ti,ab.
30 31	exp ORTHOSIS/ splint\$.ti,ab.
32	orthos?s.ti,ab.
33	orthotic?.ti.ab.
34	brace?.ti,ab.
35	exp MOTOR CORTEX/ and (remap\$ or re-map\$ or map\$ or reorgani\$ or re-organi\$ or organi\$).ti,ab.
36	((sens\$ or somato\$ or motor\$) adj5 cort\$ adj5 (remap\$ or re-map\$ or map\$ or reorgani\$ or re-organi\$ or organi\$)).ti,ab.
37 38	FAMILY THERAPY/ (famil\$ adj3 therap\$).ti,ab.
39	(Compassion\$ adj3 mind\$ adj3 (therap\$ or train\$)).ti,ab.
40	"ACCEPTANCE AND COMMITMENT THERAPY"/
41	(Accept\$ adj3 commit\$ adj3 (therap\$ or train\$)).ti,ab.
42	MINDFULNESS/
43	Mindfulness.ti,ab.
44	(Visuali?ation adj3 (therap\$ or train\$)).ti,ab.
45	mentali?ation.ti,ab.
46	RELAXATION TRAINING/
47	BREATHING EXERCISE/
48 49	((Relax\$ or progressive\$ or breath\$) adj3 (therap\$ or train\$ or exercis\$)).ti,ab. (Mirror? adj3 (therap\$ or train\$ or feedback)).ti,ab.
50	COGNITIVE BEHAVIORAL THERAPY/
51	(Cognit\$ adj3 behav\$ adj3 (therap\$ or train\$)).ti,ab.
52	CBT.ti,ab.
53	(EDUCATION/ or SCHOOL/ or COLLEGE/ or COMMUNITY COLLEGE/ or HIGH SCHOOL/ or KINDERGARTEN/ or MIDDLE SCHOOL/ or NURSERY SCHOOL/ or PRIMARY SCHOOL/) and (ADAPTATION/ or ACCLIMATIZATION/ or exp COPING BEHAVIOR/ or ERGONOMICS/ or EQUIPMENT DESIGN/ or SELF HELP DEVICE/ or ASSISTIVE TECHNOLOGY DEVICE/)
54	((education\$ or school\$) adj5 (rehab\$ or support\$ or adjust\$ or adapt\$ or chang\$ or reintegrat\$ or facilitat\$ or intervention? or equipment or ergonomic\$ or assist\$ tech\$)).ti,ab.
55 56	(return\$ adj3 (education\$ or school\$)).ti,ab. HYDROTHERAPY/
57	hydrotherap\$.ti,ab.
58	PLAY THERAPY/
59	(play\$ adj3 therap\$).ti,ab.
60	theraband?.ti,ab.
61	or/19-60
62	18 and 61
63	limit 62 to english language
64	limit 63 to yr="1995 -Current"
65 66	letter.pt. or LETTER/
66 67	note.pt. editorial.pt.
68	CASE REPORT/ or CASE STUDY/
69	(letter or comment*).ti.
70	or/65-69
71	RANDOMIZED CONTROLLED TRIAL/ or random*.ti,ab.
72	70 not 71
73	ANIMAL/ not HUMAN/
74	NONHUMAN/
75	exp ANIMAL EXPERIMENT/
76	exp EXPERIMENTAL ANIMAL/
77	ANIMAL MODEL/
78	exp RODENT/
	(rat or rate or mouse or mice) ti
79 80	(rat or rats or mouse or mice).ti.

Specific programmes and packages in nerve injury for people with complex rehabilitation needs after traumatic injury

Searches 82 9 and 81

Databases: Cochrane Central Register of Controlled Trials; and Cochrane Database of Systematic Reviews

Date of last search:25/02/2019

#	Searches
#1	[mh ^"ADOLESCENT"]
#2	[mh ^"MINORS"]
#3	(adolescen* or teen* or youth* or young or juvenile* or minors or highschool*):ti,ab
#4	[mh "CHILD"]
#5	(child* or schoolchild* or "school age" or "school aged" or preschool* or toddler* or kid* or kindergar* or boy* or girl*):ti,ab
#6	[mh "INFANT"]
#7	(infan* or neonat* or newborn* or baby or babies):ti,ab
#8	[mh "PEDIATRICS"]
#9	[mh "PUBERTY"]
#10	(pediatric* or paediatric* or prepubert* or pubescen* or prepubescen*):ti,ab
#11	#1 or #2 or #3 or #4 or #5 or #6 or #7 or #8 or #9 or #10
#12	[mh ^"PERIPHERAL NERVE INJURIES"]
#13	[mh "CRANIAL NERVE INJURIES"]
#14	[mh "PERIPHERAL NERVOUS SYSTEM"/IN]
#15	[mh "COMPLEX REGIONAL PAIN SYNDROMES"]
#16	[mh "NERVE COMPRESSION SYNDROMES"]
#17	#15 or #16
#18	(injur* or damag* or lesion* or trauma*):ti,ab
#19	#17 and #18
#20	(nerve* near/5 (injur* or damag* or lesion* or trauma*)):ti,ab
#21	("nervous tissue*" near/5 (injur* or damag* or lesion* or trauma*)):ti,ab
#22	((brachial or lumbosacral or lumba or sacral or cervical or coccygeal) near/3 plexus near/5 (injur* or damag* or lesion or trauma*)):ti,ab
#23	("complex regional* pain syndrome*" near/5 (injur* or damag* or lesion* or trauma*)):ti,ab
#24	(causalgia near/5 (injur* or damag* or lesion* or trauma*)):ti,ab
#25	("reflex sympathetic dystroph*" near/5 (injur* or damag* or lesion* or trauma*)):ti,ab
#26	(("carpal tunnel" or "piriformis muscle*" or "tarsal tunnel" or "thoracic outlet" or "cervical rib*" or "cubital tunnel") near/3 syndrome* near/5 (injur* or damag* or lesion* or trauma*)):ti,ab
#27	#12 or #13 or #14 or #19 or #20 or #21 or #22 or #23 or #24 or #25 or #26
#28	[mh ^"ELECTRIC STIMULATION THERAPY"]
#29	(electr* near/5 (nerve* or neuro* or muscl* or function*) near/5 stimulat*):ti,ab
#30	NMES:ti,ab
#31	FES:ti,ab
#32	[mh ^"MUSCLE STRETCHING EXERCISES"]
#33	"proprioceptive neuromuscular facilitation":ti,ab
#34 #35	PNF:ti,ab ((desensiti* or "de-sensiti*" or hyposensiti* or "hypo-sensiti*" or hypersensiti* or "hyper-sensiti*") near/5 (therap* or program* or train* or technique* or strateg* or condition* or progress* or massag* or textur* or velvet or velcro or
#36	cloth* or moleskin* or "mole skin*" or towel* or touch* or immersi*)):ti,ab [mh ^SPLINTS]
#37	[mh ^"ORTHOTIC DEVICES"]
#38	splint*:ti,ab
#39	orthosis:ti,ab
#40	orthoses:ti,ab
#41	orthotic*:ti,ab
#42	brace*:ti,ab
#43	[mh ^"MOTOR CORTEX"]
#44	(remap* or "re-map*" or map* or reorgani* or "re-organi*" or organi*):ti,ab
#45 #46	#43 and #44 ((sens* or somato* or motor*) near/5 cort* near/5 (remap* or "re-map*" or map* or reorgani* or "re-organi*" or
447	organi*)):ti,ab
#47	[mh ^"FAMILY THERAPY"]
#48	(famil* near/3 therap*):ti,ab
#49	(Compassion* near/3 mind* near/3 (therap* or train*)):ti,ab
#50 #51	[mh ^"ACCEPTANCE AND COMMITMENT THERAPY"]
#51 #52	(Accept* near/3 commit* near/3 (therap* or train*)):ti,ab
#52 #53	[mh ^MINDFULNESS] Mindfulness:ti.ab
#53 #54	(Visualization near/3 (therap* or train*)):ti,ab
#54 #55	(Visualization near/3 (therap* or train*)):ti,ab
#56	mentalization:ti.ab
1100	montanzation.ti _j as

Specific programmes and packages in nerve injury for people with complex rehabilitation needs after traumatic injury

#57 mentalisation:ti,ab [mh "RECATATION THERAPY"] #60 ((Relax" or progressive" or breath") near/3 ((therap" or train" or exercis")):ti,ab #61 ((Mirror" near/3 (therap" or train" or feedback)):ti,ab #62 [mh "COGNITIVE THERAPY"] #63 (Cognit" near/3 behav" near/3 (therap" or train")):ti,ab #64 (CBT:ti,ab #65 [mh "EDUCATION"] #66 [mh "SCHOOLS"] #67 #65 or #66 #68 [mh "ADAPTATION, PHYSIOLOGICAL"] #69 [mh "ACCLIMATIZATION] #70 [mh "ADAPTATION, PSYCHOLOGICAL"] #71 [mh "REGONOMICS] #72 [mh "SELI-HELP DEVICES"] #73 [mh "SELI-HELP DEVICES"] #74 #68 or #69 or #70 or #71 or #72 or #73 #75 #67 and #74 #76 ((education" or school") near/5 (rehab* or support* or adjust* or adapt* or chang* or reintegrat* or re-integrat* or facilitat* or intervention* or equipment or ergonomic* or "assist* tech*")):ti,ab #77 [mh "NPDROTHERAPY"] #78 [mh "PLAY THERAPY"] #79 hydrotherap":ti,ab #79 mh "PLAY THERAPY"] #80 mh "PLAY THERAPY"] #81 (play" near/3 therap"):ti,ab #82 or #29 or #30 or #31 or #32 or #33 or #34 or #35 or #36 or #37 or #38 or #39 or #40 or #41 or #42 or #45 or #46 or #47 or #48 or #49 or #50 or #51 or #52 or #53 or #54 or #55 or #56 or #57 or #58 or #59 or #60 or #61 or #62 or #63 or #64 or #75 or #76 or #77 or #78 or #79 or #80 or #81 or #82 #84 #27 and #83 #85 #11 and #84 #86 #11 and #84 with Cochrane Library publication date Between Jan 1995 and Feb 2019, in Cochrane Reviews, Cochrane Protocols #87 #11 and #84 with Cochrane Library publication date Between Jan 1995 and Feb 2019, in Cochrane Reviews, Cochrane Protocols	#	Searches
#58 [mh ^"RELAXÁTION THERAPY"] [mh ^"BREATHING EXERCISES"] #60 ((Relax* or progressive* or breath*) near/3 (therap* or train* or exercis*)):ti,ab #61 (Mirror* near/3 (therap* or train* or feedback)):ti,ab #62 [mh ^"COGNITIVE THERAPY"] #63 (Cognit* near/3 behav* near/3 (therap* or train*)):ti,ab #64 CBT:ti,ab #65 [mh ^"EDUCATION"] #66 [mh ^"SCHOOLS"] #67 #65 or #66 [mh ^"ACDIMATIZATION, PHYSIOLOGICAL"] #69 [mh ^ACCLIMATIZATION, PSYCHOLOGICAL"] #70 [mh "ADAPTATION, PSYCHOLOGICAL"] #71 [mh *CEGONOMICS] #72 [mh ^"EGUIPMENT DESIGN"] #73 [mh ^"SELF-HELP DEVICES"] #74 #68 or #69 or #70 or #71 or #72 or #73 #75 #67 and #74 #76 ((education* or school*)) near/5 (rehab* or support* or adjust* or adapt* or chang* or reintegrat* or re-integrat* or facilitat* or intervention* or school*)):ti,ab #78 [mh ^"HYDROTHERAPY"] #79 hydrotherap*:ti,ab #79 [mh ^"PLAY THERAPY"] #79 hydrotherap*:ti,ab #79 (play* near/3 therap*):ti,ab #78 theraband*:ti,ab #78 #79 theraband*:ti,ab #79 #79 the proposed in		
#59 [mh ^"BREATHING EXERCISES"] #60 ((Relax* or progressive* or breath*) near/3 (therap* or train* or exercis*)):ti,ab #61 (Miror* near/3 (therap* or train*) or feedback)):ti,ab #62 [mh ^"COGNITIVE THERAPY"] #63 (Cognit* near/3 behav* near/3 (therap* or train*)):ti,ab #64 CBT:ti,ab #65 [mh ^"EDUCATION"] #66 (mh ^"SCHOUS"] #67 #65 or #66 #68 [mh ^"ADAPTATION, PHYSIOLOGICAL"] #69 [mh ^ACCLIMATIZATION] #70 [mh *ADAPTATION, PSYCHOLOGICAL"] #71 [mh ^EGONOMICS] #72 [mh ^"SELF-HELP DEVICES"] #73 #73 [mh ^"SELF-HELP DEVICES"] #74 #68 or #69 or #70 or #71 or #72 or #73 #75 #67 and #74 #76 ((education* or school*) near/5 (rehab* or support* or adjust* or adapt* or chang* or reintegrat* or re-integrat* or facilitat* or intervention* or equipment or ergonomic* or "assist* tech*")):ti,ab #77 (return* near/3 (education* or school*)):ti,ab #78 [mh ^"HAPROTHERAPY"] #79 hydrotherap*:ti,ab #80 [mh ^"PLAY THERAPY"] #81 (play* near/3 therap*):ti,ab #82 theraband*:ti,ab #83 #28 or #29 or #30 or #31 or #32 or #33 or #34 or #35 or #36 or #37 or #38 or #39 or #40 or #41 or #42 or #45 or #46 or #47 or #48 or #49 or #50 or #51 or #52 or #53 or #54 or #55 or #56 or #57 or #58 or #59 or #60 or #61 or #62 or #63 or #64 or #75 or #76 or #77 or #78 or #78 or #78 or #81 or #82 #84 #27 and #83 #85 #11 and #84 with Cochrane Library publication date Between Jan 1995 and Feb 2019, in Cochrane Reviews, Cochrane Protocols		,
#60 ((Relax* or progressive* or breath*) near/3 (therap* or train* or exercis*)):ti,ab #61 (Mirror* near/3 (therap* or train* or feedback)):ti,ab #62 [mh ^"COGNITIVE THERAPY"] #63 (Cognit* near/3 behav* near/3 (therap* or train*)):ti,ab CBT.ti,ab #65 [mh ^"SCHOOLS"] #66 [mh ^"SCHOOLS"] #67 #65 or #66 #68 [mh ^"ADAPTATION, PHYSIOLOGICAL"] #70 [mh ^ACCLIMATIZATION] #71 [mh ^ERGONOMICS] #72 [mh ^"EQUIPMENT DESIGN"] #73 [mh ^"SELF-HELP DEVICES"] #74 #68 or #69 or #70 or #71 or #72 or #73 #75 #67 and #74 #76 (education* or school*) near/5 (rehab* or support* or adjust* or adapt* or chang* or reintegrat* or re-integrat* or facilitat* or intervention* or equipment or ergonomic* or "assist* tech*")):ti,ab #77 (return* near/3 (education* or school*)):ti,ab #78 [mh ^"HYDROTHERAPY"] #79 hydrotherap*:ti,ab #80 [mh ^"PLAY THERAPY"] #81 (play* near/3 therap*):ti,ab #82 theraband*:ti,ab #83 #28 or #29 or #30 or #31 or #32 or #33 or #34 or #35 or #36 or #37 or #38 or #39 or #40 or #41 or #42 or #45 or #46 or #47 or #48 or #49 or #50 or #51 or #52 or #53 or #54 or #55 or #56 or #57 or #58 or #59 or #60 or #61 or #62 or #63 or #64 or #75 or #75 or #76 or #77 or #78 or #79 or #80 or #81 or #82 #84 #27 and #83 #85 #11 and #84 with Cochrane Library publication date Between Jan 1995 and Feb 2019, in Cochrane Reviews, Cochrane Protocols		·
#61 (Mirror* near/3 (therap* or train* or feedback)):ti,ab #62 [mh ^*COGNITIVE THERAPY"] #63 (Cognit* near/3 behav* near/3 (therap* or train*)):ti,ab #64 CBT:ti,ab #65 [mh ^*EDUCATION"] #66 [mh ^*SCHOOLS"] #67 #65 or #66 #68 [mh ^*ADAPTATION, PHYSIOLOGICAL"] #70 [mh ^*ACCLIMATIZATION] #71 [mh ^*ERGONOMICS] #72 [mh ^*EQUIPMENT DESIGN"] #73 [mh ^*SELF-HELP DEVICES"] #74 #68 or #69 or #70 or #71 or #72 or #73 #75 #67 and #74 #76 ((education* or school*) near/5 (rehab* or support* or adjust* or adapt* or chang* or reintegrat* or re-integrat* or facilitat* or intervention* or equipment or ergonomic* or "assist* tech*")):ti,ab #77 (return* near/3 (education* or school*)):ti,ab #78 [mh ^*PLAY THERAPY"] #81 [mh ^*PLAY THERAPY"] #83 #80 [mh ^*PLAY THERAPY"] #81 (play* near/3 therap*):ti,ab #83 #28 or #29 or #30 or #31 or #32 or #33 or #34 or #35 or #36 or #37 or #38 or #39 or #40 or #41 or #42 or #45 or #46 or #47 or #48 or #49 or #50 or #51 or #52 or #53 or #56 or #57 or #58 or #59 or #60 or #61 or #62 or #63 or #64 or #75 or #76 or #77 or #78 or #79 or #80 or #81 or #82 #84 #27 and #83 #85 #11 and #84 with Cochrane Library publication date Between Jan 1995 and Feb 2019, in Cochrane Reviews, Cochrane Protocols		,
#62 [mh ^"COGNITIVE THERAPY"] #63 (Cognit* near/3 behav* near/3 (therap* or train*)):ti,ab #64 CBT:ti,ab #65 [mh ^"EDUCATION"] #66 [mh ^"SCHOOLS"] #67 #66 [mh ^"SCHOOLS"] #69 [mh ^ACCLIMATIZATION] #70 [mh "ADAPTATION, PHYSIOLOGICAL"] #71 [mh "ADAPTATION, PSYCHOLOGICAL"] #72 [mh ^ERGONOMICS] #73 [mh ^"SELF-HELP DEVICES"] #74 #68 or #69 or #70 or #71 or #72 or #73 #75 #67 and #74 #76 ((education* or school*) near/5 (rehab* or support* or adjust* or adapt* or chang* or reintegrat* or re-integrat* or facilitat* or intervention* or equipment or ergonomic* or "assist* tech*")):ti,ab #77 (return* near/3 (education* or school*)):ti,ab #78 [mh ^"HYDROTHERAPY"] #79 hydrotherap*:ti,ab #80 [mh ^"PLAY THERAPY"] #81 (play* near/3 therap*):ti,ab #82 theraband*:ti,ab #83 #28 or #29 or #30 or #31 or #32 or #33 or #34 or #35 or #36 or #37 or #38 or #39 or #40 or #41 or #42 or #45 or #46 or #47 or #48 or #49 or #50 or #51 or #52 or #53 or #56 or #57 or #58 or #59 or #60 or #61 or #62 or #63 or #64 or #75 or #76 or #77 or #78 or #79 or #80 or #81 or #82 #84 #27 and #83 #85 #11 and #84 with Cochrane Library publication date Between Jan 1995 and Feb 2019, in Cochrane Reviews, Cochrane Protocols	#61	
#64 CBT.ti,ab #65 [mh ^"EDUCATION"] #66 [mh ^"SCHOOLS"] #67 #65 or #66 #68 [mh ^ACCLIMATIZATION] #70 [mh ^ACCLIMATIZATION] #71 [mh ^ACCLIMATIZATION, PSYCHOLOGICAL"] #72 [mh ^ACCLIMATIZATION, PSYCHOLOGICAL"] #73 [mh ^ASELF-HELP DEVICES"] #74 #68 or #69 or #70 or #71 or #72 or #73 #75 #67 and #74 #76 ((education* or school*) near/5 (rehab* or support* or adjust* or adapt* or chang* or reintegrat* or facilitat* or intervention* or equipment or ergonomic* or "assist* tech*")):ti,ab #77 (return* near/3 (education* or school*)):ti,ab #78 [mh ^*PLAY THERAPY"] #79 hydrotherap*:ti,ab #80 [mh ^*PLAY THERAPY"] #81 (play* near/3 therap*):ti,ab #82 theraband*:ti,ab #83 #28 or #29 or #30 or #31 or #32 or #33 or #34 or #35 or #36 or #37 or #38 or #39 or #40 or #41 or #42 or #45 or #46 or #47 or #48 or #49 or #50 or #51 or #52 or #53 or #54 or #55 or #56 or #57 or #58 or #59 or #60 or #61 or #62 or #63 or #64 or #75 or #76 or #77 or #78 or #79 or #80 or #81 or #82 #84 #27 and #83 #85 #11 and #84 with Cochrane Library publication date Between Jan 1995 and Feb 2019, in Cochrane Reviews, Cochrane Protocols	#62	, , ,
#65 [mh ^"EDUCATION"] #66 [mh ^"SCHOOLS"] #67 #65 or #66 [mh ^"ADAPTATION, PHYSIOLOGICAL"] #69 [mh ^ACCLIMATIZATION] #70 [mh "ADAPTATION, PSYCHOLOGICAL"] #71 [mh ^ERGONOMICS] #72 [mh ^"EQUIPMENT DESIGN"] #73 [mh ^"SELF-HELP DEVICES"] #74 #68 or #69 or #70 or #71 or #72 or #73 #75 #67 and #74 #76 ((education* or school*) near/5 (rehab* or support* or adjust* or adapt* or chang* or reintegrat* or re-integrat* or facilitat* or intervention* or equipment or ergonomic* or "assist* tech*")):ti,ab #77 (return* near/3 (education* or school*)):ti,ab #78 [mh ^"HYDROTHERAPY"] #79 hydrotherap*:ti,ab #80 [mh ^"PLAYTHERAPY"] #81 (play* near/3 therap*):ti,ab #82 theraband*:ti,ab #83 #28 or #29 or #30 or #31 or #32 or #33 or #34 or #35 or #36 or #37 or #38 or #39 or #40 or #41 or #42 or #45 or #46 or #47 or #48 or #49 or #50 or #51 or #52 or #53 or #54 or #55 or #56 or #57 or #58 or #59 or #60 or #61 or #62 or #63 or #64 or #75 or #76 or #77 or #78 or #79 or #80 or #81 or #82 #84 #27 and #83 #85 #11 and #84 #86 #11 and #84 #86 #11 and #84 with Cochrane Library publication date Between Jan 1995 and Feb 2019, in Cochrane Reviews, Cochrane Protocols	#63	(Cognit* near/3 behav* near/3 (therap* or train*)):ti,ab
#66 [mh ^"SCHOOLS"] #67 #65 or #66 #68 [mh ^"ADAPTATION, PHYSIOLOGICAL"] #69 [mh ^ACCLIMATIZATION] #70 [mh "ADAPTATION, PSYCHOLOGICAL"] #71 [mh ^ERGONOMICS] #72 [mh ^"SELF-HELP DEVICES"] #73 [mh ^"SELF-HELP DEVICES"] #74 #68 or #69 or #70 or #71 or #72 or #73 #75 #67 and #74 #76 ((education* or school*) near/5 (rehab* or support* or adjust* or adapt* or chang* or reintegrat* or facilitat* or intervention* or equipment or ergonomic* or "assist* tech*")):ti,ab #77 (return* near/3 (education* or school*)):ti,ab #78 [mh ^"HYDROTHERAPY"] #79 hydrotherap*:ti,ab #80 [mh ^"PLAY THERAPY"] #81 (play* near/3 therap*):ti,ab #82 theraband*:ti,ab #83 #28 or #29 or #30 or #31 or #32 or #33 or #34 or #35 or #36 or #37 or #38 or #39 or #40 or #41 or #42 or #45 or #46 or #47 or #48 or #49 or #50 or #51 or #52 or #53 or #54 or #55 or #56 or #57 or #58 or #59 or #60 or #61 or #62 or #63 or #64 or #75 or #76 or #77 or #78 or #79 or #80 or #81 or #82 #84 #27 and #83 #85 #11 and #84 #86 #11 and #84 #86 #11 and #84 #86 #11 and #84 with Cochrane Library publication date Between Jan 1995 and Feb 2019, in Cochrane Reviews, Cochrane Protocols	#64	CBT:ti,ab
#65 or #66 #68 [mh "ADAPTATION, PHYSIOLOGICAL"] #69 [mh "ADAPTATION, PSYCHOLOGICAL"] #70 [mh "AERGONOMICS] #71 [mh "EQUIPMENT DESIGN"] #73 [mh "SELF-HELP DEVICES"] #74 #68 or #69 or #70 or #71 or #72 or #73 #75 #67 and #74 #76 ((education* or school*) near/5 (rehab* or support* or adjust* or adapt* or chang* or reintegrat* or facilitat* or intervention* or equipment or ergonomic* or "assist* tech*")):ti,ab #77 (return* near/3 (education* or school*)):ti,ab #78 [mh "HYDROTHERAPY"] #79 hydrotherap*:ti,ab #80 [mh "PLAY THERAPY"] #81 (play* near/3 therap*):ti,ab #82 theraband*:ti,ab #83 #85 or #29 or #30 or #31 or #32 or #33 or #34 or #35 or #36 or #37 or #38 or #39 or #40 or #41 or #42 or #45 or #46 or #47 or #48 or #49 or #50 or #51 or #52 or #53 or #54 or #55 or #56 or #57 or #58 or #59 or #60 or #61 or #62 or #63 or #64 or #75 or #76 or #77 or #78 or #79 or #80 or #81 or #82 #84 #27 and #83 #85 #11 and #84 #86 #11 and #84 #86 #11 and #84 #87 #11 and #84 #87 #11 and #84 #88 #11 and #84 #88 #11 and #84 #88 #11 and #84 with Cochrane Library publication date Between Jan 1995 and Feb 2019, in Cochrane Reviews, Cochrane Protocols	#65	[mh ^"EDUCATION"]
#68 [mh ^*ADAPTATION, PHYSIOLOGICAL"] #69 [mh ^ACCLIMATIZATION] #70 [mh *ADAPTATION, PSYCHOLOGICAL"] #71 [mh ^ERGONOMICS] #72 [mh ^*EQUIPMENT DESIGN"] #73 [mh ^*SELF-HELP DEVICES"] #74 #68 or #69 or #70 or #71 or #72 or #73 #75 #67 and #74 #76 ((education* or school*) near/5 (rehab* or support* or adjust* or adapt* or chang* or reintegrat* or facilitat* or intervention* or equipment or ergonomic* or "assist* tech*")):ti,ab #77 (return* near/3 (education* or school*)):ti,ab #78 [mh ^*HYDROTHERAPY"] #79 hydrotherap*:ti,ab #80 [mh ^*PLAY THERAPY"] #81 (play* near/3 therap*):ti,ab #82 or #29 or #30 or #31 or #32 or #33 or #34 or #35 or #36 or #37 or #38 or #39 or #40 or #41 or #42 or #45 or #46 or #47 or #48 or #49 or #50 or #51 or #52 or #53 or #54 or #55 or #56 or #57 or #58 or #59 or #60 or #61 or #62 or #63 or #64 or #75 or #76 or #77 or #78 or #79 or #80 or #81 or #82 #84 #27 and #83 #85 #11 and #84 #86 #11 and #84 #86 #11 and #84 #86 #11 and #84 #87 with a standard and the setween Jan 1995 and Feb 2019, in Cochrane Reviews, Cochrane Protocols	#66	[mh ^"SCHOOLS"]
#69 [mh ^ACCLIMATIZATION] #70 [mh "ADAPTATION, PSYCHOLOGICAL"] #71 [mh ^ERGONOMICS] #72 [mh ^"EQUIPMENT DESIGN"] #73 [mh ^"SELF-HELP DEVICES"] #74 #68 or #69 or #70 or #71 or #72 or #73 #75 #67 and #74 #76 ((education* or school*) near/5 (rehab* or support* or adjust* or adapt* or chang* or reintegrat* or facilitat* or intervention* or equipment or ergonomic* or "assist* tech*")):ti,ab #77 (return* near/3 (education* or school*)):ti,ab #78 [mh ^"HYDROTHERAPY"] #79 hydrotherap*:ti,ab #80 [mh ^"PLAY THERAPY"] #81 (play* near/3 therap*):ti,ab #82 or #29 or #30 or #31 or #32 or #33 or #34 or #35 or #36 or #37 or #38 or #39 or #40 or #41 or #42 or #45 or #46 or #47 or #48 or #49 or #50 or #51 or #52 or #53 or #54 or #55 or #56 or #57 or #58 or #59 or #60 or #61 or #62 or #63 or #64 or #75 or #76 or #77 or #78 or #79 or #80 or #81 or #82 #84 #27 and #83 #85 #11 and #84 #86 #11 and #84 #86 #11 and #84 #86 #11 and #84 with Cochrane Library publication date Between Jan 1995 and Feb 2019, in Cochrane Reviews, Cochrane Protocols	#67	#65 or #66
#70 [mh "ADAPTATION, PSYCHOLOGICAL"] #71 [mh ^ERGONOMICS] #72 [mh ^"EQUIPMENT DESIGN"] #73 [mh ^"SELF-HELP DEVICES"] #74 #68 or #69 or #70 or #71 or #72 or #73 #75 #67 and #74 #76 ((education* or school*) near/5 (rehab* or support* or adjust* or adapt* or chang* or reintegrat* or re-integrat* or facilitat* or intervention* or equipment or ergonomic* or "assist* tech*")):ti,ab #77 (return* near/3 (education* or school*)):ti,ab #78 [mh ^"HYDROTHERAPY"] #79 hydrotherap*:ti,ab #80 [mh ^"PLAY THERAPY"] #81 (play* near/3 therap*):ti,ab #82 theraband*:ti,ab #83 #28 or #29 or #30 or #31 or #32 or #33 or #34 or #35 or #36 or #37 or #38 or #39 or #40 or #41 or #42 or #45 or #46 or #47 or #48 or #49 or #50 or #51 or #52 or #53 or #54 or #55 or #56 or #57 or #58 or #59 or #60 or #61 or #62 or #63 or #64 or #75 or #76 or #77 or #78 or #79 or #80 or #81 or #82 #84 #27 and #83 #85 #11 and #84 #86 #11 and #84 with Cochrane Library publication date Between Jan 1995 and Feb 2019, in Cochrane Reviews, Cochrane Protocols	#68	[mh ^"ADAPTATION, PHYSIOLOGICAL"]
#71 [mh ^ERGONOMICS] #72 [mh ^"EQUIPMENT DESIGN"] #73 [mh ^"SELF-HELP DEVICES"] #74 #68 or #69 or #70 or #71 or #72 or #73 #75 #67 and #74 #76 ((education* or school*) near/5 (rehab* or support* or adjust* or adapt* or chang* or reintegrat* or facilitat* or intervention* or equipment or ergonomic* or "assist* tech*")):ti,ab #77 (return* near/3 (education* or school*)):ti,ab #78 [mh ^"HYDROTHERAPY"] #79 hydrotherap*:ti,ab #80 [mh ^"PLAY THERAPY"] #81 (play* near/3 therap*):ti,ab #82 theraband*:ti,ab #83 #28 or #29 or #30 or #31 or #32 or #33 or #34 or #35 or #36 or #37 or #38 or #39 or #40 or #41 or #42 or #45 or #46 or #47 or #48 or #49 or #50 or #51 or #52 or #53 or #54 or #55 or #56 or #57 or #58 or #59 or #60 or #61 or #62 or #63 or #64 or #75 or #76 or #77 or #78 or #79 or #80 or #81 or #82 #84 #27 and #83 #85 #11 and #84 #86 #11 and #84 with Cochrane Library publication date Between Jan 1995 and Feb 2019, in Cochrane Reviews, Cochrane Protocols	#69	[mh ^ACCLIMATIZATION]
#72 [mh ^"EQUIPMENT DESIGN"] #73 [mh ^"SELF-HELP DEVICES"] #74 #68 or #69 or #70 or #71 or #72 or #73 #75 #67 and #74 #76 ((education* or school*) near/5 (rehab* or support* or adjust* or adapt* or chang* or reintegrat* or re-integrat* or facilitat* or intervention* or equipment or ergonomic* or "assist* tech*")):ti,ab #77 (return* near/3 (education* or school*)):ti,ab #78 [mh ^"HYDROTHERAPY"] #79 hydrotherap*:ti,ab #80 [mh ^"PLAY THERAPY"] #81 (play* near/3 therap*):ti,ab #82 theraband*:ti,ab #82 theraband*:ti,ab #83 #28 or #29 or #30 or #31 or #32 or #33 or #34 or #35 or #36 or #37 or #38 or #39 or #40 or #41 or #42 or #45 or #46 or #47 or #48 or #49 or #50 or #51 or #52 or #53 or #54 or #55 or #56 or #57 or #58 or #59 or #60 or #61 or #62 or #63 or #64 or #75 or #76 or #77 or #78 or #79 or #80 or #81 or #82 #84 #27 and #83 #85 #11 and #84 #86 #11 and #84 with Cochrane Library publication date Between Jan 1995 and Feb 2019, in Cochrane Reviews, Cochrane Protocols	#70	[mh "ADAPTATION, PSYCHOLOGICAL"]
#73 [mh ^"SELF-HELP DEVICES"] #74 #68 or #69 or #70 or #71 or #72 or #73 #75 #67 and #74 #76 ((education* or school*) near/5 (rehab* or support* or adjust* or adapt* or chang* or reintegrat* or facilitat* or intervention* or equipment or ergonomic* or "assist* tech*")):ti,ab #77 (return* near/3 (education* or school*)):ti,ab #78 [mh ^"HYDROTHERAPY"] #79 hydrotherap*:ti,ab #80 [mh ^"PLAY THERAPY"] #81 (play* near/3 therap*):ti,ab #82 theraband*:ti,ab #83 #28 or #29 or #30 or #31 or #32 or #33 or #34 or #35 or #36 or #37 or #38 or #39 or #40 or #41 or #42 or #45 or #46 or #47 or #48 or #49 or #50 or #51 or #52 or #53 or #54 or #55 or #56 or #57 or #58 or #59 or #60 or #61 or #62 or #63 or #64 or #75 or #76 or #77 or #78 or #79 or #80 or #81 or #82 #84 #27 and #83 #85 #11 and #84 #86 #11 and #84 with Cochrane Library publication date Between Jan 1995 and Feb 2019, in Cochrane Reviews, Cochrane Protocols	#71	[mh ^ERGONOMICS]
#74 #68 or #69 or #70 or #71 or #72 or #73 #75 #67 and #74 #76 ((education* or school*) near/5 (rehab* or support* or adjust* or adapt* or chang* or reintegrat* or re-integrat* or facilitat* or intervention* or equipment or ergonomic* or "assist* tech*")):ti,ab #77 (return* near/3 (education* or school*)):ti,ab #78 [mh ^"HYDROTHERAPY"] #79 hydrotherap*:ti,ab #80 [mh ^"PLAY THERAPY"] #81 (play* near/3 therap*):ti,ab #82 theraband*:ti,ab #83 #28 or #29 or #30 or #31 or #32 or #33 or #34 or #35 or #36 or #37 or #38 or #39 or #40 or #41 or #42 or #45 or #46 or #47 or #48 or #49 or #50 or #51 or #52 or #53 or #54 or #55 or #56 or #57 or #58 or #59 or #60 or #61 or #62 or #63 or #64 or #75 or #76 or #77 or #78 or #79 or #80 or #81 or #82 #84 #27 and #83 #85 #11 and #84 #86 #11 and #84 with Cochrane Library publication date Between Jan 1995 and Feb 2019, in Cochrane Reviews, Cochrane Protocols	#72	[mh ^"EQUIPMENT DESIGN"]
#75 #67 and #74 #76 ((education* or school*) near/5 (rehab* or support* or adjust* or adapt* or chang* or reintegrat* or re-integrat* or facilitat* or intervention* or equipment or ergonomic* or "assist* tech*")):ti,ab #77 (return* near/3 (education* or school*)):ti,ab #78 [mh ^"HYDROTHERAPY"] #79 hydrotherap*:ti,ab #80 [mh ^"PLAY THERAPY"] #81 (play* near/3 therap*):ti,ab #82 theraband*:ti,ab #83 #28 or #29 or #30 or #31 or #32 or #33 or #34 or #35 or #36 or #37 or #38 or #39 or #40 or #41 or #42 or #45 or #46 or #47 or #48 or #49 or #50 or #51 or #52 or #53 or #54 or #55 or #56 or #57 or #58 or #59 or #60 or #61 or #62 or #63 or #64 or #75 or #76 or #77 or #78 or #79 or #80 or #81 or #82 #84 #27 and #83 #85 #11 and #84 #86 #11 and #84 with Cochrane Library publication date Between Jan 1995 and Feb 2019, in Cochrane Reviews, Cochrane Protocols	#73	[mh ^"SELF-HELP DEVICES"]
#76 ((education* or school*) near/5 (rehab* or support* or adjust* or adapt* or chang* or reintegrat* or re-integrat* or facilitat* or intervention* or equipment or ergonomic* or "assist* tech*")):ti,ab #77 (return* near/3 (education* or school*)):ti,ab #78 [mh ^"HYDROTHERAPY"] #79 hydrotherap*:ti,ab #80 [mh ^"PLAY THERAPY"] #81 (play* near/3 therap*):ti,ab #82 theraband*:ti,ab #83 #28 or #29 or #30 or #31 or #32 or #33 or #34 or #35 or #36 or #37 or #38 or #39 or #40 or #41 or #42 or #45 or #46 or #47 or #48 or #49 or #50 or #51 or #52 or #53 or #54 or #55 or #56 or #57 or #58 or #59 or #60 or #61 or #62 or #63 or #64 or #75 or #76 or #77 or #78 or #79 or #80 or #81 or #82 #84 #27 and #83 #85 #11 and #84 #86 #11 and #84 with Cochrane Library publication date Between Jan 1995 and Feb 2019, in Cochrane Reviews, Cochrane Protocols	#74	#68 or #69 or #70 or #71 or #72 or #73
facilitat* or intervention* or equipment or ergonomic* or "assist* tech*")):ti,ab #77 (return* near/3 (education* or school*)):ti,ab #78 [mh ^"HYDROTHERAPY"] #79 hydrotherap*:ti,ab #80 [mh ^"PLAY THERAPY"] #81 (play* near/3 therap*):ti,ab #82 theraband*:ti,ab #83 #28 or #29 or #30 or #31 or #32 or #33 or #34 or #35 or #36 or #37 or #38 or #39 or #40 or #41 or #42 or #45 or #46 or #47 or #48 or #49 or #50 or #51 or #52 or #53 or #54 or #55 or #56 or #57 or #58 or #59 or #60 or #61 or #62 or #63 or #64 or #75 or #76 or #77 or #78 or #79 or #80 or #81 or #82 #84 #27 and #83 #85 #11 and #84 #86 #11 and #84 with Cochrane Library publication date Between Jan 1995 and Feb 2019, in Cochrane Reviews, Cochrane Protocols	#75	#67 and #74
#77 (return* near/3 (education* or school*)):ti,ab #78 [mh ^"HYDROTHERAPY"] #79 hydrotherap*:ti,ab #80 [mh ^"PLAY THERAPY"] #81 (play* near/3 therap*):ti,ab #82 theraband*:ti,ab #83 #28 or #29 or #30 or #31 or #32 or #33 or #34 or #35 or #36 or #37 or #38 or #39 or #40 or #41 or #42 or #45 or #46 or #47 or #48 or #49 or #50 or #51 or #52 or #53 or #54 or #55 or #56 or #57 or #58 or #59 or #60 or #61 or #62 or #63 or #64 or #75 or #76 or #77 or #78 or #79 or #80 or #81 or #82 #84 #27 and #83 #85 #11 and #84 #86 #11 and #84 with Cochrane Library publication date Between Jan 1995 and Feb 2019, in Cochrane Reviews, Cochrane Protocols	#76	
#78 [mh ^"HYDROTHERAPY"] #79 hydrotherap*:ti,ab #80 [mh ^"PLAY THERAPY"] #81 (play* near/3 therap*):ti,ab #82 theraband*:ti,ab #83 #28 or #29 or #30 or #31 or #32 or #33 or #34 or #35 or #36 or #37 or #38 or #39 or #40 or #41 or #42 or #45 or #46 or #47 or #48 or #49 or #50 or #51 or #52 or #53 or #54 or #55 or #56 or #57 or #58 or #59 or #60 or #61 or #62 or #63 or #64 or #75 or #76 or #77 or #78 or #79 or #80 or #81 or #82 #84 #27 and #83 #85 #11 and #84 #86 #11 and #84 with Cochrane Library publication date Between Jan 1995 and Feb 2019, in Cochrane Reviews, Cochrane Protocols		, , , , , , , , , , , , , , , , , , ,
#79 hydrotherap*:ti,ab #80 [mh ^"PLAY THERAPY"] #81 (play* near/3 therap*):ti,ab #82 theraband*:ti,ab #83 #28 or #29 or #30 or #31 or #32 or #33 or #34 or #35 or #36 or #37 or #38 or #39 or #40 or #41 or #42 or #45 or #46 or #47 or #48 or #49 or #50 or #51 or #52 or #53 or #54 or #55 or #56 or #57 or #58 or #59 or #60 or #61 or #62 or #63 or #64 or #75 or #76 or #77 or #78 or #79 or #80 or #81 or #82 #84 #27 and #83 #85 #11 and #84 #86 #11 and #84 with Cochrane Library publication date Between Jan 1995 and Feb 2019, in Cochrane Reviews, Cochrane Protocols		
#80 [mh ^"PLAY THERAPY"] #81 (play* near/3 therap*):ti,ab #82 theraband*:ti,ab #83 #28 or #29 or #30 or #31 or #32 or #33 or #34 or #35 or #36 or #37 or #38 or #39 or #40 or #41 or #42 or #45 or #46 or #47 or #48 or #49 or #50 or #51 or #52 or #53 or #54 or #55 or #56 or #57 or #58 or #59 or #60 or #61 or #62 or #63 or #64 or #75 or #76 or #77 or #78 or #79 or #80 or #81 or #82 #84 #27 and #83 #85 #11 and #84 #86 #11 and #84 with Cochrane Library publication date Between Jan 1995 and Feb 2019, in Cochrane Reviews, Cochrane Protocols		
#81 (play* near/3 therap*):ti,ab #82 theraband*:ti,ab #83 #28 or #29 or #30 or #31 or #32 or #33 or #34 or #35 or #36 or #37 or #38 or #39 or #40 or #41 or #42 or #45 or #46 or #47 or #48 or #49 or #50 or #51 or #52 or #53 or #54 or #55 or #56 or #57 or #58 or #59 or #60 or #61 or #62 or #63 or #64 or #75 or #76 or #77 or #78 or #79 or #80 or #81 or #82 #84 #27 and #83 #85 #11 and #84 #86 #11 and #84 with Cochrane Library publication date Between Jan 1995 and Feb 2019, in Cochrane Reviews, Cochrane Protocols		
#82 theraband*:ti,ab #83 #28 or #29 or #30 or #31 or #32 or #33 or #34 or #35 or #36 or #37 or #38 or #39 or #40 or #41 or #42 or #45 or #46 or #47 or #48 or #49 or #50 or #51 or #52 or #53 or #54 or #55 or #56 or #57 or #58 or #59 or #60 or #61 or #62 or #63 or #64 or #75 or #76 or #77 or #78 or #79 or #80 or #81 or #82 #84 #27 and #83 #85 #11 and #84 #86 #11 and #84 with Cochrane Library publication date Between Jan 1995 and Feb 2019, in Cochrane Reviews, Cochrane Protocols		
#83 #28 or #29 or #30 or #31 or #32 or #33 or #34 or #35 or #36 or #37 or #38 or #39 or #40 or #41 or #42 or #45 or #46 or #47 or #48 or #49 or #50 or #51 or #52 or #53 or #54 or #55 or #56 or #57 or #58 or #59 or #60 or #61 or #62 or #63 or #64 or #75 or #76 or #77 or #78 or #79 or #80 or #81 or #82 #84 #27 and #83 #85 #11 and #84 #86 #11 and #84 with Cochrane Library publication date Between Jan 1995 and Feb 2019, in Cochrane Reviews, Cochrane Protocols		
or #47 or #48 or #49 or #50 or #51 or #52 or #53 or #54 or #55 or #56 or #57 or #58 or #59 or #60 or #61 or #62 or #63 or #64 or #75 or #76 or #77 or #78 or #79 or #80 or #81 or #82 #84 #27 and #83 #85 #11 and #84 #86 #11 and #84 with Cochrane Library publication date Between Jan 1995 and Feb 2019, in Cochrane Reviews, Cochrane Protocols		
#63 or #64 or #75 or #76 or #77 or #78 or #79 or #80 or #81 or #82 #84 #27 and #83 #85 #11 and #84 #86 #11 and #84 with Cochrane Library publication date Between Jan 1995 and Feb 2019, in Cochrane Reviews, Cochrane Protocols	#83	
 #84 #27 and #83 #85 #11 and #84 #86 #11 and #84 with Cochrane Library publication date Between Jan 1995 and Feb 2019, in Cochrane Reviews, Cochrane Protocols 		
#85 #11 and #84 #86 #11 and #84 with Cochrane Library publication date Between Jan 1995 and Feb 2019, in Cochrane Reviews, Cochrane Protocols	#84	
#86 #11 and #84 with Cochrane Library publication date Between Jan 1995 and Feb 2019, in Cochrane Reviews, Cochrane Protocols		
Cochrane Protocols		
#87 #11 and #84 with Publication Year from 1995 to 2019, in Trials		, ,
	#87	#11 and #84 with Publication Year from 1995 to 2019, in Trials

Health economics search strategies

Databases: Medline; Medline EPub Ahead of Print; and Medline In-Process & Other Non-Indexed Citations

Date of last search: 25/02/2019

#	Searches
1	ECONOMICS/
2	VALUE OF LIFE/
3	exp "COSTS AND COST ANALYSIS"/
4	exp ECONOMICS, HOSPITAL/
5	exp ECONOMICS, MEDICAL/
6	exp RESOURCE ALLOCATION/
7	ECONOMICS, NURSING/
8	ECONOMICS, PHARMACEUTICAL/
9	exp "FEES AND CHARGES"/
10	exp BUDGETS/
11	budget*.ti,ab.
12	cost*.ti,ab.
13	(economic* or pharmaco?economic*).ti,ab.
14	(price* or pricing*).ti,ab.
15	(financ* or fee or fees or expenditure* or saving*).ti,ab.
16	(value adj2 (money or monetary)).ti,ab.
17	resourc* allocat*.ti,ab.
18	(fund or funds or funding* or funded).ti,ab.
19	(ration or rations or rationing* or rationed).ti,ab.
20	ec.fs.
21	or/1-20
22	ADOLESCENT/ or MINORS/
23	(adolescen\$ or teen\$ or youth\$ or young or juvenile? or minors or highschool\$).ti,ab,jw,nw.
24	exp CHILD/
25	(child\$ or schoolchild\$ or "school age" or "school aged" or preschool\$ or toddler\$ or kind? or kindergar\$ or boy? or

Specific programmes and packages in nerve injury for people with complex rehabilitation needs after traumatic injury

#	Searches
	girl?).ti,ab,jw,nw.
26	exp INFANT/
27	(infan\$ or neonat\$ or newborn\$ or baby or babies).ti,ab,jw,nw.
28	exp PEDIATRICS/ or exp PUBERTY/
29 30	(p?ediatric\$ or pubert\$ or prepubert\$ or pubescen\$ or prepubescen\$).ti,ab,jw,nw.
30 31	PERIPHERAL NERVE INJURIES/
32	exp CRANIAL NERVE INJURIES/
33	exp PERIPHERAL NERVOUS SYSTEM/in [Injuries]
34	exp COMPLEX REGIONAL PAIN SYNDROMES/ and (injur\$ or damag\$ or lesion? or trauma\$).ti,ab.
35	exp NERVE COMPRESSION SYNDROMES/ and (injur\$ or damag\$ or lesion? or trauma\$).ti,ab.
36	(nerve? adj5 (injur\$ or damag\$ or lesion? or trauma\$)).ti,ab.
37	(nervous tissue? adj5 (injur\$ or damag\$ or lesion? or trauma\$)).ti,ab.
38	((brachial or lumbosacral or lumba or sacral or cervical or coccygeal) adj3 plexus adj5 (injur\$ or damag\$ or lesion? or trauma\$)).ti,ab.
39	(complex regional\$ pain syndrome? adj5 (injur\$ or damag\$ or lesion? or trauma\$)).ti,ab.
40	(causalgia adj5 (injur\$ or damag\$ or lesion? or trauma\$)).ti,ab.
41	(reflex sympathetic dystroph\$ adj5 (injur\$ or damag\$ or lesion? or trauma\$)).ti,ab.
42	((carpal tunnel or piriformis muscle? or tarsal tunnel or thoracic outlet or cervical rib? or cubital tunnel) adj3
40	syndrome? adj5 (injur\$ or damag\$ or lesion? or trauma\$)).ti,ab.
43	or/31-42
44 45	ELECTRIC STIMULATION THERAPY/ (electr\$ adj5 (nerve? or neuro\$ or muscl\$ or function\$) adj5 stimulat\$).ti,ab.
45 46	NMES.ti,ab.
40 47	FES.ti.ab.
48	MUSCLE STRETCHING EXERCISES/
49	proprioceptive neuromuscular facilitation.ti,ab.
50	PNF.ti,ab.
51	((desensiti\$ or de-sensiti\$ or hyposensiti\$ or hypo-sensiti\$ or hypersensiti\$ or hyper-sensiti\$) adj5 (therap\$ or program\$ or train\$ or technique\$ or strateg\$ or condition\$ or progress\$ or massag\$ or textur\$ or velvet or velcro or cloth\$ or moleskin? or mole skin? or towel\$ or touch\$ or immersi\$)).ti,ab.
52	SPLINTS/
53	exp ORTHOTIC DEVICES/
54	splint\$.ti,ab.
55	orthos?s.ti,ab.
56	orthotic?.ti,ab.
57 58	brace?.ti,ab. MOTOR CORTEX/ and (remap\$ or re-map\$ or map\$ or reorgani\$ or re-organi\$ or organi\$).ti,ab.
59	((sens\$ or somato\$ or motor\$) adj5 cort\$ adj5 (remap\$ or re-map\$ or map\$ or reorgani\$ or re-organi\$ or organi\$)).ti,ab.
60	FAMILY THERAPY/
61	(famil\$ adj3 therap\$).ti,ab.
62	(Compassion\$ adj3 mind\$ adj3 (therap\$ or train\$)).ti,ab.
63	"ACCEPTANCE AND COMMITMENT THERAPY"/
64	(Accept\$ adj3 commit\$ adj3 (therap\$ or train\$)).ti,ab.
65	MINDFULNESS/
66	Mindfulness.ti,ab.
67	(Visuali?ation adj3 (therap\$ or train\$)).ti,ab.
68	mentali?ation.ti,ab.
69	RELAXATION THERAPY/
70	BREATHING EXERCISES/
71	((Relax\$ or progressive\$ or breath\$) adj3 (therap\$ or train\$ or exercis\$)).ti,ab.
72 72	(Mirror? adj3 (therap\$ or train\$ or feedback)).ti,ab. COGNITIVE THERAPY/
73 74	(Cognit\$ adj3 behav\$ adj3 (therap\$ or train\$)).ti,ab.
74 75	Cognits adjo benavs adjo (meraps or trains)).u,ab.
76	(EDUCATION/ or SCHOOLS/) and (ADAPTATION, PHYSIOLOGICAL/ or ACCLIMATIZATION/ or exp ADAPTATION PSYCHOLOGICAL/ or ERGONOMICS/ or EQUIPMENT DESIGN/ or SELF-HELP DEVICES/)
77	((education\$ or school\$) adj5 (rehab\$ or support\$ or adjust\$ or adapt\$ or chang\$ or reintegrat\$ or facilitat\$ or intervention? or equipment or ergonomic\$ or assist\$ tech\$)).ti,ab.
78	(return\$ adj3 (education\$ or school\$)).ti,ab.
79	HYDROTHERAPY/
80	hydrotherap\$.ti,ab.
81	PLAY THERAPY/
82	(play\$ adj3 therap\$).ti,ab.
83 o 4	theraband?.ti,ab.
84 85	or/44-83 43 and 84
85 86	limit 85 to english language
oo 87	limit 86 to yr="1995 -Current"
	mint oo to ji 1000 Odifort

Specific programmes and packages in nerve injury for people with complex rehabilitation needs after traumatic injury

#	Searches
89	EDITORIAL/
90	NEWS/
91	exp HISTORICAL ARTICLE/
92	ANECDOTES AS TOPIC/
93	COMMENT/
94	CASE REPORT/
95	(letter or comment*).ti.
96	or/88-95
97	RANDOMIZED CONTROLLED TRIAL/ or random*.ti,ab.
98	96 not 97
99	ANIMALS/ not HUMANS/
100	exp ANIMALS, LABORATORY/
101	exp ANIMAL EXPERIMENTATION/
102	exp MODELS, ANIMAL/
103	exp RODENTIA/
104	(rat or rats or mouse or mice).ti.
105	or/98-104
106	87 not 105
107	30 and 106
108	21 and 107

Databases: Embase; and Embase Classic

Date of last search: 25/02/2019

Date	of last search: 25/02/2019
#	Searches
1	HEALTH ECONOMICS/
2	exp ECONOMIC EVALUATION/
3	exp HEALTH CARE COST/
4	exp FEE/
5	BUDGET/
6	FUNDING/
7	RESOURCE ALLOCATION/
8	budget*.ti,ab.
9	cost*.ti,ab.
10	(economic* or pharmaco?economic*).ti,ab.
11	(price* or pricing*).ti,ab.
12	(financ* or fee or fees or expenditure* or saving*).ti,ab.
13	(value adj2 (money or monetary)).ti,ab.
14	resourc* allocat*.ti,ab.
15	(fund or funds or funding* or funded).ti,ab.
16	(ration or rations or rationing* or rationed).ti,ab.
17	or/1-16
18	exp ADOLESCENT/
19	(adolescen\$ or teen\$ or youth\$ or young or juvenile? or minors or highschool\$).ti,ab,jx.
20	exp CHILD/
21	(child\$ or schoolchild\$ or "school age" or "school aged" or preschool\$ or toddler\$ or kid? or kindergar\$ or boy? or girl?).ti,ab,jx.
22	exp INFANT/
23	(infan\$ or neonat\$ or newborn\$ or baby or babies).ti,ab,jx.
24	exp PEDIATRICS/ or exp PUBERTY/
25	(p?ediatric\$ or pubert\$ or prepubert\$ or pubescen\$ or prepubescen\$).ti,ab,jx,ec.
26	or/18-25
27	exp NERVE INJURY/
28	(nerve? adj5 (injur\$ or damag\$ or lesion? or trauma\$)).ti,ab.
29	(nervous tissue? adj5 (injur\$ or damag\$ or lesion? or trauma\$)).ti,ab.
30	((brachial or lumbosacral or lumba or sacral or cervical or coccygeal) adj3 plexus adj5 (injur\$ or damag\$ or lesion? or trauma\$)).ti,ab.
31	(complex regional\$ pain syndrome? adj5 (injur\$ or damag\$ or lesion? or trauma\$)).ti,ab.
32	(causalgia adj5 (injur\$ or damag\$ or lesion? or trauma\$)).ti,ab.
33	(reflex sympathetic dystroph\$ adj5 (injur\$ or damag\$ or lesion? or trauma\$)).ti,ab.
34	((carpal tunnel or piriformis muscle? or tarsal tunnel or thoracic outlet or cervical rib? or cubital tunnel) adj3 syndrome? adj5 (injur\$ or damag\$ or lesion? or trauma\$)).ti,ab.
35	or/27-34
36	ELECTROTHERAPY/
37	*NERVE STIMULATION/
38	FUNCTIONAL ELECTRICAL STIMULATION/
39	NEUROMUSCULAR ELECTRICAL STIMULATION/
40	(electr\$ adj5 (nerve? or neuro\$ or muscl\$ or function\$) adj5 stimulat\$).ti,ab.
41	NMES.ti,ab.

Specific programmes and packages in nerve injury for people with complex rehabilitation needs after traumatic injury

#	Searches
42	FES.ti,ab.
43	STRETCHING EXERCISE/
44	proprioceptive neuromuscular facilitation.ti,ab.
45	PNF.ti,ab.
46	((desensiti\$ or de-sensiti\$ or hyposensiti\$ or hypo-sensiti\$ or hyper-sensiti\$ or hyper-sensiti\$) adj5 (therap\$ or program\$ or train\$ or technique\$ or strateg\$ or condition\$ or progress\$ or massag\$ or textur\$ or velvet or velcro or cloth\$ or moleskin? or mole skin? or towel\$ or touch\$ or immersi\$)).ti,ab.
47	exp ORTHOSIS/
48	splint\$.ti,ab.
49	orthos?s.ti,ab.
50	orthotic?.ti,ab.
51	brace?.ti,ab.
52 53	exp MOTOR CORTEX/ and (remap\$ or re-map\$ or map\$ or reorgani\$ or re-organi\$ or organi\$).ti,ab. ((sens\$ or somato\$ or motor\$) adj5 cort\$ adj5 (remap\$ or re-map\$ or map\$ or reorgani\$ or re-organi\$ or
	organi\$)).ti,ab.
54	FAMILY THERAPY/
55	(famil\$ adj3 therap\$).ti,ab.
56	(Compassion\$ adj3 mind\$ adj3 (therap\$ or train\$)).ti,ab.
57	"ACCEPTANCE AND COMMITMENT THERAPY"/
58	(Accept\$ adj3 commit\$ adj3 (therap\$ or train\$)).ti,ab.
59	MINDFULNESS/
60	Mindfulness.ti,ab.
61	(Visuali?ation adj3 (therap\$ or train\$)).ti,ab.
62	mentali?ation.ti,ab.
63	RELAXATION TRAINING/
64	BREATHING EXERCISE/
65	((Relax\$ or progressive\$ or breath\$) adj3 (therap\$ or train\$ or exercis\$)).ti,ab.
66	(Mirror? adj3 (therap\$ or train\$ or feedback)).ti,ab.
67	COGNITIVE BEHAVIORAL THERAPY/
68	(Cognit\$ adj3 behav\$ adj3 (therap\$ or train\$)).ti,ab.
69	CBT.ti,ab.
70	(EDUCATION/ or SCHOOL/ or COLLEGE/ or COMMUNITY COLLEGE/ or HIGH SCHOOL/ or KINDERGARTEN/ or MIDDLE SCHOOL/ or NURSERY SCHOOL/ or PRIMARY SCHOOL/) and (ADAPTATION/ or ACCLIMATIZATION/ o exp COPING BEHAVIOR/ or ERGONOMICS/ or EQUIPMENT DESIGN/ or SELF HELP DEVICE/ or ASSISTIVE TECHNOLOGY DEVICE/)
71	((education\$ or school\$) adj5 (rehab\$ or support\$ or adjust\$ or adapt\$ or chang\$ or reintegrat\$ or facilitat\$ or intervention? or equipment or ergonomic\$ or assist\$ tech\$)).ti,ab.
72	(return\$ adj3 (education\$ or school\$)).ti,ab.
73	HYDROTHERAPY/
74	hydrotherap\$.ti,ab.
75	PLAY THERAPY/
76	(play\$ adj3 therap\$).ti,ab.
77	theraband?.ti,ab.
78	or/36-77
79	35 and 78
80	limit 79 to english language
81	limit 80 to yr="1995 -Current"
82	letter.pt. or LETTER/
83	note.pt.
84	editorial.pt.
85	CASE REPORT/ or CASE STUDY/
86	(letter or comment*).ti.
87	or/82-86
88	RANDOMIZED CONTROLLED TRIAL/ or random*.ti,ab.
89	87 not 88
90	ANIMAL/ not HUMAN/
91	NONHUMAN/
92	exp ANIMAL EXPERIMENT/
93	exp EXPERIMENTAL ANIMAL/
94	ANIMAL MODEL/
95	exp RODENT/
96	(rat or rats or mouse or mice).ti.
97	or/89-96
98	81 not 97
99	26 and 98
100	17 and 99

Database: Cochrane Central Register of Controlled Trials

Date of last search: 25/02/2019

Specific programmes and packages in nerve injury for people with complex rehabilitation needs after traumatic injury

## Searches Imh "CONDMICS] Imh "CONDMICS, HOSPITAL"	traumat	ile injury
## (mh "VALUE OF LIFE") ## (mh "ECONOMICS, HOSPITAL") ## (mh "ECONOMICS, HOSPITAL") ## (mh "ECONOMICS, NAEINGT) ## (mh "RESOURCE ALLOCATION") ## (mh "ECONOMICS, NAEINGT) ## (mh "ECONOMICS, NAEINGT) ## (mh "ECONOMICS, S. PHARMACEUTICAL") ## (mh "BUDGETS) ## (conomic" or pharmaco?economic"):ti,ab ## (conomic" or pharmacoreconomic"):ti,ab ## (conomic" or pharmacoreconomic"):ti,ab ## (conomic" or pharmacorecon	#	Searches
Imh "COSTS AND COST ANALYSIS"	#1	[mh ^"ECONOMICS"]
Imh "ECONOMICS, HOSPITAL"	#2	[mh "VALUE OF LIFE"]
## TECONOMICS, MEDICAL]" ## TECONOMICS, NURSING" ## "Im "TECONOMICS, NURSING" ## "Im "TECONOMICS, NURSING" ## Im "TECONOMICS, PLARMACEUTICAL" ## Im "TECONOMICS, PLARMACEUTICAL" ## Im "TECONOMICS, PLARMACEUTICAL" ## Im "TECONOMICS, PLARMACEUTICAL" ## In "TECONOMICS, PLARMACE	#3	[mh "COSTS AND COST ANALYSIS"]
fm	#4	[mh "ECONOMICS, HOSPITAL"]
[mh "FCONOMICS, PNARNACEUTICAL"]	#5	[mh "ECONOMICS, MEDICAL"]
fm "ECONOMICS, PHARMACEUTICAL"	#6	[mh "RESOURCE ALLOCATION"]
[mh 'FLESA ND CHARGES"]	#7	[mh ^"ECONOMICS, NURSING"]
[mh 'FLESA ND CHARGES"]	#8	•
Imh "BUDGETS"		
##12 cost*tia.b budget*tia.b (economic* or priamaco?economic*):ti.ab (economic* or priamaco?economic*):ti.ab (economic* or priamaco?economic*):ti.ab (price* or pricing*):ti.ab (price* or pricing*):ti.ab (value near/2 (money or monetary)):ti.ab (value near/2 (money or monetary)):ti.ab (fund or funds or funding* or funded):ti.ab (fund or funds or tradioning* or rationed).ti.ab (fund or funds or tradioning* or rationed).ti.ab (fund or funds or tradioning*) (funding* or funded):ti.ab (funding* or fu	#10	•
##13 (conomic' or bparmaco?economic');ti,ab ##14 (price' or pricing');ti,ab ##15 (financ' or fee or fees or expenditure' or saving');ti,ab ##16 (walue near!2 (money or monetary));ti,ab ##17 resourc' allocat':ti,ab ##18 (fund or funds or funding' or funded);ti,ab ##19 (ration or rations or rationing' or rationed),ti,ab. ##19 (ration or rations or resolven' or youth' or young or juvenile' or minors or highschool');ti,ab. ##19 (ration' or recent' or resolven' or resolven' or preschool' or toddler' or kid' or kindergar' or boy' or gif');ti,ab. ##19 (ration' or recent' or rewborn' or bables);ti,ab. ##19 (ration' or neonat' or newborn' or bables);ti,ab. ##19 (ration' or neonat' or newborn' or bables);ti,ab. ##19 (ration' or neonat' or newborn' or prepubescen' or prepubescen');ti,ab. ##19 (ration' or paediatric' or prepubert' or pubescent' or prepubescen');ti,ab. ##19 (ration' or rations' or ##2 or ##2 or ##2 or ##2 or ##30 ##19 (ration' or ##2 or ##2 or ##2 or ##2 or ##2 or ##30 ##19 (ration' or ##2 or ##2 or ##3 or ##4 or ##5 or ##2 or ##30 ##19 (ration' or rations' or ##4 or ##5 or ##2 or ##2 or ##30 ##19 (ration' or rations' or ##4 or ##5 or ##2 or ##2 or ##30 ##19 (ration' or ##2 or ##4 or ##5 or ##	#11	budget*:ti,ab
(conomic' or pharmaco?economic');ti,ab (financ' or fee or fees or expenditure' or saving');ti,ab (financ' or fee or fees or expenditure' or saving');ti,ab (financ' or fee or fees or expenditure' or saving');ti,ab (financ' or fee or fees or expenditure' or saving');ti,ab (fund or funds or funding' or funded);ti,ab (fun "ADOLESCENT") (fun "ADOLESCENT") (fun "ADOLESCENT") (fun "CHILD") (fun "CHILD"	#12	
### (price* or pricing*)*ti.ab ### (price* or pricing*)*ti.ab ### (unane*) or fee or fees or expenditure* or saving*)*ti.ab ### (und or funds or funding* or funded)*ti.ab ### (resourc* allocat*ti.ab ### (fund or funds or funding* or funded)*ti.ab ### (ration or rations or rationing* or rationed).ti.ab ### [mh ***ADOLESCENT*] ### [mh ***MNORS*] ### (price* or been* or youth* or young or juvenile* or minors or highschool*)*ti.ab ### [mh ***MNORS*] ### (price* or been* or youth* or young or juvenile* or minors or highschool*)*ti.ab ### (mfan* or heonal* or newborn* or baby or babies)*ti.ab ### (mfan* or neonal* or newborn* or baby or babies)*ti.ab ### (mfan* or neonal* or newborn* or baby or babies)*ti.ab ### (price* or paediatric* or prepubert* or pubescen* or prepubescen*)*ti.ab ### (price* or ### or	#13	
##16 (value near/2 (money or monetary)):ti,ab ##16 (value near/2 (money or monetary)):ti,ab ##17 resourc* allocat*:ti,ab ##18 (fund or funds or funding* or funded):ti,ab ##19 (ration or rations or rationing* or rationed).ti,ab ##19 (ration or rations or rationing* or rationed).ti,ab ##19 [ration or ration or record or ration or ration or ration	#14	
(value near/2 (money or monetary)):ti,ab resours' allocat':ti,ab (fund or funds or funding' or funded):ti,ab (fund or funds or funding' or funded):ti,ab (fund or funds or funding' or funded):ti,ab. (fund or rations or rationing' or rationed):ti,ab. (fund or rations or rationing' or rationed):ti,ab. (fund or rations or rationing' or rationed):ti,ab. (fund or #10 #3 or #4 or #5 or #6 or #7 or #8 or #9 or #10 or #11 or #12 or #13 or #14 or #15 or #16 or #17 or #18 or #19 #19 #10 #11 #12 #12 #12 #13 #14 #15 #15 #16 #17 #17 #17 #17 #18 #18 #18 #18		
resourc' allocat':ti,ab fund or funds or funding' or funded):ti,ab fund or funds or funding' or funded):ti,ab fund or #20 #10 #20 #3 or #4 or #5 or #6 or #7 or #8 or #9 or #10 or #11 or #12 or #13 or #14 or #15 or #16 or #17 or #18 or #19 fund or #20 #10 #20 #20 #20 #20 #20 #20 #20 #20 #20 #2	#16	•
#19 (fund or funds or funding* or funded);ti,ab #19 (ration or rations or rationing* or rationed),ti,ab. #10 #10 r#2 or #3 or #4 or #5 or #6 or #7 or #8 or #9 or #10 or #11 or #12 or #13 or #14 or #15 or #16 or #17 or #18 or #19 #10 r#2 or #3 or #4 or #5 or #6 or #7 or #8 or #9 or #10 or #11 or #12 or #13 or #14 or #15 or #16 or #17 or #18 or #19 #19 [mh **ADOLESCENT"] #22 [mh **MINORS"] #23 (adolescen* or teen* or youth* or young or juvenile* or minors or highschool*):ti,ab #24 [mh "CHILD"] #25 (child* or schoolchild* or "school age* or "school aged* or preschool* or toddler* or kid* or kindergar* or boy* or girt*):ti,ab #26 [mh "INFANT"] #27 (infan* or neonat* or newborn* or baby or babies):ti,ab #28 [mh "PEDIATRICS"] #29 [mh "PEDIATRICS"] #30 (pediatric* or paediatric* or prepubert* or pubescen* or prepubescen*):ti,ab #31 #21 or #22 or #23 or #24 or #25 or #26 or #27 or #28 or #29 or #30 #32 [mh *CRANIAL NERVE INJURIES"] #33 [mh *CRANIAL NERVE INJURIESS"] #34 [mh "PERIPHERAL NERVOUS SYSTEM*IN] #35 [mh "COMPLEX REGIONAL PAIN SYNDROMES"] #36 [mh "NERVE COMPRESSION SYNDROMES"] #37 #35 or #36 #38 (injur* or damag* or lesion* or trauma*):ti,ab #40 (preve* near/5 (injur* or damag* or lesion* or trauma*)):ti,ab #41 (revrovus tissue* near/5 (injur* or damag* or lesion* or trauma*)):ti,ab #43 (focapial tunnel* or "piriformis muscle*" or "tarsal tunnel" or "tionracio cutlet" or "cervical rib*" or "cubital tunnel") #43 (recrea sympathetic dystroph** near/5 (injur* or damag* or lesion* or trauma*)):ti,ab #44 (focapial tunnel* or "piriformis muscle*" or "tarsal tunnel" or "thoracio cutlet" or "cervical rib*" or "cubital tunnel") #45 (reflex sympathetic dystroph** near/5 (injur* or damag* or lesion* or trauma*)):ti,ab #46 (focapial tunnel* or "piriformis muscle*" or "tarsal tunnel" or "thoracio cutlet" or "cervical rib*" or "cubital tunnel") #47 #32 or #33 or #34 or #39 or #40 or #41 or #42 or #43 or #44 or #45 or #46 #48 [mh "*ELECTRIC STIMULATION THERAPY"] #49 (electt" near/5 (inpur* or damag* or lesion* or trauma*)):ti		
#19		
#10 or #2 or #3 or #4 or #5 or #6 or #7 or #8 or #9 or #10 or #11 or #12 or #13 or #14 or #15 or #16 or #17 or #18 or #19 or #19 or #19 or #19 or #19 or #19 or #10 or #11 or #12 or #13 or #14 or #15 or #16 or #17 or #18 or #19 or #19 or #10 or #11 or #12 or #13 or #14 or #15 or #16 or #17 or #18 or #19 or #19 or #10 or #10 or #10 or #11 or #12 or #13 or #14 or #15 or #16 or #17 or #18 or #18 or #18 or #19		
#19 mh "ADOLESCENT" mh "ADOLESCENT" mh "ADOLESCENT" mh "ADOLESCENT" mh "MINORS" #24 mh "CHILD" #25 (adolescen" or teen" or youth" or young or juvenile" or minors or highschool"):ti,ab #26 mh "CHILD" #27 (child" or schoolchild" or "school age" or "school aged" or preschool" or toddler" or kid" or kindergar" or boy" or girl"):ti,ab #26 mh "INFANT" #27 (infan" or neonat" or newborn" or baby or babies):ti,ab #28 mh "PEDIATRICS" #29 [mh "PEDIATRICS" #29 [mh "PEDIATRICS" #29 [mh "PEDIATRICS" #30 (pediatric" or paediatric" or prepubert or pubescen" or prepubescen"):ti,ab #31 #21 or #22 or #23 or #24 or #25 or #26 or #27 or #28 or #29 or #30 #33 [mh "PERIPHERAL NERVE INJURIES" #34 [mh "PERIPHERAL NERVE INJURIES" #35 [mh "CARAILA NERVE INJURIES" #36 [mh "PERIPHERAL NERVOUS SYSTEM"IN] #37 mm "COMPLEX REGIONAL PAIN SYNDROMES" #38 [mjur" or damag" or lesion" or trauma"):ti,ab #39 #37 and #38 #40 (nerve" near/5 (injur" or damag" or lesion" or trauma")):ti,ab #41 (fivachial or lumbosacrael or lumba or sacral or ecevical or occoygeal) near/3 plexus near/5 (injur" or damag" or lesion" or trauma"):ti,ab #43 (forenple regional" pain syndrome" near/5 (injur" or damag" or lesion" or trauma"):ti,ab #44 (causaligia near/5 (injur" or damag" or lesion" or trauma"):ti,ab #45 ("carpal tunnel" or "piriformis muscle" or "tarsal tunnel" or "thoracic outlet" or "cervical rib"* or "cubital tunnel" or "ear/3 syndrome" near/5 (injur" or damag" or lesion" or trauma"):ti,ab #46 ("carpal tunnel" or "piriformis muscle" or "tarsal tunnel" or "thoracic outlet" or "cervical rib"* or "cubital tunnel" or "taryal or #44 or #45 or #46 #47 #32 or #33 or #34 or #39 or #40 or #41 or #42 or #43 or #44 or #45 or #46 #48 [mh "ELECTRICS TIMULATION THERAPY" #49 (elect" near/5 (ineve" or neuro" or muscl" or function") near/5 stimulat":ti,ab #50 [mh "Selinis" or "de-sensiti" or hyposensiti" or "hypo-sensiti" or "hyper-sensiti" or nyper-sens		
### Imh "ADDLESCENT"] ### Imh "AMINORS"] ### (adolescen" or teen" or youth* or young or juvenile* or minors or highschool*):ti,ab ### (inh "CHILD"] ### (child" or schoolchild" or "school age" or "school aged" or preschool* or toddler* or kid* or kindergar* or boy* or girl*):ti,ab ### [mh "NFANT"] ### (indn* or neonat* or newborn* or baby or babies):ti,ab ### [mh "PEDIATRICS"] ### (pediatric* or paediatric* or prepubert* or pubescen* or prepubescen*):ti,ab ### (pediatric* or paediatric* or prepubert* or pubescen* or prepubescen*):ti,ab ### (pediatric* or paediatric* or prepubert* or ### (pediatric*) ### (pediatric* or paediatric* or prepubert* or ### (pediatric*) ### (pediatric* or paediatric* or prepubert* or ### (pediatric*) ### (pediatric* or paediatric* or prepubert* or ### (pediatric*) ### (pediatric* or paediatric* or prepubert* or ### (pediatric*) ### (pediatric* or paediatric* or prepubert* or ### (pediatric*) ### (pediatric* or paediatric* or prepubert* or ### (pediatric*) ### (pediatric* or paediatric* or prepubert* or ### (pediatric*) ### (pediatric* or paediatric* or prepubert* or ### (pediatric*) ### (pediatric* or paediatric* or prepubert* or ### (pediatric*) ### (pediatric* or paediatric* or prepubert* or ### (pediatric*) ### (pediatric* or paediatric* or prepubert* or ### (pediatric*) ### (pediatric* or paediatric* or prepubert* or ### (pediatric*) ### (pediatric* or paediatric* or prepubert* or ### (pediatric*) ### (pediatric* or paediatric* or prepubert* or ### (pediatric*) ### (pediatric* or paediatric* or prepubert* or ### (pediatric*) ### (pediatric* or paediatric* or prepubert* or prepubescen*):ti,ab ### (pediatric* or paediatric* or prepubert* or prepubescen*):ti,ab ### (pediatric* or paediatric* or prepubert* or prepubescen*):ti,ab ### (pediatric* or paediatric* or prepubert* or prepubert* or prepubert* or prepubescen*):ti,ab ### (pediatric* or paediatric* or prepubert* or prepubert* or prepubescen*):ti,ab ### (pediatric* or paediatric* or prepubert* or prep		
#22 [mh "MINORS"] #23 (adolescen" or teen" or youth" or young or juvenile" or minors or highschool"):ti,ab #24 [mh "CHILD"] #25 (child" or schoolchild" or "school age" or "school aged" or preschool" or toddler" or kid" or kindergar" or boy" or girl";ti,ab #26 [mh "INFANT"] #27 (infan" or neonat" or newborn" or baby or babies):ti,ab #28 [mh "PEDIATRICS"] #39 [mh "PEDIATRICS"] #30 (pediatric" or paediatric" or prepubert" or pubescen" or prepubescen"):ti,ab #31 #21 or #22 or #23 or #24 or #25 or #26 or #27 or #28 or #29 or #30 #32 [mh "PERIPHERAL NERVE INJURIES"] #33 [mh "CRANIAL NERVE INJURIES"] #34 [mh "PERIPHERAL NERVOUS SYSTEM"/IN] #35 [mh "NERVE COMPRESSION SYNDROMES"] #36 [mh "NERVE COMPRESSION SYNDROMES"] #37 #35 or #36 (injur" or damag" or lesion" or trauma"):ti,ab #40 (nerve" near/5 (injur" or damag" or lesion" or trauma")):ti,ab #41 ("rervous tissue" near/5 (injur" or damag" or lesion" or trauma")):ti,ab #43 ("complex regional" pain syndrome" near/5 (injur" or damag" or lesion" or trauma")):ti,ab #44 ("causalgia near/5 (injur" or damag" or lesion" or trauma")):ti,ab #45 ("reflex sympathetic dystroph" near/5 (injur" or damag" or lesion" or trauma")):ti,ab #46 ("carpal tunnel" or "piriformis muscle" or "tarsal tunnel" or "thoracic outlet" or "cervical rib" or "cubital tunnel") #48 near/3 syndrome" near/5 (injur" or damag" or lesion" or trauma")):ti,ab #49 ("carpal tunnel" or "piriformis muscle" or "tarsal tunnel" or "thoracic outlet" or "cervical rib" or "cubital tunnel") #48 near/3 syndrome" near/5 (injur" or damag" or lesion" or trauma")):ti,ab #49 ("carpal tunnel" or "piriformis muscle" or "tarsal tunnel" or "thoracic outlet" or "cervical rib" or "cubital tunnel") #48 near/3 syndrome" near/5 (injur" or damag" or lesion" or trauma")):ti,ab #49 ("carpal tunnel" or "piriformis muscle" or "tarsal tunnel" or "thoracic outlet" or "cervical rib" or "cubital tunnel") #40 ("carpal tunnel" or "piriformis muscle" or "tarsal tunnel" or "thoracic outlet" or "cervical rib" or "cubital tun	#21	
(adolescent or teent or youth or young or juvenile* or minors or highschool*):ti,ab (mh "CHILD")		
finh "CHILD"		
(child* or schoolchild* or "school age" or "school aged" or preschool* or toddler* or kid* or kindergar* or boy* or girl*):ti,ab		· · · · · · · · · · · · · · · · · · ·
gir*):ti,ab mh "INFANT" #27 (infan* or neonat* or newborn* or baby or babies):ti,ab mh "PEDIATRICS" #28 [mh "PEDIATRICS"] #29 [mh "PUBERTY"] #30 (pediatric* or paediatric* or prepubert* or pubescen* or prepubescen*):ti,ab #31 #21 or #22 or #23 or #24 or #25 or #26 or #27 or #28 or #29 or #30 #32 [mh "PERIPHERAL NERVE INJURIES"] #33 [mh "CRANIAL NERVE INJURIES"] #34 [mh "PERIPHERAL NERVOUS SYSTEM*/IN] #35 [mh "COMPLEX REGIONAL PAIN SYNDROMES"] #36 [mh "NERVE COMPRESSION SYNDROMES"] #37 #35 or #36 #38 (injur* or damag* or lesion* or trauma*):ti,ab #39 #37 and #38 #40 (nerve* near/5 (injur* or damag* or lesion* or trauma*)):ti,ab #41 ("hervous tissue" near/5 (injur* or damag* or lesion* or trauma*)):ti,ab #42 ((brachial or lumbosacral or lumba or sacral or cervical or coccygeal) near/3 plexus near/5 (injur* or damag* or lesion* or trauma*)):ti,ab #43 ("complex regional* pain syndrome*" near/5 (injur* or damag* or lesion* or trauma*)):ti,ab #44 (causalgia near/5 (injur* or damag* or lesion* or trauma*)):ti,ab #45 ("reflex sympathetic dystroph*" near/5 (injur* or damag* or lesion* or trauma*)):ti,ab #46 ("caryl tunnel" or "piriformis muscle*" or "tarsal tunnel" or "thoracic outlet" or "cervical rib*" or "cubital tunnel") #47 #32 or #33 or #34 or #39 or #40 or #41 or #42 or #43 or #44 or #45 or #46 #48 [mh "ELECTRIC STIMULATION THERAPY] #49 (elect* near/5 (nerve* or neuro* or muscl* or function*) near/5 stimulat*):ti,ab #51 FES:ti,ab #52 [mh "MUSCLE STRETCHING EXERCISES"] #53 "proprioceptive neuromuscular facilitation":ti,ab #55 (desensiti* or "de-sensiti*" or hyposensiti* or "hyposensiti* or hyporensiti* or hyporensiti* or hyporensiti* or hyposensiti* or hyposensit		
#26 [mh "INFANT"] #27 (infan* or neonat* or newborn* or baby or babies):ti,ab [mh "PEDIATRICS"] #28 [mh "PEDIATRICS"] #30 (pediatric* or paediatric* or prepubert* or pubescen* or prepubescen*):ti,ab #31 #21 or #22 or #23 or #24 or #25 or #26 or #27 or #28 or #29 or #30 #32 [mh "PERIPHERAL NERVE INJURIES"] #33 [mh "CRANIAL NERVE INJURIES"] #34 [mh "PERIPHERAL NERVOUS SYSTEM"/IN] #35 [mh "COMPLEX REGIONAL PAIN SYNDROMES"] #36 [mh "NERVE COMPRESSION SYNDROMES"] #37 #35 or #36 #38 (injur* or damag* or lesion* or trauma*):ti,ab #39 #37 and #38 #40 (nerve* near/5 (injur* or damag* or lesion* or trauma*)):ti,ab #41 ("nervous tissue*" near/5 (injur* or damag* or lesion* or trauma*)):ti,ab #42 ((brachial or lumbosacral or lumba or sacral or cervical or coccygeal) near/3 plexus near/5 (injur* or damag* or lesion* or trauma*)):ti,ab #43 ("complex regional* pain syndrome*" near/5 (injur* or damag* or lesion* or trauma*)):ti,ab #44 (causalgia near/5 (injur* or damag* or lesion* or trauma*)):ti,ab #45 ("reflex sympathetic dystroph*" near/5 (injur* or damag* or lesion* or trauma*)):ti,ab #46 (("carpal tunnel" or "piriformis muscle*" or "tarsal tunnel" or "thoracic outlet" or "cervical rib*" or "cubital tunnel") #47 #32 or #33 or #34 or #39 or #40 or #41 or #42 or #43 or #44 or #45 or #46 [mh "*ELECTRIC STIMULATION THERAPY"] #49 (elect* near/5 (nerve* or neuro* or muscl* or function*) near/5 stimulat*):ti,ab #50 NMES:ti,ab #51 FES:ti,ab #52 [mh "MUSCLE STRETCHING EXERCISES"] #53 "proprioceptive neuromuscular facilitation":ti,ab #54 PNF:ti,ab (flosensiti* or "de-sensiti*" or hyposensiti* or hyposensiti* or hypersensiti* or hypersens		
fmh "PEDIATRICS" fmh "PUBERTY" fmh "PERIPHERAL NERVE INJURIES" fmh "CRANIAL NERVE INJURIES" fmh "PERIPHERAL NERVOUS SYSTEM"/IN] fmh "COMPLEX REGIONAL PAIN SYNDROMES" fmh "OMPLEX REGIONAL PAIN SYNDROMES" fmh "NERVE COMPRESSION SYNDROMES" fmh "NERVE COMPRESSION SYNDROMES" fmh "NERVE COMPRESSION SYNDROMES" fmh "S7 and #38 finjur* or damag* or lesion* or trauma*):ti,ab fmrevous tissue*" near/5 (injur* or damag* or lesion* or trauma*)):ti,ab fmrevous tissue*" near/5 (injur* or damag* or lesion* or trauma*)):ti,ab fmore trauma*):ti,ab fmore trauma	#26	
fmh "PEDIATRICS" fmh "PUBERTY" fmh "PERIPHERAL NERVE INJURIES" fmh "CRANIAL NERVE INJURIES" fmh "PERIPHERAL NERVOUS SYSTEM"/IN] fmh "COMPLEX REGIONAL PAIN SYNDROMES" fmh "OMPLEX REGIONAL PAIN SYNDROMES" fmh "NERVE COMPRESSION SYNDROMES" fmh "NERVE COMPRESSION SYNDROMES" fmh "NERVE COMPRESSION SYNDROMES" fmh "S7 and #38 finjur* or damag* or lesion* or trauma*):ti,ab fmrevous tissue*" near/5 (injur* or damag* or lesion* or trauma*)):ti,ab fmrevous tissue*" near/5 (injur* or damag* or lesion* or trauma*)):ti,ab fmore trauma*):ti,ab fmore trauma	#27	(infan* or neonat* or newborn* or baby or babies):ti.ab
#29 [mh "PUBERTY"] #30 (pediatric" or paediatric" or prepubert" or pubescen" or prepubescen"):ti,ab #31 #21 or #22 or #23 or #24 or #25 or #26 or #27 or #28 or #29 or #30 #32 [mh "PERIPHERAL NERVE INJURIES"] #33 [mh "CRANIAL NERVE INJURIES"] #34 [mh "PERIPHERAL NERVOUS SYSTEM"/IN] #35 [mh "COMPLEX REGIONAL PAIN SYNDROMES"] #36 [mh "NERVE COMPRESSION SYNDROMES"] #37 #38 (injur" or damag* or lesion* or trauma*):ti,ab #39 #37 and #38 #40 (nerve* near/5 (injur* or damag* or lesion* or trauma*)):ti,ab #41 ("nervous tissue*" near/5 (injur* or damag* or lesion* or trauma*)):ti,ab #42 ((brachial or lumbosacral or lumba or sacral or cervical or coccygeal) near/3 plexus near/5 (injur* or damag* or lesion* or trauma*)):ti,ab #43 ("complex regional* pain syndrome*" near/5 (injur* or damag* or lesion* or trauma*)):ti,ab #44 (causalgia near/5 (injur* or damag* or lesion* or trauma*)):ti,ab #45 ("reflex sympathetic dystroph*" near/5 (injur* or damag* or lesion* or trauma*)):ti,ab #46 ("carpal tunnel" or "piriformis muscle* or "tarsal tunnel" or "thoracic outlet" or "cervical rib*" or "cubital tunnel") #47 #32 or #33 or #34 or #39 or #40 or #41 or #42 or #43 or #44 or #45 or #46 #48 [m "ELECTRIC STIMULATION THERAPY"] #49 (elect* near/5 (nerve* or neuro* or muscl* or function*) near/5 stimulat*):ti,ab #51 FES:ti,ab #52 [mh ^"MUSCLE STRETCHING EXERCISES"] #53 "proprioceptive neuromuscular facilitation":ti,ab #54 [Mh "SPLINTS] #56 [mh "SPLINTS]	#28	[mh "PEDIATRICS"]
#31 #21 or #22 or #23 or #24 or #25 or #26 or #27 or #28 or #29 or #30 #32 [mh "PERIPHERAL NERVE INJURIES"] #33 [mh "CRANIAL NERVE INJURIES"] #34 [mh "PERIPHERAL NERVOUS SYSTEM"/IN] #35 [mh "NERVE COMPRESSION SYNDROMES"] #36 [mh "NERVE COMPRESSION SYNDROMES"] #37 #35 or #36 #38 (injur* or damag* or lesion* or trauma*):ti,ab #39 #37 and #38 #40 (nerve* near/5 (injur* or damag* or lesion* or trauma*)):ti,ab #41 ("nervous tissue"* near/5 (injur* or damag* or lesion* or trauma*)):ti,ab #42 ((brachial or lumbosacral or lumba or sacral or cervical or coccygeal) near/3 plexus near/5 (injur* or damag* or lesion* or trauma*)):ti,ab #43 ("complex regional* pain syndrome*" near/5 (injur* or damag* or lesion* or trauma*)):ti,ab #44 (causalgia near/5 (injur* or damag* or lesion* or trauma*)):ti,ab #45 ("reflex sympathetic dystroph*" near/5 (injur* or damag* or lesion* or trauma*)):ti,ab #46 (("carpal tunnel" or "piriformis muscle*" or "tarsal tunnel" or "thoracic outlet" or "cervical rib*" or "cubital tunnel") #47 #32 or #33 or #34 or #39 or #40 or #41 or #42 or #43 or #44 or #45 or #46 #48 [mh "ELECTRIC STIMULATION THERAPY"] #49 (electr* near/5 (nerve* or neuro* or muscl* or function*) near/5 stimulat*):ti,ab #51 FES:ti,ab #52 [mh "MUSCLE STRETCHING EXERCISES"] #53 "proprioceptive neuromuscular facilitation":ti,ab #55 ((desensiti* or "de-sensiti*" or hyposensiti*" or hypersensiti* or "hyper-sensiti*") near/5 (therap* or program* or train* or technique* or strateg* or condition* or progress* or massag* or textur* or velvet or veloro or cloth* or moleskin* or "tholeskin* or towel* or touch* or immersi*)):ti,ab #56 [mh ^SPLINTS]		
#32 [mh "PERIPHERAL NERVE INJURIES"] #33 [mh "CRANIAL NERVE INJURIES"] #34 [mh "PERIPHERAL NERVOUS SYSTEM"/IN] #35 [mh "COMPLEX REGIONAL PAIN SYNDROMES"] #36 [mh "NERVE COMPRESSION SYNDROMES"] #37 #35 or #36 #38 (injur* or damag* or lesion* or trauma*):ti,ab #39 #37 and #38 #40 (nerve* near/5 (injur* or damag* or lesion* or trauma*)):ti,ab #41 ("nervous tissue*" near/5 (injur* or damag* or lesion* or trauma*)):ti,ab #42 ((brachial or lumbosacral or lumba or sacral or cervical or coccygeal) near/3 plexus near/5 (injur* or damag* or lesion* or trauma*)):ti,ab #43 ("complex regional* pain syndrome*" near/5 (injur* or damag* or lesion* or trauma*)):ti,ab #44 (causalgia near/5 (injur* or damag* or lesion* or trauma*)):ti,ab #45 ("reflex sympathetic dystroph"" near/5 (injur* or damag* or lesion* or trauma*)):ti,ab #46 ("carpal tunnel" or "piriformis muscle*" or "tarsal tunnel" or "thoracic outlet" or "cervical rib*" or "cubital tunnel")	#30	(pediatric* or paediatric* or prepubert* or pubescen* or prepubescen*):ti,ab
#33 [mh "CRANIAL NERVE INJURIES"] #34 [mh "PERIPHERAL NERVOUS SYSTEM"/IN] #35 [mh "COMPLEX REGIONAL PAIN SYNDROMES"] #36 [mh "NERVE COMPRESSION SYNDROMES"] #37 #35 or #36 #38 (injur* or damag* or lesion* or trauma*):ti,ab #39 #37 and #38 #40 (nerve* near/5 (injur* or damag* or lesion* or trauma*)):ti,ab #41 ("nervous tissue*" near/5 (injur* or damag* or lesion* or trauma*)):ti,ab #42 ((brachial or lumbosacral or lumba or sacral or cervical or coccygeal) near/3 plexus near/5 (injur* or damag* or lesion* or trauma*)):ti,ab #43 ("complex regional* pain syndrome*" near/5 (injur* or damag* or lesion* or trauma*)):ti,ab #44 (causalgia near/5 (injur* or damag* or lesion* or trauma*)):ti,ab #45 ("reflex sympathetic dystroph*" near/5 (injur* or damag* or lesion* or trauma*)):ti,ab #46 ("carpal tunnel" or "piriformis muscle*" or "tarsal tunnel" or "thoracic outlet" or "cervical rib*" or "cubital tunnel") #47 #32 or #33 or #34 or #39 or #40 or #41 or #42 or #43 or #44 or #45 or #46 #48 [mh **ELECTRIC STIMULATION THERAPY"] #49 (elect* near/5 (nerve* or neuro* or muscl* or function*) near/5 stimulat*):ti,ab #50 NMES:ti,ab #51 FES:ti,ab #52 [mh *MUSCLE STRETCHING EXERCISES"] #53 "proprioceptive neuromuscular facilitation":ti,ab #54 PNF:ti,ab #55 ((desensiti* or "de-sensiti*" or hyposensiti* or "hypo-sensiti*" or hyper-sensiti*") near/5 (therap* or program* or train* or technique* or strateg* or condition* or progress* or massag* or textur* or velvet or velcro or cloth* or moleskin* or "moleskin* or towel* or touch* or immersi*)):ti,ab	#31	#21 or #22 or #23 or #24 or #25 or #26 or #27 or #28 or #29 or #30
#34 [mh "PERIPHERAL NERVOUS SYSTEM"/IN] #35 [mh "COMPLEX REGIONAL PAIN SYNDROMES"] #36 [mh "NERVE COMPRESSION SYNDROMES"] #37 #35 or #36 #38 (injur* or damag* or lesion* or trauma*):ti,ab #39 #37 and #38 #40 (nerve* near/5 (injur* or damag* or lesion* or trauma*)):ti,ab #41 ("nervous tissue*" near/5 (injur* or damag* or lesion* or trauma*)):ti,ab #42 ((brachial or lumbosacral or lumba or sacral or cervical or coccygeal) near/3 plexus near/5 (injur* or damag* or lesion* or trauma*)):ti,ab #43 ("complex regional* pain syndrome*" near/5 (injur* or damag* or lesion* or trauma*)):ti,ab #44 (causalgia near/5 (injur* or damag* or lesion* or trauma*)):ti,ab #45 ("reflex sympathetic dystroph*" near/5 (injur* or damag* or lesion* or trauma*)):ti,ab #46 (("carpal tunnel" or "piriformis muscle*" or "tarsal tunnel" or "thoracic outlet" or "cervical rib*" or "cubital tunnel") #47 #32 or #33 or #34 or #39 or #40 or #41 or #42 or #43 or #44 or #45 or #46 #48 [mh ^"ELECTRIC STIMULATION THERAPY"] #49 (elect* near/5 (nerve* or neuro* or muscl* or function*) near/5 stimulat*):ti,ab #50 NMES:ti,ab #51 FES:ti,ab #52 [mh ^"MUSCLE STRETCHING EXERCISES"] #53 "proprioceptive neuromuscular facilitation":ti,ab #54 PNF:ti,ab #55 ((desensiti* or "de-sensiti*" or hyposensiti* or "hypo-sensiti*" or hypersensiti* or "hyper-sensiti*") near/5 (therap* or program* or train* or technique* or strateg* or condition* or progress* or massag* or textur* or velvet or velcro or cloth* or moleskin* or "mole skin*" or towel* or touch* or immersi*)):ti,ab #56 [mh ^SPLINTS]	#32	[mh ^"PERIPHERAL NERVE INJURIES"]
#35 [mh "COMPLEX REGIONAL PAIN SYNDROMES"] #36 [mh "NERVE COMPRESSION SYNDROMES"] #37 #35 or #36 #38 (injur* or damag* or lesion* or trauma*):ti,ab #39 #37 and #38 #40 (nerve* near/5 (injur* or damag* or lesion* or trauma*)):ti,ab #41 ("nervous tissue" near/5 (injur* or damag* or lesion* or trauma*)):ti,ab #42 ((brachial or lumbosacral or lumba or sacral or cervical or coccygeal) near/3 plexus near/5 (injur* or damag* or lesion* or trauma*)):ti,ab #43 ("complex regional* pain syndrome*" near/5 (injur* or damag* or lesion* or trauma*)):ti,ab #44 (causalgia near/5 (injur* or damag* or lesion* or trauma*)):ti,ab #45 ("reflex sympathetic dystroph*" near/5 (injur* or damag* or lesion* or trauma*)):ti,ab #46 (("carpal tunnel" or "piriformis muscle*" or "tarsal tunnel" or "thoracic outlet" or "cervical rib*" or "cubital tunnel") #47 #32 or #33 or #34 or #39 or #40 or #41 or #42 or #43 or #44 or #45 or #46 [mh ^*ELECTRIC STIMULATION THERAPY"] #49 (elect* near/5 (nerve* or neuro* or muscl* or function*) near/5 stimulat*):ti,ab #50 NMES:ti,ab #51 FES:ti,ab #52 [mh ^*MUSCLE STRETCHING EXERCISES"] #53 "proprioceptive neuromuscular facilitation":ti,ab #54 PNF:ti,ab #55 ((desensiti* or "de-sensiti*" or hyposensiti* or "hypo-sensiti*" or hypersensiti* or "hyper-sensiti*") near/5 (therap* or program* or train* or technique* or strateg* or condition* or progress* or massag* or textur* or velvet or velcro or cloth* or moleskin* or "mole skin*" or towel* or touch* or immersi*)):ti,ab	#33	[mh "CRANIAL NERVE INJURIES"]
#36 [mh "NERVE COMPRESSION SYNDROMES"] #37 #35 or #36 #38 (injur* or damag* or lesion* or trauma*):ti,ab #39 #37 and #38 #40 (nerve* near/5 (injur* or damag* or lesion* or trauma*)):ti,ab #41 ("nervous tissue*" near/5 (injur* or damag* or lesion* or trauma*)):ti,ab #42 ((brachial or lumbosacral or lumba or sacral or cervical or coccygeal) near/3 plexus near/5 (injur* or damag* or lesion* or trauma*)):ti,ab #43 ("complex regional* pain syndrome*" near/5 (injur* or damag* or lesion* or trauma*)):ti,ab #44 (causalgia near/5 (injur* or damag* or lesion* or trauma*)):ti,ab #45 ("reflex sympathetic dystroph*" near/5 (injur* or damag* or lesion* or trauma*)):ti,ab #46 (("carpal tunnel" or "piriformis muscle*" or "tarsal tunnel" or "thoracic outlet" or "cervical rib*" or "cubital tunnel") #47 #32 or #33 or #34 or #39 or #40 or #41 or #42 or #43 or #44 or #45 or #46 #48 [mh ^*ELECTRIC STIMULATION THERAPY"] #49 (electr* near/5 (nerve* or neuro* or muscl* or function*) near/5 stimulat*):ti,ab #50 NMES:ti,ab #51 FES:ti,ab #52 [mh ^*MUSCLE STRETCHING EXERCISES"] #53 "proprioceptive neuromuscular facilitation":ti,ab #54 PNF:ti,ab #55 ((desensiti* or "de-sensiti*" or hyposensiti* or "hypo-sensiti* or "hyper-sensiti*") near/5 (therap* or program* or train* or technique* or strateg* or condition* or progress* or massag* or textur* or velvet or velcro or cloth* or moleskin* or "mole skin*" or towel* or touch* or immersi*)):ti,ab	#34	[mh "PERIPHERAL NERVOUS SYSTEM"/IN]
#35 or #36 #38 (injur* or damag* or lesion* or trauma*):ti,ab #39 #37 and #38 #40 (nerve* near/5 (injur* or damag* or lesion* or trauma*)):ti,ab #41 ("nervous tissue*" near/5 (injur* or damag* or lesion* or trauma*)):ti,ab #42 ((brachial or lumbosacral or lumba or sacral or cervical or coccygeal) near/3 plexus near/5 (injur* or damag* or lesion* or trauma*)):ti,ab #43 ("complex regional* pain syndrome*" near/5 (injur* or damag* or lesion* or trauma*)):ti,ab #44 (causalgia near/5 (injur* or damag* or lesion* or trauma*)):ti,ab #45 ("reflex sympathetic dystroph*" near/5 (injur* or damag* or lesion* or trauma*)):ti,ab #46 (("carpal tunnel" or "piriformis muscle*" or "tarsal tunnel" or "thoracic outlet" or "cervical rib*" or "cubital tunnel") #47 #32 or #33 or #34 or #39 or #40 or #41 or #42 or #43 or #44 or #45 or #46 #48 [mh ^*ELECTRIC STIMULATION THERAPY*] #49 (electr* near/5 (nerve* or neuro* or muscl* or function*) near/5 stimulat*):ti,ab #50 NMES:ti,ab #51 FES:ti,ab #52 [mh ^*MUSCLE STRETCHING EXERCISES*] #53 "proprioceptive neuromuscular facilitation":ti,ab #54 PNF:ti,ab #55 ((desensiti* or "de-sensiti*" or hyposensiti* or "hypo-sensiti*" or hypersensiti* or "hyper-sensiti*") near/5 (therap* or program* or train* or technique* or strateg* or condition* or progress* or massag* or textur* or velvet or velcro or cloth* or moleskin* or "mole skin*" or towel* or touch* or immersi*)):ti,ab	#35	[mh "COMPLEX REGIONAL PAIN SYNDROMES"]
#38 (injur* or damag* or lesion* or trauma*):ti,ab #39 #37 and #38 #40 (nerve* near/5 (injur* or damag* or lesion* or trauma*)):ti,ab #41 ("nervous tissue*" near/5 (injur* or damag* or lesion* or trauma*)):ti,ab #42 ((brachial or lumbosacral or lumba or sacral or cervical or coccygeal) near/3 plexus near/5 (injur* or damag* or lesion* or trauma*)):ti,ab #43 ("complex regional* pain syndrome*" near/5 (injur* or damag* or lesion* or trauma*)):ti,ab #44 (causalgia near/5 (injur* or damag* or lesion* or trauma*)):ti,ab #45 ("reflex sympathetic dystroph*" near/5 (injur* or damag* or lesion* or trauma*)):ti,ab #46 (("carpal tunnel" or "piriformis muscle*" or "tarsal tunnel" or "thoracic outlet" or "cervical rib*" or "cubital tunnel") #47 #32 or #33 or #34 or #39 or #40 or #41 or #42 or #43 or #44 or #45 or #46 #48 [mh ^"ELECTRIC STIMULATION THERAPY"] #49 (electr* near/5 (nerve* or neuro* or muscl* or function*) near/5 stimulat*):ti,ab #50 NMES:ti,ab #51 FES:ti,ab #52 [mh ^"MUSCLE STRETCHING EXERCISES"] #53 "proprioceptive neuromuscular facilitation":ti,ab #54 PNF:ti,ab #55 ((desensiti* or "de-sensiti*" or hyposensiti* or "hypo-sensiti*" or hypersensiti* or "hyper-sensiti*") near/5 (therap* or program* or train* or technique* or strateg* or condition* or immersi*)):ti,ab #56 [mh ^SPLINTS]	#36	[mh "NERVE COMPRESSION SYNDROMES"]
#39 #37 and #38 #40 (nerve* near/5 (injur* or damag* or lesion* or trauma*)):ti,ab #41 ("nervous tissue*" near/5 (injur* or damag* or lesion* or trauma*)):ti,ab #42 ((brachial or lumbosacral or lumba or sacral or cervical or coccygeal) near/3 plexus near/5 (injur* or damag* or lesion* or trauma*)):ti,ab #43 ("complex regional* pain syndrome*" near/5 (injur* or damag* or lesion* or trauma*)):ti,ab #44 (causalgia near/5 (injur* or damag* or lesion* or trauma*)):ti,ab #45 ("reflex sympathetic dystroph*" near/5 (injur* or damag* or lesion* or trauma*)):ti,ab #46 (("carpal tunnel" or "piriformis muscle*" or "tarsal tunnel" or "thoracic outlet" or "cervical rib*" or "cubital tunnel") near/3 syndrome* near/5 (injur* or damag* or lesion* or trauma*)):ti,ab #47 #32 or #33 or #34 or #39 or #40 or #41 or #42 or #43 or #44 or #45 or #46 #48 [mh ^"ELECTRIC STIMULATION THERAPY"] #49 (electr* near/5 (nerve* or neuro* or muscl* or function*) near/5 stimulat*):ti,ab #50 NMES:ti,ab #51 FES:ti,ab #52 [mh ^"MUSCLE STRETCHING EXERCISES"] #53 "proprioceptive neuromuscular facilitation":ti,ab #54 PNF:ti,ab #55 (desensiti* or "de-sensiti*" or hyposensiti* or "hypo-sensiti*" or hypersensiti* or "hyper-sensiti*") near/5 (therap* or program* or train* or technique* or strateg* or condition* or progress* or massag* or textur* or velvet or velcro or cloth* or moleskin* or "mole skin*" or towel* or touch* or immersi*)):ti,ab #56 [mh ^SPLINTS]	#37	#35 or #36
#40 (nerve* near/5 (injur* or damag* or lesion* or trauma*)):ti,ab #41 ("nervous tissue*" near/5 (injur* or damag* or lesion* or trauma*)):ti,ab #42 ((brachial or lumbosacral or lumba or sacral or cervical or coccygeal) near/3 plexus near/5 (injur* or damag* or lesion* or trauma*)):ti,ab #43 ("complex regional* pain syndrome*" near/5 (injur* or damag* or lesion* or trauma*)):ti,ab #44 (causalgia near/5 (injur* or damag* or lesion* or trauma*)):ti,ab #45 ("reflex sympathetic dystroph*" near/5 (injur* or damag* or lesion* or trauma*)):ti,ab #46 (("carpal tunnel" or "piriformis muscle*" or "tarsal tunnel" or "thoracic outlet" or "cervical rib*" or "cubital tunnel")		(injur* or damag* or lesion* or trauma*):ti,ab
#41 ("nervous tissue*" near/5 (injur* or damag* or lesion* or trauma*)):ti,ab #42 ((brachial or lumbosacral or lumba or sacral or cervical or coccygeal) near/3 plexus near/5 (injur* or damag* or lesion* or trauma*)):ti,ab #43 ("complex regional* pain syndrome*" near/5 (injur* or damag* or lesion* or trauma*)):ti,ab #44 (causalgia near/5 (injur* or damag* or lesion* or trauma*)):ti,ab #45 ("reflex sympathetic dystroph*" near/5 (injur* or damag* or lesion* or trauma*)):ti,ab #46 (("carpal tunnel" or "piriformis muscle*" or "tarsal tunnel" or "thoracic outlet" or "cervical rib*" or "cubital tunnel") near/3 syndrome* near/5 (injur* or damag* or lesion* or trauma*)):ti,ab #47 #32 or #33 or #34 or #39 or #40 or #41 or #42 or #43 or #44 or #45 or #46 #48 [mh ^"ELECTRIC STIMULATION THERAPY"] #49 (electr* near/5 (nerve* or neuro* or muscl* or function*) near/5 stimulat*):ti,ab #50 NMES:ti,ab #51 FES:ti,ab #52 [mh ^"MUSCLE STRETCHING EXERCISES"] #53 "proprioceptive neuromuscular facilitation":ti,ab #54 PNF:ti,ab #55 ((desensiti* or "de-sensiti*" or hyposensiti* or "hypo-sensiti*" or hypersensiti* or "hyper-sensiti*") near/5 (therap* or program* or train* or technique* or strateg* or condition* or progress* or massag* or textur* or velvet or velcro or cloth* or moleskin* or "mole skin*" or towel* or touch* or immersi*)):ti,ab #56 [mh ^SPLINTS]	#39	
#42 ((brachial or lumbosacral or lumba or sacral or cervical or coccygeal) near/3 plexus near/5 (injur* or damag* or lesion* or trauma*)):ti,ab #43 ("complex regional* pain syndrome*" near/5 (injur* or damag* or lesion* or trauma*)):ti,ab #44 (causalgia near/5 (injur* or damag* or lesion* or trauma*)):ti,ab #45 ("reflex sympathetic dystroph*" near/5 (injur* or damag* or lesion* or trauma*)):ti,ab #46 (("carpal tunnel" or "piriformis muscle*" or "tarsal tunnel" or "thoracic outlet" or "cervical rib*" or "cubital tunnel") #47 #32 or #33 or #34 or #39 or #40 or #41 or #42 or #43 or #44 or #45 or #46 #48 [mh ^"ELECTRIC STIMULATION THERAPY"] #49 (electr* near/5 (nerve* or neuro* or muscl* or function*) near/5 stimulat*):ti,ab #50 NMES:ti,ab #51 FES:ti,ab #52 [mh ^"MUSCLE STRETCHING EXERCISES"] #53 "proprioceptive neuromuscular facilitation":ti,ab #54 PNF:ti,ab #55 ((desensiti* or "de-sensiti*" or hyposensiti* or "hypo-sensiti*" or hypersensiti* or "hyper-sensiti*") near/5 (therap* or program* or train* or technique* or strateg* or condition* or progress* or massag* or textur* or velvet or velcro or cloth* or moleskin* or "mole skin*" or towel* or touch* or immersi*)):ti,ab #56 [mh ^SPLINTS]		
lesion* or trauma*)):ti,ab #43 ("complex regional* pain syndrome*" near/5 (injur* or damag* or lesion* or trauma*)):ti,ab #44 (causalgia near/5 (injur* or damag* or lesion* or trauma*)):ti,ab #45 ("reflex sympathetic dystroph*" near/5 (injur* or damag* or lesion* or trauma*)):ti,ab #46 (("carpal tunnel" or "piriformis muscle*" or "tarsal tunnel" or "thoracic outlet" or "cervical rib*" or "cubital tunnel") #47 mear/3 syndrome* near/5 (injur* or damag* or lesion* or trauma*)):ti,ab #48 mear/3 syndrome* near/5 (injur* or damag* or lesion* or trauma*)):ti,ab #49 (electr* near/5 (nerve* or neuro* or muscl* or function*) near/5 stimulat*):ti,ab #50 NMES:ti,ab #51 FES:ti,ab #52 [mh ^"MUSCLE STRETCHING EXERCISES"] #53 "proprioceptive neuromuscular facilitation":ti,ab #54 PNF:ti,ab #55 ((desensiti* or "de-sensiti*" or hyposensiti* or "hypo-sensiti*" or hypersensiti* or "hyper-sensiti*") near/5 (therap* or program* or train* or technique* or strateg* or condition* or progress* or massag* or textur* or velvet or velcro or cloth* or moleskin* or "mole skin*" or towel* or touch* or immersi*)):ti,ab #56 [mh ^SPLINTS]		· · · · · · · · · · · · · · · · · · ·
<pre>#43 ("complex regional* pain syndrome*" near/5 (injur* or damag* or lesion* or trauma*)):ti,ab #44 (causalgia near/5 (injur* or damag* or lesion* or trauma*)):ti,ab #45 ("reflex sympathetic dystroph*" near/5 (injur* or damag* or lesion* or trauma*)):ti,ab #46 (("carpal tunnel" or "piriformis muscle*" or "tarsal tunnel" or "thoracic outlet" or "cervical rib*" or "cubital tunnel")</pre>	#42	
 (causalgia near/5 (injur* or damag* or lesion* or trauma*)):ti,ab ("reflex sympathetic dystroph*" near/5 (injur* or damag* or lesion* or trauma*)):ti,ab (("carpal tunnel" or "piriformis muscle*" or "tarsal tunnel" or "thoracic outlet" or "cervical rib*" or "cubital tunnel") near/3 syndrome* near/5 (injur* or damag* or lesion* or trauma*)):ti,ab #47 #32 or #33 or #34 or #39 or #40 or #41 or #42 or #43 or #44 or #45 or #46 [mh ^"ELECTRIC STIMULATION THERAPY"] (electr* near/5 (nerve* or neuro* or muscl* or function*) near/5 stimulat*):ti,ab #50 NMES:ti,ab #51 FES:ti,ab [mh ^"MUSCLE STRETCHING EXERCISES"] #53 "proprioceptive neuromuscular facilitation":ti,ab #54 PNF:ti,ab ((desensiti* or "de-sensiti*" or hyposensiti* or "hypo-sensiti*" or hypersensiti* or "hyper-sensiti*") near/5 (therap* or program* or train* or technique* or strateg* or condition* or progress* or massag* or textur* or velvet or velcro or cloth* or moleskin* or "mole skin*" or towel* or touch* or immersi*)):ti,ab [mh ^SPLINTS] 		
 ("reflex sympathetic dystroph*" near/5 (injur* or damag* or lesion* or trauma*)):ti,ab (("carpal tunnel" or "piriformis muscle*" or "tarsal tunnel" or "thoracic outlet" or "cervical rib*" or "cubital tunnel") near/3 syndrome* near/5 (injur* or damag* or lesion* or trauma*)):ti,ab #47 #32 or #33 or #34 or #39 or #40 or #41 or #42 or #43 or #44 or #45 or #46 [mh ^"ELECTRIC STIMULATION THERAPY"] #49 (electr* near/5 (nerve* or neuro* or muscl* or function*) near/5 stimulat*):ti,ab #50 NMES:ti,ab #51 FES:ti,ab #52 [mh ^"MUSCLE STRETCHING EXERCISES"] #53 "proprioceptive neuromuscular facilitation":ti,ab #54 PNF:ti,ab ((desensiti* or "de-sensiti*" or hyposensiti* or "hypo-sensiti*" or hypersensiti* or "hyper-sensiti*") near/5 (therap* or program* or train* or technique* or strateg* or condition* or progress* or massag* or textur* or velvet or velcro or cloth* or moleskin* or "mole skin*" or towel* or touch* or immersi*)):ti,ab #56 [mh ^SPLINTS] 		
 (("carpal tunnel" or "piriformis muscle*" or "tarsal tunnel" or "thoracic outlet" or "cervical rib*" or "cubital tunnel") near/3 syndrome* near/5 (injur* or damag* or lesion* or trauma*)):ti,ab #47 #32 or #33 or #34 or #39 or #40 or #41 or #42 or #43 or #44 or #45 or #46 [mh ^"ELECTRIC STIMULATION THERAPY"] #49 (electr* near/5 (nerve* or neuro* or muscl* or function*) near/5 stimulat*):ti,ab #50 NMES:ti,ab #51 FES:ti,ab [mh ^"MUSCLE STRETCHING EXERCISES"] #53 "proprioceptive neuromuscular facilitation":ti,ab #54 PNF:ti,ab ((desensiti* or "de-sensiti*" or hyposensiti* or "hypo-sensiti*" or hypersensiti* or "hyper-sensiti*") near/5 (therap* or program* or train* or technique* or strateg* or condition* or progress* or massag* or textur* or velvet or velcro or cloth* or moleskin* or "mole skin*" or towel* or touch* or immersi*)):ti,ab [mh ^SPLINTS] 		
near/3 syndrome* near/5 (injur* or damag* or lesion* or trauma*)):ti,ab #47 #32 or #33 or #34 or #39 or #40 or #41 or #42 or #43 or #44 or #45 or #46 [mh ^"ELECTRIC STIMULATION THERAPY"] #49 (electr* near/5 (nerve* or neuro* or muscl* or function*) near/5 stimulat*):ti,ab #50 NMES:ti,ab #51 FES:ti,ab #52 [mh ^"MUSCLE STRETCHING EXERCISES"] #53 "proprioceptive neuromuscular facilitation":ti,ab #54 PNF:ti,ab #55 ((desensiti* or "de-sensiti*" or hyposensiti* or "hypo-sensiti*" or hypersensiti* or "hyper-sensiti*") near/5 (therap* or program* or train* or technique* or strateg* or condition* or progress* or massag* or textur* or velvet or velcro or cloth* or moleskin* or "mole skin*" or towel* or touch* or immersi*)):ti,ab [mh ^SPLINTS]		
#47 #32 or #33 or #34 or #39 or #40 or #41 or #42 or #43 or #45 or #46 #48 [mh ^"ELECTRIC STIMULATION THERAPY"] #49 (electr* near/5 (nerve* or neuro* or muscl* or function*) near/5 stimulat*):ti,ab #50 NMES:ti,ab #51 FES:ti,ab #52 [mh ^"MUSCLE STRETCHING EXERCISES"] #53 "proprioceptive neuromuscular facilitation":ti,ab #54 PNF:ti,ab #55 ((desensiti* or "de-sensiti*" or hyposensiti* or "hypo-sensiti*" or hypersensiti* or "hyper-sensiti*") near/5 (therap* or program* or train* or technique* or strateg* or condition* or progress* or massag* or textur* or velvet or velcro or cloth* or moleskin* or "mole skin*" or towel* or touch* or immersi*)):ti,ab #56 [mh ^SPLINTS]	#46	
#48 [mh ^"ELECTRIC STIMULATION THERAPY"] #49 (electr* near/5 (nerve* or neuro* or muscl* or function*) near/5 stimulat*):ti,ab #50 NMES:ti,ab #51 FES:ti,ab #52 [mh ^"MUSCLE STRETCHING EXERCISES"] #53 "proprioceptive neuromuscular facilitation":ti,ab #54 PNF:ti,ab #55 ((desensiti* or "de-sensiti*" or hyposensiti* or "hypo-sensiti*" or hypersensiti* or "hyper-sensiti*") near/5 (therap* or program* or train* or technique* or strateg* or condition* or progress* or massag* or textur* or velvet or velcro or cloth* or moleskin* or "mole skin*" or towel* or touch* or immersi*)):ti,ab #56 [mh ^SPLINTS]	ш.а.च	
#49 (electr* near/5 (nerve* or neuro* or muscl* or function*) near/5 stimulat*):ti,ab #50 NMES:ti,ab #51 FES:ti,ab #52 [mh ^"MUSCLE STRETCHING EXERCISES"] #53 "proprioceptive neuromuscular facilitation":ti,ab #54 PNF:ti,ab #55 ((desensiti* or "de-sensiti*" or hyposensiti* or "hypo-sensiti*" or hypersensiti* or "hyper-sensiti*") near/5 (therap* or program* or train* or technique* or strateg* or condition* or progress* or massag* or textur* or velvet or velcro or cloth* or moleskin* or "mole skin*" or towel* or touch* or immersi*)):ti,ab #56 [mh ^SPLINTS]		
#50 NMES:ti,ab #51 FES:ti,ab #52 [mh ^"MUSCLE STRETCHING EXERCISES"] #53 "proprioceptive neuromuscular facilitation":ti,ab #54 PNF:ti,ab #55 ((desensiti* or "de-sensiti*" or hyposensiti* or "hypo-sensiti*" or hypersensiti* or "hyper-sensiti*") near/5 (therap* or program* or train* or technique* or strateg* or condition* or progress* or massag* or textur* or velvet or velcro or cloth* or moleskin* or "mole skin*" or towel* or touch* or immersi*)):ti,ab #56 [mh ^SPLINTS]		
#51 FES:ti,ab #52 [mh ^"MUSCLE STRETCHING EXERCISES"] #53 "proprioceptive neuromuscular facilitation":ti,ab #54 PNF:ti,ab #55 ((desensiti* or "de-sensiti*" or hyposensiti* or "hypo-sensiti*" or hypersensiti* or "hyper-sensiti*") near/5 (therap* or program* or train* or technique* or strateg* or condition* or progress* or massag* or textur* or velvet or velcro or cloth* or moleskin* or "mole skin*" or towel* or touch* or immersi*)):ti,ab #56 [mh ^SPLINTS]		, , ,
#52 [mh ^"MUSCLE STRETCHING EXERCISES"] #53 "proprioceptive neuromuscular facilitation":ti,ab #54 PNF:ti,ab #55 ((desensiti* or "de-sensiti*" or hyposensiti* or "hypo-sensiti*" or hypersensiti* or "hyper-sensiti*") near/5 (therap* or program* or train* or technique* or strateg* or condition* or progress* or massag* or textur* or velvet or velcro or cloth* or moleskin* or "mole skin*" or towel* or touch* or immersi*)):ti,ab #56 [mh ^SPLINTS]		, , , , , , , , , , , , , , , , , , ,
 "proprioceptive neuromuscular facilitation":ti,ab PNF:ti,ab ((desensiti* or "de-sensiti*" or hyposensiti* or "hypo-sensiti*" or hypersensiti* or "hyper-sensiti*") near/5 (therap* or program* or train* or technique* or strateg* or condition* or progress* or massag* or textur* or velvet or velcro or cloth* or moleskin* or "mole skin*" or towel* or touch* or immersi*)):ti,ab [mh ^SPLINTS] 		
#54 PNF:ti,ab ((desensiti* or "de-sensiti*" or hyposensiti* or "hypo-sensiti*" or hypersensiti* or "hyper-sensiti*") near/5 (therap* or program* or train* or technique* or strateg* or condition* or progress* or massag* or textur* or velvet or velcro or cloth* or moleskin* or "mole skin*" or towel* or touch* or immersi*)):ti,ab #56 [mh ^SPLINTS]		·
 #55 ((desensiti* or "de-sensiti*" or hyposensiti* or "hypo-sensiti* or hyporsensiti* or "hyporsensiti*") near/5 (therap* or program* or train* or technique* or strateg* or condition* or progress* or massag* or textur* or velvet or velcro or cloth* or moleskin* or "mole skin*" or towel* or touch* or immersi*)):ti,ab #56 [mh ^SPLINTS] 		• • •
program* or train* or technique* or strateg* or condition* or progress* or massag* or textur* or velvet or velcro or cloth* or moleskin* or "mole skin*" or towel* or touch* or immersi*)):ti,ab #56 [mh ^SPLINTS]		
	#55	program* or train* or technique* or strateg* or condition* or progress* or massag* or textur* or velvet or velcro or
#57 [mh ^"ORTHOTIC DEVICES"]	#56	[mh ^SPLINTS]
	#57	[mh ^"ORTHOTIC DEVICES"]
#58 splint*:ti,ab		splint*:ti,ab
#59 orthosis:ti,ab	#59	orthosis:ti,ab
#60 orthoses:ti,ab		
#61 orthotic*:ti,ab		•
#62 brace*:ti,ab		·
#63 [mh ^"MOTOR CORTEX"]		
#64 (remap* or "re-map*" or map* or reorgani* or "re-organi*" or organi*):ti,ab		
#65 #63 and #64		

Specific programmes and packages in nerve injury for people with complex rehabilitation needs after traumatic injury

	Consider
#	Searches (5 / 5 / 5 / 5 / 5 / 5 / 5 / 5 / 5 / 5
#66	((sens* or somato* or motor*) near/5 cort* near/5 (remap* or "re-map*" or map* or reorgani* or "re-organi*" or organi*)):ti,ab
#67	[mh ^"FAMILY THERAPY"]
#68	(famil* near/3 therap*):ti,ab
#69	(Compassion* near/3 mind* near/3 (therap* or train*)):ti,ab
#70	[mh ^"ACCEPTANCE AND COMMITMENT THERAPY"]
#71	(Accept* near/3 commit* near/3 (therap* or train*)):ti,ab
#72	[mh ^MINDFULNESS]
#73	Mindfulness:ti,ab
#74	(Visualization near/3 (therap* or train*)):ti,ab
#75	(Visualisation near/3 (therap* or train*)):ti,ab
#76	mentalization:ti,ab
#77	mentalisation:ti,ab
#78	[mh ^"RELAXATION THERAPY"]
#79	[mh ^"BREATHING EXERCISES"]
#80	((Relax* or progressive* or breath*) near/3 (therap* or train* or exercis*)):ti,ab
#81	(Mirror* near/3 (therap* or train* or feedback)):ti,ab
#82	[mh ^"COGNITIVE THERAPY"]
#83	(Cognit* near/3 behav* near/3 (therap* or train*)):ti,ab
#84	CBT:ti,ab
#85	[mh ^"EDUCATION"]
#86	[mh ^"SCHOOLS"]
#87	#85 or #86
#88	[mh ^"ADAPTATION, PHYSIOLOGICAL"]
#89	[mh ^ACCLIMATIZATION]
#90	[mh "ADAPTATION, PSYCHOLOGICAL"]
#91	[mh ^ERGONOMICS]
#92	[mh ^"EQUIPMENT DESIGN"]
#93	[mh ^"SELF-HELP DEVICES"]
#94	#88 or #89 or #90 or #91 or #92 or #93
#95	#87 and #94
#96	((education* or school*) near/5 (rehab* or support* or adjust* or adapt* or chang* or reintegrat* or re-integrat* or facilitat* or intervention* or equipment or ergonomic* or "assist* tech*")):ti,ab
#97	(return* near/3 (education* or school*)):ti,ab
#98	[mh ^"HYDROTHERAPY"]
#99	hydrotherap*:ti,ab
#100	[mh ^"PLAY THERAPY"]
#101	(play* near/3 therap*):ti,ab
#102	theraband*:ti,ab
#103	#48 or #49 or #50 or #51 or #52 or #53 or #54 or #55 or #56 or #57 or #58 or #59 or #60 or #61 or #62 or #65 or #66 or #67 or #68 or #69 or #70 or #71 or #72 or #73 or #74 or #75 or #76 or #77 or #78 or #79 or #80 or #81 or #82 or #83 or #84 or #95 or #96 or #97 or #98 or #99 or #100 or #101 or #102
#104	#47 and #103
#105	#31 and #104
#106	#31 and #104 with Publication Year from 1995 to 2019, in Trials
#107	#20 and #106

Appendix C – Clinical evidence study selection

Clinical study selection for:

- C.2a For adults with complex rehabilitation needs after traumatic injury that involves nerve injury, what specific rehabilitation programmes and packages are effective and acceptable?
- C.2b For children and young people with complex rehabilitation needs after traumatic injury that involves nerve injury, what specific rehabilitation programmes and packages are effective and acceptable?

A combined update search was conducted for both review questions.

Figure 1: Study selection flow chart: Adults

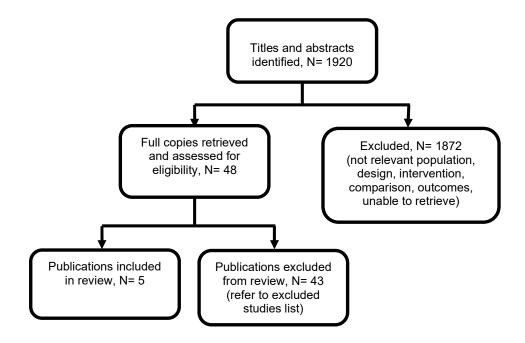
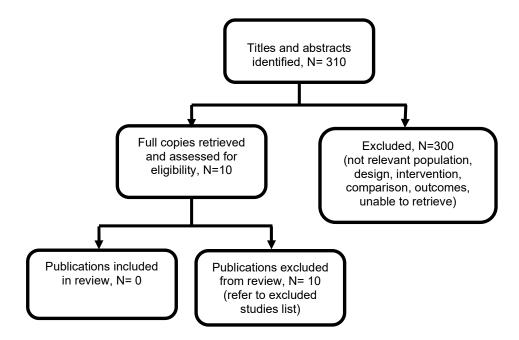


Figure 2: Study selection flow chart: Children and young people



Appendix D – Clinical evidence tables

Clinical evidence tables for review question: C.2a For adults with complex rehabilitation needs after traumatic injury that involves nerve injury, what specific rehabilitation programmes and packages are effective and acceptable?

Table 6: Clinical evidence tables

Full citation Hsu HY, Chen PT, Kuan TS, Yang HC, Shieh SJ, Kuo LC. A Touch- Observation and Task-Based Mirror Therapy Protocol to Therapy Protocol to Sample size N=12 (randomised) Mirror therapy: 6 Classical sensory re-education (CSR): 6 N=11 (analysed) Mirror therapy: 6 CSR: 5 Interventions Touch-observation and task-based mirror therapy: 2 stage program "conducted before the hand reaches a pressure threshold of 4.31 on the CSR: 5 Interventions Touch-observation and task-based mirror therapy: 2 stage program "conducted before the hand reaches a pressure threshold of 4.31 on the CSR: 5 Mirror therapy: 9.2 (2.7)	Limitations Quality ateral pin assessment: Risk
Sensorimotor Control and Functional Capability of Hands for Patients With Peripheral Nerve Injury, The American journal of occupational therapy : official publication of the American Occupational Therapy Association, 73, 7302205020p1-730 2205020p10, 2019 Control and Functional (SD)]: Mirror therapy: 35.7 (9.3) CSR: 39 (12.4) Gender (M/F): Mirror therapy: 35.7 (9.3) CSR: 39 (12.4) Gender (M/F): Mirror therapy: 01: after nerve repair and consisted of 15 mins of touch-based mirror therapy 3 times a week. Stage 2 initiated after week 4 after nerve repair and consisted of 5 mins of touch-based mirror therapy 3 times a week. Stage 2 initiated after week 4 after nerve repair and consisted of 5 mins of touch-based mirror therapy 3 times a week. Stage 2 initiated after week 4 after nerve repair and consisted of 5 mins of touch-based mirror therapy 3 times a week. Stage 2 initiated after week 4 after nerve repair and consisted of 5 mins of task-based mirror therapy 3 times a week. Stage 2 initiated after week 4 after nerve repair and consisted of 5 mins of task-based mirror therapy 3 times a week. Stage 15-min sof task-based mirror therapy 3 times a week. Each 15-min session of mirror therapy 3 times a week. Each 15-min session of mirror therapy a times a week. Each 15-min session of mirror therapy was followed by 20 min of regular hand therapy (based on the protocol in the protocol in the protocol in the protocoli in the protective phase) and	of bias assessed using revised Cochrane risk of bias tool (RoB 2) Domain 1: Risk of bias arising from the randomization process 1.1 Was the allocation sequence random? NI – Study described as randomised, but not information about generation of randomisation sequence. 1.2 Was the allocation sequence concealed until participants were

Study details	Participants	Interventions	Outcomes and Results	Comments
Ref Id	avulsion: 1	physiotherapy, for 12	mean (SD), higher is better):	assigned to
1129751	 CSR (n): Guillotine: 	weeks. "After the	Pre-treatment:	interventions? Y -
	1; crush: 4; avulsion: 0	affected hand regains	Mirror therapy: 14.3 (9.2)	Sealed opaque
Country/ies where	, ,	protective sensation	CSR: 21.3 (7.2)	envelopes
the study was	recruitment in weeks	(reaching a pressure	Immediately after treatment:	1.3 Did baseline
carried out	[Mean (SD)]:	threshold of 4.31 on the	Mirror therapy: 21.4 (10.7)	differences
Taiwan	Mirror therapy: 8.2	SWM test), the	CSR: 20.7 (6.8)	between
0	(4.8)	experimental program is	12 weeks after end of treatment:	intervention groups
Study type	• CSR: 8 (5.1)	replaced with a	Mirror therapy: 25.5 (11.1)	suggest a problem
RCT		discriminative sensory	CSR: 23.1 (7.6)	with the randomization
Aim of the study	Inclusion criteria	reeducation program,	Minnesota Manual Dexterity test (measure used:	process? PN
"To investigate the	"patients with nerve	with the training involving	placing; mean seconds (SD), lower is better):	Risk-of-bias
effects of touch-	repair who experienced	texture recognition,	Pre-treatment:	judgement: Some
observation and	one of the following five	geometric discrimination,	Mirror therapy: 157.2 (47.1)	concerns
task-based mirror	injuries: (1) median or	and object manipulation."	CSR: 163.3 (53.7)	Domain 2: Risk of
therapy on the	ulnar nerve injury, (2) a	(p. 3).	Immediately after treatment:	bias due to
sensorimotor	combination of nerve and	Classical sensory re-	Mirror therapy: 128.7 (16.3)	deviations from
outcomes of	tendon or vascular injury,	education (CSR):	CSR: 139.2 (42.8)	the intended
patients with nerve	(3) injury sites between	Before the return of	12 weeks after end of treatment:	interventions
repair." (p. 1)	the level of midpalm and	protective sensation,	Mirror therapy: 110.7 (15.5)	(effect of
	elbow, (4) Class 3 injury	each treatment session	CSR: 133.2 (36.7)	assignment to
Study dates	type (neurotmesis type)	consisted of classical		intervention)
2014-2015	under Seddon's (1942)		Minnesota Manual Dexterity test (measure used:	2.1. Were
	classification, and (5)	` ,	turning; mean seconds (SD), lower is better):	participants aware
Source of funding	lacking or impaired	sensory re-education,	Pre-treatment:	of their assigned
"This work was	sensation of the hand." (p.	exercise for re-educating	Mirror therapy: 130.7 (36.1)	intervention during
financially	2)	the perception of	CSR: 113 (37)	the trial? PY
supported by the Medical Device		constant pressure or	Immediately after treatment:	2.2. Were carers
Innovation Center,	Exclusion criteria	moving touch across a	Mirror therapy: 116.2 (24.8) CSR: 106 (42.2)	and people delivering the
National Cheng	Patients with "deficits in	specific area, and exercise	12 weeks after end of treatment:	interventions aware
Kung University,	cognition or language	for reeducating precision	Mirror therapy: 97.2 (14.6)	of participants'
from the Featured	comprehension and	pinch force control) + 20	CSR: 101.5 (38.3)	assigned
Areas Research	severe limitations in	min regular hand	0014. 101.0 (00.0)	intervention during
Center Program	the range of motion of the	therapy + 20 min	The study authors report that the differences between	the trial? Y

Study details	Participants	Interventions	Outcomes and Results	Comments
within the framework of the Higher Education Sprout Project by the Ministry of Education in Taiwan. This work was also supported by Ministry of Science and Technology Grant 103-2314-B-384- 005." (p. 10)	upper limbs." (p. 2)	physiotherapy. Patients received 3 sessions a week for 12 weeks. As per the mirror therapy, once protective sensation returned, the discriminative sensory re-education program was begun. • All participants received scar management, stretching blocking exercise, and muscle strengthening protocols as home programs. "visually guided objectmanipulation tasks were carried out as a homebased sensorimotor reeducation (p. 3).	pre-treatment and after treatment or between pre- treatment and 12 weeks after treatment end are different between the groups. However, these differences appear to be due to baseline/pre-treatment differences between the groups, rather than differences pertaining to the treatments per se. We have therefore only analysed the data from end of treatment and 12 weeks after end of treatment.	2.3. If Y/PY/NI to 2.1 or 2.2: Were there deviations from the intended intervention that arose because of the experimental context? NI 2.4. If Y/PY to 2.3: Were these deviations from intended intervention balanced between groups? NA 2.5 If N/PN/NI to 2.4: Were these deviations likely to have affected the outcome? NA 2.6 Was an appropriate analysis used to estimate the effect of assignment to intervention? PY 2.7 If N/PN/NI to 2.6: Was there potential for a substantial impact (on the result) of the failure to analyse participants in the group to which they were randomized?

Study details	Participants	Interventions	Outcomes and Results	Comments
				NA Risk-of-bias judgement: Some concerns Domain 3: Missing outcome data 3.1 Were data for this outcome available for all, or nearly all, participants randomized? PY – data available for 11/12. 3.2 If N/PN/NI to 3.1: Is there evidence that the result was not biased by missing outcome data? NI (although data only missing for 1 participants, that is still a substantial proportion given the low total N) 3.3 If N/PN to 3.2: Could missingness in the outcome depend on its true value? NI 3.4 If Y/PY/NI to 3.3: Is it likely that missingness in the outcome depended

Study details	Participants	Interventions	Outcomes and Results	Comments
				on its true value? NI Risk-of-bias judgement: Some concerns Domain 4: Risk of bias in measurement of the outcome 4.1 Was the method of measuring the outcome inappropriate? N 4.2 Could measurement or ascertainment of the outcome have differed between intervention groups? N 4.3 If N/PN/NI to 4.1 and 4.2: Were outcome assessors aware of the intervention received by study participants? N 4.4 If Y/PY/NI to 4.3: Could assessment of the outcome have been influenced by knowledge of intervention received? NA

Study details	Participants	Interventions	Outcomes and Results	Comments
				4.5 If Y/PY/NI to 4.4: Is it likely that assessment of the outcome was influenced by knowledge of intervention received? NA Risk-of-bias judgement: Low risk Domain 5: Risk of bias in selection of the reported result 5.1 Were the data that produced this result analysed in accordance with a pre-specified analysis plan that was finalized before unblinded outcome data were available for analysis? NI Is the numerical result being assessed likely to have been selected, on the basis of the results, from 5.2 multiple outcome measurements

Study details	Participants	Interventions	Outcomes and	Result	s					Comments
										(e.g. scales, definitions, time points) within the outcome domain? NI 5.3 multiple analyses of the data? NI Risk-of-bias judgement Some concerns Overall risk of bias Risk-of-bias judgement: High risk Other information: None
Full citation Paula, Mayara H.,	Sample size N=32 (randomised)	Interventions	Results at 3 months after ne	erve renai	r/surgery	,				Limitations Quality
Barbosa, Rafael I.,	• Intervention: 16	 "Mirror therapy group: early sensory re- 	at 5 months after no	•						assessment: Risk
Marcolino,	• control: 16	education program"	OUTCOME		VENTIO		Contro			of bias assessed
· ·		(initiated in the 1st	MEASURE	MEA N	SD	N	Mea n	SD	N	using revised
Valeria M. C.,	• Intervention: 9	postoperative week). A	Critical (None)	111	l				1	Cochrane risk of
		mirror was placed in	Important							
		front of the patient on a table so that the	Changes in mobility: Rosen score	1.68	0.50	11	1.65	0.52	9	bias tool (RoB 2)Domain 1: Risk of bias arising
re-education of the hand after peripheral nerve Age in years [Mean (SD)]: Intervention=24.3 (4.8)	reflected image of the healthy hand looked as	Upper limb function: DASH questionnaire	24.2 5	19.3 8	11	38.6 2	27.6 6	9	from the randomization	
		if it were the injured	at 6 months after ne	rve repai	r/surgerv					process
repair based on	• Control= 29.6 (12.2)	hand. Tactile stimuli	OUTCOME	INTER	VENTIO	N	Contro			1.1 Was the
mirror therapy: a	Gender (M/F):	with several textures	MEASURE	MEA N	SD	N	Mea n	SD	N	allocation
randomized	• Intervention (n): 5/4;	and shapes,	Critical (None)							sequence random?
controlled trial,	• Control (n): 9/3	manipulation of small	Important							Y - Randomization

Study details	Participants	Interventions	Outcomes and	Result	ts					Comments
Brazilian journal of physical therapy,	Injured Nerve: • Intervention (n) -	objects, and active motion on the uninjured	Changes in mobility: Rosen score	1.96	0.56	11	1.51	0.62	9	was based on a sequence of
20, 58-65, 2016	Median: 5; Ulnar: 3; Combined: 2; Other: 0	hand was performed for 30 minutes a day, 3	Upper limb function: DASH questionnaire	20.3	17.6 8	11	27.8 4	23.3 5	9	random numbers generated by Excel
Ref Id 948706 Country/ies where the study was carried out	 Control (n)- Median: 3; Ulnar: 5; Combined: 2; Other: 0 Mechanism of injury: Intervention (n) - Glass 8; Saw/knife: 0; 	times a week, to give the brain the visual illusion of the injured hand. After the cast removal, the procedure was performed	quostomano							1.2 Was the allocation sequence concealed until participants were enrolled and
Brazil	Traffic accident 1; Other: 0	bilaterally. Standard mirror training was								assigned to interventions? Y -
Study type RCT	Control (n)- Glass 9; Saw/knife: 2; Traffic	performed at home every single day, 30 minutes a day.								Sequentially numbered opaque envelopes
Aim of the study This RCT was	accident 0; Other: 0 Inclusion criteria	"Classic sensory re- education group":								1.3 Did baseline differences
aimed to compare the effectiveness of two interventions,	Participants had to be: 1) at least 18 years old; 2) submitted to primary	sensory re-education was initiated only 3 months after nerve								between intervention groups suggest a problem with the
an early re- education program using mirror therapy compared	repair of the median or ulnar nerves with or without flexor tendon	repair to the injured hand when protective sensation returned according to the								randomization process? <u>PY</u> Risk-of-bias
to a late classic sensory program,	repair and 3) were referred to the study through the Hand	Semmes Weinstein monofilament test and								judgement: Some concerns
for hand nerve repair after injury	Surgery Service of a university hospital	up to 5 months after surgery. This was performed in the same								 Domain 2: Risk of bias due to deviations from
• Publication date: 2016 • Recruitment: 20		manner by tactile stimuli with several textures and shapes in a progressive and								the intended interventions (effect of assignment to
09 to 2011 Source of funding	diseases related to the peripheral or central	discriminative way, adding the manipulation of small objects, all								intervention) 2.1. Were participants aware

Study details	Participants	Interventions	Outcomes and Results	Comments
Fundação de Apoio ao Ensino, Pesquisa e Assistência (FAEPA) of Hospital das Clínicas, Faculdade de Medicina de Ribeirão Preto da Universidade de São Paulo (HCFMRP-USP), and Conselho Nacional de Desenvolvimento Científico e Tecnológico (CNPq), Brazil	nervous system.	included in a similar home program. • All participants received a patient education booklet adapted from the manual "Sensory reeducation" after nerve repair by Birgitta Rosén of Lund University, Sweden. • Follow-up: 3-6 months after nerve repair/surgery		of their assigned intervention during the trial? NI 2.2. Were carers and people delivering the interventions aware of participants' assigned intervention during the trial? NI 2.3. If Y/PY/NI to 2.1 or 2.2: Were there deviations from the intended intervention that arose because of the experimental context? PN 2.4. If Y/PY to 2.3: Were these deviations from intended intervention balanced between groups? NA 2.5 If N/PN/NI to 2.4: Were these deviations likely to have affected the outcome? NA 2.6 Was an appropriate analysis used to estimate the effect of assignment to

Study details	Participants	Interventions	Outcomes and Results	Comments
				intervention? Y 2.7 If N/PN/NI to 2.6: Was there potential for a substantial impact (on the result) of the failure to analyse participants in the group to which they were randomized? NA Risk-of-bias judgement: Low risk • Domain 3: Missing outcome data 3.1 Were data for this outcome available for all, or nearly all, participants randomized? N - Likely attrition bias due to amount of incomplete outcome data [20 out 32 patients completed the study]: at 6 month follow-up, assessments were 68% in the mirror therapy group and 56% of the control

Study details	Participants	Interventions	Outcomes and Results	Comments
				group 3.2 If N/PN/NI to 3.1: Is there evidence that the result was not biased by missing outcome data? N - The relatively high loss to follow up and absence of intention-to-treat analysis were likely to overestimate results 3.3 If N/PN to 3.2: Could missingness in the outcome depend on its true value? NI 3.4 If Y/PY/NI to 3.3: Is it likely that missingness in the outcome depended on its true value? NI Risk-of-bias judgement: High risk • Domain 4: Risk of bias in measurement of the outcome 4.1 Was the method of measuring the outcome

Study details	Participants	Interventions	Outcomes and Results	Comments
				inappropriate? N 4.2 Could measurement or ascertainment of the outcome have differed between intervention groups? N 4.3 If N/PN/NI to 4.1 and 4.2: Were outcome assessors aware of the intervention received by study participants? PN 4.4 If Y/PY/NI to 4.3: Could assessment of the outcome have been influenced by knowledge of intervention received? NA 4.5 If Y/PY/NI to 4.4: Is it likely that assessment of the outcome was influenced by knowledge of intervention received? NA 4.5 If Y/PY/NI to 4.4: Is it likely that assessment of the outcome was influenced by knowledge of intervention received? NA Risk-of-bias judgement: Low risk • Domain 5: Risk of bias in

Study details	Participants	Interventions	Outcomes and Results	Comments
				selection of the reported result 5.1 Were the data that produced this result analysed in accordance with a pre-specified analysis plan that was finalized before unblinded outcome data were available for analysis? NI Is the numerical result being assessed likely to have been selected, on the basis of the results, from 5.2 multiple outcome measurements (e.g. scales, definitions, time points) within the outcome domain? NI 5.3 multiple analyses of the data? NI Risk-of-bias judgement Some concerns Overall risk of bias

Study details	Participants	Interventions	Outcomes and Results	Comments
				Risk-of-bias judgement: High risk
				Other information: None
Piccinini G, Cuccagna C, Caliandro P, Coraci D, Germanotta M, Pecchioli C, Padua, L. Efficacy of electrical stimulation of denervated muscle:	 ES: 38 Sham: 38 N=38/76 (analysed) ES: 38 Sham: 38 Characteristics Age in years [Mean (SD)]: ES/sham (same patients): 37 (21) Gender (M/F): ES/sham (same patients) (n): 21/17 Injured Nerve: ES/sham (same patients) (n) - Peronial: 23; ulnar: 9; radial: 3; femoral: 2; tibial: 1 Muscles treated: ES (n) – I dorsal interosseous: 3; abducti digiti minimi: 6; extensor digitorum 	Interventions Each patient received real electrical stimulation (ES) to one muscle and sham ES to another muscle innervated by the same injured nerve. Which muscle received which treatment was randomly determined. • ES treatment: Triangular-rectangular stimuli of 150 ms duration, 1 Hz frequency, intensity 0.5 mA above lowest frequency for muscle contraction. • Sham ES treatment: Same parameters as ES, but intensity was very low, corresponding to perceptual threshold of patient. Intensity of 1 mA used if stimulated area lacked sensation. All participants: Traditional "rehabilitation	Upper limb function Segmental strength of targeted muscles (measured by MRC scale; mean (SD)): Change at end of treatment from baseline (N=36): ES: 0.9 (1.1) Sham: 0.9 (1.2) Change at 3 months after end of treatment from baseline (N=26): ES: 1.1 (1.4) Sham: 1.2 (1.5) Change at 3 months after end of treatment from end of treatment (N=26): ES: 0.3 (0.6) Sham: 0.3 (0.6) Segmental strength of targeted muscles (measured by dynamometry) Change at end of treatment from baseline (N=36): ES: 9.1 (12.3) Sham: 8.1 (16) Change at 3 months after end of treatment from baseline (N=26): ES: 20.6 (34.5) Sham: 16 (25.2) Change at 3 months after end of treatment from end of treatment (N=26): ES: 11.1 (32.9) Sham: 7.7 (20.5)	1.1 Was the allocation sequence random? Y - Randomisation done by a randomizer centre that appeared to be different to the treating institutions 1.2 Was the allocation sequence concealed until
Aim of the study	cummunis: 1;	Traditional "rehabilitation		Kandomisation

Study details	Participants	Interventions	Outcomes and Results	Comments
"to investigate the efficacy of electrical stimulation of denervated muscle (ESDM) on recovery of patients with peripheral nerve injuries." (p. 773) Study dates Not reported Source of funding "The study was funded by Ministero della Salute (RF-FCG-2006-369322), Italy" (p. 773)	brachioradialis: 2; vastus lateralis: 2; vastus medialis: 0; biceps femoris: 1; Gastrocnemius: 0; tibialis anterior: 9; peroneus longus: 14. • Sham (n) – I dorsal interosseous: 6; abducti digiti minimi: 3; extensor digitorum cummunis: 2; brachioradialis: 1; vastus lateralis: 0; vastus medialis: 2; biceps femoris: 0; Gastrocnemius: 1; tibialis anterior: 14; peroneus longus: 9. Mechanism of injury: • ES/sham (same patients) (n) – Road trauma: 9; domestic accident: 3; work accident: 1; other: 25 Mean time since injury (SD): • ES/sham (same patients): 6.6 (8) months. Inclusion criteria Participants with "traumatic nerve axonal injury with clinical impairment of two	protocol of equal duration as appropriate for the level of strength of the targeted muscles, measured with the MRC scale (p. 774): - MRC scores 0-1: Exercises "to maintain residual muscle tone and trophism, exercises to prevent capsular and tendons retractions, postural exercises, and orthotic management." (p. 774) - MRC score ≥2: Exercises "for recruitment of larger synergistic muscles, accurate active muscle control, and reduction of compensation, neuromuscular synergy control, prevention of capsular and tendon retractions, and muscle strengthening and active mobilization." (p. 774) Treatment delivered in 90 min sessions, 3 times a week for 3 months to a total of 36 sessions. Each session consisted of 45 mins ES and sham ES	Number of sites with fibrillation potentials (out of 10 needle insertion points for each muscle) Change at end of treatment from baseline (N=31): ES: -2.2 (3.2) Sham: -2.2 (3.5) Change at 3 months after end of treatment from baseline (N=24): ES: -3.9 (4.1) Sham: -3.8 (4.1) Change at 3 months after end of treatment from end of treatment (N=24): ES: -2 (3) Sham: -1.1 (2.8)	communicated "directly to physiotherapist at each study center, so that the physician responsible for clinical and neurophysiological examinations was blinded to the type of treatment delivered" (p. 774) 1.3 Did baseline differences between intervention groups suggest a problem with the randomization process? PN Risk-of-bias judgement: Low risk Domain 2: Risk of bias due to deviations from the intended interventions (effect of assignment to intervention) 2.1. Were participants aware of their assigned intervention during

Study details	Participants	Interventions	Outcomes and Results	Comments
	muscles innervated by the affected nerve and complete or partial muscle denervation detected by neurophysiologic examination (presence of fibrillation potentials and/or positive sharp waves)." (p. 774) Exclusion criteria "conduction block, neurotmesis, and concurrent diseases affecting the peripheral nervous system." (p. 774)	simultaneously and 45 mins traditional rehabilitation. Each ES and sham ES session consisted of 3 10-min stimulation sequences with 5 mins in between.		the trial? PN 2.2. Were carers and people delivering the interventions aware of participants' assigned intervention during the trial? Y 2.3. If Y/PY/NI to 2.1 or 2.2: Were there deviations from the intended intervention that arose because of the experimental context? NI 2.4. If Y/PY to 2.3: Were these deviations from intended intervention balanced between groups? NA 2.5 If N/PN/NI to 2.4: Were these deviations likely to have affected the outcome? NA 2.6 Was an appropriate analysis used to estimate the effect of assignment to intervention? Y 2.7 If N/PN/NI to

Study details	Participants	Interventions	Outcomes and Results	Comments
				2.6: Was there potential for a substantial impact (on the result) of the failure to analyse participants in the group to which they were randomized? NA Risk-of-bias judgement: Low risk Domain 3: Missing outcome data 3.1 Were data for this outcome available for all, or nearly all, participants randomized? Na-Likely attrition bias due to amount of incomplete outcome data [going from data available for 36/38 patients to data analysed for 24/38. 3.2 If N/PN/NI to 3.1: Is there evidence that the result was not biased by missing outcome data? N -

Study details Participa	ints Interventions	Outcomes and Results	Comments
			The relatively high loss to follow up and absence of intention-to-treat analysis were likely to overestimate results 3.3 If N/PN to 3.2: Could missingness in the outcome depend on its true value? NI 3.4 If Y/PY/NI to 3.3: Is it likely that missingness in the outcome depended on its true value? NI Risk-of-bias judgement: High risk for outcomes reported at 3 months after completion of treatment, some concerns for the rest Domain 4: Risk of bias in measurement of the outcome 4.1 Was the method of measuring the outcome inappropriate? N

Study details	Participants	Interventions	Outcomes and Results	Comments
				4.2 Could measurement or ascertainment of the outcome have differed between intervention groups? N 4.3 If N/PN/NI to 4.1 and 4.2: Were outcome assessors aware of the intervention received by study participants? N 4.4 If Y/PY/NI to 4.3: Could assessment of the outcome have been influenced by knowledge of intervention received? NA 4.5 If Y/PY/NI to 4.4: Is it likely that assessment of the outcome was influenced by knowledge of intervention received? NA Risk-of-bias judgement: Low risk Domain 5: Risk of bias in selection of the reported

Study details	Participants	Interventions	Outcomes and Results	Comments
				result 5.1 Were the data that produced this result analysed in accordance with a pre-specified analysis plan that was finalized before unblinded outcome data were available for analysis? NI Is the numerical result being assessed likely to have been selected, on the basis of the results, from 5.2 multiple outcome measurements (e.g. scales, definitions, time points) within the outcome domain? NI 5.3 multiple analyses of the data? NI Risk-of-bias judgement Some concerns Overall risk of bias Risk-of-bias

Study details	Participants	Interventions	Outcomes a	and Res	ults					Comments
										judgement: High risk for outcomes reported at 3 months after completion of treatment, some concerns for the rest Other information: None
Full citation	Sample size	Interventions	Results							Limitations
Rosen, B.,	N=37 (randomised)	 "Home-based training 	at 3 months af			ery				Quality
Vikstrom, P., Turner, S.,	Vikstrom, P., • Intervention: 19 group" It co	group" It consisted of mirror visual feedback	OUTCOME MEASURE	MEAN	SD	N	Mea n	SD	N	assessment: Risk of bias assessed
McGrouther, D. A.,	N=27 (analysed)	(MVF)-training and the	Critical (None)							using revised
Selles, R. W.,	Intervention: 14	observation of touch	Important Changes in	0.05	0.12	15	0	0	14	Cochrane risk of
Schreuders, T. A. R., Bjorkman, A.,	• control: 13	combined with the general post-operative	mobility:							bias tool (RoB 2) • Domain 1: Risk
Enhanced early	Characteristics	regime. Patients were	discriminativ e touch							of bias arising
sensory outcome	Age in years [Median	provided with oral and	[shape texture							from the
after nerve repair	(range)]:	written instructions on	identification							randomization
as a result of	• Intervention= 40 (19–	the exercises to be	test, part of the Rosen							process
immediate post-	63)	done at home 4–5 times	score]							1.1 Was the
operative re- learning: a	• Control= 41 (18–69)	a day in brief periods	at 6 months af	ter nerve re		ery	Contro	J		allocation
randomized	Gender (M/F):	(maximum 10 min). Observation of touch	OUTCOME MEASURE	MEAN	SD	N	Mea	SD	N	sequence random? Y - Randomization
controlled trial, The	• Intervention (n): 6/9;	was implemented by	Critical				n			with a block size of
Journal of hand	 Control (n): 14/0 Injured Nerve: 	synchronous touch of	(None)							eight per centre
surgery, European	• Intervention (n) -	both hands, including	Important Changes in	0.19	0.23	14	0.03	0.07	13	was applied
volume, 40, 598-	Median: 3; Ulnar: 12;	the areas without	mobility:	0.13	0.25	'-	0.00	0.07	13	1.2 Was the
606, 2015	Combined: 0; Other: 0	sensibility.	discriminativ e touch							allocation
Ref Id	• Control (n)- Median: 6;	 "General post-operative therapy group": During 	[shape							sequence concealed until
948830	Ulnar: 8; Combined: 0;	the immobilization	texture identification							participants were
	Other: 1									1

Study details	Participants	Interventions	Outcomes and Results	Comments
Country/ies where the study was carried out Sweden, The Netherlands, UK Study type RCT Aim of the study This multicentre RCT was aimed to compare the effectiveness of two interventions, an early sensory and motor re-learning using mirror visual feedback and observation of touch starting the first week after surgery compared to a late re-learning (starting when reinnervation could be detected), for patients with a median or ulnar nerve injury Study dates Recruitment: 20 06 to 2011	Glass 11; Saw/knife: 3; Traffic accident 0; Other: 1 • Control (n)- Glass 7; Saw/knife: 3; Traffic accident: 3; Other: 1 • Inclusion criteria 1) 18 to 70 years patients; 2) with acute complete median or ulnar nerve transections	period, a standard postoperative regime was followed to protect the repair site. Wound care, active range of motion exercises, grasping, fine manipulative exercises and prevention of contracture from paralysed muscles by splinting were started after the immobilization period or when appropriate for the injury. All patients were given information about hyperaesthesia and cold sensitivity. Desensitization exercises and advice about how to deal with cold sensitivity were provided when necessary."	test, part of the Rosen score]	enrolled and assigned to interventions? Y - Sequentially numbered opaque envelopes 1.3 Did baseline differences between intervention groups suggest a problem with the randomization process? PY Risk-of-bias judgement: Some concerns • Domain 2: Risk of bias due to deviations from the intended interventions (effect of assignment to intervention) 2.1. Were participants aware of their assigned intervention during the trial? N 2.2. Were carers and people delivering the interventions aware of participants' assigned

Study details	Participants	Interventions	Outcomes and Results	Comments
Source of funding Swedish Research Council, (Medicine), the Faculty of Medicine, Lund University, Skåne University Hospital, the Trustfonds Rotterdam	communication			intervention during the trial? Y 2.3. If Y/PY/NI to 2.1 or 2.2: Were there deviations from the intended intervention that arose because of the experimental context? PN 2.4. If Y/PY to 2.3: Were these deviations from intended intervention balanced between groups? NA 2.5 If N/PN/NI to 2.4: Were these deviations likely to have affected the outcome? NA 2.6 Was an appropriate analysis used to estimate the effect of assignment to intervention? Y 2.7 If N/PN/NI to 2.6: Was there potential for a substantial impact (on the result) of the failure to analyse participants in the

Study details	Participants	Interventions	Outcomes and Results	Comments
				group to which they were randomized? NA Risk-of-bias judgement: Low risk • Domain 3: Missing outcome data 3.1 Were data for this outcome available for all, or nearly all, participants randomized? N - Likely attrition bias due to amount of incomplete outcome data [10 out 37 patients completed the study]: at 6 month follow-up, assessments were 74% in the intervention group and 72% of the control group 3.2 If N/PN/NI to 3.1: Is there evidence that the result was not biased by missing outcome data? N - The relatively high loss to follow up

Study details	Participants	Interventions	Outcomes and Results	Comments
Study details	Participants	Interventions	Outcomes and Results	and absence of intention-to-treat analysis were likely to overestimate results. 3.3 If N/PN to 3.2: Could missingness in the outcome depend on its true value? NI 3.4 If Y/PY/NI to 3.3: Is it likely that missingness in the outcome depended on its true value? NI Risk-of-bias judgement: High risk • Domain 4: Risk of bias in measurement of the outcome 4.1 Was the method of measuring the outcome inappropriate? Note the outcome inappropriate? Note the outcome inappropriate? Note the outcome inappropriate? Note the outcome have differed between intervention
				groups? N 4.3 If N/PN/NI to

Study details	Participants	Interventions	Outcomes and Results	Comments
				4.1 and 4.2: Were outcome assessors aware of the intervention received by study participants? Y 4.4 If Y/PY/NI to 4.3: Could assessment of the outcome have been influenced by knowledge of intervention received? PN 4.5 If Y/PY/NI to 4.4: Is it likely that assessment of the outcome was influenced by knowledge of intervention received? NA Risk-of-bias judgement: Low risk • Domain 5: Risk of bias in selection of the reported result 5.1 Were the data that produced this result analysed in accordance with a pre-specified analysis plan that was finalized

Study details	Participants	Interventions	Outcomes and Results	Comments
				before unblinded outcome data were available for analysis? NI Is the numerical result being assessed likely to have been selected, on the basis of the results, from 5.2 multiple outcome measurements (e.g. scales, definitions, time points) within the outcome domain? NI 5.3 multiple analyses of the data? NI Risk-of-bias judgement Some concerns Overall risk of bias judgement: High risk
Full citation Rostami, Hamid Reza, Akbarfahimi, Malahat, Hassani	Sample size N=36 (randomised) • Intervention (1): 12 • Intervention (2): 12	Interventions • INTERVENTION 1"Occupation-based group": The intervention	Results at 1 month after from intervention completition OUTCOME INTERVENTI MEASURE ON 1- Control	Limitations Quality assessment: Risk of bias assessed

Study details	Participants	Interventions	Outcomes and	Outcomes and Results					Comments	
Mehraban, Afsoon, Akbarinia, Ali Reza,	• control: 12 N=36 (analysed)	protocol consisted of three hours of intensive			ipation d group					using revised Cochrane risk of
Samani, Susan, Occupation-based intervention versus	Intervention (1): 12Intervention (2): 12control: 12	hand training on even days of the week for four weeks, in		ME AN	95 %C	N	Me an	95 %C	N	bias tool (RoB 2)Domain 1: Risk of bias arising
rote exercise in	Characteristics	association with the	Critical			<u> </u>				from the
induced movement therapy for patients with median and ulnar nerve injuries: a randomized controlled trial, Clinical	Age in years [Mean (SD)]: • Intervention (1)= 31,0 (8,0); • Intervention (2)= 39,0 (10.0); • Control= 34,0 (6,0) Gender (M/F):	immobilisation of the healthy hand during therapy and during the 6 hours of top hand use at home by a resting splint which restricted wrist and fingers movements. The	Changes in activity of daily living: Canadian occupational performance measure-Performance	7.2	[6.6 - 7.7]	1 2	3.6	[3.0 - 4.2]	12	randomization process 1.1 Was the allocation sequence random? NI 1.2 Was the allocation
rehabilitation, 31, 1087-1097, 2017 Ref Id 948834 Country/ies where	 Intervention 1 (n): 8/4; Intervention 2 (n): 9/3; Control (n): 8/2 Injured Nerve: Intervention 1 (n) - Median: 4; Ulnar: 2; Combined: 6; Other: 	occupational therapist that implemented intervention programs for all participants was informed just about the top occupational priorities in this group	Patient acceptability: Canadian occupational performance measure- Satisfaction	6.9	[6.5 - 7.3]	1 2	3.2	[2.7 - 3.7]	12	sequence concealed until participants were enrolled and assigned to interventions? Y 1.3 Did baseline
the study was carried out	0;	based on Canadian occupational	Important	1				ı		differences
Iran Study type	 Intervention 2 (n) - Median: 4; Ulnar: 3; Combined: 5; Other: 0 	performance measure. Occupational therapist and participants	Changes in mobility: Box & Block test	10. 1	[9.2 - 11. 0]	1 2	3.2	[2.2 - 4.2]	12	between intervention groups suggest a problem with the
Aim of the study This RCT was aimed to compare	 Control (n)- Median: 3; Ulnar: 2; Combined: 5; Other: 2 Mechanism of injury: N/R. It is only stated 	together. All preparatory treatment techniques such as stretching or strengthening, if required, were	Upper limb function: DASH questionnaire	19. 6	[15. 8– 23. 3]	1 2	53. 9	[49. 8– 58]	12	randomization process? <u>PY</u> Risk-of-bias judgement: Some
the effectiveness of	"Etiologies of nerve	integrated into the	at 1 month afte				n com	oletion		concernsDomain 2: Risk
three interventions, an occupation- based group, rote exercise-based	injury included bone fractures, motor vehicle accidents, laceration by sharp	therapeutic occupations. • INTERVENTION 2 "Rote exercise-based	OUTCOME MEASURE	ON 2	RVEN 2- Rote cise- d group		Cont	rol		of bias due to deviations from the intended interventions

Study details	Participants	Interventions	Outcomes and	Resul	ts					Comments
group and a control group, in patients with median and	tools such as knife and etc."	group": The training hours and immobilisation period		ME AN	95 %C I	N	Me an	95 %C I	N	(effect of assignment to intervention)
ulnar nerve injuries.	Inclusion criteria	were same as	Critical						•	2.1. Were
Study dates • Publication date: 2017 • Recruitment: N/ R Source of funding	Patients with: 1) a first unilateral median, ulnar, or combined nerve injury and repair at forearm or lower levels, (2) time since injury and repair at least six months; (3) functional	occupation-based group except performing intervention in odd days of the week. Occupational therapist knew nothing about the interests and occupational priorities of	Changes in activity of daily living: Canadian occupational performance measure-Performance	4.9	[4.4 - 5.5]	1 2	3.6	[3.0 - 4.2]	[3.0 of int the 2.2 an de	participants aware of their assigned intervention during the trial? NI 2.2. Were carers and people delivering the interventions aware
None	passive range of motion in the affected hand (15–20 degrees extension and 5–10 degrees flexion at wrist joint, 30–45 degrees flexion at	this group; so, sensory and motor re-education programs were determined considering the present abilities, capabilities, and impairments of the	Patient acceptability: Canadian occupational performance measure- Satisfaction	4.5	[4.1 - 4.9]	1 2	3.2	[2.7 - 3.7]	12	of participants' assigned intervention during the trial? PY 2.3. If Y/PY/NI to 2.1 or 2.2: Were there deviations
	metacarpophalangeal	participants by the	Important		•				•	from the intended
	and interphalangeal joints) and; (4) age between 18–60	occupational therapist.Control group performed different	Changes in mobility: Box & Block test	5.2	[4.2 - 6.1]	1 2	3.6	[3.0 - 4.2]	12	intervention that arose because of the experimental
	years old. Exclusion criteria Patients with: 1) bilateral	activities with affected hand for 1.5-hour each day during 4-week without restriction of	Upper limb function: DASH questionnaire	37. 4	[33. 6– 41. 2]	1 2	3.2	[2.7 - 3.7]	12	context? PN 2.4. If Y/PY to 2.3: Were these deviations from
	injury, brachial plexus lesion, shoulder or elbow problems, rheumatologic diseases, or complex regional pain syndrome; 2) any surgery during the study period, burned hands, unhealed bone fractures	healthy hand. Same as the other two groups, training program included two integrated parts, sensory and motor re-education simultaneously, without the presence of the therapist.								intended intervention balanced between groups? NA 2.5 If N/PN/NI to 2.4: Were these deviations likely to have affected the outcome? NA

Study details	Participants	Interventions	Outcomes and Results	Comments
	and tendon ruptures, or neurological diseases			2.6 Was an appropriate analysis used to estimate the effect of assignment to intervention? Y 2.7 If N/PN/NI to 2.6: Was there potential for a substantial impact (on the result) of the failure to analyse participants in the group to which they were randomized? NA Risk-of-bias judgement: Low risk • Domain 3: Missing outcome data 3.1 Were data for this outcome available for all, or nearly all, participants randomized? Y 3.2 If N/PN/NI to 3.1: Is there evidence that the result was not biased by missing outcome data? NA 3.3 If N/PN to 3.2:

Study details	Participants	Interventions	Outcomes and Results	Comments
				Could missingness in the outcome depend on its true value? NA 3.4 If Y/PY/NI to 3.3: Is it likely that missingness in the outcome depended on its true value? NA Risk-of-bias judgement: Low risk • Domain 4: Risk of bias in measurement of the outcome 4.1 Was the method of measuring the outcome inappropriate? NA 4.2 Could measurement or ascertainment of the outcome have differed between intervention groups? NA 4.3 If N/PN/NI to 4.1 and 4.2: Were outcome assessors aware of the intervention received by study participants? PY

Study details	Participants	Interventions	Outcomes and Results	Comments
				4.4 If Y/PY/NI to 4.3: Could assessment of the outcome have been influenced by knowledge of intervention received? PN 4.5 If Y/PY/NI to 4.4: Is it likely that assessment of the outcome was influenced by knowledge of intervention received? NA Risk-of-bias judgement: Low risk • Domain 5: Risk of bias in selection of the reported result 5.1 Were the data that produced this result analysed in accordance with a pre-specified analysis plan that was finalized before unblinded outcome data were available for analysis? NI Is the numerical result being

Study details	Participants	Interventions	Outcomes and Results	Comments
				assessed likely to have been selected, on the basis of the results, from 5.2 multiple outcome measurements (e.g. scales, definitions, time points) within the outcome domain? NI 5.3 multiple analyses of the data? NI Risk-of-bias judgement: Some concerns Overall risk of bias Risk-of-bias judgement: High risk

DASH: disabilities of the arm, shoulder and hand; F: Female; M: Male; N: number [or No if answering a risk of bias checklist question]; SD: Standard deviation; SWM: Semmes-Weinstein monofilament; TAU: Treatment as usual; RCT: Randomised controlled trial

Clinical evidence tables for review question: C.2b For children and young people with complex rehabilitation needs after traumatic injury that involves nerve injury, what specific rehabilitation programmes and packages are effective and acceptable?

No evidence was identified which was applicable to this review question.

Specific programmes and packages in nerve injury for people with complex rehabilitation needs after traumatic injury

Appendix E – Forest plots

Forest plots for review question: C.2a For adults with complex rehabilitation needs after traumatic injury that involves nerve injury, what specific rehabilitation programmes and packages are effective and acceptable?

No meta-analyses were performed as the interventions or outcomes were either not sufficiently similar to allow them to be combined or they were not reported by more than one study

Forest plots for review question: C.2b For children and young people with complex rehabilitation needs after traumatic injury that involves nerve injury, what specific rehabilitation programmes and packages are effective and acceptable?

No evidence was identified which was applicable to this review question.

Appendix F – GRADE tables

GRADE tables for review question: C.2a For adults with complex rehabilitation needs after traumatic injury that involves nerve injury, what specific rehabilitation programmes and packages are effective and acceptable?

Table 7: Clinical evidence profile for early sensory re-education (based on mirror therapy) versus conventional rehabilitation therapy

for adults with complex rehabilitation needs after traumatic injury that involves nerve injury

			Quality ass	essment			No of pat	ients		Effect	Quality	Importance
No of studies	Design	Risk of bias	Inconsistency	Indirectness	Imprecision	Other considerations	Early sensory re- education (based on mirror therapy)	conventional rehabilitation therapy	Relative (95% CI)	Absolute		
Changes	in mobility: F	Rosen sco	ore - at 3 months	after nerve repai	r/surgery (so	cores 1-3; better in	ndicated by higher value	s)				
1 (Paula 2016)	randomised trials	very serious ¹	no serious inconsistency	no serious indirectness	very serious ²	none	11	9	-	MD 0.03 higher (0.42 lower to 0.48 higher)	VERY LOW	IMPORTANT
Changes	in mobility: F	Rosen sco	ore - at 6 months	after nerve repai	r/surgery (so	cores: 1-3; better i	ndicated by higher value	es)				
1 (Paula 2016)	randomised trials	very serious ¹	no serious inconsistency	no serious indirectness	serious ³	none	11	9	-	MD 0.45 higher (0.07 lower to 0.97 higher)	VERY LOW	IMPORTANT
Upper lim	nb function: [DASH que	stionnaire - at 3 n	nonths after ner	ve repair/sur	gery (scores 0-10	0; better indicated by lov	ver values)				
1 (Paula 2016)	randomised trials	very serious ¹	no serious inconsistency	no serious indirectness	serious ⁴	none	11	9	-	MD 14.37 lower (35.76 lower to 7.02 higher)	VERY LOW	IMPORTANT
Upper lim	nb function: [DASH que	stionnaire - at 6 n	nonths after ner	ve repair/sur	gery (scores 0-10	0; better indicated by lov	ver values)				
1 (Paula 2016)	randomised trials	very serious ¹	no serious inconsistency	no serious indirectness	serious ⁴	none	11	9	-	MD 7.5 lower (25.99 lower to 10.99 higher)	VERY LOW	IMPORTANT

CI: Confidence interval; DASH: Disabilities of the Arm, Shoulder and Hand; MID: minimal important difference; MD: Mean difference

¹ Very serious risk of bias in the evidence contributing to the outcomes as per RoB 2

^{2 95%} CI crosses 2 MIDs (MID boundaries -0.26, +0.26)

^{3 95%} CI crosses 1 MID (MID boundaries -0.26, +0.26)

^{4 95%} CI crosses 1 MID (MID boundaries -13.83, +13.83)

Table 8: Clinical evidence for enhanced early sensory re-education (consisting of mirror visual feedback-training and the observation of touch) + conventional rehabilitation regime versus conventional rehabilitation therapy for adults with complex rehabilitation needs after traumatic injury that involves nerve injury

			Quality ass	essment			No of patients		Effect			
No of studies	Design	Risk of bias	Inconsistency	Indirectness	Imprecision	conciderations	Enhanced early sensory re- education (consisting of mirror visual feedback-training and the observation of touch) + conventional rehabilitation regime	Conventional rehabilitation therapy	Relative (95% CI)	Absolute	Quality	Importance
Changes	in mobility:	discrimi	native touch [sh	ape texture ide	entification to	est, part of the Ro	osen score] - at 3 months after nerve r	epair/surgery (sc	ores 0-1;	better indicate	d by hig	her values)
`	randomised trials		no serious inconsistency	no serious indirectness	serious ²	none	15	14	-	MD 0.05 higher (0.04 lower to 0.14 higher)	VERY LOW	IMPORTANT
Changes	in mobility:	discrimi	native touch [sh	ape texture ide	entification to	est, part of the Ro	osen score] - at 6 months after nerve r	epair/surgery (sc	ores 0-1;	better indicate	d by hig	her values)
•	randomised trials		no serious inconsistency	no serious indirectness	serious ²	none	14	13	-	MD 0.16 higher (0.03 to 0.29 higher)	VERY LOW	IMPORTANT

CI: Confidence interval; MID: minimal important difference; MD: Mean difference

Table 9: Clinical evidence for touch-observation and task-based mirror therapy + hand therapy + physiotherapy versus classical sensory re-education + hand therapy + physiotherapy for adults with complex rehabilitation needs after traumatic injury that involves nerve injury

	Quality assessment				No of pa		Effect	Quality	Importance			
No of studies	Design	Risk of bias	Inconsistency	Indirectness	Imprecision	Other considerations	Touch-observation and task-based mirror therapy + hand therapy + physiotherapy		Relative (95% CI)	Absolute		
Upper li	imb functio	n: Perdu	e Pegboard Te	est unilateral	pin insertion	after treatment	(Better indicated by higher	values)				
•	randomised trials			no serious indirectness	very serious ²	none	6	5	-	MD 0.9 higher (3 lower to 4.8 higher)	VERY LOW	IMPORTANT

¹ Very serious risk of bias in the evidence contributing to the outcomes as per RoB 2

² Confidence intervals crosses 1 MID. (-0.03, +0.03)

	Quality assessment						No of pa	tients		Effect	Quality	Importance
No of studies	Design	Risk of bias	Inconsistency	Indirectness	Imprecision	Other considerations	Touch-observation and task-based mirror therapy + hand therapy + physiotherapy	Classical sensory re- education + hand therapy + physiotherapy	Relative (95% CI)	Absolute		
Upper I	imb function	n: Perdu	ie Pegboard Te	est unilateral	pin insertion	12 weeks after	treatment (Better indicated	by higher values)				
1 (Hsu 2019)	randomised trials	,	no serious inconsistency		very serious ²	none	6	5	-	MD 1.3 higher (2.76 lower to 5.36 higher)	VERY LOW	IMPORTANT
Upper li	imb function	n: Perdu	ie Pegboard Te	est bilateral p	in insertion a	after treatment (Better indicated by higher	values)				
1 (Hsu 2019)	randomised trials		no serious inconsistency		very serious ²	none	6	5	-	MD 0.4 higher (2.91 lower to 3.71 higher)	VERY LOW	IMPORTANT
Upper li	imb function	n: Perdu	ie Pegboard Te	est bilateral p	in insertion 1	12 weeks after t	reatment (Better indicated b	y higher values)				
	randomised trials		no serious inconsistency		very serious ²	none	6	5	-	MD 1.6 higher (2.87 lower to 6.07 higher)	VERY LOW	IMPORTANT
Upper li	imb function	n: Perdu	ie Pegboard Te	est assembly	after treatme	ent (Better indic	ated by higher values)					
1 (Hsu 2019)	randomised trials		no serious inconsistency		very serious ²	none	6	5	-	MD 0.7 higher (9.73 lower to 11.13 higher)	VERY LOW	IMPORTANT
Upper l i	imb function	n: Perdu	ie Pegboard Te	est assembly	12 weeks aft	er treatment (Be	etter indicated by higher va	lues)				
,	randomised trials	,	no serious inconsistency		very serious ²	none	6	5	-	MD 2.4 higher (8.7 lower to 13.5 higher)	VERY LOW	IMPORTANT
Upper li	imb function	n: Minne	esota Manual D	Dexterity Test	placing after	r treatment (Bet	ter indicated by lower value	es)				
1 (Hsu 2019)	randomised trials	,	no serious inconsistency		very serious ²	none	6	5	-	MD 10.5 lower (50.22 lower to 29.22 higher)	VERY LOW	IMPORTANT
Upper li	imb function	n: Minne	esota Manual D	Dexterity Test	placing 12 w	eeks after treat	ment (Better indicated by lo	ower values)				
•	randomised trials	,	no serious inconsistency		very serious²	none	6	5	-	MD 22.5 lower (56.98 lower to 11.98 higher)	VERY LOW	IMPORTANT
Upper li	imb function	n: Minne	esota Manual D	Dexterity Test	turning after	treatment (Bet	ter indicated by lower value	es)				
1 (Hsu	randomised	very	1	no serious	very	none	6	5	-	MD 10.2 higher (31.78 lower to 52.18 higher)	VERY LOW	IMPORTANT
Upper li	imb function	n: Minne	esota Manual D	Dexterity Test	turning 12 w	eeks after treat	ment (Better indicated by lo	ower values)				
•	randomised trials		no serious inconsistency		very serious ²	none	6	5	-	MD 4.3 lower (39.85 lower to 31.25 higher)	VERY LOW	IMPORTANT

CI: Confidence interval; MID: minimal important difference; MD: Mean difference

¹ Very serious risk of bias in the evidence contributing to the outcomes as per RoB 2

² Confidence intervals crosses 2 MIDs (Perdue Pegboard test unilateral pin insertion +/-1.45; Perdue Pegboard test bilateral pin insertion +/-1.25; Perdue Pegboard test assembly +/-3.6; Minnesota Manual Dexterity test placing +/-26.85; Minnesota Manual Dexterity test turning +/-18.5)

Table 10: Clinical evidence for modified constraint-induced movement therapies versus conventional rehabilitation therapy for adults with complex rehabilitation needs after traumatic injury that involves nerve injury

	WILII CO	ilibiex i	enabilitation	i ileeus aite	i tradiliatic	injury that in	voives herve inju	ii y				
			Quality ass	sessment			No of pa	tients		Effect		Importance
No of studies	Design	Risk of bias	Inconsistency	Indirectness	Imprecision	Other considerations	Modified constraint- induced movement therapy	Conventional rehabilitation therapy	Relative (95% CI)	Absolute		
	activity of d			pational perform	ance measure	- Performance (at	1 month after intervent	ion completion) - Oc	cupation	-based rehabilitat	tion the	apy (scores
,	randomised trials	very	no serious inconsistency	no serious indirectness	no serious imprecision	none	12	12	-	MD 3.6 higher (2.84 to 4.36 higher)	LOW	CRITICAL
	-		ı: Canadian occu _l nigher values)	pational perform	ance measure	- Performance (at	1 month after intervent	ion completion) - Ro	te exercis	se-based rehabili	tation th	erapy (b
	randomised trials	very	no serious inconsistency	no serious indirectness	no serious imprecision	none	12	12	-	MD 1.3 higher (0.6 to 2 higher)	LOW	CRITICAL
	eptability: Carriery higher value		ccupational perfo	ormance measur	re - Satisfaction	(at 1 month after	intervention completio	n) - Occupation-bas	ed rehabi	litation therapy (s	cores 1	-10; better
	randomised trials		no serious inconsistency	no serious indirectness	no serious imprecision	none	12	12	-	MD 3.7 higher (3.13 to 4.27 higher)	LOW	CRITICAL
	eptability: C		ccupational perfo	ormance measur	re - Satisfaction	(at 1 month after	intervention completio	n) - Rote exercise-ba	ased reha	bilitation therapy	(scores	1-10; better
	randomised trials	very	no serious inconsistency	no serious indirectness	no serious imprecision	none	12	12	-	MD 1.3 higher (0.73 to 1.87 higher)	LOW	CRITICAL
Changes in	n mobility: Bo	x & Block	k test (at 1 month	after intervention	on completion)	- Occupation-base	ed rehabilitation therap	y (Better indicated b	y higher v	/alues)		
1 (Rostami 2017)	randomised trials		no serious inconsistency	no serious indirectness	no serious imprecision	none	12	12	-	MD 6.9 higher (5.98 to 7.82 higher)	LOW	IMPORTANT
Changes in	n mobility: Bo	x & Bloci	k test (at 1 month	after intervention	on completion)	- Rote exercise-ba	sed rehabilitation thera	apy (Better indicated	by highe	r values)		
1 (Rostami 2017)	randomised trials		no serious inconsistency	no serious indirectness	no serious imprecision	none	12	12	-	MD 2 higher (1 to 3 higher)	LOW	IMPORTANT
Upper limb	function: DA	ASH quest	tionnaire (at 1 mo	onth after interve	ention completion	on) - Occupation-b	pased rehabilitation the	rapy (Better indicate	ed by low			
1 (Rostami 2017)	randomised trials	very serious ¹	no serious inconsistency	no serious indirectness	no serious imprecision	none	12	12	-	MD 34.3 lower (43.96 to 24.64 lower)	LOW	IMPORTANT
						on) - Rote exercise	e-based rehabilitation t	herapy (Better indica	ated by lo			
1 (Rostami 2017)	randomised trials	,	no serious inconsistency	no serious indirectness	no serious imprecision	none	12	12	-	MD 16.5 lower (21.48 to 11.52	LOW	IMPORTANT

	Quality assessment						No of pa		Effect	Quality	Importance	
No of studies	Design	Risk of bias	Inconsistency	Indirectness	Imprecision	Other considerations	Modified constraint- induced movement therapy	Conventional rehabilitation therapy	Relative (95% CI)	Absolute		
										lower)		

CI: Confidence interval; DASH: Disabilities of the Arm, Shoulder and Hand; MID: minimal important difference; MD: Mean difference

Table 11: Clinical evidence for electrical stimulation + traditional rehabilitation versus sham stimulation + traditional rehabilitation for adults with complex rehabilitation needs after traumatic injury that involves nerve injury

	Quality assessment						No of	patients		Effect	Quality	Importance
No of studies	Design	Risk of bias	Inconsistency	Indirectness	Imprecision	Other considerations	Electrical stimulation + traditional rehabilitation	Sham stimulation + traditional rehabilitation	Relative (95% CI)	Absolute		
Upper lin	mb function	: Segme	ntal strength o	of targeted mi	uscles (MRC	scale) change a	it end of treatment fr	om baseline (Better in	dicated b	y higher values)		
1 (Piccinini 2020)	randomised trials	serious ¹	no serious inconsistency	no serious indirectness	no serious imprecision	none	36	36	-	MD 0 higher (0.53 lower to 0.53 higher)	MODERATE	IMPORTANT
Upper lin	mb function	: Seame	ntal strength o	of targeted m	uscles (MRC	scale) change a	it 3 months after end	of treatment from bas	eline (Be	etter indicated by high	er values)	
1		very		no serious	very	none	26	26	-	MD 0.1 lower (0.89 lower to 0.69 higher)		IMPORTANT
Upper lin	nb function	: Segme	ntal strength o	f targeted mi	uscles (MRC	scale) change a	it 3 months after end	I of treatment from trea	atment er	nd (Better indicated by	/ higher value	s)
1 (Piccinini	randomised	very		no serious	no serious	none	26	26	-	MD 0 higher (0.33 lower to 0.33 higher)	LOW	IMPORTANT
Upper lin	nb function	: Segme	ntal strength o	of targeted mi	uscles (dvna	mometry) chance	ge at end of treatmer	nt from baseline (Better	r indicate	ed by higher values)		
1		serious ¹	no serious		no serious	none	36	36	-	MD 1 higher (5.59 lower to 7.59 higher)	MODERATE	IMPORTANT

¹ Very serious risk of bias in the evidence contributing to the outcomes as per RoB 2

	Quality assessment O of Design Risk of bias Inconsistency Indirectness Imprecision Considerate Consid						No of	patients		Effect	Quality	Importance
No of studies	Design	Risk of bias	Inconsistency	Indirectness	Imprecision	Other considerations	Electrical stimulation + traditional rehabilitation	Sham stimulation + traditional rehabilitation	Relative (95% CI)	Absolute		
Upper li	mb function	: Segme	ntal strength o	of targeted mi	uscles (dyna	mometry) chang	ge at 3 months after	end of treatment from	baseline	(Better indicated by h	igher values)	
1 (Piccinin 2020)	randomised trials	very serious ²	no serious inconsistency	no serious indirectness	very serious ³	none	26	26	-	MD 4.6 higher (11.82 lower to 21.02 higher)	VERY LOW	IMPORTANT
Upper li	mb function	: Segme	ntal strength o	of targeted mi	uscles (dyna	mometry) chang	ge at 3 months after	end of treatment from	treatmen	t end (Better indicated	by higher va	lues)
1 (Piccinin 2020)	randomised trials			no serious indirectness	very serious ³	none	26	26	-	MD 3.4 higher (11.5 lower to 18.3 higher)	VERY LOW	IMPORTANT
Upper li	mb function	: Numbe	r of sites with	fibrillation po	tentials cha	nge at end of tre	atment from baselin	e (Better indicated by	higher v	alues)		
1 (Piccinin 2020)		serious ¹	no serious		very	none	31	31	-	MD 0 higher (1.67 lower to 1.67 higher)	VERY LOW	IMPORTANT
Upper li	mb function	: Numbe	r of sites with	fibrillation po	tentials cha	nge at 3 months	after end of treatme	ent from baseline (Bett	er indica	ted by higher values)		
1 (Piccinin 2020)	randomised	very	no serious		very	none	24	24	-	MD 0.1 lower (2.42 lower to 2.22 higher)	VERY LOW	IMPORTANT
Upper li	mb function	: Numbe	r of sites with	fibrillation po	tentials cha	nge at 3 months	after end of treatme	ent from end of treatme	ent (Bette	r indicated by higher	values)	
	randomised	very	no serious		very	none	24	24	-	MD 0.9 lower (2.54 lower to 0.74 higher)		IMPORTANT

CI: Confidence interval; MID: minimal important difference; MD: Mean difference; MRC: Medical Research Council

GRADE tables for review question: C.2b For children and young people with complex rehabilitation needs after traumatic injury that involves nerve injury, what specific rehabilitation programmes and packages are effective and acceptable?

No evidence was identified which was applicable to this review question.

¹ Serious risk of bias in the evidence contributing to the outcomes as per RoB 2

² Very serious risk of bias in the evidence contributing to the outcomes as per RoB 2

³ Confidence intervals crosses 2 MIDs (Segmental strength MRC scale +/-0.65; Segmental strength dynamometry +/-8.25; fibrillation potentials +/-1.55)



Appendix G - Economic evidence study selection

Economic study selection for:

- C.2a For adults with complex rehabilitation needs after traumatic injury that involves nerve injury, what specific rehabilitation programmes and packages are effective and acceptable?
- C.2b For children and young people with complex rehabilitation needs after traumatic injury that involves nerve injury, what specific rehabilitation programmes and packages are effective and acceptable?

A combined search was conducted for both review questions.

Figure 3: Study selection flow chart: Adults

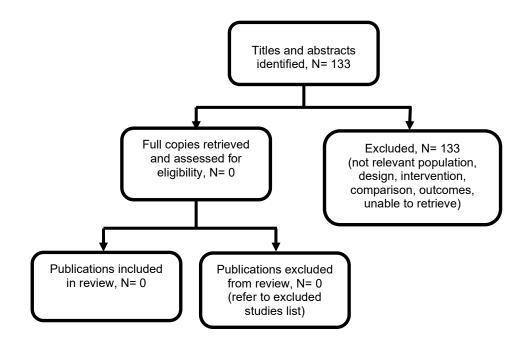
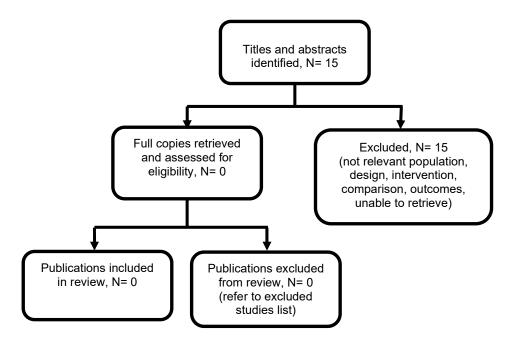


Figure 4: Study selection flow chart: Children and young people

Specific programmes and packages in nerve injury for people with complex rehabilitation needs after traumatic injury



Appendix H – Economic evidence tables

Economic evidence tables for review question: C.2a For adults with complex rehabilitation needs after traumatic injury that involves nerve injury, what specific rehabilitation programmes and packages are effective and acceptable?

No economic studies were identified which were applicable to this review question.

Economic evidence tables for review question: C.2b For children and young people with complex rehabilitation needs after traumatic injury that involves nerve injury, what specific rehabilitation programmes and packages are effective and acceptable?

No economic studies were identified which were applicable to this review question.

Appendix I – Economic evidence profiles

Economic evidence tables for review question: C.2a For adults with complex rehabilitation needs after traumatic injury that involves nerve injury, what specific rehabilitation programmes and packages are effective and acceptable?

No economic studies were identified which were applicable to this review question.

Economic evidence profiles for review question: C.2b For children and young people with complex rehabilitation needs after traumatic injury that involves nerve injury, what specific rehabilitation programmes and packages are effective and acceptable?

No economic studies were identified which were applicable to this review question.

Specific programmes and packages in nerve injury for people with complex rehabilitation needs after traumatic injury

Appendix J - Economic analysis

Economic evidence analysis for review question: C.2a For adults with complex rehabilitation needs after traumatic injury that involves nerve injury, what specific rehabilitation programmes and packages are effective and acceptable?

No economic analysis was undertaken for this review question.

Economic evidence tables for review question: C.2b For children and young people with complex rehabilitation needs after traumatic injury that involves nerve injury, what specific rehabilitation programmes and packages are effective and acceptable?

No economic analysis was undertaken for this review question

Appendix K - Excluded studies

Excluded clinical and economic studies for review question: C.2a For adults with complex rehabilitation needs after traumatic injury that involves nerve injury, what specific rehabilitation programmes and packages are effective and acceptable?

Clinical studies

Table 12: Excluded studies and reasons for their exclusion

Table 12. Excluded studies and reasons for their	
Study	Reason for Exclusion
Abrahams, M. S., Aziz, M. F., Fu, R. F., Horn, J. L., Ultrasound guidance compared with electrical neurostimulation for peripheral nerve block: A systematic review and meta-analysis of randomized controlled trials, British Journal of Anaesthesia, 102, 408-417, 2009	Population not in PICO: No nerve injury
Adiguzel, Emre, Yasar, Evren, Tecer, Duygu, Guzelkucuk, Umut, Taskaynatan, Mehmet Ali, Kesikburun, Serdar, Ozgul, Ahmet, Peripheral nerve injuries: Long term follow-up results of rehabilitation, Journal of back and musculoskeletal rehabilitation, 29, 367-371, 2016	Comparison not in PICO: This retrospective (comparative) study including 112 patients with different nerve injuries. The focus is on comparing different group of nerve injury according to their etiology (e.g. Gunshot wound; Penetrating trauma; and Crash injury) rather then for rehabilitation needs/interventions.
Bedigrew, K. M., Patzkowski, J. C., Wilken, J. M., Owens, J. G., Blanck, R. V., Stinner, D. J., Kirk, K. L., Hsu, J. R., Can an Integrated Orthotic and Rehabilitation Program Decrease Pain and Improve Function After Lower Extremity Trauma?, Clinical Orthopaedics and Related Research, 472, 3017-3025, 2014	Not comparative study
Cardoso, J. R., Teixeira, E. C., Moreira, M. D., Favero, F. M., Fontes, S. V., Bulle De Oliveira, A. S., Effects of exercises on bell's palsy: Systematic review of randomized controlled trials, Otology and Neurotology, 29, 557-560, 2008	Narrative review (references have been checked for relevant studies - none were identified)
Chan, R. K., Splinting for peripheral nerve injury in upper limb, Hand surgery: an international journal devoted to hand and upper limb surgery and related research: journal of the Asia-Pacific Federation of Societies for Surgery of the Hand, 7, 251-259, 2002	Narrative review (references have been checked for relevant studies - none were identified)
Cheng, A. L., Yu, H., Jiang, L., Yuan, W. F., Changes in the electromyogram of transcutaneous electrical nerve stimulator accelerating peripheral neural regeneration, Chinese Journal of Clinical Rehabilitation, 8, 5598â 5599, 2004	Article in Chinese
Cook, A. C., Szabo, R. M., Birkholz, S. W., King, E. F., Early mobilization following carpal tunnel release: A prospective randomized study, Journal of Hand Surgery, 20 B, 228-230, 1995	Population not in PICO: Splinting following surgery in patients with Carpal tunnel syndrome
D'Angelo, Kevin, Sutton, Deborah, Cote, Pierre, Dion, Sarah, Wong, Jessica J., Yu, Hainan, Randhawa, Kristi, Southerst, Danielle, Varatharajan, Sharanya, Cox Dresser, Jocelyn, Brown, Courtney, Menta,	Systematic review (references have been checked for relevant studies - none were identified)

Specific programmes and packages in nerve injury for people with complex rehabilitation needs after traumatic injury

traumatic injury			
Study	Reason for Exclusion		
Roger, Nordin, Margareta, Shearer, Heather M., Ameis, Arthur, Stupar, Maja, Carroll, Linda J., Taylor-Vaisey, Anne, The effectiveness of passive physical modalities for the management of soft tissue injuries and neuropathies of the wrist and hand: a systematic review by the Ontario Protocol for Traffic Injury Management (OPTIMa) collaboration, Journal of manipulative and physiological therapeutics, 38, 493-506, 2015			
Eccleston, C., Hearn, L., Williams, Acdc, Psychological therapies for the management of chronic neuropathic pain in adults, Cochrane Database of Systematic Reviews, 2015	Population not in PICO: Patients experiencing a range of chronic neuropathic pain conditions		
Fonseca, M., Scheucher, D., Queiroz, V., Holtz, M., Magnani, P., Rodrigues, E., Barbosa, R., Elui, V., Proposal of hand sensory reeducation program in peripheral nerve injuries: preliminary randomized controlled trial, Physiotherapy (united kingdom)., 97, eS350, 2011	Published as conference abstract only; not enough information available		
Forogh, Bijan, Aslanpour, Hossein, Fallah, Ehsan, Babaei-Ghazani, Arash, Ebadi, Safoora, Adding high-frequency transcutaneous electrical nerve stimulation to the first phase of post anterior cruciate ligament reconstruction rehabilitation does not improve pain and function in young male athletes more than exercise alone: a randomized single-blind clinical trial, Disability and Rehabilitation, 1-9, 2017	Intervention not in PICO: transcutaneous electrical nerve stimulation (TENS)		
Glinsky, Joanne, Harvey, Lisa, Van Es, Pauline, Efficacy of electrical stimulation to increase muscle strength in people with neurological conditions: a systematic review, Physiotherapy research international: the journal for researchers and clinicians in physical therapy, 12, 175-94, 2007	Systematic review (references have been checked for relevant studies - none were identified)		
Gordon, Tessa, Amirjani, Nasim, Edwards, David C., Chan, K. Ming, Brief post-surgical electrical stimulation accelerates axon regeneration and muscle reinnervation without affecting the functional measures in carpal tunnel syndrome patients, Experimental neurology, 223, 192-202, 2010	Population not in PICO: Carpal tunnel syndrome		
Henriquez, Hugo, Munoz, Roberto, Carcuro, Giovanni, Bastias, Christian, Is percutaneous repair better than open repair in acute Achilles tendon rupture?, Clinical Orthopaedics and Related Research, 470, 998-1003, 2012	Intervention not in PICO: Percutaneous repair versus open repair in acute Achilles tendon rupture		
Henry, F. P., Farkhad, R. I., Butt, F. S., O'Shaughnessy, M., O'Sullivan, S. T., A comparison between complete immobilisation and protected active mobilisation in sensory nerve recovery following isolated digital nerve injury, The Journal of hand surgery, European volume, 37, 422-6, 2012	No comparative study		
Hultman, C. S., Wu, C., Krochmal, D., Calvert, C., Under pressure: Elective peripheral nerve decompression after burn injury and comparison of patients with electrical versus non-electrical etiologies, Journal of Burn Care and Research, 33, S105, 2012	Published as conference abstract only; not enough information available		
Huygen, F. J. P. M., Kallewaard, J. W., Nijhuis, H.,	Systematic review, included studies		

Specific programmes and packages in nerve injury for people with complex rehabilitation needs after traumatic injury

traumatic injury	
Study	Reason for Exclusion
Liem, L., Vesper, J., Fahey, M. E., Blomme, B., Morgalla, M. H., Deer, T. R., Capobianco, R. A., Effectiveness and Safety of Dorsal Root Ganglion Stimulation for the Treatment of Chronic Pain: A Pooled Analysis, Neuromodulation, 23, 213-221, 2020	checked for relevance
Infante-Cossio, P., Prats-Golczer, V. E., Lopez-Martos, R., Montes-Latorre, E., Exposito-Tirado, J. A., Gonzalez-Cardero, E., Effectiveness of facial exercise therapy for facial nerve dysfunction after superficial parotidectomy: a randomized controlled trial, Clinical rehabilitation, 30, 1097-1107, 2016	Population not in PICO: None had nerve injury
Jackson, Gillian, Sinclair, Victoria F., McLaughlin, Charles, Barrie, James, Outcomes of functional weight-bearing rehabilitation of Achilles tendon ruptures, Orthopedics, 36, e1053-9, 2013	No comparative study
Jaquet, J. B., Luijsterburg, A. J., Kalmijn, S., Kuypers, P. D., Hofman, A., Hovius, S. E., Median, ulnar, and combined median-ulnar nerve injuries: functional outcome and return to productivity, The Journal of trauma, 51, 687-92, 2001	Comparison not in PICO: This study describes and compares outcomes after median, ulnar, or combined median-ulnar nerve injuries
Liu, G. F., Zhou, Z. X., Effect of neuromuscular electrical stimulation in various modes on the rehabilitation of upper limb function in patients with hemiplegia, Chinese Journal of Clinical Rehabilitation, 8, 4424â 4425, 2004	Article in Chinese
Lundborg, G., Rosen, B., Hand function after nerve repair, Acta physiologica (Oxford, England), 189, 207-17, 2007	Narrative review (references have been checked for relevant studies - none were identified)
Meadows, R., McMillan, K., Batka, R., Brown, T., Sengelaub, D., Jones, K., Electrical stimulation enhances functional recovery after sciatic nerve injury, FASEB Journal, 28, 2014	Published as conference abstract only; not enough information available
Nct,, Effects of Early Sensory Reeducation Programs Using Mirror Therapy for Patients With Peripheral Nerve Injuries, Https://clinicaltrials.gov/show/nct02768857, 2016	Study protocol
Nct., Sensory Reeducation in Peripheral Nerve Injuries of Hand, Https://clinicaltrials.gov/show/nct01215760, 2010	Study protocol
Nct,, Non-operative Treatment of Acute Achilles Tendon Rupture Using Dynamic Rehabilitation. Influence of Early Weight-bearing Compared With Non-weight-bearing, Https://clinicaltrials.gov/show/nct01470833, 2011	Population not in PICO: Non-operative Treatment of Acute Achilles Tendon Rupture
Nct,, Electrical Stimulation to Enhance Peripheral Nerve Regeneration, Https://clinicaltrials.gov/show/nct02403661, 2015	Study protocol
Novak, Christine B., Rehabilitation strategies for facial nerve injuries, Seminars in plastic surgery, 18, 47-52, 2004	Narrative review (references have been checked for relevant studies - none were identified)
Novak, Christine B., von der Heyde, Rebecca L., Evidence and techniques in rehabilitation following nerve injuries, Hand Clinics, 29, 383-92, 2013	Narrative review (references have been checked for relevant studies - none were identified)
Paula, M. H., Barbosa, R. I., Marcolino, A. M., Elui, V. M., Rosen, B., Fonseca, M. C., Early sensory re-	Duplicate

Specific programmes and packages in nerve injury for people with complex rehabilitation needs after traumatic injury

Study	Reason for Exclusion
education of the hand after peripheral nerve repair based on mirror therapy: a randomized controlled trial, Brazilian journal of physical therapy, 20, 58†65, 2016	
Robinson, Michael D., Shannon, Steven, Rehabilitation of peripheral nerve injuries, Physical Medicine and Rehabilitation Clinics of North America, 13, 109-35, 2002	Narrative review (references have been checked for relevant studies - none were identified)
Rosberg, H. E., Carlsson, K. S., Hojgard, S., Lindgren, B., Lundborg, G., Dahlin, L. B., Injury to the human median and ulnar nerves in the forearm - Analysis of costs for treatment and rehabilitation of 69 patients in southern Sweden, Journal of Hand Surgery, 30, 35-39, 2005	Not comparative study
Salerno, Grazia, Cavaliere, Matteo, Foglia, Alessandra, Pellicoro, Dora Parente, Mottola, Giampiero, Nardone, Massimiliano, Galli, Vieri, The 11th nerve syndrome in functional neck dissection, The Laryngoscope, 112, 1299-307, 2002	Population not in PICO Patients who have undergone functional neck dissection associated with total laryngectomy
Schmidt,R.A., Jonas,U., Oleson,K.A., Janknegt,R.A., Hassouna,M.M., Siegel,S.W., van Kerrebroeck,P.E., Sacral nerve stimulation for treatment of refractory urinary urge incontinence. Sacral Nerve Stimulation Study Group, Journal of Urology, 162, 352-357, 1999	Population not in PICO: Urinary incontinence
Targan, R. S., Alon, G., Kay, S. L., Effect of long-term electrical stimulation on motor recovery and improvement of clinical residuals in patients with unresolved facial nerve palsy, Otolaryngologyhead and neck surgery: official journal of American Academy of Otolaryngology-Head and Neck Surgery, 122, 246-52, 2000	Not comparative study
Toffola, E. D., Tinelli, C., Lozza, A., Bejor, M., Pavese, C., Degli Agosti, I., Petrucci, L., Choosing the best rehabilitation treatment for bell's palsy, European Journal of Physical and Rehabilitation Medicine, 48, 635-642, 2012	This retrospective cohort study included 102 patients with idiopathic facial palsy, none had nerve injury
Vipond, Nicole, Taylor, William, Rider, Mark, Postoperative splinting for isolated digital nerve injuries in the hand, Journal of hand therapy: official journal of the American Society of Hand Therapists, 20, 222-231, 2007	Outcomes not in PICO
Wang, O. Y., Murchison, A. P., Hark, L. A., Leiby, B. T., Siraj, S., Kale, S., Kim, D., Shair, K., Sergott, R., Moster, M., Donoso, L., Bilyk, J. R., Haller, J. A., A prospective, randomized clinical trial evaluating the effect of transcorneal electrical stimulation on visual function, Investigative Ophthalmology and Visual Science, 58, 2017	Published as conference abstract only; not enough information available
Willand, Michael P., Nguyen, May-Anh, Borschel, Gregory H., Gordon, Tessa, Electrical Stimulation to Promote Peripheral Nerve Regeneration, Neurorehabilitation and Neural Repair, 30, 490-6, 2016	Narrative review (references have been checked for relevant studies - none were identified)
Yaghjyan, G. V., Azatyan, A. T., Factors influencing the functional outcome after repairing of median, ulnar, combined median - ulnar nerves: Review, New Armenian Medical Journal, 4, 4-14, 2010	Narrative review (references have been checked for relevant studies - none were identified)

Specific programmes and packages in nerve injury for people with complex rehabilitation needs after traumatic injury

Study	Reason for Exclusion
Yu, A. P., Qiu, Y. Q., Li, J., Shen, Y. D., Wang, X. M., Cong, M., He, Q. R., Chen, Q. Z., Ding, F., Gu, Y. D., Xu, J. G., Jiang, S., Xu, W. D., Comparative effects of implanted electrodes with differing contact patterns on peripheral nerve regeneration and functional recovery, Neuroscience Research, 2018	Population not in PICO: None had nerve injury
Zhou, J. M., Gu, Y. D., Xu, X. J., Zhang, S. Y., Zhao, X., Clinical research of comprehensive rehabilitation in treating brachial plexus injury patients, Chinese Medical Journal, 125, 2516â 2520, 2012	Outcomes not in PICO
Zink, P. J., Philip, B. A., Cortical Plasticity in Rehabilitation for Upper Extremity Peripheral Nerve Injury: A Scoping Review, The American journal of occupational therapy: official publication of the American Occupational Therapy Association, 74, 2020	Systematic review, included studies checked for relevance

Economic studies

All studies were excluded at the initial title and abstract screening stage. See appendix G for further information.

Excluded clinical and economic studies for review question: C.2b For children and young people with complex rehabilitation needs after traumatic injury that involves nerve injury, what specific rehabilitation programmes and packages are effective and acceptable?

Clinical studies

Table 13: Excluded studies and reasons for their exclusion

Study	Reason for Exclusion
Bialocerkowski, Andrea Emmi, Vladusic, Sharon, Moore, Rosemary Patricia, Lack of effectiveness of primary conservative management for infants with brachial plexus birth palsy, JBI library of systematic reviews, 7, 354-386, 2009	Systematic review (references have been checked for relevant studies - none were identified)
Eren, Abdullah, Guven, Melih, Erol, Bulent, Cakar, Murat, Delayed surgical treatment of supracondylar humerus fractures in children using a medial approach, Journal of children's orthopaedics, 2, 21-7, 2008	Not comparative study
Forogh, Bijan, Aslanpour, Hossein, Fallah, Ehsan, Babaei-Ghazani, Arash, Ebadi, Safoora, Adding high-frequency transcutaneous electrical nerve stimulation to the first phase of post anterior cruciate ligament reconstruction rehabilitation does not improve pain and function in young male athletes more than exercise alone: a randomized single-blind clinical trial, Disability and Rehabilitation, 1-9, 2017	Intervention not in PICO: transcutaneous electrical nerve stimulation. Further this study included a population of adults
Graessle, E., Infant crawling orthosis and home program to strengthen a neurologically impaired upper extremity, Journal of Hand Therapy, 31, 411-415, 2018	Not comparative study
Kirdi, N., Yakut, E., Meric, A., Peroneal nerve injuries as a	Not comparative study

Specific programmes and packages in nerve injury for people with complex rehabilitation needs after traumatic injury

complication of injection, The Turkish journal of pediatrics, 40, 405-11, 1998	
Nath, Rahul K., Somasundaram, Chandra, Significant improvement in nerve conduction, arm length, and upper extremity function after intraoperative electrical stimulation, neurolysis, and biceps tendon lengthening in obstetric brachial plexus patients, Journal of orthopaedic surgery and research, 10, 51, 2015	Not comparative study
Nct,, The Effect of Pre-operative Electrical Stimulation on Peripheral Nerve Regeneration, Https://clinicaltrials.gov/show/nct03205124, 2017	Study protocol
Saglam, Necdet, Saka, Gursel, Kurtulmus, Tuhan, Cem Coskun, Avci, Turker, Mehmet, Medial humeral condyle fractures in adolescents: treatment and complications, European journal of orthopaedic surgery & traumatology: orthopedie traumatologie, 24, 1101-5, 2014	Not comparative study
Tuohuti, T., Yu, Q., Yang, J., Wang, T., Gu, Y., Selective neurotization of the radial nerve in the axilla using intercostal nerve to treat complete brachial plexus palsy, International Journal of Clinical and Experimental Medicine, 9, 22880-22885, 2016	Not comparative study
Wan, L., Lin, X., Electrical stimulation effects on PNS injury and repair are mediated by accelerating intracellular trafficking?, Bioscience Hypotheses, 2, 65-68, 2009	Not comparative study

Economic studies

All studies were excluded at the initial title and abstract screening stage. See appendix G for further information.

Specific programmes and packages in nerve injury for people with complex rehabilitation needs after traumatic injury

Appendix L – Research recommendations

Research recommendations for review question: C.2a For adults with complex rehabilitation needs after traumatic injury that involves nerve injury, what specific rehabilitation programmes and packages are effective and acceptable?

No research recommendations were made for this review question.

Research recommendations for review question: C.2b For children and young people with complex rehabilitation needs after traumatic injury that involves nerve injury, what specific rehabilitation programmes and packages are effective and acceptable?

No research recommendations were made for this review question.