# National Institute for Health and Care Excellence

Final

# Specialist neonatal respiratory care for babies born preterm

[E] Evidence reviews for sedation and analgesia

NICE guideline NG124 Evidence reviews April 2019

Final

These evidence reviews were developed by the National Guideline Alliance, hosted by the Royal College of Obstetricians and Gynaecologists



FINAL

### Disclaimer

The recommendations in this guideline represent the view of NICE, arrived at after careful consideration of the evidence available. When exercising their judgement, professionals are expected to take this guideline fully into account, alongside the individual needs, preferences and values of their patients or service users. The recommendations in this guideline are not mandatory and the guideline does not override the responsibility of healthcare professionals to make decisions appropriate to the circumstances of the individual patient, in consultation with the patient and/or their carer or guardian.

Local commissioners and/or providers have a responsibility to enable the guideline to be applied when individual health professionals and their patients or service users wish to use it. They should do so in the context of local and national priorities for funding and developing services, and in light of their duties to have due regard to the need to eliminate unlawful discrimination, to advance equality of opportunity and to reduce health inequalities. Nothing in this guideline should be interpreted in a way that would be inconsistent with compliance with those duties.

NICE guidelines cover health and care in England. Decisions on how they apply in other UK countries are made by ministers in the <u>Welsh Government</u>, <u>Scottish Government</u>, and <u>Northern Ireland Executive</u>. All NICE guidance is subject to regular review and may be updated or withdrawn.

### Copyright

© NICE 2019. All rights reserved. Subject to Notice of rights.

ISBN: 978-1-4731-3339-6

### Contents

Sedation and analgesia	7
Review question 5.1 What is the effectiveness of morphine during respiratory	
support?	
Introduction	
Summary of the protocol	
Clinical evidence	
Summary of clinical studies included in the evidence review	9
Quality assessment of clinical studies included in the evidence review	. 12
Economic evidence	. 12
Economic model	. 12
Clinical evidence statements	. 12
Economic evidence statements	. 18
The committee's discussion of the evidence	. 18
References	20
Review question 5.2 What is the effectiveness of using premedication for intubation in preterm babies?	. 22
Introduction	. 22
Summary of the protocol	. 22
Clinical evidence	. 23
Summary of clinical studies included in the evidence review	. 24
Quality assessment of clinical studies included in the evidence review	. 26
Economic evidence	. 26
Economic model	. 26
Clinical evidence statements	. 27
Economic evidence statements	. 35
The committee's discussion of the evidence	. 35
References	. 37
Appendices	. 39
Appendix A – Review protocols	. 39
Review protocol for question 5.1 What is the effectiveness of morphine during respiratory support?	. 39
Review protocol for question 5.2 What is the effectiveness of using premedication for intubation in preterm babies?	. 44
Appendix B – Literature search strategies	. 51
Literature search strategies for question 5.1 What is the effectiveness of morphine during respiratory support?	
Literature search strategies for question 5.2 What is the effectiveness of using premedication for intubation in preterm babies?	. 58
Appendix C – Clinical evidence study selection	

Clinical evidence study selection for question 5.1 What is the effectiveness of morphine during respiratory support?	65
Clinical evidence study selection for question 5.2 What is the effectiveness of using premedication for intubation in preterm babies?	66
Appendix D – Clinical evidence tables	67
Clinical evidence tables for question 5.1 What is the effectiveness of morphine during respiratory support?	
Clinical evidence tables for question 5.2 What is the effectiveness of using premedication for intubation in preterm babies?	85
Appendix E – Forest plots	100
Forest plots for question 5.1 What is the effectiveness of morphine during respiratory support?	100
Forest plots for question 5.2 What is the effectiveness of using premedication for intubation in preterm babies?	101
Appendix F – GRADE tables	102
GRADE tables for question 5.1 What is the effectiveness of morphine during respiratory support?	102
GRADE tables for question 5.2 What is the effectiveness of using premedication for intubation in preterm babies?	109
Appendix G – Economic evidence study selection	123
Economic evidence study selection for question 5.1 What is the effectiveness of morphine during respiratory support?	123
Economic evidence study selection for question 5.2 What is the effectiveness of using premedication for intubation in preterm babies?	124
Appendix H – Economic evidence tables	125
Economic evidence table for question 5.1 What is the effectiveness of morphine during respiratory support?	125
Economic evidence table for question 5.2 What is the effectiveness of using premedication for intubation in preterm babies?	125
Appendix I – Economic evidence profiles	126
Economic evidence profile for question 5.1 What is the effectiveness of morphine during respiratory support?	126
Economic evidence profile for question 5.2 What is the effectiveness of using premedication for intubation in preterm babies?	126
Appendix J – Health economic analysis	127
Health economic analysis for question 5.1 What is the effectiveness of morphine during respiratory support?	127
Health economics analysis for question 5.2 What is the effectiveness of using premedication for intubation in preterm babies?	127
Appendix K – Excluded studies	128
Excluded studied for question 5.1 What is the effectiveness of morphine during respiratory support?	128
Excluded studies for question 5.2 What is the effectiveness of using premedication for intubation in preterm babies?	
Appendix L – Research recommendations	134

Research recommendations for question 5.1 What is the effectiveness of morphine during respiratory support?	. 134
Research recommendations for question 5.2 What is the effectiveness of using premedication for intubation in preterm babies?	. 135

# Sedation and analgesia

This evidence report contains information on 2 reviews relating to sedation and analgesia.

- Review question 5.1 What is the effectiveness of morphine during respiratory support?
- Review question 5.2 What is the effectiveness of using premedication for intubation in preterm babies?

# Review question 5.1 What is the effectiveness of morphine during respiratory support?

### Introduction

Preterm babies can experience pain and, due to the high level of support that may be required (such as the use of invasive ventilation), may experience significant discomfort or pain. This may have adverse consequences on their well-being and recovery. Pharmacological and non-pharmacological pain management strategies may be employed but there is currently variation in practice. This review aims to explore the effectiveness of morphine (the most commonly used opioid) during respiratory support and to determine if morphine improves outcomes in babies requiring respiratory support compared to no intervention, non-pharmacological interventions, other opioids, non-opioid analgesics and sedatives.

### Summary of the protocol

See Table 1 for a summary of the population, intervention, comparison and outcome (PICO) characteristics of this review.

Population	Preterm babies requiring respiratory support				
	Exclusions:				
	<ul> <li>Preterm babies with any congenital abnormalities except patent ductus arteriosus</li> </ul>				
	<ul> <li>Preterm babies who are ventilated solely due to a specific non-respiratory comorbidity, such as sepsis, necrotising enterocolitis, neurological disorders.</li> </ul>				
Intervention	Morphine				
Comparison	Control				
	<ul> <li>Placebo/no intervention</li> </ul>				
	Other non-opioid analgesics				
	<ul> <li>○ Paracetamol</li> <li>Other emission</li> </ul>				
	Other opioids     Fontonul				
	<ul> <li>Fentanyl</li> <li>Sedatives</li> </ul>				
	<ul> <li>Sedatives</li> <li>o Midazolam</li> </ul>				
	Non-pharmacological interventions				
	<ul> <li>Sucrose (EBM, non-nutritive sucking)</li> </ul>				
	<ul> <li>Postural support</li> </ul>				
	<ul> <li>Positioning aids</li> </ul>				
	<ul> <li>Swaddling</li> </ul>				
	<ul> <li>Containment holding</li> </ul>				
	$\circ$ Skin to skin contact				
	Comparisons				
	<ul> <li>Morphine versus each comparator listed, inter-group comparisons will not be considered</li> </ul>				
Outcomes	Critical outcomes:				
	Mortality prior to discharge				

### Table 1: Summary of the protocol (PICO table)

Specialist neonatal respiratory care: evidence reviews for sedation and analgesia FINAL (April 2019)

<ul><li>Severe IVH (grade 3 or 4)</li><li>Pain and comfort scores</li></ul>
<ul> <li>Important outcomes:</li> <li>Unplanned or accidental extubation</li> <li>Days to achieve full enteral feeding</li> <li>Hypotension which requires intervention</li> <li>Parental satisfaction</li> </ul>

RCT: randomised controlled trial; EBM, expressed breast milk; IVH: intraventricular haemorrhage

For full details see the review protocol in appendix A.

### **Clinical evidence**

### **Included studies**

Eight RCTs were identified (Anand 1999; Anand 2004; Carbajal 2005; Cignacco 2008; Dyke 1999; Quinn 1993; Saarenmaa 1999; Simons 2003). One publication (Menon 2008 [Anand 2004]) that reported additional outcomes from the Anand 2004 trial data was also included.

Seven RCTs compared morphine to placebo (Anand 2004; Carbajal 2005; Cignacco 2008; Dyke 1995; Menon 2008 [Anand 2004]; Quinn 1993; Simons 2003).

One RCT compared morphine to fentanyl (Saarenmaa 1999).

One 3-armed RCT compared morphine to placebo and midazolam (Anand 1999).

See the literature search strategy in appendix B and study selection flow chart in appendix C.

### **Excluded studies**

Studies not included in this review with reasons for their exclusions are provided in appendix K.

### Summary of clinical studies included in the evidence review

Table 2 provides a brief summary of the included studies.

Table 2: Summary of Included studies				
Study and setting	Population	Intervention/ comparison	Outcomes	Comments
	ow-up publicatio		Outcomes	Comments
Anand 2004 France, Sweden, United Kingdom, United States	N= 898 Preterm infants born at 23-32 weeks gestation who were intubated within 72 hrs of birth and had been ventilated < 8 hrs at enrolment	Loading dose of morphine (100 µg/kg infused over 1 hr), followed by continuous infusions of 10 µg/kg/hr for those of gestational age 23–26 weeks, 20 µg/kg/hr for those of 27–29 weeks' gestation, or 30 µg/kg/hr for those of 30–32 weeks' gestation vs	<ul> <li>Mortality prior to discharge</li> <li>Severe IVH (Grade 3 or 4)</li> <li>Days to full enteral feeding*</li> </ul>	1 follow up study: Menon 2008*

Table 2: Summary of included studies

Study and		Intervention/		
setting	Population	comparison	Outcomes	Comments
		placebo (type of placebo infusion not specified)		
		Infants in both arms could receive open- label morphine after the start of the study if the attending nurse or physician deemed the infant to be in pain		
Anand 1999 Menon 2008 Canada, Germany, United Kingdom and United States	N= 67 Preterm infants born at 24-32 weeks gestation who were intubated and required ventilatory support for < 8hr at the time of enrolment	Morphine sulphate (0.05 mg/mL in 10% dextrose) infusions vs midazolam hydrochloride (0.1/mg/mL in 10% dextrose) infusions or placebo (10% dextrose) infusions	<ul> <li>Mortality prior to discharge</li> <li>Severe IVH (Grade 3 or 4)</li> <li>Pain and comfort scores (COMFORT scale and PIPP scale)</li> <li>Days to full enteral feeding</li> </ul>	
		Infants in both arms could receive open- label morphine after the start of the study if the attending nurse or physician deemed the infant to be in pain		
Carbajal 2005 France	N= 42 Preterm infants born at 23-32 weeks gestation who were intubated within 72hr of birth and had been ventilated < 8hr at enrolment	Morphine loading dose of 100 µg/kg, followed by infusions of 10–30 µg/kg per hour according to gestation vs placebo (5% dextrose infusions)	<ul> <li>Pain and comfort scores (DAN scale, PIPP scale)</li> </ul>	
Cignacco 2008 Switzerland	N= 30 Preterm neonates born at 24-37 weeks	Dose of 0.1 mg/kg of morphine administered before ETS vs placebo (type of	<ul> <li>Mortality prior to discharge</li> <li>Pain and comfort scores (BPSN scale, PIPP scale)</li> </ul>	

Specialist neonatal respiratory care: evidence reviews for sedation and analgesia FINAL (April 2019)

Study and		Intervention/		
setting	Population	comparison	Outcomes	Comments
	postmenstrual age who were intubated and invasively ventilated	placebo infusion not specified) Infants in both arms could receive open- label morphine after the start of the study if the attending nurse or physician deemed the infant to be in pain		
Dyke 1995 Australia	N= 26 Preterm infants born between 29-36 weeks gestation who required intermittent mandatory ventilation	Loading dose of morphine 100 µg/kg over 30 min followed by a continuous intravenous infusion at 10 µg/kg per hour was given vs placebo (5% dextrose infusion)	<ul> <li>Mortality prior to discharge</li> </ul>	
Quinn 1993 United Kingdom	N= 41 Preterm infants born at a gestational age of < 34 weeks and who required invasive ventilation as well as who received Curosurf for respiratory distress syndrome	Loading infusion of 100 µg/kg per hr for 2 hr followed by 25 µg/kg per hr as a continuous infusion of morphine vs placebo (5% dextrose infusion)	<ul> <li>Mortality prior to discharge</li> <li>IVH (Grade not specified)</li> </ul>	
Saarenmaa 1999 Finland	N= 163 Preterm infants born at a gestational age > 24 weeks who were on invasive ventilation at least 1 day and had an indwelling arterial line and no chromosomal aberrations or	Loading dose of 10.5 µg/kg fentanyl or 140 µg/kg morphine in 1 hour. Infusion was continued at a maintenance rate of 1.5 µg/kg/hr fentanyl or 20 µg/kg/hr morphine for at least 24 hours	<ul> <li>Mortality prior to discharge</li> <li>Severe IVH (Grade 3 or 4)</li> <li>Days to full enteral feeding</li> </ul>	

Specialist neonatal respiratory care: evidence reviews for sedation and analgesia FINAL (April 2019)

Study and		Intervention/		
setting	Population	comparison	Outcomes	Comments
	major anomalies			
Simons 2003 The Netherlands	N= 150 Neonates whose postnatal age was < 3 days admitted to the NICU who required invasive ventilation, were on artificial ventilation < 8 hours at the start of the study and who had an indwelling arterial catheter	Loading dose (100µg/kg) of morphine hydrochloride followed by a continuous infusion (10µg/kg per hour) vs placebo (sodium chloride dissolved in 5% glucose infusion) Infants in both arms could receive open- label morphine after the start of the study if the attending nurse or physician deemed the infant to be in pain	<ul> <li>Mortality prior to discharge</li> <li>Severe IVH (Grade 3 or 4)</li> <li>Pain and comfort scores (NIPS scale)</li> </ul>	

BPSN: Bernese Pain Scale for Neonates; COMFORT scale: developed by Ambuel et al (1992), it is a nonintrusive method of assessing distress in mechanically ventilated patients in NICUs; DAN: Douleur Aiguë Nouveau-Né; ETS: endotracheal suctioning; hr, hour; IVH: intraventricular haemorrhage; NICU: neonatal intensive care unit; NIPS: Neonatal Infant Pain Scale; PIPP: Premature Infant Pain Profile; vs, versus

See appendix D for full evidence tables.

### Quality assessment of clinical studies included in the evidence review

See appendix F for full GRADE tables.

### **Economic evidence**

No economic evidence on the cost effectiveness of morphine during respiratory support was identified by the literature searches of the economic literature undertaken for this guideline.

### Economic model

No economic modelling was undertaken for this review because the committee agreed that other topics were higher priorities for economic evaluation.

### **Clinical evidence statements**

### Comparison 1. Morphine versus placebo

### **Critical Outcomes**

Mortality prior to discharge

All babies

• Very low quality evidence from 5 RCTs (n=1065) showed no clinically significant difference in mortality prior to discharge among preterm babies of all gestational ages on respiratory support who received morphine compared to those who received placebo.

### Babies 23-26 weeks

• Very low quality evidence from 1 RCT (n=350) showed no clinically significant difference in mortality prior to discharge among preterm babies with a gestational age of 23-26 weeks on respiratory support who received morphine compared to those who received placebo.

### Babies 23-32 weeks

• Very low quality evidence from 1 RCT (n=898) showed no clinically significant difference in mortality prior to discharge among preterm babies with a gestational age of 23-32 weeks gestation on respiratory support who received morphine compared to those who received placebo.

### Babies 24-33 weeks

 Very low quality evidence from 1 RCT (n=45) showed no clinically significant difference in mortality prior to discharge among preterm babies with a gestational age of 24-33 weeks gestation on respiratory support who received morphine compared to those who received placebo.

### Babies 24-37 weeks

 Very low quality evidence from 1 RCT (n=30) showed no clinically significant difference in mortality prior to discharge among preterm babies with a gestational age of 24-27 weeks gestation on respiratory support who received morphine compared to those who received placebo.

### Babies 27-29 weeks

• Very low quality evidence from 1 RCT (n=380) showed no clinically significant difference in mortality prior to discharge among preterm babies with a gestational age of 27-29 weeks gestation on respiratory support who received morphine compared to those who received placebo.

### Babies 27-32 weeks

• Very low quality evidence from 1 RCT (n=150) showed no clinically significant difference in mortality prior to discharge among preterm babies with a gestational age of 32-26 weeks gestation on respiratory support who received morphine compared to those who received placebo.

### Babies 29-34 weeks

 Very low quality evidence from 1 RCT (n=26) showed no clinically significant difference in mortality prior to discharge among preterm babies with a gestational age of 32-26 weeks gestation on respiratory support who received morphine compared to those who received placebo.

### Babies 30-32 weeks

 Very low quality evidence from 1 RCT (n=168) showed no clinically significant difference in mortality prior to discharge among preterm babies with a gestational age of 32-26 weeks gestation on respiratory support who received morphine compared to those who received placebo.

### Severe intraventricular haemorrhage (IVH) (Grade 3 or 4)

### All babies

 Very low quality evidence from 4 RCTs (n=1065) showed no clinically significant difference in severe IVH (Grade 3 or 4) before discharge among preterm babies of all gestational ages on respiratory support who received morphine compared to those who received placebo.

### Babies 23-26 weeks

• Very low quality evidence from 1 RCT (n=318) showed no clinically significant difference in severe IVH (Grade 3 or 4) among preterm babies with a gestational age of 23-26 weeks on respiratory support who received morphine compared to those who received placebo.

### Babies 24-33 weeks

• Very low quality evidence from 1 RCT (n=45) showed no clinically significant difference in severe IVH (Grade 3 or 4) among preterm babies with a gestational age of 24-33 weeks on respiratory support who received morphine compared to those who received placebo.

### Babies 24-37 weeks

• Very low quality evidence from 1 RCT (n=30) showed no clinically significant difference in severe IVH (Grade 3 or 4) among preterm babies with a gestational age of 24-37 weeks on respiratory support who received morphine compared to those who received placebo.

### Babies 27-29 weeks

• Very low quality evidence from 1 RCT (n=363) showed a clinically significant decrease in severe IVH (Grade 3 or 4) among preterm babies with a gestational age of 27-29 weeks on respiratory support who received morphine compared to those who received placebo.

### Babies 27-32 weeks

• Very low quality evidence from 1 RCT (n=150) showed no clinically significant difference in severe IVH (Grade 3 or 4) among preterm babies with a gestational age of 27-32 weeks on respiratory support who received morphine compared to those who received placebo.

### Babies 30-32 weeks

 Very low quality evidence from 1 RCT (n=161) showed no clinically significant difference in severe IVH (Grade 3 or 4) among preterm babies with a gestational age of 30-32 weeks on respiratory support who received morphine compared to those who received placebo.

### Pain and comfort scores

# Change in level of sedation from baseline during endotracheal suctioning (ETS) (COMFORT scale)

### During drug infusion

• Very low quality evidence from 1 RCT (n=45) showed a clinically significant increase in level of sedation from baseline during ETS during drug infusion among preterm babies with a gestational age of 24-32 weeks on respiratory support who received morphine compared to those who received placebo.

### After drug infusion

• Low quality evidence from 1 RCT (n=45) showed no clinically significant difference in the change in the level of sedation during ETS after stopping drug infusion among preterm babies with a gestational age of 24-32 weeks on respiratory support who received morphine compared to those who received placebo.

### Change in pain scores from baseline during ETS (PIPP scale)

### During drug infusion

• Moderate quality evidence from 1 RCT (n=45) showed a clinically significant decrease in pain scores during ETS during drug infusion among preterm babies with a gestational age

of 24-32 weeks on respiratory support who received morphine compared to those who received placebo.

### After stopping drug infusion

• Very low quality evidence from 1 RCT (n=45) showed no clinically significant difference in the change in the level of pain during ETS after stopping drug infusion among preterm babies with a gestational age of 24-32 weeks on respiratory support who received morphine compared to those who received placebo.

### Pain scores as a result of ETS (NIPS scale)

### 30 minutes after start of drug infusion

 Moderate quality evidence from 1 RCT (n=150,) showed no difference 30 minutes after the loading dose in pain scores in preterm babies who received morphine compared to placebo.

### Before ETS

• Moderate quality evidence from 1 RCT (n=150) showed no difference before ETS in pain scores in preterm babies who received morphine arm compared to placebo.

### During ETS

 Moderate quality evidence from 1 RCT (n=150, low risk of bias) showed no difference during ETS in pain scores in preterm babies who received morphine compared to placebo.

### 30 minutes after ETS

• Moderate quality evidence from 1 RCT (n=150) showed no difference 30 minutes after ETS in pain scores in preterm babies who received morphine compared to placebo.

### Change in pain scores from baseline during ETS (BPSN scale)

### After administering analgesia, 5 min before ETS

• Low quality evidence from 1 RCT (n=30) showed a clinically significant increase in pain scores from baseline among preterm babies with a gestational age of 24-37 weeks on respiratory support who received morphine compared to those who received placebo.

### During ETS

 Very low quality evidence from 1 RCT (n=30) showed no clinically significant difference in the change in pain scores from baseline among preterm babies with a gestational age of 24-37 weeks on respiratory support who received morphine compared to those who received placebo.

### Change in pain scores from baseline during heel stick (DAN scale)

### Pain score from heel stick 2-3 hours after loading dose

• Low quality evidence from 1 RCT (n=42) showed no clinically significant difference in the change in pain scores from baseline among preterm babies with a gestational age of 24-32 weeks on respiratory support who received morphine compared to those who received placebo.

### Pain score from heel stick 20-28 hours after loading dose

 Very low quality evidence from 1 RCT (n=42) showed no clinically significant difference in the change in pain scores from baseline among preterm babies with a gestational age of 24-32 weeks on respiratory support who received morphine compared to those who received placebo.

### Change in pain scores from baseline during heel stick (PIPP scale)

### Pain score from heel stick 2-3 hours after loading dose

 Very low quality evidence from 1 RCT (n=42) showed no clinically significant difference in the change in pain scores from baseline among preterm babies with a gestational age of 24-32 weeks on respiratory support who received morphine compared to those who received placebo.

### Pain score from heel stick 20-28 hours after loading dose

 Low quality evidence from 1 RCT (n=42) showed no clinically significant difference in the change in pain scores from baseline among preterm babies with a gestational age of 24-32 weeks on respiratory support who received morphine compared to those who received placebo.

### Important Outcomes

### Unplanned or accidental extubation

• There was no evidence for this important outcome.

### Days to achieve full enteral feeding

### Infants 23-32 weeks gestation

• Low quality evidence from 1 RCT (n=898) showed a clinically significant difference between 20 (13-29) days to achieve full enteral feeding in the morphine arm and 17 (12-26) in the control arm among preterm babies on respiratory support.

### Infants 24-33 weeks gestation

• Low quality evidence from 1 RCT (n=45) showed no clinically significant difference in the days to achieve full enteral feeding among preterm babies on respiratory support who received morphine compared to those who received placebo.

### Hypotension which requires intervention

• There was no evidence for this important outcome.

### Parental satisfaction

• There was no evidence for this important outcome.

### **Comparison 2. Morphine versus paracetamol**

• There was no evidence for this comparison

### **Comparison 3. Morphine versus fentanyl**

### **Critical Outcomes**

### Mortality prior to discharge

• There was no evidence for this critical outcome

### Severe IVH (Grade 3 or 4)

• Low quality evidence from 1 RCT (n=163) showed no clinically significant difference in severe IVH (Grade 3 or 4) among preterm babies with a gestational age of > 24 weeks on respiratory support who received morphine compared to those who received fentanyl.

### Pain and comfort scores

• There was no evidence for this critical outcome

### Important Outcomes

### Unplanned or accidental extubation

• There was no evidence for this important outcome

### Days to achieve full enteral feeding

• There was no evidence for this important outcome

Hypotension which requires intervention

• There was no evidence for this important outcome

### Parental satisfaction

• There was no evidence for this important outcome

### Comparison 4. Morphine versus midazolam

### **Critical Outcomes**

### Mortality prior to discharge

 Very low quality evidence from 1 RCT (n=46) showed no clinically significant difference in mortality prior to discharge among preterm babies with a gestational age of 23-32 weeks on respiratory support who received morphine compared to those who received midazolam.

### Severe IVH (Grade 3 or 4)

• Very low quality evidence from 1 RCT (n=46) showed there may be a clinically significant decrease in severe IVH (Grade 3 or 4) among preterm babies with a gestational age of 23-32 weeks on respiratory support who received morphine compared to those who received midazolam, but there is uncertainty around the estimate.

### Pain and comfort scores

### Change in level of sedation during ETS (COMFORT scale)

### During drug infusion

 Low quality evidence from 1 RCT (n=46) showed no clinically significant difference in the level of sedation during ETS during drug infusion among preterm babies with a gestational age of 23-32 weeks on respiratory support who received morphine compared to those who received midazolam.

### After stopping drug infusion

 Low quality evidence from 1 RCT (n=46) showed there may be a clinically significant decrease in the level of sedation during ETS after stopping drug infusion among preterm babies with a gestational age of 23-32 weeks on respiratory support who received morphine compared to those who received midazolam, but there is uncertainty around this estimate.

### Change in pain scores during ETS (PIPP scale)

### During drug infusion

 Low quality evidence from 1 RCT (n=46) showed a clinically significant decrease in pain scores during ETS during drug infusion among preterm babies with a gestational age of 23-32 weeks on respiratory support who received morphine compared to those who received midazolam.

### After stopping drug infusion

• Low quality evidence from 1 RCT (n=46) showed no clinically significant difference in the level of pain during ETS after drug infusion among preterm babies with a gestational age of 23-32 weeks on respiratory support who received morphine compared to those who received midazolam.

### Important Outcomes

### Unplanned or accidental extubation

• There was no evidence for this important outcome

### Days to achieve full enteral feeding

 Low quality evidence from 1 RCT (n=46) showed no clinically significant difference in the days to achieve full enteral feeding among preterm babies with a gestational age of 23-32 weeks on respiratory support who received morphine compared to those who received midazolam.

### Hypotension which requires intervention

• There was no evidence for this important outcome

### Parental satisfaction

• There was no evidence for this important outcome

### **Comparison 5: Morphine versus non-pharmacological interventions**

• There was no evidence for this comparison

See appendix E for Forest plots.

### Economic evidence statements

• No economic evidence on the cost effectiveness of morphine during respiratory support was available.

### The committee's discussion of the evidence

### Interpreting the evidence

### The outcomes that matter most

The committee agreed that morphine use in preterm babies on respiratory support is mainly intended to alleviate discomfort and distress, but that it might also influence critical outcomes such as the incidence of severe IVH and even overall mortality. A major concern with the use of respiratory support with preterm babies is pain and discomfort due to invasive ventilation techniques and the long-term effects of pain, thus pain and comfort scores were also considered critically important outcomes for decision making.

The committee prioritised mortality occurring prior to first discharge as being of primary importance. Incidence of severe IVH was second in importance because of its associated risk of mortality, post-haemorrhagic hydrocephalus, cerebral palsy and developmental delays in preterm babies and pain and comfort scores was considered third in importance. Unplanned or accidental extubation (which may indicate discomfort or distress) was considered an important outcome. Days to achieve full enteral feeding, hypotension that requires intervention and parental satisfaction were also considered as important outcomes in decision-making and in considering the balance of benefit and harm.

### The quality of the evidence

Evidence was available from 8 RCTs that compared morphine with placebo, 1 RCT that compared morphine and midazolam and 1 RCT that compared morphine with fentanyl that only reported one relevant outcome. No evidence was found comparing morphine to paracetamol or non-pharmacological interventions. Additionally, no evidence was found for outcomes pertaining to unplanned or accidental extubation, hypotension requiring intervention, or parental satisfaction. The quality of the evidence in this review ranged from moderate to very low although the majority for all comparisons and outcomes was of low and very low quality.

The quality of evidence was most often downgraded because of the uncertainty around the risk estimate, heterogeneity in the population and methodological limitations affecting the risk of bias.

Uncertainty around the risk estimate was generally attributable to low event rates and small sample sizes.

Considerable heterogeneity was observed in the studies assessing pain and comfort scores, which may be attributed to the subjectivity of the outcome and variation in validated pain scales used. In view of this, studies were not meta-analysed, but rather assessed individually. Furthermore, approximately half of the studies did not report the number of days on ventilation as means, but rather as medians so imprecision could not be assessed for these studies.

Methodological limitations affecting the risk of bias were generally attributed to the majority of the trials giving open-label morphine to preterm babies in both arms and several of the trials containing less than 15 participants in 1 or both of the arms.

### Benefits and harms

Evidence regarding the efficacy of morphine compared to placebo in reducing pain and achieving sedation was limited, with inconsistency between study findings in babies undergoing potentially uncomfortable or painful procedures such as endotracheal suction and heel prick blood sampling. No evidence was found indicating that sedation or improved pain scores were achieved with morphine in those on respiratory support in other contexts. There was no difference in mortality rate between those given morphine compared with placebo. There was no evidence of overall difference in the risk of severe IVH with morphine versus placebo, but the guideline committee did note that in a subgroup analysis, there was low quality evidence suggesting a significantly higher rate of severe IVH in babies born between 27-29 weeks gestation. They also noted that there was a small (3 day) but statistically significant difference in the time to achieving full enteral feed in one study with a high risk of bias, those receiving morphine taking longer than a control group. Additionally, the committee were aware of side effects of morphine from their clinical knowledge, which include reduced gut motility, suppression of respiratory drive and dependency. Althought the evidence was of low quality, the committee felt that the balance of benefit versus harms was strong enough for them to make a recommendation to not use morphine.

The committee agreed that adverse effects associated with morphine could outweigh the benefits if it was used without evidence of pain. The committee discussed the potential consequences of under-treatment with morphine in preterm babies, but agreed that over-treatment would be more likely to lead to harms. However, the committee agreed that a recommendation to consider using morphine in preterm babies in whom pain had been identified would allow it to be used if required. However, as the committee agreed that even in this situation the harms may outweigh the benefits they made a recommendation to reassess its use regularly and minimise as far as possible.

The committee did not recommend the use of the synthetic opioid fentanyl because there was no evidence to suggest any advantage compared with morphine. Low quality evidence

from 1 RCT did not find a difference in incidence of severe IVH with fentanyl compared to morphine. The committee were also aware of its greater potency, shorter duration of action but that it may cause chest wall rigidity in a small number of cases.

There was insufficient evidence regarding paracetamol or non-pharmacological methods to make any recommendations. However the committee did not feel this was a priority to recommend for further research.

The committee believed that non-pharmacological interventions, such as containment holding, non-nutritive sucking and skin to skin contact may be useful and are likely to have fewer associated harms, but given the lack of evidence to support their use, they prioritised containment holding and made a research recommendation for a RCT to assess the effectiveness of morphine compared with containment holding for preterm babies on respiratory support.

### Cost effectiveness and resource use

There was no economic evidence on the cost effectiveness of morphine during respiratory support.

The committee discussed the potential costs and benefits associated with morphine. The committee noted that despite its low acquisition cost morphine may increase the risk of severe IVH in preterm babies born at 27-29 weeks gestation. The committee explained that all babies that survive severe IVH are expected to suffer long-term consequences including cerebral palsy and neurodevelopmental problems that may require expensive long-term care. The committee also noted a number of other side effects of morphine including reduced gut motility, suppression of respiratory drive and dependency that may potentially prolong the hospital stay and incur additional costs to the NHS.

Overall, the committee was of a view that morphine should be used only in cases where there is a clear evidence of pain and that babies on morphine should be reassessed regularly. The committee noted that regular reassessments would not incur significant extra resource implications to the healthcare system since these babies are already very closely monitored.

Due to a lack of clinical evidence the committee could not draw conclusions pertaining to the cost effectiveness of other treatment options used to manage pain in babies receiving respiratory support.

### References

### Anand 1999

Anand, K.J., Hall, R.W., Desai, N., Shephard, B., Bergqvist, L.L., Young, T.E., Boyle, E.M., Carbajal, R., Bhutani, V.K., Moore, M.B., Kronsberg, S.S., Barton, B.A., Effects of morphine analgesia in ventilated preterm neonates: primary outcomes from the NEOPAIN randomised trial, Lancet 2004; 363, 1673-1682

### Anand 2004

Anand, K. J. S., McIntosh, N., Lagercrantz, H., Pelausa, E., Young, T. E., Vasa, R., Analgesia and sedation in preterm neonates who require ventilatory support: Results from the NOPAIN trial, Archives of Pediatrics and Adolescent Medicine 1999, 153, 331-338

### Carbajal 2005

Carbajal, R., Lenclen, R., Jugie, M., Paupe, A., Barton, B. A., Anand, K. J., Morphine does not provide adequate analgesia for acute procedural pain among preterm neonates, Pediatrics 2005; 115, 1494-500

### Cignacco 2008

Cignacco, E., Hamers, J.P., Lingen, R.A., Zimmermann, L.J., Müller, R., Gessler, P., Nelle, M., Pain relief in ventilated preterms during endotracheal suctioning: a randomised controlled trial, Swiss Medical Weekly 2008;138, 635-645

### Dyke 1995

Dyke, M. P., Kohan, R., Evans, S., Morphine increases synchronous ventilation in preterm infants, Journal of Paediatrics and Child Health 1995;31, 176-179

### Menon 2008

Menon, G., Boyle, E. M., Bergqvist, L. L., McIntosh, N., Barton, B. A., Anand, K. J. S., Morphine analgesia and gastrointestinal morbidity in preterm infants: Secondary results from the NEOPAIN trial, Archives of Disease in Childhood: Fetal and Neonatal Edition 2008; 93, f362-f367

### Quinn 1993

Quinn, M.W., Wild, J., Dean, H.G., Hartley, R., Rushforth, J.A., Puntis, J.W., Levene, M.I., Randomised double-blind controlled trial of effect of morphine on catecholamine concentrations in ventilated pre-term babies, Lancet 1993; 342, 324-327

### Saarenmaa 1999

Saarenmaa, E., Huttunen, P., Leppaluoto, J., Meretoja, O., Fellman, V., Advantages of fentanyl over morphine in analgesia for ventilated newborn infants after birth: A randomised trial, Journal of Pediatrics 1999;134, 144-150

### Simons 2003

Simons, S.H, Dijk, M., Lingen, R.A., Roofthooft, D., Duivenvoorden, H.J., Jongeneel, N., Bunkers, C., Smink, E., Anand, K.J., Anker, J.N., Tibboel, D., Routine morphine infusion in preterm newborns who received ventilatory support: a randomised controlled trial, JAMA 2003; 290, 2419-27

# Review question 5.2 What is the effectiveness of using premedication for intubation in preterm babies?

### Introduction

Intubation is a potentially painful and distressing procedure. It has been suggested that the physiological distress caused by awake intubation may increase neonatal morbidity. However, while premedication for intubation with opioids or anaesthetic agents and muscle relaxants is routinely used for children and infants, it is not a common practice in babies. This review aims to explore the effectiveness of using premedication and to determine if there is an optimal premedication regimen for intubation in preterm babies.

### Summary of the protocol

See Table 3 for a summary of the population, intervention, comparison and outcome (PICO) characteristics of this review

Population	Preterm babies undergoing intubation:			
	<ul> <li>Exclusions:</li> <li>Preterm babies with congenital abnormalities excluding patent ductus arteriosus</li> <li>Preterm babies who are ventilated solely due to a specific non-respiratory comorbidity, such as sepsis, necrotising enterocolitis, neurological disorders, congenital heart disease</li> </ul>			
Intervention	Anticholinergics: • Atropine Analgesics: • Fentanyl • Remifentanyl • Morphine • Alfentanyl Sedatives: • Midazolam Anaesthetics: • Propofol Neuromuscular blockers: • Suxamethonium • Atracurium • Rocuronium			
Comparison	<ul> <li>Any premedication versus placebo/nothing</li> <li>Any premedication including neuromuscular blockers (single agent or combination of agents) versus any premedication</li> <li>Any premedication including atropine (single agent or combination of agents) versus any premedication</li> </ul>			

Table 3: Summary of the protocol (PICO table)

	Comparisons will be limited to intra-class and not include inter-class comparisons.
Outcome	<ul> <li>Critical outcomes:</li> <li>Ease of intubation (e.g. number of intubation attempts, time to successful intubation, failed intubation)</li> <li>Pain and comfort scores during intubation</li> <li>Adverse physiological response during intubation (e.g. hypoxia, heart rate and blood pressure changes, cortisol, catecholamines)</li> </ul>
	Important outcomes:
	<ul> <li>Neurodevelopmental outcome ≥18 months:         <ul> <li>Cerebral palsy (CP) (reported as presence or absence of condition, not severity of condition)</li> <li>Neurodevelopmental delay (reported as dichotomous outcomes, not continuous outcomes such as mean change in score)</li> <li>Severe (score of &gt;2 SD below normal on validated assessment scales, or on Bayley's assessment scale of mental developmental index (MDI) or psychomotor developmental index (PDI) &lt;70 or complete inability to assign score due to CP or severe cognitive delay)</li> <li>Moderate (score of 1-2 SD below normal on validated assessment scales, or on Bayley's assessment scale of mDI or PDI 70-84 )</li> </ul> </li> </ul>
	<ul> <li>Neurosensory impairment (reported as presence or absence of condition, not severity of condition) <ul> <li>Severe hearing impairment (for example, deaf)</li> <li>Severe visual impairment (for example blind)</li> </ul> </li> <li>Days on ventilation <ul> <li>Adverse drug reactions (e.g. atropine-induced tachycardia and viscid respiratory and gastrointestinal secretions, neuroblocker-induced hyperkalaemia and respiratory depression)</li> <li>Mortality prior to discharge</li> </ul> </li> </ul>

CP: cerebral palsy; MDI: mental development index; PDI: psychomotor developmental index; RCT: randomised controlled trial; SD: standard deviation

For full details see review protocol in appendix A

### **Clinical evidence**

### **Included studies**

For preterm babies on respiratory support, 6 randomised controlled trials (RCTs) were identified (Choong 2010; Durrmeyer 2018; Feltman 2011; Ghanta 2007; Lemyre 2004; Norman 2011).

One study (Lemyre 2004) compared any premedication versus placebo/nothing.

Three studies (Choong 2010; Durrmeyer 2018; Feltman 2011) compared any premedication including neuromuscular blockers (single agent or combination of agents) versus any premedication.

No studies compared any premedication including atropine (single agent or combination of agents) versus any premedication.

Two studies (Ghanta 2007; Norman 2011) compared neuromuscular blocker and atropine combinations.

See the literature search strategy in appendix B and study selection flow chart in appendix C. No meta-analyses were conducted for this review question as all the studies include different combination of drugs so there are no forest plots in appendix E.

### **Excluded studies**

Studies not included in this review, with reasons for their exclusion, are provided in appendix K.

### Summary of clinical studies included in the evidence review

Table 4 provides a brief summary of the included studies.

Study details	Participants	Interventions	Outcomes and Results	Comments
Choong 2010 Canada	N= 30 Preterm babies who were haemodynami cally stable, had existing IV access and for whom elective endotracheal intubation was anticipated	Atropine+remifentanyl+s aline vs atropine+fentanyl Intervention: drug 1, atropine (20 mcg/kg); drug 2, remifentanyl (3 mcg/kg) administered over 60 s; drug 3, normal saline placebo. Control: drug 1, atropine (20 mcg/kg); drug 2, fentanyl (2 mcg/kg administered over 60 s); drug 3, succinylcholine (2 mg/kg).	Time to successful intubation, number of intubation attempts, number intubated on first attempt Change in SpO <sub>2</sub> , change in blood pressure, change in heart rate Adverse events (trauma, chest wall rigidity)	Open-label suxamethoni um administered to some babies in the intervention arm
Durrmeyer 2018 France	N= 171 Hospitalised in the NICU, corrected PMA < 45 weeks, IV access, and required non- emergency or planned intubation	Atropine+atracurium+su fentanyl vs atropine+propofol Intervention: 15 ug/kg atropine, 0.3 mg/kg atracurium (additional doses 0.1 mg/kg), 0.1 ug/kg sufentanyl in babies < 1000 g or 0.2 ug/kg in babies > 1000 g Control: 15 ug/kg atropine, 2.5 mg/kg	Number of intubation attempts, duration of intubation, intubated on first attempt Prolonged hypoxia, change in heart rate, MABP, SPO <sub>2</sub> , transcutaneous partial carbon dioxide Adverse events	Open-label study drugs administered to babies in each arm

### Table 4: Summary of included studies

Specialist neonatal respiratory care: evidence reviews for sedation and analgesia FINAL (April 2019)

			Outcomes and	
Study details	Participants	Interventions	Outcomes and Results	Comments
		propofol in babies > 1000 or 1 mg/kg in babies < 1000 g		
Feltman 2011	N= 44	Atropine+fentanyl+rocur onium vs	Success rate on first attempt	N/A
US	All infants < 25 <sup>+6</sup> weeks corrected gestational age	atropine+fentayl Intervention: Atropine 0.02 mg kg <sup>-1</sup> followed by fentanyl 2 mg kg-1 followed by rocuronium 0.5mg kg <sup>-1</sup> Control: Atropine 0.02 mg kg-1 followed by fentanyl 2 mg kg <sup>-1</sup>		
Ghanta 2007	N= 66	Propofol vs morphine+atropine+sux amethonium	Time to successful intubation, multiple attempts to achieve	N/A
Australia	Newborn babies requiring elective or semi-elective intubation, sufficient time to obtain informed parental consent and had a subsequent need for semi- elective intubation	Intervention: single 2.5 mg/kg IV dose propofol to a maximum of 2 doses. Default to morphine + atropine + suxamethonium if sleep not achieved in 3 minutes or after second dose of propofol Control: morphine, 100 ug/kg; atropine, 10 ug/kg; and suxamethonium, 2 mg/kg. Two repeat doses of suxamethonium at 1 mg/kg each (maximum total dose of 4 mg/kg per intubation attempt) were administered if muscle relaxation was not achieved in 3 to 5 minutes. Repeat applications of suxamethonium up to a maximum total of 4 mg/kg were allowed	altempts to achieve successful intubation Intubation-related trauma (oropharyngeal trauma) Increase in serum lactate levels >2.2 mmol/L before and after intubation	
Lemyre 2004 Canada	N= 34 Preterm babies likely to need an elective oral or	Morphine vs placebo Intervention: morphine 0.2 mg/kg IV given over 1 minute, followed 5 minutes	Number of intubation attempts, intubation achieved at first attempt, intubation needing rescue intubator, duration of procedure	N/A
	nasotracheal	later by the intubation		

Specialist neonatal respiratory care: evidence reviews for sedation and analgesia FINAL (April 2019)

Ctudu deteile	Dentisinente	Internetions	Outcomes and	Commonto
Study details	Participants intubation, was less than 30 weeks gestation, was already ventilated, or was on nCPAP for respiratory distress	Interventions Control: placebo (0.9% NaCl), given over 1 minute, followed 5 minutes later by the intubation	Results Experienced some degree of severe hypoxemia, experienced hypoxemia, duration of severe hypoxemia, duration of hypoxemia Maximum increase in MABP from baseline, bradycardia during procedure	Comments
Norman 2011 Sweden	N= 34 Preterm babies with a GA < 37 weeks, had no administration of analgesics or sedative drugs during the previous 24 hours	Glycopyrrolate+suxamet honium+remifentanyl vs atropine+morphine Intervention: glycopyrrolate 5 mcg/kg; thiopental 2 mg/kg < 1000g or 3 mg/kg ≥ 1000g; suxamethonium 2 mg/kg; remifentanyl 1 mcg/kg Control: atropine 0.01 mg/kg; morphine 0.3 mg/kg	Total duration of intubation procedure, number of intubation attempts needed MABP	N/A

GA: gestational age; IV: intravenous; MABP: mean arterial blood pressure; NaCI: sodium chloride (salt); nCPAP: nasal continuous positive airway pressure; NICU: neonatal intensive care unit; PMA: postmenstrual age; RCT: randomised controlled trial; SpO<sub>2</sub>: peripheral oxygen saturation; s: seconds

See appendix D for full clinical evidence tables.

### Quality assessment of clinical studies included in the evidence review

See appendix F for full GRADE tables.

### **Economic evidence**

No economic evidence on the cost effectiveness of premedication regimens for intubation in preterm babies was identified by the literature searches of the economic literature undertaken for this guideline.

### Economic model

No economic modelling was undertaken for this review because the committee agreed that other topics were higher priorities for economic evaluation.

### **Clinical evidence statements**

### Comparison 1. Any premedication versus placebo/nothing

### Critical outcomes

### Ease of intubation

### Number of intubation attempts

### Morphine versus placebo (babies < 30 weeks)

 Moderate quality evidence from 1 RCT (n=34) showed no clinically significant difference in the number of intubation attempts among preterm babies with a gestational age of < 30 weeks who received morphine compared to those who received placebo.

### Time to achieve intubation

### Morphine versus placebo (babies < 30 weeks)

 Moderate quality evidence from 1 RCT (n=34) showed no clinically significant difference in the time to achieve intubation among preterm babies with a gestational age of < 30 weeks who received morphine compared to those who received placebo.

### Number of intubation attempts needing rescue intubation

### Morphine versus placebo

 Low quality evidence from 1 RCT (n=34) showed no clinically significant difference in the number of intubations needing rescue intubation among preterm babies with a gestational age of < 30 weeks who received morphine compared to those who received placebo.</li>

### Successfully intubated on first attempt

### Morphine versus placebo (babies < 30 weeks)

• Low quality evidence from 1 RCT (n=34) showed no clinically significant difference in the number of preterm babies who were successfully intubated on the first attempt among preterm babies with a gestational age of < 30 weeks who received morphine compared to those who received placebo.

### Pain and comfort scores during intubation

No studies reported on this critical outcome

### Adverse physiological response during intubation

### <u>Hypoxemia</u>

### Morphine versus placebo (babies < 30 weeks)

 Moderate quality evidence from 1 RCT (n=34) showed no clinically significant difference in the number of preterm babies developed hypoxemia during intubation among preterm babies with a gestational age of < 30 weeks who received morphine compared to those who received placebo.

### Duration of hypoxemia

### Morphine versus placebo (babies < 30 weeks)

 Moderate quality evidence from 1 RCT (n=34) showed a clinically significant increase in the duration of hypoxemia for preterm babies with a gestational age of < 30 weeks who received morphine compared to those who received placebo.

### Severe hypoxemia

### Morphine versus placebo (babies < 30 weeks)

 Low quality evidence from 1 RCT (n=34) showed no clinically significant difference in the number of preterm babies with a gestational age of < 30 weeks who developed severe hypoxemia among preterm babies who received morphine compared to those who received placebo.

### Duration of severe hypoxemia

### Morphine versus placebo (babies < 30 weeks)

 Moderate quality evidence from 1 RCT (n=34) showed no clinically significant difference in the duration of severe hypoxemia for preterm babies with a gestational age of < 30 weeks who received morphine compared to those who received placebo.

### Maximum increase in mean blood pressure

### Morphine versus placebo (babies < 30 weeks)

 Moderate quality evidence from 1 RCT (n=34) showed no clinically significant difference in maximum increase in mean blood pressure in mm Hg in preterm babies with a gestational age of < 30 weeks who received morphine compared to those who received placebo.</li>

### **Bradycardia**

### Morphine versus placebo (babies < 30 weeks)

 Moderate quality evidence from 1 RCT (n=34) showed there may be a clinically significant increase in the number of preterm babies experiencing bradycardia during intubation among preterm babies with a gestational age of < 30 weeks who received morphine compared to those who received placebo, however there is uncertainty around the risk estimate.

### Important outcomes

### Neurodevelopmental outcomes ≥ 18 months

• No studies reported on this important outcome

### Days on invasive ventilation

· No studies reported on this important outcome

### Adverse drug reactions

· No studies reported on this important outcome

### Mortality prior to discharge

• No studies reported on this important outcome

# Comparison 2. Any premedication including neuromuscular blockers (single agent or combination of agents) versus any premedication

### Critical outcomes

### Ease of intubation

### Intubated on first attempt

Fentanyl + suxamethonium + atropine versus remifentanyl + placebo + atropine (babies 25-30 weeks)

• Low quality evidence from 1 RCT (n=30) showed no clinically significant difference in the number of preterm babies intubated on the first attempt among preterm babies with a

gestational age of 25-30 weeks who received fentanyl + suxamethonium + atropine compared to those who received remifentanyl + placebo + atropine.

### Rocuronium + atropine + fentanyl versus atropine + fentanyl (babies < 36 weeks)

Very low quality evidence from 1 RCT (n=44) showed there may be a clinically significant increase in the number of preterm babies intubated on the first attempt among preterm babies with a gestational age of < 36 weeks who received rocuronium + atropine + fentanyl compared to those who received atropine + fentanyl, however there is uncertainty around the estimate.</li>

### Atropine + atracurium + sufentanyl versus atropine + propofol (babies 26-32 weeks)

• Low quality evidence from 1 RCT (n=168) showed no clinically significant difference in the number of preterm babies intubated on the first attempt among preterm babies with a gestational age of 26-32 weeks who received atropine + atracurium + sufentanyl compared to those who received atropine + propofol.

### Duration of intubation

### Fentanyl + suxamethonium + atropine versus remifentanyl + placebo + atropine (babies 25-30 weeks)

 Moderate quality evidence from 1 RCT (n=30) showed no clinically significant difference in the duration of intubation among preterm babies with a gestational age of 25-30 weeks who received fentanyl + suxamethonium + atropine compared to those who received remifentanyl + placebo + atropine.

### Atropine + atracurium + sufentanyl versus atropine + propofol (babies 26-32 weeks)

• Low quality evidence from 1 RCT (n=164) showed no clinically significant difference but a statistically significant decrease in the duration of intubation among preterm babies who with a gestational age of 26-32 weeks received atropine + atracurium + sufentanyl compared to those who received atropine + propofol.

### Number of intubation attempts

### Fentanyl + suxamethonium + atropine versus remifentanyl + placebo + atropine (babies 25-30 weeks)

 Moderate quality evidence from 1 RCT (n=30) showed no clinically significant difference in the number of intubation attempts among preterm babies with a gestational age of 25-30 weeks who received fentanyl + suxamethonium + atropine compared to those who received remifertanyl + placebo + atropine.

### Atropine + atracurium + sufentanyl versus atropine + propofol (babies 26-32 weeks)

• Low quality evidence from 1 RCT (n=171) showed no clinically significant difference in the number of intubation attempts among preterm babies with a gestational age of 26-32 weeks who received atropine + atracurium + sufentanyl compared to those who received atropine + propofol.

### Pain and comfort scores during intubation

• No studies reported on this critical outcome

### Adverse physiological response during intubation

### Prolonged hypoxia

### Atropine + atracurium + sufentanyl versus atropine + propofol (babies 26-32 weeks)

• Very low quality evidence from 1 RCT (n=163) showed no clinically significant difference in the number of prolonged periods of hypoxia among preterm babies with a gestational

age of 26-32 weeks who received atropine + atracurium + sufentanyl compared to those who received atropine + propolol.

### Change in SpO<sub>2</sub> (peripheral capillary oxygen saturation) from baseline during intubation, %

Fentanyl + suxamethonium + atropine versus remifentanyl + placebo + atropine (babies 25-30 weeks)

 Moderate quality evidence from 1 RCT (n=30) showed no clinically significant difference in the change in SpO<sub>2</sub> from baseline during intubation among preterm babies with a gestational age of 25-30 weeks who received compared to those who received fentanyl + suxamethonium + atropine compared to those who received remifentanyl + placebo + atropine.

# Atropine + atracurium + sufentanyl versus atropine + propofol, 1 minute after injection to 6 minutes after (babies 26-32 weeks)

• Moderate quality evidence from 1 RCT (n=165) showed no clinically significant difference in the change in SpO<sub>2</sub> 1 minute after the first injection to 6 minutes after among preterm babies with a gestational age of 26-32 weeks who received atropine + atracurium + sufentanyl compared to those who received atropine + propofol.

# Atropine + atracurium + sufentanyl versus atropine + propofol, 1 minute after injection to 9 minutes after (babies 26-32 weeks)

Low quality evidence from 1 RCT (n=164) showed there may be a clinically significant increase in the change in SpO<sub>2</sub> 1 minute after the first injection to 9 minutes after among preterm babies with a gestational age of 26-32 weeks who received atropine + atracurium + sufentanyl compared to those who received atropine + propofol but there is uncertainty around the risk estimate.

### Change in blood pressure from baseline during intubation, mm Hg

Fentanyl + suxamethonium + atropine versus remifentanyl + placebo + atropine (babies 25-30 weeks)

• Low quality evidence from 1 RCT (n=30) showed no clinically significant difference in the change in blood pressure from baseline during intubation among preterm babies with a gestational age of 25-30 weeks who received fentanyl + suxamethonium + atropine compared to those who received remifentanyl + placebo + atropine.

Atropine + atracurium + sufentanyl versus atropine + propofol, 1 minute after injection to 15 minutes after (babies 26-32 weeks)

• Low quality evidence from 1 RCT (n=157) showed a clinically significant decrease in the change in blood pressure after the first injection to 15 minutes after among preterm babies with a gestational age of 26-32 weeks who received atropine + atracurium + sufentanyl compared to those who received atropine + propofol.

# Atropine + atracurium + sufentanyl versus atropine + propofol, 1 minute after injection to 30 minutes after (babies 26-32 weeks)

• Low quality evidence from 1 RCT (n=150) showed a clinically significant decrease in the change in blood pressure 1 minute after the first injection to 30 minutes after among preterm babies who received atropine + atracurium + sufentanyl compared to those who received atropine + propofol.

### Change in heart rate from baseline during intubation, beats/minute

Fentanyl + suxamethonium + atropine versus remifentanyl + placebo + atropine (babies 25-30 weeks)

• Low quality evidence from 1 RCT (n=30) showed no clinically significant difference in the change in heart rate from baseline during intubation among preterm babies with a

gestational age of 25-30 weeks who received fentanyl + suxamethonium + atropine compared to those who received remifentanyl + placebo + atropine.

# Atropine + atracurium + sufentanyl versus atropine + propofol, 1 minute after injection to 6 minutes after (babies 26-32 weeks)

 Low quality evidence from 1 RCT (n=166) showed no clinically significant difference but a statistically significant increase in the change in heart rate 1 minute after the first injection to 6 minutes after among preterm babies with a gestational age of 26-32 weeks who received atropine + atracurium + sufentanyl compared to those who received atropine + propofol.

Atropine + atracurium + sufentanyl versus atropine + propofol, 1 minute after injection to 9 minutes after (babies 26-32 weeks)

• Low quality evidence from 1 RCT (n=166) showed a clinically significant increase in the change in heart rate 1 minute after the first injection to 9 minutes after among preterm babies with a gestational age of 26-32 weeks who received atropine + atracurium + sufentanyl compared to those who received atropine + propofol.

### Change in partial carbon dioxide pressure from baseline during intubation, mm Hg

Atropine + atracurium + sufentanyl versus atropine + propofol, 1 minute after injection to 15 minutes after (babies 26-32 weeks)

• Low quality evidence from 1 RCT (n=59) showed no clinically significant difference in the change in partial carbon dioxide pressure after the first injection to 15 minutes after among preterm babies with a gestational age of 26-32 weeks who received atropine + atracurium + sufentanyl compared to those who received atropine + propofol.

Atropine + atracurium + sufentanyl versus atropine + propofol, 1 minute after injection to 30 minutes after (babies 26-32 weeks)

• Low quality evidence from 1 RCT (n=59) showed a clinically significant increase in the change in partial carbon dioxide pressure 1 minute after the first injection to 30 minutes after among preterm babies with a gestational age of 26-32 weeks who received atropine + atracurium + sufentanyl compared to those who received atropine + propofol.

### Important outcomes

### Neurodevelopmental outcomes ≥ 18 months

• No studies reported on this important outcome

Days on invasive ventilation

• No studies reported on this important outcome

Adverse drug reactions

### Chest wall rigidity

### Fentanyl + suxamethonium + atropine versus remifentanyl + placebo + atropine (babies 25-30 weeks)

 Low quality evidence from 1 RCT (n=30) showed no clinically significant difference in the number of preterm babies who experienced chest wall rigidity during intubation among preterm babies with a gestational age of 25-30 weeks who received fentanyl + suxamethonium + atropine compared to those who received remifentanyl + placebo + atropine.

### Atropine + atracurium + sufentanyl versus atropine + propofol (babies 26-32 weeks)

• Low quality evidence from 1 RCT (n=163) showed a clinically significant decrease in the number of preterm babies who experienced chest wall rigidity among preterm babies with

a gestational age of 26-32 weeks who received atropine + atracurium + sufentanyl compared to those who received atropine + propolol.

### Viscid respiratory excretions

### Fentanyl + suxamethonium + atropine versus remifentanyl + placebo + atropine (babies 25-30 weeks)

 Low quality evidence from 1 RCT (n=30) showed no clinically significant difference in the number of preterm babies with a gestational age of 25-30 weeks who experienced trauma during intubation among preterm babies who received fentanyl + suxamethonium + atropine compared to those who received remifentanyl + placebo + atropine.

### Pneumothorax

Atropine + atracurium + sufentanyl versus atropine + propofol (babies 26-32 weeks)

 Very low quality evidence from 1 RCT (n=163) showed no clinically significant difference in the number of preterm babies who experienced pneumothorax among preterm babies with a gestational age of 26-32 weeks who received atropine + atracurium + sufentanyl compared to those who received atropine + propofol.

### Digestive tract perforation

### Atropine + atracurium + sufentanyl versus atropine + propofol (babies 26-32 weeks)

• Very low quality evidence from 1 RCT (n=163) showed no clinically significant difference in the number of preterm babies who experienced digestive tract perforation among preterm babies with a gestational age of 26-32 weeks who received atropine + atracurium + sufentanyl compared to those who received atropine + propofol.

### Pulmonary haemorrhage

### Atropine + atracurium + sufentanyl versus atropine + propofol (babies 26-32 weeks)

• Very low quality evidence from 1 RCT (n=160) showed no clinically significant difference in the number of preterm babies who experienced pulmonary haemorrhage among preterm babies with a gestational age of 26-32 weeks who received atropine + atracurium + sufentanyl compared to those who received atropine + propofol.

### Cardiac arrest

### Atropine + atracurium + sufentanyl versus atropine + propofol (babies 26-32 weeks)

 Very low quality evidence from 1 RCT (n=163) showed no clinically significant difference in the number of preterm babies with a gestational age of 26-32 weeks who experienced cardiac arrest among preterm babies who received atropine + atracurium + sufentanyl compared to those who received atropine + propofol.

### Supraventricular tachycardia

### Atropine + atracurium + sufentanyl versus atropine + propofol (babies 26-32 weeks)

 Very low quality evidence from 1 RCT (n=163) showed no clinically significant difference in the number of preterm babies who experienced supraventricular haemorrhage among preterm babies with a gestational age of 26-32 weeks who received atropine + atracurium + sufentanyl compared to those who received atropine + propofol.

### Pulmonary hypertension

### Atropine + atracurium + sufentanyl versus atropine + propofol (babies 26-32 weeks)

• Very low quality evidence from 1 RCT (n=163) showed no clinically significant difference in the number of preterm babies who experienced pulmonary hypertension among

preterm babies with a gestational age of 26-32 weeks who received atropine + atracurium + sufentanyl compared to those who received atropine + propofol.

### Aspiration syndrome

Atropine + atracurium + sufentanyl versus atropine + propofol (babies 26-32 weeks)

 Very low quality evidence from 1 RCT (n=163) showed no clinically significant difference in the number of preterm babies who experienced aspiration syndrome with a gestational age of 26-32 weeks among preterm babies who received atropine + atracurium + sufentanyl compared to those who received atropine + propofol.

### <u>Hyponatremia</u>

### Atropine + atracurium + sufentanyl versus atropine + propofol (babies 26-32 weeks)

 Very low quality evidence from 1 RCT (n=163) showed no clinically significant difference in the number of preterm babies with a gestational age of 26-32 weeks who experienced hyponatremia among preterm babies who received atropine + atracurium + sufentanyl compared to those who received atropine + propofol.

### Mortality prior to discharge

### Atropine + atracurium + sufentanyl versus atropine + propofol (babies 26-32 weeks)

• Very low quality evidence from 1 RCT (n=163) showed no clinically significant difference in mortality prior to discharge among preterm babies with a gestational age of 26-32 weeks who received atropine + atracurium + sufentanyl compared to those who received atropine + propofol.

# Comparison 3. Any premedication including atropine (single agent or combination of agents) versus any premedication

• There were no studies with this comparison

# Comparison 4. Comparisons comparing neuromuscular blocker and atropine combinations

### Critical outcomes

### Ease of intubation

### Time to successful intubation

Propofol versus morphine + atropine + suxamethonium (babies 25-31 weeks)

 Moderate quality evidence from 1 RCT (n=63) showed a clinically significant decrease in the time to achieve intubation in preterm babies with a gestational age of 25-31 weeks who received propofol compared to those who received morphine + atropine + suxamethonium.

# *Glycopyrrolate* + *thiopental* + *suxamethonium* + *remifentanyl versus atropine* + *morphine* (*babies* < 37 *weeks*)

• Low quality evidence from 1 RCT (n=34) showed a clinically significant decrease in the time to achieve intubation for preterm babies with a gestational age of < 37 weeks who received glycopyrrolate + thiopental + suxamethonium + remifentanyl compared to those who received atropine + morphine.

### Intubated on first attempt

### Propofol versus morphine + atropine + suxamethonium (babies 25-31 weeks)

 Moderate quality evidence from 1 RCT (n=63) showed no clinically significant difference in the number of preterm babies intubated on the first attempt among preterm babies with a gestational age of 25-31 weeks who received propofol compared to those who received morphine + atropine + suxamethonium.

### Number of attempts needed to achieve intubation

*Glycopyrrolate* + *thiopental* + *suxamethonium* + *remifentanyl versus atropine* + *morphine* (*babies* < 37 *weeks*)

 Low quality evidence from 1 RCT (n=34) showed no clinically significant difference in the number of attempts needed to achieve successful intubation in preterm babies with a gestational age of < 37 weeks who received glycopyrrolate + thiopental + suxamethonium + remifentanyl compared to those who received atropine + morphine.

### Pain and comfort scores during intubation

• No studies reported on this critical outcome

### Adverse physiological response during intubation

### Plasma cortisol concentrations

# *Glycopyrrolate* + *thiopental* + *suxamethonium* + *remifentanyl versus atropine* + *morphine* (*babies* < 37 *weeks*)

- Low quality evidence from 1 RCT (n=34) showed no clinically significant difference 20 minutes after intubation in plasma cortisol concentrations (nmol/L) for preterm babies with a gestational age of < 37 weeks who received glycopyrrolate + thiopental + suxamethonium + remiferentanyl compared to those who received atropine + morphine.</li>
- Low quality evidence from 1 RCT (n=34) showed no clinically significant difference 6 hours after intubation in plasma cortisol concentrations (nmol/L) for preterm babies with a gestational age of < 37 weeks who received glycopyrrolate + thiopental + suxamethonium + remifentanyl compared to those who received atropine + morphine.
- Low quality evidence from 1 RCT (n=34) showed no clinically significant difference 24 hours after intubation in plasma cortisol concentrations (nmol/L) for preterm babies with a gestational age of < 37 weeks who received glycopyrrolate + thiopental + suxamethonium + remiferentanyl compared to those who received atropine + morphine.

### Mean arterial blood pressure relative change from baseline during intubation

# *Glycopyrrolate* + *thiopental* + *suxamethonium* + *remifentanyl versus atropine* + *morphine* (*babies* < 37 *weeks*)

 Low quality evidence from 1 RCT (n=34) showed a clinically significant decrease in the mean arterial blood pressure relative change from baseline during intubation among preterm babies with a gestational age of < 37 weeks who received glycopyrrolate + thiopental + suxamethonium + remifentanyl compared to those who received atropine + morphine.

### Increase in serum lactate levels > 2.2 mmol/L

### Propofol versus morphine + atropine + suxamethonium (babies 25-31 weeks)

• Low quality evidence from 1 RCT (n=63) showed no clinically significant difference in the relative change in serum lactate levels > 2.2 mmol/L among preterm babies with a gestational age of 25-31 weeks who received propofol compared to those who received morphine + atropine + suxamethonium.

### Important outcomes

### Neurodevelopmental outcomes ≥ 18 months

• No studies reported on this important outcome

### Days on invasive ventilation

• No studies reported on this important outcome

### Adverse drug reactions

### Viscid respiratory secretions

### Propofol versus morphine + atropine + suxamethonium (babies 25-31 weeks)

 Low quality evidence from 1 RCT (n=63) showed no clinically significant difference in viscid respiratory secretions among preterm babies with a gestational age of 25-31 weeks who received propofol compared to those who received morphine + atropine + suxamethonium.

### Mortality prior to discharge

• No studies reported on this important outcome

### Economic evidence statements

• No economic evidence on the cost effectiveness of premedication regimens for intubation in preterm babies was available.

### The committee's discussion of the evidence

### Interpreting the evidence

### The outcomes that matter most

As one of the aims of premedication is to facilitate an easier intubation the committee agreed that the ease of intubation, specifically the number of intubation attempts and time to successful intubation, was a critical outcome. Adverse physiological events during intubation were also critical, as preterm babies' physiological responses to painful stimuli, such as endotracheal intubation, can have short-term detrimental cardiac and neurological effects, as well as leading to poor pain control and perception later on in infancy and childhood (Choong 2010). Adverse physiological events were therefore used as a surrogate outcome for the effect of premedications on neurodevelopmental delay, as there was no evidence for this outcome.

Premedication is also used to reduce pain and discomfort during intubation, so pain and comfort scores were critical outcomes, however, there was no evidence for these.

Days on ventilation and adverse drug reactions were considered important outcomes for interpreting the evidence due to their roles in indicating whether the drugs have any iatrogenic effects and how well preterm babies respond to intubation.

### The quality of the evidence

Evidence was available from 2 RCTs that compared any premedication versus a placebo; 2 RCTs that compared any premedication including neuromuscular blockers (single agent or combination of agents) versus any premedication; and 3 RCTs that compared neuromuscular blocker and atropine combinations. No studies were found comparing any premedication including atropine (single agent or combination of agents) versus any premedication. The quality of the evidence in this review ranged from moderate to very low although the majority for all comparisons and outcomes was of low and very low quality.

There was no evidence for pain and comfort scores during intubation, neurodevelopmental outcomes  $\geq$  18 months, days on ventilation, adverse drug reactions, or mortality prior to discharge. While some outcomes, such as changes in mean arterial blood pressure could have been interpreted as adverse drug reactions, the presentation of many of the drugs in combination with others meant that it was not possible to isolate which drug was causing the effect. Thus, such outcomes were grouped as adverse physiological responses during intubation.

The quality of evidence was most often downgraded because of the uncertainty around the risk estimate and methodological limitations affecting the risk of bias.

Uncertainty around the risk estimate was generally attributable to low event rates and small sample sizes. Furthermore, approximately half of the studies did not report the number of days on ventilation as means, but rather as medians so imprecision could not be assessed for these studies.

Methodological limitations affecting the risk of bias were generally attributed to several studies not reporting the method for randomisation, treatment allocation, or blinding, not reporting all outcomes that were stated in the protocol and one trial containing less than 15 participants in both arms.

The low quality of the evidence impacted the decision-making and the strength of the recommendations, as the small sample sizes examining multiple agents made it difficult to isolate individual drug effects. Due to the insufficient evidence to make strong recommendations the committee made a 'consider' recommendation and prioritised making a research recommendation.

### Benefits and harms

The committee agreed that there was little evidence of benefit for morphine used alone and that morphine alone had been shown to lead to harms such as an increased duration and severity of hypoxaemia. Combinations that included morphine as an analgesic took longer to achieve successful intubation and led to larger changes from baseline in mean arterial blood pressure during intubation compared to other combinations.

Some combinations of drugs led to some benefits such as a decreased number of intubation attempts, a decreased time to achieve intubation and an increase in the number of intubations successful on first attempt. This was achieved without any evidence of adverse physiological effects. However, as such a varied number of combinations had been used in the studies included in the review, it was difficult to ascertain exactly which drugs provided the best combination. Although there was no apparent difference between dual and triple combinations, there were no comparisons that assessed combinations to "no treatment." This means that there may have been no difference between dual and triple combinations because they were equally effective (compared to no treatment) or equally ineffective.

When propofol (an anaesthetic agent) alone was compared to a combination of agents that included a neuromuscular blocker, propofol was faster in achieving successful intubation and led to smaller changes from baseline in mean arterial blood pressure during intubation.

The committee were aware that analgesics with a slower onset of action (such as morphine) were not usually useful in intubation as they did not act fast enough to provide any benefit and that analgesics with a faster onset of action (such as fentanyl or remifertanil) were preferable, and hence suggested fentanyl as an example of an analgesic that could be used.

The committee agreed that using a combination of agents for intubation or propofol alone was likely to lead to easier intubation, reduce pain and discomfort for the baby and would not lead to adverse physiological effects.

#### Cost effectiveness and resource use

There was no economic evidence on the cost effectiveness of premedications for elective intubation in preterm babies.

The strategy utilising an analgesic and either a neuromuscular blocking or anaesthetic agent is associated with a potential reduction in the number of attempts and the time to achieve intubation. The committee noted the low acquisition costs associated with premedications and the lack of any associated harms. Failure to intubate or prolonged time to intubation is associated with delays in providing an airway and/or assisted invasive ventilation and surfactant administration. This can have severe consequences for a baby and require costly care.

The committee also noted that the use of propofol in preterm babies is associated with a high amount of wastage due to it being dispensed in adult-sized, single-use vials. Drug wastage results in incremental costs without incremental value to patients. However, the NHS indicative price for propofol is relatively low (i.e. £2.16 per vial) (BNF, 2018) and the incorporation of wastage is unlikely to impact significantly the incremental cost-effectiveness.

Given the above, the committee were of a view that a strategy utilising an analgesic and a neuromuscular blocking agent, or an anaesthetic agent is expected to represent the most cost-effective use of NHS resources.

#### Other factors the committee took into account

The committee noted that there is currently a wide variety of practice between units: some units used a combination premedication already, some used morphine, fentanyl, midazolam or propofol alone and some did not use premedication. The recommendations might therefore lead to a change in practice in some units.

While morphine as a single or combination of agents may be associated with more harms than benefits, the committee noted that intubation may be a painful procedure and that the one-time use of morphine during this procedure would provide pain relief, if the baby appeared to be in pain

### References

#### Choong 2010

Choong,K., Alfaleh,K., Doucette,J., Gray,S., Rich,B., Verhey,L., Paes,B., Remifentanyl for endotracheal intubation in neonates: A randomised controlled trial, Archives of Disease in Childhood: Fetal and Neonatal Edition 2010; 95, F80-F84

#### Durrmeyer 2018

Durrmeyer, X., Breinig, S., Claris, O., Tourneux, P., Alexandre, C., Saliba, E., Beuchee, A., Jung, C., Levy, C., Marchand-Martin, L., Marcoux, M. O., Dechartres, A., Danan, C., Effect of atropine with propofol vs atropine with atracurium and sufentanyl on oxygen desaturation in neonates requiring nonemergency intubation a randomized clinical trial, JAMA 2018, 319, 1790-1801

#### Feltman 2011

Feltman, D.M., Weiss, M.G., Nicoski, P., Sinacore, J., Rocuronium for nonemergent intubation of term and preterm infants, Journal of Perinatology 2011; 31, 38-43

#### Ghanta 2007

Ghanta, S., Abdel-Latif, M. E., Lui, K., Ravindranathan, H., Awad, J., Oei, J., Propofol compared with the morphine, atropine and suxamethonium regimen as induction agents for

neonatal endotracheal intubation: A randomised, controlled trial, Pediatrics 2007;119, e1248-e1255

#### Lemyre 2004

Lemyre, Brigitte, Doucette, Joanne, Kalyn, Angela, Gray, Shari, Marrin, Michael L., Morphine for elective endotracheal intubation in neonates: a randomised trial [ISRCTN43546373], BMC Pediatrics 2004; 4, 20-20

#### Norman 2011

Norman, E., Wikstrom, S., Hellstrom-Westas, L., Turpeinen, U., Hamalainen, E., Fellman, V., Rapid sequence induction is superior to morphine for intubation of preterm infants: A randomised controlled trial, Journal of Pediatrics 2011; 159, 893-899

# **Appendices**

## Appendix A – Review protocols

### Review protocol for question 5.1 What is the effectiveness of morphine during respiratory support?

Field (based on PRISMA-P	Content
Review question in SCOPE	Is morphine effective and safe to use during assisted ventilation?
Review question in guideline	What is the effectiveness of morphine during respiratory support?
Type of review question	Intervention
Objective of the review	To determine if morphine improve outcomes in babies requiring respiratory support
Eligibility criteria – population/disease/condition/issue/domain	<ul> <li>Preterm babies receiving respiratory support</li> <li>Exclusions: <ul> <li>Preterm babies with any congenital abnormalities except patent ductus arteriosus</li> <li>Preterm babies who are ventilated solely due to a specific non-</li> </ul> </li> </ul>
	respiratory comorbidity, such as sepsis, necrotising enterocolitis, neurological disorders. RCTs with <15 participants in each arm will not routinely be included. Consideration will be given to their inclusion if the evidence from larger RCTs is judged not to be sufficient – in quality or quantity. Studies where >2/3 of preterm babies receive respiratory support will be included in the review
Eligibility criteria – intervention(s)/exposure(s)/prognostic factor(s)	Morphine
Eligibility criteria – comparator(s)/control or reference (gold) standard	<ul><li>Placebo/no intervention</li></ul>
	Other non-opioid analgesics:

Field (based on PRISMA-P	Content
	Paracetamol
	Other opioids: • Fentanyl • Sedatives: • Midazolam Non-pharmacological interventions: • Sucrose (EBM, non-nutritive sucking) • Postural support • Postural support • Positioning aids • Swaddling • Containment holding • Skin to skin contact
	<ul> <li>Comparisons:</li> <li>Morphine versus each comparator listed, inter-group comparisons will not be considered.</li> </ul>
Outcomes and prioritisation	Critical outcomes: Mortality prior to discharge Severe intraventricular haemorrhage (IVH) (grade 3 or 4) Pain and comfort scores Important outcomes: Unplanned or accidental extubation Days to achieve full enteral feeding Hypotension which requires intervention Parental satisfaction
Eligibility criteria – study design	Systematic reviews of RCTs RCTs

Field (based on PRISMA-P	Content
	If insufficient RCTs: prospective cohort studies
	If insufficient prospective cohort studies: retrospective cohort studies
Other inclusion exclusion criteria	<ul> <li>Inclusion: <ul> <li>English-language</li> <li>Developed countries with a neonatal care system similar to the UK (e.g. OECD countries)</li> <li>Studies conducted post 1990</li> </ul> </li> <li>Exclusion: <ul> <li>Analgesics or sedatives used as pre-medication</li> </ul> </li> </ul>
Proposed sensitivity/sub-group analysis, or meta-regression	Stratified analyses based on the following sub-groups of ventilated preterm babies: Gestational age: • <26+6 weeks • 27-31+6 weeks • 32-36+6 weeks Ventilation techniques: • Non-invasive • Invasive
Selection process – duplicate screening/selection/analysis	Sifting, data extraction, appraisal of methodological quality and GRADE assessment will be performed by the systematic reviewer. Resolution of any disputes will be with the senior systematic reviewer and the Topic Advisor. Quality control will be performed by the senior systematic reviewer. Dual sifting and data extraction will not be undertaken for this question.
Data management (software)	Pairwise meta-analyses will be performed using Cochrane Review Manager (RevMan5). 'GRADEpro' will be used to assess the quality of evidence for each outcome.

Field (based on PRISMA-P	Content
	NGA STAR software will be used for study sifting, data extraction, recording quality assessment using checklists and generating bibliographies/citations.
Information sources – databases and dates	Sources to be searched: Medline, Medline In-Process, CCTR, CDSR, DARE, HTA, Embase Limits (e.g. date, study design): Apply standard animal/non-English language exclusion Limit to RCTs and systematic reviews in first instance but download all results Dates: from 1990 Studies conducted post 1990 will be considered for this review question, as the GC felt that significant advances have occurred in ante-natal and post-natal respiratory management since this time period and outcomes for preterm babies prior to 1990 are not the same as post 1990.
Identify if an update	Not an update
Author contacts	Developer: NGA
Highlight if amendment to previous protocol	For details please see section 4.5 of Developing NICE guidelines: the manual
Search strategy	For details please see appendix B
Data collection process – forms/duplicate	A standardised evidence table format will be used and published as appendix D (clinical evidence tables) or H (economic evidence tables).
Data items – define all variables to be collected	For details please see evidence tables in appendix D (clinical evidence tables) or H (economic evidence tables).
Methods for assessing bias at outcome/study level	Standard study checklists were used to critically appraise individual studies. For details please see section 6.2 of Developing NICE guidelines: the manual The risk of bias across all available evidence was evaluated for each outcome using an adaptation of the 'Grading of Recommendations Assessment, Development and Evaluation (GRADE) toolbox' developed by the international GRADE working group http://www.gradeworkinggroup.org/

Field (based on PRISMA-P	Content
Criteria for quantitative synthesis (where suitable)	For details please see section 6.4 of Developing NICE guidelines: the manual
Methods for analysis – combining studies and exploring (in)consistency	<ul> <li>Appraisal of methodological quality:</li> <li>The methodological quality of each study will be assessed using an appropriate checklist: <ul> <li>AMSTAR for systematic reviews</li> <li>Cochrane risk of bias tool for RCTs</li> <li>Cochrane risk of bias tool for non-randomised studies</li> </ul> </li> <li>The quality of the evidence for an outcome (i.e. across studies) will be assessed using GRADE.</li> <li>Synthesis of data:</li> <li>Pairwise meta-analysis will be conducted where appropriate</li> <li>When meta-analysis continuous data, final and change scores will be pooled and if any studies reports both, the method used in the majority of studies will be analysed.</li> <li>Minimally important differences:</li> <li>Default values will be used of: 0.8 and 1.25 for dichotomous outcomes; 0.5 times SD for continuous outcomes, unless more appropriate values are identified by the guideline committee or in the literature.</li> <li>Mortality – any change (statistically significant)</li> </ul>
Meta-bias assessment – publication bias, selective reporting bias	For details please see section 6.2 of Developing NICE guidelines: the manual. If sufficient relevant RCT evidence is available, publication bias will be explored using RevMan software to examine funnel plots. Trial registries will be examined to identify missing evidence: Clinical trials.gov, NIHR Clinical Trials Gateway
Assessment of confidence in cumulative evidence	For details please see sections 6.4 and 9.1 of Developing NICE guidelines: the manual
Rationale/context – Current management	For details please see the introduction to the evidence review in the full guideline.
Describe contributions of authors and guarantor	A multidisciplinary committee developed the guideline. The committee was convened by The National Guideline Alliance and chaired by Dr

Field (based on PRISMA-P	Content
	Janet Rennie in line with section 3 of Developing NICE guidelines: the manual.
	Staff from The National Guideline Alliance undertook systematic literature searches, appraised the evidence, conducted meta-analysis and cost-effectiveness analysis where appropriate and drafted the guideline in collaboration with the committee. For details please see the methods chapter of the full guideline.
Sources of funding/support	The National Guideline Alliance is funded by NICE and hosted by the Royal College of Obstetricians and Gynaecologists
Name of sponsor	The National Guideline Alliance is funded by NICE and hosted by the Royal College of Obstetricians and Gynaecologists
Roles of sponsor	NICE funds The National Guideline Alliance to develop guidelines for those working in the NHS, public health and social care in England
PROSPERO registration number	Not registered

### Review protocol for question 5.2 What is the effectiveness of using premedication for intubation in preterm babies?

• •	
Field (based on PRISMA-P	Content
Review question in SCOPE	New question
Review question in guideline	What is the effectiveness of using premedication for intubation in preterm babies?
Type of review question	Intervention
Objective of the review	To determine the optimal premedication regimen (if any) for intubation in preterm babies
Eligibility criteria – population/disease/condition/issue/domain	<ul> <li>Preterm babies undergoing intubation</li> <li>Exclusions:</li> <li>Preterm babies with congenital abnormalities excluding patent</li> </ul>
	ductus arteriosus
	<ul> <li>Preterm babies who are ventilated solely due to a specific non- respiratory comorbidity, such as sepsis, necrotising enterocolitis, neurological disorders, congenital heart disease</li> </ul>

Field (based on PRISMA-P	Content
	<ul> <li>RCTs with &lt;15 participants in each arm will not routinely be included. Consideration will be given to their inclusion if the evidence from larger RCTs is judged not to be sufficient – in quality or quantity.</li> </ul>
Eligibility criteria – intervention(s)/exposure(s)/prognostic factor(s)	Anticholinergics • Atropine Analgesics • Fentanyl • Remifentanyl • Morphine • Alfentanyl Sedatives • Midazolam Anaesthetics • Propofol Neuromuscular blockers • Suxamethonium • Atracurium • Rocuronium
Eligibility criteria – comparator(s)/control or reference (gold) standard	<ul> <li>Comparisons: <ul> <li>Any premedication versus placebo/ nothing</li> <li>Any premedication including neuromuscular blockers (single agent or combination of agents) versus any premedication</li> <li>Any premedication including atropine (single agent or combination of agents) versus any premedication</li> </ul> </li> </ul>

Field (based on PRISMA-P	Content
	Comparisons will be limited to intra-class and not include inter-class comparisons.
Outcomes and prioritisation	Critical outcomes:
	<ul> <li>Ease of intubation (e.g. number of intubation attempts, time to successful intubation, failed intubation)</li> </ul>
	Pain and comfort scores during intubation
	<ul> <li>Adverse Physiological response during intubation (e.g. Hypoxia, heart rate and blood pressure changes, cortisol, catecholamines)</li> </ul>
	Important outcomes:
	• Neurodevelopmental outcome ≥18 months:
	<ul> <li>Cerebral palsy (reported as presence or absence of condition, not severity of condition)</li> </ul>
	<ul> <li>Neurodevelopmental delay (reported as dichotomous outcomes, not continuous outcomes such as mean change in score)</li> </ul>
	<ul> <li>Severe (sore of &gt;2 SD below normal on validated assessment scales, or on Bayley's assessment scale of mental developmental index (MDI) or psychomotor developmental index (PDI) &lt;70 or complete inability to assign score due to CP or severe cognitive delay)</li> </ul>
	<ul> <li>Moderate (score of 1-2 SD below normal on validated assessment scales, or on Bayley's assessment scale of MDI or PDI 70-84)</li> </ul>
	<ul> <li>Neurosensory impairment (reported as presence or absence of condition, not severity of condition)</li> </ul>
	<ul> <li>Severe hearing impairment (e.g deaf)</li> </ul>
	<ul> <li>Severe visual impairment (e.g blind)</li> </ul>
	Days on invasive ventilation
	<ul> <li>Adverse Drug reactions (e.g. Atropine induced tachycardia and viscid respiratory and gastrointestinal secretions, neuroblocker induced hyperkalaemia and respiratory depression)</li> </ul>

Field (based on PRISMA-P	Content
	Mortality prior to discharge
Eligibility criteria – study design	<ul> <li>Systematic reviews of RCTs</li> <li>RCTs</li> <li>If insufficient RCTs: prospective cohort studies</li> <li>If insufficient prospective cohort studies: retrospective cohort studies</li> </ul>
Other inclusion exclusion criteria	<ul> <li>Inclusion:</li> <li>English-language</li> <li>Developed countries with a neonatal care system similar to the UK (e.g. OECD countries)</li> <li>Studies conducted post 1990</li> </ul>
Proposed sensitivity/sub-group analysis, or meta-regression	Stratified analyses based on the following sub-groups of preterm babies: Gestational age: • <26+6 weeks • 27-31+6 weeks • 32-36+6 weeks
Selection process – duplicate screening/selection/analysis	Sifting, data extraction, appraisal of methodological quality and GRADE assessment will be performed by the systematic reviewer. Resolution of any disputes will be with the senior systematic reviewer and the Topic Advisor. Quality control will be performed by the senior systematic reviewer. Dual sifting and data extraction will not be undertaken for this question.
Data management (software)	<ul> <li>Pairwise meta-analyses will be performed using Cochrane Review Manager (RevMan5).</li> <li>'GRADEpro' will be used to assess the quality of evidence for each outcome.</li> <li>NGA STAR software will be used for study sifting, data extraction, recording quality assessment using checklists and generating bibliographies/citations.</li> </ul>
Information sources – databases and dates	Sources to be searched: Medline, Medline In-Process, CCTR, CDSR, DARE, HTA, Embase

Field (based on PRISMA-P	Content
	<ul> <li>Limits (e.g. date, study design):</li> <li>Apply standard animal/non-English language exclusion</li> <li>Limit to RCTs and systematic reviews in first instance but download all results</li> <li>Dates: from 1990</li> </ul> Studies conducted post 1990 will be considered for this review question, as the GC felt that significant advances have occurred in ante-natal and postnatal respiratory management since this time period and outcomes for preterm babies prior to 1990 are not the same as post 1990.
Identify if an update	Not an update
Author contacts	Developer: NGA
Highlight if amendment to previous protocol	For details please see section 4.5 of Developing NICE guidelines: the manual
Search strategy	For details please see appendix B
Data collection process – forms/duplicate	A standardised evidence table format will be used and published as appendix D (clinical evidence tables) or H (economic evidence tables).
Data items – define all variables to be collected	For details please see evidence tables in appendix D (clinical evidence tables) or H (economic evidence tables).
Methods for assessing bias at outcome/study level	<ul> <li>Standard study checklists were used to critically appraise individual studies.</li> <li>For details please see section 6.2 of Developing NICE guidelines: the manual</li> <li>Appraisal of methodological quality:</li> <li>The methodological quality of each study will be assessed using an appropriate checklist: <ul> <li>AMSTAR for systematic reviews</li> <li>Cochrane risk of bias tool for RCTs</li> <li>Cochrane risk of bias tool for non-randomised studies</li> </ul> </li> <li>The quality of the evidence for an outcome (i.e. across studies) will be assessed using GRADE.</li> </ul>

Field (based on PRISMA-P	Content
	The risk of bias across all available evidence was evaluated for each outcome using an adaptation of the 'Grading of Recommendations Assessment, Development and Evaluation (GRADE) toolbox' developed by the international GRADE working group http://www.gradeworkinggroup.org/
Criteria for quantitative synthesis (where suitable)	For details please see section 6.4 of Developing NICE guidelines: the manual
Methods for analysis – combining studies and exploring (in)consistency	Synthesis of data: Pairwise meta-analysis will be conducted where appropriate When meta-analysing continuous data, final and change scores will be pooled and if any studies reports both, the method used in the majority of studies will be analysed. Minimally important differences: Default values will be used of: 0.8 and 1.25 for dichotomous outcomes; 0.5 times SD for continuous outcomes, unless more appropriate values are identified by the guideline committee or in the literature. Mortality – any change (statistically significant)
Meta-bias assessment – publication bias, selective reporting bias	For details please see section 6.2 of Developing NICE guidelines: the manual. If sufficient relevant RCT evidence is available, publication bias will be explored using RevMan software to examine funnel plots. Trial registries will be examined to identify missing evidence: Clinical trials.gov, NIHR Clinical Trials Gateway
Assessment of confidence in cumulative evidence	For details please see sections 6.4 and 9.1 of Developing NICE guidelines: the manual
Rationale/context – Current management	For details please see the introduction to the evidence review in the full guideline.
Describe contributions of authors and guarantor	A multidisciplinary committee developed the guideline. The committee was convened by The National Guideline Alliance and chaired by Dr Janet Rennie in line with section 3 of Developing NICE guidelines: the manual. Staff from The National Guideline Alliance undertook systematic literature searches, appraised the evidence, conducted meta-analysis and cost-

Field (based on PRISMA-P	Content
	effectiveness analysis where appropriate and drafted the guideline in collaboration with the committee. For details please see the methods chapter of the full guideline.
Sources of funding/support	The National Guideline Alliance is funded by NICE and hosted by the Royal College of Obstetricians and Gynaecologists
Name of sponsor	The National Guideline Alliance is funded by NICE and hosted by the Royal College of Obstetricians and Gynaecologists
Roles of sponsor	NICE funds The National Guideline Alliance to develop guidelines for those working in the NHS, public health and social care in England
PROSPERO registration number	Not registered to PROSPERO

## **Appendix B – Literature search strategies**

# Literature search strategies for question 5.1 What is the effectiveness of morphine during respiratory support?

#### Systematic reviews and RCTs

Date of initial search: 13/06/2017

Database: Embase 1980 to 2017 Week 24, Ovid MEDLINE(R) Epub Ahead of Print, In-Process & Other Non-Indexed Citations, Ovid MEDLINE(R) Daily and Ovid MEDLINE(R) 1946 to Present

Date of updated search: 26/06/2018

Database(s): Embase 1980 to 2018 Week 26, Ovid MEDLINE(R) Epub Ahead of Print, In-Process & Other Non-Indexed Citations, Ovid MEDLINE(R) Daily and Ovid MEDLINE(R) 1946 to Present

Obstitution           exp Infant, Newborn/ use ppez           prematurity/ use emez           (infan' or neonat' or new-onat' or newborn' or baby or babies).ti,ab.jw,nw.           (ipterm or pre-matur' or pre-matur' or pre?mie' or premie'').tw.           exp low birth weight/ use emez           (low adj3 birth adj3 weigh').tw.           (LBW or VLBW).tw.           9           exp Intensive Care, Neonatal/ use ppez           10         exp Intensive Care, Neonatal/ use ppez           11         exp Intensive Care Units, Neonatal/ use ppez           12         neomotal intensive care unit use emez           13         (special and care and baby and unit').tw.           14         ((newborn intensive Say Indome, Newborn/ use ppez           15         (SCBU or NICU).tw.           16         exp Respiratory Distress Syndrome/ use emez           17         neonatal respiratory distress syndrome/ use emez           18         or/1-17           19         exp Respiratory Distress Syndrome/ use emez           21         exp assisted ventiliation/ use emez           22         exp assisted ventiliation/ use emez           23         exp Ventiliator, Merchanizal use ppez           24         exp Ventiliator, Merchanizal use ppez           25         (vent	#	Searches
2       newborn/ use emez         3       prematurity/ use emez         4       (infan* or neonat* or neo-nat* or newborn* or baby or babies).ti, ab, jw, nw.         5       (ipreterm or pre-term or prematur* or pre-matur* or pre?mie* or premie*1).tw.         6       exp low birth weight/ use emez         7       (itow adj3 birth adj3 weight).tw.         8       (LBW or VLBW/).tw.         9       exp Intensive Care. Neonatal/ use ppez         10       newborn intensive care (use emez         11       exp Intensive Care unit/ use emez         12       neonatal intensive care unit/ use emez         13       (special and care and baby and unit*).tw.         14       ((newborn or neonatal) adj ICU*1).tw.         15       (SCBU or NICU).tw.         16       exp Respiratory Distress Syndrome. Newborn/ use ppez         17       neonatal respiratory distress syndrome/ use emez         18       orf-17         19       exp Prespiratory distress syndrome/ use emez         21       exp artificial ventilation/ use emez         22       exp ventilator/ use emez         23       exp Ventilator or respirators or intubat*).tw.         24       exp ventilator/ use emez         25       (wentilat* or respirators or or sygen*) adj3 (sup		
3         prematurity/ use emez           4         (infan* or neonat* or newborn* or baby or babies).ti,ab,jw,nw.           5         (preterm or pre-term or prematur* or pre-matur* or pre?mie* or premie*1).tw.           6         exp low birth weight/ use emez           7         (tow adj3 birth adj3 weigh?).tw.           8         (LBW or VLBW).tw.           9         exp Intensive Care. Neonatal/ use ppez           10         newborn intensive care. Nue antal/ use ppez           11         exp Intensive Care Units, Neonatal/ use ppez           12         neonatal intensive care and baby and unit?).tw.           13         (Special and care and baby and unit?).tw.           14         (fnewborn or neonatal: alg (ICU*1).tw.           15         (SCBU or NICU).tw.           16         exp Respiratory Distress Syndrome, Newborn/ use ppez           17         neonatal respirators or distress syndrome/ use emez           28         or/1-17           19         exp Intubation, Intratrachea/ use ppez           21         exp assisted ventilation/ use emez           22         exp assisted ventilation/ use emez           23         exp Ventilators, Mechanical/ use ppez           24         exp Ventilators, Mechanical/ use ppez           25         ((respirat* or r		
4         (Infan* or neonat* or neo-nat* or newborn* or babies).ii.ab.jw.nw.           5         (preterm or pre-term or prematur* or pre-matur* or pre?mie* or premie*1).tw.           6         exp low birth weight/ use emez           7         (Iow adj3 birth adj3 weigh*).tw.           8         (LBW or VLBW).tw.           9         exp Intensive Care. Neonatal/ use ppez           10         newborn intensive care (use emez           11         exp Intensive Care unit/ use emez           12         neonatal intensive care unit/ use emez           13         (special and care and baby and unit*).tw.           14         ((newborn or neonatal) adj (CU*1).tw.           15         (SCBU or NICU).tw.           16         exp Respiratory Distress Syndrome, Newborn/ use ppez           17         neonatal respiratory distress syndrome/ use emez           18         or/1-17           19         exp Respiratory Distress Syndrome/ use ppez           21         exp antificial ventilation/ use emez           22         exp assisted ventilation/ use emez           23         exp Ventilators, Mechanical/ use ppez           24         exp ventilator/ use mez           25         (ventilator/ use emez           26         (ventilator/ use emez		
5         (preferm or pre-lerm or prematur* or pre-matur* or pre?mie* or premie*1).tw.           6         exp low birth weight/ use emez           7         (LBW or VLBW).tw.           9         exp Intensive Care, Neonatal/ use ppez           10         newborn intensive care/ use emez           11         exp Intensive Care Units, Neonatal/ use ppez           12         neonatal intensive care unit use emez           13         (Special and care and baby and unit*).tw.           14         ((newborn or neonatal) all (ICU*1).tw.           15         (SCBU or NICU).tw.           16         exp Respiratory Distress Syndrome, Newborn/ use ppez           17         neonatal respiratory distress syndrome, Vewborn/ use ppez           18         or/1-17           19         exp Respiratory Distress Syndrome/ use pez           20         exp Intubation, Intratracheal/ use ppez           21         exp ventilatori use emez           22         exp assisted ventilation/ use emez           23         exp ventilatori use emez           24         exp ventilatori use emez           25         (ventilat or respirator or respirators or intubat*).tw.           26         (ventilat or respirator or respirators or intubat*).tw.           27         nasal cannula.tw.		
6       exp low birth weight/use emez         7       (low adj3 birth adj3 weigh*).tw.         8       (LBW or VLBW).tw.         9       exp Intensive Care, Neonatal/ use ppez         11       exp Intensive Care use emez         12       neomatal intensive care use emez         13       exp and the use of the		
7       (low adj 2 birth adj 3 weigh*).tw.         8       (LBW or VLBW).tw.         9       exp Intensive Care, Neonatal/ use ppez         11       exp Intensive Care (unis, Neonatal/ use ppez         12       neonatal intensive care unit/ use emez         13       (special and care and baby and unit').tw.         14       ((newborn or neonatal) adj (DU*1).tw.         15       (SCBU or NICU).tw.         16       exp Respiratory Distress Syndrome, Newborn/ use ppez         17       neonatal respiratory distress syndrome/ use emez         20       exp Respiration, Artificial/ use ppez         21       exp Respiration, Artificial/ use ppez         22       exp assisted ventilation / use emez         23       exp Ventilator, use emez         24       exp ventilator/ use emez         25       (ventilat' or respiratory enspiratory or oxygen*) adj3 (support* or assist* or artificial or control* or oscillat* or pressure).tw.         26       or/19-27         27       nasal cannula.tw.         28       exp Fentanyl/ use ppez         39       Morphine/ use ppez         31       morphine/ use emez         32       exp Fentanyl/ use ppez         33       or/30-32         34       29 and 33 <td></td> <td></td>		
8         (LBW or VLBW), tw.           9         exp Intensive Care, Neonatal/ use ppez           11         exp Intensive Care (Juse emez           12         neonatal intensive care (Juse emez           13         (special and care and baby and unit*), tw.           14         ((newborn or neonatal) adj (CU*1), tw.           15         (SCBU or NICU), tw.           16         exp Respiratory Distress Syndrome, Newborn/ use ppez           17         neonatal respiratory distress syndrome/ use emez           18         or/1-17           19         exp Respirator, Artificial/ use ppez           20         exp Intubation, Intratracheal/ use ppez           21         exp antilication, Intratracheal/ use ppez           22         exp assisted ventilation/ use emez           23         exp Ventilators, Mechanicat/ use ppez           24         exp ventilator, use emez           25         (ventilat* or respirators or intubat*).tw.           26         (respirat* or breat* or airway* or oxygen*) adj3 (support* or assist* or artificial or control* or oscillat* or pressure).tw.           27         nasal cannula.tw.           28         or/19-27           29         18 and 28           30         Morphine/ use ppez           31		
9         exp Intensive Care, Neonatal/ use ppez           10         newborn intensive care/ use emez           11         exp Intensive Care Units, Neonatal/ use ppez           12         neonatal intensive care unit/ use emez           13         (special and care and baby and unit*).tw.           14         ((newborn or neonatal) adj ICU*1).tw.           15         (SCBU or NICU).tw.           16         exp Respiratory Distress Syndrome, Newborn/ use ppez           17         neonatal respiratory distress syndrome/ use emez           18         or/1-17           19         exp Respiratory Distress Syndrome, Newborn/ use ppez           20         exp Intubation, Intratracheal/ use ppez           21         exp Respiratory distress syndrome/ use emez           22         exp Intubation, Intratracheal/ use ppez           23         exp Ventilator/ use emez           24         exp Ventilator/ use emez           25         (ventilat- or respirator or respirators or intubat*).tw.           26         (ventilat- or respirators or intubat*).tw.           27         nasal cannula.tw.           28         or/19-27           29         18 and 28           30         Morphine/ use ppez           31         morphine/ use emez		
10       newborn intensive care/use emez         11       exp Intensive Care Units, Neonatal/ use ppez         12       neonatal intensive care unit/ use emez         13       (special and care and baby and unit*).tw.         14       ((newborn or neonatal) adj ICU*1).tw.         15       (SCBU or NICU).tw.         16       exp Respiratory Distress Syndrome/ use emez         17       neonatal respiratory distress syndrome/ use emez         18       or/1-17         19       exp Respiratory distress syndrome/ use emez         20       exp Intubation, Intratracheal/ use ppez         21       exp assisted ventilation/ use emez         22       exp assisted ventilation/ use emez         23       exp Ventilator/ use emez         24       exp ventilator/ use emez         25       (ventilat* or respirator or respirators or intubat*).tw.         26       (ventilat* or respirator or respirators or intubat*).tw.         27       nasal cannula.tw.         28       or/19-27         29       18 and 28         30       Morphine/ use ppez         31       morphine.tw.         32       morphine.tw.         33       or/30-32         34       29 and 33		
11       exp Intensive Care Units, Neonatal/ use ppez         12       neonatal intensive care unit/ use emez         13       (special and care and baby and unit*).tw.         14       ((newborn or neonatal) adj ICU*1).tw.         15       (SCBU or NICU).tw.         16       exp Respiratory Distress Syndrome, Newborn/ use ppez         17       neonatal respiratory distress syndrome/ use emez         18       or/1-17         19       exp Respiration, Artificial/ use ppez         20       exp Intibial ventilation/ use emez         21       exp artificial ventilation/ use emez         22       exp artificial ventilation/ use emez         23       exp Ventilators, Mechanical/ use ppez         24       exp Ventilator/ use emez         25       (ventilat* or respirator or respirators or intubat*).tw.         26       ((respirat* or breath* or airway* or oxygen*) adj3 (support* or assist* or artificial or control* or oscillat* or pressure).tw.         27       nasal cannula.tw.         28       or/19-27         29       18 and 28         30       Morphine/ use emez         31       morphine/ use emez         32       morphine/ use emez         33       or/30-32         34       29 and 33<	-	
12       neonatal intensive care unit/ use emez         13       (special and care and baby and unit").tw.         14       ((newborn or neonatal) adj ICU"1).tw.         15       (SCBU or NICU).tw.         16       exp Respiratory Distress Syndrome, Newborn/ use ppez         17       neonatal respiratory distress syndrome/ use emez         18       or/1-17         19       exp Respiratory distress syndrome/ use emez         20       exp Intubation, Intratracheal/ use ppez         21       exp assisted ventilation/ use emez         22       exp assisted ventilation/ use emez         23       exp Ventilators, Mechanical/ use ppez         24       exp ventilator or respirators or intubat*).tw.         25       (ventilat* or prestrutor or respirators or intubat*).tw.         26       (respirat* or breath* or ainway* or oxygen*) adj3 (support* or assist* or artificial or control* or oscillat* or pressure).tw.         28       or/19-27         29       18 and 28         00       Morphine/ use emez         31       morphine.tw.         33       or/30-32         34       29 and 33         35       exp Fentanyl/ use ppez         36       midazolan/ use emez         37       (frestars] or phe	-	
13       (special and care and baby and unit*).tw.         14       ((newborn or neonata) adj ICU*1).tw.         15       (SCBU or NLCU).tw.         16       exp Respiratory Distress Syndrome, Newborn/ use ppez         17       neonatal respiratory distress syndrome/ use emez         18       or/1-17         19       exp Respiration, Artificial/ use ppez         20       exp Intubation, Intratracheal/ use ppez         21       exp artificial ventilation/ use emez         22       exp ventilator, Nechanical/ use ppez         23       exp Ventilator, use emez         24       exp ventilator/ use emez         25       (ventilat* or respirators or intubat*).tw.         26       ((respirat* or breath* or airway* or oxygen*) adj3 (support* or assist* or artificial or control* or oscillat* or pressure).tw.         27       nasal cannula.tw.         28       or/19-27         29       18 and 28         30       Morphine/ use ppez         31       morphine/ use emez         32       morphine/ use emez         33       or/30-32         34       29 and 33         35       exp Fentanyl/ use ppez         36       fentanyl/ use emez         37       (fentan?l or		
14       ((newborn or neonatal) adj ICU*1).tw.         15       (SCBU or NICU).tw.         16       exp Respiratory Distress Syndrome, Newborn/ use ppez         17       neonatal respiratory distress syndrome/ use emez         18       or/1-17         19       exp Respiration, Artificial/ use ppez         20       exp Intubation, Intratracheal/ use ppez         21       exp assisted ventilation/ use emez         22       exp assisted ventilation/ use emez         23       exp Ventilators, Mechanical/ use ppez         24       exp ventilator/ use emez         25       (ventilat* or respirators or intubat*).tw.         26       ((respirat* or breath* or airway* or oxygen*) adj3 (support* or assist* or artificial or control* or oscillat* or pressure)).tw.         27       nasal cannula.tw.         28       or/19-27         29       18 and 28         30       Morphine/ use ppez         31       morphine/ use emez         32       morphine/ use ppez         34       29 and 33         35       exp Fentanyl/ use ppez         36       fentanyl/ use ppez         37       (fietan?) or phentan?).tw.         38       exp Fentanyl/ use ppez         39       mid		
15       (SCBU or NICU).tw.         16       exp Respiratory Distress Syndrome, Newborn/ use ppez         17       neonatal respiratory distress syndrome/ use emez         18       or/1-17         19       exp Respiratory distress syndrome/ use emez         20       exp Intubation, Intratracheal/ use ppez         21       exp artificial ventilation/ use emez         22       exp assisted ventilation/ use emez         23       exp Ventilators, Mechanical/ use ppez         24       exp ventilator/ use emez         25       (ventilat* or respirator or respirators or intubat*).tw.         26       (ventilat* or respirator or respirators or oxygen*) adj3 (support* or assist* or artificial or control* or oscillat* or pressure)).tw.         27       nasal cannula.tw.         28       or/19-27         29       18 and 28         30       Morphine/ use ppez         31       morphine/ use emez         32       morphine/ use emez         33       or/30-32         34       29 and 33         35       exp Fentanyl/ use ppez         36       fentanyl/ use emez or midazolam maleate/ use emez         37       (fentan?) or phentan?).tw.         38       exp Fontanyl use emez or midazolam maleate/ use		
16       exp Respiratory Distress Syndrome, Newborn/ use ppez         17       neonatal respiratory distress syndrome/ use emez         18       or/1-17         19       exp Respiration, Artificial/ use ppez         20       exp Intubation, Intratracheal/ use ppez         21       exp assisted ventilation/ use emez         22       exp assisted ventilation/ use emez         23       exp Ventilators, Mechanical/ use ppez         24       exp ventilator/ use emez         25       (ventilat* or respirator or respirators or intubat*).tw.         26       ((respirat* or breath* or airway* or oxygen*) adj3 (support* or assist* or artificial or control* or oscillat* or pressure)).tw.         27       nasal cannula.tw.         28       or/19-27         29       18 and 28         30       Morphine/ use ppez         31       morphine/ use emez         32       morphine/ use ppez         33       or/30-32         34       29 and 33         35       exp Fentanyl/ use ppez         36       fentanyl/ use emez         37       (fentan?1 or phentan?).tw.         38       exp Midazolam/ use ppez         39       midazolam/ use ppez         39       midazolam/ use e		
17       neonatal respiratory distress syndrome/ use emez         18       or/1-17         19       exp Respiration, Artificial/ use ppez         20       exp Intubation, Intratracheal/ use ppez         21       exp assisted ventilation/ use emez         22       exp assisted ventilation/ use emez         23       exp Ventilators, Mechanical/ use ppez         24       exp ventilator/ use emez         25       (ventilat* or respirator or respirators or intubat*).tw.         26       ((respirat* or breath* or airway* or oxygen*) adj3 (support* or assist* or artificial or control* or oscillat* or pressure)).tw.         27       nasal cannula.tw.         28       or/19-27         29       18 and 28         30       Morphine/ use emez         32       morphine/ use emez         33       or/30-32         34       29 and 33         35       exp Fentanyl/ use ppez         36       fentanyl/ use emez         37       (fentan?) or phentan?).tw.         38       exp Midazolam/ use ppez         39       midazolam/ use emez or midazolam maleate/ use emez         39       midazolam/ use emez         39       midazolam/ use emez         39       midazolam/ use em		
18       or/1-17         19       exp Respiration, Artificial/ use ppez         20       exp Intubation, Intratracheal/ use ppez         21       exp artificial ventilation/ use emez         22       exp varificial ventilation/ use emez         23       exp Ventilators, Mechanical/ use ppez         24       exp ventilator/ use emez         25       (ventilat* or respirator or respirators or intubat*).tw.         26       ((respirat* or breath* or airway* or oxygen*) adj3 (support* or assist* or artificial or control* or oscillat* or pressure)).tw.         27       nasal cannula.tw.         28       or/19-27         29       18 and 28         30       Morphine/ use emez         31       morphine/ use emez         32       morphine/ use emez         33       or/30-32         34       29 and 33         35       exp Fentanyl/ use ppez         36       fentanyl/ use ppez         37       (fentan?1 or phentan?).tw.         38       exp Midazolam/ use ppez         39       midazolam/ use ppez         39       midazolam/ use ppez         39       midazolam/ use ppez         39       midazolam/ use ppez         30       mi		
19       exp Respiration, Artificial/ use ppez         20       exp Intubation, Intratracheal/ use ppez         21       exp artificial ventilation/ use emez         22       exp ventilators, Mechanical/ use ppez         24       exp ventilator/ use emez         25       (ventilat* or respirator or respirators or intubat*).tw.         26       ((respirat* or breath* or airway* or oxygen*) adj3 (support* or assist* or artificial or control* or oscillat* or pressure)).tw.         27       nasal cannula.tw.         28       or/19-27         29       18 and 28         30       Morphine/ use ppez         31       morphine/ use ppez         32       morphine/ use ppez         33       or/30-32         34       29 and 33         35       exp Fentanyl/ use ppez         36       fentanyl/ use ppez         37       (fentan?) or phentan?).tw.         38       exp Midazolam/ use ppez         39       midazolam/ use emez         31       morphine.tw.         32       morphine.tw.         33       or/30-32         34       29 and 33         35       exp Evetanyl use ppez         36       fentanyl/ use emez <t< td=""><td></td><td></td></t<>		
<ul> <li>exp Intubation, Intratracheal/ use ppez</li> <li>exp artificial ventilation/ use emez</li> <li>exp assisted ventilation/ use emez</li> <li>exp ventilators, Mechanical/ use ppez</li> <li>exp ventilators, Mechanical/ use ppez</li> <li>exp ventilator use emez</li> <li>(respirat* or respirator or respirators or intubat*).tw.</li> <li>((respirat* or breath* or airway* or oxygen*) adj3 (support* or assist* or artificial or control* or oscillat* or pressure)).tw.</li> <li>or/19-27</li> <li>18 and 28</li> <li>or/19-27</li> <li>18 and 28</li> <li>Morphine/ use ppez</li> <li>morphine/ use ppez</li> <li>a morphine/ use ppez</li> <li>exp Entanyl/ use ppez</li> <li>exp Midazolam/ use ppez</li> <li>fentanyl/ use ppez</li> <li>g fentanyl/ use ppez</li> <li>midazolam/ use ppez</li> <li>midazolam/ use ppez</li> <li>midazolam/ use ppez</li> <li>paracetamol / use ppez</li> <li>(paracetamol / use ppez</li> <li>(paracetamol / use ppez</li> <li>(paracetamol / use ppez</li> <li>(paracetamol / use ppez</li> <li>exp Sweetening Agents/ use ppez</li> <li>exp Sweetening Agents/ use ppez</li> </ul>		
21       exp artificial ventilation/ use emez         22       exp ventilators, Mechanical/ use ppez         23       exp Ventilator, Mechanical/ use ppez         24       exp ventilator/ use emez         25       (ventilat* or respirator or respirators or intubat*).tw.         26       ((respirat* or breath* or airway* or oxygen*) adj3 (support* or assist* or artificial or control* or oscillat* or pressure)).tw.         27       nasal cannula.tw.         28       or/19-27         29       18 and 28         30       Morphine/ use ppez         31       morphine/ use emez         32       morphine.tw.         33       or/30-32         34       29 and 33         35       exp Fentanyl/ use ppez         36       fentanyl/ use emez         37       (fentan?l or phentan?).tw.         38       exp Midazolam/ use ppez         39       midazolam.tw.         31       midazolam.tw.         32       paracetamol/ use emez         34       29 and 33         35       exp Fentanyl/ use ppez         36       fentanyl/ use emez         37       (fentan?l or phentan?).tw.         38       exp Midazolam/ use ppez <t< td=""><td>-</td><td></td></t<>	-	
22       exp assisted ventilation/ use emez         23       exp Ventilators, Mechanical/ use ppez         24       exp ventilator/ use emez         25       (ventilat* or respirator or respirators or intubat*).tw.         26       ((respirat* or breath* or airway* or oxygen*) adj3 (support* or assist* or artificial or control* or oscillat* or pressure)).tw.         27       nasal cannula.tw.         28       or/19-27         29       18 and 28         30       Morphine/ use ppez         31       morphine/ use emez         32       morphine/ use emez         33       or/30-32         34       29 and 33         35       exp Fentanyl/ use ppez         36       fentanyl/ use ppez         37       (fentan?l or phentan?).tw.         38       exp Midazolam/ use ppez         36       fentanyl/ use ppez         37       (fentan?l or phentan?).tw.         38       exp Midazolam/ use ppez         39       midazolam.tw.         41       Acetaminophen/ use ppez         42       paracetamol/ use emez         43       (paracetamol or acet?minophen or acetamidophenol).tw.         44       exp Sweetening Agents/ use ppez         45	-	
23       exp Ventilators, Mechanical/ use ppez         24       exp ventilator/ use emez         25       (ventilat* or respirator or respirators or intubat*).tw.         26       ((respirat* or breath* or airway* or oxygen*) adj3 (support* or assist* or artificial or control* or oscillat* or pressure)).tw.         27       nasal cannula.tw.         28       or(19-27         29       18 and 28         30       Morphine/ use ppez         31       morphine/ use emez         32       morphine/ use emez         33       or/30-32         34       29 and 33         35       exp Fentanyl/ use ppez         36       fentanyl/ use ppez         37       (fentan?] or phentan?).tw.         38       exp Midazolam/ use ppez         39       midazolam/ use emez or midazolam maleate/ use emez         40       midazolam.tw.         41       Acetaminophen/ use ppez         42       paracetamol/ use emez         43       (paracetamol or acet?minophen or acetamidophenol).tw.         44       exp Sweetening Agents/ use ppez		
24exp ventilator/ use emez25(ventilat* or respirator or respirators or intubat*).tw.26((respirat* or breath* or airway* or oxygen*) adj3 (support* or assist* or artificial or control* or oscillat* or pressure)).tw.27nasal cannula.tw.28or/19-272918 and 2830Morphine/ use ppez31morphine/ use emez32morphine.tw.33or/30-323429 and 3335exp Fentanyl/ use ppez36fentanyl/ use ppez37(fentan?l or phentan?).tw.38exp Midazolam/ use ppez39midazolam.tw.41Acetaminophen/ use ppez42paracetamol/ use emez43(paracetamol/ use ppez44exp Sweetening Agents/ use ppez45exp Sweetening Agents/ use ppez		
<ul> <li>25 (ventilat* or respirator or respirators or intubat*).tw.</li> <li>26 ((respirat* or breath* or airway* or oxygen*) adj3 (support* or assist* or artificial or control* or oscillat* or pressure)).tw.</li> <li>27 nasal cannula.tw.</li> <li>28 or/19-27</li> <li>29 18 and 28</li> <li>30 Morphine/ use ppez</li> <li>31 morphine/ use emez</li> <li>32 morphine.tw.</li> <li>33 or/30-32</li> <li>34 29 and 33</li> <li>35 exp Fentanyl/ use ppez</li> <li>36 fentanyl/ use ppez</li> <li>37 (fentan?) or phentan?).tw.</li> <li>38 exp Midazolam/ use ppez</li> <li>39 midazolam/ use ppez</li> <li>40 midazolam.tw.</li> <li>41 Acetaminophen/ use ppez</li> <li>42 paracetamol/ use emez</li> <li>43 (paracetamol or acet?minophen or acetamidophenol).tw.</li> <li>44 exp Sucrose/ use ppez</li> <li>45 exp Sweetening Agents/ use ppez</li> </ul>	-	
<ul> <li>26 ((respirat* or breath* or airway* or oxygen*) adj3 (support* or assist* or artificial or control* or oscillat* or pressure)).tw.</li> <li>27 nasal cannula.tw.</li> <li>28 or/19-27</li> <li>29 18 and 28</li> <li>30 Morphine/ use ppez</li> <li>31 morphine/ use emez</li> <li>32 morphine.tw.</li> <li>33 or/30-32</li> <li>34 29 and 33</li> <li>35 exp Fentanyl/ use ppez</li> <li>36 fentanyl/ use ppez</li> <li>37 (fentan?l or phentan?).tw.</li> <li>38 exp Midazolam/ use ppez</li> <li>39 midazolam/ use ppez</li> <li>39 midazolam/ use ppez</li> <li>30 midazolam/ use ppez</li> <li>31 midazolam/ use ppez</li> <li>32 midazolam/ use ppez</li> <li>33 midazolam/ use ppez</li> <li>34 midazolam/ use ppez</li> <li>35 exp Sucrose/ use ppez</li> <li>43 (paracetamol/ use ppez</li> <li>45 exp Sweetening Agents/ use ppez</li> </ul>		
pressure)).tw.27nasal cannula.tw.28or/19-272918 and 2830Morphine/ use ppez31morphine/ use emez32morphine.tw.33or/30-323429 and 3335exp Fentanyl/ use ppez36fentanyl/ use emez37(fentan?l or phentan?).tw.38exp Midazolam/ use ppez39midazolam/ use ppez40midazolam.tw.41Acetaminophen/ use ppez42paracetamol/ use emez43(paracetamol or acet?minophen or acetamidophenol).tw.44exp Sucrose/ use ppez45exp Sweetening Agents/ use ppez		
28or/19-272918 and 2830Morphine/ use ppez31morphine/ use emez32morphine.tw.33or/30-323429 and 3335exp Fentanyl/ use ppez36fentanyl/ use emez37(fentan?l or phentan?).tw.38exp Midazolam/ use ppez39midazolam.tw.41Acetaminophen/ use ppez42paracetamol/ use emez43(paracetamol or acet?minophen or acetamidophenol).tw.44exp Sucrose/ use ppez45exp Sweetening Agents/ use ppez	26	
2918 and 2830Morphine/ use ppez31morphine/ use emez32morphine.tw.33or/30-323429 and 3335exp Fentanyl/ use ppez36fentanyl/ use emez37(fentan?l or phentan?).tw.38exp Midazolam/ use ppez39midazolam.tw.41Acetaminophen/ use ppez42paracetamol/ use emez43(paracetamol or acet?minophen or acetamidophenol).tw.44exp Sucrose/ use ppez45exp Sweetening Agents/ use ppez	27	nasal cannula.tw.
30Morphine/ use ppez31morphine/ use emez32morphine.tw.33or/30-323429 and 3335exp Fentanyl/ use ppez36fentanyl/ use emez37(fentan?l or phentan?).tw.38exp Midazolam/ use ppez39midazolam/ use emez or midazolam maleate/ use emez40midazolam.tw.41Acetaminophen/ use ppez42paracetamol/ use emez43(paracetamol or acet?minophen or acetamidophenol).tw.44exp Sucrose/ use ppez45exp Sweetening Agents/ use ppez	28	or/19-27
31morphine/ use emez32morphine.tw.33or/30-323429 and 3335exp Fentanyl/ use ppez36fentanyl/ use emez37(fentan?l or phentan?).tw.38exp Midazolam/ use ppez39midazolam/ use emez or midazolam maleate/ use emez40midazolam.tw.41Acetaminophen/ use ppez42paracetamol/ use emez43(paracetamol or acet?minophen or acetamidophenol).tw.44exp Sucrose/ use ppez45exp Sweetening Agents/ use ppez	29	
32morphine.tw.33or/30-323429 and 3335exp Fentanyl/ use ppez36fentanyl/ use emez37(fentan?l or phentan?).tw.38exp Midazolam/ use ppez39midazolam/ use emez or midazolam maleate/ use emez40midazolam.tw.41Acetaminophen/ use ppez42paracetamol/ use emez43(paracetamol or acet?minophen or acetamidophenol).tw.44exp Sucrose/ use ppez45exp Sweetening Agents/ use ppez	30	Morphine/ use ppez
33or/30-323429 and 3335exp Fentanyl/ use ppez36fentanyl/ use emez37(fentan?l or phentan?).tw.38exp Midazolam/ use ppez39midazolam/ use emez or midazolam maleate/ use emez40midazolam.tw.41Acetaminophen/ use ppez42paracetamol/ use emez43(paracetamol or acet?minophen or acetamidophenol).tw.44exp Sucrose/ use ppez45exp Sweetening Agents/ use ppez	31	morphine/ use emez
3429 and 3335exp Fentanyl/ use ppez36fentanyl/ use emez37(fentan?l or phentan?).tw.38exp Midazolam/ use ppez39midazolam/ use emez or midazolam maleate/ use emez40midazolam.tw.41Acetaminophen/ use ppez42paracetamol/ use emez43(paracetamol or acet?minophen or acetamidophenol).tw.44exp Sucrose/ use ppez45exp Sweetening Agents/ use ppez	32	morphine.tw.
35exp Fentanyl/ use ppez36fentanyl/ use emez37(fentan?l or phentan?).tw.38exp Midazolam/ use ppez39midazolam/ use emez or midazolam maleate/ use emez40midazolam.tw.41Acetaminophen/ use ppez42paracetamol/ use emez43(paracetamol or acet?minophen or acetamidophenol).tw.44exp Sucrose/ use ppez45exp Sweetening Agents/ use ppez	33	or/30-32
<ul> <li>36 fentanyl/ use emez</li> <li>37 (fentan?l or phentan?).tw.</li> <li>38 exp Midazolam/ use ppez</li> <li>39 midazolam/ use emez or midazolam maleate/ use emez</li> <li>40 midazolam.tw.</li> <li>41 Acetaminophen/ use ppez</li> <li>42 paracetamol/ use emez</li> <li>43 (paracetamol or acet?minophen or acetamidophenol).tw.</li> <li>44 exp Sucrose/ use ppez</li> <li>45 exp Sweetening Agents/ use ppez</li> </ul>	34	29 and 33
<ul> <li>37 (fentan?l or phentan?).tw.</li> <li>38 exp Midazolam/ use ppez</li> <li>39 midazolam/ use emez or midazolam maleate/ use emez</li> <li>40 midazolam.tw.</li> <li>41 Acetaminophen/ use ppez</li> <li>42 paracetamol/ use emez</li> <li>43 (paracetamol or acet?minophen or acetamidophenol).tw.</li> <li>44 exp Sucrose/ use ppez</li> <li>45 exp Sweetening Agents/ use ppez</li> </ul>	35	exp Fentanyl/ use ppez
<ul> <li>38 exp Midazolam/ use ppez</li> <li>39 midazolam/ use emez or midazolam maleate/ use emez</li> <li>40 midazolam.tw.</li> <li>41 Acetaminophen/ use ppez</li> <li>42 paracetamol/ use emez</li> <li>43 (paracetamol or acet?minophen or acetamidophenol).tw.</li> <li>44 exp Sucrose/ use ppez</li> <li>45 exp Sweetening Agents/ use ppez</li> </ul>	36	fentanyl/ use emez
<ul> <li>39 midazolam/ use emez or midazolam maleate/ use emez</li> <li>40 midazolam.tw.</li> <li>41 Acetaminophen/ use ppez</li> <li>42 paracetamol/ use emez</li> <li>43 (paracetamol or acet?minophen or acetamidophenol).tw.</li> <li>44 exp Sucrose/ use ppez</li> <li>45 exp Sweetening Agents/ use ppez</li> </ul>	37	(fentan?l or phentan?).tw.
40midazolam.tw.41Acetaminophen/ use ppez42paracetamol/ use emez43(paracetamol or acet?minophen or acetamidophenol).tw.44exp Sucrose/ use ppez45exp Sweetening Agents/ use ppez	38	exp Midazolam/ use ppez
<ul> <li>Acetaminophen/ use ppez</li> <li>paracetamol/ use emez</li> <li>(paracetamol or acet?minophen or acetamidophenol).tw.</li> <li>exp Sucrose/ use ppez</li> <li>exp Sweetening Agents/ use ppez</li> </ul>	39	midazolam/ use emez or midazolam maleate/ use emez
<ul> <li>42 paracetamol/ use emez</li> <li>43 (paracetamol or acet?minophen or acetamidophenol).tw.</li> <li>44 exp Sucrose/ use ppez</li> <li>45 exp Sweetening Agents/ use ppez</li> </ul>	40	midazolam.tw.
<ul> <li>43 (paracetamol or acet?minophen or acetamidophenol).tw.</li> <li>44 exp Sucrose/ use ppez</li> <li>45 exp Sweetening Agents/ use ppez</li> </ul>	41	Acetaminophen/ use ppez
<ul> <li>44 exp Sucrose/ use ppez</li> <li>45 exp Sweetening Agents/ use ppez</li> </ul>	42	
45 exp Sweetening Agents/ use ppez	43	(paracetamol or acet?minophen or acetamidophenol).tw.
	44	
46 exp sweetening agent/ use emez	45	exp Sweetening Agents/ use ppez
	46	exp sweetening agent/ use emez

51 Specialist peopletal receivatory agres avidence reviews for se

# 47	Searches
47	(sucrose* or aspartame* or dextrose* or fructose* or glycerine* or glucose* or honey or lactose* or lycerine* or
	polycose* or sacchar* or sugar* or syrup* or ((sweet* or pleasant or nice) adj3 (solution* or agent* or taste* or
	tasting))).tw.
18	Breast Feeding/ use ppez
19	exp breast feeding/ use emez
50	Milk, Human/ use ppez
51	breast milk/ use emez
52	(breastfeed* or (breast adj2 milk) or breastmilk or breastfed or (breast adj2 feed*) or (breast adj2 fed)).tw.
53	sucking/ use emez
54	suck*.tw.
55	Posture/ use ppez
56	body posture/ use emez
57	((posture* or postural) adj2 (support* or help* or stabili* or stable)).tw.
58	exp Patient Positioning/ use ppez
59	positioning/ use emez
60	kangaroo care/ use emez
61	(position* or hammock* or swaddl* or containment or hold or holding).tw.
62	(skin adj2 skin) or (kangaroo adj2 care)).tw.
63	or/35-62
64	29 and 63
65	34 or 64
66 87	limit 65 to english language
67	limit 66 to yr="1990 -Current"
68	Letter/ use ppez
69	letter.pt. or letter/ use emez
70	note.pt.
71	editorial.pt.
72	Editorial/ use ppez
73	News/ use ppez
74	exp Historical Article/ use ppez
75	Anecdotes as Topic/ use ppez
76	Comment/ use ppez
77	Case Report/ use ppez
78	case report/ or case study/ use emez
79	(letter or comment*).ti.
80	or/68-79
81	randomized controlled trial/ use ppez
82	randomized controlled trial/ use emez
83	random*.ti.ab.
84	or/81-83
	80 not 84
85	
86	animals/ not humans/ use ppez
87	animal/ not human/ use emez
88	nonhuman/ use emez
89	exp Animals, Laboratory/ use ppez
90	exp Animal Experimentation/ use ppez
91	exp Animal Experiment/ use emez
92	exp Experimental Animal/ use emez
93	exp Models, Animal/ use ppez
94	animal model/ use emez
94 95	
	exp Rodentia/ use ppez
96	exp Rodent/ use emez
97	(rat or rats or mouse or mice).ti.
98	or/85-97
99	67 not 98
100	Meta-Analysis/
101	Meta-Analysis as Topic/
102	systematic review/
103	meta-analysis/
103	(meta analy* or metanaly* or metaanaly*).ti,ab.
105	((systematic or evidence) adj2 (review* or overview*)).ti,ab.
106	((systematic* or evidence*) adj2 (review* or overview*)).ti,ab.
107	(reference list* or bibliograph* or hand search* or manual search* or relevant journals).ab.
108	(search strategy or search criteria or systematic search or study selection or data extraction).ab.
109	(search* adj4 literature).ab.
110	(medline or pubmed or cochrane or embase or psychlit or psyclit or psychinfo or psycinfo or cinahl or science citation index or bids or cancerlit).ab.
111	cochrane.jw.
112	((pool* or combined) adj2 (data or trials or studies or results)).ab.
113	or/100-101 104 106-111 use ppez

113 or/100-101,104,106-111 use ppez

#	Searches
114	or/102-105,107-112 use emez
115	or/113-114
116	clinical Trials as topic.sh. or (controlled clinical trial or pragmatic clinical trial or randomized controlled trial).pt. or (placebo or randomi#ed or randomly).ab. or trial.ti.
117	116 use ppez
118	(controlled clinical trial or pragmatic clinical trial or randomized controlled trial).pt. or drug therapy.fs. or (groups or placebo or randomi#ed or randomly or trial).ab.
119	118 use ppez
120	crossover procedure/ or double blind procedure/ or randomized controlled trial/ or single blind procedure/ or (assign* or allocat* or crossover* or cross over* or ((doubl* or singl*) adj blind*) or factorial* or placebo* or random* or volunteer*).ti,ab.
121	120 use emez
122	117 or 119
123	121 or 122
124	115 or 123
125	99 and 124
126	remove duplicates from 125

#### **Observational studies**

Date of initial search: 13/06/2017

Database: Embase 1980 to 2017 Week 24, Ovid MEDLINE(R) Epub Ahead of Print, In-Process & Other Non-Indexed Citations, Ovid MEDLINE(R) Daily and Ovid MEDLINE(R) 1946 to Present

Date of updated search: 26/06/2018

Database(s): Embase 1980 to 2018 Week 26, Ovid MEDLINE(R) Epub Ahead of Print, In-Process & Other Non-Indexed Citations, Ovid MEDLINE(R) Daily and Ovid MEDLINE(R) 1946 to Present

#	Searches
1	exp Infant, Newborn/ use ppez
2	newborn/ use emez
3	prematurity/ use emez
4	(infan* or neonat* or neo-nat* or newborn* or baby or babies).ti,ab,jw,nw.
5	(preterm or pre-term or prematur* or pre-matur* or pre?mie* or premie*1).tw.
6	exp low birth weight/ use emez
7	(low adj3 birth adj3 weigh*).tw.
8	(LBW or VLBW).tw.
9	exp Intensive Care, Neonatal/ use ppez
10	newborn intensive care/ use emez
11	exp Intensive Care Units, Neonatal/ use ppez
12	neonatal intensive care unit/ use emez
13	(special and care and baby and unit*).tw.
14	((newborn or neonatal) adj ICU*1).tw.
15	(SCBU or NICU).tw.
16	exp Respiratory Distress Syndrome, Newborn/ use ppez
17	neonatal respiratory distress syndrome/ use emez
18	or/1-17
19	exp Respiration, Artificial/ use ppez
20	exp Intubation, Intratracheal/ use ppez
21	exp artificial ventilation/ use emez
22	exp assisted ventilation/ use emez
23	exp Ventilators, Mechanical/ use ppez
24	exp ventilator/ use emez
25	(ventilat* or respirator or respirators or intubat*).tw.
26	((respirat* or breath* or airway* or oxygen*) adj3 (support* or assist* or artificial or control* or oscillat* or pressure)).tw.
27	nasal cannula.tw.
28	or/19-27
29	18 and 28
30	Morphine/ use ppez
31	morphine/ use emez
32	morphine.tw.
33	or/30-32
34	29 and 33
35	exp Fentanyl/ use ppez

#	Searches
36	fentanyl/ use emez
37	(fentan?l or phentan?).tw.
38	exp Midazolam/ use ppez
39	midazolam/ use emez or midazolam maleate/ use emez
40	midazolam.tw.
41	Acetaminophen/ use ppez
42	paracetamol/ use emez
43	(paracetamol or acet?minophen or acetamidophenol).tw.
44	exp Sucrose/ use ppez
45	exp Sweetening Agents/ use ppez
46	exp sweetening agent/ use emez
47	(sucrose* or aspartame* or dextrose* or fructose* or glycerine* or glucose* or honey or lactose* or lycerine* or polycose* or sacchar* or sugar* or syrup* or ((sweet* or pleasant or nice) adj3 (solution* or agent* or taste* or tasting))).tw.
48	Breast Feeding/ use ppez
49	exp breast feeding/ use emez
50	Milk, Human/ use ppez
51	breast milk/ use emez
52	(breastfeed* or (breast adj2 milk) or breastmilk or breastfed or (breast adj2 feed*) or (breast adj2 fed)).tw.
53	sucking/ use emez
54	suck*.tw.
55	Posture/ use ppez
56	body posture/ use emez
57	((posture* or postural) adj2 (support* or help* or stabili* or stable)).tw.
58	exp Patient Positioning/ use ppez
59 60	positioning/ use emez
60	kangaroo care/ use emez
61	(position* or hammock* or swaddl* or containment or hold or holding).tw.
62	((skin adj2 skin) or (kangaroo adj2 care)).tw.
63	or/35-62
64	29 and 63
65	34 or 64
66	limit 65 to english language
67	limit 66 to yr="1990 -Current"
68	Letter/ use ppez
69	letter.pt. or letter/ use emez
70	note.pt.
71	editorial.pt.
72	Editorial/ use ppez
73	News/ use ppez
74	exp Historical Article/ use ppez
75	Anecdotes as Topic/ use ppez
76	Comment/ use ppez
77	Case Report/ use ppez
78	case report/ or case study/ use emez
79 80	(letter or comment*).ti. or/68-79
81	randomized controlled trial/ use ppez
82	randomized controlled trial/ use emez
83	random*.ti,ab.
84	or/81-83
85	80 not 84
86	animals/ not humans/ use ppez
87	animal/ not human/ use emez
88	nonhuman/ use emez
89	exp Animals, Laboratory/ use ppez
90	exp Animal Experimentation/ use ppez
91	exp Animal Experiment/ use emez
92	exp Experimental Animal/ use emez
93	exp Models, Animal/ use ppez
94	animal model/ use emez
95	exp Rodentia/ use ppez
96	exp Rodent/ use emez
97	(rat or rats or mouse or mice).ti.
98	or/85-97
99	67 not 98
100	Epidemiologic Studies/
100	Case Control Studies/
101	Retrospective Studies/
103	Cohort Studies/

#	Searches
104	Longitudinal Studies/
105	Follow-Up Studies/
106	Prospective Studies/
107	Cross-Sectional Studies/
108	or/100-107 use ppez
109	clinical study/
110	case control study/
111	family study/
112	longitudinal study/
113	retrospective study/
114	prospective study/
115	cohort analysis/
116	or/109-115 use emez
117	((retrospective* or cohort* or longitudinal or follow?up or prospective or cross section*) adj3 (stud* or research or analys*)).ti.
118	108 or 116 or 117
119	99 and 118
120	remove duplicates from 119

#### Health Economics

Date of initial search: 13/06/2017

Database: Embase 1980 to 2017 Week 24, Ovid MEDLINE(R) Epub Ahead of Print, In-Process & Other Non-Indexed Citations, Ovid MEDLINE(R) Daily and Ovid MEDLINE(R) 1946 to Present

Date of updated search: 26/06/2018

Database(s): Embase 1980 to 2018 Week 26, Ovid MEDLINE(R) Epub Ahead of Print, In-Process & Other Non-Indexed Citations, Ovid MEDLINE(R) Daily and Ovid MEDLINE(R) 1946 to Present

#	Searches
1	exp Infant, Newborn/ use ppez
2	newborn/ use emez
3	prematurity/ use emez
4	(infan* or neonat* or neo-nat* or newborn* or baby or babies).ti.ab.jw.nw.
5	(preterm or pre-term or prematur* or pre-matur* or pre?mie* or premie*1).tw.
6	exp low birth weight/ use emez
7	(low adj3 birth adj3 weigh*).tw.
8	(LBW or VLBW).tw.
9	exp Intensive Care, Neonatal/ use ppez
10	newborn intensive care/ use emez
11	exp Intensive Care Units, Neonatal/ use ppez
12	neonatal intensive care unit/ use emez
13	(special and care and baby and unit*).tw.
14	((newborn or neonatal) adj ICU*1).tw.
15	(SCBU or NICU).tw.
16	exp Respiratory Distress Syndrome, Newborn/ use ppez
17	neonatal respiratory distress syndrome/ use emez
18	or/1-17
19	exp Respiration, Artificial/ use ppez
20	exp Intubation, Intratracheal/ use ppez
21	exp artificial ventilation/ use emez
22	exp assisted ventilation/ use emez
23	exp Ventilators, Mechanical/ use ppez
24	exp ventilator/ use emez
25	(ventilat* or respirator or respirators or intubat*).tw.
26	((respirat* or breath* or airway* or oxygen*) adj3 (support* or assist* or artificial or control* or oscillat* or pressure)).tw.
27	nasal cannula.tw.
28	or/19-27
29	18 and 28
30	Morphine/ use ppez
31	morphine/ use emez
32	morphine.tw.
33	or/30-32
34	29 and 33

#	Searches
35	exp Fentanyl/ use ppez
36	fentanyl/ use emez
37	(fentan?l or phentan?).tw.
38	exp Midazolam/ use ppez
39	midazolam/ use emez or midazolam maleate/ use emez
40	midazolam.tw.
41	Acetaminophen/ use ppez
42	paracetamol/ use emez
43	(paracetamol or acet?minophen or acetamidophenol).tw.
44	exp Sucrose/ use ppez
45	exp Sweetening Agents/ use ppez
46	exp sweetening agent/ use emez
47	(sucrose* or aspartame* or dextrose* or fructose* or glycerine* or glucose* or honey or lactose* or lycerine* or polycose* or sacchar* or sugar* or syrup* or ((sweet* or pleasant or nice) adj3 (solution* or agent* or taste* or tasting))).tw.
48	Breast Feeding/ use ppez
49	exp breast feeding/ use emez
50	Milk, Human/ use ppez
51	breast milk/ use emez
52	(breastfeed* or (breast adj2 milk) or breastmilk or breastfed or (breast adj2 feed*) or (breast adj2 fed)).tw.
53	sucking/ use emez
54	suck*.tw.
55	Posture/ use ppez
56	body posture/ use emez
57	((posture* or postural) adj2 (support* or help* or stabili* or stable)).tw.
58	exp Patient Positioning/ use ppez
59	positioning/ use emez
60	kangaroo care/ use emez
61	(position* or hammock* or swaddl* or containment or hold or holding).tw.
62	((skin adj2 skin) or (kangaroo adj2 care)).tw.
63	or/35-62
64	29 and 63
65	34 or 64
66	limit 65 to english language
67	limit 66 to yr="1990 -Current"
68	Letter/ use ppez
69	letter.pt. or letter/ use emez
70	note.pt.
71	editorial.pt.
72	Editorial/ use ppez
73	News/ use ppez
74	exp Historical Article/ use ppez
75	Anecdotes as Topic/ use ppez
76	Comment/ use ppez
77	Case Report/ use ppez
78	case report/ or case study/ use emez
79	(letter or comment*).ti.
80	or/68-79
81	randomized controlled trial/ use ppez
82	randomized controlled trial/ use emez
83	random*.ti,ab.
84	or/81-83
85	80 not 84
86	animals/ not humans/ use ppez
87	animal/ not human/ use emez
88	nonhuman/ use emez
89	exp Animals, Laboratory/ use ppez
90	exp Animal Experimentation/ use ppez
91	exp Animal Experiment/ use emez
92	exp Experimental Animal/ use emez
93	exp Models, Animal/ use ppez
94	animal model/ use emez
95	exp Rodentia/ use ppez
96	exp Rodent/ use emez
97	(rat or rats or mouse or mice).ti.
98	or/85-97
99	67 not 98
100	Economics/
101	Value of life/

#	Searches
103	exp Economics, Hospital/
104	exp Economics, Medical/
105	Economics, Nursing/
106	Economics, Pharmaceutical/
107	exp "Fees and Charges"/
108	exp Budgets/
109	or/100-108 use ppez
110	health economics/
111	exp economic evaluation/
112	exp health care cost/
113	exp fee/
114	budget/
115	funding/
116	or/110-115 use emez
117	budget*.ti,ab.
118	cost*.ti.
119	(economic* or pharmaco?economic*).ti.
120	(price* or pricing*).ti,ab.
121	(cost* adj2 (effective* or utilit* or benefit* or minimi* or unit* or estimat* or variable*)).ab.
122	(financ* or fees or fees).ti,ab.
123	(value adj2 (money or monetary)).ti,ab.
124	or/117-122
125	109 or 116 or 124
126	99 and 125
127	Remove duplicates from 126

#### Systematic reviews, RCTs, health economics

Date of initial search: 13/06/2017

## Database: The Cochrane Library, issue 6 of 12, June 2017

Date of updated search: 27/06/2018

#### Database: The Cochrane Library, issue 6 of 12, June 2018

ID	Search
#1	MeSH descriptor: [Infant, Newborn] explode all trees
#2	(infan* or neonat* or neo-nat* or newborn* or new-born* or baby or babies or preterm or pre-term or prematur* or
	pre-matur* or pre?mie* or premie or premies)
#3	((low adj3 birth near/3 weigh*) or (LBW or VLBW))
#4	MeSH descriptor: [Respiratory Distress Syndrome, Newborn] explode all trees
#5	MeSH descriptor: [Intensive Care, Neonatal] explode all trees
#6	MeSH descriptor: [Intensive Care Units, Neonatal] explode all trees
#7	(special care baby unit* or ((newborn or neonatal) near ICU*1) or (SCBU or NICU))
#8	{or #1-#7}
#9	MeSH descriptor: [Respiration, Artificial] explode all trees
#10	MeSH descriptor: [Intubation, Intratracheal] explode all trees
#11	MeSH descriptor: [Ventilators, Mechanical] explode all trees
#12	(ventilat* or respirator or respirators or intubat*)
#13	((respirat* or breath* or airway* or oxygen*) near/3 (support* or assist* or artificial or control* or oscillat* or pressure))
#14	nasal cannula
#15	{or #9-#14}
#16	#8 and #15
#17	MeSH descriptor: [Morphine] explode all trees
#18	morphine
#19	#17 or #18
#20	#16 and #19
#21	MeSH descriptor: [Fentanyl] explode all trees
#22	(fentan?l or phentan?)
#23	MeSH descriptor: [Midazolam] explode all trees
#24	midazolam
#25	MeSH descriptor: [Acetaminophen] explode all trees
#26	(paracetamol or acet?minophen or acetamidophenol)
#27	MeSH descriptor: [Sucrose] explode all trees
#28	MeSH descriptor: [Sweetening Agents] explode all trees
#29	(sucrose* or aspartame* or dextrose* or fructose* or glycerine* or glucose* or honey or lactose* or lycerine* or polycose* or sacchar* or sugar* or syrup* or ((sweet* or pleasant or nice) near/3 (solution* or agent* or taste* or tasting)))

ID	Search
#30	MeSH descriptor: [Breast Feeding] explode all trees
#31	MeSH descriptor: [Milk, Human] explode all trees
#32	(breastfeed* or (breast near/2 milk) or breastmilk or breastfed or (breast near/2 feed*) or (breast near/2 fed))
#33	suck*
#34	MeSH descriptor: [Posture] explode all trees
#35	MeSH descriptor: [Patient Positioning] explode all trees
#36	((posture* or postural) near/2 (support* or help* or stabili* or stable))
#37	(position* or hammock* or swaddl* or containment or hold or holding)
#38	((skin adj2 skin) or (kangaroo near/2 care))
#39	{or #21-#38}
#40	#16 and #39
#41	#20 or #40 Publication Year from 1990 to 2017

# Literature search strategies for question 5.2 What is the effectiveness of using premedication for intubation in preterm babies?

#### Systematic reviews and RCTs

Date of initial search: 08/11/17

Database(s): Embase 1980 to 2017 Week 45, Ovid MEDLINE(R) Epub Ahead of Print, In-Process & Other Non-Indexed Citations, Ovid MEDLINE(R) Daily and Ovid MEDLINE(R) 1946 to Present

Date of updated search: 03/07/2018

Database(s): Embase 1980 to 2018 Week 27, Ovid MEDLINE(R) Epub Ahead of Print, In-Process & Other Non-Indexed Citations, Ovid MEDLINE(R) Daily and Ovid MEDLINE(R) 1946 to Present

#	- Fostik
	Searches
1	exp Infant, Newborn/ use ppez
2	newborn/ use emez
3	prematurity/ use emez
4	(infan* or neonat* or neo-nat* or newborn* or baby or babies).ti,ab,jw,nw.
5	(preterm or pre-term or prematur* or pre-matur* or pre?mie* or premie*1).tw.
6	exp low birth weight/ use emez
7	(low adj3 birth adj3 weigh\$).tw.
8	(LBW or VLBW).tw.
9	exp Respiratory Distress Syndrome, Newborn/ use ppez
10	neonatal respiratory distress syndrome/ use emez
11	exp Intensive Care, Neonatal/ use ppez
12	newborn intensive care/ use emez
13	exp Intensive Care Units, Neonatal/ use ppez
14	neonatal intensive care unit/ use emez
15	Neonatal Nursing/ use ppez
16	exp newborn nursing/ use emez
17	newborn care/ use emez
18	(special and care and baby and unit*).tw.
19	((newborn or neonatal or neo-natal) adj ICU*1).tw.
20	((newborn or neonat* or neo-nat*) adj2 (unit or care or department* or facilit* or hospital*)).tw.
21	(SCBU or NICU).tw.
22	((infan* or baby or babies or preterm or pre-term or prematur* or pre?mie* or premie*1) adj2 (unit* or care or department* or facilit* or hospital*)).tw.
23	or/1-22
24	exp Intubation, Intratracheal/ use ppez
25	exp respiratory tract intubation/ use emez
26	intubat*.tw.
27	or/24-26
28	23 and 27
29	Premedication/
30	"Hypnotics and Sedatives"/
31	"Anaesthesia and Analgesia"/ or Analgesia/ or Anaesthesia/
32	Cholinergic Antagonists/ or Muscarinic Antagonists/
33	exp Analgesics, Opioid/
34	exp Neuromuscular Nondepolarizing Agents/ or exp Neuromuscular Blockade/ or exp Neuromuscular Depolarizing Agents/ or exp Neuromuscular Blocking Agents/
	· · · · · · · · · · · · · · · · · · ·

#	Searches
35	Alfentanil/ or Atropine/ or Atracurium/ or Fentanyl/ or Midazolam/ or Morphine/ or Propofol/
36	or/29-35 use ppez
37	exp premedication/
38	hypnotic sedative agent/
39	anesthesiological procedure/ or analgesia/ or anaesthesia/ or anesthetic agent/
40	cholinergic receptor blocking agent/ or muscarinic receptor blocking agent/
41	narcotic analgesic agent/
42	muscle relaxant agent/ or neuromuscular blocking agent/ or neuromuscular blocking/ or neuromuscular depolarizing
	agent/ or neuromuscular depolarizing agent/
43	alfentanil/ or atracurium besilate/ or atropine/ or fentanyl/ or midazolam/ or propofol/ or remifentanil/ or rocuronium/
40	or suxamethonium/
44	or/37-43 use emez
45	(alfentan?l or atracurium or atropine or fentan?l or midazolam or morphine or propofol or remifentan?l or rocuronium
	or suxamethonium).tw.
46	(premedication or pre-medication or premed* or pre-med*).tw.
	(premedication of pre-medication of premed of premied ).two
47	(sedat* or hypnotics or anaesth* or analges* or narcotic* or opioid* or cholinergic antagonist* or muscarinic
	antagonist* or neuromuscular block* or neuromuscular nondepolarizing agent* or neuromuscular depolarizing agent*
	or muscle relax*).tw.
48	or/45-47
49	36 or 44 or 48
50	28 and 49
51	limit 50 to english language
52	limit 51 to yr="1990 -Current"
53	Letter/ use ppez
54	letter.pt. or letter/ use emez
55	note.pt.
56	editorial.pt.
57	Editorial/ use ppez
58	News/ use ppez
59	exp Historical Article/ use ppez
60	Anecdotes as Topic/ use ppez
61	Comment/ use ppez
62	Case Report/ use ppez
63	case report/ or case study/ use emez
64	(letter or comment*).ti.
65	or/53-64
66	randomized controlled trial/ use ppez
67	randomized controlled trial/ use emez
68	random*.ti,ab.
69	or/66-68
70	65 not 69
71	animals/ not humans/ use ppez
72	animal/ not human/ use emez
73	nonhuman/ use emez
74	exp Animals, Laboratory/ use ppez
75	exp Animal Experimentation/ use ppez
76	exp Animal Experiment/ use emez
77	exp Experimental Animal/ use emez
78	exp Models, Animal/ use ppez
	animal model/ use emez
79	
80	exp Rodentia/ use ppez
81	exp Rodent/ use emez
82	(rat or rats or mouse or mice) ti.
83	or/70-82
84	52 not 83
85	Meta-Analysis/
86	Meta-Analysis as Topic/
87	systematic review/
	•
88	meta-analysis/
89	(meta analy* or metanaly* or metaanaly*).ti,ab.
90	((systematic or evidence) adj2 (review* or overview*)).ti,ab.
91	((systematic* or evidence*) adj2 (review* or overview*)).ti,ab.
92	(reference list* or bibliograph* or hand search* or manual search* or relevant journals).ab.
93	(search strategy or search criteria or systematic search or study selection or data extraction).ab.
94	(search' adj4 literature).ab.
	(search* adj4 literature).ab.
94 95	(search* adj4 literature).ab. (medline or pubmed or cochrane or embase or psychlit or psyclit or psychinfo or psycinfo or cinahl or science citation
95	(search* adj4 literature).ab. (medline or pubmed or cochrane or embase or psychlit or psyclit or psychinfo or psycinfo or cinahl or science citation index or bids or cancerlit).ab.
95 96	(search* adj4 literature).ab. (medline or pubmed or cochrane or embase or psychlit or psyclit or psychinfo or psycinfo or cinahl or science citation index or bids or cancerlit).ab. cochrane.jw.
95	(search* adj4 literature).ab. (medline or pubmed or cochrane or embase or psychlit or psyclit or psychinfo or psycinfo or cinahl or science citation index or bids or cancerlit).ab.
95 96	(search* adj4 literature).ab. (medline or pubmed or cochrane or embase or psychit or psyclit or psychinfo or psycinfo or cinahl or science citation index or bids or cancerlit).ab. cochrane.jw. ((pool* or combined) adj2 (data or trials or studies or results)).ab.
95 96 97	(search* adj4 literature).ab. (medline or pubmed or cochrane or embase or psychlit or psyclit or psychinfo or psycinfo or cinahl or science citation index or bids or cancerlit).ab. cochrane.jw.

#	Searches
100	or/98-99
101	clinical Trials as topic.sh. or (controlled clinical trial or pragmatic clinical trial or randomized controlled trial).pt. or (placebo or randomi#ed or randomly).ab. or trial.ti.
102	101 use ppez
103	(controlled clinical trial or pragmatic clinical trial or randomized controlled trial).pt. or drug therapy.fs. or (groups or placebo or randomi#ed or randomly or trial).ab.
104	103 use ppez
105	crossover procedure/ or double blind procedure/ or randomized controlled trial/ or single blind procedure/ or (assign* or allocat* or crossover* or cross over* or ((doubl* or singl*) adj blind*) or factorial* or placebo* or random* or volunteer*).ti,ab.
106	105 use emez
107	102 or 104
108	106 or 107
109	100 or 108
110	84 and 109
111	remove duplicates from 110

#### **Observational studies**

Date of initial search: 08/11/17

Database(s): Embase 1980 to 2017 Week 45, Ovid MEDLINE(R) Epub Ahead of Print, In-Process & Other Non-Indexed Citations, Ovid MEDLINE(R) Daily and Ovid MEDLINE(R) 1946 to Present

Date of updated search: 03/07/2018

Database(s): Embase 1980 to 2018 Week 27, Ovid MEDLINE(R) Epub Ahead of Print, In-Process & Other Non-Indexed Citations, Ovid MEDLINE(R) Daily and Ovid MEDLINE(R) 1946 to Present

#	Searches
1	exp Infant, Newborn/ use ppez
2	newborn/ use emez
3	prematurity/ use emez
4	(infan* or neonat* or neo-nat* or newborn* or baby or babies).ti,ab,jw,nw.
5	(preterm or pre-term or prematur* or pre-matur* or pre?mie* or premie*1).tw.
6	exp low birth weight/ use emez
7	(low adj3 birth adj3 weigh\$).tw.
8	(LBW or VLBW).tw.
9	exp Respiratory Distress Syndrome, Newborn/ use ppez
10	neonatal respiratory distress syndrome/ use emez
11	exp Intensive Care, Neonatal/ use ppez
12	newborn intensive care/ use emez
13	exp Intensive Care Units, Neonatal/ use ppez
14	neonatal intensive care unit/ use emez
15	Neonatal Nursing/ use ppez
16	exp newborn nursing/ use emez
17	newborn care/ use emez
18	(special and care and baby and unit*).tw.
19	((newborn or neonatal or neo-natal) adj ICU*1).tw.
20	((newborn or neonat* or neo-nat*) adj2 (unit or care or department* or facilit* or hospital*)).tw.
21	(SCBU or NICU).tw.
22	((infan* or baby or babies or preterm or pre-term or prematur* or pre?mie* or premie*1) adj2 (unit* or care or department* or facilit* or hospital*)).tw.
23	or/1-22
24	exp Intubation, Intratracheal/ use ppez
25	exp respiratory tract intubation/ use emez
26	intubat*.tw.
27	or/24-26
28	23 and 27
29	Premedication/
30	"Hypnotics and Sedatives"/
31	"Anaesthesia and Analgesia"/ or Analgesia/ or Anaesthesia/
32	Cholinergic Antagonists/ or Muscarinic Antagonists/
33	exp Analgesics, Opioid/
34	exp Neuromuscular Nondepolarizing Agents/ or exp Neuromuscular Blockade/ or exp Neuromuscular Depolarizing Agents/ or exp Neuromuscular Blocking Agents/
35	Alfentanil/ or Atropine/ or Atracurium/ or Fentanyl/ or Midazolam/ or Morphine/ or Propofol/

#	Searches
36	or/29-35 use ppez
37	exp premedication/
38	hypnotic sedative agent/
39	anesthesiological procedure/ or analgesia/ or anaesthesia/ or anesthetic agent/
40	cholinergic receptor blocking agent/ or muscarinic receptor blocking agent/
41	narcotic analgesic agent/
42	muscle relaxant agent/ or neuromuscular blocking agent/ or neuromuscular blocking/ or neuromuscular depolarizing agent/ or neuromuscular depolarizing agent/
43	alfentanil/ or atracurium besilate/ or atropine/ or fentanyl/ or midazolam/ or propofol/ or remifentanil/ or rocuronium/ or suxamethonium/
44	or/37-43 use emez
45	(alfentan?l or atracurium or atropine or fentan?l or midazolam or morphine or propofol or remifentan?l or rocuronium or suxamethonium).tw.
46	(premedication or pre-medication or premed* or pre-med*).tw.
47	(sedat* or hypotics or anaesth* or analges* or narcotic* or opioid* or cholinergic antagonist* or muscarinic antagonist* or neuromuscular block* or neuromuscular nondepolarizing agent* or neuromuscular depolarizing agent or muscle relax*).tw.
48	or/45-47
49	36 or 44 or 48
50	28 and 49
51	limit 50 to english language
52	limit 51 to yr="1990 -Current"
53	Letter/ use ppez
54	letter.pt. or letter/ use emez
55	note.pt.
56	editorial.pt.
57	Editorial/ use ppez
58	News/ use ppez
59	exp Historical Article/ use ppez
60	Anecdotes as Topic/ use ppez
61	Comment/ use ppez
62	Case Report/ use ppez
63	case report/ or case study/ use emez
64	(letter or comment*).ti.
65	or/53-64
66	randomized controlled trial/ use ppez
67	randomized controlled trial/ use emez
68	random*.ti,ab.
69	or/66-68
70	65 not 69
71	animals/ not humans/ use ppez
72	animal/ not human/ use emez
73	nonhuman/ use emez
74	exp Animals, Laboratory/ use ppez
75	exp Animal Experimentation/ use ppez
76	exp Animal Experiment/ use emez
77	exp Experimental Animal/ use emez
78	exp Models, Animal/ use ppez
79	animal model/ use emez
80	exp Rodentia/ use ppez
81	exp Rodent/ use emez
82	(rat or rats or mouse or mice).ti.
83	or/70-82
84	52 not 83
85	Epidemiologic Studies/
86	Case Control Studies/
87	Retrospective Studies/
88	Cohort Studies/
89	Longitudinal Studies/
90	Follow-Up Studies/
91	Prospective Studies/
92	Cross-Sectional Studies/
93	or/85-92 use ppez
94	clinical study/
95	case control study/
	family study/
96	Less effective les testes de la
96 97	longitudinal study/
96 97 98	retrospective study/
96 97	

61

#	Searches
102	((retrospective\$ or cohort\$ or longitudinal or follow?up or prospective or cross section\$) adj3 (stud\$ or research or analys\$)).ti.
103	93 or 101 or 102
104	84 and 103
105	remove duplicates from 104

### **Health economics**

Date of initial search: 08/11/17

Database(s): Embase 1980 to 2017 Week 45, Ovid MEDLINE(R) Epub Ahead of Print, In-Process & Other Non-Indexed Citations, Ovid MEDLINE(R) Daily and Ovid MEDLINE(R) 1946 to Present

Date of updated search: 03/07/2018

Database(s): Embase 1980 to 2018 Week 27, Ovid MEDLINE(R) Epub Ahead of Print, In-Process & Other Non-Indexed Citations, Ovid MEDLINE(R) Daily and Ovid MEDLINE(R) 1946 to Present

	Present
#	Searches
1	exp Infant, Newborn/ use ppez
2	newborn/ use emez
3	prematurity/ use emez
4	(infan* or neonat* or neo-nat* or newborn* or baby or babies).ti,ab,jw,nw.
5	(preterm or pre-term or prematur* or pre-matur* or pre?mie* or premie*1).tw.
6	exp low birth weight/ use emez
7	(low adj3 birth adj3 weigh\$).tw.
8	(LBW or VLBW).tw.
9	exp Respiratory Distress Syndrome, Newborn/ use ppez
10	neonatal respiratory distress syndrome/ use emez
11	exp Intensive Care, Neonatal/ use ppez
12	newborn intensive care/ use emez
13	exp Intensive Care Units, Neonatal/ use ppez
14	neonatal intensive care unit/ use emez
15	Neonatal Nursing/ use ppez
16	exp newborn nursing/ use emez
17	newborn care/ use emez
18	(special and care and baby and unit*).tw.
19	((newborn or neonatal or neo-natal) adj ICU*1).tw.
20	((newborn or neonat* or neo-nat*) adj2 (unit or care or department* or facilit* or hospital*)).tw.
21	(SCBU or NICU).tw.
22	((infan* or baby or babies or preterm or pre-term or prematur* or pre?mie* or premie*1) adj2 (unit* or care or department* or facilit* or hospital*)).tw.
23	or/1-22
24	exp Intubation, Intratracheal/ use ppez
25	exp respiratory tract intubation/ use emez
26	intubat*.tw.
27	or/24-26
28	23 and 27
29	Premedication/
30	"Hypnotics and Sedatives"/
31	"Anaesthesia and Analgesia"/ or Analgesia/ or Anaesthesia/
32	Cholinergic Antagonists/ or Muscarinic Antagonists/
33	exp Analgesics, Opioid/
34	exp Neuromuscular Nondepolarizing Agents/ or exp Neuromuscular Blockade/ or exp Neuromuscular Depolarizing Agents/ or exp Neuromuscular Blocking Agents/
35	Alfentanil/ or Atropine/ or Atracurium/ or Fentanyl/ or Midazolam/ or Morphine/ or Propofol/
36	or/29-35 use ppez
37	exp premedication/
38	hypnotic sedative agent/
39	anesthesiological procedure/ or analgesia/ or anaesthesia/ or anesthetic agent/
40	cholinergic receptor blocking agent/ or muscarinic receptor blocking agent/
41	narcotic analgesic agent/
42	muscle relaxant agent/ or neuromuscular blocking agent/ or neuromuscular blocking/ or neuromuscular depolarizing agent/ or neuromuscular depolarizing agent/
43	alfentanil/ or atracurium besilate/ or atropine/ or fentanyl/ or midazolam/ or propofol/ or remifentanil/ or rocuronium/ or suxamethonium/
44	or/37-43 use emez

#	Searches						
45	(alfentan?! or atracurium or atropine or fentan?! or midazolam or morphine or propofol or remifentan?! or rocuroniur						
	or suxamethonium).tw.						
46	(premedication or pre-medication or premed* or pre-med*).tw.						
47	(sedat* or hypnotics or anaesth* or analges* or narcotic* or opioid* or cholinergic antagonist* or muscarinic						
77	antagonist* or neuromuscular block* or neuromuscular nondepolarizing agent* or neuromuscular depolarizing agent*						
	or muscle relax*).tw.						
40	,						
48	or/45-47						
49	36 or 44 or 48						
50	28 and 49						
51	limit 50 to english language						
52	limit 51 to yr="1990 -Current"						
53	Letter/ use ppez						
54							
	letter.pt. or letter/ use emez						
55	note.pt.						
56	editorial.pt.						
57	Editorial/ use ppez						
58	News/ use ppez						
59	exp Historical Article/ use ppez						
60	Anecdotes as Topic/ use ppez						
61	Comment/ use ppez						
62	Case Report/ use ppez						
63	case report/ or case study/ use emez						
64	(letter or comment*).ti.						
65	or/53-64						
66	randomized controlled trial/ use ppez						
67	randomized controlled trial/ use emez						
68	random*.ti,ab.						
69	or/66-68						
70	65 not 69						
71	animals/ not humans/ use ppez						
72	animal/ not human/ use emez						
73	nonhuman/ use emez						
74	exp Animals, Laboratory/ use ppez						
75	exp Animal Experimentation/ use ppez						
76	exp Animal Experiment/ use emez						
77	exp Experimental Animal/ use emez						
78	exp Models, Animal/ use ppez						
79	animal model/ use emez						
80	exp Rodentia/ use ppez						
81	exp Rodent/ use emez						
82	(rat or rats or mouse or mice) ti.						
83	or/70-82						
84	52 not 83						
-							
85	Economics/						
86	Value of life/						
87	exp "Costs and Cost Analysis"/						
88	exp Economics, Hospital/						
89	exp Economics, Medical/						
90	Economics, Nursing/						
91	Economics, Pharmaceutical/						
92	exp "Fees and Charges"/						
93	exp Budgets/						
94	or/85-93 use ppez						
95	health economics/						
96	exp economic evaluation/						
97	exp health care cost/						
98	exp fee/						
99	budget/						
	-						
100	funding/						
101	or/95-100 use emez						
102	budget*.ti,ab.						
103	cost*.ti.						
104	(economic* or pharmaco?economic*).ti.						
105	(price* or pricing*).ti,ab.						
105	(cost* adj2 (effective* or utilit* or benefit* or minimi* or unit* or estimat* or variable*)).ab.						
107	(financ* or fee or fees).ti,ab.						
108	(value adj2 (money or monetary)).ti,ab.						
109	or/102-107						
110	94 or 101 or 109						
111	84 and 110						

# Searches

112 remove duplicates from 111

#### Systematic reviews, RCTs and Health economics

Date of initial search: 08/11/2017

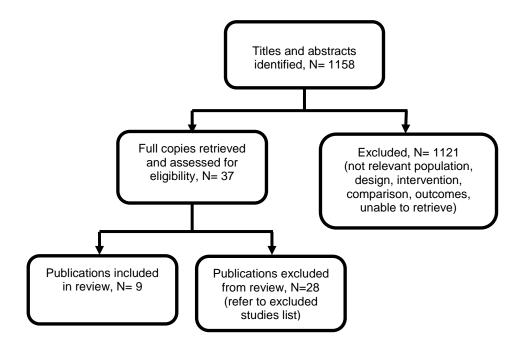
Databases: The Cochrane Library, issue 11 of 12, November 2017

Date of updated search: 02/07/2018

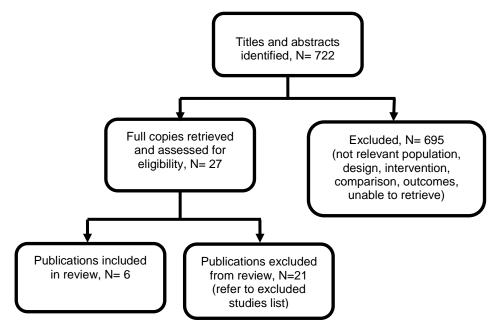
ID	Search						
#1	MeSH descriptor: [Infant, Newborn] explode all trees						
#2	(infan* or neonat* or neo-nat* or newborn* or baby or babies)						
#3	(preterm or pre-term or prematur* or pre-matur* or pre?mie* or premie*1)						
#4	(low near birth near weigh*)						
#5	MeSH descriptor: [Intensive Care, Neonatal] this term only						
#6	MeSH descriptor: [Intensive Care Units, Neonatal] this term only						
#7	(special and care and baby and unit*)						
#8	(newborn or neonatal or neo-natal) near (ICU*1 or unit*))						
#9	(SCBU or NICU)						
#10	{or #1-#9}						
#11	MeSH descriptor: [Intubation, Intratracheal] explode all trees						
#12	intubat*						
#13	#11 or #12						
#14	#10 and #13						
#15	MeSH descriptor: [Premedication] this term only						
#16	MeSH descriptor: [Hypnotics and Sedatives] this term only						
#17	MeSH descriptor: [Anesthesia and Analgesia] this term only						
#18	MeSH descriptor: [Analgesia] this term only						
#19	MeSH descriptor: [Anesthesia] this term only						
#20	MeSH descriptor: [Cholinergic Antagonists] this term only						
#21	MeSH descriptor: [Muscarinic Antagonists] this term only						
#22	MeSH descriptor: [Analgesics, Opioid] explode all trees						
#23	MeSH descriptor: [Neuromuscular Nondepolarizing Agents] explode all trees						
#24	MeSH descriptor: [Neuromuscular Blockade] explode all trees						
#25	MeSH descriptor: [Neuromuscular Depolarizing Agents] explode all trees						
#26	MeSH descriptor: [Neuromuscular Blocking Agents] explode all trees						
#27	MeSH descriptor: [Alfentanil] this term only						
#28	MeSH descriptor: [Atropine] this term only						
#29	MeSH descriptor: [Atracurium] this term only						
#30	MeSH descriptor: [Fentanyl] this term only						
#31	MeSH descriptor: [Midazolam] this term only						
#32	MeSH descriptor: [Morphine] this term only						
#33	MeSH descriptor: [Propofol] this term only						
#34	(alfentan?l or atracurium or atropine or fentan?l or midazolam or morphine or propofol or remifentan?l or rocuronium						
	or suxamethonium)						
#35	(sedat* or hypnotics or anaesth* or analges* or narcotic* or opioid* or cholinergic antagonist* or muscarinic						
	antagonist* or neuromuscular block* or neuromuscular nondepolarizing agent* or neuromuscular depolarizing agent* or muscle relax* or premedication or pre-medication or premed* or pre-med*)						
#36	for #15-#35}						
#30 #37	{01 #15-#35} #14 and #36 Publication Year from 1990 to 2017						
#31							

# Appendix C – Clinical evidence study selection

Clinical evidence study selection for question 5.1 What is the effectiveness of morphine during respiratory support?



# Clinical evidence study selection for question 5.2 What is the effectiveness of using premedication for intubation in preterm babies?



## Appendix D – Clinical evidence tables

Clinical evidence tables for question 5.1 What is the effectiveness of morphine during respiratory support?

Study details Partici	icipants I	Interventions	Methods	Outcomes and Results	Comments
Anand, Kj, Hall, Rw, Desai, N, Shephard, B, Bergqvist, Ll, Young, Te, Boyle, Em, Carbajal, R, 	98       1         98       ervention= 449         ntrol= 449       1         ntrol= 449       1         ntrol= 449       1         racteristics       1         phine group, n=449       1         rational age, 23-26       1         (x, n (%)= 176       2%)         rational age, 27-29       1         (x, n (%)= 190       3%)         rational age, 30-32       3         (x, n (%)= 83       5%)         weight, mean (SD)=       1         (340)       1         ar score at 5 min, ian (IQR)= 7 (6-8)       3         3 score, median       1         )= 4 (1-8)       2         ebo group, n=449       1         rational age, 23-26       5         (x, n (%)= 174       1	Neonates in the intervention group received a loading dose of morphine (100 g/kg infused over 1 h), followed by continuous infusions of 10 g kg <sup>-1</sup> h <sup>-1</sup> for those of gestational age 23–26 weeks, 20 g kg <sup>-1</sup> h <sup>-1</sup> for those of 27–29 weeks' gestation, or 30 g kg <sup>-1</sup> h <sup>-1</sup> for those of 30–32 weeks' gestation. Doses were based on morphine pharmacokinetic data available at the time of protocol development. Analgesia with bolus doses of the study drug or increases in the infusion rate were not permitted, but the infusion rate was increased if the baby grew to a higher gestational stratum.	blinded placebo or intervention groups. Randomisation was done by an automated telephone response system with faxed confirmation of treatment codes to the participating neonatal intensive- care unit, the hospital pharmacy, or both. Randomisation was stratified by the participating neonatal intensive-care unit and by gestational age at birth (23–26 weeks, 27–29 weeks, and 30–32 weeks) to ensure equal numbers in each group.	Placebo group -Overall= 46/429 (11%) -23-26 weeks= 33/164 (20%) -27-29 weeks= 11/182 (6%) -30-32 weeks= 2/83 (2%) Mortality prior to discharge Morphine group -Overall= 58/449 (13%)	Limitations Cochrane risk of bias tool Selection bias -Random sequence generation: low risk -Allocation concealment: low risk Performance bias -Blinding: low risk Detection bias -Blinding: low risk Attrition bias -Incomplete outcome data: low risk Reporting bias -Selective reporting: low risk Other bias -Other sources of bias: high risk - patients in both arms received open-label morphine after the start of the study if the attending nurse or physician deemed it necessary

Study details	Participants	Interventions	Methods	Outcomes and Results	Comments
Aim of the study To determine whether preemptive morphine analgesia would decrease the rate of neonatal death, severe intraventricular haemorrhage (IVH), and periventricular leucomalacia (PVL) in preterm neonates Study dates 1998	Gestational age, 27-29         weeks, n (%)= 190         (42.3%)         Gestational age, 30-32         weeks, n (%)= 85         (18.9%)         Birthweight, mean (SD)=         1054 (354)         Apgar score at 5 min,         median (IQR)= 7 (6-8)         CRIB score, median         (IQR)= (1-8)         Inclusion criteria         Infants born at 23-32         weeks gestation who         were intubated within         72hr of birth and had         been ventilated < 8hr at		code was limited by specific criteria, and the unmasked code at that institution was discontinued. Data collection Data was collected by trained staff; discrepancies between interpretations of data were adjudicated and a consensus interpretation was used. Responses to tracheal suctioning were assessed by means of the premature infant pain profile (PIPP) before the start of study drug infusion, at 24 hr and 72 hr during infusion, and 12 hr after the end of the infusion. At each time point, heart rate, respiratory rate, and oxygen saturation were recorded before and 2 minutes after tracheal suctioning. Statistical analyses Intention-to-treat analyses were used. Group outcomes were compared by X-squared tests or Fisher's exact tests, and homogeneity of the odds ratios across gestational ages was tested by the Breslow-Day test. For only the data from observed clinical outcomes, treatment group and gestational age were forced into logistic regression models	-30-32 weeks= 2/83 (2%) Placebo group -Overall= 47/449 (11%) -23-26 weeks= 41/174 (24%) -27-29 weeks= 6/190 (3%) -30-32 weeks= 0/85	Other information
Source of funding National Institute for Child Health and Human Development; Office of the Scottish Executive; Swedish Research Council; Vardal Foundation; Free Masons, Sweden; Fondation pour la Sante CNP; Orebro University Hospital Research Foundation					

Study details	Participants	Interventions	Methods	Outcomes and Results	Comments
			to predict each outcome. The fit of the logistic model was assessed by the Hosmer- Lemeshow goodness-of-fit test; the global test, that all regression parameters are zero, was tested with the -2 log likelihood statistic. All analyses were done with SAS software (version 8.1) and the critical p value was set at 0.05. Results of logistic regression analyses are presented as point estimate odds ratios with two-sided 95% CI. Pain assessments (scores on the premature infant pain profile) and vital signs (heart rate, respiratory rate, oxygen saturation) were compared between the randomised groups by use of t tests at each time point.		
Full citation Anand, K. J. S., McIntosh, N., Lagercrantz, H., Pelausa, E., Young, T. E., Vasa, R., Analgesia and sedation in preterm neonates who require ventilatory support:	Sample size N= 67 n intervention group 1= 22 n intervention group 2= 24 n control group= 21	Interventions Intervention group 1 - Midazolam hydrochloride (0.1/mg/mL in 10% dextrose) infusions Intervention group 2 - Morphine sulfate (0.05 mg/mL in 10% dextrose) infusions	Details Randomisation Randomisation was performed in blocks and stratified by each centre. Randomised group allocation was faxed to the participating NICUs and hospital pharmacies. Data Collection	Results Mortality prior to discharge, n (%) Midazolam= 1 (4.6%) Morphine sulfate= 0 Dextrose= 2 (9.5%)	Limitations Cochrane risk of bias tool Selection bias -Random sequence generation: low risk

Study details	Participants	Interventions	Methods	Outcomes and Results	Comments
Pediatrics and	<b>Characteristics</b> Midazolam group	Control - Placebo (10% dextrose) infusions Bolus doses or increases in	Severity of illness was measured by the Clinical Risk Index for Babes (CRIB) and the	Severe IVH (Grade 3 or 4), n (%)	-Allocation concealment: low risk
153, 331-338, 1999	(SD), wk= 28.6 (2.5)	the rate of infusion of the study drug were not allowed.	Neonatal Medical Index (NMI). Level of sedation assessed by	Midazolam= 5 (22.7%)	Performance bias
Ref Id g	g= 1245 (445)	Study drug infusions were continued for as long as	COMFORT score. Responses to pain measured by the	Morphine sulfate= 0	-Blinding: low risk
642987 r	mean (SD), hours of	clinically necessary or for a maximum of 14 days. At the	Premature Infant Pain Profile (PIPP) score	Dextrose= 3 (14.3%)	Detection bias
country/les where the	CRIB score, mean (SD)=	discretion of the clinical team, additional analgesia	Data analysis Intention-to-treat analyses were		-Blinding: low risk
Canada, Germany, United Kingdom, and United States	5.7 (3.5) Morphine sulfate group Gestational age, mean (SD), wk= 29.2 (2.2)	was provided with intravenous morphine doses, and the amount and frequency of analgesia were recorded as outcome	used. Binary and categorical outcomes were compared among treatment groups using a likelihood ration X-squared procedure. Logistic regressions	drug infusion, mean (SD) Midazolam= 15.9 (3.8) Morphine	Attrition bias -Incomplete outcome data: low risk
Study typeStudy typePilot RCTIrr	- 4000 (475)	measures	were used to investigate the the effects of treatment group allocation and other clinical variables on binary outcomes	sulfate= 17.3 (4.6) Dextrose=15.6 (3.2)	Reporting bias -Selective reporting: low risk
Aline of the study	CRIB score, mean (SD)= 4.5 (3.1)		(placebo used as the reference	COMFORT	Other bias
The aim of the study was too determine the incidence of clinical outcomes in the study population; estimate the effect size and adverse effects associated with analgesia and sedation and to calculate the	Dextrose group Gestational age, mean (SD), wk= 28.1 (2.2) Birth weight, mean (SD), g= 1049 (419) Duration of study drug, mean (SD), hours of infusion= 121.1 (120.8) CRIB score, mean (SD)= 6.6 (4.0)		group). Linear regression analyses were used for comparisons of mean outcome levels and differences in baseline characteristics. p<0.05 were used for primary outcomes and p<0.01 were used for secondary outcomes	scores during drug infusion, mean (SD) Midazolam= 14.9 (4.6) Morphine sulfate= 14.7 (3.2) Dextrose= 17.5 (4.2) COMFORT scores after	-Other sources of bias: high risk - patients in both arms received open-label morphine after the start of the study if the attending nurse or physician deemed it necessary Other information

Study details	Participants	Interventions	Methods	Outcomes and Results	Comments
Study dates Not reported Source of funding International Association for the Study of Pain; Sprint, Inc.; Astra Pain Control; Twigs at Egleston Children's Hospital	Inclusion criteria Infants born between 24- 32 weeks gestation, intubated and required ventilatory support for less than 8 hours at the time of enrollment Exclusion criteria Infants with a postnatal age > 72 hr, had positive pressure ventilation for 8+ hr, had major congenital anomies or severe intrapartum asphyxia or were participating in other research studies			Midazolam= 15.8 (4.7) Morphine sulfate= 18.9 (4.0) Dextrose= 16.2 (4.1) PIPP scores before drug infusion, mean (SD) Midazolam= 10.5 (4.1) Morphine sulfate= 11.5 (4.0) Dextrose=11.4 (3.8) PIPP scores during drug infusion, mean (SD) Midazolam= 8.9 (3.3) Morphine sulfate= 7.9 (2.3) Dextrose=12.7 (3.8) PIPP scores after drug infusion, mean (SD) Midazolam= 8.9 (4.4)	

Study details	Participants	Interventions	Methods	Outcomes and Results	Comments
				Morphine sulfate= 10.2 (2.9) Dextrose= 9.9 (3.7) Days to enteral feeding, mean (SD) Midazolam= 11.0 (7.1) Morphine sulfate= 10.9 (7.8) Dextrose= 12.8 (17.4)	
Full citation Carbajal, R., Lenclen, R., Jugie, M., Paupe, A., Barton, B. A., Anand, K. J., Morphine does not provide adequate analgesia for acute procedural pain among preterm neonates, Pediatrics, 115, 1494- 500, 2005 <b>Ref Id</b> 410024	Sample size N= 42 Intervention= 21 Control= 21 Characteristics Morphine group Gestational age, wk, mean (SD)= 27.3 (1.8) Birth weight, g, mean (SD)= 947 (269) Apgar score, 1 min, mean (SD)= 6 (2-7) Apgar score, 5 min, mean (SD)= 8 (7-10)	Interventions	Details	T1= $4.5 (3.8)$ T2= $4.4 (3.7)$ T3= $3.1 (3.4)$ Placebo group T1= $4.8 (4.0)$ T2= $4.6 (2.9)$ T3= $4.7 (3.6)$ Pain score, PIPP scale, mean (SD)	Limitations Cochrane risk of bias tool Selection bias -Random sequence generation: low risk -Allocation concealment: low risk Performance bias -Blinding: low risk Detection bias -Blinding: low risk Attrition bias -Incomplete outcome data: high risk; study did not report how incomplete data was managed i.e.

Study details	Participants	Interventions	Methods	Outcomes and Results	Comments
Country/ies where the study was carried out Study type Please see Anand 2004 for study details Aim of the study Study dates Source of funding	CRIB score, median (IQR)= 4 (1-6) Placebo group Gestational age, wk, mean (SD)= 27.2 (1.7) Birth weight, g, mean (SD)= 972 (270) Apgar score, 1 min, mean (SD)= 5 (3-7) Apgar score, 5 min, mean (SD)= 8 (7-10) CRIB score, median (IQR)= 4 (1-5)			T2= 8.8 (4.9) T3= 7.8 (3.6) Placebo group T1= 11.5 (4.8) T2= 11.1 (3.7) T3= 9.1 (4.0)	with intention-to-treat analysis Reporting bias -Selective reporting: low risk Other bias -Other sources of bias: low risk Other information
	Exclusion criteria				
Full citation Cignacco, E, Hamers, Jp, Lingen, Ra, Zimmermann, Lj, Müller, R, Gessler, P, Nelle, M, Pain relief in ventilated preterms during endotracheal suctioning: a randomized controlled trial, Swiss Medical	Sample size N= 30 Intervention= 16 Placebo= 14 Characteristics Morphine group Gestational age, weeks, n (%) 24-28= 9 (56.3)	Interventions Intervention Morphine group -Each time a child needed to be suctioned the nurse on duty for this child administrated the allocated medication. The interval between treatments depended on the need for suctioning in the individual infant and was decided by	<b>Details</b> Randomisation -Randomisation was completed using a computer list regarding medication (morphine or a placebo) as well as comforting technique after suctioning (MSS or standard technique). Allocation concealment was made by the study investigator for both interventions and for each infant, and the allocation	Results Pain scores, BPSN, mean (SD) Morphine group -T0 (baseline)= 3.54 (2.69) -T1 (after administering an analgesic, 5 min before	Limitations Cochrane risk of bias tool Selection bias -Random sequence generation: low risk -Allocation concealment: low risk Performance bias -Blinding: low risk Detection bias -Blinding: low risk

Study details	Participants	Interventions	Methods	Outcomes and Results	Comments
WeeklySwiss Med Wkly, 138, 635-645, 2008 <b>Ref Id</b>	28-32= 5 (31.3) 32-37= 2 (12.5) Gestational age, mean (SD)= 28.17 (3.00)	the nurse in charge. In view of the long half-life of morphine in preterm infants, an interval of six hours was	was included in the same sequentially numbered and sealed opaque envelope. The medication itself was pre-	ETS)= 3.64 (2.80) -T2 (during ETS)= 6.67	Attrition bias -Incomplete outcome data: low risk Reporting bias
643119	(SD) = 28.17 (3.00) Birth weight, g, mean (SD) = 1113.44 (562.46)	set for repeating medication during ETS. If suctioning the	prepared, labelled and numbered according to the	(2.54) Placebo group	-Selective reporting: low risk
Country/ies where the study was carried out Switzerland	Apgar score, 1 min,	infant became necessary sooner, the medication was either modified accordingly (0.05 mg/kg) or not given at all. Additional open-label	computer generated list in the correct dose by the hospital pharmacy. The two medications were of identical appearance. An attending	-T0 (baseline)= 4.45 (2.22) -T1 (after administering an analgesic, 5	Other bias -Other sources of bias: high risk; patients in both arms received open-label morphine after the start of
Study type Factorial RCT	Gestational age, weeks,	morphine was allowed if infants were considered to be	neonatologist in the	min before ETS)= 3.05	the study if the attending nurse or physician
Aim of the study To assess whether an intermittent dose of morphine reduces pain during endotracheal suctioning (ETS) and that subsequent multisensorial stimulation (MSS), as a non pharmacological comforting intervention helps infants to recover from experienced pain Study dates May 2004-April 2006	n (%) 24-28=8 (57.1) 28-32=3 (21.4) 32-37=3 (21.4) Gestational age, mean (SD)= 28.08 (3.93) Birth weight, g, mean (SD)= 1110.21 (703.50) Apgar score, 1 min, mean (SD)= 4.5 (2.53) Apgar score, 5 min, mean (SD)= 6.7 (2.15) Inclusion criteria Preterm babies born 24- 37 weeks postmenstrual age, intubated and mechanically ventilated	in pain, as verified by a pain score. -Routine ETS was carried out by qualified and trained	potential neonatal subjects and communicated this information to a member of the research team. A member of the research team approached the parents of potentially eligible neonates and explained the study to the parents. After receiving informed consent the primary investigator or the study nurse opened the envelope and assigned the child according to its number to	(1.57) -T2 (during ETS)= 7.62 (2.94) Pain scores, PIPP, mean (SD) Morphine group -T0 (baseline)= 5.49 (1.82) -T1 (after administering an analgesic, 5 min before ETS)= 5.43 (0.98)	nurse or physician deemed it necessary; both trial arms did not have > 15 participants Other information

Study details	Participants	Interventions	Methods	Outcomes and Results	Comments
Source of funding Executive Directory of Nursing, University Hospital in Bern; 'Reach Out' project of the 'Eleonoren Foundation,' Children's University Hospital, Zurich; 'Ettore and Valeria Rossi Foundation,' Berne, Switzerland	Exclusion criteria Babies with IVH grade 3 or 4, their condition involved partial or total loss of sensitivity, received morphine intravenously up to 10 hr before study commencement, APGAR score <3 after 5 min or with a cord blood pH of <7.00, mother was addicted to drugs	level).	Hypotheses were examined using variance analysis (univariate analysis and the general linear model). Mauchly's test of sphericity was verified before interpretation of results. Nominal variables were compared with Fischer's exact tests (for contingency tables with small cell frequency). In case data were not distributed normally, nonparametric procedures were used. Comparing MSS and standard comforting, we expected that infants in the placebo group would be comforted more quickly through MSS. Measurement of MSS was at T4, a point in time at which the design was a factorial one, we fit a rank transformed ANOVA including the variables morphine, MSS and their interaction. No power analysis was done in this respect. The assumptions for parametric tests were verified by Q-Q- Plots.	(1.28)	
Full citation	<b>Sample size</b> N= 26 Intervention= 12	Interventions Loading dose of morphine 100 pg/kg over 30 min	<b>Details</b> Randomisation	<b>Results</b> Mortality prior to discharge, n	Limitations Cochrane risk of bias tool

Study details	Participants	Interventions	Methods	Outcomes and Results	Comments
Dyke, M. P., Kohan, R., Evans, S., Morphine increases synchronous ventilation in preterm infants, Journal of paediatrics and child health, 31, 176-179, 1995 <b>Ref Id</b> 643180 <b>Country/ies where the study was carried out</b> Australia <b>Study type</b> RCT <b>Aim of the study</b> The aim of the study was to assess the short-term cardiorespiratory effects of intravenous morphine infusion preterm babies who are ventilated <b>Study dates</b> April-November 1992	Control= 14 Characteristics Gestational age, wk, median (IQR) Morphine group= 31 (29.25-33) Placebo group= 32 (29.75-34) Birth weight, g, median (IQR) Morphine group= 1703 (1513-1956) Placebo group= 1863 (1532-2456) Exogenous surfactant administered, n Morphine group= 9/12 Placebo group= 12/14 Inclusion criteria Babies born between 29- 36 weeks gestation and required intermittent mandatory ventilation Exclusion criteria Babies with major congenital malformations		Randomisation was completed with a computer-generated random number sequence conducted by the pharmacy staff. Infants were block- randomised in groups of 4 and stratified by gestation into 2 strata (29-32 weeks and 33-36 weeks) Data collection Nursing staff were issued with a 1 mL syringe from pharmacy containing morphine (1 mg/mL in 5% dextrose) or 5% dextrose as a placebo. A standard series of dilutions with 5% dextrose were then performed to yield one solution of morphine (100ug/mL) for use as a bolus dose and a further solution containing morphine (10ug/mL) for use as a continuous IV infusion (or placebo diluted in identical fashion). The bolus solution was administered in a dose of 1 mL/kg body weight (equivalent to 100ug/kg morphine) over 30 min to be followed immediately by the infusion at a dose of 1 mL/kg per hour (10ug/kg per hour morphine). The infusion was continued until the infant was successfully weaned from intermittent mandatory	Morphine group= 0 Placebo group= 0	Selection bias -Random sequence generation: low risk -Allocation concealment: low risk Performance bias -Blinding: low risk Attrition bias -Incomplete outcome data: low risk Reporting bias -Selective reporting: low risk Other bias -Other sources of bias: high risk; both trial arms did not have > 15 participants Other information

Study details	Participants	Interventions	Methods	Outcomes and Results	Comments
Source of funding Not reported			ventilation or for a maximum of 48 h therapy. Clinical staff remained blinded to treatment allocation throughout the study period. Data analysis Non-parametric data are presented as median values with 25-75th percentiles (IQR) and were analysed using a Wilcoxon rank sum test or Fisher's exact test as appropriate. The proportions of synchronous respiration for the two groups were compared using a time adjusted Kruskal- Wallis test. Repeated measures analysis of variance was used to compare values of heart rate, mean arterial pressure, respiratory rate and ventilator rate over time.		
Full citation Menon, G., Boyle, E. M., Bergqvist, L. L., McIntosh, N., Barton, B. A., Anand, K. J. S., Morphine analgesia and gastrointestinal morbidity in preterm infants:	Sample size Please see Anand 2004 for Participant and Intervention information Characteristics	Interventions	Details	Results Days to enteral feeding, median (IQR) -Morphine= 5 (3–8) -Placebo= 4 (2– 7)	Limitations Cochrane risk of bias tool Selection bias -Random sequence generation: low risk -Allocation concealment: low risk Performance bias

Study details	Participants	Interventions	Methods	Outcomes and Results	Comments
Secondary results from the NEOPAIN trial, Archives of Disease in Childhood: Fetal and Neonatal Edition, 93, f362-f367, 2008	Inclusion criteria			Days to enteral feeding, mean (SD) -Morphine= 5.3 (1.3) -Placebo= 4.3	-Blinding: low risk Detection bias -Blinding: low risk Attrition bias -Incomplete outcome data: low risk
Ref Id	Exclusion criteria			(1.3)	Reporting bias - Selective reporting:
619771					high risk; p-values and CIs not reported
Country/ies where the study was carried out					Other bias -Other sources of bias: high risk; patients in both
Study type					arms received open-label morphine after the start of the study if the attending nurse or physician
Aim of the study					deemed it necessary
Study dates					Other information
Source of funding					
Full citation	Sample size	Interventions	<b>Details</b>	Results	Limitations
Quinn, Mw, Wild, J, Dean, Hg, Hartley, R, Rushforth, Ja, Puntis, Jw, Levene, Mi, Randomised double-blind controlled	N= 41 n intervention= 21 n control= 20	The dose regimen of the trial solution (25mg morphine in 30 mL 5% dextrose) was 2 mL per h for each kg birthweight for 2 h as a loading infusion, then 0-5 mL	Randomisation Randomisation with stratified tables was carried out in the pharmacy department. Babies were randomly assigned to receive either morphine in 5%	Sury et al. (1990) pain scores at 0 hr, median (IQR) -Morphine group= 4 (4-11)	Cochrane risk of bias tool Selection bias -Random sequence generation: low risk

Study details	Participants	Interventions	Methods	Outcomes and Results	Comments
concentrations in ventilated pre-term babies, Lancet (London, England), 342, 324-327, 1993 <b>Ref Id</b> 643604 <b>Country/ies where the study was carried out</b> United Kingdom <b>Study type</b> RCT <b>Aim of the study</b> The aim of the study was to investigate the use of morphine to provide analgesia and sedation for ventilated preterm babies <b>Study dates</b> October 1991-May 1992	Characteristics Morphine group -Birthweight, g, median (IQR)= 1200 (860-1490) -Gestational age, wk, median (IQR)= 28 (27- 31) -Apgar score 1 min, median (IQR)= 4 (3-6) -Apgar score 5 min, median (IQR)= 7 (6-8) -Postnatal age on entry, hr, median (IQR)= 5 (4- 11) -Arterial pO2, kPa, median (IQR)= 78 (61- 97) -Arterial pCO2, kPa, median (IQR)= 51 (36- 59) Placebo group -Birthweight, g, median (IQR)= 1200 (925-1670) -Gestational age, wk, median (IQR)= 29 (27- 31) -Apgar score 1 min, median (IQR)= 4 (3-7) -Apgar score 5 min, median (IQR)= 8 (6-9) -Postnatal age on entry (hr), median (IQR)= 6 (4- 10)	as a continuous infusion. The baby therefore received a loading infusion of 100) ig/kg per h for 2 h followed by 25 /lg/kg per h as a continuous infusion. Treatment with trial solution was continued until the baby had recovered sufficiently to be weaned from ventilation. Babies in the control group received infusions of 5% dextrose. The infusion was started 1 hr after the first dose of Curosurf had been given; this was taken as the entry point to the trial (0 h). The syringes were labelled "trial solution"	group) Data collection Blood samples were taken immediately before Curosurf was given (-1 1 h), on entry to the study (0 h), and at 24 h, for catecholamine assay. Blood gas analysis was done and adrenaline and noradrenaline were assayed by a radioenzymic method.9,10 1 mL whole blood was drawn from the baby. The coefficients of variation within and between assays were 7% and 12%, respectively. All samples from a baby were analysed in the same assay. Plasma morphine concentration was measured in the 24 h sample by high- performance liquid chromatography in 12 cases. A previously validated pain score (Sury, Mcluckie, & Booker, 1990) was assigned to each baby by the attending nurse at the same time as blood sampling. A score of 1-4 was given for level of	-Placebo group= 4 (4-15) Sury et al., (1990) pain scores at 24 hr, median (IQR) -Morphine group= 5 (4-16) -Placebo group= 5 (4-11) Sury et al. (1990) pain scores at 0 hr, mean (SD) -Morphine group= 5.8 (2.1) -Placebo	-Allocation concealment: low risk Performance bias -Blinding: low risk Detection bias -Blinding: low risk Attrition bias -Incomplete outcome data: low risk Reporting bias -Selective reporting: high risk; p-values and Cls not reported Other bias -Other sources of bias: high risk; grade of IVH was not specified Other information -No babies received dopamine before study entry, but 4 morphine- treated and 3 placebo- treated babies received dopamine during the first 24 h. 2 babies (1 in each group) had received pancuronium before entry to the trial, 3 (1 morphine, 2 placebo) received it after entry, and 2 (both placebo) received it after

Study details	Participants	Interventions	Methods	Outcomes and Results	Comments
Source of funding Sir Halley Stewart Trust	<ul> <li>-Arterial pO2, kPa, median (IQR)= 71 (58- 82)</li> <li>-Arterial pCO2, kPa, median (IQR)= 49 (40- 61)</li> <li>Inclusion criteria Babies born at gestational age of &lt; 34 weeks, required mechanical ventilation, received Curosurf for respiratory distress syndrome. Both inborn and outborn babies were included.</li> <li>Exclusion criteria Babies did not have arterial line in situ, clinician felt the baby was experiencing pain and needed morphine or had previous treatment with any opioid</li> </ul>		incidence of factors, other than pain, that may affect catecholamine concentrations (partial pressure of oxygen < 7 kPa, dopamine and pancuronium administration) was recorded at 0 h and 24 h. The clinical outcome of the infants was noted, especially as regards periventricular haemorrhage diagnosed by daily realtime ultrasound, pneumothorax diagnosed on chest radiograph, patent ductus arteriosus diagnosed clinically, duration of intubation in completed days, and death of the infant during the first 6 months of life Data analysis Statistical analyses (Minitab, Wtest, and Winterval procedures) were done with the Wilcoxon signed rank test for paired data, the Mann Whitney U test for unpaired data, and the chi-square test for categorical data		24 h. 7 babies in the morphine group and 10 in the placebo group had p02 below 7 kPa before entry into the study; 8 and 4, respectively, had the same degree of hypoxia within 24 h of trial solution infusion.
Full citation	<b>Sample size</b> N= 163 n intervention group= 80	Interventions Randomised infants received a loading dose of 10.5 mg/kg	<b>Details</b> Randomisation	Results	Limitations Cochrane risk of bias tool

Study details	Participants	Interventions	Methods	Outcomes and Results	Comments
Saarenmaa, E., Huttunen, P., Leppaluoto, J., Meretoja, O., Fellman, V., Advantages of fentanyl over morphine in analgesia for ventilated newborn infants after birth: A randomized trial, Journal of PediatricsJ Pediatr, 134, 144-150, 1999 <b>Ref Id</b> 643649 <b>Country/ies where the study was carried out</b> Finland <b>Study type</b> RCT <b>Aim of the study</b> To compare the efficacy and adverse effects of fentanyl or morphine analgesia during the first 2 days of life in newborn who underwent mechanical ventilation	n comparison group= 83 <b>Characteristics</b> Fentanyl group -Antenatal steroids, n (%)= 23 (40%) -Birth weight, g, median (IQR)= 1720 (1100- 2795) -Gestational age, wk, median (IQR)= 31.7 (29.4-37.0) -Apgar score 1 minute, median (IQR)= 7 (5-9) -Apgar score 5 minute, median (IQR)= 8 (6-8) -Arterial pH at birth, median (IQR)= 7.24 (7.19-7.31) -Postnatal age at start of infusion, hr, median (IQR)= 11 (6-21) Morphine group -Antenatal steroids, n (%)= 26 (42%) -Birth weight, g, median (IQR)= 1580 (1100- 2790) -Gestational age, wk, median (IQR)= 31.0 (28.9-35.3) -Apgar score 1 minute, median (IQR)= 6 (5-8)	fentanyl or 140 mg/kg morphine in 1 hour. Maintenance dose was continued at a rate of 1.5 mg/kg/hr fentanyl or 20 mg/kg/hr morphine for at least 24 hours	entry to the study (0 hours) and at 2 and 24 hours after the infusion was begun. The samples were centrifuged and stored at -70°C until analysed. If the nurse evaluated the response to procedures to be painful on the basis of the infant's behaviour, additional boluses were administered. The bolus, equal to a 1-hour maintenance infusion dose,	6 (7%) Severe IVH (Grade 3 or 4), n (%) Morphine group= 4 (5%) Fentanyl group= 7 (8%) Days to enteral feeding <= 1500g, median (IQR) (d) Morphine group= 11 (6- 12) Fentanyl group= 7 (6-11) Days to enteral feeding > 1500g, median (IQR) (d) Morphine group= 4 (3-6) Fentanyl group= 4 (3-5) Days to enteral feeding <=	-Random sequence generation: low risk -Allocation concealment: low risk Performance bias -Blinding: low risk Detection bias -Blinding: low risk Attrition bias -Incomplete outcome data: low risk

Study details	Participants	Interventions	Methods	Outcomes and Results	Comments
Study dates January 1994-March 1996 Source of funding Not reported	-Apgar score 5 minute, median (IQR)= 7 (6-9) -Arterial pH at birth, median (IQR)= 7.28 (7.16-7.34) -Postnatal age at start of infusion, hr, median (IQR)= 9 (6-18) Inclusion criteria Babies with a gestational age > 24 weeks, spent at least 1 day on mechanical ventilation, had an indwelling arterial line, and no chromosomal aberations or major anomalies Exclusion criteria Not reported		performed with the two-tailed Student t test or chi-squared test. Hormone concentrations were analysed with Student t test, and in case of skewed distribution a logarithmic transformation or the Mann Whitney U test was used. A P value <.05 was regarded as significant. Data are presented as median and interquartile range. Urinary retention and decreased gastrointestinal motility were observed in two thirds of cases when morphine was used in our hospital before the trial. To show a 40% reduction in these side effects in the fentanyl group compared with morphine with a power of 80% (a = 0.05), a total sample size of 160 was needed	Morphine group= 10.0 (1.6) Fentanyl group= 7.8 (1.3) Days to enteral feeding > 1500g, mean (SD) (d) Morphine group= 4.3 (0.78) Fentanyl group= 4.0 (0.52)	
Full citation Simons, Sh, Dijk, M, Lingen, Ra, Roofthooft, D, Duivenvoorden, Hj, Jongeneel, N, Bunkers, C, Smink, E, Anand, Kj,	Sample size -N= 150 -n intervention group= 73 -n control group= 77	Interventions Intervention group Morphine hydrochloride -Received a loading dose (100ug/kg) followed by a continuous infusion (10ug/kg per hour)	<b>Details</b> Randomisation -Neonates had an equal probability of being assigned to either condition. The randomisation code was developed using a computer	<b>Results</b> NIPS pain scores at baseline, median (IQR)	Limitations Cochrane risk of bias tool Selection bias -Random sequence generation: low risk

Study details	Participants	Interventions	Methods	Outcomes and Results	Comments
Anker, Jn, Tibboel, D, Routine morphine infusion in preterm newborns who received ventilatory support: a randomized controlled trial, JAMAJama, 290, 2419-27, 2003 <b>Ref Id</b> 643704 <b>Country/ies where the</b> <b>study was carried out</b>	Characteristics Morphine group -Gestational age, median (IQR), wk= 29.1 (27.4-31.6) -Birth weight, median (IQR), g= 1130 (850- 1680) -Postnatal age at start of trial, median (IQR), hr= 9 (5-13) -Apgar score, 1 min, median (IQR)= 6 (4-8)	not given if a preintubation morphine loading dose had been given < 3 hr before the start of the study -The use of masked study	random-number generator to select random permuted blocks. These blocks of 10 were stratified into 5 groups of gestational age ranges to obtain a balanced number of infants within each stratum -Using the computer-generated randomisation list, independent pharmacists placed ampules of either 1mL of morphine hydrochloride or 1mL of placebo into boxes. These boxes were numbered with the	after start of	Performance bias -Blinding: low risk Detection bias -Blinding: low risk Attrition bias -Incomplete outcome data: low risk Reporting bias -Selective reporting: low risk Other bias -Other sources of bias:
-the Netherlands	-Apgar score, 5 min, median (IQR)= 8 (7-9) -CRIB score, median	medication was continued for 7 days or less, as required by the patient's clinical	study numbers and stored with increasing numbers for the different gestational age groups	-Placebo group= 0.0 (0.0- 1.0)	high risk; patients in both arms received open-label morphine after the start of
Study type -RCT	(IQR)= 2 (1-6) Placebo group -Gestational age, median (IQR), wk= 29.2 (27.3-31.4)	condition -If patients from either group were judged to be in pain or distress during masked study medication use, they were	in a locked closet accessible only to the researchers. At a patient's enrollment, the next	NIPS pain scores before suctioning,	the study if the attending nurse or physician deemed it necessary
Aim of the study -To assess the effects of continuous intravenous morphine infusion on pain responses, rates of intraventricular hemorrhage (IVH), and poor neurological outcomes (severe IVH, periventricular leukomalacia, or death)	-Birth weight, median (IQR), g= 1230 (915- 1560) -Postnatal age at start of trial, median (IQR), hr= 8 (5-12) -Apgar score, 1 min, median (IQR)= 6 (4-8) -Apgar score, 5 min, median (IQR)= 8 (7-9) -CRIB score, median (IQR)= 3 (1-7)	given additional morphine based on decisions of the attending physician (independent of the study).	<ul> <li>was taken out by one of the researchers</li> <li>-All research and clinical staff and parents of the infants were blinded to treatment</li> <li>Statistical analyses</li> <li>-SPSS was used to analyse data</li> <li>-Nonparametric tests were used and results were shown as medians and interquartile ranges when variables deviated from the normal distribution</li> </ul>	group= 0.5 (0.0- 1.0) -Placebo group= 1.0 (0.0- 1.0) NIPS pain scores during suctioning, median (IQR) -Morphine group= 4.8 (3.7- 6.0)	Other information

Study details	Participants	Interventions	Methods	Outcomes and Results	Comments
Study dates -December 2000-October 2002 Source of funding -the Netherlands Organization for Scientific Research	Inclusion criteria -Neonates admitted to the NICU who required mechanical ventilation -Postnatal age < 3 days -Artificial ventilation < 8 hours -Indwelling arterial catheter Exclusion criteria -Severe asphyxia -Severe IVH -Major congenital malformations -Facial malformations -Receiving continuous or intermittent neuromuscular blockers		-Background characteristics compared using nonparametric Mann-Whitney U tests or Fisher exact tests -Pain scores were compared using multiple regression analyses with VAS-bedside and NIPS -Summary statistics were used to increase reliability and to take repeated measures into account during analyses -Logistic regression analyses were used for clinical outcomes	6.0) NIPS pain scores 30 min after suctioning,	

Study details	Participants	Interventions	Methods	Outcomes and Results	Comments
Full citation	Sample size	Interventions	Details	Results	Limitations
	n= 30	Each study drug was identical,	Randomisation: random	Ease of intubation	The quality
Choong,K., Alfaleh,K.,	Intervention= 15	colourless and odourless in	numbers table	Time to	assessment was
Doucette, J., Gray, S.,	Control= 15	appearance and was	Allocation concealment:	successful	performed using the
Rich, B., Verhey, L.,		reconstituted to similar volumes.	Study drugs were identical	intubation,	Cochrane risk of bias
Paes, B., Remifentanil for		They were prepared and	Blinding: Everyone in the trial	seconds, median	tool for RCTs
endotracheal intubation in neonates: A randomised	Characteristics	administered sequentially in	was blinded to group	(IQR)	Random sequence
controlled trial, Archives	Intervention, n=15	identical clear syringes marked as		Intervention= $247$	generation- High risk
of Disease in Childhood:	Gestational age,	drug 1, 2 and 3 for each study	Attrition: Intention to treat	(48-349)	("Patients were
Fetal and Neonatal	weeks, median	patient. Control arm assigned as follows: drug 1, atropine (20	analysis Outcomes: primary outcome	Control= 156 (46- 395)	randomised to one of two treatment groups
Edition, 95, F80-F84,	(IQR)= 27.1 (25.6-	$\mu$ g/kg); drug 2, fentanyl (2 $\mu$ g/kg	was time to successful	p-value= 0.88	in a 1:1 allocation ratio
2010	28.7)	administered over 60 s); drug 3,	intubation (total time in	Number of	using a random
	Birth weight, grams,	succinylcholine (2 mg/kg). The	seconds from the first	intubation	numbers table.")
Ref Id	median (IQR)= 940	remifentanil group received the	insertion of the laryngoscope	attempts, mean	Allocation
259441	(735-1342.5)	premedication in the following	blade into the mouth until	(SD)	concealment- Low risk
259441	Male sex, n= 10		final confirmation of ETT	Intervention= 1.7	("Only the research
Country/ies where the	RDS, n= 8	drug 2, remifentanil (3 µg/kg)	placemeny by clinical	(0.9)	pharmacist who
study was carried out	Chronic lung disease,	administered over 60 s; drug 3,	examination). Secondary	Control= 1.8 (0.8)	prepared the study
<b>,</b>	n=0	normal saline	outcomes: SPO2, heart rate,	Intubated on first	drugs was aware of
Canada	Apnoea of prematurity, n= 1	placebo. Participants were	blood pressure changes,	attempt, n	the group allocation
	Control, n=15	prepared for intubation according	adverse events (chest wall	Intervention= 9/15	and ensured that the
Study type	Gestational age,	to standard of practice. Each	rigidity, viscid airway	Control= 6/15	preparations in each
Single-centre, double- blinded, randomised trial	weeks, median		secretions)	Change in SPO2,	study group could not
billided, randomised that	(IQR)= 28.0 (25.0-	or orally by certified staff who had	-	%, mean (SD)	be differentiated.")
	30.0)	accomplished at least five	"Continuous data were	Intervention= -55	Blinding of participants
	Birth weight, grams,	•	summarised using medians	(27)	and personnel- Low
Aim of the study	median (IQR)= 995	the intubation was unsuccessful	(interquartile range (IQR))	Control= -47 (25)	risk "All patients,
The aim of the study was	(750-1190)		and means (SD) for normally distributed data. Differences	Change in blood	caregivers, medical and nursing staff,
to assess the efficacy and	Male sex, n= 7	would thereafter be performed by a more senior member of the		pressure, mm Hg, mean (SD)	outcome assessors
safety of remifentanil as a	RDS, n= 6	team.	between groups were evaluated using Student t	Intervention= 4.3	and investigators were
premedication for preterm		toam.	test for means and Mann-	(15.9)	and investigators were

### Clinical evidence tables for question 5.2 What is the effectiveness of using premedication for intubation in preterm babies?

Study details	Participants	Interventions	Methods	Outcomes and Results	Comments
infants undergoing elective endotracheal intubation. Study dates January 2006 to February 2008 Source of funding Abbott Laboratories	Chronic lung disease, n= 2 Apnoea of prematurity, n= 0 Inclusion criteria Haemodynamically stable, had existing IV access, were admitted to NICU at McMaster Children's Hospital, and elective endotracheal intubation anticipated Exclusion criteria Emergent intubations, cyanotic congenital heart lesions, anticipated difficult airway, concurrent or recent intravenous opioid infusions administered within 3 h of the procedure, pre- existing hyperkalemia, family history of malignant hyperthermia and previous enrollment in the trial		Whitney U test for group medians. $\chi^2$ and Fisher's exact tests, where appropriate, were applied for binary outcomes. We reported two-sided 95% confi dence intervals and p-values"	Trauma Intervention= 2/15 Control= 2/15 Chest wall rigidity Intervention= 2/15 Control= 0/15	masked to the study group assignment." Blinding of outcome assessment- Low risk Incomplete outcome data- Low risk ("None of the patients were withdrawn after randomisation, and there were no protocol violations.") Selective reporting- Low risk (All of the outcomes were reported with respective IQRs and SDs) Other sources of bias- Low risk <b>Other information</b>

Study details	Participants	Interventions	Methods	Outcomes and Results	Comments
Full citation Feltman,D.M., Weiss,M.G., Nicoski,P., Sinacore,J., Rocuronium for nonemergent intubation of term and preterm infants, Journal of Perinatology, 31, 38- 43, 2011 Ref Id 259647 Country/ies where the study was carried out US Study type Single-centre, double- blinded RCT Aim of the study The aim of the study was to assess the clinical characteristics of rocuronium as premedication for	Sample size n= 44 Intervention= 20 Control= 24 Characteristics Intervention (rocuronium), n=20 Corrected gestational age, weeks, mean (SD)= $30.6 (2.9)$ Birth weight, grams, mean (SD)= 1358 (624) Male sex, n (%)= 8 (40) Control, n=24 Corrected gestational age, weeks, mean (SD)= 28.5 (2.9) Birth weight, grams, mean (SD)= 1167 (580) Male sex, n (%)= 17 (71) Inclusion criteria	Interventions When intubation was required (as determined by the clinical team), an infant randomized to the intervention group received atropine 0.02 mg kg1 followed by fentanyl 2 mg kg1 followed by rocuronium 0.5mg kg1. An infant in the control group received only atropine 0.02 mg kg1 followed by fentanyl 2 mg kg1 for premedication. An infant who was tachycardic (heart rate >180 beats per minute) did not receive atropine. All medications were given through intravenous route with normal saline flushes after each medication. Intubations of all infants >36 weeks CGA who received rocuronium by NICU protocol were enrolled in an observational study. Infants received the atropine/fentanyl/rocuronium regimen previously described before intubation. Atropine was held if the infant was tachycardic.	Attrition: Reasons for patient drop out were described; did not describe whether a method like intention-to-treat analysis was used to	Results Success rate of intubation on first attempt, n (%) Intervention= 7 (35) Control= 2 (8)	Limitations The quality assessment was performed using the Cochrane risk of bias tool for RCTs Random sequence generation- Unclear risk (Method of randomisation was not described) Allocation concealment- Unclear risk (Method of allocation concealment was not described) Blinding of participants and personnel- Unclear risk (Did not state whether parents, researchers, or staff were blinded) Blinding of outcome assessment- Unclear risk (Did not state whether outcome assessment was blinded) Incomplete outcome data- High risk (Reasons for patient drop out were

Study details	Participants	Interventions	Methods	Outcomes and Results	Comments
nonemergent intubation in preterm babies. Study dates Not reported Source of funding Not reported	All infants < 36 weeks corrected gestational age Exclusion criteria Infants > 36 weeks corrected gestational age, already received rocuronium as part of premedication for intubation, airway abnormalities, contraindications for rocuronium				described; did not describe whether a method like intention- to-treat analysis was used to manage attrition) Selective reporting- High risk (Data for many of the outcomes for the control group were not reported) Other sources of bias- Unclear risk (Did not state funding source)
Full citation Ghanta, S., Abdel-Latif, M. E., Lui, K., Ravindranathan, H., Awad, J., Oei, J., Propofol compared with the morphine, atropine, and suxamethonium regimen as induction agents for neonatal endotracheal intubation: A randomized, controlled trial,	Sample size n= 66 Intervention= 33 Control= 30 Characteristics Intervention group, n=33 Gestational age, weeks, median (IQR)= 28 (25-31)	Interventions Propofol was administered as a single 2.5 mg/kg IV dose. A maximum of 2 doses of propofol (2.5 mg/kg each) was allowed. The infant would then default to the control with suxamethonium if sleep had not been achieved in the desired time frame of 3 minutes or after the second dose of propofol. The doses of drugs are as follows (all intravenous): morphine, 100 g/kg; atropine, 10 g/kg; and suxamethonium, 2	Details Randomisation: random numbers table Allocation concealment: staff were unaware of treatment allocation Blinding: Blinding not possible due to different appearances of study drugs Attrition: Intention to treat analysis was used Outcomes: Number of intubation attempts, additional doses of induction	Results Time to successful intubation, seconds, median (iQR) Intervention= 120 ( $60-180$ ) Control= 260 ( $60=435$ ) p < 0.001 Multiple attempts to achieve	Limitations The quality assessment was performed using the Cochrane risk of bias tool for RCTs Random sequence generation- Unclear risk ("sampling numbers, based on a random number table, were used to assign each infant to blocks of 10 to receive either

Study details	Participants	Interventions	Methods	Outcomes and Results	Comments
PediatricsPediatrics, 119, e1248-e1255, 2007 Ref Id 643245 Country/ies where the study was carried out Australia Study type Single-centre, RCT Aim of the study The aim of the study was to compare the effectiveness of propofol to a regimen of morphine, atropine, and suxamethonium, as premedication for nonemergency neonatal endotracheal intubation. Study dates March 2004 to December 2005	semielective intubation, sufficient time to obtain informed parental consent, subsequent need for semielective intubation Exclusion criteria Major congenital abnormalities, parents	mg/kg. Two repeat doses of suxamethonium at 1 mg/kg each (maximum total dose of 4 mg/kg per intubation attempt) were administered if muscle relaxation was not achieved in the space of 3 to 5 minutes. Repeat applications of suxamethonium up to a maximum total of 4 mg/kg were allowed (if required) for each intubation attempt. Each doctor was allowed a maximum of 2 intubation attempts, and each attempt was curtailed if the heart rate decreased below 60 beats per minute and/or the oxygen saturations decreased below 60%.	with interquartile ranges	successful intubation, n (%) Intervention= 13 (39) Control= 17 (57) p= 0.263 Intubation-related trauma (oropharyngeal trauma), n (%) Intervention= 2 (6) Control= 2 (23) p= 0.117 Increase in serum lactate levels >2.2 mmol/L before and after intubation, n (%) Intervention= 0/18 (0) Control= 1/15 (7) Masseter spasm after suxamethonium, n (%)	propofol or MASux after stratification by body weight (1250 g and 1250 g) at the time of intubation.") Allocation concealment- Low risk ("Group assignments were drawn from consecutively numbered, sealed, opaque envelopes that were opened by the trial team on the infant's admission into the study immediately before intubation. Random sequences and envelopes were prepared by a senior nurse who was entirely uninvolved in the trial.") Blinding of participants and personnel- High risk ("Blinding was not possible, because the drugs were very different in appearance: propofol is opaque and white, whereas MASux is a combination of 3 different ampoules of
Source of funding	with insufficient English-language skills				clear liquid.")

Study details	Participants	Interventions	Methods	Outcomes and Results	Comments
No funding received					Blinding of outcome assessment- Unclear risk (unclear if outcome assessment was blinded) Incomplete outcome data- Low risk ("Statistical analysis was undertaken on an intention-to-treat basis according to a preestablished analysis plan. This was to allow for possible crossovers to MASux from propofol, should the latter fail to achieve hypnosis.") Selective reporting- High risk (Not all medians and IQRs reported for outcomes) Other sources of bias- Low risk
<b>Full citation</b> Lemyre, Brigitte, Doucette, Joanne, Kalyn,	Sample size n= 34 Intervention= 17 Control= 17	Interventions Infants requiring an elective intubation were randomly	Details Randomisation: computer- generated random number	<b>Results</b> Number of intubation	Limitations The quality assessment was performed using the

Study details	Participants	Interventions	Methods	Outcomes and Results	Comments
Angela, Gray, Shari, Marrin, Michael L., Morphine for elective endotracheal intubation in neonates: a randomized trial [ISRCTN43546373], BMC Pediatrics, 4, 20-20, 2004 <b>Ref Id</b> 713289 <b>Country/ies where the study was carried out</b> Canada <b>Study type</b> Single-centre, double- blinded, placebo- controlled trial <b>Aim of the study</b> The aim of the study was	Characteristics Intervention (morphine), n=17 Gestational age, weeks, median (IQR)= 28 (26-33) Birth weight, grams, median (IQR)= 1065 (731.5-2043) Male sex, n (%)= 11 (65) Control, n=17 Gestational age, weeks, median (IQR)= 27 (26-30) Birth weight, grams, median (IQR)= 904 (689-1535.5) Male sex, n (%)= 9 (53)	assigned to receive either morphine 0.2 mg/kg IV or placebo (0.9% NaCl), given over 1 minute, followed 5 minutes later by the intubation. Morphine and placebo were supplied in identical unidose vials, labeled PIN Rx. All team members performed the intubations. After 2 unsuccessful attempts by a junior team member, a more experienced intubator was called.		attempts, n, median (IQR) Morphine= 2 (1- 3.5) Control= 1 (1, 2.5) p value= 0.34 Intubation achieved at first attempt, n Morphine= 7 Control= 9 p value= 0.49	Cochrane risk of bias tool for RCTs Random sequence generation- Low risk ("Infants were randomized according to a computer- generated random number table with random block sizes.") Allocation concealment- Low risk ("Morphine and placebo were supplied in identical unidose vials, labeled PIN Rx, which were prepared by one pharmacist according to the randomization sequence and placed in sealed, consecutively numbered envelopes, which were opened just before
to assess the efficacy of morphine as premedication for achieving better intubation conditions and success while maintaining vital signs stability.	Admitted to McMaster University Medical Center Level III NICU, likely to need an elective oral or nasotracheal intubation, infant was		compared using the Mann-	(57.5-418.5) Control= 94 (62- 215.5) p value= 0.27 n who	intubation.") Blinding of participants and personnel- Low risk ("One of three investigators, not involved in the
	less than 30 weeks gestation, already		primary outcome; p < 0.01 was considered significant	degree of severe hypoxemia	the following data manually: duration of

Study details	Participants	Interventions	Methods	Outcomes and Results	Comments
Study dates December 1999 to September 2000 Source of funding Not reported	ventilated, on NCPAP for respiratory distress <b>Exclusion criteria</b> Absence of IV access, upper airway anomaly potentially leading to a difficult intubation, cyanotic heart disease, upper gastrointestinal obstruction, concurrent opioid administration		for secondary outcomes to account for multiple analyses in a small sample. Level of experience of the intubator, birth weight and gestational age were separately explored as potential confounders of the primary outcome using ANOVA or linear regression."	n who experienced hypoxemia Morphine= 17/17 Control= 14/17 Duration of severe hypoxemia, seconds, median (IQR)	the procedure (defined as the time between insertion of the laryngoscope in the mouth to confirmation of endotracheal tube placement by auscultation) and the number of intubation attempts (defined as number of times the laryngoscope was inserted in the mouth).") Blinding of outcome assessment- Low risk Incomplete outcome data- Unclear risk (Study did not report a method, such as ITT, to manage attrition) Selective reporting- Low risk (All outcomes were reported with respective SDs and IQRs and p values) Other sources of bias- Low risk

Study details	Participants	Interventions	Methods	Outcomes and Results	Comments
				Control= 20 (11.75-28) p value= 0.65 Bracycardia during procedure, n Morphine= 16 Control= 12 p value= 0.175	
Full citation Norman,E., Wikstrom,S., Hellstrom-Westas,L., Turpeinen,U., Hamalainen,E., Fellman,V., Rapid sequence induction is superior to morphine for intubation of preterm infants: A randomized controlled trial, Journal of Pediatrics, 159, 893-899, 2011 <b>Ref Id</b> 260366 <b>Country/ies where the study was carried out</b> Sweden	Sample size n= 34 Intervention= 17 Control= 17 Characteristics Intervention, n=17 Gestational age, weeks, median (IQR)= 27 (25.6-28.5) Birth weight, grams, median (IQR)= 925 (743-1220) Male sex, n= 11 Indication for intubation, n RDS= 9 Apnoea= 7 Hemodynamically significant PDA= 1	Interventions The infants were randomized to receive intravenously atropine and morphine, or the combination of glycopyrrolate, thiopental, suxamethonium and remifentanil. To counteract a blood pressure drop following drug administration, a saline infusion of 5 ml/kg was given to infants who had never received a transfusion. The dosage of the drugs was calculated in relation to body weight and listed in precalculated tables with weight increment steps of 50 g. All intubations were performed nasally by experienced neonatologists. Nonpharmacological and pharmacological pain treatment (morphine bolus, 0.15 mg/kg) was	Secondary outcomes: changes in plasma cortisol, mean arterial blood pressure, heart rate, rSCO2, behaviour and neurophysiology Statistical analysis: Mann- Whitney, Fisher's exact test, t-test and ANOVA were	Control= 97 (49- 365) p value= 0.031 Number of intubation attempts needed, n, median (IQR) Intervention= 1 (1- 1.5) Control= 1 (1-2) p value not statistically	Limitations The quality assessment was performed using the Cochrane risk of bias tool for RCTs Random sequence generation- Low risk ("The randomization (Figure 1A) was performed using blocks of 4 (2:2 allocation ratio), with stratification for gestational age (GA) and postnatal age (PNA).") Allocation concealment- Low risk ("Group allocation with drug dilution and administration regimen

Study details	Participants	Interventions	Methods	Outcomes and Results	Comments
<b>Study type</b> Single-centre, randomsied controlled trial	Control= 17 Gestational age, weeks, median (IQR)= 26.6 (25.1- 28.7) Birth weight, grams, median (IQR)= 024	offered according to an algorithm based on pain scoring	<.05 was considered significant.	Plasma cortisol concentrations, nmol/L, median (IQR) Baseline Intervention= 168	was provided in sealed envelopes. All investigators, medical and nursing staff, and the parents were masked as to the study group
Aim of the study The aim of the study was to assess the efficacy of two regimens of premedication for intubation.	median (IQR)= 924 (721-1240) Male sex, n= 9 Indication for intubation, n RDS= 8 Apnoea= 6 Hemodynamically significant PDA= 3			(37-324) Control= 183 (93- 286) 20 min after intubation Intervention= 185 (114-380) Control= 275 (152-357)	study group assignment.") Blinding of participants and personnel- Low risk ("Only two nurses who prepared and administered the drugs, were aware of group allocation. To
<b>Study dates</b> July 2005 to October 2009	<b>Inclusion criteria</b> Gestational age less than 37 weeks, no administration of			(79-299) Control= 240 (60- 283)	identical clear syringes
Source of funding Region Skane; Lund University funds; Royal Physiographic Society; Jerring, Crafoord, Ekdahl and Elsa Lungberg and	analgesics or sedative drugs during the previous 24 hours			24 hours after intubation Intervention= 142 (26-223) Control= 72 (46- 187)	numbered 1-5 in both groups.") Blinding of outcome assessment- Low risk ("Only two nurses who prepared
Greta Fleron Foundations. One author was supported by the County Council of Varmland and another was supported by the	Exclusion criteria Asphyxia, serum potassium > 6 mmol/L, major malformations, postoperative care			No statistically significant differences MABP relative change during intubation from baseline, %, mean (SD)	and administered the drugs, were aware of group allocation. To maintain blinding, similar amount of solutions (using saline as placebo) were administered

Study details	Participants	Interventions	Methods	Outcomes and Results	Comments
Axelsson-Johnsson foundation				Intervention= 2 (22) Control= 21 (23)	with identical clear syringes numbered 1- 5 in both groups.") Incomplete outcome data- Unclear risk (Did not state whether a method such as ITT was used to manage drop outs) Selective reporting- Unclear (Not all of the outcomes were adequately reported i.e. ranges were presented without medians) Other sources of bias- Low risk
Full citation Durrmeyer, X., Breinig, S., Claris, O., Tourneux, P., Alexandre, C., Saliba, E., Beuchee, A., Jung, C., Levy, C., Marchand- Martin, L., Marcoux, M. O., Dechartres, A., Danan, C., Effect of	Sample size n= 171 Atropine-atracurium- sufentanil= 82 Atropine-propofol= 89 Characteristics Atropine-atracurium- sufentanil, n= 82	Interventions "6 syringes were prepared for all participants. The first 4 syringes contained a series of active drugs and placebo according to the treatment group: atropine, then placebo, then placebo, and then propofol in the atropine-propofol group or atropine, then atracurium, then sufentanil, and	<b>Details</b> Randomisation: Computer generated randomisation sequence with a 1:1 allocation ratio and stratification by centre and weight Allocation concealment: Randomisation was centralised through a	<b>Results</b> Ease of intubation No. of intubation attempts, median (IQR) Treatment= 1 (1- 2) Control= 2 (1-2) p= 0.10	Limitations The quality assessment was performed using the Cochrane risk of bias tool for RCTs Random sequence generation- Low risk (Computer generated randomisation

Study details	Participants	Interventions	Methods	Outcomes and Results	Comments
atropine with Propofol vs Atropine with atracurium and sufentanil on oxygen desaturation in neonates requiring nonemergency intubation a randomized clinical trial, JAMA - Journal of the American Medical Association, 319, 1790-1801, 2018 <b>Ref Id</b>	Gestational age, weeks, median (IQR)= 29 (26-32) Birth weight, grams, median (IQR)= 1130 (850-1685) Reason for intubation, n (%) RDS= 50 (61.0) Apnoea= 9 (11.0) Surgery= 16 (19.5) Other= 7 (8.5)	then placebo in the atropine- atracurium-sufentanil group. These 4 syringes had to be injected successively. If anesthesia was not adequate 2 minutes after the last injection, the 2 additional syringes were injected: placebo then propofol in the atropinepropofol group or atracurium then placebo in the atropineatracurium-sufentanil group. If adequate anesthesia	dedicated website and only the pharmacists from the manufacturing organisations had access to the randomisation list. Staff involved in the trial were not aware of the block size throughout the trial Blinding: Double dummy approach with intralipids used to mask the appearance of the different	Duration of intubation, minutes, mean (SD) Treatment, n=80= 4.9 (5.7) Control, n=84= 6.6 (5.3) Intubated on first attempt, n/N Treatment= 47/81 Control= 41/87	sequence with a 1:1 allocation ratio and stratification by centre and weight.) Allocation concealment- Low risk (Randomisation was centralised through a dedicated website and only the pharmacists from the manufacturing
864244	Ventilatory mode before intubation, n	was still not obtained 2 minutes after the sixth syringe injection,	drugs Attrition: Intention to treat	Adverse physiological	organisations had access to the
Country/ies where the study was carried out	(%) Invasive ventilation=11 (13.4)	open-label drugs could be used at the operator's request, and the participant remained in the study.	analysis was used Outcomes: Primary outcomes: prolonged	response during intubation Prolonged	randomisation list. Staff involved in the trial were not aware of
France	Noninvasive ventilation= 61 (74.4)	Adequate anesthesia was defined as no facial expression,	desaturation (SPO <sub>2</sub> ) < 80% for 60 consecutive seconds	hypoxia, n/N Treatment= 5/80	the block size throughout the trial)
<b>Study type</b> RCT	Nasal $O_2=0$ Room air spontaneous ventilation= 8 (9.8) Unknown= 2 (2.4)	spontaneous movement, or reaction to light tactile stimulation before attempting laryngoscopy. Atropine was administered at 15	between the first drug injection and completion of intubation. Secondary outcomes: intubation	Control= 2/83 Change from baseline before and after injection	Blinding of participants and personnel- Low risk (Double dummy approach with
Aim of the study The aim of the study was to assess prolonged desaturation during neonatal nasotracheal intubation after 2 different regimens of premedication	Atropine-propofol, n= 89 Gestational age, weeks, median (IQR)= 30 (28-34) Birth weight, grams, median (IQR)= 1310 (815-2285) Reason for intubation, n (%) RDS= 60 (67.4)	µg/kg in both groups. In the atropine-propofol group, the first propofol dose was 2.5 mg/kg in infants more than 1000 g, as previously reported. Because of concerns about this dose in the smallest infants, we used 1 mg/kg as a first dose in infants 1000 g or less. The additional propofol dose was 1 mg/kg for all infants. In the atropine-atracurium-sufentanil	conditions (number of intubation attempts, duration of procedure, times to recovery of spontaneous respiratory and limb movements), vital signs (heart rate SPO <sub>2</sub> , mean arterial blood pressure, transcutaneous partial CO <sub>2</sub> pressure), worsening of head ultrasound scans, adverse	and after Injection and during intubation, mean (SD) Heart rate, beats/min, 1 min before to 6 min after Treatment, n=80= 11.5 (25.3) control, n=86= 3.3 (19.5)	intralipids used to mask the appearance of the different drugs) Blinding of outcome assessment- Low risk ("Parents, physicians, nurses, and external statisticians were unaware of treatment allocation.") Incomplete outcome
Study dates	Apnoea= 3 (3.4)	group, the first atracurium dose	events (predefined list)		data- High risk (drop

Study details	Participants	Interventions	Methods	Outcomes and Results	Comments
2012-2016 Source of funding Grants AOM09 096 in 2009 and grant Prettineo 00-96 from the French Health Ministry (Programme Hospitalier de Recherche Clinique, PHRC).	Surgery= 20 (22.5) Other= 6 (6.7) Ventilatory mode before intubation, n (%) Invasive ventilation= 10 (11.2) Noninvasive ventilation= 59 (66.3) Nasal O <sub>2</sub> = 1 (1.1) Room air spontaneous ventilation= 15 (16.9) Unknown= 4 (4.5) Inclusion criteria Hospitalised in the NICU, corrected postmenstrual age younger than 45 weeks and IV access and required nonemergency or planned intubation. Exclusion criteria Sedative or anaesthetic administration in the previous 24 hours, hemodynamic failure, upper airway malformation, life	was 0.3 mg/kg and the additional dose 0.1 mg/kg.5,12 Results from the pilot study led us to use a lower sufentanil dose of 0.1 µg/kg in infants 1000 g or less to prevent thoracic rigidity. We used 0.2 µg/kg of sufentanil for those more than 1000 g, as previously reported."	Statistical analysis: Primary outcome analysed with a generalised mixed model adjusted for weight at inclusion and treatment centre as a random effect. Secondary outcomes: "Median number of intubation attempts, median duration of intubation, quality of sedation, and the times to recovery of respiratory and limb movements were compared with the Kruskal- Wallis test. Differences between groups for the median number of intubation attempts, the median duration of intubation, and the median time to recovery of respiratory and limb movements were calculated using the Hodges-Lehmann estimation of location shift with associated 95% Cls."	Heart rate, beats/min, 1 min before to 9 min after Treatment, n=80= 11.7 (25.3) control, n=86= 1.6 (25.2) Mean arterial blood pressure, mm Hg, 1 min before to 15 min after Treatment, n=77= 0.2 (12.7) Control, n=80= - 6.8 (12.7) Mean arterial blood pressure, mm Hg, 1 min before to 30min after Treatment, n=74= -3.3 (9.4) Control, n=76= - 9.1 (9.3) SPO <sub>2</sub> , %, 1 min before to 6 min after Treatment, n=80= -12.0 (20.1) Control, n=85= - 6.0 (20.1)	outs not accounted for) Selective reporting- Low risk (All of the outcomes were reported with respective IQRs and SDs) Other sources of bias- Low risk Other information 8/82 (9.8%) in atropine-atracurium- sufentanil group and 48/89 (53.9%) in atropine-propofol group received 6 syringes or more open-label drugs (p < 0.01)

Study details Participants	Interventions	Methods	Outcomes and Results	Comments
threatening situation requiring immediate intubation, inclusion in another trial, any contraindication to any study drug and previous inclusion in the trial.			SPO <sub>2</sub> , %, 1 min before to 9 min after Treatment, n=80= -15.9 (22.2) Control, n=84= - 8.7 (22.3) Transcutaneous partial carbon dioxide pressure, mm Hg, 1 min before to 15 min after Treatment, n=29= 14.1 (14.4) Control, n=30= 8.0 (14.4) Transcutaneous partial carbon dioxide pressure, mm Hg, 1 min before to 30 min after Treatment, n=29= 16.2 (19.3) Control, n=30= 5.0 (19.1) Adverse drug reactions, n/N Supraventricular tachycardia Treatment= 0/80 Control= 1/83 Chest wall rigidity Treatment= 11/80	

s	tudy details	Participants	Interventions	Outcomes and Results	Comments
				Control= 3/83 Mortality prior to discharge, n/N Treatment= 3/80 Control= 2/83 (deaths not attributed to the study drugs)	

## Appendix E – Forest plots

# Forest plots for question 5.1 What is the effectiveness of morphine during respiratory support?

Figure 1: Comparison 1: Morphine versus placebo – Mortality prior to discharge

tudy or Subgroup .1.1 Infants 23-26 wk	Events	Total F					
. I. I III AULS 7.3-76 WK		Total E	vents	Total	Weight	M-H, Fixed, 95% CI	M-H, Fixed, 95% Cl
nand 2004	gestatio 46	on 176	41	174	62.1%	1.11 [0.77, 1.60]	
ubtotal (95% CI)	40	176	41	174	62.1%	1.11 [0.77, 1.60]	
otal events	46		41				Ť
leterogeneity: Not app	olicable						
est for overall effect: 2	Z = 0.56 (	P = 0.58)					
.1.2 Infants 23-32 wk	nestatio	'n					
lenon 2008	7	449	6	449	9.0%	1.17 [0.40, 3.44]	
ubtotal (95% CI)		449		449	9.0%	1.17 [0.40, 3.44]	-
otal events	7		6				
leterogeneity: Not app							
est for overall effect: 2	Z = 0.28 (	P = 0.78)					
.1.3 Infants 24-33 wk	gestatio	on					
nand 1999	0	24	2	21	4.0%	0.18 [0.01, 3.47]	← · · · · · · · · · · · · · · · · · · ·
ubtotal (95% CI)		24		21	4.0%	0.18 [0.01, 3.47]	
otal events	0		2				
leterogeneity: Not app		0 - 0 20					
est for overall effect: 2	_= 1.14 (	r = 0.25)					
.1.4 Infants 24-37 we	eks ges	tation					
ignacco 2008	2	16	3	14	4.8%	0.58 [0.11, 3.00]	
Subtotal (95% CI)		16		14	4.8%	0.58 [0.11, 3.00]	
otal events	2		3				
leterogeneity: Not app est for overall effect: 2		0 - 0 6 2)					
estitut üverall ellett. 2	_ = 0.04 (	r = 0.52)					
.1.5 Infants 27-29 wk	gestatio	on					
nand 2004	10	190	6	190	9.0%	1.67 [0.62, 4.49]	
ubtotal (95% CI)		190		190	9.0%	1.67 [0.62, 4.49]	
otal events	10		6				
leterogeneity: Not app est for overall effect: 2		P = 0 31)					
		0.017					
.1.6 Infants 27-32 wk	-						
imons 2003	4	73 73	7	77	10.3%	0.60 [0.18, 1.97]	
ubtotal (95% CI)	4	13	7	77	10.3%	0.60 [0.18, 1.97]	
iotal events leterogeneity: Not app	-						
est for overall effect: 2		P = 0.40)					
.1.7 Infants 29-34 wk	-		-			<b>N</b> 1-1	
oyke 1995 Subtotal (95% CI)	0	12 12	0	14 <b>14</b>		Not estimable Not estimable	
otal events	0	12	0	14		Notestimable	
leterogeneity: Not app	-		0				
est for overall effect: N		able					
4.0 Infanto 20.02	and the first of the second se						
.1.8 Infants 30-32 wk nand 2004	gestatio 2	on 83	0	85	0.7%	5.12 [0.25, 105.05]	
ubtotal (95% CI)	2	83 83	U	85		5.12 [0.25, 105.05] 5.12 [0.25, 105.05]	
otal events	2		0		-		
leterogeneity: Not app							
est for overall effect: 2	Z = 1.06 (	P = 0.29)					
otal (95% CI)		1023		1024	100.0%	1.08 [0.80, 1.46]	▲
otal events	71	1023	65	1024	100.070	1.00 [0.00, 1.40]	Ť
leterogeneity: Chi <sup>2</sup> = 4		6 (P = 0.9		= 0%			
est for overall effect: 2							0.01 0.1 1 10 10 Favours morphine Favours placebo
est for subgroup diffe	rences: 0	Chi² = 4.6	9. df=	6 (P =	0.58), l² =	: 0%	Favou's morphine Favou's placebo

CI: confidence interval; MD: mean difference; M-H: Mantel-Haenszel; RR: risk ratio

#### Figure 2: Comparison 1: Morphine versus placebo – Severe IVH (Grade 3 or 4)

	Morph	ine	Place	bo		Risk Ratio	Risk Ratio
Study or Subgroup					Weight	M-H, Fixed, 95% Cl	M-H, Fixed, 95% Cl
1.2.1 Infants 23-26 w							
Anand 2004 Subtotal (95% CI)	31	152 <b>152</b>	33	164 <mark>164</mark>	57.0% <b>57.0%</b>	1.01 [0.65, 1.57] <b>1.01 [0.65, 1.57]</b>	<b>‡</b>
Total events	31		33				
Heterogeneity: Not ap	•						
Test for overall effect:	Z = 0.06 (	P = 0.9	5)				
1.2.2 Infants 24-33 w							
Anand 1999 Subtotal (05% CI)	0	24 24	3	21 21	6.7% 6.7%	0.13 [0.01, 2.30]	
Subtotal (95% CI) Total events	0	24	3	21	0.770	0.13 [0.01, 2.30]	
Heterogeneity: Not ap			3				
Test for overall effect:	•	P = 0.1	6)				
	,		-,				
1.2.3 Infants 24-37 w	eeks ges	tation					
Cignacco 2008	1	16	0	14	1.0%	2.65 [0.12, 60.21]	
Subtotal (95% CI)		16		14	1.0%	2.65 [0.12, 60.21]	
Total events	1 nlicoblo		0				
Heterogeneity: Not ap Test for overall effect:		P - 0 6	an l				
restion overall ellect.	2 - 0.01 (	i — 0.5	4)				
1.2.4 Infants 27-29 w	-						
Anand 2004 Subtotal (95% CI)	22	181 <b>181</b>	11	182 182	19.7% <b>19.7%</b>	2.01 [1.00, 4.03] 2.01 [1.00, 4.03]	
Total events	22	101	11	102	13.170	2.01 [1.00, 4.03]	-
Heterogeneity: Not ap							
Test for overall effect:	•	P = 0.0	5)				
4.0.5 1-5							
1.2.5 Infants 27-32 w Simons 2003	k gestatio 3		7	77	10.00	0 45 10 40 4 601	
Subtotal (95% CI)	3	73 73	7	77	12.2% 12.2%	0.45 [0.12, 1.68] 0.45 [0.12, 1.68]	
Total events	3		7				-
Heterogeneity: Not ap	plicable						
Test for overall effect:	Z=1.18 (	P = 0.2	4)				
1.2.6 Infants 30-32 w	k gostativ						
Anand 2004	k yesiali 2	78	2	83	3.5%	1.06 [0.15, 7.37]	
Subtotal (95% CI)	2	78	2	83	3.5%	1.06 [0.15, 7.37]	
Total events	2		2				
Heterogeneity: Not ap	plicable						
Test for overall effect:	Z=0.06 (	P = 0.9	5)				
Total (95% CI)		524		541	100.0%	1.10 [0.79, 1.54]	
Total events	59		56				
Heterogeneity: Chi² =	•			= 31%			0.005 0.1 1 10 200
Test for overall effect:			•				Favours morphine Favours placebo
Test for subgroup diff	erences:	Chi <sup>z</sup> = i	r.23, df=	5 (P =	0.20), I <sup>2</sup> =	30.9%	

CI: confidence interval; MD: mean difference; M-H: Mantel-Haenszel; RR: risk ratio

# Forest plots for question 5.2 What is the effectiveness of using premedication for intubation in preterm babies?

No meta-analyses were conducted for this review question, because there was not more than one study of the same intervention reporting on the same outcome.

## Appendix F – GRADE tables

### GRADE tables for question 5.1 What is the effectiveness of morphine during respiratory support?

Table 5:	<b>Clinical evidence</b>	profile:	Comparison	1. Morphine	versus placebo
----------	--------------------------	----------	------------	-------------	----------------

Quality	assessment						Number of ba	abies	Effect			
No of studie s	Design	Risk of bias	Inconsistenc y	Indirectnes s	Imprecision	Other consideration s	Morphine	Placebo	Relative (95% CI)	Absolute	Quality	Importance
Mortalit	y prior to disc	harge										
6	randomise d trials	very serious <sup>1</sup>	no serious inconsistency <sup>1</sup> <sup>0</sup>	no serious indirectness	very serious <sup>3</sup>	none	71/1023 (6.9%)	65/1024 (6.3%)	RR 1.08 (0.8 to 1.46)	5 more per 1000 (from 13 fewer to 29 more)	VERY LOW	CRITICAL
Mortalit	y prior to disc	harge - Infa	ants 23-26 wk									
1	randomise d trials	serious <sup>1</sup>	no serious inconsistency	no serious indirectness	very serious <sup>3</sup>	none	46/176 (26.1%)	41/174 (23.6%)	RR 1.11 (0.77 to 1.6)	26 more per 1000 (from 54 fewer to 141 more)	VERY LOW	CRITICAL
Mortalit	y prior to disc	harge - Infa	ants 23-32 wk									
1	randomise d trials	very serious <sup>1</sup> ,4	no serious inconsistency	no serious indirectness	very serious <sup>3</sup>	none	7/449 (1.6%)	6/449 (1.3%)	RR 1.17 (0.4 to 3.44)	2 more per 1000 (from 8 fewer to 33 more)	VERY LOW	CRITICAL
Mortalit	y prior to disc	harge - Infa	ants 24-33 wk									
1	randomise d trials	serious <sup>1</sup>	no serious inconsistency	no serious indirectness	very serious <sup>3</sup>	none	0/24 (0%)	2/21 (9.5%)	RR 0.18 (0.01 to 3.47)	78 fewer per 1000 (from 94 fewer to 235 more)	VERY LOW	CRITICAL
Mortalit	y prior to disc	harge - Infa	ants 24-37 wk									
1	randomise d trials	very serious <sup>1</sup>	no serious inconsistency	no serious indirectness	very serious <sup>3</sup>	none	2/16 (12.5%)	3/14 (21.4%)	RR 0.58 (0.11 to 3)	90 fewer per 1000 (from 191	VERY LOW	CRITICAL

Quality a No of studie s	assessment Design	Risk of bias	Inconsistenc y	Indirectnes s	Imprecision	Other consideration s	Number of b Morphine	Placebo	Effect Relative (95% CI)	Absolute	Quality	Importance
3						3				fewer to 429 more)	Quality	Importance
Mortality	y prior to disc	harge - Infa	ants 27-29 wk									
1	randomise d trials	serious <sup>1</sup>	no serious inconsistency	no serious indirectness	very serious <sup>3</sup>	none	10/190 (5.3%)	6/190 (3.2%)	RR 1.67 (0.62 to 4.49)	21 more per 1000 (from 12 fewer to 110 more)	VERY LOW	CRITICAL
Mortality	y prior to disc	harge - Infa	ants 27-32 wk									
1	randomise d trials	serious <sup>1</sup>	no serious inconsistency	no serious indirectness	very serious <sup>3</sup>	none	4/73 (5.5%)	7/77 (9.1%)	RR 0.6 (0.18 to 1.97)	36 fewer per 1000 (from 75 fewer to 88 more)	VERY LOW	CRITICAL
Mortality	y prior to disc	harge - Infa	ants 29-34 wk									
1	randomise d trials	serious <sup>1</sup>	no serious inconsistency	no serious indirectness	very serious <sup>3</sup>	none	0/12 (0%)	0/14 (0%)	RD 0.00 ( 0.14 to 0.14)	0 more per 1000 (from 140 fewer to 140 more)	VERY LOW	CRITICAL
Mortality	y prior to disc	harge - Infa	ants 30-32 wk									
1	randomise d trials	serious <sup>1</sup>	no serious inconsistency	no serious indirectness	very serious <sup>3</sup>	none	2/83 (2.4%)	0/85 (0%)	RR 5.12 (0.25 to 105.05)	20 more per 1000 (from 20 fewer to 60 more)	VERY LOW	CRITICAL
Severe I	VH (Grade 3 o	or 4)										
4	randomise d trials	very serious <sup>1</sup>	no serious inconsistency	no serious indirectness	very serious <sup>3</sup>	none	59/524 (11.3%)	56/541 (10.4%)	RR 1.1 (0.79 to 1.54)	10 more per 1000 (from 22 fewer to 56 more)	VERY LOW	CRITICAL
Severe I	VH (Grade 3 c	or 4) - Infan	ts 23-26 wk									
1	randomise d trials	serious <sup>1</sup>	no serious inconsistency	no serious indirectness	very serious <sup>3</sup>	none	31/152 (20.4%)	33/164 (20.1%)	RR 1.01 (0.65 to 1.57)	2 more per 1000 (from	VERY LOW	CRITICAL

Quality	assessment						Number of b	abies	Effect			
No of studie	Design	Risk of bias	Inconsistenc y	Indirectnes s	Imprecision	Other consideration s	Morphine	Placebo	Relative (95% CI)	Absolute	Quality	Importance
-										70 fewer to 115 more)	Luuny	Inportano
Severe	IVH (Grade 3 o	or 4) - Infan	its 24-33 wk									
1	randomise d trials	serious <sup>1</sup>	no serious inconsistency	no serious indirectness	very serious <sup>3</sup>	none	0/24 (0%)	3/21 (14.3%)	RR 0.13 (0.01 to 2.3)	124 fewer per 1000 (from 141 fewer to 186 more)	VERY LOW	CRITICAL
Severe	IVH (Grade 3 d	or 4) - Infan	its 24-37 wk									
1	randomise d trials	very serious <sup>1</sup>	no serious inconsistency	no serious indirectness	very serious <sup>3</sup>	none	1/16 (6.3%)	0/14 (0%)	RR 2.65 (0.12 to 60.21)	60 more per 1000 (from 10 fewer to 230 more)	Not assessed	CRITICAL
Severe	IVH (Grade 3 d	or 4) - Infan	its 27-29 wk									
1	randomise d trials	serious <sup>1</sup>	no serious inconsistency	no serious indirectness	serious <sup>7</sup>	none	22/181 (12.2%)	11/182 (6%)	RR 2.01 (1 to 4.03)	61 more per 1000 (from 0 more to 183 more)	LOW	CRITICAL
Severe	IVH (Grade 3 d	or 4) - Infan	ts 27-32 wk									
1	randomise d trials	serious <sup>1</sup>	no serious inconsistency	no serious indirectness	very serious <sup>3</sup>	none	3/73 (4.1%)	7/77 (9.1%)	RR 0.45 (0.12 to 1.68)	50 fewer per 1000 (from 80 fewer to 62 more)	VERY LOW	CRITICAL
Severe	IVH (Grade 3 o	or 4) - Infan	its 30-32 wk									
1	randomise d trials	serious <sup>1</sup>	no serious inconsistency	no serious indirectness	very serious <sup>3</sup>	none	2/78 (2.6%)	2/83 (2.4%)	RR 1.06 (0.15 to 7.37)	1 more per 1000 (from 20 fewer to 153 more)	VERY LOW	CRITICAL
Change	in level of se	dation duri	ng ETS (COMFO	RT scale, from	5-35) - During d	rug infusion (Bett	er indicated by	y lower values)				
1	randomise d trials	serious <sup>1</sup>	no serious inconsistency	no serious indirectness	very serious <sup>3</sup>	none	24	21	-	MD 4.5 lower (6.12 to 2.88 lower)	VERY LOW	CRITICAL

Quality	assessment						Number of b	abies	Effect			
No of studie s	Design	Risk of bias	Inconsistenc y	Indirectnes s	Imprecision	Other consideration s	Morphine	Placebo	Relative (95% CI)	Absolute	Quality	Importance
Change	in level of sec	dation duri	ng ETS (COMFO	RT scale from 5	5-35) - After drug	g infusion (Better	indicated by lo	wer values)				
1	randomise d trials	serious <sup>1</sup>	no serious inconsistency	no serious indirectness	serious <sup>7</sup>	none	24	21	-	MD 1 higher (0.62 lower to 2.62 higher)	LOW	CRITICAL
Change	in pain score	s during El	<b>FS (PIPP scale fr</b>	om 0-18) - Durii	n <mark>g drug infusio</mark>	n (Better indicated	l by lower valu	es)				
1	randomise d trials	serious <sup>1</sup>	no serious inconsistency	no serious indirectness	no serious imprecision	none	24	21	-	MD 4.9 lower (6.51 to 3.29 lower)	MODERATE	CRITICAL
Change	in pain score	s during El	<b>IS (PIPP scale fr</b>	om 0-18) - After	drug infusion (	Better indicated b	oy lower values	5)				
1	randomise d trials	serious <sup>1</sup>	no serious inconsistency	no serious indirectness	very serious <sup>3</sup>	none	24	21	-	MD 0.2 higher (1.41 lower to 1.81 higher)	VERY LOW	CRITICAL
Pain sco	ores as a resu	It of ETS (N	NIPS scale from (	)-7) - 30 min aft	er start of drug	infusion (Better in	ndicated by lov	ver values)				
1	randomise d trials	no serious risk of bias	no serious inconsistency	no serious indirectness	serious <sup>9</sup>	none	n=73 Median (range) 0.0 (0.0 to 0.0)	n=77 Median (range) 0.0 (0.0 to 1.0)	-	Median 0.0 difference (p not reported)	MODERATE	CRITICAL
Pain sco	ores as a resu	It of ETS (N	NIPS scale from (	)-7) - Before en	dotracheal suct	ioning (Better ind	icated by lowe	r values)				
1	randomise d trials	no serious risk of bias	no serious inconsistency	no serious indirectness	serious <sup>9</sup>	none	n=73 Median (range) 0.5 (0.0 to 1.0)	n=77 Median (range) 1.0 (0.0 to 1.0)	-	Median 0.5 less (p not reported)	MODERATE	CRITICAL
Pain sco	ores as a resu	It of ETS (N	NIPS scale from (	)-7) - During en	dotracheal suct	ioning (Better ind	icated by lowe	r values)				
1	randomise d trials	no serious risk of bias	no serious inconsistency	no serious indirectness	serious <sup>9</sup>	none	n=73 Median (range) 4.8 (3.7 to 6.0)	n=77 Median (range) 4.8 (3.2 to 6.0)	-	Median 0.0 difference (p= 0.58)	MODERATE	CRITICAL

Quality	assessment						Number of ba	bies	Effect			
lo of tudie	Design	Risk of bias	Inconsistenc y	Indirectnes s	Imprecision	Other consideration s	Morphine	Placebo	Relative (95% CI)	Absolute	Quality	Importance
	randomise d trials	no serious risk of bias	no serious inconsistency	no serious indirectness	serious <sup>9</sup>	none	n=73 Median (range) 0.0 (0.0 to 1.0)	n=77 Median (range) 0.0 (0.0 to 1.0)	-	Median 0.0 difference (p not reported)	MODERATE	CRITICAL
hange	in pain score	s from base	eline during ETS	(BPSN scale fr	om 0-27) - After	administering an	algesia, 5 min b	pefore ETS (Bet	ter indicated	by lower value	s)	
I	randomise d trials	serious <sup>1</sup>	no serious inconsistency	no serious indirectness	serious <sup>7</sup>	none	16	14	-	MD 1.5 higher (0.25 to 2.75 higher)	LOW	CRITICAL
hange	in pain score	s from base	eline during ETS	(BPSN scale fr	om 0-27) - Durii	ng ETS (Better ind	licated by lower	values)				
	randomise d trials	serious <sup>1</sup>	no serious inconsistency	no serious indirectness	very serious <sup>3</sup>	none	16	14	-	MD 0.04 lower (1.29 lower to 1.21 higher)	VERY LOW	CRITICAL
hange	in pain scores	s from base	eline during heel	stick (DAN sca	le from 0-10) - I	Pain score from h	eel stick 2-3 hr	after loading do	ose (Better ind	dicated by lowe	er values)	
	randomise d trials	very serious <sup>1</sup> ,7	no serious inconsistency	no serious indirectness	no serious imprecision	none	21	21	-	MD 0.1 higher (1.53 lower to 1.73 higher)	LOW	CRITICAL
hange	in pain score	s from base	eline during heel	stick (DAN sca	le from 0-10) - I	Pain score from h	eel stick after 2	0-28hr of drug i	nfusion (Bett	er indicated by	lower values)	
	randomise d trials	very serious <sup>1</sup> ,7	no serious inconsistency	no serious indirectness	serious <sup>7</sup>	none	21	21	-	MD 1.3 lower (2.93 lower to 0.33 higher)	VERY LOW	CRITICAL
hange	in pain score	s from base	eline during heel	stick (PIPP sca	ale from 0-18) -	Pain score from h	eel stick 2-3 hr	after loading de	ose (Better in	dicated by low	er values)	
	randomise d trials	very serious <sup>1</sup>	no serious inconsistency	no serious indirectness	serious <sup>7</sup>	none	21	21	-	MD 0.8 lower (2.6 lower to 1 higher)	VERY LOW	CRITICAL

Quality	assessment						Number of b	abies	Effect			
No of studie s	Design	Risk of bias	Inconsistenc y	Indirectnes s	Imprecision	Other consideration s	Morphine	Placebo	Relative (95% CI)	Absolute	Quality	Importance
1	randomise d trials	very serious <sup>1</sup>	no serious inconsistency	no serious indirectness	no serious imprecision	none	21	21	-	MD 0.2 higher (1.6 lower to 2 higher)	LOW	CRITICAL
Days to	full enteral fe	eding - Infa	ints 24-33 wk ges	station (Better i	ndicated by lov	ver values)						
1	randomise d trials	serious <sup>1</sup>	no serious inconsistency	no serious indirectness	serious <sup>7</sup>	none	24	21	-	MD 1.9 lower (9.97 lower to 6.17 higher)	LOW	IMPORTANT
Days to	full enteral fe	eding - Infa	nts 23-32 wk (Be	tter indicated b	y lower values	)						
1	randomise d trials	serious <sup>8</sup>	no serious inconsistency	no serious indirectness	serious <sup>9</sup>	none	n=449 Median (range) 20 days (13 to 29)	n=449 Median (range) 17 days (12 to 26)	-	Median 3 fewer days (p=0.003)	LOW	IMPORTANT

CI: confidence interval; RD: risk difference; RR: risk ratio; MD: mean difference

<sup>1</sup> The quality of evidence was downgraded by 1 as a result of patients in both arms receiving open-label morphine after the start of the study if the attending nurse or physician deemed it necessary (Anand 1999; Anand 2004; Cignacco 2008; Menon 2008; Simons 2003)

<sup>2</sup> The quality of evidence was downgraded by 1 because 1 or both arms of the trial had < 15 participants (Cignacco 2008; Dyke 1995)

<sup>3</sup> The quality of the evidence was downgraded by 2 because the 95% CI crosses 2 MIDs

<sup>4</sup> The quality of the evidence was downgraded by 1 because of suspected reporting bias as not all CIs and p-values were reported (Menon 2008)

<sup>5</sup> Not calculable because there were no events

<sup>6</sup> Not calculable because there were no events in the control arm

<sup>7</sup> The quality of evidence was downgraded by 1 because the 95% CI crosses one MID

<sup>8</sup> The quality of the evidence was downgraded by 1 because of suspected attrition bias where the study did not report how incomplete data was managed (Carbajal 2005)

<sup>9</sup> The quality of the evidence was downgraded by 1 - imprecision was not calculable because the results were reported as medians

<sup>10</sup> The 6 studies each used slightly different age range inclusion criteria – however there was no statistical heterogeneity in the meta-analysis. Results for each age range are also presented separately below

### Table 6: Clinical evidence profile: Comparison 3. Morphine versus fentanyl

Quality assessment							Number of babies		Effect			
No of studie s	Design	Risk of bias	Inconsistency	Indirectness	Imprecision	Other considerations	Morphine	Fentanyl	Relative (95% CI)	Absolute	Quality	Importance
Severe I	VH (Grade 3 or 4	4)	·			•						
1	randomised trials	no serious risk of bias	no serious inconsistency	no serious indirectness	very serious <sup>1</sup>	none	4/80 (5%)	7/83 (8.4%)	0.59 (0.18 to 1.95)	35 fewer per 1000 (from 69 fewer to 80 more)	LOW	CRITICAL

RR: risk ratio; CI: confidence interval; MD: mean difference

<sup>1</sup> The quality of evidence was downgraded by 2 because the 95% CI crosses 2 MIDs

#### Table 7: Clinical evidence profile: Comparison 4. Morphine versus midazolam

Quality assessment						Number of babies		Effect				
No of studie s	Design	Risk of bias	Inconsistency	Indirectness	Imprecision	Other considerations	Morphine	Midazolam	Relative (95% CI)	Absolute	Quality	Importance
	prior to discha	rae									quanty	Importance
1	randomised trials	serious <sup>1</sup>	no serious inconsistency	none	very serious <sup>2</sup>	none	0/24 (0%)	1/22 (4.5%)	RR 0.31 (0.01 to 7.16)	31 fewer per 1000 (from 45 fewer to 280 more)	VERY LOW	CRITICAL
Severe I	VH (Grade 3 or 4	)										
1	randomised trials	serious <sup>1</sup>	no serious inconsistency	none	very serious <sup>2</sup>	none	0/24 (0%)	5/22 (22.7%)	RR 0.08 (0.01 to 0.91) <sup>3</sup>	209 fewer per 1000 (from 227 fewer to 98 more)	VERY LOW	CRITICAL
Change	in level of sedat	ion during	ETS (COMFORT sc	ale from 5-35) –	Level of sedation	on during drug infus	ion (Better ir	ndicated by lov	ver values)			
1	randomised trials	serious <sup>1</sup>	no serious inconsistency	none	serious <sup>4</sup>	none	24	22	-	MD 1 lower (2.72 lower to 0.72 higher)	LOW	CRITICAL

Quality a	assessment						Number of	babies	Effect			
No of studie s	Design	Risk of bias	Inconsistency	Indirectness	Imprecision	Other considerations	Morphine	Midazolam	Relative (95% CI)	Absolute	Quality	Importance
1	randomised trials	serious <sup>1</sup>	no serious inconsistency	none	serious <sup>4</sup>	none	24	22	-	MD 1.7 higher (0.26 to 3.14 higher) <sup>3</sup>	LOW	CRITICAL
Change	in pain scores d	uring ETS (	PIPP scale) – Leve	l of sedation dur	ing drug infusio	on (Better indicated	by lower val	ues)				
1	randomised trials	serious <sup>1</sup>	no serious inconsistency	none	serious <sup>4</sup>	none	24	22	-	MD 2 lower (3.66 to 0.34 lower)	LOW	CRITICAL
Change	in pain scores d	uring ETS (	PIPP scale) – Leve	of sedation afte	er drug infusion	(Better indicated by	y lower value	es)				
1	randomised trials	serious <sup>1</sup>	no serious inconsistency	none	serious <sup>4</sup>	none	24	22	-	MD 0.3 higher (1.36 lower to 1.96 higher)	LOW	CRITICAL
Days to	enteral feeding -	- Infants 24	-33 wk gestation (	Better indicated	by lower values	)						
1	randomised trials	serious <sup>1</sup>	no serious inconsistency	none	very serious <sup>2</sup>	none	24	22	-	MD 0.1 lower (4.41 lower to 4.21 higher)	VERY LOW	IMPORTANT

RR: risk ratio; CI: confidence interval; MD: mean difference

<sup>1</sup>The quality of the evidence was downgraded by 1 as a result of both arms receiving open-label analgesic (Anand 2004) <sup>2</sup>The quality of evidence was downgraded by 2 because the 95% CI crosses 2 MIDs

<sup>3</sup>Results calculated at the 90% CI

<sup>4</sup>The quality of evidence was downgraded by 1 because the 95% CI crosses 1 MID

#### GRADE tables for question 5.2 What is the effectiveness of using premedication for intubation in preterm babies?

#### Table 8: Clinical evidence profile: Comparison 1. Any premedication versus placebo/nothing

Quality	assessment						Number of babi	es	Effect			
No of studie s	Design	Risk of bias	Inconsistency	Indirectnes s	Imprecisio n	Other considerations	Any premedication	Placebo/nothing	Relativ e (95% CI)	Absolut e	Quality	Importance
No. of i	ntubation atter	npts - Morp	hine vs placebo									

Quality	assessment						Number of babie	es	Effect			
No of studie s	Design	Risk of bias	Inconsistency	Indirectnes s	Imprecisio n	Other considerations	Any premedication	Placebo/nothing	Relativ e (95% CI)	Absolut e	Quality	Importance
1	randomised trials	no serious risk of bias	no serious inconsistency	no serious indirectness	serious <sup>1</sup>	none	n=17 Median (IQR) 2 attempts (1 to 3.5)	n=17 Median (IQR) 1 attempt (1 to 2.5)	-	Median 1 more attempt (p= 0.34)	MODERAT E	CRITICAL
Time to	intubation, se	conds - Mo	rphine vs placebo	D								
1	randomised trials	no serious risk of bias	no serious inconsistency	no serious indirectness	serious <sup>1</sup>	none	n=34 Median (IQR) 271 seconds (57.5 to 418.5)	n=34 Median (IQR) 94 seconds (62 to 215.5)	-	Median 177 seconds more (p= 0.27)	MODERAT E	CRITICAL
Intubati	on needing re	scue intuba	tor - Morphine vs	placebo								
1	randomised trials	no serious risk of bias	no serious inconsistency	no serious indirectness	very serious <sup>2</sup>	none	7/17 (41.2%)	4/17 (23.5%)	RR 1.75 (0.63 to 4.89)	176 more per 1000 (from 87 fewer to 915 more)	LOW	CRITICAL
Intubati	on achieved a	t first attem	pt - Morphine vs	placebo								
1	randomised trials	no serious risk of bias	no serious inconsistency	no serious indirectness	very serious <sup>2</sup>	none	7/17 (41.2%)	9/17 (52.9%)	RR 0.78 (0.38 to 1.6)	116 fewer per 1000 (from 328 fewer to 318 more)	LOW	CRITICAL
Нурохе	mia - Morphin	e vs placeb	0									
1	randomised trials	no serious risk of bias	no serious inconsistency	no serious indirectness	serious <sup>3</sup>	none	17/17 (100%)	14/17 (82.4%)	RR 1.21 (0.95 to 1.53)	173 more per 1000	MODERAT E	CRITICAL

Quality	assessment						Number of babi	es	Effect			
No of studie s	Design	Risk of bias	Inconsistency	Indirectnes s	Imprecisio n	Other considerations	Any premedication	Placebo/nothing	Relativ e (95% Cl)	Absolut e	Quality	Importance
										(from 41 fewer to 436 more)		
Juratio	n of hypoxemi	a, seconds	- Morphine vs pla	icebo								
1	randomised trials	no serious risk of bias	no serious inconsistency	no serious indirectness	serious <sup>1</sup>	none	n=17 Median (IQR) 235 seconds (82.5 to 340)	n=17 Median (IQR) 90 seconds (20 to 187.5)	-	Median1 45 seconds more (p= 0.04)	MODERAT E	CRITICAL
Severe	hypoxemia - M	lorphine vs	placebo									
1	randomised trials	no serious risk of bias	no serious inconsistency	no serious indirectness	very serious <sup>2</sup>	none	8/17 (47.1%)	7/17 (41.2%)	RR 1.14 (0.53 to 2.44)	58 more per 1000 (from 194 fewer to 593 more)	LOW	CRITICAL
Duratio	n of severe hy	poxemia, se	conds - Morphin	e vs placebo								
1	randomised trials	no serious risk of bias	no serious inconsistency	no serious indirectness	serious <sup>1</sup>	none	n=17 Median (IQR) 10 seconds (0 to 62.5)	n=17 Median (IQR) 5 seconds (0 to 45)	-	Median 5 seconds more (p= 0.45)	MODERAT E	CRITICAL
Maximu	m increase in	mean BP fr	om baseline, mm	Hg (Better indi	cated by lower	r values) - Morphin	e vs placebo					
1	randomised trials	no serious risk of bias	no serious inconsistency	no serious indirectness	serious <sup>1</sup>	none	n=17 Median (IQR) 18 mm hg (9 to 24.25)	n=17 Median (IQR) 20 mm Hg (11 to 75.28)	-	Median 2 mm Hg less (p= 0.65)	MODERAT E	CRITICAL

Quality	assessment						Number of babie	es	Effect			
No of studie s	Design	Risk of bias	Inconsistency	Indirectnes s	Imprecisio n	Other considerations	Any premedication	Placebo/nothing	Relativ e (95% CI)	Absolut e	Quality	Importance
1	randomised trials	no serious risk of bias	no serious inconsistency	no serious indirectness	serious <sup>3</sup>	none	16/17 (94.1%)	12/17 (70.6%)	RR 1.33 (0.96 to 1.85)	233 more per 1000 (from 28 fewer to 600 more)	MODERAT E	CRITICAL

BP: blood pressure; bpm: beats per minute; CI: confidence interval; IQR: intra-quartile range; MD: mean difference; RR: risk ratio <sup>1</sup> The quality of evidence was downgraded by 1 - imprecision was not calculable because results were reported as medians <sup>2</sup> The quality of evidence was downgraded by 2 because the 95% CI crosses 2 MIDs <sup>3</sup> The quality of evidence was downgraded by 1 because the 95% CI crosses 1 MID

#### Table 9: Clinical evidence profile: Comparison 2. Any premedication including neuromuscular blockers (single agent or combination of agents) vs any premedication

Quality a	assessment						Number of babie	S	Effect			
No of studie s	Design	Risk of bias	Inconsistenc y	Indirectnes s	Imprecisio n	Other considerations	Any premedication including neuromuscular blockers	Any premedication	Relativ e (95% CI)	Absolut e	Quality	Importance
Intubate	d on first atter	npt - Fenta	inyl + atropine +	suxamethoniun	n vs remifentar	nil + placebo + atro	opine					
1	randomised trials	no serious risk of bias	no serious inconsistency	no serious indirectness	very serious <sup>1</sup>	none	6/15 (40%)	9/15 (60%)	RR 0.67 (0.32 to 1.4)	198 fewer per 1000 (from 408 fewer to 240 more)	LOW	CRITICAL

Quality	assessment						Number of babie	S	Effect			
No of studie s	Design	Risk of bias	Inconsistenc y	Indirectnes S	Imprecisio n	Other considerations	Any premedication including neuromuscular blockers	Any premedication	Relativ e (95% Cl)	Absolut e	Quality	Importance
	randomised trials	very serious <sup>2</sup>	no serious inconsistency	no serious indirectness	serious <sup>3</sup>	none	7/20 (35%)	2/24 (8.3%)	RR 4.2 (0.98 to 18)	267 more per 1000 (from 2 fewer to 1000 more)	VERY LOW	CRITICAL
itubate	ed on first atter	npt - Atrop	ine+atracurium+	sufentanil vs at	ropine+propol	ol						
1	randomised trials	serious risk of bias⁴	no serious inconsistency	no serious indirectness	serious <sup>3</sup>	none	47/81 (58%)	41/87 (47.1%)	RR 1.23 (0.92 to 1.64)	108 more per 1000 (from 38 fewer to 302 more)	LOW	CRITICAL
Ouratio	n of intubation	, seconds,	median (IQR) - F	entanyl + atropi	ine + suxametl	nonium vs remifen	tanil + placebo + a	tropine				
1	randomised trials	no serious risk of bias	no serious inconsistency	no serious indirectness	serious <sup>5</sup>	none	n=15 Median (IQR) 247 seconds (48 to 349)	n=15 Median (IQR) 156 seconds (46 to 395)	-	Median 91 seconds more (p= 0.88)	MODERATE	CRITICAL
ouratio	n of intubation	, minutes,	mean (SD) - Atro	pine+atracuriun	n+sufentanil v	s atropine+propof	ol (Better indicated	by lower values)				
I	randomised trials	serious risk of bias⁴	no serious inconsistency	no serious indirectness	serious <sup>3</sup>	none	80	84	-	MD 1.7 lower (3.39 to 0.01 lower)	LOW	CRITICAL
lumber	of intubation	attempts -	Fentanyl + atropi	ne + suxamethe	onium vs remi	fentanil + placebo	+ atropine (Better i	indicated by lowe	r values)			
I	randomised trials	no serious risk of bias	no serious inconsistency	no serious indirectness	serious <sup>3</sup>	none	15	15	-	MD 0.1 higher (0.51 lower to	MODERATE	CRITICAL

Quality	assessment						Number of babie	s	Effect			
No of studie s	Design	Risk of bias	Inconsistenc y	Indirectnes s	Imprecisio n	Other considerations	Any premedication including neuromuscular blockers	Any premedication	Relativ e (95% CI)	Absolut e	Quality	Importance
										0.71 higher)		
Numbe	r of intubation	attempts -	Atropine+atracur	ium+sufentanil	vs atropine+p	ropofol (Better ind	icated by lower va	lues)		, ingrist)		
1	randomised trials	serious risk of bias⁴	no serious inconsistency	no serious indirectness	serious <sup>5</sup>	none	n=82 Median (IQR) 1 attempt (1 to 2)	n=89 Median (IQR) 2 attempts (1 to 2)	-	Median 1 fewer attempts (p=0.10)	LOW	CRITICAL
Prolong	ged hypoxia - A	tropine+at	racurium+sufent	anil vs atropine	+propofol							
1	randomised trials	serious risk of bias⁴	no serious inconsistency	no serious indirectness	very serious <sup>1</sup>	none	5/80 (6.3%)	2/83 (2.4%)	RR 2.59 (0.52 to 12.99)	38 more per 1000 (from 12 fewer to 289 more)	VERY LOW	CRITICAL
Change	in SPO2 from	baseline d	uring intubation,	% - Fentanyl +	atropine + sux	amethonium vs re	mifentanil + placel	oo + atropine (Bet	ter indicat	ed by lower	values)	
1	randomised trials	no serious risk of bias	no serious inconsistency	no serious indirectness	serious <sup>3</sup>	none	15	15	-	MD 8 higher (10.62 lower to 26.62 higher)	MODERATE	CRITICAL
Change	in SPO2 from	baseline d	uring intubation,	% - Atropine+a	tracurium+suf	entanil vs atropine	+propofol, 1 min b	efore injection to	6 min afte	r (Better in	dicated by lowe	r values)
I	randomised trials	serious risk of bias <sup>4</sup>	no serious inconsistency	no serious indirectness	serious <sup>3</sup>	none	80	85	-	MD 6 lower (12.14 lower to 0.14 higher)	LOW	CRITICAL
Change	in SPO2 from	baseline d	uring intubation,	% - Atropine+a		entanil vs atropine			9 min afte		dicated by lowe	
1	randomised trials	serious risk of bias⁴	no serious inconsistency	no serious indirectness	serious <sup>3</sup>	none	80	84	-	MD 7.2 lower (14.01 to 0.39 lower)	LOW	CRITICAL

Quality	assessment						Number of babies	S	Effect			
lo of tudie	Design	Risk of bias	Inconsistenc y	Indirectnes s	Imprecisio n	Other considerations	Any premedication including neuromuscular blockers	Any premedication	Relativ e (95% Cl)	Absolut e	Quality	Importance
hange	in blood pres	sure from b	aseline during in	tubation, mm H	lg - Fentanyl +	atropine + suxam	ethonium vs remife	entanil + placebo	+ atropine	(Better ind	icated by lowe	r values)
	randomised trials	no serious risk of bias	no serious inconsistency	no serious indirectness	very serious <sup>1</sup>	none	15	15	-	MD 0 higher (8.9 lower to 8.9 higher)	LOW	CRITICAL
hange ower v		sure from <b>k</b>	aseline during ir	tubation, mm H	lg - Atropine+a	atracurium+sufent	anil vs atropine+pr	opofol, 1 min befo	ore injectio	on to 15 mil	n after (Better i	ndicated by
1	randomised trials	serious risk of bias⁴	no serious inconsistency	no serious indirectness	serious <sup>3</sup>	none	77	80	-	MD 7 higher (3.03 to 10.97 higher)	LOW	CRITICAL
Change ower v		sure from b	aseline during ir	tubation, mm H	lg - Atropine+a	atracurium+sufent	anil vs atropine+pr	opofol, 1 min befo	ore injectio	on to 30 mi	n after (Better i	ndicated by
	randomised trials	serious risk of bias⁴	no serious inconsistency	no serious indirectness	serious <sup>3</sup>	none	74	76	-	MD 5.8 higher (2.81 to 8.79 higher)	LOW	CRITICAL
hange	e in heart rate f	rom baseli	ne during intubat	ion, beats/min -	Fentanyl + at	opine + suxameth	onium vs remifent	anil + placebo + a	tropine (B	etter indica	ted by lower va	alues)
	randomised trials	no serious risk of bias	no serious inconsistency	no serious indirectness	very serious <sup>1</sup>	none	15	15	-	MD 0 higher (21.7 lower to 21.7 higher)	LOW	CRITICAL
Change values)		rom baseli	ne during intubat	ion, beats/min -	Atropine+atra	curium+sufentani	I vs atropine+prop	ofol, 1 min before	injection t	o 6 min aft	er (Better indic	ated by lower
1	randomised trials	serious risk of bias⁴	no serious inconsistency	no serious indirectness	serious <sup>3</sup>	none	80	86	-	MD 8.2 higher (1.29 to 15.11 higher)	LOW	CRITICAL

Quality	assessment						Number of babie	s	Effect			
No of studie s	Design	Risk of bias	Inconsistenc y	Indirectnes s	Imprecisio n	Other considerations	Any premedication including neuromuscular blockers	Any premedication	Relativ e (95% Cl)	Absolut e	Quality	Importance
Change values)	in heart rate fi	rom baseli	ne during intubat	ion, beats/min ·	Atropine+atra	acurium+sufentani	l vs atropine+prop	ofol, 1 min before	injection t	o 9 min aft	er (Better indica	ted by lower
1	randomised trials	serious risk of bias⁴	no serious inconsistency	no serious indirectness	serious <sup>3</sup>	none	80	86	-	MD 10.1 higher (2.41 to 17.79 higher)	LOW	CRITICAL
Change	in partial carb	on dioxide	pressure, mm H	g - Atropine+ati	racurium+sufe	ntanil vs atropine-	propofol, 1 min be	efore injection to 1	5 min afte	r (Better in	dicated by lowe	r values)
1	randomised trials	serious risk of bias⁴	no serious inconsistency	no serious indirectness	serious <sup>3</sup>	none	29	30	-	MD 6.1 higher (1.25 lower to 13.45 higher)	LOW	CRITICAL
Change	in partial carb	on dioxide	pressure, mm Hg	g - Atropine+ati	racurium+sufe	ntanil vs atropine-	propofol, 1 min be	efore injection to 3	0 min afte	r (Better ind	dicated by lowe	r values)
1	randomised trials	serious risk of bias⁴	no serious inconsistency	no serious indirectness	serious <sup>3</sup>	none	29	30	-	MD 11.2 higher (1.4 to 21 higher)	LOW	CRITICAL
Adverse	e drug reaction	is - Chest v	vall rigidity - Fent	anyl + atropine	+ suxametho	nium vs remifentar	nil + placebo + atro	opinep				
1	randomised trials	no serious risk of bias	no serious inconsistency	no serious indirectness	very serious <sup>1</sup>	none	0/15 (0%)	2/15 (13.3%)	RR 0.2 (0.01 to 3.85)	107 fewer per 1000 (from 132 fewer to 380 more)	LOW	IMPORTANT
Adverse	e drug reaction	s - Chest v	vall rigidity - Atro	pine+atracuriu	m+sufentanil v	s atropine+propot	ol					
1	randomised trials	serious risk of bias <sup>4</sup>	no serious inconsistency	no serious indirectness	serious <sup>3</sup>	none	11/80 (13.8%)	3/83 (3.6%)	RR 3.8 (1.1 to 13.13)	101 more per 1000	LOW	IMPORTANT

Quality	assessment						Number of babie	s	Effect			
No of studie s	Design	Risk of bias	Inconsistenc y	Indirectnes s	Imprecisio n	Other considerations	Any premedication including neuromuscular blockers	Any premedication	Relativ e (95% CI)	Absolut e	Quality	Importance
										(from 4 more to 438 more)		
Adverse	e drug reaction	is - Viscid I	respiratory secret	tions - Fentany	I + atropine + s	uxamethonium vs	remifentanil + pla	cebo + atropine				
1	randomised trials	no serious risk of bias	no serious inconsistency	no serious indirectness	very serious <sup>1</sup>	none	2/15 (13.3%)	2/15 (13.3%)	RR 1 (0.16 to 6.2)	0 fewer per 1000 (from 112 fewer to 693 more)	LOW	IMPORTANT
Adverse	e drug reaction	is - Pneum	othorax - Atropin	e+atracurium+s	sufentanil vs a	tropine+propofol						
1	randomised trials	serious risk of bias <sup>4</sup>	no serious inconsistency	no serious indirectness	very serious <sup>1</sup>	none	4/80 (5%)	2/83 (2.4%)	RR 2.08 (0.39 to 11.02)	26 more per 1000 (from 15 fewer to 241 more)	VERY LOW	IMPORTANT
Adverse	e drug reaction	is - Digesti	ve tract perforation	on - Atropine+a	tracurium+suf	entanil vs atropine	+propofol					
1	randomised trials	serious risk of bias <sup>4</sup>	no serious inconsistency	no serious indirectness	very serious <sup>1</sup>	none	1/80 (1.3%)	3/83 (3.6%)	RR 0.35 (0.04 to 3.26)	23 fewer per 1000 (from 35 fewer to 82 more)	VERY LOW	IMPORTANT
Adverse	e drug reaction	is - Pulmor	nary haemorrhage	e - Atropine+atr	acurium+sufe	ntanil vs atropine+	propofol					
1	randomised trials	serious risk of bias⁴	no serious inconsistency	no serious indirectness	very serious <sup>1</sup>	none	2/80 (2.5%)	1/80 (1.3%)	RR 2 (0.19 to 21.62)	13 more per 1000 (from 10 fewer to	VERY LOW	IMPORTANT

	assessment						Number of babie		Effect			
No of studie s	Design	Risk of bias	Inconsistenc y	Indirectnes s	Imprecisio n	Other considerations	Any premedication including neuromuscular blockers	Any premedication	Relativ e (95% CI)	Absolut e	Quality	Importance
										258 more)		
Adverse	e drug reaction	s - Cardiad	c arrest - Atropin	e+atracurium+s	ufentanil vs at	ropine+propofol						
1	randomised trials	serious risk of bias <sup>4</sup>	no serious inconsistency	no serious indirectness	very serious <sup>1</sup>	none	1/80 (1.3%)	1/83 (1.2%)	RR 1.04 (0.07 to 16.31)	0 more per 1000 (from 11 fewer to 184 more)	VERY LOW	IMPORTANT
Adverse	e drug reaction	s - Suprav	entricular tachyc	ardia - Atropine	e+atracurium+	sufentanil vs atrop	oine+propofol					
1	randomised trials	serious risk of bias⁴	no serious inconsistency	no serious indirectness	very serious <sup>1</sup>	none	0/80 (0%)	1/83 (1.2%)	RR 0.35 (0.01 to 8.36)	8 fewer per 1000 (from 12 fewer to 89 more)	VERY LOW	IMPORTANT
Adverse	e drug reaction	s - Pulmor	nary hypertension	n - Atropine+atr	acurium+sufe	ntanil vs atropine+	propofol					
1	randomised trials	serious risk of bias <sup>4</sup>	no serious inconsistency	no serious indirectness	very serious <sup>1</sup>	none	2/80 (2.5%)	1/83 (1.2%)	RR 2.08 (0.19 to 22.44)	13 more per 1000 (from 10 fewer to 258 more)	VERY LOW	IMPORTANT
Adverse	e drug reaction	s - Aspirat	ion syndrome - A	Atropine+atracu	rium+sufentan	nil vs atropine+pro	pofol					
1	randomised trials	serious risk of bias⁴	no serious inconsistency	no serious indirectness	very serious <sup>1</sup>	none	1/80 (1.3%)	0/83 (0%)	RR 3.11 (0.13 to 75.26)	-	VERY LOW	IMPORTANT
Adverse	e drug reaction	s - Hypona	atremia - Atropine	e+atracurium+s	ufentanil vs at	ropine+propofol						
1	randomised trials	serious risk of bias <sup>4</sup>	no serious inconsistency	no serious indirectness	very serious <sup>1</sup>	none	0/80 (0%)	1/83 (1.2%)	RR 0.35	8 fewer per 1000	VERY LOW	IMPORTANT

Quality	assessment						Number of babie	S	Effect			
No of studie s	Design	Risk of bias	Inconsistenc y	Indirectnes s	Imprecisio n	Other considerations	Any premedication including neuromuscular blockers	Any premedication	Relativ e (95% Cl)	Absolut e	Quality	Importance
									(0.01 to 8.36)	(from 12 fewer to 89 more)		
Mortalit	ty prior to discl	narge - Atro	opine+atracuriun	n+sufentanil vs	atropine+prop	ofol						
1	randomised trials	serious risk of bias⁴	no serious inconsistency	no serious indirectness	very serious <sup>1</sup>	none	3/80 (3.8%)	2/83 (2.4%)	RR 1.56 (0.27 to 9.07)	13 more per 1000 (from 18 fewer to 194 more)	VERY LOW	IMPORTANT

BP: blood pressure; bpm: beats per minute; CI: confidence interval; Hg: mercury; MD: mean difference; IQR: intra-quartile range; RR: risk ratio; SPO2: peripheral capillary oxygen saturation

<sup>1</sup> The quality of the evidence was downgraded by 2 because the CI crosses 2 MIDs

<sup>2</sup> The quality of the evidence was downgraded by 2 because the study did not state the method of allocation concealment, blinding, or randomisation and not all the outcomes were reported (Feltman 2011)

<sup>3</sup> The quality of the evidence was downgraded by 1 because the CI crosses 1 MID

<sup>4</sup> The quality of evidence was downgrade by 1 because of high attrition (Durrmeyer 2018)

<sup>5</sup> The quality of evidence was downgraded by 1 - imprecision was not calculable because results were reported as medians

#### Table 10: Clinical evidence profile: Comparison 4. Other comparisons containing neuromuscular blocker and atropine combinations

Quality	Quality assessment						Number of babies		Effect			
No of studie s	Design	Risk of bias	Inconsistency	Indirectness	Imprecision	Other considera tions	Other comparisons	Control	Relative (95% CI)	Absolut e	Quality	Importance
Time to	successful intu	bation, sec	onds - Propofol vs	morphine + atro	opine + suxame	thonium						
1	randomised trials	no serious risk of bias	no serious inconsistency	no serious indirectness	serious <sup>4</sup>	none	n=33 Median (IQR) 120 seconds (60 to 180)	n=30 Median (IQR) 260 seconds (60 to 435)		Median 140 seconds less (p= 0.007)	MODERATE	CRITICAL

Quality	assessment						Number of bab	ies	Effect			
No of studie s	Design	Risk of bias	Inconsistency	Indirectness	Imprecision	Other considera tions	Other comparisons	Control	Relative (95% CI)	Absolut e	Quality	Importance
1	randomised trials	serious <sup>1</sup>	no serious inconsistency	no serious indirectness	serious <sup>4</sup>	none	n=17 Median (IQR) 45 seconds (35 to 154)	n=17 Median (IQR) 97 seconds (49 to 365)	-	Median 52 seconds less (p= 0.031)	LOW	CRITICAL
Succes	sful intubation o	on first atter	npt - Propofol vs i	morphine + atrop	oine + suxameth	onium						
1	randomised trials	no serious risk of bias	no serious inconsistency	no serious indirectness	serious <sup>2</sup>	none	20/33 (60.6%)	13/30 (43.3%)	RR 1.4 (0.85 to 2.29)	173 more per 1000 (from 65 fewer to 559 more)	MODERATE	CRITICAL
No. of in	No. of intubation attempts needed - Glycopyrrolate + thiopental + suxamethonium + remifentanyl vs Atropine + morphine											
1	randomised trials	serious <sup>1</sup>	no serious inconsistency	no serious indirectness	serious <sup>4</sup>	none	n=17 Median (IQR) 1 attempt (1 to 1.5)	n=17 Median (IQR) 1 attempt (1 to 2)	-	No differenc e (p not reported)	LOW	CRITICAL
Intubati	on-related traun	na (orophar	yngeal trauma) - F	Propofol vs morp	ohine + atropine	+ suxametho	nium					
1	randomised trials	no serious risk of bias	no serious inconsistency	no serious indirectness	serious <sup>2</sup>	none	2/33 (6.1%)	2/30 (6.7%)	RR 0.91 (0.14 to 6.06)	6 fewer per 1000 (from 57 fewer to 337 more)	MODERATE	CRITICAL
Plasma	cortisol concen	trations du	ring intubation, nr	nol/L - Baseline	- Glycopyrrolate	+ thiopental	+ suxamethoniur	n + remifentai	nyl vs Atropine	+ morphine		
1	randomised trials	serious <sup>1</sup>	no serious inconsistency	no serious indirectness	serious <sup>4</sup>	none	n=17 Median (IQR) 168 nmol/L (37 to 324)	n=17 Median (IQR) 183 nmol/L (93 to 286)	-	Median 15 nmol/L less (p not reported)	LOW	CRITICAL

Quality	assessment						Number of bab	ies	Effect			
No of studie s	Design	Risk of bias	Inconsistency	Indirectness	Imprecision	Other considera tions	Other comparisons	Control	Relative (95% CI)	Absolut e	Quality	Importance
1	randomised trials	serious <sup>1</sup>	no serious inconsistency	no serious indirectness	serious <sup>4</sup>	none	n=17 Median (IQR) 185 mol (114 to 380)	n=17 Median (IQR) 275 nmol/L (152 to 357)	-	Median 90 mol/L less (p not reported)	LOW	CRITICAL
Plasma	cortisol concen	trations du	ring intubation, n	nol/L - 6 hours a	fter intubation -	Glycopyrrola	te + thiopental +	suxamethoniu	um + remifentan	yl vs Atropi	ne + morphine	
1	randomised trials	serious <sup>1</sup>	no serious inconsistency	no serious indirectness	serious <sup>4</sup>	none	n=17 Median (IQR) 172 nmol/L (79 to 299)	n=17 Median (IQR) 240 nmol/L (60 to 283)	-	Median 68 mol/L less (p not reported)	LOW	CRITICAL
Plasma	cortisol concen	trations du	ring intubation, n	mol/L - 24 hours	after intubation	- Glycopyrrol	ate + thiopental +	suxamethon	ium + remifenta	nyl vs Atrop	oine + morphine	
1	randomised trials	serious <sup>1</sup>	no serious inconsistency	no serious indirectness	serious <sup>4</sup>	none	n=17 Median (IQR) 142 mol/L IQR= 26-223	n=17 Median (IQR) 72 nmol/L IQR= 46- 187	-	Median 70 mol/L more (p not reported)	LOW	CRITICAL
	terial blood pre e + morphine	ssure relati	ve change during	intubation from	baseline, % (Bet	ter indicated	by lower values)	- Glycopyrrol	ate + thiopental	+ suxameth	nonium + remife	ntanyl vs
1	randomised trials	serious <sup>1</sup>	no serious inconsistency	no serious indirectness	serious <sup>2</sup>	none	17	17	-	MD 19 lower (34.13 to 3.87 lower)	LOW	CRITICAL
Increase	e in serum lacta	te levels > 2	2.2mmol/L - Propo	fol vs morphine	+ atropine + sux	amethonium						
1	randomised trials	no serious risk of bias	no serious inconsistency	no serious indirectness	very serious <sup>3</sup>	none	0/18 (0%)	1/15 (6.7%)	RR 0.28 (0.01 to 6.43)	48 fewer per 1000 (from 66 fewer to 362 more)	LOW	CRITICAL

Quality	Quality assessment							Number of babies		Effect		
No of studie s	Design	Risk of bias	Inconsistency	Indirectness	Imprecision	Other considera tions	Other comparisons	Control	Relative (95% CI)	Absolut e	Quality	Importance
1	randomised trials	no serious risk of bias	no serious inconsistency	no serious indirectness	very serious <sup>3</sup>	none	2/33 (6.1%)	2/30 (6.7%)	RR 0.91 (0.14 to 6.06)	6 fewer per 1000 (from 57 fewer to 337 more)	LOW	CRITICAL

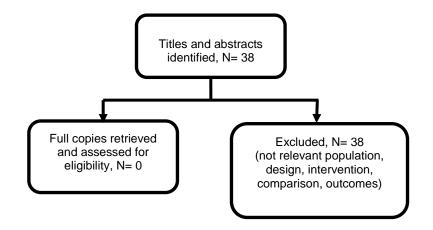
BP: blood pressure; bpm: beats per minute; CI: confidence interval; Hg: mercury; MD: mean difference; IQR: intra-quartile range; RR: risk ratio; SPO2: peripheral capillary oxygen saturation

<sup>1</sup> The quality of evidence was downgraded by 1 because a method for managing attrition was not mentioned and not all outcomes were reported <sup>2</sup> The quality of evidence was downgraded by 1 because the 95% CI crosses 1 MID

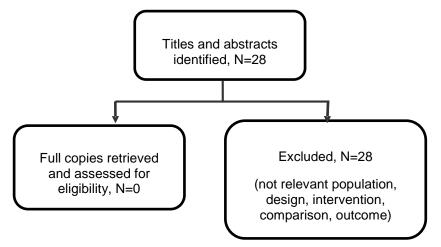
<sup>3</sup> The quality of evidence was downgraded by 2 because the 95% CI crosses 2 MIDs
 <sup>4</sup> The quality of evidence was downgraded by 1 - imprecision was not calculable because results were reported as medians

### Appendix G – Economic evidence study selection

Economic evidence study selection for question 5.1 What is the effectiveness of morphine during respiratory support?



## Economic evidence study selection for question 5.2 What is the effectiveness of using premedication for intubation in preterm babies?



### Appendix H – Economic evidence tables

#### Economic evidence table for question 5.1 What is the effectiveness of morphine during respiratory support?

No economic evidence was identified for this review.

#### Economic evidence table for question 5.2 What is the effectiveness of using premedication for intubation in preterm babies?

No economic evidence was identified for this review.

### Appendix I – Economic evidence profiles

#### Economic evidence profile for question 5.1 What is the effectiveness of morphine during respiratory support?

No economic evidence was identified for this review

#### Economic evidence profile for question 5.2 What is the effectiveness of using premedication for intubation in preterm babies?

No economic evidence was identified for this review.

### Appendix J – Health economic analysis

## Health economic analysis for question 5.1 What is the effectiveness of morphine during respiratory support?

No health economic analysis was undertaken for this review.

## Health economics analysis for question 5.2 What is the effectiveness of using premedication for intubation in preterm babies?

No health economic analysis was undertaken for this review.

### Appendix K – Excluded studies

## Excluded studied for question 5.1 What is the effectiveness of morphine during respiratory support?

#### **Clinical studies**

	Descent for Eacherter
Study	Reason for Exclusion
Anand, K. J. S. anderson, B. J., Holford, N. H. G., Hall, R. W., Young, T., Shephard, B., Desai, N. S., Barton, B. A., Morphine pharmacokinetics and pharmacodynamics in preterm and term neonates: Secondary results from the NEOPAIN trial, British Journal of Anaesthesia, 101, 680-689, 2008	No outcomes relevant to the review
Anand, K. J., Johnston, C. C., Oberlander, T. F., Taddio, A., Lehr, V. T., Walco, G. A., Analgesia and local anesthesia during invasive procedures in the neonate, Clinical Therapeutics, 27, 844-76, 2005	No appropriate study design – literature review was not a systematic review of RCTs
Anand, Kj, McIntosh, N, Lagercrantz, H, Gauthier, T, Pelausa, E, Young, T, Vasa, R, Gortner, L, Desai, Ns, Tuttle, D, Barton, Ba, The pilot NOPAIN trial: morphine and midazolam infusions decrease pain/stress and may alter clinical outcomes in ventilated preterm neonates, Pediatric Research, 41, 136a, 1997	Abstract
Arya, VRamji S, Midazolam Sedation in Mechanically Ventilated Newborns: A Double Blind Randomised Placebo Controlled Trial, Indian Pediatrics, 38, 967-72, 2001	No appropriate intervention – midazolam compared to placebo
Barker, D. P., Simpson, J., Pawula, M., Barrett, D. A., Shaw, P. N., Rutter, N., Randomised, double blind trial of two loading dose regimens of diamorphine in ventilated newborn infants, Archives of Disease in Childhood, 73, F22-F26, 1995	No appropriate intervention – 2 loading doses of diamorphine
Bellu, R., de Waal, K. A., Zanini, R., Opioids for neonates receiving mechanical ventilation, Cochrane database of systematic reviews (online), CD004212, 2005	Data taken from original studies; not all studies appropriate
Bhandari, V., Bergqvist, L. L., Kronsberg, S. S., Barton, B. A., Anand, K. J., Morphine administration and short-term pulmonary outcomes among ventilated preterm infants, Pediatrics, 116, 352-359, 2005	No outcomes relevant to the review
Ceccon, M. E. J., de Oliveira, A. A. S., Analgesia and sedation in mechanical ventilation in neonatology, Current Respiratory Medicine Reviews, 8, 53-59, 2012	No relevant study design – literature review, not a systematic review

Study	Reason for Exclusion
Cruz, M. D. D., Fernandes, A. M., De Oliveira, C. R., Factors related to procedural pain management in neonatal intensive care units: A systematic review, Pain Research and Management, 19 (3), e69, 2014	Conference program
De Graaf, J., Van Lingen, R. A., Simons, S. H. P., Anand, K. J. S., Duivenvoorden, H. J., Weisglas-Kuperus, N., Roofthooft, D. W. E., Groot Jebbink, L. J. M., Veenstra, R. R., Tibboel, D., Van Dijk, M., Long-term effects of routine morphine infusion in mechanically ventilated neonates on children's functioning: Five- year follow-up of a randomised controlled trial, Pain, 152, 1391-1397, 2011	No outcomes relevant to the review
De Kort, E. H. M., Reiss, I. K. M., Simons, S. H. P., Sedation of newborn infants for the INSURE procedure, are we sure?, BioMed Research InternationalBiomed Res Int, 2013 (no pagination), 2013	No appropriate intervention – premedication
Deindl, P., Giordano, V., Fuiko, R., Waldhoer, T., Unterasinger, L., Berger, A., Olischar, M., The implementation of systematic pain and sedation management has no impact on outcome in extremely preterm infants, Acta Paediatrica, 105, 798-805, 2016	No outcomes relevant to the review
Ferguson, S. A., Ward, W. L., Paule, M. G., Hall, R. W., Anand, K. J. S., A pilot study of preemptive morphine analgesia in preterm neonates: Effects on head circumference, social behavior and response latencies in early childhood, Neurotoxicology and teratology, 34, 47-55, 2012	No outcomes relevant to the review
Ghanta, S., Abdel-Latif, M. E., Lui, K., Ravindranathan, H., Awad, J., Oei, J., Propofol compared with the morphine, atropine and suxamethonium regimen as induction agents for neonatal endotracheal intubation: A randomised, controlled trial, Pediatrics, 119, e1248-e1255, 2007	No appropriate comparator – morphine compared to propofol
Hall, R. W., Kronsberg, S. S., Barton, B. A., Kaiser, J. R., Anand, K. J., Morphine, hypotension and adverse outcomes among preterm neonates: who's to blame? Secondary results from the NEOPAIN trial, Pediatrics, 115, 1351-1359, 2005	No outcomes relevant to the review
Harma, A., Aikio, O., Hallman, M., Saarela, T., Intravenous Paracetamol Decreases Requirements of Morphine in Very Preterm Infants, Journal of Pediatrics, 168, 36-40, 2016	No relevant intervention – paracetamol compared to control
Kaneyasu, M., Pain management, morphine administration and outcomes in	Not a relevant study design – literature review

Study	Reason for Exclusion
preterm infants: a review of the literature, Neonatal Network - Journal of Neonatal Nursing, 31, 21-30, 2012	
MacGregor, R., Evans, D., Sugden, D., Gaussen, T., Levene, M., Outcome at 5-6 years of prematurely born children who received morphine as neonates, Archives of Disease in Childhood: Fetal and Neonatal Edition, 79, F40-F43, 1998	No outcomes relevant to the review
Meyer,S., Gottschling,S., Gortner,L., Propofol compared with the morphine, atropine and suxamethonium regimen as induction agents for neonatal endotracheal intubation: A randomised, controlled trial [15], Pediatrics, 120, 932-933, 2007	No appropriate comparator – morphine compared to propofol
Norman, E, Wikström, S, Rosen, I, Fellman, V, Hellström-Westas, L, Premedication for Intubation with Morphine Causes Prolonged Depression of Electrocortical Background Activity in Preterm Infants, Pediatric Academic Societies Annual Meeting, 2012	No appropriate comparator – morphine compared to rapid sequence intubation
Ranger, M., Synnes, A. R., Vinall, J., Grunau, R. E., Internalizing behaviours in school-age children born very preterm are predicted by neonatal pain and morphine exposure, European Journal of Pain, 18, 844-52, 2014	No outcomes relevant to the review
Saarenmaa, E, Meretoja, O, Fellman, V, Fentanyl or morphine for ventilated newborn infants?, Pediatric Research, 40, 550, 1996	Abstract
Simons, S. H. P., Anand, K. J. S., Pain control: Opioid dosing, population kinetics and side-effects, Seminars in Fetal and Neonatal Medicine, 11, 260-267, 2006	No appropriate study design – literature review
Siwiec, J., Porzucek, I., Gadzinowski, J., Bhat, Rama,, Vidyasagar, Dharmapuri, Effect of Short Term Morphine Infusion on Premature Infant Pain Profile (PIPP) and Hemodynamics, Pediatric Research, 45, 69A	Conference abstract
Stuth, Ea, Berens, Rj, Staudt, Sr, Robertson, Fa, Scott, Jp, Stucke, Ag, Hoffman, Gm, Troshynski, Tj, Tweddell, Js, Zuperku, Ej, The effect of caudal vs intravenous morphine on early extubation and postoperative analgesic requirements for stage 2 and 3 single-ventricle palliation: a double blind randomised trial, Paediatric Anaesthesia, 21, 441-453, 2011	No relevant comparator – caudal morphine- bupivacaine and post cardiopulmonary bypass (CPB) compared to caudal saline and post-CPB IV morphine
Valitalo, P. A., Krekels, E. H. J., Van Dijk, M., Simons, S. H. P., Tibboel, D., Knibbe, C. A. J., Morphine Pharmacodynamics in Mechanically Ventilated Preterm Neonates Undergoing Endotracheal Suctioning,	No outcomes relevant to the review

Study	Reason for Exclusion
CPT: Pharmacometrics and Systems Pharmacology, 6, 239-248, 2017	
Valkenburg, A. J., Van Den Bosch, G. E., De Graaf, J., Van Lingen, R. A., Weisglas- Kuperus, N., Van Rosmalen, J., Groot Jebbink, L. J. M., Tibboel, D., Van Dijk, M., Long-Term Effects of Neonatal Morphine Infusion on Pain Sensitivity: Follow-Up of a Randomised Controlled Trial, Journal of Pain, 16, 926-933, 2015	No outcomes relevant to the review
Wood,C.M., Rushforth,J.A., Hartley,R., Dean,H., Wild,J., Levene,M.I., Randomised double blind trial of morphine versus diamorphine for sedation of preterm neonates, Archives of Disease in Childhood Fetal and Neonatal Edition, 79, F34-F39, 1998	No relevant comparator – morphine compared to diamorphine

#### **Economic studies**

All economic studies were excluded at the initial title and abstract screening stage.

## Excluded studies for question 5.2 What is the effectiveness of using premedication for intubation in preterm babies?

#### **Clinical studies**

Study	Reason for Exclusion
Al-Faleh, Km, Choong, K, Doucette, J, Rich, B, Gray, S, Verhey, L, Paes, B, Remifentanyl and Atropine for Intubation in Neonates A Randomized Controlled Trial (RAIN), Pediatric academic societies annual meeting; 2009 may 2 5; baltimore MD, united states, 2009	Full text not available
Aranda, J. V., Carlo, W., Hummel, P., Thomas, R., Lehr, V. T., Anand, K. J., Analgesia and sedation during mechanical ventilation in neonates, Clinical TherapeuticsClin Ther, 27, 877-99, 2005	Studies did not meet inclusion criteria
Attardi, D. M., Paul, A. D., Tuttle, D. J., Greenspan, J. S., Premedication for intubation in neonates, Archives of Disease in Childhood: Fetal and Neonatal Edition, 83, F161, 2000	Editorial
Avino, D, Zhang, Wh, Villé, A, Johansson, Ab, Remifentanyl versus morphine-midazolam premedication on the quality of endotracheal intubation in neonates: a noninferiority randomized trial, Journal of PediatricsJ Pediatr, 164, 1032-1037, 2014	Infants were not preterm
Badiee, Z., Vakiliamini, M., Mohammadizadeh, M., Remifentanyl for endotracheal intubation in premature infants: A randomized controlled trial, Journal of Research in Pharmacy Practice, 2, 75-82, 2013	Not an OECD country

Study	Reason for Exclusion
Bellù, Roberto, de, Waal Koert A, Zanini, Rinaldo, Opioids for neonates receiving mechanical ventilation, Cochrane Database of Systematic Reviews, 2008	Studies assessed individually
Byrne, E., MacKinnon, R., Should premedication be used for semi― urgent or elective intubation in neonates?, Archives of Disease in Childhood, 91, 79-83, 2006	Studies were assessed individually - did not meet inclusion criteria
de Kort, E. H., Reiss, I. K., Simons, S. H., Sedation of newborn infants for the INSURE procedure, are we sure?, BioMed Research InternationalBiomed Res Int, 2013, 892974, 2013	Studies did not meet inclusion criteria
Fellman, V, Norman, E, Hellstrom-Westas, L, Thiopental/suxamethonium/remifentanyl premedication is superior to morphine for semiurgent intubation in preterm infants - A randomized blinded intervention study, Journal of neonatal-perinatal medicine, 4, 291, 2011	Conference abstract
Guinsburg, R., Kopelman, B. I., Anand, K. J., de Almeida, M. F., Peres Cde, A., Miyoshi, M. H., Physiological, hormonal, and behavioral responses to a single fentanyl dose in intubated and ventilated preterm neonates, Journal of PediatricsJ Pediatr, 132, 954-9, 1998	Study setting non OECD country- Brazil
Meyer,S., Gottschling,S., Gortner,L., Propofol compared with the morphine, atropine, and suxamethonium regimen as induction agents for neonatal endotracheal intubation: A randomized, controlled trial [15], Pediatrics, 120, 932-933, 2007	Editorial
Milesi, C., Baleine, J., Mura, T., Benito-Castro, F., Ferragu, F., Thiriez, G., Thevenot, P., Combes, C., Carbajal, R., Cambonie, G., Nasal midazolam vs ketamine for neonatal intubation in the delivery room: a randomised trial, Archives of Disease in Childhood Fetal & Neonatal EditionArch Dis Child Fetal Neonatal Ed, 103, F221-F226, 2018	Intervention not of interest - ketamine
Naderi, S, Goodarzi, R, Naziri, Grp, Mohammad, Am, Kheiltash, A, Shafaeizadeh, A, Effect of fentanyl and morphine on gallbladder dimensions in newborns admitted to the neonatal intensive care unit: a randomized double-blinded clinical trial, Iranian journal of pediatrics, 27, 2017	Non-OECD country- Iran
Norman, E, Wikström, S, Rosen, I, Fellman, V, Hellström-Westas, L, Premedication for Intubation with Morphine Causes Prolonged Depression of Electrocortical Background Activity in Preterm Infants, Pediatric Academic Societies Annual Meeting, 2012	Outcomes not of interest
Oei, J, Hari, Tr, Lui, K, Suxamethonium, atropine and morphine as induction for neonatal nasotracheal intubation: a randomised controlled	Conference abstract

Study	Reason for Exclusion
trial, Pediatric ResearchPediatr Res, 47, 421a, 2000	
Oei, J, Hari, R, Butha, T, Lui, K, Facilitation of neonatal nasotracheal intubation with premedication: a randomised controlled trial, Journal of Paediatrics and Child Health, 38, 146- 150, 2002	< 15 babies in each arm and a proportion of the babies were not preterm
Roberts, K. D., Leone, T. A., Edwards, W. H., Rich, W. D., Finer, N. N., Premedication for nonemergent neonatal intubations: a randomized, controlled trial comparing atropine and fentanyl to atropine, fentanyl, and mivacurium, Pediatrics, 118, 1583-91, 2006	Intervention not of interest (mivacurium)
Shah, V., Ohlsson, A., The effectiveness of premedication for endotracheal intubation in mechanically ventilated neonates. A systematic review, Clinics in Perinatology, 29, 535-54, 2002	Systematic review did not contain any relevant studies
Shah,P.S., Shah,V.S., Propofol for procedural sedation/anaesthesia in neonates, Cochrane database of systematic reviews (Online), 3, CD007248-, 2011	Study reported individually
Tagin, Ma McMillan D, Analgesia and Muscle Paralysis Versus Analgesia for Elective Neonatal Endotracheal Intubation: systematic Review and Meta-Analysis, Pediatric academic societies annual meeting, 2011	Conference abstract
Welzing, L., Roth, B., Experience with remifentanyl in neonates and infants, DrugsDrugs, 66, 1339-1350, 2006	Not a systematic review
ECD: Organisation for Economic Co-operation and Deve	elopment

#### **Economic studies**

All economic studies were excluded at the initial title and abstract screening stage.

### Appendix L – Research recommendations

## Research recommendations for question 5.1 What is the effectiveness of morphine during respiratory support?

### What is the effectiveness of morphine compared with containment holding for preterm babies requiring respiratory support?

#### Why this is important

Mechanical ventilation is an inherently uncomfortable situation, and preterm babies on respiratory support may also frequently undergo other uncomfortable procedures. Despite advances in neonatology, there is limited research on the use of pharmacological agents or other techniques to reduce pain and discomfort in preterm babies requiring ventilation. Containment holding (holding a baby with one hand on its head and another around its lower back/bottom to provide reassurance and comfort) has been suggested as one technique that may help reduce pain and distress, and may have other benefits. However, no evidence in the NICE evidence review was found to demonstrate its effectiveness, or whether it is more effective than analgesics such as morphine.

What is the effectiveness of morphine compared with containment holding for preterm babies requiring respiratory support?
It is important to explore the evidence for non-pharmacological approaches to the management of pain and discomfort in preterm babies requiring invasive ventilation. Investigating whether containment holding is more effective than morphine may potentially reduce complications associated with morphine, improve baby-parent bonding and improve parental experience.
In the NICE evidence review, there is no evidence to recommend the current clinical practice of the routine use of sedative agents for ventilated preterm babies, or evidence to endorse containment holding instead of morphine or other sedatives in ventilated preterm babies and so the committee were unable to make recommendations on these specific areas, but more research might allow this to be done.
The results of the proposed research could standardise the clinical practice across neonatal units in the NHS. It may also contribute to better parental experience, improved parental-baby bonding and reduced complications that my result from morphine sedation. As containment-holding is 'free' there is a potential cost-saving from reduced use of morphine and its adverse effects. Successful containment holding may also contribute to shorter length of stay.
The British Association of Perinatal Medicine has identified this topic as an important clinical area.
There is currently no evidence comparing morphine versus containment holding in preterm babies requiring respiratory support.
Preterm babies have an equal right to safe and effective sedation and analgesia while ventilated, and with the least harmful effects. They also have an equal right to bond with their parents at the earliest available opportunity which may in turn have a positive impact on their health outcomes.

#### Table 11: Research recommendation rationale

#### Table 12: Research recommendation modified PICO table

Criterion	Explanation
Population	Preterm babies requiring mechanical ventilation

134

Criterion	Explanation
Intervention	Morphine
Comparator	Containment holding
Outcomes	Critical: • Mortality • Bronchopulmonary dysplasia • Neurodevelopment outcome at >18 months Important: • Severe intraventricular haemorrhage • Pain and comfort scores • Unplanned or accidental extubation • Days to achieve full enteral feeding • Hypotension
	<ul> <li>Respiratory depression/apnea</li> <li>Length of hospital stay</li> <li>Parental experience/satisfaction/happiness</li> </ul>
Study design	Large multicentre randomised controlled trial. Ideally >1000 babies. (i) point-of-care design using electronic patient records for patient identification, randomisation and data acquisition (ii) short two-page information sheet; (iii) explicit mention of possible inclusion benefit; (iv) opt-out consent with enrolment as the default.
Timeframe	2 years follow-up.

## Research recommendations for question 5.2 What is the effectiveness of using premedication for intubation in preterm babies?

# What is the most effective combination of an analgesic with a neuromuscular blocker or an analgesic with an anaesthetic agent for premedication in preterm babies requiring elective/semi-elective intubation?

#### Why this is important

Intubation is a potentially painful and distressing procedure which may cause significant physiological disturbances including hypoxia, hypertension and increase neonatal morbidity including intraventricular haemorrhage. Evidence suggests that for routine semi-urgent or non-urgent intubation, the use of premedication is effective: the procedure is quicker, easier and with less physiologic disturbance, pain and discomfort than traditional awake intubation. However, premedication for intubation with potent opiates or anaesthetic agents and muscle relaxants is not a common or routine practice in babies, and little evidence was found in the NICE evidence review to guide the best combination of agents.

Research question	What is the most effective combination of an analgesic with a neuromuscular blocker or an analgesic with an anaesthetic agent for premedication in preterm babies requiring elective/semi-elective intubation?
Importance to 'patients' or the population	Intubation is a common procedure in neonatal intensive care. The aim of a rapid sequence intubation is to minimise the time taken to achieve successful intubation, at the same time decreasing the adverse effects of intubation and improving the patient experience. It is generally accepted that premedication should be used to reduce pain and adverse physiological changes caused by awake intubation of babies wherever possible.
Relevance to NICE guidance	No studies were identified as part of the NICE evidence review that directly examined the safety or effectiveness in a way which allowed determination of the best premedication regime to be made. There is currently no consensus on the need, choice or dose of premedication in the UK and therefore the committee were unale to make recommendations, but more research in this area may allow this to be done.
Relevance to the NHS	The results of the proposed research would standardise the clinical practice across neonatal units across NHS
National priorities	Consensus statement International Evidence Based Group for Neonatal Pain "Tracheal intubation without use of analgesia or sedation should only be performed for resuscitation in delivery suite or life threatening situations with unavailability of IV access"
Current evidence base	There is currently no robust evidence on which combination of an analgesic and either a neuro-muscular blocker or anaesthetics is safe and effective premedication for elective/semi-elective intubation in preterm babies.
Equality	Preterm babies have an equal right to safe and effective premedication as adult patients.
Feasibility	There are always ethical issues in conducting studies in vulnerable populations, and there are additional considerations relating to premedication interventions. These would require careful consideration, but could be overcome. The numbers of children affected are also (fortunately) small, however a well conducted multicentre study would be likely to be adequately powered.

#### Table 13: Research recommendation rationale

#### Table 14: Research recommendation modified PICO table

Criterion	Explanation
Population	Preterm babies requiring elective/semi-elective intubations
Intervention	An analgesic and a neuro-muscular blocker An analgesic and an anaesthetic
Comparator	Different regimens compared with each other.
Outcome	<ul> <li>Success and ease of intubation</li> <li>Pain and comfort scores during intubation</li> <li>Adverse physiological response during intubation</li> <li>Neurodevelopmental outcome at 2 years (corrected age)</li> <li>Adverse drug reactions</li> <li>Days on ventilator</li> </ul>

136

Criterion	Explanation
Study design	Large, multicentre, randomised controlled trial
Timeframe	2 years follow up.