National Institute for Health and Care Excellence

Draft for consultation

Hypertension in pregnancy

[A] Evidence review for interventions for chronic hypertension

NICE guideline CG107 (update)

Evidence reviews

February 2019

Draft for Consultation

These evidence reviews were developed by The National Guideline Alliance hosted by the Royal College of Obstetricians and Gynaecologists



Disclaimer

The recommendations in this guideline represent the view of NICE, arrived at after careful consideration of the evidence available. When exercising their judgement, professionals are expected to take this guideline fully into account, alongside the individual needs, preferences and values of their patients or service users. The recommendations in this guideline are not mandatory and the guideline does not override the responsibility of healthcare professionals to make decisions appropriate to the circumstances of the individual patient, in consultation with the patient and/or their carer or guardian.

Local commissioners and/or providers have a responsibility to enable the guideline to be applied when individual health professionals and their patients or service users wish to use it. They should do so in the context of local and national priorities for funding and developing services, and in light of their duties to have due regard to the need to eliminate unlawful discrimination, to advance equality of opportunity and to reduce health inequalities. Nothing in this guideline should be interpreted in a way that would be inconsistent with compliance with those duties.

NICE guidelines cover health and care in England. Decisions on how they apply in other UK countries are made by ministers in the <u>Welsh Government</u>, <u>Scottish Government</u>, and <u>Northern Ireland Executive</u>. All NICE guidance is subject to regular review and may be updated or withdrawn.

Copyright

© NICE 2019. All rights reserved. Subject to Notice of Rights

ISBN:

Contents

Review question HiP1: What interventions for chronic hypertension are eimproving outcomes for women and infants?	
Introduction	
Summary of the protocol	6
Methods and process	
Clinical evidence	8
Summary of clinical studies included in the evidence review	8
Economic evidence	12
Evidence statements	13
Comparison 1. Induction of labour versus expectant management.	13
Comparison 2. Exercise versus no intervention	14
Comparison 3. Less-tight versus tight control of blood pressure	14
Comparison 4. Atenolol versus placebo	16
Comparison 5. Labetalol versus no intervention	17
Comparison 6. Labetalol versus nifedipine	17
Comparison 7. Labetalol versus methyldopa	19
Comparison 8. Methyldopa versus placebo	20
Comparison 9. Methyldopa versus no intervention	20
Comparison 10. Amlodipine versus aspirin	22
Comparison 11. Aspirin versus no intervention	23
Recommendations	24
The committee's discussion of the evidence	26
References	29
Appendices	31
Appendix A – Review protocol	31
Appendix B – Literature search strategies	41
Health economics search strategies	46
Appendix C – Clinical evidence study selection	53
Appendex D – Clinical evidence tables	54
Appendix E – Forest plots	98
Appendix F – GRADE tables	102
Appendix G – Economic evidence study selection	122
Appendix H – Economic evidence tables	123
Appendix I – Health economic evidence profiles	124
Appendix J – Health economic analysis	125
Appendix K – Excluded studies	126
Clinical studies	126
Economic studies	139

DRAFT FOR CONSULTATION Contents

Appendix L	- Research recommendations	. 142
1.	In women who require treatment for chronic hypertension in pregnancy, what is the effectiveness and safety of antihypertensive agents (compared in head-to-head trials) in improving maternal and perinatal outcomes?	. 142
2.	In women who require treatment for hypertension in pregnancy, what are the adverse neonatal outcomes associated with maternal use of beta-blockers (or mixed alpha-beta blockers)?	. 143

Review question HiP1: What interventions for chronic

2 hypertension are effective at improving outcomes for

3 women and infants?

4 Introduction

- 5 Chronic hypertension in pregnancy is hypertension present at the booking visit or before
- 6 20 weeks, or if the woman is already taking antihypertensive medication when presenting to
- 7 maternity services. It can be primary or secondary in aetiology. Its pathophysiology is likely to
- 8 be different from gestational hypertension, and interventions in chronic hypertension which
- 9 are successful in reducing complications in the mother and baby may be different from those
- 10 interventions which improve outcomes in gestational hypertension.
- 11 This review will look at the evidence for interventions in chronic hypertension in pregnancy to
- determine which improve outcomes in the woman and her baby.

13 Summary of the protocol

- 14 See Table 1 for a summary of the population, intervention, comparison and outcome (PICO)
- 15 characteristics of this review.

16 Table 1: Summary of the protocol (PICO table)

able 1. Cultillary of the pro	
Population	Pregnant women with chronic hypertension. This population includes women with: • Essential (primary) hypertension • Secondary hypertension e.g. secondary to chronic kidney disease, diabetes.
Intervention	Centrally acting alpha2-adrenoceptor agonists
	Beta-blockers/mixed alpha/beta-blockers
	Calcium channel blockers
	Diuretics
	Angiotensin converting enzyme (ACE) inhibitors
	Acetylsalicylic acid/aspirin
	Elective (planned) delivery versus expectant management
	Tight management (for example, diastolic target = 85mmHg)
	 Less-tight management (for example, diastolic target = 100 mmHg)
	Automated monitoring of blood pressure
	Ambulatory/self-monitoring of blood pressure
	• Exercise
	Dietary interventions
	Dietary salt reduction
Comparison	No intervention
	Placebo
	Each other of the interventions outlined above
	Combinations of the interventions outlined above
Outcome	- Combinations of the interventions outlined above
Outcome	Outcomes for babies
	Critical outcomes:

- Perinatal mortality
 - Stillbirth (include if reported as part of perinatal mortality)
 - Neonatal death up to 7 days (include if reported as part of perinatal mortality)
- Small-for-gestational age (birthweight <10th centile)

Important outcomes:

- · Birth weight
- · Gestational age at birth
- Preterm birth (<28 weeks, <34 weeks, <37 weeks)
- · Admission to neonatal unit
- Neurodevelopmental outcomes:
 - Cerebral palsy (CP) (dichotomous outcome, reported as present/absent, not severity of condition)
 - Neurodevelopmental delay (dichotomous outcome, not continuous outcomes such as mean change in score):
 - Severe (score of >2SD below normal on validated assessment scales, or Bayley assessment scale of mental development index [MDI] or psychomotor developmental index [PDI] <70, or complete inability to assign score due to CP or severe cognitive delay)
 - Moderate (score of 1-2 SD below normal on validated assessment scales, or Bayley assessment scale MDI or PDI 70-84)
 - Neurosensory impairment (dichotomous outcome, present or absent, not severity of condition)
 - Severe hearing impairment (for example, deaf)
 - Severe visual impairment (for example, blind)

Outcomes for women:

Critical outcomes:

- · Blood pressure control
 - Severe hypertension

Important outcomes:

- Superimposed pre-eclampsia
 - o including eclampsia and HELLP syndrome
- Placental abruption
- · Onset of labour
- · Mode of birth
- Maternal death
- ACE: angiotensin converting enzyme; CP: cerebral palsy; HELLP: haemolysis, elevated liver enzymes, low
- 2 platelets; MDI: mental development index; mmHg: millimetres of mercury; PDI: psychomotor developmental
- 3 index; SD: standard deviation

4 Methods and process

- 5 This evidence review was developed using the methods and process described in
- 6 Developing NICE guidelines: the manual 2014. Methods specific to this review question are
- 7 described in the review protocol in appendix A.
- 8 Declaration of interests were recorded according to NICE's 2018 conflicts of interest policy
- 9 (see Register of interests).

1 Clinical evidence

2 Included studies

- 3 Eighteen articles from 15 randomised controlled trials (RCTs) and 2 meta-analyses of RCT
- data have been included in this review (N=5377) (Askie 2007, Atallah 1996, Butters 1990,
- 5 Cockburn 1982, Hamed 2014, Kasawara 2013, Magee 2015, Moore 1982, Moore 2015,
- 6 Parazzini 1993, Poon 2017, Redman 1976, Sibai 1990, van Vliet 2017, Vigil-de Gracia 2014,
- 7 Viinikka 1993, Webster 2017, Weitz 1987).
- 8 See the literature search strategy in appendix B and study selection flow chart in appendix C.

9 Excluded studies

- 10 Studies not included in this review, with reasons for their exclusion, are provided in appendix
- 11 K.

12 Summary of clinical studies included in the evidence review

13 Table 2 provides a brief summary of the included studies.

14 Table 2: Summary of the included studies

Study	Participants/ Diagnosis (and definition)	Intervention	Control	Outcomes
Askie 2007 Multicentre Individual participant data meta-analysis	N=3303 women with chronic hypertension No definition provided	Antiplatelet: predominantly aspirin (27 of the included studies), given in doses ranging from 50 to 150mg per day. 59% of women commenced treatment before 20 weeks' gestation. 3 trials used aspirin with dipyridamole and 3 used different antiplatelet agents	No intervention: either placebo or no treatment	• Pre-eclampsia
Atallah 1996 (ECPPA) Brazil RCT	N=473 women with chronic hypertension No definition provided	Aspirin: 60mg PO daily from 12 weeks' gestation (or immediately following randomisation, if this was after 12 weeks) until delivery	No intervention: placebo tablets daily from 12 weeks' gestation (or immediately following randomisation, if this was after 12 weeks) until delivery	 Stillbirth and neonatal death Small-forgestational age Preterm delivery (<37 weeks)^a Pre-eclampsia^a
Butters 1990	N=29 women with chronic hypertension	Atenolol: 50mg PO daily up to 200mg	No intervention: placebo tablets	• Stillbirth

Study	Participants/ Diagnosis (and definition)	Intervention	Control	Outcomes
UK	sBP between 140 and 170mmHg and dBP between 90 and 110mmHg on 2 occasions separated by at least 24 hours			Small-for- gestational ageBirth weightGestational age at delivery
Hamed 2014 Egypt and Saudi Arabia RCT	N=76 women with chronic hypertension sBP between 140 and 160mmHg and dBP between 90 and 110mmHg at least 6 hours apart in the first half of pregnancy	Induction of labour	Expectant management	 Perinatal death Birth weight Gestational age at delivery Preterm birth Admission to neonatal unit Severe chronic hypertension Superimposed pre-eclampsia Placental abruption
Kasawara 2013 Brazil RCT	N=116 women with CHT (90.5%) or previous PE (9.5%) BP ≥ 140/90mmHg diagnosed before pregnancy or before 20 weeks' gestation	Exercise (30 minutes per week riding a stationary bike)	No intervention	 Birth weight (<2500; 2500 to 3999 and ≥ 4000g) Admission to neonatal unit Mode of birth
Magee 2015 South America, North America, Israel, Jordan, Oceania and Europe RCT	N=981 women with CHT (75.02%) or GH (24.98%) dBP ≥90mmHg before pregnancy or before 20+0 weeks' gestation	Less-tight control (aiming for a target of dBP of 100mmHg)	Tight control (aiming for a target of dBP of 85mmHg)	 Stillbirth Neonatal death up to 7 days Small-forgestational age Birth weight Gestational age at delivery Admission to neonatal unit Severe hypertension HELLP Placental abruption Onset of labour

Study	Participants/ Diagnosis (and definition)	Intervention	Control	Outcomes
	·			Mode of birth
Moore 1982 UK RCT	N=72 women with CHT (65.2%) or PE (34.8%) BP ≥110/170mmHg on two separate occasions before 20 weeks' gestational age	Labetalol: 100mg x 4 times/day	Methyldopa: 250 mg x 4 times/day	 Stillbirth Neonatal death up to 7 days Small-forgestational age Birth weight; gestational age at delivery Admission to neonatal unit Maximum sBP and dBP after entry Onset of labour Mode of birth
Moore 2015 USA RCT	N=186 women with chronic hypertension Defined as use of antihypertensive agent at baseline, or resting BP ≥ 140/90mmHg on two occasions at least four hours apart prior to pregnancy, or before 20 weeks' gestation	Aspirin: 60mg PO once daily, started prior to 17 weeks' gestation	No intervention: placebo tablets started prior to 17 weeks' gestation	 Small-for- gestational age Preterm delivery due to pre-eclampsia (<34 weeks)^a Pre-eclampsia^a
Parazzini 1993 Italy RCT	N=240 women with chronic hypertension or nephropathy Defined as diastolic BP 90 to 100mmHg or nephropathy with normal renal function and normal BP	Aspirin: 50mg PO once daily from randomisation (at 16 to 32 weeks) until delivery	No intervention	Small-for- gestational age ^b
Poon 2017 Multicentre (UK, Spain, Italy, Belgium, Greece and Israel)	N=110 women with chronic hypertension Study participants self-reported a diagnosis of chronic	Aspirin: 150mg PO once daily from randomisation (approximately 12- 13 weeks) until 36 weeks' gestation	No intervention: placebo tablet to be taken once daily from randomisation until 36 weeks' gestation	Pre-eclampsia

Study	Participants/ Diagnosis (and definition)	Intervention	Control	Outcomes
RCT	hypertension at the 11-13 week visit			
Redman 1976, Cockburn 1982 UK RCT	N=208 women with CHT sBP >140 or dBP>90 on 2 occasions at least 24 hours apart before 28 weeks' GA	Methyldopa: dose and administration route not reported	No intervention	StillbirthBirth weightGA at deliveryImpaired hearingImpaired vision
Sibai 1990 USA RCT	N=263 women with CHT Definition was not reported	Methyldopa: 750 mg/day up to 4g/day Labetalol: 300 mg/day increased up to 2400 mg/day.	No intervention	 Perinatal death Small-forgestational age Preterm birth Superimposed pre-eclampsia Placental abruption Mode of birth
van Vliet 2017 Multicentre Individual participant data meta-analysis	N=2518 women with chronic hypertension No definition provided	Antiplatelet: predominantly aspirin (15 of the included studies), given in doses ranging from 60 to 150mg per day. 1 trial used aspirin with dipyridamole and 1 used dipyridamole alone.	No intervention: either placebo or no treatment	• Spontaneous preterm birth (<37 weeks, <34 weeks and <28 weeks) ^b
Vigil-De Gracia 2014 Panama RCT	N=39 women with CHT BP >140/90 mmHg present before pregnancy or for first time before the 20th week of gestation	Amlodipine: 5mg/day PO	Aspirin: 75mg/day PO	 Stillbirth Neonatal death Small-for- gestational age Birth weight Preterm birth Severe hypertension Placental abruption Mode of birth
Viinikka 1993 Finland	N=208 women with chronic hypertension (89%) or severe pre-	Aspirin: 50mg aspirin/day PO	No intervention: placebo tablets to be taken daily PO	Perinatal mortalitySmall-for- gestational age

Study	Participants/ Diagnosis (and definition)	Intervention	Control	Outcomes
RCT	eclampsia in a previous pregnancy CHT defined as BP >140/90mmHg without treatment prior to pregnancy			 Birth weight Gestational age Admission to neonatal unit Severe hypertension Superimposed pre-eclampsia Onset of labour
Webster 2017 UK RCT	N=114 women with CHT BP ≥140/90mmHg before 20 weeks' gestation requiring antihypertensive treatment before 27+6 weeks'	Labetalol: 100 mg BID up to 1800 mg	Nifedipine: 10 mg BID up to 80 mg	 Stillbirth Neonatal death Small-forgestational age Birth weight Admission to neonatal unit Preterm birth GA at delivery Mode of delivery Superimposed PE Eclampsia Maternal death
Weitz 1987 US RCT	N=25 women with CHT BP ≥140/90 mmHg on 2 separate occasions at least 6 hours apart	Methyldopa: 250 mg PO TID	No intervention: one placebo tablet PO TID	 Stillbirth Neonatal death up to 7 days GA at delivery Superimposed PE

BID: twice a day; BP: blood pressure; CHT: chronic hypertension; dBP: diastolic blood pressure; GA: gestational age; GH: gestational hypertension; HELLP: haemolysis, elevated liver enzymes and low platelet count; mmHg: millimetres of mercury; N: total number of participants; PE: pre-eclampsia; PO: orally; sBP: systolic blood pressure; TID: three times a day

^aData are included in individual participant data meta-analyses (by Askie 2007 or van Vliet 2017) therefore not analysed separately

^bParticipants in this report are also included in the IPD by Askie 2007

8 See appendix D for clinical evidence tables.

9 Quality assessment of clinical outcomes included in the evidence review

10 See appendix F for full GRADE tables.

11 Economic evidence

1234567

- 12 No economic evidence on the cost effectiveness interventions for chronic hypertension was
- identified by the systematic search of the economic literature undertaken for this guideline.
- 14 Economic modelling was not undertaken for this question because other topics were agreed
- as higher priorities for economic evaluation.

1 Evidence statements

2 Comparison 1. Induction of labour versus expectant management

3 Outcomes for babies

4 Critical outcomes

5 Perinatal mortality

 One randomised controlled trial (n=76) provided very low quality evidence to show that there were no clinically important differences in perinatal mortality between those who received induction of labour or expectant management.

9 Important outcomes

10 Birth weight

6

7

8

20

21

22

35

36 37

One randomised controlled trial (n=76) provided low quality evidence to show a clinically important decrease in the weight of babies born of women who received induction of labour compared to those of women who received expectant management.

14 Gestational age at birth

One randomised controlled trial (n=76) provided very low quality evidence to show a
 clinically important decrease in the gestational age at birth for babies born of women who
 received induction of labour as compared to those of women who received expectant
 management.

19 Preterm birth (number of weeks not reported)

 One randomised controlled trial (n=76) provided very low quality evidence to show no clinically important differences in the number of preterm births between those who received induction of labour or expectant management.

23 Admission to neonatal unit

One randomised controlled trial (n=76) provided very low quality evidence to show a
 clinically important increase in the number of babies admitted to a neonatal unit between
 women who received induction of labour as compared to expectant management.

27 Outcomes for women

28 Critical outcomes

29 Severe hypertension

One randomised controlled trial (n=76) provided very low quality evidence to show no
 clinically important difference in the occurrence of severe hypertension between those
 who received induction of labour or expectant management.

33 Important outcomes:

34 Superimposed pre-eclampsia

• One randomised controlled trial (n=76) provided very low quality evidence to show no clinically important difference in the incidence of superimposed pre-eclampsia between those who received induction of labour or expectant management.

1 Placental abruption

One randomised controlled trial (n=76) provided very low quality evidence to show no
 clinically important difference in the occurrence of placental abruption between those who
 received induction of labour or expectant management.

5 Comparison 2. Exercise versus no intervention

6 Outcomes for babies

7 Important outcomes

8 Birth weight

16

17

18

One randomised controlled trial (n=109) provided very low quality evidence to show that there were no clinically important differences in birth weight between the babies born of mothers who exercised and those who did not exercise, for weights of <2500g or 2500-399g. There may be a clinically important reduction in the number of babies born weighing ≥4000g for those who exercise, but there was some uncertainty around the effect (RR 0.43, 95% CI 0.16-1.16).

15 Admission to neonatal unit

 One randomised controlled trial (n=109) provided very low quality evidence to show no clinically important difference in neonatal unit admission between babies born of mothers who exercised and those who did not exercise.

19 Outcomes for women

20 Important outcomes

21 Mode of birth (caesarean section)

One randomised controlled trial (n=109) provided very low quality evidence to show no
 clinically important differences in mode of birth (caesarean section) between women who
 exercised and those who did not exercise.

25 Comparison 3. Less-tight versus tight control of blood pressure

26 Outcomes for babies

27 Critical outcomes

28 Stillbirth

29

30 31

37 38 One randomised controlled trial (n=981) provided very low quality evidence to show no clinically important difference in the occurrence of stillbirth between those who received less-tight or tight control of blood pressure.

32 Neonatal death

One randomised controlled trial (n=981) provided very low quality evidence to show no
 clinically important difference in the occurrence of neonatal death between those who
 received less-tight or tight control of blood pressure.

36 Small-for-gestational age (birthweight <10th centile)

• One randomised controlled trial (n=727) provided low quality evidence to show a clinically important decrease in the number of babies born small-for-gestational age for women who

received less-tight control of blood pressure, as compared to women who received tight control of blood pressure.

3 Important outcomes

4 Birth weight

5

6

7

9

10 11

13

14 15 One randomised controlled trial (n=981) provided low quality evidence to show no clinically important difference in the birth weight of babies born to women who received less-tight or tight control of blood pressure.

8 Gestational age at birth

 One randomised controlled trial (n=981) provided low quality evidence to show no clinically important difference in the gestational age at birth for babies born to women who received less-tight or tight control of blood pressure.

12 Admission to neonatal unit

 One randomised controlled trial (n=959) provided low quality evidence to show no clinically important difference in neonatal unit admissions for babies born to women who received less-tight or tight control of blood pressure.

16 Outcomes for women

17 Critical outcomes

18 Severe hypertension

• One randomised controlled trial (n=732) provided moderate quality evidence to show that less-tight blood pressure control resulted in a clinically important increase in the number of women experiencing severe hypertension, as compared to those with tight control.

22 Important outcomes

23 Haemolysis, elevated liver enzymes, low platelets (HELLP)

One randomised controlled trial (n=981) provided very low quality evidence to show that
 there may be a clinically important increase in the occurrence of HELLP for those
 receiving less-tight control, as compared to those receiving tight control, but there was
 some uncertainty around the estimate (RR 4.45, 95% CI 0.97 to 20.51).

28 Placental abruption

 One randomised controlled trial (n=981) provided very low quality evidence to show no clinically important difference in the occurrence of placental abruption between those who received less-tight or tight control of blood pressure.

32 Pre-eclampsia

29

30

31

33

34 35 One randomised controlled trial (n=731) provided low quality evidence to show no clinically important difference in the occurrence of pre-eclampsia between those who received less-tight or tight control of blood pressure.

36 Onset of labour (spontaneous onset)

• One randomised controlled trial (n=981) provided very low quality evidence to show no clinically important difference in the number of women experiencing spontaneous onset of labour for those who received less-tight or tight control of blood pressure.

1 Onset of labour (induced onset)

One randomised controlled trial (n=981) provided low quality evidence to show no
 clinically important difference in the number of women experiencing induction of labour for
 those who received less-tight or tight control of blood pressure.

5 Onset of labour (elective caesarean)

 One randomised controlled trial (n=981) provided low quality evidence to show no clinically important difference in the occurrence of elective caesarean section for those who received less-tight or tight control of blood pressure.

9 Mode of birth (caesarean section)

 One randomised controlled trial (n=981) provided low quality evidence to show no clinically important difference in the rate of caesarean section for those who received lesstight or tight control of blood pressure.

13 Comparison 4. Atenolol versus placebo

14 Outcomes for babies

15 Critical outcomes

16 Stillbirth

6

7

8

10 11

12

17

18

19

26

27

28

30

31

32

 One randomised controlled trial (n=29) provided very low quality evidence to show no clinically important difference in the occurrence of stillbirth between those who received placebo or atenolol.

20 Small-for-gestational age (birthweight <10th centile)

One randomised controlled trial (n=29) provided low quality evidence to show a clinically important increase in the number of babies born small-for-gestational age for those who received atenolol, as compared to those who received placebo.

24 Important outcomes

25 Birth weight

 One randomised controlled trial (n=29) provided very low quality evidence to show a clinically important decrease in birth weight for babies of women who received atenolol, as compared to those who received placebo.

29 Gestational age at birth

One randomised controlled trial (n=29) provided very low quality evidence to show a
mean gestational age of 39.5 weeks for infants born to women taing placebo, and a mean
gestational age of 38.5 weeks for infants born to women taking atenolol.

33 Outcomes for women

34 Critical outcomes

35 Blood pressure control

One randomised controlled trial (n=29) provided very low quality evidence to show a
 clinically important decrease in diastolic blood pressure for those who received atenolol,
 as compared to those who received placebo. However, this same study provided very low
 quality evidence to show that there was no clinically important difference in the systolic
 blood pressure measurements between those who received atenolol and placebo.

1 Comparison 5. Labetalol versus no intervention

2 Outcomes for babies

3 Critical outcomes

5

6 7

14

15

16

24

25

26

4 Perinatal death up to 7 days

 One randomised controlled trial (n=176) provided very low quality evidence to show no clinically important difference in perinatal deaths between those who received labetalol or no intervention.

8 Small-for-gestational age (birthweight <10th centile)

- One randomised controlled trial (n=176) provided very low quality evidence to show that
 there was no clinically important difference in the number of babies born small-for gestational age between those who received labetalol or no intervention.
- 12 Important outcomes

13 Preterm birth (<37 weeks)

 One randomised controlled trial (n=176) provided very low quality evidence to show that there was no clinically important difference in preterm birth (<37 weeks) for those who received labetalol or no intervention.

17 Outcomes for women

18 Important outcomes

19 Superimposed pre-eclampsia

One randomised controlled trial (n=176) provided very low quality evidence to show that
 there was no clinically important difference in the number of women developing
 superimposed pre-eclampsia between those who received labetalol or no intervention.

23 Placental abruption

 One randomised controlled trial (n=176) provided very low quality evidence to show that there was no clinically important difference in the occurrence of placental abruption between those who received labetalol or no intervention.

27 Mode of birth (caesarean section)

One randomised controlled trial (n=176) provided very low quality evidence to show that
 there was no clinically important difference in the number of women undergoing
 caesarean section between those who received labetalol or no intervention.

31 Comparison 6. Labetalol versus nifedipine

32 Outcomes for babies

33 Critical outcomes

34 Stillbirth

One randomised controlled trial (n=112) provided very low quality evidence to show no
 clinically important difference in the occurrence of stillbirth between those who received
 labetalol or nifedipine.

Neonatal death up to 7 days

 One randomised controlled trial (n=112) provided moderate quality evidence to show that no neonatal deaths occurred in those who received labetalol or nifedipine.

4 Small-for-gestational age (birthweight <10th centile)

 One randomised controlled trial (n=112) provided very low quality evidence to show no clinically important difference in the number of babies born small-for-gestational age between those who received labetalol or nifedipine.

8 Important outcomes

9 Birth weight

2

3

5

6

7

14 15

16

23

24

26

27 28

32

33

34

40

41

42

One randomised controlled trial (n=112) provided low quality evidence to show no
 clinically important difference in the birth weight of babies born to women who received
 labetalol or nifedipine.

13 Preterm birth (<37 weeks)

 One randomised controlled trial (n=112) provided low quality evidence to show no clinically important difference in the occurrence of preterm birth (<37 weeks) between those who received labetalol or nifedipine.

17 Preterm birth (<34 weeks)

One randomised controlled trial (n=112) provided very low quality evidence to show no clinically important difference in the occurrence of preterm birth (<34 weeks) between those who received labetalol or nifedipine.

21 Admission to neonatal unit

 One randomised controlled trial (n=112) provided very low quality evidence to show no clinically important difference in the number of babies requiring neonatal unit admission between women who received labetalol or nifedipine.

25 Gestational age at birth

One randomised controlled trial (n=112) provided moderate quality evidence to show a
clinically important increase in the gestational age at birth for the babies of women who
received labetalol compared to women who received nifedipine.

29 Outcomes for women

30 Important outcomes

31 Mode of birth (caesarean section)

 One randomised controlled trial (n=112) provided very low quality evidence to show no clinically important difference in the number of women giving birth by caesarean section between those who received labetalol or nifedipine.

35 Superimposed pre-eclampsia

• One randomised controlled trial (n=112) provided low quality evidence to show no clinically important difference in the number of women developing superimposed preeclampsia between those who received labetalol or nifedipine.

39 Superimposed pre-eclampsia <34 weeks

 One randomised controlled trial (n=112) provided very low quality evidence to show no clinically important difference in the occurrence of early onset superimposed preeclampsia (< 34 weeks) between those who received labetalol or nifedipine.

1 Eclampsia

One randomised controlled trial (n=112) provided moderate quality evidence to show no occurrence of eclampsia in women who received labetalol or nifedipine.

4 Maternal death

5

6

 One randomised controlled trial (n=112) provided moderate quality evidence to show that no maternal deaths occurred in those who received labetalol or nifedipine.

7 Comparison 7. Labetalol versus methyldopa

8 Outcomes for babies

9 Critical outcomes

10 Stillbirth

• One randomised controlled trial (n=72) provided very low quality evidence to show that no stillbirths occurred in those who received labetalol or methyldopa.

13 Neonatal death up to 7 days

One randomised controlled trial (n=72) provided very low quality evidence to show that
 there was no clinically important difference in neonatal death between those who received labetalol or methyldopa.

17 Small-for-gestational age

Two randomised controlled trials (n=246) provided very low quality evidence to show no
 clinically important difference in the number of babies born small-for-gestational age
 between women who received labetalol or methyldopa.

21 Important outcomes

22 Birth weight

23

24

25

27

28

29

37

38

39

• One randomised controlled trial (n=72) provided very low quality evidence to show that there was no clinically important difference in infant birth weight between women who received labetalol or methyldopa.

26 Gestational age at birth

 One randomised controlled trial (n=72) provided very low quality evidence to show that there was no clinically important difference in the gestational age at birth for babies born to women who received labetalol or methyldopa.

30 Admission to neonatal unit

One randomised controlled trial (n=72) provided very low quality evidence to show that
 there was no difference in the rate of admission to a neonatal unit for babies of women
 who received labetalol or methyldopa.

34 Outcomes for women

35 Critical outcomes

36 Blood pressure control

 One randomised controlled trial (n=72) provided very low quality evidence to show that there was no clinically important difference in the systolic or diastolic blood pressure measurements between those who received labetalol or methyldopa.

1 Important outcomes

2 Onset of labour (induction)

 One randomised controlled trial (n=72) provided very low quality evidence to show that there was no clinically important difference in the number of women undergoing induction of labour between those who received labetalol or methyldopa.

6 Mode of birth (caesarean section)

 Two randomised controlled trials (n=246) provided very low quality evidence to show that there was no clinically important difference in the incidence of caesarean section between those who received labetalol or methyldopa.

10 Comparison 8. Methyldopa versus placebo

11 Outcomes for babies

12 Critical outcomes

13 Stillbirth

3

4

5

7

8

9

14

15

 One randomised controlled trial (n=25) provided moderate quality evidence to show that no stillbirths occurred in those who received methyldopa or placebo.

16 Neonatal death

• One randomised controlled trial (n=25) provided moderate quality evidence to show that no neonatal deaths occurred in those who received methyldopa or placebo.

19 Important outcomes

20 Gestational age at birth

One randomised controlled trial (n=25) provided moderate quality evidence to show a
 clinically important increase in the gestational age at birth for infants of women who
 received methyldopa compared to those of women who received placebo.

24 Outcomes for women

25 Important outcomes

26 Superimposed pre-eclampsia

One randomised controlled trial (n=25) provided very low quality evidence to show no
 clinically important difference in the occurrence of superimposed pre-eclampsia between
 those who received methyldopa or placebo.

30 Comparison 9. Methyldopa versus no intervention

31 Outcomes for babies

32 Critical outcomes

33 Stillbirth

One randomised controlled trial (n=190) provided very low quality evidence to show a
 clinically important reduction in stillbirths for those who received methyldopa, compared to no intervention.

1 Perinatal death

One randomised controlled trial (n=178) provided very low quality evidence to show no clinically important difference in perinatal death rates between those who received methyldopa or no intervention.

5 Small-for-gestational age (birthweight <10th centile)

 One randomised controlled trial (n=178) provided very low quality evidence to show that there was no clinically important difference in the number of babies born small-forgestational age between women who received methyldopa or no intervention.

9 Important outcomes

10 Birth weight

6

7

8

11

12

13

15

16 17

19

20

21

23 24

25

26

 One randomised controlled trial (n=190) provided low quality evidence to show no clinically important difference in the birth weight of babies born to women who received methyldopa or no intervention.

14 Gestational age at birth

 One randomised controlled trial (n=204) provided low quality evidence to show no clinically important difference in the gestational age of babies born to women who received methyldopa or no intervention.

18 Preterm birth (<37 weeks)

 One randomised controlled trial (n=178) provided very low quality evidence to show that there was no clinically important difference in preterm births (<37 weeks) between those who received methyldopa or no intervention.

22 Neurodevelopmental outcomes at ≥ 18 months: impaired vision at 7.5 years old

 One randomised controlled trial (n=190) provided very low quality evidence to show that there may be a clinically important decrease in the number of children with impaired vision at 7.5 years old for those who received methyldopa, as compared to placebo, but there was some uncertainty around the effect (RR 0.47, 95% CI 0.20 to 1.11).

27 Neurodevelopmental outcomes at ≥ 18 months: impaired hearing at 7.5 years old

One randomised controlled trial (n=188) provided very low quality evidence to show that
 there was no clinically important difference in impaired hearing at 7.5 years follow-up
 between children born to women who received methyldopa or no intervention

31 Outcomes for women

32 Important outcomes

33 Superimposed pre-eclampsia

• One randomised controlled trial (n=178) provided very low quality evidence to show that there was no clinically important difference in the development of superimposed preeclampsia between those who received methyldopa or no intervention.

37 Placental abruption

One randomised controlled trial (n=178) provided very low quality evidence to show that
 there was no clinically important difference in the incidence of placental abruption
 between those who received methyldopa or no intervention

1 Mode of birth (caesarean section)

- One randomised controlled trial (n=178) provided very low quality evidence to show that
 there was no clinically important difference in the number of women giving birth by
- 4 caesarean section between those who received methyldopa or no intervention

5 Comparison 10. Amlodipine versus aspirin

6 Outcomes for babies

7 Critical outcomes

8 Stillbirth

9

10

11

13

14

21

22

23

25

26 27 One randomised controlled trial (n=39) provided very low quality evidence to show no clinically important difference in the occurrence of stillbirth between those who received amlodipine or aspirin.

12 Neonatal death

• One randomised controlled trial (n=39) provided moderate quality evidence to show that no neonatal deaths occurred in those who received amlodipine or aspirin.

15 Small-for-gestational age (birthweight <10th centile)

One randomised controlled trial (n=39) provided very low quality evidence to show no clinically important difference in the number of babies born small-for-gestational age between those who received amlodipine or aspirin.

19 Important outcomes:

20 Birth weight

 One randomised controlled trial (n=39) provided low quality evidence to show no clinically important difference in the birth weight of infants born to women who received amlodipine or aspirin.

24 Preterm birth (weeks not specified)

 One randomised controlled trial (n=39) provided very low quality evidence to show no clinically important difference in the occurrence of preterm birth between those who received amlodipine or aspirin.

28 Outcomes for women

29 Critical outcomes

30 Severe hypertension

One randomised controlled trial (n=39) provided very low quality evidence to show no
 clinically important difference in the incidence of severe hypertension between those who
 received amlodipine or aspirin.

34 Important outcomes

35 Placental abruption

One randomised controlled trial (n=39) provided very low quality evidence to show no
 clinically important difference in the occurrence of placental abruption between those who
 received amlodipine or aspirin.

1 Mode of birth (caesarean section)

- One randomised controlled trial (n=39) provided very low quality evidence to show no
 clinically important difference in the number of women giving birth by caesarean section
 between those who received amlodipine or aspirin.
- 5 Comparison 11. Aspirin versus no intervention
- 6 Outcomes for babies
- 7 Critical outcomes
- 8 Stillbirth and neonatal death
- Two randomised controlled trials (n=656) provided very low quality evidence to show no clinically important difference in the occurrence of stillbirth and neonatal death between those who received aspirin or no intervention.
- 12 Small for gestational age
- Four randomised controlled trials (n=1074) provided very low quality evidence to show no
 clinically important difference in the number of babies born small-for-gestational age
 between women who received aspirin or no intervention.
- 16 Important outcomes
- 17 Birth weight
- One randomised controlled trial (n=197) provided low quality evidence to show no
 clinically important difference in the birth weight of babies born to women who received aspirin or no intervention.
- 21 Gestational age
- One randomised controlled trial (n=197) provided moderate quality evidence to show that
 there was no clinically important difference in the gestational age at birth of babies born to
 women who received aspirin or no intervention.
- 25 Preterm birth <37 weeks
- Two randomised controlled trials and an individual participant data meta-analysis of a further 17 trials (n=3084) provided low quality evidence to show a clinically important reduction in the number of preterm births (<37 weeks) for women who received aspirin, as compared to those who received no intervention.
- 30 Preterm birth <34 weeks
- A meta-analysis of individual participant data from 17 RCTs (n=2518) provided low quality
 evidence to show no clinically important difference in the number of preterm births (<34 weeks) between those who received aspirin or no intervention.
- 34 Preterm birth <28 weeks
- A meta-analysis of individual participant data from 17 RCTs (n=2518) provided low quality
 evidence to show no clinically important difference in the number of preterm births (<28 weeks) between those who received aspirin or no intervention.
- 38 Admission to neonatal unit
- One randomised controlled trial (n=197) provided low quality evidence to show a clinically important reduction in the number of neonatal unit admissions for babies born to women who received aspirin, as compared to those who received no intervention.

1 Outcomes for women

2 Critical outcomes

4

5

6

3 Severe hypertension

- One randomised controlled trial (n=197) provided very low quality evidence to show no clinically important difference in the occurrence of worsening hypertension between those who received aspirin or no intervention.
- One randomised controlled trial (n=197) provided moderate quality evidence to show no clinically important difference in the diastolic blood pressure at 36 weeks' gestation between those who received aspirin or no intervention.

10 Important outcomes

11 Development of pre-eclampsia

 Two randomised controlled trials and a meta-analysis of individual participant data from 31 RCTs (n=3610) provided moderate quality evidence to show no clinically important difference in the development of pre-eclampsia between those who received aspirin or no intervention.

16 Spontaneous onset of labour

- One randomised controlled trial (n=197) provided low quality evidence to show no
 clinically important difference in the number of women who had a spontaneous onset of
 labour between those who received aspirin or no intervention.
- 20 See appendix E for Forest plots.

21 Recommendations

- 22 A1. Offer pregnant women with chronic hypertension advice on:
- weight management
- exercise

34

- healthy eating
- lowering the amount of salt in their diet
- 27 Provide advice in line with the NICE guideline on hypertension in adults: diagnosis and treatment.
- A2. Continue with existing antihypertensive treatment if safe in pregnancy, or switch to an alternative treatment unless:
- sustained systolic blood pressure is less than 110 mmHg, or
- sustained diastolic blood pressure is less than 70 mmHg, or
- the woman has symptomatic hypotension. [2019]
- A3. Offer antihypertensive treatment to pregnant women who have chronic hypertension and who are not already on treatment if they have:
- sustained diastolic blood pressure of 90 mmHg or higher, or
- sustained systolic blood pressure of 140 mmHg or higher.
- A4. When using medicines to treat hypertension, aim for a target blood pressure of 135/85 mmHg.

DRAFT FOR CONSULTATION Interventions for chronic hypertension

- 1 A5. Consider labetalol to treat chronic hypertension in pregnant women. Consider nifedipine^a
- for women in whom labetalol is not suitable, or methyldopa^b if both labetalol and nifedipine
- are not suitable). Base the choice on any pre-existing treatment, side-effect profiles, risks
- 4 (including fetal effects) and the woman's preference.
- 5 A6. Offer pregnant women with chronic hypertension aspirin 75 mg once daily from
- 6 12 weeks.

7 Research recommendations

- 8 RR1. In women who require treatment for chronic hypertension in pregnancy, what is the
- 9 effectiveness and safety of antihypertensive agents (compared in head-to-head trials) in
- 10 improving maternal and perinatal outcomes?

11

- 12 RR2. In women who require treatment for hypertension in pregnancy, what are the adverse
- 13 neonatal outcomes associated with maternal use of beta-blockers (or mixed alpha-beta
- 14 blockers)?

15 Why the committee made the recommendations

- 16 The committee agreed that pregnant woman with chronic hypertension should be offered
- 17 lifestyle advice similar to other adults with hypertension, and in line with the NICE guideline
- on hypertension in adults.
- 19 There was very little evidence available on treatment initiation thresholds for chronic
- 20 hypertension in pregnancy, so the committee based their recommendations on the values
- 21 specified in the recent Control of Hypertension in Pregnancy Study (CHIPS) and the NICE
- 22 guideline on hypertension in adults. There was evidence for target blood pressure levels from
- the large CHIPS trial, so the committee made recommendations based on this.
- 24 There was some very limited evidence of both benefits and harms for different
- antihypertensive medicines. However, there was not enough evidence to recommend one
- treatment over another. As labetalol, nifedipine and methyldopa, had been recommended in
- 27 the previous guideline (for gestational hypertension and pre-eclampsia), and these medicines
- had been used for many years in pregnancy, the committee agreed they should be preferred
- treatment options for chronic hypertension in pregnancy.. Labetalol is licensed for use in
- 30 pregnancy and so is the suggested as the first-line option, with nifedipine as the next
- 31 alternative, and methyldopa as the third option (as it may lead to more side-effects and be
- 32 the least effective option of the three).
- 33 There was some evidence for the benefits of aspirin in reducing preterm births and neonatal
- unit admissions so the committee retained the recommendation on aspirin from the previous
- guideline, but incorporated it into the section on the treatment of chronic hypertension in
- 36 pregnancy.
- 37 As currently there is a lack of evidence on the difference in outcomes between different
- antihypertensive medications, and concerns about possible adverse neonatal events from
- 39 beta blockers, the committee made 2 research recommendations on these topics.

^a Although this use is common in UK clinical practice, at the time of publication (June 2019), nifedipine did not have a UK marketing authorisation for this indication. The prescriber should follow relevant professional guidance, taking full responsibility for the decision. Informed consent should be obtained and documented. See the General Medical Council's Prescribing guidance: prescribing unlicensed medicines for further information.

b Although this use is common in UK clinical practice, at the time of publication (June 2019), methyldopa did not have a UK marketing authorisation for this indication. The prescriber should follow relevant professional guidance, taking full responsibility for the decision. Informed consent should be obtained and documented. See the General Medical Council's Prescribing guidance: prescribing unlicensed medicines for further information.

1 Impact of the recommendations on practice

- 2 Based on these recommendations, a clear blood pressure target should now be set for
- 3 women with chronic hypertension in pregnancy who need antihypertensive treatment to
- 4 improve consistency of treatment targets.
- 5 Starting treatment for hypertension and offering aspirin to women with chronic hypertension
- 6 who are pregnant are standard care so these recommendations are not expected to change
- 7 practice significantly.

8 The committee's discussion of the evidence

9 Interpreting the evidence

10 The outcomes that matter most

- 11 Treatment of chronic hypertension in pregnancy aims to control the mother's blood pressure
- without leading to any adverse effects on the baby. The committee therefore identified 3
- outcomes of critical importance to allow the balance of benefits and harms of interventions to
- be assessed. These were control of blood pressure (outcome for women) and perinatal
- mortality (including stillbirth and neonatal death) and small for gestational age (both
- 16 outcomes for babies).
- 17 The committee also identified 7 important outcomes for babies to provide further information
- on the potential harms to babies. These were birth weight, gestational age at birth, preterm
- birth (< 28 weeks, <34 weeks, <37 weeks), admission to a neonatal unit, cerebral palsy,
- 20 neurodevelopmental delay, and neurosensory impairment. Six further important outcomes for
- 21 women with chronic hypertension were identified, and these were superimposed pre-
- 22 eclampsia, HELLP, placental abruption, onset of labour, mode of birth, and maternal death.

23 The quality of the evidence

- 24 Eighteen articles were included in the review. The quality of the evidence was assessed with
- 25 the Cochrane Risk of Bias tool and ranged from moderate to very low. The main sources of
- 26 potential bias were: lack of information on the randomisation method used, unreported or
- 27 unclear concealment of allocation, and lack of blinding of participants and investigators.
- 28 The committee determined that there was sufficient evidence to allow them to make some
- 29 recommendations relating to treatment initiation thresholds and treatment targets. However,
- 30 there was not enough evidence to discriminate between different pharmacologic treatments,
- 31 therefore they made a research recommendation relating to the choice of pharmacologic
- agents. There was also concern (based on the committee's clinical knowledge and expertise)
- over the potential neonatal adverse outcomes with the use of beta-blockers in women with
- 34 hypertension, and so the committee made a research recommendation relating to this too.

35 Benefits and harms

- 36 The committee made an overarching recommendation on the advice that should be provided
- 37 to pregnant women with chronic hypertension, in accordance with existing NICE guidelines
- on the treatment of hypertension in adults. This guideline does not provide specific advice for
- 39 pregnant women, but the committee agreed that the principles of treatment and advice (such
- 40 as exercise and healthy diet) are similar.
- 41 No specific evidence was available that demonstrated the blood pressure at which treatment
- for chronic hypertension should be initiated, but the committee identified that in the CHIPS
- 43 study (Magee 2015) (which had identified that tight blood pressure control led to a reduced
- incidence of severe hypertension in women), the treatment threshold had been a diastolic
- 45 blood pressure of ≥90mmHg. There was no equivalent systolic blood pressure treatment

threshold in this study so the committee referred to the NICE guidelines on the treatment of hypertension in adults and used their treatment threshold of ≥140mmHg. Similarly, for the target blood pressure the committee adopted the CHIPS target of ≤85mmHg diastolic and the adult guideline target of ≤135mmHg systolic. There was some low guality evidence that a tighter control of blood pressure may slightly increase the number of babies who were small-for-gestational-age (but with no impact on need for high-level neonatal care or pregnancy loss). However, the committee noted that in the full CHIPS trial (including women with both chronic hypertension and gestational hypertension) no difference was seen in the number of babies who were born small for gestational age, after adjustment for baseline differences between the two groups of participants. Overall, the committee balanced the benefits and harms and made recommendations to adopt these treatment thresholds and treatment targets.

Chronic hypertension is associated with complications during pregnancy, including adverse maternal and neonatal outcomes. However, treatments such as antihypertensives and aspirin also carry potential risks such as side effects for the mother and the possibility of teratogenic effects. Clinicians continuing existing treatment or initiating treatments should inform women of these risks and benefits. There was evidence for beneficial effects on the mother's blood pressure with tight blood pressure control. There was no evidence of a benefit on placental abruption or preterm birth with any of the interventions, but some evidence for a reduction in stillbirths and increased gestational age at birth with some of the pharmacologic interventions. However, there was also some evidence for harm with interventions – a possible increase in small-for-gestational age babies with tight blood pressure control and atenolol. The committee weighed up the benefits and harms and, based on their clinical expertise as well, agreed that treatment with antihypertensive medication should be continued or initiated in pregnant women with chronic hypertension, in order to reduce the risk of serious complications such as severe hypertension, placental abruption or preterm birth.

The available evidence was not sufficient to recommend one antihypertensive medicine over another as it demonstrated no significant differences between labetalol, nifedipine and methyldopa. The only significant difference noted was a small increase in gestational age at delivery for infants of mothers treated with labetalol, as compared with nifedipine. However, the committee noted that this difference was not seen after adjustment for baseline differences in the treatment groups. When methyldopa was compared with no intervention or placebo, it showed that those who received the active intervention experienced a longer gestational age and fewer stillbirths. The committee discussed the fact that labetalol was licensed in pregnancy (after the 1st trimester) whereas other treatments are not, but that all three medicines had been used in pregnant women for many years with no reports of major adverse effects, had been recommended in the 2010 guideline for gestational hypertension and pre-eclampsia, and that it made sense for clinicians to use the same range of drugs to treat all types of hypertension. The committee therefore chose to recommend labetaolol as the first-line choice due to its licensed status, with nifedipine or methylodopa as alternative treatment options

Aspirin had been included as one of the interventions in the review and there was evidence to show that it reduced preterm birth (<37 weeks) and neonatal unit admission. The committee therefore chose to retain the recommendation from the previous guideline to use

46 aspirin from the second trimester of pregnancy (12 weeks).

Because of the lack of evidence on the effectiveness and safety of antihypertensives in pregnant women with chronic hypertension, the committee decided to repeat the research recommendation made in the previous version of the guideline, to determine the best agent to use. The committee agreed that as ethnicity has an impact on the choice of antihypertensives outside of pregnancy, this study should include an analysis by different

52 ethnicities.

DRAFT FOR CONSULTATION Interventions for chronic hypertension

- 1 Labetalol is approved for use in pregnancy, and atenolol had shown some efficacy for blood
- 2 pressure control but with very limited evidence and possibly some adverse effects. The
- 3 committee were aware from their own clinical experience and knowledge that these adverse
- 4 effects included hypoglycaemia, but as there is limited data for both of these medicines, the
 - committee also made a research recommendation to establish whether beta-blockers (and
- 6 mixed alpha-beta blockers) can be used safely in chronic hypertension in pregnancy.

7 Cost effectiveness and resource use

5

26

- 8 No relevant studies were identified in a systematic review of the economic evidence.
- 9 The committee considered that these recommendations would not lead to an increase in
- 10 resource use as they reflect standard practice for the majority of centres.

11 Other factors the committee took into account

- 12 The committee were aware of the findings from a recently updated Cochrane systematic
- 13 review and meta-analysis on antihypertensive treatment in pregnancy, which indicated that
- beta-blockers and calcium channel blockers were more effective than methyldopa at
- preventing severe hypertension. The Cochrane review included a mixed population of
- women with any hypertension during pregnancy and so did not meet the protocol criteria for
- inclusion in this evidence report (which included women with chronic hypertension only).
- However, the committee agreed that it would be appropriate to recommend methyldopa as
- the third-line option, after labetalol and nifedipine, based on the findings of the Cochrane
- 20 review and their experience of the side-effect profile of methyldopa.
- 21 The committee were also aware of 2 forthcoming studies which may provide further evidence
- in this area. The Chronic Hypertension and Pregnancy (CHAP) study will provide further
- 23 advice on treatment initiation thresholds (estimated completion date December 2019) and
- the When to Induce Labour to Limit risk in pregnancy hypertension (WILL) study is
- 25 investigating the optimal timing of birth.

1 References

2 Atallah 1996

- 3 Atallah AN, Collins R, Farrell B, Handoll H, Freitas A, Kinsui L, Fukushima O, Amorim M,
- 4 Eduardo R, Durante A, Vieira C. ECPPA: randomised trial of low dose aspirin for the
- 5 prevention of maternal and fetal complications in high risk pregnant women. British Journal of
- 6 Obstetrics and Gynaecology 1996;103(1):39-47.

7 **Askie 2007**

- 8 Askie LM, Duley L, Henderson-Smart DJ, Stewart LA. Antiplatelet agents for prevention of
- 9 pre-eclampsia: a meta-analysis of individual patient data. Lancet. 2007;369(9575):1791-8.

10 **Butters 1990**

- Butters L, Kennedy S, Rubin PC. Atenolol in essential hypertension during pregnancy. British
- 12 Medical Journal 1990;301(6752):587-9.

13 **Cockburn 1982**

- 14 Cockburn J, Ounsted M, Moar VA, Redman CW. Final report of study on hypertension during
- pregnancy: the effects of specific treatment on the growth and development of the children.
- 16 Lancet 1982;319(8273):647-9.

17 Hamed 2014

- Hamed HO, Alsheeha MA, Abu-Elhasan AM, Abd Elmoniem AE, Kamal MM. Pregnancy
- 19 outcomes of expectant management of stable mild to moderate chronic hypertension as
- 20 compared with planned delivery. International Journal of Gynecology & Obstetrics
- 21 2014;127(1):15-20.

22 Kasawara 2013

- 23 Kasawara KT, Burgos CS, do Nascimento SL, Ferreira NO, Surita FG, Pinto e Silva JL.
- 24 Maternal and perinatal outcomes of exercise in pregnant women with chronic hypertension
- 25 and/or previous preeclampsia: a randomized controlled trial. ISRN Obstetrics and
- 26 Gynecology 2013;doi:10.1155/2013/857047

27 Magee 2015

- Magee LA, von Dadelszen P, Rey E, Ross S, Asztalos E, Murphy KE, Menzies J, Sanchez J,
- 29 Singer J. Gafni A. Gruslin A. Less-tight versus tight control of hypertension in pregnancy.
- 30 New England Journal of Medicine 2015;372(5):407-17.

31 Moore 1982

- 32 Moore MP, Redman CW. The treatment of hypertension in pregnancy. Current Medical
- 33 Research and Opinion 1982;8(sup1):39-46.

34 Moore 2015

- 35 Moore GS, Allshouse AA, Post AL, Galan HL, Heyborne KD. Early initiation of low-dose
- 36 aspirin for reduction in preeclampsia risk in high-risk women: a secondary analysis of the
- 37 MFMU High-Risk Aspirin Study. Journal of Perinatology. 2015 May;35(5):328.

38 **Parazzini 1993**

- 39 Parazzini F, Benedetto C, Frusca T, Gregorini G, Bocciolone L, Marozio L, Romero M,
- Danesino V, De Gaetano G, Gastaldi A, Massobrio M. Low-dose aspirin in prevention and

- 1 treatment of intrauterine growth retardation and pregnancy-induced hypertension.
- 2 International Journal of Gynecology & Obstetrics. 1993;43(1):91-.

3 **Poon 2017**

- 4 Poon LC, Wright D, Rolnik DL, Syngelaki A, Delgado JL, Tsokaki T, Leipold G, Akolekar R,
- 5 Shearing S, De Stefani L, Jani JC. Aspirin for Evidence-Based Preeclampsia Prevention trial:
- 6 effect of aspirin in prevention of preterm preeclampsia in subgroups of women according to
- 7 their characteristics and medical and obstetrical history. American Journal of Obstetrics &
- 8 Gynecology 2017;217(5):585-e1.

9 Redman 1976

- 10 Redman CW, Beilin LJ, Bonnar J, Ounsted MK. Fetal outcome in trial of antihypertensive
- 11 treatment in pregnancy. Lancet 1976;308(7989):753-6.

12 **Sibai 1990**

- 13 Sibai BM, Mabie WC, Shamsa F, Villar MA, Anderson GD. A comparison of no medication
- 14 versus methyldopa or labetalol in chronic hypertension during pregnancy. American Journal
- of Obstetrics & Gynecology 1990;162(4):960-7.

16 van Vliet 2017

- 17 van Vliet EO, Askie LA, Mol BW, Oudijk MA. Antiplatelet agents and the prevention of
- spontaneous preterm birth: a systematic review and meta-analysis. Obstetrics & Gynecology.
- 19 2017;129(2):327-36.

20 Vigil-De Gracia 2014

- 21 Vigil-De Gracia P, Dominguez L, Solis A. Management of chronic hypertension during
- 22 pregnancy with furosemide, amlodipine or aspirin: a pilot clinical trial. The Journal of
- 23 Maternal-Fetal & Neonatal Medicine. 2014;27(13):1291-4.

24 Viinikka 1993

- Viinikka L, Hartikainen-Sorri AL, Lumme R, Hiilesmaa V, Ylikorkala O. Low dose aspirin in
- 26 hypertensive pregnant women: effect on pregnancy outcome and prostacyclin-thromboxane
- 27 balance in mother and newborn. British Journal of Obstetrics & Gynaecology 1993
- 28 100(9):809-15.

29 Webster 2017

- Webster LM, Myers JE, Nelson-Piercy C, Harding K, Cruickshank JK, Watt-Coote I, Khalil A,
- 31 Wiesender C, Seed PT, Chappell LC. Labetalol Versus Nifedipine as Antihypertensive
- 32 Treatment for Chronic Hypertension in Pregnancy: A Randomized Controlled Trial.
- 33 Hypertension 2017:HYPERTENSIONAHA-117.

34 Weitz 1987

- Weitz C, Khouzami V, Maxwell K, Johnson JW. Treatment of hypertension in pregnancy with
- 36 methyldopa: a randomized double blind study. International Journal of Gynecology &
- 37 Obstetrics 1987;25(1):35-40.

38

Appendices

2 Appendix A – Review protocol

3 **Table 3: Review protocol**

Field (based on PRISMA-P)	Content
Key area in the scope	Management of pregnancy with chronic hypertension
Draft review question from the previous guideline	What interventions for chronic hypertension are effective at improving outcomes for women and infants?
Actual review question	What interventions for chronic hypertension are effective at improving outcomes for women and infants?
Type of review question	Intervention
Objective of the review	To update the recommendations in the previous guideline (CG107) for the treatment of pregnant women who have chronic hypertension – surveillance has indicated that the CHIPS study may have changed treatment targets (rec 1.2.3.1)
Eligibility criteria – population/disease/condition/issue/domain	Pregnant women with chronic hypertension. This population includes women with: • Essential (primary) hypertension • Secondary hypertension e.g. secondary to chronic kidney disease, diabetes.
Eligibility criteria – intervention(s)/exposure(s)/prognostic factor(s)	 Centrally acting α2-Adrenoceptor Agonists

Field (based on PRISMA-P)	Content
	 Beta blockers/mixed alpha beta blockers Calcium (Ca2+) channel blockers Diuretics ACE inhibitors Acetylsalicylic acid (aspirin) Elective (planned) delivery versus expectant management Tight management (e.g. target = 85mmHg) Less tight management (e.g. target = 100 mmHg) Automated monitoring of blood pressure (BP) Ambulatory/self-monitoring of blood pressure Exercise Dietary interventions Dietary salt reduction
Eligibility criteria – comparator(s)/control or reference (gold) standard	 No intervention Placebo Each other of the interventions outlined above Combinations of the interventions outlined above
Outcomes and prioritisation	Outcomes for babies: Critical outcomes: Perinatal mortality Stillbirth (include if reported as part of perinatal mortality) Neonatal death up to 7 days (include if reported as part of perinatal mortality) Small-for-gestational-age (BW<10th centile)

Field (based on PRISMA-P)	Content
	Important outcomes:
	Birth weight
	Gestational age at delivery
	Preterm birth (<28 weeks, <34 weeks, <37 weeks)
	Admission to neonatal unit
	Neurodevelopmental outcome
	 Cerebral palsy (dichotomous outcome, reported as present/absent, not severity of condition)
	 Neurodevelopmental delay (dichotomous outcome, not continuous outcomes such as mean change in score):
	 Severe (score of >2SD below normal on validated assessment scales, or Bayley's assessment scale of mental development index [MDI] or psychomotor developmental index [PDI] <70, or complete inability to assign score due to CP or severe cognitive delay)
	 Moderate (Score of 1-2 SD below normal on validated assessment scales, or Bayley's assessment scale MDI or PDI 70-84)
	 Neurosensory impairment (dichotomous outcome, present or absent, not severity of condition)
	- Severe hearing impairment (e.g. deaf)
	- Severe visual impairment (e.g. blind)
	Outcomes for women:
	Critical outcome:
	Blood pressure control
	∘ Severe hypertension
	Important outcomes:

Field (based on PRISMA-P)	Content
	 Superimposed pre-eclampsia including eclampsia and HELLP (haemolysis, elevated liver enzymes, low platelets) Placental abruption Onset of labour Mode of birth Maternal death
Eligibility criteria – study design	 Only published full text papers in English language Systematic reviews of RCTs RCTs Comparative cohort studies (only if RCTs unavailable or limited data to inform decision making) Conference abstracts of RCTs will only be considered if no evidence is available from full published RCTs and are recent (i.e., in the last 2 years-authors will be contacted for further information)
Exclusion criteria	• NA
Proposed stratified, sensitivity/sub-group analysis, or meta-regression	Stratify for mild/mod/severe hypertension Stratify for black ethnic group Stratify by the following types of interventions:

Field (based on PRISMA-P)	Content
	 - Amlodipine - Nicardipine - Nifedipine - Diuretics - Furosemide - Thiazides - ACE inhibitors - Enalapril - Captopril - ARB Sub-groups in case of heterogeneity for primary and secondary hypertension Sub-groups in case of heterogeneity for individual drugs
Selection process – duplicate screening/selection/analysis	Duplicate screening/selection/analysis will not be undertaken for this review as this question was not prioritised for it. Included and excluded studies will be cross checked with the committee and with published systematic reviews when available.
Data management (software)	If pairwise meta-analyses are undertaken, they will be performed using Cochrane Review Manager (RevMan5). 'GRADE' will be used to assess the quality of evidence for each outcome. STAR will be used for bibliographies/citations, text mining, and study sifting, data extraction and quality assessment/critical appraisal.
Information sources – databases and dates	Sources to be searched: Medline, Medline In-Process, CCTR, CDSR, DARE, HTA and Embase.

Field (based on PRISMA-P)	Content
	 Limits (e.g. date, study design): Study design limited to Systematic Reviews, RCTs and Comparative Cohort Studies. Apply standard animal/non-English language filters. No date limit. Supplementary search techniques: No supplementary search techniques were used. Key papers (from surveillance report): Magee LA, von Dadelszen P, Rey E, Ross S, Asztalos E, Murphy KE, Menzies J, Sanchez J, Singer J, Gafni A, Gruslin A. Less-tight versus tight control of hypertension in pregnancy. New England Journal of Medicine. 2015 Jan 29;372(5):407-17. (CHIPS study). Brown M, Roberts L, Mackenzie C, Mangos G, Davis G. A Prospective Randomized Study Of Automated Versus Mercury Blood Pressure Recordings In Hypertensive Pregnancy (tram Study). Nephrology. 2008 Sep 1;13:A129. Webster, Louise M., et al. "Impact of Antihypertensive Treatment on Maternal and Perinatal Outcomes in Pregnancy Complicated by Chronic Hypertension: A Systematic Review and Meta-Analysis." Journal of the American Heart Association 6.5 (2017): e005526. See appendix B for full strategies.
Identify if an update	This is an update. Studies meeting the current protocol criteria and
	previously included in the 2010 guideline (CG107) will be included in this update.
Author contacts	Developer: National Guideline Alliance NGA-enquiries@RCOG.org.uk

Field (based on PRISMA-P)	Content
Highlight if amendment to previous protocol	New items added in this protocol: New interventions were integrated to reflect those highlighted by the surveillance summary. These were: timing of delivery, tight versus less tight control, monitoring of blood pressure and exercise. New outcomes: neonatal death up to 7 days, neurodevelopmental outcomes Items removed from the previous protocol: Removed from the interventions: thiazide, dypiridamole, rest and bed rest were deleted. The population, comparisons and outcomes are the same as in the 2010 protocol for this review question.
Search strategy – for one database	For details please see appendix B
Data collection process – forms/duplicate	Studies included in the previous guideline (CG107) that meet the inclusion criteria of this protocol will be re-extracted in a standardised evidence table and published as appendix D (clinical evidence tables) or H (economic evidence tables).
Data items – define all variables to be collected	For clinical evidence tables (appendix D), the following data items will be collected: full reference, study ID, type of study, objective country/ies where the study was carried out, inclusion criteria, exclusion criteria, methods, results and limitations.

Field (based on PRISMA-P)	Content
Methods for assessing bias at outcome/study level	Appraisal of methodological quality: The methodological quality of each study will be assessed using an appropriate checklist: Systematic review and Meta-analyses – ROBIS Cochrane risk of bias tool for randomised studies Randomised controlled trials – Cochrane Risk of Bias tool For details please see section 6.2 of Developing NICE guidelines: the manual The risk of bias across all available evidence will evaluated for each outcome using an adaptation of the 'Grading of Recommendations Assessment, Development and Evaluation (GRADE) toolbox' developed by the international GRADE working group http://www.gradeworkinggroup.org/. Studies included in the previous guideline (CG107) that meet the inclusion criteria of this protocol will be assessed with the above mentioned checklists (as appropriate) and outcomes will be evaluated using GRADE.
Criteria for quantitative synthesis	For details please see section 6.4 of Developing NICE guidelines: the manual

Field (based on PRISMA-P)	Content
Methods for quantitative analysis – combining studies and exploring (in)consistency	Meta-analysis will be conducted where appropriate using Review Manager. Minimum important differences: Default values will be used of: 0.8 and 1.25 for dichotomous outcomes; 0.5 times SD for continuous outcomes, unless more appropriate values are identified by the guideline committee or in the literature. Double sifting, data extraction and methodological quality assessment: Sifting, data extraction, appraisal of methodological quality and GRADE assessment will be performed by the systematic reviewer. Quality control will be performed by the senior systematic reviewer. Dual quality assessment and data extraction will not be performed. How the evidence included in the previous guideline will be incorporated with the new evidence: Studies meeting the current protocol criteria and previously included in the 2010 guideline (CG107) will be included in this update. The methods for quantitative analysis –combining studies and exploring (in) consistency- will be the same as for the new evidence (see above).
Meta-bias assessment – publication bias, selective reporting bias	For details please see section 6.2 of Developing NICE guidelines: the manual.
Confidence in cumulative evidence	For details please see sections 6.4 and 9.1 of Developing NICE guidelines: the manual
Rationale/context – what is known	For details please see the introduction to the evidence review.

Field (based on PRISMA-P)	Content
Describe contributions of authors and guarantor	A multidisciplinary committee developed the guideline. The committee was convened by the National Guideline Alliance and chaired by Sarah Fishburn in line with section 3 of Developing NICE guidelines: the manual. Staff from the National Guideline Alliance undertook systematic literature searches, appraised the evidence, conducted meta-analysis and cost-effectiveness analysis where appropriate, and drafted the guideline in collaboration with the committee. For details please see the methods chapter of the full guideline.
Sources of funding/support	The National Guideline Alliance is funded by NICE and hosted by the Royal College of Obstetricians and Gynaecologists
Name of sponsor	The National Guideline Alliance is funded by NICE and hosted by the Royal College of Obstetricians and Gynaecologists
Roles of sponsor	NICE funds the National Guideline Alliance to develop guidelines for the NHS in England.
PROSPERO registration number	Not registered with PROSPERO

Appendix B – Literature search strategies

Databases: Medline; Medline EPub Ahead of Print; and Medline In-Process & Other Non-Indexed Citations

	riast search: 19/02/18
#	Searches
1	META-ANALYSIS/
2	META-ANALYSIS AS TOPIC/
3	(meta analy* or metanaly* or metaanaly*).ti,ab.
4	((systematic* or evidence*) adj2 (review* or overview*)).ti,ab.
5	(reference list* or bibliograph* or hand search* or manual search* or relevant journals).ab.
6	(search strategy or search criteria or systematic search or study selection or data extraction) ab.
7	(search* adj4 literature).ab.
8	(medline or pubmed or cochrane or embase or psychlit or psychinfo or psycinfo or cinahl or science citation index or bids or cancerlit).ab.
9	cochrane.jw.
10	or/1-9
11	randomized controlled trial.pt.
12	controlled clinical trial.pt.
13	pragmatic clinical trial.pt.
14	randomi#ed.ab.
15	placebo.ab.
16	randomly.ab.
17	CLINICÁL TRIALS AS TOPIC/
18	trial.ti.
19	or/11-18
20	COHORT STUDIES/
21	(cohort adj3 (study or studies)).ti,ab.
22	(Cohort adj3 analy\$),ti,ab.
23	FOLLOW-UP STUDIES/
24	(Follow\$ up adj3 (study or studies)).ti,ab.
25	LONGITUDINAL STUDIES/
26	longitudinal\$.ti,ab.
27	PROSPECTIVE STUDIES/
28	prospective\$.ti,ab.
29	RETROSPECTIVE STUDIES/
30	retrospective\$.ti,ab.
31	OBSERVATIONAL STUDY/
32	observational\$.ti,ab.
33	or/20-32
34	HYPERTENSION, PREGNANCY-INDUCED/
35	PREGNANCY/ and HYPERTENSION/
36	PRE-ECLAMPSIA/
37	HELLP SYNDROME/
38	((pregnan\$ or gestation\$) adj5 hypertensi\$).ti.
39	preeclamp\$.ti,ab.
40	pre eclamp\$.ti,ab.
41	HELLP.ti,ab.
42	tox?emi\$.ti.ab.
43	or/34-42
	exp ADRENERGIC ALPHA-2 RECEPTOR AGONISTS/
44	
45	(alpha\$ adj3 Agonist?).mp.
46	(Brimonidine Tartrate or Clonidine or exmedetomidine or Guanabenz or Guanfacine or Medetomidine or Methyldopa or Xylazine).mp.
47	exp ADRENERGIC BETA-ANTAGONISTS/
48	(Adrenergic beta\$ adj3 Antagonist?).mp.
49	Beta blocker?.mp.
50	(mixed adj3 blocker?).ti,ab.

#	Searches
51	(Alprenolol or Bunolol or Bupranolol or Carteolol or Dihydroalprenolol or Iodocyanopindolol or Labetalol or
	Levobunolol or Metipranolol or Nadolol or Oxprenolol or Penbutolol or Pindolol or Propranolol or Sotalol or Timolol or Acebutolol or Atenolol or Betaxolol or Bisoprolol or Celiprolol or Metoprolol or Practolol or Butoxamine).mp.
52	exp CALCIUM CHANNEL BLOCKERS/
53	(calcium channel adj3 (blocker? or antagonist?)).ti,ab.
54	(Amlodipine or Amrinone or Bencyclane or Bepridil or Cinnarizine or Conotoxin? or Diltiazem or Felodipine or
	Fendiline or Flunarizine or Gallopamil or Isradipine or Lidoflazine or Mibefradil or Nicardipine or Nifedipine or Nimodipine or Nisoldipine or Nitrendipine or Perhexiline or Pregabalin or Prenylamine or Risedronate Sodium or Tiapamil Hydrochloride or Verapamil or omega-Agatoxin IVA or omega-Conotoxin?) mp.
55	Magnesium Sulfate.ti.
56	Magnesium Sulfate.ab. /freq=2
57	DIURETICS/
58	diuretic?.ti,ab.
59	(Acetazolamide or Amiloride or Bendroflumethiazide or Bumetanide or Chlorothiazide or Chlorthalidone or Clopamide or Cyclopenthiazide or Ethacrynic Acid or Ethoxzolamide or Furosemide or Hydrochlorothiazide or Hydroflumethiazide or Indapamide or Mefruside or Methazolamide or Methyclothiazide or Metolazone or Muzolimine or Polythiazide or Potassium Citrate or Spironolactone or Ticrynafen or Triamterene or Trichlormethiazide or Xipamide or Isosorbide or Mannitol or Canrenoic Acid or Canrenone).mp.
60	exp ANGIOTENSIN-CONVERTING ENZYME INHIBITORS/
61	(angiotensin converting enzyme adj3 (antagonist? or inhibitor?)).ti,ab.
62	(ACE adj3 (antagonist? or inhibitor?)).ti,ab.
63	(Captopril or Cilazapril or Enalapril or Enalaprilat or Fosinopril or Lisinopril or Perindopril or Ramipril or Teprotide).mp
64	ASPIRIN/
65	(acetylsalicylic acid or aspirin?).ti.
66	(acetylsalicylic acid or aspirin?).ab. /freq=2
67	((elect\$ or plan\$) adj3 deliver\$).ti,ab.
68	(expect\$ adj3 manag\$).ti,ab.
69	(tight\$ adj3 (manag\$ or control\$)).ti,ab.
70	BLOOD PRESSURE DETERMINATION/
71	BLOOD PRESSURE MONITORING, AMBULATORY/
72	((Automat\$ or ambulatory or self\$) adj3 blood pressure?).ti,ab.
73	exp EXERCISE/
74	(exercis\$ or physical\$ activ\$ or swim\$ or cycl\$ or sport? or run\$ or jog\$ or walk\$ or stair climb\$ or gym\$ or resistance train\$ or yoga or pilates).ti.
75	(exercis\$ or physical\$ activ\$ or swim\$ or cycl\$ or sport? or run\$ or jog\$ or walk\$ or stair climb\$ or gym\$ or resistance train\$ or yoga or pilates).ab. /freq=2
76	exp DIET/
77	diet\$.ti.
78	diet\$.ab. /freq=2
79	(calor\$ adj3 restrict\$).ti,ab.
80	((portion? or serving) adj3 size?).ti,ab.
81	((low\$ or restrict\$) adj3 (salt or sodium)).ti,ab.
82	or/44-81
83	43 and 82
84	limit 83 to english language
85	LETTER/
86	EDITORIAL/
87	NEWS/
88	exp HISTORICAL ARTICLE/
89	ANECDOTES AS TOPIC/
90	COMMENT/
91	CASE REPORT/
92	(letter or comment*).ti.
93	or/85-92
94	RANDOMIZED CONTROLLED TRIAL/ or random*.ti,ab.
95	93 not 94
96	ANIMALS/ not HUMANS/
97	exp ANIMALS, LABORATORY/
98	exp ANIMAL EXPERIMENTATION/
99	exp MODELS, ANIMAL/
100	exp RODENTIA/

#	Searches
102	or/95-101
103	84 not 102
104	10 and 103
105	19 and 103
106	33 and 103
107	or/104-106

Database: Embase; and Embase Classic

	Tiast search: 19/02/18
#	Searches
1	SYSTEMATIC REVIEW/
2	META-ANALYSIS/
3	(meta analy* or metanaly* or metaanaly*).ti,ab.
4	((systematic or evidence) adj2 (review* or overview*)).ti,ab.
5	(reference list* or bibliograph* or hand search* or manual search* or relevant journals).ab.
6	(search strategy or search criteria or systematic search or study selection or data extraction).ab.
7	(search* adj4 literature).ab.
8	(medline or pubmed or cochrane or embase or psychlit or psychinfo or psycinfo or cinahl or science citation index or bids or cancerlit).ab.
9	((pool* or combined) adj2 (data or trials or studies or results)).ab.
10	cochrane.jw.
11	or/1-10
12	random*.ti,ab.
13	factorial*.ti,ab.
14	(crossover* or cross over*).ti,ab.
15	((doubl* or singl*) adj blind*).ti,ab.
16	(assign* or allocat* or volunteer* or placebo*).ti,ab.
17	CROSSOVER PROCEDURE/
18	SINGLE BLIND PROCEDURE/
19	RANDOMIZED CONTROLLED TRIAL/
20	DOUBLE BLIND PROCEDURE/
21	or/12-20
22	COHORT ANALYSIS/
23	(cohort adj3 (study or studies)).ti,ab.
24	(Cohort adj3 analy\$).ti,ab.
25	FOLLOW UP/
26	(Follow\$ up adj3 (study or studies)).ti,ab.
27	LONGITUDINAL STUDY/
28	longitudinal\$.ti,ab.
29	PROSPECTIVE STUDY/
30	prospective\$.ti,ab.
31	RETROSPECTIVE STUDY/
32	retrospective\$.ti,ab.
33	OBSERVATIONAL STUDY/
34	observational\$.ti,ab.
35	0r/22-34
36	MATERNAL HYPERTENSION/
37	PREGNANCY/ and HYPERTENSION/
38	PREECLAMPSIA/
39	HELLP SYNDROME/
40	((pregnan\$ or gestation\$) adj5 hypertensi\$).ti.
41	preeclamp\$.ti,ab.
42	pre eclamp\$.ti,ab.
43	HELLP.ti,ab.
44	tox?emi\$.ti,ab.
45	or/36-44
46	exp *ALPHA 2 ADRENERGIC RECEPTOR STIMULATING AGENT/
47	(alpha\$ adj3 Agonist?).mp.

#	Searches
48	(Brimonidine Tartrate or Clonidine or exmedetomidine or Guanabenz or Guanfacine or Medetomidine or Methyldopa
	or Xylazine).mp.
49	exp *BETA ADRENERGIC RECEPTOR BLOCKING AGENT/
50	(adrenergic adj3 beta adj3 antagonist?).ti,ab.
51	Beta blocker?.mp.
52	(mixed adj3 blocker?).ti,ab.
53	(Alprenolol or Bunolol or Bupranolol or Carteolol or Dihydroalprenolol or Iodocyanopindolol or Labetalol or Levobunolol or Metipranolol or Nadolol or Oxprenolol or Penbutolol or Pindolol or Propranolol or Sotalol or Timolol or Acebutolol or Atenolol or Betaxolol or Bisoprolol or Celiprolol or Metoprolol or Practolol or Butoxamine).mp.
54	exp *CALCIUM CHANNEL BLOCKING AGENT/
55	(calcium channel adj3 (blocker? or antagonist?)).ti,ab.
56	(Amlodipine or Amrinone or Bencyclane or Bepridil or Cinnarizine or Conotoxin? or Diltiazem or Felodipine or Fendiline or Flunarizine or Gallopamil or Isradipine or Lidoflazine or Mibefradil or Nicardipine or Nifedipine or Nimodipine or Nisoldipine or Nitrendipine or Perhexiline or Pregabalin or Prenylamine or Risedronate Sodium or Tiapamil Hydrochloride or Verapamil or omega-Agatoxin IVA or omega-Conotoxin?).mp.
57	Magnesium Sulfate.ti.
58	Magnesium Sulfate.ab. /freq=2
59	exp *DIURETIC AGENT/
60	diuretic?.ti,ab.
61	(Acetazolamide or Amiloride or Bendroflumethiazide or Bumetanide or Chlorothiazide or Chlorthalidone or Clopamide or Cyclopenthiazide or Ethacrynic Acid or Ethoxzolamide or Furosemide or Hydrochlorothiazide or Hydroflumethiazide or Indapamide or Mefruside or Methazolamide or Methyclothiazide or Metolazone or Muzolimine or Polythiazide or Potassium Citrate or Spironolactone or Ticrynafen or Triamterene or Trichlormethiazide or Xipamide or Isosorbide or Mannitol or Canrenoic Acid or Canrenone).mp.
62	exp *DIPEPTIDYL CARBOXYPEPTIDASE INHIBITOR/
63	(angiotensin converting enzyme adj3 (antagonist? or inhibitor?)).ti,ab.
64	(ACE adj3 (antagonist? or inhibitor?)).ti,ab.
65	(Captopril or Cilazapril or Enalapril or Enalaprilat or Fosinopril or Lisinopril or Perindopril or Ramipril or Teprotide).mp.
66	*ACETYLSALICYLIC ACID/
67	(acetylsalicylic acid or aspirin?).ti.
68	(acetylsalicylic acid or aspirin?).ab. /freq=2
69	((elect\$ or plan\$) adj3 deliver\$).ti,ab.
70	(expect\$ adj3 manag\$).ti,ab.
71	(tight\$ adj3 (manag\$ or control\$)).ti,ab.
72	*BLOOD PRESSURE MEASUREMENT/
73	*BLOOD PRESSURE MONITORING/
74	((Automat\$ or ambulatory or self\$) adj3 blood pressure?).ti,ab.
75	exp *EXERCISE/
76	(exercis\$ or physical\$ activ\$ or swim\$ or cycl\$ or sport? or run\$ or jog\$ or walk\$ or stair climb\$ or gym\$ or resistance train\$ or yoga or pilates).ti.
77	(exercis\$ or physical\$ activ\$ or swim\$ or cycl\$ or sport? or run\$ or jog\$ or walk\$ or stair climb\$ or gym\$ or resistance train\$ or yoga or pilates).ab. /freq=2
78	exp *DIET/
79	diet\$.ti.
80	diet\$.ab. /freq=2
81	(calor\$ adj3 restrict\$).ti,ab.
82	((portion? or serving) adj3 size?).ti,ab.
83	*SODIUM RESTRICTION/
84	((low\$ or restrict\$) adj3 (salt or sodium)).ti,ab.
85	or/46-84
86	45 and 85
87	limit 86 to english language
88	letter.pt. or LETTER/
89	note.pt.
90	editorial.pt.
91	CASE REPORT/ or CASE STUDY/
92	(letter or comment*).ti.
93	or/88-92
94	RANDOMIZED CONTROLLED TRIAL/ or random*.ti,ab.
95	93 not 94
96 97	ANIMAL/ not HUMAN/ NONHUMAN/

#	Searches
98	exp ANIMAL EXPERIMENT/
99	exp EXPERIMENTAL ANIMAL/
100	ANIMAL MODEL/
101	exp RODENT/
102	(rat or rats or mouse or mice).ti.
103	or/95-102
104	87 not 103
105	11 and 104
106	21 and 104
107	35 and 104
108	or/105-107

Databases: Cochrane Central Register of Controlled Trials; Cochrane Database of Systematic Reviews; Database of Abstracts of Reviews of Effects; and Health Technology Assessment

Jate C	f last search: 19/02/18
#	Searches
1	MeSH descriptor: [HYPERTENSION, PREGNANCY-INDUCED] this term only
2	MeSH descriptor: [PREGNANCY] this term only
3	MeSH descriptor: [HYPERTENSION] this term only
4	#2 and #3
5	MeSH descriptor: [PRE-ECLAMPSIA] this term only
6	MeSH descriptor: [HELLP SYNDROME] this term only
7	((pregnan* or gestation*) near/5 hypertensi*):ti
8	preeclamp*:ti,ab
9	pre eclamp*:ti,ab
10	HELLP:ti,ab
11	tox?emi*:ti,ab
12	#1 or #4 or #5 or #6 or #7 or #8 or #9 or #10 or #11
13	MeSH descriptor: [ADRENERGIC ALPHA-2 RECEPTOR AGONISTS] 2 tree(s) exploded
14	(alpha* near/3 Agonist?):ti,ab
15	(Brimonidine Tartrate or Clonidine or exmedetomidine or Guanabenz or Guanfacine or Medetomidine or Methyldopa or Xylazine):ti,ab
16	MeSH descriptor: [ADRENERGIC BETA-ANTAGONISTS] 2 tree(s) exploded
17	(Adrenergic beta* near/3 Antagonist?):ti,ab
18	Beta blocker?:ti,ab
19	(mixed near/3 blocker?):ti,ab
20	(Alprenolol or Bunolol or Bupranolol or Carteolol or Dihydroalprenolol or Iodocyanopindolol or Labetalol or Levobunolol or Metipranolol or Nadolol or Oxprenolol or Penbutolol or Pindolol or Propranolol or Sotalol or Timolol or Acebutolol or Atenolol or Betaxolol or Bisoprolol or Celiprolol or Metoprolol or Practolol or Butoxamine):ti,ab
21	MeSH descriptor: [CALCIUM CHANNEL BLOCKERS] 2 tree(s) exploded
22	(calcium channel near/3 (blocker? or antagonist?)):ti,ab
23	(Amlodipine or Amrinone or Bencyclane or Bepridil or Cinnarizine or Conotoxin? or Diltiazem or Felodipine or Fendiline or Flunarizine or Gallopamil or Isradipine or Lidoflazine or Mibefradil or Nicardipine or Nifedipine or Nimodipine or Nisoldipine or Nitrendipine or Perhexiline or Pregabalin or Prenylamine or Risedronate Sodium or Tiapamil Hydrochloride or Verapamil or omega-Agatoxin IVA or omega-Conotoxin?):ti,ab
24	Magnesium Sulfate:ti
25	MeSH descriptor: [DIURETICS] this term only
26	diuretic?:ti,ab
27	(Acetazolamide or Amiloride or Bendroflumethiazide or Bumetanide or Chlorothiazide or Chlorothalidone or Clopamide or Cyclopenthiazide or Ethacrynic Acid or Ethoxzolamide or Furosemide or Hydrochlorothiazide or Hydroflumethiazide or Indapamide or Mefruside or Methazolamide or Methyclothiazide or Metolazone or Muzolimine or Polythiazide or Potassium Citrate or Spironolactone or Ticrynafen or Triamterene or Trichlormethiazide or Xipamide or Isosorbide or Mannitol or Canrenoic Acid or Canrenone):ti,ab
28	MeSH descriptor: [ANGIOTENSIN-CONVERTING ENZYME INHIBITORS] 1 tree(s) exploded
29	(angiotensin converting enzyme near/3 (antagonist? or inhibitor?)):ti,ab
30	(ACE near/3 (antagonist? or inhibitor?)):ti,ab
31	(Captopril or Cilazapril or Enalapril or Enalaprilat or Fosinopril or Lisinopril or Perindopril or Ramipril or Teprotide):ti,ab

#	Searches
32	MeSH descriptor: [ASPIRIN] this term only
33	(acetylsalicylic acid or aspirin?):ti
34	((elect* or plan*) near/3 deliver*):ti,ab
35	(expect* near/3 manag*):ti,ab
36	(tight* near/3 (manag* or control*)):ti,ab
37	MeSH descriptor: [BLOOD PRESSURE DETERMINATION] this term only
38	MeSH descriptor: [BLOOD PRESSURE MONITORING, AMBULATORY] this term only
39	((Automat* or ambulatory or self*) near/3 blood pressure?):ti,ab
40	MeSH descriptor: [EXERCISE] 2 tree(s) exploded
41	exercis*:ti
42	(physical* activ* or swim* or cycl* or sport? or run* or jog* or walk* or stair climb* or gym* or resistance train* or yoga or pilates):ti,ab
43	MeSH descriptor: [DIET] 1 tree(s) exploded
44	diet*:ti
45	(calor* near/3 restrict*):ti,ab
46	((portion? or serving) near/3 size?):ti,ab
47	((low* or restrict*) near/3 (salt or sodium)):ti,ab
48	#13 or #14 or #15 or #16 or #17 or #18 or #19 or #20 or #21 or #22 or #23 or #24 or #25 or #26 or #27 or #28 or #29 or #30 or #31 or #32 or #33 or #34 or #35 or #36 or #37 or #38 or #39 or #40 or #41 or #42 or #43 or #44 or #45 or #46 or #47
49	#12 and #48

Health economics search strategies

Databases: Medline; Medline EPub Ahead of Print; and Medline In-Process & Other Non-Indexed Citations

#	Searches
1	ECONOMICS/
2	VALUE OF LIFE/
3	exp "COSTS AND COST ANALYSIS"/
4	exp ECONOMICS. HOSPITAL/
5	exp ECONOMICS, MEDICAL/
6	exp RESOURCE ALLOCATION/
7	ECONOMICS, NURSING/
8	ECONOMICS, PHARMACEUTICAL/
9	exp "FEES AND CHARGES"/
10	exp BUDGETS/
11	budget*.ti,ab.
12	cost*.ti,ab.
13	(economic* or pharmaco?economic*).ti,ab.
14	(price* or pricing*).ti,ab.
15	(financ* or fee or fees or expenditure* or saving*).ti,ab.
16	(value adj2 (money or monetary)).ti,ab.
17	resourc* allocat*.ti,ab.
18	(fund or funds or funding* or funded).ti,ab.
19	(ration or rations or rationing* or rationed).ti,ab.
20	ec.fs.
21	or/1-20
22	HYPERTENSION, PREGNANCY-INDUCED/
23	PREGNANCY/ and HYPERTENSION/
24	PRE-ECLAMPSIA/
25	HELLP SYNDROME/
26	((pregnan\$ or gestation\$) adj5 hypertensi\$).ti.
27	preeclamp\$.ti,ab.
28	pre eclamp\$.ti,ab.
29	HELLP.ti,ab.

#	Searches
30	tox?emi\$.ti.ab.
31	0r/22-30
32	exp ADRENERGIC ALPHA-2 RECEPTOR AGONISTS/
33	(alpha\$ adj3 Agonist?).mp.
34	(Brimonidine Tartrate or Clonidine or exmedetomidine or Guanabenz or Guanfacine or Medetomidine or Methyldopa or
	Xylazine).mp.
35	exp ADRENERGIC BETA-ANTAGONISTS/
36	(Adrenergic beta\$ adj3 Antagonist?).mp.
37	Beta blocker?.mp.
38	(mixed adj3 blocker?).ti,ab.
39	(Alprenolol or Bunolol or Bupranolol or Carteolol or Dihydroalprenolol or Iodocyanopindolol or Labetalol or Levobunolol or Metipranolol or Nadolol or Oxprenolol or Penbutolol or Pindolol or Propranolol or Sotalol or Timolol or Acebutolol or Atenolol or Betaxolol or Bisoprolol or Celiprolol or Metoprolol or Practolol or Butoxamine).mp.
40	exp CALCIUM CHANNEL BLOCKERS/
41	(calcium channel adj3 (blocker? or antagonist?)).ti,ab.
42	(Amlodipine or Amrinone or Bencyclane or Bepridil or Cinnarizine or Conotoxin? or Diltiazem or Felodipine or Fendiline or Flunarizine or Gallopamil or Isradipine or Lidoflazine or Mibefradil or Nicardipine or Nifedipine or Nimodipine or Nisoldipine or Nitrendipine or Perhexiline or Pregabalin or Prenylamine or Risedronate Sodium or Tiapamil Hydrochloride or Verapamil or omega-Agatoxin IVA or omega-Conotoxin?).mp.
43	Magnesium Sulfate.ti.
44	Magnesium Sulfate.ab. /freq=2
45	DIURETICS/
46	diuretic?.ti,ab.
47	(Acetazolamide or Amiloride or Bendroflumethiazide or Bumetanide or Chlorothiazide or Chlorothalidone or Clopamide or Cyclopenthiazide or Ethacrynic Acid or Ethoxzolamide or Furosemide or Hydrochlorothiazide or Hydroflumethiazide or Indapamide or Mefruside or Methazolamide or Methyclothiazide or Metolazone or Muzolimine or Polythiazide or Potassium Citrate or Spironolactone or Ticrynafen or Triamterene or Trichlormethiazide or Xipamide or Isosorbide or Mannitol or Canrenoic Acid or Canrenone).mp.
48	exp ANGIOTENSIN-CONVERTING ENZYME INHIBITORS/
49	(angiotensin converting enzyme adj3 (antagonist? or inhibitor?)).ti,ab.
50	(ACE adj3 (antagonist? or inhibitor?)).ti,ab.
51	(Captopril or Cilazapril or Enalapril or Enalaprilat or Fosinopril or Lisinopril or Perindopril or Ramipril or Teprotide).mp.
52	ASPIRIN/
53	(acetylsalicylic acid or aspirin?).ti.
54	(acetylsalicylic acid or aspirin?).ab. /freq=2
55 56	((elect\$ or plan\$) adj3 deliver\$).ti,ab. (expect\$ adj3 manaq\$).ti,ab.
57	(tight\$ adj3 (manag\$ or control\$)).ti,ab.
58	BLOOD PRESSURE DETERMINATION/
59	BLOOD PRESSURE MONITORING, AMBULATORY/
60	((Automat\$ or ambulatory or self\$) adj3 blood pressure?).ti,ab.
61	exp EXERCISE/
62	(exercis\$ or physical\$ activ\$ or swim\$ or cycl\$ or sport? or run\$ or jog\$ or walk\$ or stair climb\$ or gym\$ or resistance train\$ or yoga or pilates).ti.
63	(exercis\$ or physical\$ activ\$ or swim\$ or cycl\$ or sport? or run\$ or jog\$ or walk\$ or stair climb\$ or gym\$ or resistance train\$ or yoga or pilates).ab. /freq=2
64	exp DIET/
65	diet\$.ti.
66	diet\$.ab. /freq=2
67	(calor\$ adj3 restrict\$).ti,ab.
68 69	((portion? or serving) adj3 size?).ti,ab. ((low\$ or restrict\$) adj3 (salt or sodium)).ti,ab.
70	or/32-69
71	31 and 70
72	limit 71 to english language
73	LETTER/
74	EDITORIAL/
75	NEWS/
76	exp HISTORICAL ARTICLE/
77	ANECDOTES AS TOPIC/
78	COMMENT/
79	CASE REPORT/

#	Searches
80	(letter or comment*).ti.
81	or/73-80
82	RANDOMIZED CONTROLLED TRIAL/ or random*.ti,ab.
83	81 not 82
84	ANIMALS/ not HUMANS/
85	exp ANIMALS, LABORATORY/
86	exp ANIMAL EXPERIMENTATION/
87	exp MODELS, ANIMAL/
88	exp RODENTIA/
89	(rat or rats or mouse or mice).ti.
90	or/83-89
91	72 not 90
92	21 and 91

Databases: Embase; and Embase Classic

#	Searches
1	HEALTH ECONOMICS/
2	exp ECONOMIC EVALUATION/
3	exp HEALTH CARE COST/
4	exp FEE/
5	BUDGET/
6	FUNDING/
7	RESOURCE ALLOCATION/
8	budget*.ti,ab.
9	cost*.ti,ab.
10	(economic* or pharmaco?economic*).ti,ab.
11	(price* or pricing*).ti,ab.
12	(financ* or fee or fees or expenditure* or saving*).ti,ab.
13	(value adj2 (money or monetary)).ti,ab.
14	resourc* allocat*.ti,ab.
15	(fund or funds or funding* or funded).ti,ab.
16	(ration or rations or rationing* or rationed).ti,ab.
17	or/1-16
18	MATERNAL HYPERTENSION/
19	PREGNANCY/ and HYPERTENSION/
20	PREECLAMPSIA/
21	HELLP SYNDROME/
22	((pregnan\$ or gestation\$) adj5 hypertensi\$).ti.
23	preeclamp\$.ti,ab.
24	pre eclamp\$.ti,ab.
25	HELLP.ti,ab.
26	tox?emi\$.ti,ab.
27	or/18-26
28	exp *ALPHA 2 ADRENERGIC RECEPTOR STIMULATING AGENT/
29	(alpha\$ adj3 Agonist?).mp.
30	(Brimonidine Tartrate or Clonidine or exmedetomidine or Guanabenz or Guanfacine or Medetomidine or Methyldopa or Xylazine).mp.
31	exp *BETA ADRENERGIC RECEPTOR BLOCKING AGENT/
32	(adrenergic adj3 beta adj3 antagonist?).ti,ab.
33	Beta blocker?.mp.
34	(mixed adi3 blocker?).ti,ab.
35	(Alprenolol or Bunolol or Bupranolol or Carteolol or Dihydroalprenolol or Iodocyanopindolol or Labetalol or Levobunolol or Metipranolol or Nadolol or Oxprenolol or Penbutolol or Pindolol or Propranolol or Sotalol or Timolol or Acebutolol or Atenolol or Betaxolol or Bisoprolol or Celiprolol or Metoprolol or Practolol or Butoxamine).mp.
36	exp *CALCIUM CHANNEL BLOCKING AGENT/
37	(calcium channel adj3 (blocker? or antagonist?)).ti,ab.
	· · · · · · · · · · · · · · · · · · ·

Amlodipine or Amrinone or Bençolane or Bepridi lor Cinnarizine or Conotoxin? or Dilliazem or Floradizine or Nilsordipine or Ni	#	Searches
or Flunarizine or Gallopamil or Isradipine or Lidoflazine or Miberfadil or Nicardipine or Nimodipine or Nimodipine or Pregnabiline or Pregnabiline or Pregnabiline or Pregnabiline or Pregnabiline or Pregnabiline or Risedronate Sodium or Tiapamil Hydrochloride or Verapamil or omega-Agatoxin IVA or omega-Conotoxin?).mp. Magnesium Sulfate ab. /freq=2 exp*DIURETIC AGENT/ diuretic?.tl.ab. (Acetacalamide or Amiloride or Bendroflumethiazide or Bumetanide or Chlorothiazide or Chlorothiazide or Cyclopenthiazide or Ethacrynic Acid or Ethoxozolamide or Furosemide or Hydrochlorothiazide or Hydroflumethiazide or Indapamide or Metrochlorothiazide or Hydroflumethiazide or Polythiazide or Polythiazide or Polythiazide or Polythiazide or Polythiazide or Polythiazide or Indapamide or Metrochlorothiazide or Indapamide or Metrochlorothiazide or Indapamide or Metrochlorothiazide or Indapamide or Hydrochlorothiazide or Hydroflumethiazide or Indapamide or Metrochlorothiazide or Hydroflumethiazide or Hydroflumet		
Nisoldipine or Nitrendipine or Perehaviline or Pregabalin or Prenylamine or Risedronate Sodium or Tiapamil Hydrocholoride or Verapamil or omega-Agatoxin IVA or omega-Conotoxin?).mp.		
Hydrochloride or Verapamil or omega-Agatoxin İVA or omega-Conotoxin?), mp. Magnesium Sulfate ab. /freq=2 exp *DILEPTIC AGENT/* diurelic? Jt.ia b. (Acetazolamide or Amiloride or Bendroflumethiazide or Bumetanide or Chlorothiazide or Chlorothiazide or Chlorothiazide or Cyclopenthiazide or Amiloride or Bendroflumethiazide or Indiparamide or Hydrochlurothiazide or Hydroflumethiazide or Polytaside or Indiparamide or Methorychlarizade or Metholazone or Muzolimine or Polythiazide or Polytasium Citrate or Spironolacione or Ticrynafen or Triamterene or Trichlormethiazide or Xipamide or Hydroflumethiazide or Polytaside or Polassium Citrate or Spironolacione or Ticrynafen or Triamterene or Trichlormethiazide or Xipamide or Isosorbide or Mannitol or Camerolo Acid or Canrenono, mp. 44. exp **TolPEPTIDY** LCARBOXYPEPTIDASE INHIBITOR/** 45. (angiotensin converting enzyme adj3 (antagonist? or inhibitor?)), it.ab. 46. (ACE adj3 (antagonist? or inhibitor?)), it.ab. 47. (Captopril or Cilazapril or Enalapril or Enalaprilat or Fosinopril or Lisinopril or Perindopril or Ramipril or Teprotide), mp. 48. **ACETYLSALICYLIC ACID** (ACID**) 49. (acetysalicylic acid or aspirin?), ab. /freq=2 40. (expects adj3 manags), it.ab. 40. ((acetysalicylic acid or aspirin?), ab. /freq=2 41. **BLOOD PRESSURE MONITORING/** 42. **BLOOD PRESSURE MONITORING/** 43. **BLOOD PRESSURE MONITORING/** 44. **SUDIEM** 45. **CENERISE** 46. **Cexpects or physicals acitvs or swims or cycls or sport? or runs or jogs or walks or stair climbs or gyms or resistance trains or yogo or pilates), ti. 46. **Cexpects or physicals acitvs or swims or cycls or sport? or runs or jogs or walks or stair climbs or gyms or resistance trains or yogo or pilates), ti. 47. **Certification** 48. **Certification** 49. **Certification** 49. **Certification** 40. **C		
Magnesium Sulfate ab. /freq=2 typ: DIURETIC AGENT/ diumelic Jiab. Acetazolamide or Amiloride or Bendroflumethiazide or Bumetanide or Chlorothiazide or Chlorothiazide or Chlorothiazide or Chlorothiazide or Chlorothiazide or Hydrochiorothiazide or Hydroc		
40 Magnesium Sulfate ab. /freq=2	39	
41 exp *DURETIC AGENT/ 2 diuretic*1,ab. 42 diuretic*1,ab. 43 (Acetazolamido or Amilorido or Bendroflumethiazide or Bumetanido or Chlorothiazide or Chlorothiazide or Chloropenthiazide or Ethacynic Acid or Ethoxolamido or Furosemido or Hydrochlorothiazide or Hydrochlorothiazide or Hydrochlorothiazide or Hydrochlorothiazide or Hydrochlorothiazide or Polythiazide or Indapamide or Mefinsolamido or Methazolamido or Methyclothiazide or Metolazone or Muzolimine or Polythiazide or Polythiazide or Metolazone or Muzolimine or Polythiazide or Mannitol or Canrenoic Acid or Canrenone), mp. 4 exp *DIPPTIDYL CARROXYPEPTIDASE INHIBITOR/ 4 (anglotensin converting enzyme adj3 (antagonist? or inhibitor?)),ti,ab. 4 (ACE adj3 (antagonist? or inhibitor?)),ti,ab. 4 (Captopi or Cilazaprilor of Enalaprilor a Enalaprilat or Fosinopril or Lisinopril or Ramipril or Teprotide),mp. 4 *ACETYLSALICYLIC ACID/ 4 (acetylsalicylic acid or aspinir?),ti, 5 (acetylsalicylic acid or aspinir?),ti,ab. 5 (expects adj3 manag\$),ti,ab. 6 (expects adj3 manag\$) or control\$),ti,ab. 6 (inhi adj3 (manag\$) or control\$),ti,ab. 6 *BLOOD PRESSURE MEASUREMENT/ 6 *BLOOD PRESSURE MEASUREMENT/ 6 *BLOOD PRESSURE MONITORING/ 6 ((Automat\$ or ambulatory or self\$) adj3 blood pressure?),ti,ab. 6 *exp *EXERCISE/ 6 (exercis\$ or physical\$ activ\$ or swim\$ or cycl\$ or sport? or run\$ or jog\$ or walk\$ or stair climb\$ or gym\$ or resistance train\$ or yoga or pilates), ii. 6 (exercis\$ or physical\$ activ\$ or swim\$ or cycl\$ or sport? or run\$ or jog\$ or walk\$ or stair climb\$ or gym\$ or resistance train\$ or yoga or pilates), ii. 6 (exercis\$ or physical\$ activ\$ or swim\$ or cycl\$ or sport? or run\$ or jog\$ or walk\$ or stair climb\$ or gym\$ or resistance train\$ or yoga or pilates), ii. 7 (exercis\$ or physical\$ activ\$ or swim\$ or cycl\$ or sport? or run\$ or jog\$ or walk\$ or stair climb\$ or gym\$ or resistance train\$ or yoga or pilates), ii. 8 (exercis\$ or physical\$ activ\$ or swim\$ or cycl\$ or sport? or run\$ or jog\$ or walk\$ or stair climb\$ or gym\$ or resistance train\$ or yoga or pilates), ii. 9 (
diurentic?!l,ab. (Acetacolamide or Amiloride or Bendroflumethiazide or Bumetanide or Chlorothiazide or Chlorothiazide or Chlorothiazide or Ethacopunic Acid or Ethoxoclamide or Furosemide or Hydrochlorothiazide or Hydrochlorothiazide or Indipamanide or Merisule or Mehanzolamide or Metholazone or Muzolimine or Polythiazide or Polassium Citrate or Spironolactone or Ticrynafen or Triamterene or Trichlormethiazide or Xipamide or Indipamalica of Mannito or Carrenone). Mannito or Carrenone. Mannito or Carrenon		
43 (Acetazolamide or Amilonde or Bendroflumethiazide or Bumetanide or Chlorothiazide or Methazolamide or Methazolamide or Methazolamide or Methazolamide or Methyclothiazide or Metolazone or Muzolimine or Polythiazide or Poltasium Citrate or Spironolactone or Ticrynafen or Triamterene or Trichlormethiazide or Xipamide or Isosorbide or Mannitol or Canrenoic Acid or Canrenone).mp. 42 exp **DIPEPTIDYL** CARBOXYPEPTIDASE INHIBITORV 43 (angiotensin converting enzyme adi) (antagonist' or inhibitor?)).ti, ab. 44 (Captopil or Cilazapril or Enalaprilla or Fosinopril or Lisinopril or Perindopril or Ramipril or Teprotide).mp. 48 **ACETYLSALICYLIC ACID/ 49 (acetylsalicylic acid or aspirin?),ti. 50 (acetylsalicylic acid or aspirin?),ab. /freq=2 51 ((electS or plans) adi) deliverS),ti,ab. 52 (expectS adi) manag\$ to controls),ti,ab. 53 (tight\$ adj) (manag\$ or controls),ti,ab. 64 **BLOOD PRESSURE MICASUREMENT/** 65 **BLOOD PRESSURE MICASUREMENT/** 65 **BLOOD PRESSURE MICASUREMENT/** 66 (exercis\$ or physical\$ activ\$ or swim\$ or cycl\$ or sport? or run\$ or jog\$ or walk\$ or stair climb\$ or gym\$ or resistance train\$ or yoga or pilates),ti. 65 (exercis\$ or physical\$ activ\$ or swim\$ or cycl\$ or sport? or run\$ or jog\$ or walk\$ or stair climb\$ or gym\$ or resistance train\$ or yoga or pilates),ti. 66 (exercis\$ or physical\$ activ\$ or swim\$ or cycl\$ or sport? or run\$ or jog\$ or walk\$ or stair climb\$ or gym\$ or resistance train\$ or yoga or pilates),ti. 67 (calors adj) restrict\$,ti.ab. 68 (calors adj) restrict\$,ti.ab. 69 (calors adj) restrict\$,ti.ab. 69 (calors adj) restrict\$,ti.ab. 60 (flow or restrict\$) adj3 (salt or sodium)),ti.ab. 60 (flow or restrict\$) adj3 (salt or sodium)),ti.ab. 61 (flow or comment),ti. 62 (calors adj) restrict\$,ti.ab. 63 (flow or comment),ti. 64 (flow or comment),ti. 65 (flow or comment),ti. 66 (flow or comment),ti. 67 (flow or comment),ti. 67 (flow or comment),ti. 68 (flow		
or Cyclopenthizaide or Ethacrynic Acid or Ethoxoolamide or Furosemide or Hydrochlorothizaide or Indiparamide or Metroside or Metalozane or Muzolimiae or Muzolimiae or Potassium Citrate or Spironolactone or Ticrynafen or Triamterene or Trichlormethiazide or Xipamide or Isosorbide or Mannitol or Canrenoic Add or Canrenone).mp. 44 exp 'DIPEPTIDYL CARBOXYPEPTIDASE INHIBITOR/ 45 (angiotensin converting enzyme adj3 (antagonist? or inhibitor?)).ti.ab. 46 (ACE adj3 (antagonist? or inhibitor?).ti.ja.b. 47 (Captopri or Cilcazpril or Enalapril or Enalaprilat or Fosinopril or Lisinopril or Perindopril or Ramipril or Teprotide).mp. 48 "ACETYLSALICYLLG ACID/ 49 (acetylsalicylic acid or aspirin?).ti. 40 (acetylsalicylic acid or aspirin?).ti. 41 (acetylsalicylic acid or aspirin?).ti. 42 (acetylsalicylic acid or aspirin?).ti. 43 (acetylsalicylic acid or aspirin?).ti. 44 (acetylsalicylic acid or aspirin?).ti. 45 (acetylsalicylic acid or aspirin?).ti. 46 (acetylsalicylic acid or aspirin?).ti. 47 (acetylsalicylic acid or aspirin?).ti. 48 (acetylsalicylic acid or aspirin?).ti. 49 (acetylsalicylic acid or aspirin?).ti. 40 (acetylsalicylic acid or aspirin?).ti. 40 (acetylsalicylic acid or aspirin?).ti. 41 (acetylsalicylic acid or aspirin?).ti. 42 (acetylsalicylic acid or aspirin?).ti. 43 (acetylsalicylic acid or aspirin?).ti. 44 (acetylsalicylic acid or aspirin?).ti. 45 (acetylsalicylic acid or aspirin?).ti. 46 (Acetylsalicylic acid or aspirin?).ti. 47 (acetylsalicylic acid or aspirin?).ti. 48 (Acetylsalicylic acid or aspirin?).ti. 49 (acetylsalicylic acid or aspirin?).ti. 40 (acetylsalicylic acid or aspirin?).ti. 40 (acetylsalicylic acid or aspirin?).ti. 41 (acetylsalicylic acid or aspirin?).ti. 42 (acetylsalicylic acid or aspirin?).ti. 43 (acetylsalicylic acid or aspirin?).ti. 44 (acetylsalicylic acid or aspirin?).ti. 45 (acetylsalicylic acid or aspirin?).ti. 46 (acetylsalicylic acid or aspirin?).ti. 47 (acetylsalicylic acid or aspirin?).ti. 48 (acetylsalicylic acid or aspirin?).ti. 49 (acetylsalicylic acid or aspirin?).ti. 40 (ace		· ·
or Indapamide or Mefruside or Methazolamide or Methyclothiazide or Metolazone or Muzolimine or Polythiazide or Potassium Citrate or Spironolactone or Trichlormethiazide or Xipamide or Isosorbide or Mannitol or Canrenoic Acid or Canrenone).mp. 44. exp *DIPETIDVL CARBOXYPEPTIDASE INHIBITOR/ 45. (angiotensin converting enzyme adj3 (antagonist? or inhibitor?)).ti,ab. 46. (ACE adj3 (antagonist? or inhibitor?)).ti,ab. 47. (Captopid or Ciliazapini or Enalaipri or Enalaiprilat or Fosinopril or Lisinopril or Perindopril or Ramipril or Teprotide).mp. 48. *ACETYLSALICYLIC ACID/ 49. (acetylsalicylic acid or aspirin?).ti. 40. (acetylsalicylic acid or aspirin?).ti. 40. (acetylsalicylic acid or aspirin?).ti. 40. (acetylsalicylic acid or aspirin?).ti. 41. (acetylsalicylic acid or aspirin?).ti. 42. ((expect\$ adj3 manag\$).ti.ab. 43. (tight\$ adj3 (manag\$ or control\$)).ti.ab. 44. *BLOOD PRESSURE MEASUREMENT/ 45. *BLOOD PRESSURE MONITORING/ 46. ((Automat\$ or ambulatory or self\$) adj\$ blood pressure?).ti.ab. 47. *EVERCISE/ 46. (expect\$ or pins; adj\$ acid\$ or swim\$ or cycl\$ or sport? or run\$ or jog\$ or walk\$ or stair climb\$ or gym\$ or resistance train\$ or yoga or pilates).ti. 47. (expect\$ or pins; adj\$ acid\$ or swim\$ or cycl\$ or sport? or run\$ or jog\$ or walk\$ or stair climb\$ or gym\$ or resistance train\$ or yoga or pilates).ti. 48. (expect\$ or physical\$ acid\$ or swim\$ or cycl\$ or sport? or run\$ or jog\$ or walk\$ or stair climb\$ or gym\$ or resistance train\$ or yoga or pilates).ti. 49. (expect\$ or physical\$ acid\$ or swim\$ or cycl\$ or sport? or run\$ or jog\$ or walk\$ or stair climb\$ or gym\$ or resistance train\$ or yoga or pilates).ti. 49. (expect\$ or physical\$ acid\$ or swim\$ or cycl\$ or sport? 40. (expect\$ or physical\$ acid\$ or swim\$ or cycl\$ or sport? 40. (expect\$ or physical\$ acid\$ or swim\$ or cycl\$ or sport? 40. (expect\$ or physical\$ acid\$ or swim\$ or cycl\$ or sport? 40. (expect\$ or physical\$ acid\$ or swim\$ or cycl\$ or sport? 40. (expect\$ or physical\$ acid\$ or swim\$ or cycl\$ or sport? 40. (expect\$ or physical\$	43	
Potassium Citrate or Spironolactone or Ticrynafen or Triamterene or Trichlormethiazide or Xipamide or Isosorbide or Mannito or Carnenoic Acid or Carnenone).mp. 44 exp *DIPEPTIDYL CARBOXYPEPTIDASE INHIBITOR/ 45 (angiotensin converting enzyme adj3 (antagonist? or inhibitor?)).ti,ab. 46 (ACE adj3 (antagonist? or inhibitor?)).ti,ab. 47 (Captopril or Cilazapril or Enalapril or Enalaprilat or Fosinopril or Lisinopril or Perindopril or Ramipril or Teprotide).mp. 48 *ACETYLSALICYLL ACID/ 49 (acetylsalicylic acid or aspirin?).ti. 50 (acetylsalicylic acid or aspirin?).ti. 61 (acetylsalicylic acid or aspirin?).ti. 62 (expects adj3 manags).ti.ab. 63 (acetylsalicylic acid or aspirin?).ti. 64 (expects adj3 (manags) or controls)).ti.ab. 65 (expects adj3 (manags) or controls)).ti.ab. 66 ((Automats) or ambulatory or selfs) adj3 blood pressure?).ti,ab. 67 *BLOOD PRESSURE MONITORING/ 68 ((Automats) or ambulatory or selfs) adj3 blood pressure?).ti,ab. 68 (exerciss or physicals activs or swims or cycls or sport? or runs or jogs or walks or stair climbs or gyms or resistance trains or yoga or pilates).ti. 69 (exerciss or physicals activs or swims or cycls or sport? or runs or jogs or walks or stair climbs or gyms or resistance trains or yoga or pilates).ab. /freq=2 60 (calos adj3 restricts).ti.ab. 61 (exerciss or physicals activs or swims or cycls or sport? or runs or jogs or walks or stair climbs or gyms or resistance trains or yoga or pilates).ab. /freq=2 63 (calos adj3 restricts).ti.ab. 64 ((portion? or serving) adj3 size?).ti,ab. 65 *SODIUM RESTRICTION/ 66 ((lows or restricts) adj3 (salt or sodium)).ti,ab. 67 or;2-8-6 68 27 and 67 79 illinit 68 to english language 10 letter pt. or LETTER/ 71 note.pt. 73 CASE REPORT/ or CASE STUDY/ 69 (letter or comment*).ti. 75 not 76 77 RAINMAL MODEL/ 77 Shot 76 78 ANIMAL OR TUMAN/ 79 NONHUMAN/ 80 exp ANIMAL EXPERIMENT/ 81 exp EXPERIMENTAL ANIMAL/ 81 exp EXPERIMENTAL ANIMAL/ 82 ANIMAL MODEL/ 83 exp RODENT/		
Mannitol or Canrenoic Acid or Canrenone), mp. 4 exp *DIPETIDYL CARBOXYPEETIDASE INHIBITOR/ (angiotensin converting enzyme adj3 (antagonist? or inhibitor?)),ti,ab. (ACE adj3 (antagonist? or inhibitor?)),ti,ab. (Captopil or Cilazapin or Enalapini or Enalapini or Fosinopril or Lisinopril or Perindopril or Ramipril or Teprotide), mp. **ACETYLSALICYLIC ACID/** (acetylsailcylic acid or aspirin?),ti. (biptis adj3 (manags) or controls)),ti,ab. (lightis adj3 (manags) or controls)),ti,ab. (lightis adj3 (manags) or controls)),ti,ab. *BLOOD PRESSURE MEASUREMENT/* *BLOOD PRESSURE ME		
44 (exp **DIPEPTIDYL CARBOXYPEPTIDASÉ INHIBITOR/ 45 (angiotensin converting enzyme adj3 (antagonist? or inhibitor?)),ti,ab. 46 (ACE adj3 (antagonist? or inhibitor?),ti,ab. 47 (Captopril or Cilazapril or Enalapril or Enalaprilat or Fosinopril or Lisinopril or Perindopril or Ramipril or Teprotide),mp. 48 *ACETYLSALICYLL ACID/ 49 (acetylsalicylic acid or aspirin?),ti. 50 (acetylsalicylic acid or aspirin?),ti. 51 (acetylsalicylic acid or aspirin?),ti. 52 (expects adj3 (manags),ti,ab. 53 (lights adj3 (manags),ti,ab. 54 *BLOOD PRESSURE MEASUREMENT/ 55 *BLOOD PRESSURE MONITORING/ 66 ((Automats or ambulatory or selfs) adj3 blood pressure?),ti,ab. 67 *BLOOD PRESSURE MONITORING/ 68 ((Automats or ambulatory or selfs) adj3 blood pressure?),ti,ab. 69 *Cexpects adj3 (applase),ti. 69 *Cexpects or physicals activs or swirns or cycls or sport? or runs or jog\$ or walks or stair climb\$ or gym\$ or resistance trains or yoga or pilates),ti. 69 *Cexpects or physicals activs or swirns or cycls or sport? or runs or jog\$ or walks or stair climb\$ or gym\$ or resistance trains or yoga or pilates),ti. 60 *Cexpects or physicals activs or swirns or cycls or sport? or runs or jog\$ or walks or stair climb\$ or gym\$ or resistance trains or yoga or pilates),ti. 61 *Cexpects or physicals activs or swirns or cycls or sport? 62 *Cexp**DIET/ 63 *Cealos** or physicals** activs** or swirns** or cycls** or sport? 63 *Cealos** or physicals** activs** or swirns** or cycls** or sport? 64 *Ceptorials** or yoga or pilates),ti. 65 *CoDIUM RESTRICTION/ 66 *Closts** adj3 *Ceptorials** activs** or swirns** or cycls** or sport? 70 *Or2-8-66 71 *Cealos** or swirns** or swirns** or cycls** or swirns** or swirns** or cycls** or swirns** or cycls** or swirns** or cycls** or swirns** or swirns** or cycls** or swirns** or cycls** or swirns** or cycls** or swirns** o		
45 (angiotensin converting enzyme adj3 (antagonist? or inhibitor?)),ti,ab. 46 (ACE adj3 (antagonist? or inhibitor?)),ti,ab. 47 (Captopril or Cilazapril or Enalapril or Enalaprilat or Fosinopril or Lisinopril or Perindopril or Ramipril or Teprotide),mp. 48 'ACETYLSALICYLIC ACID/ 49 (acetylsalicylic acid or aspirin?),ti. 50 (acetylsalicylic acid or aspirin?),ti. 51 ((elect\$ or plan\$) adj3 deliver\$),ti,ab. 52 (expect\$ adj3 manag\$),ti,ab. 53 ((tight\$ adj3 (manag\$ or control\$)),ti,ab. 54 'BLOOD PRESSURE MEASUREMENT/ 55 'BLOOD PRESSURE MEASUREMENT/ 56 'G(Automat\$ or ambulatory or self\$) adj3 blood pressure?),ti,ab. 57 (expect\$ adj3 manag\$),ti,ab. 58 (expect\$ adj3 manag\$),ti,ab. 59 (exercis\$ or physical\$ activ\$ or swim\$ or cycl\$ or sport? or run\$ or jog\$ or walk\$ or stair climb\$ or gym\$ or resistance train\$ or yoga or pliates),ti. 59 (exercis\$ or physical\$ activ\$ or swim\$ or cycl\$ or sport? or run\$ or jog\$ or walk\$ or stair climb\$ or gym\$ or resistance train\$ or yoga or pliates),ti. 60 (acid\$ adj3 restrict\$),ti,ab. 61 ((portion? or serving) adj3 size?),ti,ab. 62 (diet\$,ab./freq=2 63 (calof\$ adj3 restrict\$),ti,ab. 64 ((portion? or serving) adj3 size?),ti,ab. 65 'SODIUM RESTRICTION/ 66 ((low\$ or restrict\$) adj3 (salt or sodium)),ti,ab. 67 or/28-66 68 27 and 67 69 limit 68 to english language 60 letter,pt. or LETTER/ 70 note,pt. 61 cetter or comment?),ti. 71 or or or orment?),ti. 72 or or 76 73 ANIMAL MODEL/ 74 ANIMAL NOT HUMAN/ 75 NONHUMAN/ 76 NONHUMAN/ 77 NONHUMAN/ 78 ANIMAL POPELIDED TRIAL/ or random*.ti,ab. 77 75 not 76 78 ANIMAL POPELIDED TRIAL/ or random*.ti,ab. 77 77 not 78 78 ANIMAL POPELIDED TRIAL/ or random*.ti,ab. 77 77 not 78 78 ANIMAL EXPERIMENT/ 78 exp EXPERIMENT/ 78 exp EXPERIMENTAL ANIMAL/ 78 ANIMAL MODEL/ 79 exp EXPERIMENTAL ANIMAL/ 70 ANIMAL MODEL/ 71 exp EXPERIMENTOR.	44	, ,
46 (ACE adj3 (antagonist² or inhibitor?),ti.ab. ((Captopril or Cilazapril or Enalapril or Enalaprilat or Fosinopril or Lisinopril or Perindopril or Ramipril or Teprotide).mp. 47 (Captopril or Cilazapril or Enalapril or Enalaprilat or Fosinopril or Lisinopril or Perindopril or Ramipril or Teprotide).mp. 48 (*ACE TYLSALICYLIC ACID/** 49 (acetylsalicylic acid or aspirin?) ab. /freq=2 50 (acetylsalicylic acid or aspirin?) ab. /freq=2 51 ((elect\$ or plan\$) adj3 deliver\$),ti.ab. 52 (expect\$ adj3 manag\$ 1,ti.ab. 53 (litjht\$ adj3 (manag\$ or control\$)),ti.ab. 54 **BLOOD PRESSURE MEASUREMENT7 55 **BLOOD PRESSURE MONITORINO/* 56 ((Automat\$ or ambulatory or self\$) adj3 blood pressure?),ti.ab. 57 exp *EXERCISE/* 6 (exercis\$ or physical\$ activ\$ or swim\$ or cycl\$ or sport? or run\$ or jog\$ or walk\$ or stair climb\$ or gym\$ or resistance train\$ or yoga or pilates).ib. 6 (exercis\$ or physical\$ activ\$ or swim\$ or cycl\$ or sport? or run\$ or jog\$ or walk\$ or stair climb\$ or gym\$ or resistance train\$ or yoga or pilates).ab. /freq=2 6 exp *DilET/* 6 (exercis\$ or physical\$ activ\$ or swim\$ or cycl\$ or sport? or run\$ or jog\$ or walk\$ or stair climb\$ or gym\$ or resistance train\$ or yoga or pilates).ab. /freq=2 6 exp *DilET/* 6 (exercis\$ or physical\$ activ\$ or swim\$ or cycl\$ or sport? or run\$ or jog\$ or walk\$ or stair climb\$ or gym\$ or resistance train\$ or yoga or pilates).ab. /freq=2 6 exp *DilET/* 6 (idet\$.ab. /freq=2 6 (calor\$ adj3 restricts).ti,ab. 6 (yortion? or serving) adj3 size??,ti,ab. 6 "SODIUM RESTRICTION/* 6 ((flow\$ or restricts) adj3 (salt or sodium)).ti,ab. 7 or/28-66 8 27 and 67 9 limit 68 to english language 10 letter.pt. or LETTER/* 11 note.pt. 12 editorial.pt. 2 CASE REPORT/ or CASE STUDY/* (letter or comment*).ti. 3 or/70-74 2 ANIMAL not HUMAN/* 3 NONHUMAN/* 4 exp ANIMAL EXPERIMENT/* 5 exp ANIMAL MODEL/* 4 exp ANIMAL SPERIMENT/* 5 exp RODENT/* (rat or rats or mouse or mice).ti. 6 or/77-84 6 6 9 not 85		
47 (Captopril or Cilazapril or Enalapril or Enalaprilat or Fosinopril or Lisinopril or Perindopril or Ramipril or Teprotide).mp. 48 "ACETYLSALICYLIC ACID/ 49 (acetylsalicylic acid or aspirin?).ti. 50 (acetylsalicylic acid or aspirin?).ti. 51 ((acetylsalicylic acid or aspirin?).ti. 52 ((expect\$ aci3 manag\$).ti.ab. 53 (tight\$ adj3 (manag\$ or control\$).ti.ab. 54 "BLOOD PRESSURE MEASUREMENT/ 55 "BLOOD PRESSURE MONITORING/ 6 ((Automat\$ or ambutatory or self\$) adj3 blood pressure?).ti.ab. 57 exp "EXERCISE/ 58 (expects\$ or physical\$ activ\$ or swim\$ or cycl\$ or sport? or run\$ or jog\$ or walk\$ or stair climb\$ or gym\$ or resistance train\$ or yoga or pilates).ti. 59 (exercis\$ or physical\$ activ\$ or swim\$ or cycl\$ or sport? or run\$ or jog\$ or walk\$ or stair climb\$ or gym\$ or resistance train\$ or yoga or pilates).ab. /freq=2 60 exp "DIET/ 61 diet\$.ti. 61 diet\$.ab. /freq=2 63 (calor\$ adj3 restrict\$).ti.ab. 64 ((portion? or serving) adj3 size?).ti.ab. 65 "SODIUM RESTRICTION/ 66 ((flow\$ or restrict\$) adj3 (sall or sodium)).ti.ab. 67 or/28-66 82 7 and 67 89 limit 68 to english language 1elter.pt. or LETTER/ 1 note.pt. 10 cidet\$ add ror comment*).ti. 11 or/70-74 12 (eletr or comment*).ti. 12 or/70-74 13 ANMAL MODEL/ 14 ANDOMIZED CONTROLLED TRIAL/ or random*.ti,ab. 15 rs not 76 16 ANIMAL/ not HUMAN/ 17 NON-HUMAN/ 18 exp REPORT/ or CASE STUDY/ 19 (rat or rats or mouse or mice).ti. 19 cor/70-74 20 exp RODENT/ 21 (rat or rats or mouse or mice).ti.		
## ACETYLSALICYLIC ACID (acetylsalicylic acid or aspirin?).ti. (acetylsalicylic acid or aspirin?).ti. (acetylsalicylic acid or aspirin?).ti. ((elect\$ or plan\$) adj3 deliver\$).ti.ab. ((elect\$ or plan\$) adj3 deliver\$).ti.ab. ((elect\$ or plan\$) adj3 deliver\$).ti.ab. ((ight\$ adj3 (manag\$ or control\$)).ti.ab. #BLOOD PRESSURE MONITORING/ ((Automat\$ or ambulatory or self\$) adj3 blood pressure?).ti.ab. (exercis\$ or physical\$ activ\$ or swim\$ or cycl\$ or sport? or run\$ or jog\$ or walk\$ or stair climb\$ or gym\$ or resistance train\$ or yoga or pilates).ti. (exercis\$ or physical\$ activ\$ or swim\$ or cycl\$ or sport? or run\$ or jog\$ or walk\$ or stair climb\$ or gym\$ or resistance train\$ or yoga or pilates).ti. (exercis\$ or physical\$ activ\$ or swim\$ or cycl\$ or sport? or run\$ or jog\$ or walk\$ or stair climb\$ or gym\$ or resistance train\$ or yoga or pilates).ab. /freq=2 (exp 'DiET/ diet\$.ti. (exercis\$ or physical\$ activ\$ or swim\$ or cycl\$ or sport? or run\$ or jog\$ or walk\$ or stair climb\$ or gym\$ or resistance train\$ or yoga or pilates).ti. ((cett\$ adj3 restrict\$).ti,ab. ((foortion? or serving) adj3 size?).ti,ab. ((foortion? or serving) adj3 size?).ti,ab. ((foortion? or serving) adj3 (salt or sodium)).ti,ab. or or/28-66 27 and 67 ((limi\$ 8 to english language) ((letter or comment*).ti. or/70-74 ((etter or comment*).ti. or/70-74 (RANDOMIZED CONTROLLED TRIAL/ or random*.ti,ab. 77 for or 76 ANIMAL / not HUMAN/ NON-HUMAN/ NON-HUMAN/ PON-HUMAN/ PON-HUM		, , , , , , , , , , , , , , , , , , , ,
49 (acetylsalicylic acid or aspirin?).ti. 50 (acetylsalicylic acid or aspirin?).ab. /freq=2 51 ((alects or plans) adj 3 delivers).ti.ab. 52 (expects adj3 manags).ti.ab. 53 (tights adj3 (manags) or controls)).ti.ab. 54 *BLOOD PRESSURE MEASUREMENT/ 55 *BLOOD PRESSURE MONITORING/ 56 ((Automats or ambulatory or selfs) adj3 blood pressure?).ti.ab. 57 exp *EXERCISE/ 58 (exerciss or physicals activ\$ or swim\$ or cycl\$ or sport? or run\$ or jog\$ or walk\$ or stair climb\$ or gym\$ or resistance train\$ or yoga or plates).ti. 59 (exerciss or physicals activ\$ or swim\$ or cycl\$ or sport? or run\$ or jog\$ or walk\$ or stair climb\$ or gym\$ or resistance train\$ or yoga or plates).ti. 59 (exerciss or physicals activ\$ or swim\$ or cycl\$ or sport? or run\$ or jog\$ or walk\$ or stair climb\$ or gym\$ or resistance train\$ or yoga or plates).ti. 60 (exproiss) or physicals activ\$ or swim\$ or cycl\$ or sport? or run\$ or jog\$ or walk\$ or stair climb\$ or gym\$ or resistance train\$ or yoga or plates).ti. 61 diets.ti. 62 diets.ti. 63 (calor\$ adj3 restrict\$).ti.ab. 64 ((portion? or serving) adj3 size?).ti.ab. 65 *SODIUM RESTRICTION/ 66 ((llow\$ or restrict\$) adj3 (salt or sodium)).ti.ab. 67 or/28-66 68 27 and 67 69 limit 68 to english language 69 letter.pt. or LETTER/ 71 note.pt. 60 editoral.pt. 72 CASE REPORT/ or CASE STUDY/ 73 (letter or comment*).ti. 74 or/07-74 75 not 76 76 RANDOMIZED CONTROLLED TRIAL/ or random*.ti.ab. 77 75 not 76 8 ANIMAL / not HUMAN/ 9 NONHUMAN/ 9 exp ANIMAL EXPERIMENT/ 10 exp EXPERIMENTAL ANIMAL/ 24 ANIMAL MODEL/ 35 exp RODENT/ 46 (rat or rats or mouse or mice).ti.		
Gacetysalicylic acid or aspirin?) ab. /freq=2		
51 ((elect\$ or plan\$) adj3 deliver\$).ti,ab. 52 (expect\$ adj3 manag\$).ti,ab. 53 (tight\$ adj3 (manag\$).ti,ab. 54 "BLOOD PRESSURE MEASUREMEANT/ 55 "BLOOD PRESSURE MONITORING/ 56 ((Automat\$ or ambulatory or self\$) adj3 blood pressure?).ti,ab. 57 exp "EXERCISE/ 58 (exercis\$ or physical\$ activ\$ or swim\$ or cycl\$ or sport? or run\$ or jog\$ or walk\$ or stair climb\$ or gym\$ or resistance train\$ or yoga or pilates).ti. 59 (exercis\$ or physical\$ activ\$ or swim\$ or cycl\$ or sport? or run\$ or jog\$ or walk\$ or stair climb\$ or gym\$ or resistance train\$ or yoga or pilates).ab. /freq=2 60 exp "DIET" 61 diet\$.ti. 62 diet\$.ab. /freq=2 63 (calor\$ adj3 restrict\$).ti,ab. 64 ((portion? or serving) adj3 size?).ti,ab. 65 "SODIUM RESTRICTION/ 66 ((low\$ or restrict\$) adj3 (salt or sodium)).ti,ab. 67 or/28-66 68 27 and 67 69 limit 68 to english language 60 letter.pt. or LETTER/ 71 note.pt. 72 editorial.pt. 73 CASE REPORT/ or CASE STUDY/ 74 (letter or comment*).ti. 75 or/7-74 76 RANDOMIZED CONTROLLED TRIAL/ or random*.ti,ab. 77 5 not 76 78 ANIMAL/ not HUMAN/ 79 NONHUMAN/ 80 exp ANIMAL EXPERIMENT/ 81 exp EXPERIMENTAL ANIMAL/ 82 ANIMAL MODEL/ 83 exp RODENT/ 84 (rot rats or mouse or mice).ti. 85 or/77-84 86 69 not 85		
52 (expect\$ adj3 manag\$).ti,ab. 53 (tight\$ adj3 (manag\$ or control\$)).ti,ab. 54 "BLOOD PRESSURE MEASUREMENT/ 55 "BLOOD PRESSURE MCNITORING/ 66 ((Automat\$ or ambulatory or self\$) adj3 blood pressure?).ti,ab. 67 exp "EXERCISE/ 68 (exercis\$ or physical\$ activ\$ or swim\$ or cycl\$ or sport? or run\$ or jog\$ or walk\$ or stair climb\$ or gym\$ or resistance train\$ or yoga or pilates).ti. 69 (exercis\$ or physical\$ activ\$ or swim\$ or cycl\$ or sport? or run\$ or jog\$ or walk\$ or stair climb\$ or gym\$ or resistance train\$ or yoga or pilates).ab. /freq=2 6 exp "DIET/ 61 diet\$.ti. 62 diet\$.ab. /freq=2 63 (calor\$ adj3 restrict\$).ti,ab. 64 ((portion? or serving) adj3 size?).ti,ab. 65 "SODIUM RESTRICTION/ 66 ((low\$ or restrict\$) adj3 (salt or sodium)).ti,ab. 67 or/28-66 82 7 and 67 81 limit 68 to english language 82 letter.pt. or LETTER/ 83 note, pt. 84 editorial.pt. 85 or/70-74 86 RANDOMIZED CONTROLLED TRIAL/ or random*.ti,ab. 86 75 to 76 87 ANIMAL/ not HUMAN/ 88 NONHUMAN/ 89 exp ANIMAL EXPERIMENT/ 80 exp ANIMAL EXPERIMENT/ 80 exp ANIMAL EXPERIMENT/ 81 exp EXPERIMENTAL ANIMAL/ 82 ANIMAL MODEL/ 83 exp RODENT/ 84 (rat or rats or mouse or mice).ti. 85 or/77-84 86 69 not 85		` , , , , ,
tights adj3 (manag\$ or controls)),ti.ab. *BLOOD PRESSURE MEASUREMENT/ *BLOOD PRESSURE MONITORING/ ((Automat\$ or ambulatory or self\$) adj3 blood pressure?),ti.ab. exp *EXERCISE/ (exercis\$ or physical\$ activ\$ or swim\$ or cycl\$ or sport? or run\$ or jog\$ or walk\$ or stair climb\$ or gym\$ or resistance train\$ or yoga or pilates),ti. (exercis\$ or physical\$ activ\$ or swim\$ or cycl\$ or sport? or run\$ or jog\$ or walk\$ or stair climb\$ or gym\$ or resistance train\$ or yoga or pilates),ab. //freq=2 exp *DIET7 diet\$.ti. (calor\$ adj3 restrict\$),ti,ab. ((portion? or serving) adj3 size?),ti,ab. ((flow\$ or restrict\$) adj3 (salt or sodium)),ti,ab. or/28-66 27 and 67 limit 68 to english language letter.pt. or LETTER/ note.pt. editorial.pt. CASE REPORT/ or CASE STUDY/ ((letter or comment*),ti. or/70-74 RANDOMIZED CONTROLLED TRIAL/ or random*.ti,ab. 75 not 76 RANDOMIZED CONTROLLED TRIAL/ or random*.ti,ab. 75 not 76 RANDOMIZED CONTROLLED TRIAL/ or random*.ti,ab. 75 not 76 RANIMAL/ not HUMAN/ NONHUMAN/ exp ANIMAL EXPERIMENT/ exp EXPERIMENTAL ANIMAL/ 41 ANIMAL MODEL/ exp EXPERIMENTAL ANIMAL/ 42 ANIMAL MODEL/ exp Corrors exp Cor		
 *BLOOD PRESSURE MEASUREMENT/ *BLOOD PRESSURE MONITORING/ ((Automat\$ or ambulatory or self\$) adj3 blood pressure?).ti,ab. exp *EXERCISE/ (exercis\$ or physical\$ activ\$ or swim\$ or cycl\$ or sport? or run\$ or jog\$ or walk\$ or stair climb\$ or gym\$ or resistance trains or yoga or pilates),ti. (exercis\$ or physical\$ activ\$ or swim\$ or cycl\$ or sport? or run\$ or jog\$ or walk\$ or stair climb\$ or gym\$ or resistance trains or yoga or pilates),ab. /freq=2 exp *DIET/ diel\$.ti. diel\$.ti. ((portion? or serving) adj3 size?).ti,ab. *ColUM RESTRICTION/ ((low\$ or restrict\$) adj3 (salt or sodium)).ti,ab. or/28-66 27 and 67 limit 68 to english language letter.pt. or LETTER/ note.pt. editorial.pt. CASE REPORT/ or CASE STUDY/ ((letter or comment*).ti. or/70-74 RANDOMIZED CONTROLLED TRIAL/ or random*.ti,ab. 75 not 76 ANIMAL/ not HUMAN/ NONHUMAN/ exp ANIMAL EXPERIMENT/ exp EXPERIMENTAL ANIMAL/ ANIMAL MODEL/ exp RODENT/ (rat or rats or mouse or mice).ti. or/77-84 69 9not 85 		, , , , , , , , , , , , , , , , , , , ,
**BLOOD PRESSURE MONITORING* ((Automats or ambulatory or selfs) adj3 blood pressure?).ti,ab. exp **EXERCISE* (exerciss or physicals activs or swims or cycls or sport? or runs or jogs or walks or stair climbs or gyms or resistance trains or yoga or pilates).ti. (exerciss or physicals activs or swims or cycls or sport? or runs or jogs or walks or stair climbs or gyms or resistance trains or yoga or pilates).ab. //freq=2 exp **DIET7* diefs.ti. (aiets.ab. //freq=2 (calors adj3 restricts).ti,ab. ((portion? or serving) adj3 size?).ti,ab. ((flows or restricts) adj3 (salt or sodium)).ti,ab. or/28-66 27 and 67 limit 68 to english language letter.b. or LETTER/ note.pt. editorial.pt. CASE REPORT/ or CASE STUDY/ ((letter or comment*).ti. or/70-74 RANDOMIZED CONTROLLED TRIAL/ or random*.ti,ab. 77 75 not 76 RANDOMIZED CONTROLLED TRIAL/ or random*.ti,ab. 77 75 not 76 ANIMAL/ not HUMAN/ NONHUMAN/ exp ANIMAL EXPERIMENT/ exp EXPERIMENTAL ANIMAL/ ANIMAL MODEL/ exp RODENT/ ((rat or rats or mouse or mice).ti.		
((Automat\$ or ambulatory or self\$) adj3 blood pressure?).ti,ab. exp *EXERCISE/ exp *EXERCISE/ (exercis\$ or physical\$ activ\$ or swim\$ or cycl\$ or sport? or run\$ or jog\$ or walk\$ or stair climb\$ or gym\$ or resistance train\$ or yoga or pilates).ti. (exercis\$ or physical\$ activ\$ or swim\$ or cycl\$ or sport? or run\$ or jog\$ or walk\$ or stair climb\$ or gym\$ or resistance train\$ or yoga or pilates).ab. /freq=2 exp *DIET/ diet\$.ti. diet\$.ab. /freq=2 (calor\$ adj3 restrict\$).ti,ab. ((portion? or serving) adj3 size?).ti,ab. *SODIUM RESTRICTION/ ((low\$ or restrict\$) adj3 (salt or sodium)).ti,ab. or/28-66 27 and 67 limit 68 to english language letter.pt. or LETTER/ note.pt. editorial.pt. CASE REPORT/ or CASE STUDY/ ((letter or comment*).ti. or/70-74 RANDOMIZED CONTROLLED TRIAL/ or random*.ti,ab. 75 not 76 ANIMAL/ not HUMAN/ NONHUMAN/ exp ANIMAL EXPERIMENT/ exp EXPERIMENTAL ANIMAL/ animal Anima	54	
67 exp *EXERCISE/ (exercis\$ or physical\$ activ\$ or swim\$ or cycl\$ or sport? or run\$ or jog\$ or walk\$ or stair climb\$ or gym\$ or resistance train\$ or yoga or pilates).ti. 69 (exercis\$ or physical\$ activ\$ or swim\$ or cycl\$ or sport? or run\$ or jog\$ or walk\$ or stair climb\$ or gym\$ or resistance train\$ or yoga or pilates).ab. /freq=2 60 exp *DIET/ 61 diet\$.ti. 62 diet\$.ab. /freq=2 63 (calor\$ adj3 restrict\$).ti,ab. 64 ((portion? or serving) adj3 size?).ti,ab. 65 *SODIUM RESTRICTION/ 66 ((low\$ or restrict\$) adj3 (salt or sodium)).ti,ab. 67 or/28-66 68 27 and 67 69 limit 68 to english language 69 letter.pt. or LETTER/ 71 note.pt. 72 editorial.pt. 73 CASE REPORT/ or CASE STUDY/ 74 (letter or comment*).ti. 75 or/70-74 76 RANDOMIZED CONTROLLED TRIAL/ or random*.ti,ab. 77 75 not 76 78 ANIMAL/ not HUMAN/ 79 NONHUMAN/ 80 exp ANIMAL EXPERIMENT/ 81 exp EXPERIMENTAL ANIMAL/ 82 ANIMAL EXPERIMENTAL 83 exp RODENT/ 84 (rat or rats or mouse or mice).ti. 85 or/77-94 86 69 not 85	55	*BLOOD PRESSURE MONITORING/
68 (exercis\$ or physical\$ activ\$ or swim\$ or cycl\$ or sport? or run\$ or jog\$ or walk\$ or stair climb\$ or gym\$ or resistance train\$ or yoga or pilates).ti. 69 (exercis\$ or physical\$ activ\$ or swim\$ or cycl\$ or sport? or run\$ or jog\$ or walk\$ or stair climb\$ or gym\$ or resistance train\$ or yoga or pilates).ab. /freq=2 60 exp "DIET/ 61 diet\$.ti. 62 diet\$.ab. /freq=2 63 (calor\$ adj3 restrict\$).ti,ab. 64 ((portion? or serving) adj3 size?).ti,ab. 65 *SODIUM RESTRICTION/ 66 ((low\$ or restrict\$) adj3 (salt or sodium)).ti,ab. 67 or/28-66 82 27 and 67 69 limit 68 to english language letter.pt. or LETTER/ 11 note.pt. 62 editorial.pt. 73 CASE REPORT/ or CASE STUDY/ 74 (letter or comment*).ti. 75 or/70-74 76 RANDOMIZED CONTROLLED TRIAL/ or random*.ti,ab. 77 75 not 76 78 ANIMAL/ not HUMAN/ 79 NONHUMAN/ 80 exp ANIMAL EXPERIMENT/ 81 exp EXPERIMENTAL ANIMAL/ 82 ANIMAL MODEL/ 83 exp RODENT/ 84 (rat or rats or mouse or mice).ti. 85 or/77-84 86 69 not 85	56	((Automat\$ or ambulatory or self\$) adj3 blood pressure?).ti,ab.
train\$ or yoga or pilates).ti. (exercis\$ or physicals activ\$ or swim\$ or cycl\$ or sport? or run\$ or jog\$ or walk\$ or stair climb\$ or gym\$ or resistance train\$ or yoga or pilates).ab. /freq=2 exp *DIET/ diet\$.ti. diet\$.ab. /freq=2 (calor\$ adj3 restrict\$).ti,ab. ((portion? or serving) adj3 size?).ti,ab. ((portion? or serving) adj3 size?).ti,ab. ((low\$ or restrict\$) adj3 (salt or sodium)).ti,ab. ro/28-66 zr and 67 limit 68 to english language letter.pt. or LETTER/ note.pt. editorial.pt. CASE REPORT/ or CASE STUDY/ (letter or comment*).ti. or/70-74 RANDOMIZED CONTROLLED TRIAL/ or random*.ti,ab. 75 not 76 ANIMAL/ not HUMAN/ NONHUMAN/ exp ANIMAL EXPERIMENT/ exp EXPERIMENTAL ANIMAL/ ANIMAL MODEL/ exp RODENT/ (rat or rats or mouse or mice).ti. or/77-84 69 not 85	57	
train\$ or yoga or pilates).ti. (exercis\$ or physicals activ\$ or swim\$ or cycl\$ or sport? or run\$ or jog\$ or walk\$ or stair climb\$ or gym\$ or resistance train\$ or yoga or pilates).ab. /freq=2 exp *DIET/ diet\$.ti. diet\$.ab. /freq=2 (calor\$ adj3 restrict\$).ti,ab. ((portion? or serving) adj3 size?).ti,ab. ((portion? or serving) adj3 size?).ti,ab. ((low\$ or restrict\$) adj3 (salt or sodium)).ti,ab. ro/28-66 zr and 67 limit 68 to english language letter.pt. or LETTER/ note.pt. editorial.pt. CASE REPORT/ or CASE STUDY/ (letter or comment*).ti. or/70-74 RANDOMIZED CONTROLLED TRIAL/ or random*.ti,ab. 75 not 76 ANIMAL/ not HUMAN/ NONHUMAN/ exp ANIMAL EXPERIMENT/ exp EXPERIMENTAL ANIMAL/ ANIMAL MODEL/ exp RODENT/ (rat or rats or mouse or mice).ti. or/77-84 69 not 85	58	(exercis\$ or physical\$ activ\$ or swim\$ or cycl\$ or sport? or run\$ or jog\$ or walk\$ or stair climb\$ or gym\$ or resistance
train\$ or yoga or pilates).ab. /freq=2 exp *DIET/ diet\$.ti. diet\$.ti. diet\$.ab. /freq=2 (calor\$ adj3 restrict\$).ti,ab. ((portion? or serving) adj3 size?).ti,ab. ((portion? or serving) adj3 (salt or sodium)).ti,ab. or/28-66 27 and 67 letter.pt. or LETTER/ note.pt. diorial.pt. CASE REPORT/ or CASE STUDY/ ((letter or comment*).ti. or/70-74 RANDOMIZED CONTROLLED TRIAL/ or random*.ti,ab. T 75 not 76 ANIMAL/ not HUMAN/ NONHUMAN/ Sexp ANIMAL EXPERIMENT/ exp EXPERIMENTAL ANIMAL/ 22 ANIMAL MODEL/ exp RODENT/ exp rorats or mouse or mice).ti. exp Cry77-84 end of exp		
60 exp *DIET/ 61 diet\$.ti. 62 diet\$.ab. /freq=2 63 (calor\$ adj3 restrict\$).ti,ab. 64 ((portion? or serving) adj3 size?).ti,ab. 65 *SODIUM RESTRICTION/ 66 ((low\$ or restrict\$) adj3 (salt or sodium)).ti,ab. 67 or/28-66 68 27 and 67 69 limit 68 to english language letter.pt. or LETTER/ 71 note.pt. 72 editorial.pt. 73 CASE REPORT/ or CASE STUDY/ 74 (letter or comment*).ti. 75 or/70-74 76 RANDOMIZED CONTROLLED TRIAL/ or random*.ti,ab. 77 75 not 76 78 ANIMAL/ not HUMAN/ 79 NONHUMAN/ 80 exp ANIMAL EXPERIMENT/ 81 exp EXPERIMENTAL ANIMAL/ 82 ANIMAL MODEL/ 83 exp RODENT/ 84 (rat or rats or mouse or mice).ti. 85 or/77-84 86 69 not 85	59	(exercis\$ or physical\$ activ\$ or swim\$ or cycl\$ or sport? or run\$ or jog\$ or walk\$ or stair climb\$ or gym\$ or resistance
61 diet\$.ti. 62 diet\$.ab. /freq=2 63 (calor\$ adj3 restrict\$).ti,ab. 64 ((portion? or serving) adj3 size?).ti,ab. 65 *SODIUM RESTRICTION/ 66 ((low\$ or restrict\$) adj3 (salt or sodium)).ti,ab. 67 or/28-66 82 27 and 67 69 limit 68 to english language 10 letter.pt. or LETTER/ 11 note.pt. 12 editorial.pt. 13 CASE REPORT/ or CASE STUDY/ 14 (letter or comment*).ti. 15 or/70-74 16 RANDOMIZED CONTROLLED TRIAL/ or random*.ti,ab. 17 75 not 76 18 ANIMAL/ not HUMAN/ 19 NONHUMAN/ 10 exp ANIMAL EXPERIMENT/ 11 exp EXPERIMENTAL ANIMAL/ 12 exp RODENT/ 13 exp RODENT/ 14 (rat or rats or mouse or mice).ti. 15 or/77-84 16 69 not 85		train\$ or yoga or pilates).ab. /freq=2
62 diet\$.ab. /freq=2 63 (calor\$ adj3 restrict\$).ti,ab. 64 ((portion? or serving) adj3 size?).ti,ab. 65 *SODIUM RESTRICTION/ 66 ((low\$ or restrict\$) adj3 (salt or sodium)).ti,ab. 67 or/28-66 68 27 and 67 69 limit 68 to english language 10 letter.pt. or LETTER/ 70 note.pt. 22 editorial.pt. CASE REPORT/ or CASE STUDY/ 74 (letter or comment*).ti. 75 or/70-74 74 RANDOMIZED CONTROLLED TRIAL/ or random*.ti,ab. 77 75 not 76 78 ANIMAL/ not HUMAN/ 79 NONHUMAN/ 80 exp ANIMAL EXPERIMENT/ 81 exp EXPERIMENTAL ANIMAL/ 82 exp RODENT/ 84 exp rodent/ 85 or/77-84 86 69 not 85	60	exp *DIET/
63 (calor\$ adj3 restrict\$).ti,ab. 64 ((portion? or serving) adj3 size?).ti,ab. 65 *SODIUM RESTRICTION/ 66 ((low\$ or restrict\$) adj3 (salt or sodium)).ti,ab. 67 or/28-66 68 27 and 67 69 limit 68 to english language 70 letter.pt. or LETTER/ 71 note.pt. 72 editorial.pt. 73 CASE REPORT/ or CASE STUDY/ 74 (letter or comment*).ti. 75 or/70-74 76 RANDOMIZED CONTROLLED TRIAL/ or random*.ti,ab. 77 75 not 76 78 ANIMAL/ not HUMAN/ 79 NONHUMAN/ 80 exp ANIMAL EXPERIMENT/ 81 exp EXPERIMENTAL ANIMAL/ 82 ANIMAL MODEL/ 83 exp RODENT/ 84 (rat or rats or mouse or mice).ti. 85 or/77-84 86 69 not 85	61	diet\$.ti.
64 ((portion? or serving) adj3 size?).ti,ab. 65 *SODIUM RESTRICTION/ 66 ((low\$ or restrict\$) adj3 (salt or sodium)).ti,ab. 67 or/28-66 68 27 and 67 69 limit 68 to english language 70 letter.pt. or LETTER/ 71 note.pt. 72 editorial.pt. 73 CASE REPORT/ or CASE STUDY/ 74 (letter or comment*).ti. 75 or/70-74 76 RANDOMIZED CONTROLLED TRIAL/ or random*.ti,ab. 77 75 not 76 78 ANIMAL/ not HUMAN/ 79 NONHUMAN/ 80 exp ANIMAL EXPERIMENT/ 81 exp EXPERIMENTAL ANIMAL/ 82 ANIMAL MODEL/ 83 exp RODENT/ 84 (rat or rats or mouse or mice).ti. 85 or/77-84 86 69 not 85	62	diet\$.ab. /freq=2
*SODIUM RESTRICTION/ ((low\$ or restrict\$) adj3 (salt or sodium)).ti,ab. or/28-66 27 and 67	63	(calor\$ adj3 restrict\$).ti,ab.
66 ((low\$ or restrict\$) adj3 (salt or sodium)).ti,ab. 67 or/28-66 68 27 and 67 69 limit 68 to english language 70 letter.pt. or LETTER/ 71 note.pt. 72 editorial.pt. 73 CASE REPORT/ or CASE STUDY/ 74 (letter or comment*).ti. 75 or/70-74 76 RANDOMIZED CONTROLLED TRIAL/ or random*.ti,ab. 77 75 not 76 78 ANIMAL/ not HUMAN/ 79 NONHUMAN/ 80 exp ANIMAL EXPERIMENT/ 81 exp EXPERIMENTAL ANIMAL/ 82 ANIMAL MODEL/ 83 exp RODENT/ 84 (rat or rats or mouse or mice).ti. 85 or/77-84 86 69 not 85	64	((portion? or serving) adj3 size?).ti,ab.
67 or/28-66 68 27 and 67 69 limit 68 to english language 70 letter.pt. or LETTER/ 71 note.pt. 72 editorial.pt. 73 CASE REPORT/ or CASE STUDY/ 74 (letter or comment*).ti. 75 or/70-74 76 RANDOMIZED CONTROLLED TRIAL/ or random*.ti,ab. 77 75 not 76 78 ANIMAL/ not HUMAN/ 79 NONHUMAN/ 80 exp ANIMAL EXPERIMENT/ 81 exp EXPERIMENTAL ANIMAL/ 82 ANIMAL MODEL/ 83 exp RODENT/ 84 (rat or rats or mouse or mice).ti. 85 or/77-84 86 69 not 85	65	*SODIUM RESTRICTION/
67 or/28-66 68 27 and 67 69 limit 68 to english language 70 letter.pt. or LETTER/ 71 note.pt. 72 editorial.pt. 73 CASE REPORT/ or CASE STUDY/ 74 (letter or comment*).ti. 75 or/70-74 76 RANDOMIZED CONTROLLED TRIAL/ or random*.ti,ab. 77 75 not 76 78 ANIMAL/ not HUMAN/ 79 NONHUMAN/ 80 exp ANIMAL EXPERIMENT/ 81 exp EXPERIMENTAL ANIMAL/ 82 ANIMAL MODEL/ 83 exp RODENT/ 84 (rat or rats or mouse or mice).ti. 85 or/77-84 86 69 not 85	66	((low\$ or restrict\$) adi3 (salt or sodium)).ti.ab.
68 27 and 67 69 limit 68 to english language 70 letter.pt. or LETTER/ 71 note.pt. 72 editorial.pt. 73 CASE REPORT/ or CASE STUDY/ 74 (letter or comment*).ti. 75 or/70-74 76 RANDOMIZED CONTROLLED TRIAL/ or random*.ti,ab. 77 75 not 76 78 ANIMAL/ not HUMAN/ 79 NONHUMAN/ 80 exp ANIMAL EXPERIMENT/ 81 exp EXPERIMENTAL ANIMAL/ 82 ANIMAL MODEL/ 83 exp RODENT/ 84 (rat or rats or mouse or mice).ti. 85 or/77-84 86 69 not 85	67	0r/28-66
limit 68 to english language letter.pt. or LETTER/ note.pt. case REPORT/ or CASE STUDY/ (letter or comment*).ti. sor/70-74 RANDOMIZED CONTROLLED TRIAL/ or random*.ti,ab. ANIMAL/ not HUMAN/ NONHUMAN/ exp ANIMAL EXPERIMENT/ exp EXPERIMENTAL ANIMAL/ ANIMAL MODEL/ ANIMAL MODEL/ exp RODENT/ (rat or rats or mouse or mice).ti. or/77-84 66 69 not 85		27 and 67
70 letter.pt. or LETTER/ 71 note.pt. 72 editorial.pt. 73 CASE REPORT/ or CASE STUDY/ 74 (letter or comment*).ti. 75 or/70-74 76 RANDOMIZED CONTROLLED TRIAL/ or random*.ti,ab. 77 75 not 76 78 ANIMAL/ not HUMAN/ 79 NONHUMAN/ 80 exp ANIMAL EXPERIMENT/ 81 exp EXPERIMENTAL ANIMAL/ 82 ANIMAL MODEL/ 83 exp RODENT/ 84 (rat or rats or mouse or mice).ti. 85 or/77-84 86 69 not 85		
71 note.pt. 72 editorial.pt. 73 CASE REPORT/ or CASE STUDY/ 74 (letter or comment*).ti. 75 or/70-74 76 RANDOMIZED CONTROLLED TRIAL/ or random*.ti,ab. 77 75 not 76 78 ANIMAL/ not HUMAN/ 79 NONHUMAN/ 80 exp ANIMAL EXPERIMENT/ 81 exp EXPERIMENTAL ANIMAL/ 82 ANIMAL MODEL/ 83 exp RODENT/ 84 (rat or rats or mouse or mice).ti. 85 or/77-84 86 69 not 85		
72 editorial.pt. 73 CASE REPORT/ or CASE STUDY/ 74 (letter or comment*).ti. 75 or/70-74 76 RANDOMIZED CONTROLLED TRIAL/ or random*.ti,ab. 77 75 not 76 78 ANIMAL/ not HUMAN/ 79 NONHUMAN/ 80 exp ANIMAL EXPERIMENT/ 81 exp EXPERIMENTAL ANIMAL/ 82 ANIMAL MODEL/ 83 exp RODENT/ 84 (rat or rats or mouse or mice).ti. 85 or/77-84 86 69 not 85		
73 CASE REPORT/ or CASE STUDY/ 74 (letter or comment*).ti. 75 or/70-74 76 RANDOMIZED CONTROLLED TRIAL/ or random*.ti,ab. 77 75 not 76 78 ANIMAL/ not HUMAN/ 79 NONHUMAN/ 80 exp ANIMAL EXPERIMENT/ 81 exp EXPERIMENTAL ANIMAL/ 82 ANIMAL MODEL/ 83 exp RODENT/ 84 (rat or rats or mouse or mice).ti. 85 or/77-84 86 69 not 85		
74 (letter or comment*).ti. 75 or/70-74 76 RANDOMIZED CONTROLLED TRIAL/ or random*.ti,ab. 77 75 not 76 78 ANIMAL/ not HUMAN/ 79 NONHUMAN/ 80 exp ANIMAL EXPERIMENT/ 81 exp EXPERIMENTAL ANIMAL/ 82 ANIMAL MODEL/ 83 exp RODENT/ 84 (rat or rats or mouse or mice).ti. 85 or/77-84 86 69 not 85		•
75 or/70-74 76 RANDOMIZED CONTROLLED TRIAL/ or random*.ti,ab. 77 75 not 76 78 ANIMAL/ not HUMAN/ 79 NONHUMAN/ 80 exp ANIMAL EXPERIMENT/ 81 exp EXPERIMENTAL ANIMAL/ 82 ANIMAL MODEL/ 83 exp RODENT/ 84 (rat or rats or mouse or mice).ti. 85 or/77-84 86 69 not 85		
76 RANDOMIZED CONTROLLED TRIAL/ or random*.ti,ab. 77 75 not 76 78 ANIMAL/ not HUMAN/ 79 NONHUMAN/ 80 exp ANIMAL EXPERIMENT/ 81 exp EXPERIMENTAL ANIMAL/ 82 ANIMAL MODEL/ 83 exp RODENT/ 84 (rat or rats or mouse or mice).ti. 85 or/77-84 86 69 not 85		
77 75 not 76 78 ANIMAL/ not HUMAN/ 79 NONHUMAN/ 80 exp ANIMAL EXPERIMENT/ 81 exp EXPERIMENTAL ANIMAL/ 82 ANIMAL MODEL/ 83 exp RODENT/ 84 (rat or rats or mouse or mice).ti. 85 or/77-84 86 69 not 85		
78 ANIMAL/ not HUMAN/ 79 NONHUMAN/ 80 exp ANIMAL EXPERIMENT/ 81 exp EXPERIMENTAL ANIMAL/ 82 ANIMAL MODEL/ 83 exp RODENT/ 84 (rat or rats or mouse or mice).ti. 85 or/77-84 86 69 not 85		
79 NONHUMAN/ 80 exp ANIMAL EXPERIMENT/ 81 exp EXPERIMENTAL ANIMAL/ 82 ANIMAL MODEL/ 83 exp RODENT/ 84 (rat or rats or mouse or mice).ti. 85 or/77-84 86 69 not 85		
80 exp ANIMAL EXPERIMENT/ 81 exp EXPERIMENTAL ANIMAL/ 82 ANIMAL MODEL/ 83 exp RODENT/ 84 (rat or rats or mouse or mice).ti. 85 or/77-84 86 69 not 85		
81 exp EXPERIMENTAL ANIMAL/ 82 ANIMAL MODEL/ 83 exp RODENT/ 84 (rat or rats or mouse or mice).ti. 85 or/77-84 86 69 not 85		
82 ANIMAL MODEL/ 83 exp RODENT/ 84 (rat or rats or mouse or mice).ti. 85 or/77-84 86 69 not 85		
83 exp RODENT/ 84 (rat or rats or mouse or mice).ti. 85 or/77-84 86 69 not 85		
84 (rat or rats or mouse or mice).ti. 85 or/77-84 86 69 not 85		
85 or/77-84 86 69 not 85		•
86 69 not 85		,
87 17 and 86		
	87	17 and 86

Database: Cochrane Central Register of Controlled Trials

	of last search: 19/02/18
#	Searches MoSH descriptor: [ECONOMICS] this term only
1	MeSH descriptor: [ECONOMICS] this term only
2	MeSH descriptor: [VALUE OF LIFE] this term only
3	MeSH descriptor: [COSTS AND COST ANALYSIS] explode all trees MeSH descriptor: [ECONOMICS, HOSPITAL] explode all trees
4 5	MeSH descriptor: [ECONOMICS, MEDICAL] explode all trees
6	MeSH descriptor: [RESOURCE ALLOCATION] explode all trees
7	MeSH descriptor: [ECONOMICS, NURSING] this term only
8	MeSH descriptor: [ECONOMICS, PHARMACEUTICAL] this term only
9	MeSH descriptor: [FEES AND CHARGES] explode all trees
10	MeSH descriptor: [BUDGETS] explode all trees
11	budget*:ti,ab
12	cost*:ti,ab
13	(economic* or pharmaco?economic*):ti.ab
14	(price* or pricing*):ti,ab
15	(financ* or fee or fees or expenditure* or saving*):ti,ab
16	(value near/2 (money or monetary)):ti,ab
17	resourc* allocat*:ti,ab
18	(fund or funds or funding* or funded):ti,ab
19	(ration or rations or rationing* or rationed):ti.ab
20	#1 or #2 or #3 or #4 or #5 or #6 or #7 or #8 or #9 or #10 or #11 or #12 or #13 or #14 or #15 or #16 or #17 or #18 or #19
21	MeSH descriptor: [HYPERTENSION, PREGNANCY-INDUCED] this term only
22	MeSH descriptor: [PREGNANCY] this term only
23	MeSH descriptor: [HYPERTENSION] this term only
24	#2 and #3
25	MeSH descriptor: [PRE-ECLAMPSIA] this term only
26	MeSH descriptor: [HELLP SYNDROME] this term only
27	((pregnan* or gestation*) near/5 hypertensi*):ti
28	preeclamp*:ti,ab
29	pre eclamp*:ti,ab
30	HELLP:ti,ab
31	tox?emi*:ti,ab
32	#21 or #24 or #25 or #26 or #27 or #28 or #29 or #30 or #31
33	MeSH descriptor: [ADRENERGIC ALPHA-2 RECEPTOR AGONISTS] 2 tree(s) exploded
34	(alpha* near/3 Agonist?):ti,ab
35	(Brimonidine Tartrate or Clonidine or exmedetomidine or Guanabenz or Guanfacine or Medetomidine or Methyldopa or Xylazine):ti,ab
36	MeSH descriptor: [ADRENERGIC BETA-ANTAGONISTS] 2 tree(s) exploded
37	(Adrenergic beta* near/3 Antagonist?):ti,ab
38	Beta blocker?:ti,ab
39	(mixed near/3 blocker?):ti,ab
40	(Alprenolol or Bunolol or Bupranolol or Carteolol or Dihydroalprenolol or Iodocyanopindolol or Labetalol or Levobunolol or Metipranolol or Nadolol or Oxprenolol or Penbutolol or Pindolol or Propranolol or Sotalol or Timolol or Acebutolol or Atenolol or Betaxolol or Bisoprolol or Celiprolol or Metoprolol or Practolol or Butoxamine):ti,ab
41	MeSH descriptor: [CALCIUM CHANNEL BLOCKERS] 2 tree(s) exploded
42	(calcium channel near/3 (blocker? or antagonist?)):ti,ab
43	(Amlodipine or Amrinone or Bencyclane or Bepridil or Cinnarizine or Conotoxin? or Diltiazem or Felodipine or Fendiline or Flunarizine or Gallopamil or Isradipine or Lidoflazine or Mibefradil or Nicardipine or Nifedipine or Nimodipine or Nisoldipine or Nitrendipine or Perhexiline or Pregabalin or Prenylamine or Risedronate Sodium or Tiapamil Hydrochloride or Verapamil or omega-Agatoxin IVA or omega-Conotoxin?):ti,ab
44	Magnesium Sulfate:ti
45	MeSH descriptor: [DIURETICS] this term only
46	diuretic?:ti,ab
47	(Acetazolamide or Amiloride or Bendroflumethiazide or Bumetanide or Chlorothiazide or Chlorothialidone or Clopamide or Cyclopenthiazide or Ethacrynic Acid or Ethoxzolamide or Furosemide or Hydrochlorothiazide or Hydroflumethiazide or Indapamide or Metruside or Methazolamide or Methyclothiazide or Metolazone or Muzolimine or Polythiazide or Detacajum Citrate or Science or Tiperrofen or Tiperr
	Potassium Citrate or Spironolactone or Ticrynafen or Triamterene or Trichlormethiazide or Xipamide or Isosorbide or Mannitol or Canrenoic Acid or Canrenone):ti,ab
48	MeSH descriptor: [ANGIOTENSIN-CONVERTING ENZYME INHIBITORS] 1 tree(s) exploded

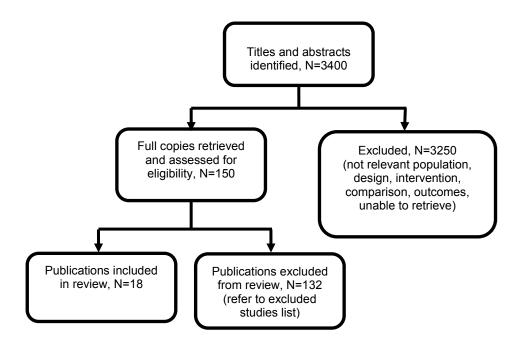
#	Searches
49	(angiotensin converting enzyme near/3 (antagonist? or inhibitor?)):ti,ab
50	(ACE near/3 (antagonist? or inhibitor?)):ti,ab
51	(Captopril or Cilazapril or Enalapril or Enalaprilat or Fosinopril or Lisinopril or Perindopril or Ramipril or Teprotide):ti,ab
52	MeSH descriptor: [ASPIRIN] this term only
53	(acetylsalicylic acid or aspirin?):ti
54	((elect* or plan*) near/3 deliver*):ti,ab
55	(expect* near/3 manag*):ti,ab
56	(tight* near/3 (manag* or control*)):ti,ab
57	MeSH descriptor: [BLOOD PRESSURE DETERMINATION] this term only
58	MeSH descriptor: [BLOOD PRESSURE MONITORING, AMBULATORY] this term only
59	((Automat* or ambulatory or self*) near/3 blood pressure?):ti,ab
60	MeSH descriptor: [EXERCISE] 2 tree(s) exploded
61	exercis*:ti
62	(physical* activ* or swim* or cycl* or sport? or run* or jog* or walk* or stair climb* or gym* or resistance train* or yoga or pilates):ti,ab
63	MeSH descriptor: [DIET] 1 tree(s) exploded
64	diet*:ti
65	(calor* near/3 restrict*):ti,ab
66	((portion? or serving) near/3 size?):ti,ab
67	((low* or restrict*) near/3 (salt or sodium)):ti,ab
68	#33 or #34 or #35 or #36 or #37 or #38 or #39 or #40 or #41 or #42 or #43 or #44 or #45 or #46 or #47 or #48 or #49 or #50 or #51 or #52 or #53 or #54 or #55 or #56 or #57 or #58 or #59 or #60 or #61 or #62 or #63 or #64 or #65 or #66 or #67
69	#12 and #48
70	#20 and #69

Databases: Health Technology Assessment; and NHS Economic Evaluation Database

#	Searches
1	MeSH descriptor: [HYPERTENSION, PREGNANCY-INDUCED] this term only
2	MeSH descriptor: [PREGNANCY] this term only
3	MeSH descriptor: [HYPERTENSION] this term only
4	#2 and #3
5	MeSH descriptor: [PRE-ECLAMPSIA] this term only
6	MeSH descriptor: [HELLP SYNDROME] this term only
7	((pregnan* or gestation*) near/5 hypertensi*):ti
8	preeclamp*:ti,ab
9	pre eclamp*:ti,ab
10	HELLP:ti,ab
11	tox?emi*:ti,ab
12	#1 or #4 or #5 or #6 or #7 or #8 or #9 or #10 or #11
13	MeSH descriptor: [ADRENERGIC ALPHA-2 RECEPTOR AGONISTS] 2 tree(s) exploded
14	(alpha* near/3 Agonist?):ti,ab
15	(Brimonidine Tartrate or Clonidine or exmedetomidine or Guanabenz or Guanfacine or Medetomidine or Methyldopa or Xylazine):ti,ab
16	MeSH descriptor: [ADRENERGIC BETA-ANTAGONISTS] 2 tree(s) exploded
17	(Adrenergic beta* near/3 Antagonist?):ti,ab
18	Beta blocker?:ti,ab
19	(mixed near/3 blocker?):ti,ab
20	(Alprenolol or Bunolol or Bupranolol or Carteolol or Dihydroalprenolol or Iodocyanopindolol or Labetalol or Levobunolol or Metipranolol or Nadolol or Oxprenolol or Penbutolol or Pindolol or Propranolol or Sotalol or Timolol or Acebutolol or Atenolol or Betaxolol or Bisoprolol or Celiprolol or Metoprolol or Practolol or Butoxamine):ti,ab
21	MeSH descriptor: [CALCIUM CHANNEL BLOCKERS] 2 tree(s) exploded
22	(calcium channel near/3 (blocker? or antagonist?)):ti,ab
23	(Amlodipine or Amrinone or Bencyclane or Bepridil or Cinnarizine or Conotoxin? or Diltiazem or Felodipine or Fendiline or Flunarizine or Gallopamil or Isradipine or Lidoflazine or Mibefradil or Nicardipine or Nifedipine or Nimodipine or Nisoldipine or Nitrendipine or Perhexiline or Pregabalin or Prenylamine or Risedronate Sodium or Tiapamil Hydrochloride or Verapamil or omega-Agatoxin IVA or omega-Conotoxin?):ti,ab
24	Magnesium Sulfate:ti

MeSH descriptor: [DIURETICS] this term only diuretic?ti,ab (Acetazolamide or Amiloride or Bendroflumethiazide or Bumetanide or Chlorothiazide or Chlorthalidone or Clopamide or Cyclopenthiazide or Ethacrynic Acid or Ethoxzolamide or Furosemide or Hydrochlorothiazide or Hydroflumethiazide or Indapamide or Mefruside or Methazolamide or Methyclothiazide or Metolazone or Muzolimine or Polythiazide or Potassium Citrate or Spironolactone or Ticrynafen or Triamterene or Trichlormethiazide or Xipamide or Isosorbide or Mannitol or Canrenoic Acid or Canrenone):ti,ab MeSH descriptor: [ANGIOTENSIN-CONVERTING ENZYME INHIBITORS] 1 tree(s) exploded (angiotensin converting enzyme near/3 (antagonist? or inhibitor?)):ti,ab (Captopril or Cilazapril or Enalapril or Enalaprilat or Fosinopril or Lisinopril or Perindopril or Ramipril or Teprotide):ti,ab MeSH descriptor: [ASPIRIN] this term only ((elect* or plan*) near/3 deliver*):ti,ab ((expect* near/3 manag*):ti,ab ((ight* near/3 (manag* or control*)):ti,ab MeSH descriptor: [BLOOD PRESSURE DETERMINATION] this term only MeSH descriptor: [BLOOD PRESSURE DETERMINATION] this term only ((Automat* or ambulatory or self*) near/3 blood pressure?):ti,ab MeSH descriptor: [EXERCISE] 2 tree(s) exploded exercis*:ti ((physical* acitv* or swim* or cycl* or sport? or run* or jog* or walk* or stair climb* or gym* or resistance train* or yoga or pilates):ti,ab MeSH descriptor: [DIET] 1 tree(s) exploded diet*:ti ((calor* near/3 restrict*):ti,ab ((gortion? or serving) near/3 size?):ti,ab ((gortion? or restrict*) near/3 (salt or sodium)):ti,ab ### 13 or #14 or #15 or #16 or #17 or #18 or #19 or #20 or #21 or #22 or #23 or #24 or #25 or #26 or #27 or #28 or #29 or #30 or #31 or #32 or #33 or #34 or #35 or #36 or #37 or #38 or #39 or #40 or #41 or #42 or #43 or #44 or #45 or #46 or #47 ### 12 and #48	#	Searches
 (Acetazolamide or Amiloride or Bendroflumethiazide or Bumetanide or Chlorothiazide or Chlorothalidone or Clopamide or Cyclopenthiazide or Ethacrynic Acid or Ethoxzolamide or Furosemide or Hydrochlorothiazide or Hydroflumethiazide or Indapamide or Mefruside or Methyclothiazide or Hydrochlorothiazide or Poltasium Citrate or Spironolactone or Ticrynafen or Triamterene or Trichlormethiazide or Xipamide or Isosorbide or Mannitol or Canrenoic Acid or Canrenone):ti,ab MeSH descriptor: [ANGIOTENSIN-CONVERTING ENZYME INHIBITORS] 1 tree(s) exploded (angiotensin converting enzyme near/3 (antagonist? or inhibitor?)):ti,ab (ACE near/3 (antagonist? or inhibitor?)):ti,ab (Captopril or Cilazapril or Enalapril or Enalaprilat or Fosinopril or Lisinopril or Perindopril or Ramipril or Teprotide):ti,ab MeSH descriptor: [ASPIRIN] this term only (acetylsalicylic acid or aspirin?):ti ((e)expect* near/3 manag*):ti,ab ((e)expect* near/3 manag*):ti,ab ((e)expect* near/3 manag*):ti,ab ((expect* or plan*) near/3 deliver*):ti,ab ((expect* or plan*) near/3 subject or control*)):ti,ab MeSH descriptor: [BLOOD PRESSURE DETERMINATION] this term only ((Automat* or ambulatory or self*) near/3 blood pressure?):ti,ab MeSH descriptor: [EXERCISE] 2 tree(s) exploded exercis*:ti ((physical* activ* or swim* or cycl* or sport? or run* or jog* or walk* or stair climb* or gym* or resistance train* or yoga or pilates):ti,ab ((portion? or serving) near/3 size?):ti,ab ((portion? or serving) near/3 size?):ti,ab ((portion? or serving) near/3 (salt or sodium)):ti,ab #13 or #14 or #15 or #16 or #17 or #18 or #19 or #20 or #21 or #22 or #23 or #24 or #25 or #26 or #27 or #28 or #29 or #30 or #31 or #32 or #33 or #34 or #35 or #36 or #37 or #38 or #39 or #40 or #41 or #42 or #44 or #45 or #46 or #4	25	MeSH descriptor: [DIURETICS] this term only
or Cyclopenthiazide or Ethacrynic Acid or Ethoxzolamide or Furosemide or Hydrochlorothiazide or Hydroflumethiazide or Indapamide or Methruside or Methazolamide or Methyclothiazide or Metolazone or Muzolimine or Polythiazide or Potassium Citrate or Spironolactone or Ticrynafen or Triamterene or Trichlormethiazide or Xipamide or Isosorbide or Mannitol or Canrenoic Acid or Canrenone):ti, ab MeSH descriptor: [ANGIOTENSIN-CONVERTING ENZYME INHIBITORS] 1 tree(s) exploded (angiotensin converting enzyme near/3 (antagonist? or inhibitor?)):ti, ab (ACE near/3 (antagonist? or inhibitor?)):ti, ab (Captopril or Cilazapril or Enalapril or Enalaprilat or Fosinopril or Lisinopril or Perindopril or Ramipril or Teprotide):ti, ab MeSH descriptor: [ASPIRIN] this term only (acetylsalicylic acid or aspirin?):ti ((elect* or plan*) near/3 deliver*):ti, ab (expect* near/3 manag*):ti, ab (tight* near/3 (manag* or control*)):ti, ab (tight* near/3 (manag* or control*)):ti, ab MeSH descriptor: [BLOOD PRESSURE DETERMINATION] this term only ((Automat* or ambulatory or self*) near/3 blood pressure?):ti, ab MeSH descriptor: [EXERCISE] 2 tree(s) exploded exercis*:ti (physical* activ* or swim* or cycl* or sport? or run* or jog* or walk* or stair climb* or gym* or resistance train* or yoga or pilates):ti, ab MeSH descriptor: [DIET] 1 tree(s) exploded diet*:ti ((calor* near/3 restrict*):ti, ab (((portion? or serving) near/3 size?):ti, ab (((portion? or serving) near/3 (salt or sodium)):ti, ab #13 or #14 or #15 or #16 or #17 or #18 or #19 or #20 or #21 or #22 or #23 or #24 or #25 or #26 or #27 or #28 or #29 or #30 or #31 or #32 or #33 or #34 or #35 or #36 or #37 or #38 or #39 or #40 or #41 or #42 or #43 or #44 or #45 or #46 or #47	26	diuretic?:ti.ab
 (angiotensin converting enzyme near/3 (antagonist? or inhibitor?)):ti,ab (ACE near/3 (antagonist? or inhibitor?)):ti,ab (Captopril or Cilazapril or Enalapril or Enalaprilat or Fosinopril or Lisinopril or Perindopril or Ramipril or Teprotide):ti,ab MeSH descriptor: [ASPIRIN] this term only (acetylsalicylic acid or aspirin?):ti ((elect* or plan*) near/3 deliver*):ti,ab ((espect* near/3 manag*):ti,ab (tight* near/3 (manag* or control*)):ti,ab MeSH descriptor: [BLOOD PRESSURE DETERMINATION] this term only MeSH descriptor: [BLOOD PRESSURE MONITORING, AMBULATORY] this term only ((Automat* or ambulatory or self*) near/3 blood pressure?):ti,ab MeSH descriptor: [EXERCISE] 2 tree(s) exploded exercis*:ti (physical* activ* or swim* or cycl* or sport? or run* or jog* or walk* or stair climb* or gym* or resistance train* or yoga or pilates):ti,ab MeSH descriptor: [DIET] 1 tree(s) exploded diet*:ti (calor* near/3 restrict*):ti,ab ((portion? or serving) near/3 size?):ti,ab ((low* or restrict*) near/3 (salt or sodium)):ti,ab #13 or #14 or #15 or #16 or #17 or #18 or #19 or #20 or #21 or #22 or #23 or #24 or #25 or #26 or #27 or #28 or #29 or #30 or #31 or #32 or #33 or #34 or #35 or #36 or #37 or #38 or #39 or #40 or #41 or #42 or #43 or #44 or #45 or #46 or #47 	27	or Cyclopenthiazide or Ethacrynic Acid or Ethoxzolamide or Furosemide or Hydrochlorothiazide or Hydroflumethiazide or Indapamide or Mefruside or Methazolamide or Methyclothiazide or Metolazone or Muzolimine or Polythiazide or Potassium Citrate or Spironolactone or Ticrynafen or Triamterene or Trichlormethiazide or Xipamide or Isosorbide or
(ACE near/3 (antagonist? or inhibitor?)):ti,ab (Captopril or Cilazapril or Enalapril or Enalaprilat or Fosinopril or Lisinopril or Perindopril or Ramipril or Teprotide):ti,ab MeSH descriptor: [ASPIRIN] this term only ((elect* or plan*) near/3 deliver*):ti,ab ((expect* near/3 manag*):ti,ab ((ight* near/3 (manag* or control*)):ti,ab ((ight* near/3 (manag* or control*)):ti,ab ((ight* near/3 (manag* or control*)):ti,ab ((Automat* or ambulatory or self*) near/3 blood pressure?):ti,ab ((Automat* or ambulatory or self*) near/3 blood pressure?):ti,ab MeSH descriptor: [EXERCISE] 2 tree(s) exploded (physical* activ* or swim* or cycl* or sport? or run* or jog* or walk* or stair climb* or gym* or resistance train* or yoga or pilates):ti,ab MeSH descriptor: [DIET] 1 tree(s) exploded diet*:ti ((calor* near/3 restrict*):ti,ab (((portion? or serving) near/3 size?):ti,ab (((low* or restrict*) near/3 (salt or sodium)):ti,ab #13 or #14 or #15 or #16 or #17 or #18 or #19 or #20 or #21 or #22 or #23 or #24 or #25 or #26 or #27 or #28 or #29 or #30 or #31 or #32 or #33 or #34 or #35 or #36 or #37 or #38 or #39 or #40 or #41 or #42 or #43 or #44 or #45 or #46 or #47	28	MeSH descriptor: [ANGIOTENSIN-CONVERTING ENZYME INHIBITORS] 1 tree(s) exploded
Captopril or Cilazapril or Enalaprilat or Fosinopril or Lisinopril or Perindopril or Ramipril or Teprotide):ti,ab MeSH descriptor: [ASPIRIN] this term only (acetylsalicylic acid or aspirin?):ti ((elect* or plan*) near/3 deliver*):ti,ab ((expect* near/3 manag*):ti,ab ((ight* near/3 (manag* or control*)):ti,ab MeSH descriptor: [BLOOD PRESSURE DETERMINATION] this term only MeSH descriptor: [BLOOD PRESSURE MONITORING, AMBULATORY] this term only ((Automat* or ambulatory or self*) near/3 blood pressure?):ti,ab MeSH descriptor: [EXERCISE] 2 tree(s) exploded exercis*:ti ((physical* activ* or swim* or cycl* or sport? or run* or jog* or walk* or stair climb* or gym* or resistance train* or yoga or pilates):ti,ab MeSH descriptor: [DIET] 1 tree(s) exploded diet*:ti ((calor* near/3 restrict*):ti,ab (((portion? or serving) near/3 (salt or sodium)):ti,ab #13 or #14 or #15 or #16 or #17 or #18 or #19 or #20 or #21 or #22 or #23 or #24 or #25 or #26 or #27 or #28 or #29 or #30 or #31 or #32 or #33 or #34 or #35 or #36 or #37 or #38 or #39 or #40 or #41 or #42 or #43 or #44 or #45 or #46 or #47	29	(angiotensin converting enzyme near/3 (antagonist? or inhibitor?)):ti,ab
MeSH descriptor: [ASPIRIN] this term only (acetylsalicylic acid or aspirin?):ti ((elect* or plan*) near/3 deliver*):ti,ab (expect* near/3 manag*):ti,ab (tight* near/3 (manag* or control*)):ti,ab MeSH descriptor: [BLOOD PRESSURE DETERMINATION] this term only ((Automat* or ambulatory or self*) near/3 blood pressure?):ti,ab MeSH descriptor: [EXERCISE] 2 tree(s) exploded exercis*:ti (physical* activ* or swim* or cycl* or sport? or run* or jog* or walk* or stair climb* or gym* or resistance train* or yoga or pilates):ti,ab MeSH descriptor: [DIET] 1 tree(s) exploded diet*:ti (calor* near/3 restrict*):ti,ab ((low* or restrict*) near/3 (salt or sodium)):ti,ab #13 or #14 or #15 or #16 or #17 or #18 or #19 or #20 or #21 or #22 or #23 or #24 or #25 or #26 or #27 or #28 or #29 or #30 or #31 or #32 or #33 or #34 or #35 or #36 or #37 or #38 or #39 or #40 or #41 or #42 or #43 or #44 or #45 or #46 or #47	30	(ACE near/3 (antagonist? or inhibitor?)):ti,ab
(acetylsalicylic acid or aspirin?):ti ((elect* or plan*) near/3 deliver*):ti,ab ((expect* near/3 manag*):ti,ab ((itight* near/3 (manag* or control*)):ti,ab MeSH descriptor: [BLOOD PRESSURE DETERMINATION] this term only ((Automat* or ambulatory or self*) near/3 blood pressure?):ti,ab MeSH descriptor: [EXERCISE] 2 tree(s) exploded exercis*:ti ((physical* activ* or swim* or cycl* or sport? or run* or jog* or walk* or stair climb* or gym* or resistance train* or yoga or pilates):ti,ab MeSH descriptor: [DIET] 1 tree(s) exploded diet*:ti ((calor* near/3 restrict*):ti,ab ((calor* near/3 restrict*):ti,ab (((low* or restrict*) near/3 (salt or sodium)):ti,ab H13 or #14 or #15 or #16 or #17 or #18 or #19 or #20 or #21 or #22 or #23 or #24 or #25 or #26 or #27 or #28 or #29 or #30 or #31 or #32 or #33 or #34 or #35 or #36 or #37 or #38 or #39 or #40 or #41 or #42 or #43 or #44 or #45 or #46 or #47	31	(Captopril or Cilazapril or Enalapril or Enalaprilat or Fosinopril or Lisinopril or Perindopril or Ramipril or Teprotide):ti,ab
((elect* or plan*) near/3 deliver*):ti,ab (expect* near/3 manag*):ti,ab (tight* near/3 (manag* or control*)):ti,ab MeSH descriptor: [BLOOD PRESSURE DETERMINATION] this term only MeSH descriptor: [BLOOD PRESSURE MONITORING, AMBULATORY] this term only ((Automat* or ambulatory or self*) near/3 blood pressure?):ti,ab MeSH descriptor: [EXERCISE] 2 tree(s) exploded exercis*:ti (physical* activ* or swim* or cycl* or sport? or run* or jog* or walk* or stair climb* or gym* or resistance train* or yoga or pilates):ti,ab MeSH descriptor: [DIET] 1 tree(s) exploded diet*:ti (calor* near/3 restrict*):ti,ab ((portion? or serving) near/3 size?):ti,ab ((low* or restrict*) near/3 (salt or sodium)):ti,ab #13 or #14 or #15 or #16 or #17 or #18 or #19 or #20 or #21 or #22 or #23 or #24 or #25 or #26 or #27 or #28 or #29 or #30 or #31 or #32 or #33 or #34 or #35 or #36 or #37 or #38 or #39 or #40 or #41 or #42 or #43 or #44 or #45 or #46 or #47	32	MeSH descriptor: [ASPIRIN] this term only
(expect* near/3 manag*):ti,ab (tight* near/3 (manag* or control*)):ti,ab MeSH descriptor: [BLOOD PRESSURE DETERMINATION] this term only MeSH descriptor: [BLOOD PRESSURE MONITORING, AMBULATORY] this term only ((Automat* or ambulatory or self*) near/3 blood pressure?):ti,ab MeSH descriptor: [EXERCISE] 2 tree(s) exploded exercis*:ti (physical* activ* or swim* or cycl* or sport? or run* or jog* or walk* or stair climb* or gym* or resistance train* or yoga or pilates):ti,ab MeSH descriptor: [DIET] 1 tree(s) exploded diet*:ti (calor* near/3 restrict*):ti,ab ((portion? or serving) near/3 size?):ti,ab ((low* or restrict*) near/3 (salt or sodium)):ti,ab #13 or #14 or #15 or #16 or #17 or #18 or #19 or #20 or #21 or #22 or #23 or #24 or #25 or #26 or #27 or #28 or #29 or #30 or #31 or #32 or #33 or #34 or #35 or #36 or #37 or #38 or #39 or #40 or #41 or #42 or #43 or #44 or #45 or #46 or #47	33	(acetylsalicylic acid or aspirin?):ti
(tight* near/3 (manag* or control*)):ti,ab MeSH descriptor: [BLOOD PRESSURE DETERMINATION] this term only MeSH descriptor: [BLOOD PRESSURE MONITORING, AMBULATORY] this term only ((Automat* or ambulatory or self*) near/3 blood pressure?):ti,ab MeSH descriptor: [EXERCISE] 2 tree(s) exploded exercis*:ti (physical* activ* or swim* or cycl* or sport? or run* or jog* or walk* or stair climb* or gym* or resistance train* or yoga or pilates):ti,ab MeSH descriptor: [DIET] 1 tree(s) exploded diet*:ti (calor* near/3 restrict*):ti,ab ((portion? or serving) near/3 size?):ti,ab ((low* or restrict*) near/3 (salt or sodium)):ti,ab #13 or #14 or #15 or #16 or #17 or #18 or #19 or #20 or #21 or #22 or #23 or #24 or #25 or #26 or #27 or #28 or #29 or #30 or #31 or #32 or #33 or #34 or #35 or #36 or #37 or #38 or #39 or #40 or #41 or #42 or #43 or #44 or #45 or #46 or #47	34	((elect* or plan*) near/3 deliver*):ti,ab
MeSH descriptor: [BLOOD PRESSURE DETERMINATION] this term only MeSH descriptor: [BLOOD PRESSURE MONITORING, AMBULATORY] this term only ((Automat* or ambulatory or self*) near/3 blood pressure?):ti,ab MeSH descriptor: [EXERCISE] 2 tree(s) exploded exercis*:ti (physical* activ* or swim* or cycl* or sport? or run* or jog* or walk* or stair climb* or gym* or resistance train* or yoga or pilates):ti,ab MeSH descriptor: [DIET] 1 tree(s) exploded diet*:ti (calor* near/3 restrict*):ti,ab ((portion? or serving) near/3 size?):ti,ab ((low* or restrict*) near/3 (salt or sodium)):ti,ab #13 or #14 or #15 or #16 or #17 or #18 or #19 or #20 or #21 or #22 or #23 or #24 or #25 or #26 or #27 or #28 or #29 or #30 or #31 or #32 or #33 or #34 or #35 or #36 or #37 or #38 or #39 or #40 or #41 or #42 or #43 or #44 or #45 or #46 or #47	35	(expect* near/3 manag*):ti,ab
MeSH descriptor: [BLOOD PRESSURE MONITORING, AMBULATORY] this term only ((Automat* or ambulatory or self*) near/3 blood pressure?):ti,ab MeSH descriptor: [EXERCISE] 2 tree(s) exploded exercis*:ti (physical* activ* or swim* or cycl* or sport? or run* or jog* or walk* or stair climb* or gym* or resistance train* or yoga or pilates):ti,ab MeSH descriptor: [DIET] 1 tree(s) exploded diet*:ti (calor* near/3 restrict*):ti,ab ((portion? or serving) near/3 size?):ti,ab ((low* or restrict*) near/3 (salt or sodium)):ti,ab #13 or #14 or #15 or #16 or #17 or #18 or #19 or #20 or #21 or #22 or #23 or #24 or #25 or #26 or #27 or #28 or #29 or #30 or #31 or #32 or #33 or #34 or #35 or #36 or #37 or #38 or #39 or #40 or #41 or #42 or #43 or #44 or #45 or #46 or #47	36	(tight* near/3 (manag* or control*)):ti,ab
 ((Automat* or ambulatory or self*) near/3 blood pressure?):ti,ab MeSH descriptor: [EXERCISE] 2 tree(s) exploded exercis*:ti (physical* activ* or swim* or cycl* or sport? or run* or jog* or walk* or stair climb* or gym* or resistance train* or yoga or pilates):ti,ab MeSH descriptor: [DIET] 1 tree(s) exploded diet*:ti (calor* near/3 restrict*):ti,ab ((portion? or serving) near/3 size?):ti,ab ((low* or restrict*) near/3 (salt or sodium)):ti,ab #13 or #14 or #15 or #16 or #17 or #18 or #19 or #20 or #21 or #22 or #23 or #24 or #25 or #26 or #27 or #28 or #29 or #30 or #31 or #32 or #33 or #34 or #35 or #36 or #37 or #38 or #39 or #40 or #41 or #42 or #43 or #44 or #45 or #46 or #47 	37	MeSH descriptor: [BLOOD PRESSURE DETERMINATION] this term only
 MeSH descriptor: [EXERCISE] 2 tree(s) exploded exercis*:ti (physical* activ* or swim* or cycl* or sport? or run* or jog* or walk* or stair climb* or gym* or resistance train* or yoga or pilates):ti,ab MeSH descriptor: [DIET] 1 tree(s) exploded diet*:ti (calor* near/3 restrict*):ti,ab ((portion? or serving) near/3 size?):ti,ab ((low* or restrict*) near/3 (salt or sodium)):ti,ab #13 or #14 or #15 or #16 or #17 or #18 or #19 or #20 or #21 or #22 or #23 or #24 or #25 or #26 or #27 or #28 or #29 or #30 or #31 or #32 or #33 or #34 or #35 or #36 or #37 or #38 or #39 or #40 or #41 or #42 or #43 or #44 or #45 or #46 or #47 	38	MeSH descriptor: [BLOOD PRESSURE MONITORING, AMBULATORY] this term only
 exercis*:ti (physical* activ* or swim* or cycl* or sport? or run* or jog* or walk* or stair climb* or gym* or resistance train* or yoga or pilates):ti,ab MeSH descriptor: [DIET] 1 tree(s) exploded diet*:ti (calor* near/3 restrict*):ti,ab ((portion? or serving) near/3 size?):ti,ab ((low* or restrict*) near/3 (salt or sodium)):ti,ab #13 or #14 or #15 or #16 or #17 or #18 or #19 or #20 or #21 or #22 or #23 or #24 or #25 or #26 or #27 or #28 or #29 or #30 or #31 or #32 or #33 or #34 or #35 or #36 or #37 or #38 or #39 or #40 or #41 or #42 or #43 or #44 or #45 or #46 or #47 	39	((Automat* or ambulatory or self*) near/3 blood pressure?):ti,ab
 42 (physical* activ* or swim* or cycl* or sport? or run* or jog* or walk* or stair climb* or gym* or resistance train* or yoga or pilates):ti, ab 43 MeSH descriptor: [DIET] 1 tree(s) exploded 44 diet*:ti 45 (calor* near/3 restrict*):ti, ab 46 ((portion? or serving) near/3 size?):ti, ab 47 ((low* or restrict*) near/3 (salt or sodium)):ti, ab 48 #13 or #14 or #15 or #16 or #17 or #18 or #19 or #20 or #21 or #22 or #23 or #24 or #25 or #26 or #27 or #28 or #29 or #30 or #31 or #32 or #33 or #34 or #35 or #36 or #37 or #38 or #39 or #40 or #41 or #42 or #43 or #44 or #45 or #46 or #47 	40	MeSH descriptor: [EXERCISE] 2 tree(s) exploded
or pilates):ti,ab 43 MeSH descriptor: [DIET] 1 tree(s) exploded 44 diet*:ti 45 (calor* near/3 restrict*):ti,ab 46 ((portion? or serving) near/3 size?):ti,ab 47 ((low* or restrict*) near/3 (salt or sodium)):ti,ab 48 #13 or #14 or #15 or #16 or #17 or #18 or #19 or #20 or #21 or #22 or #23 or #24 or #25 or #26 or #27 or #28 or #29 or #30 or #31 or #32 or #33 or #34 or #35 or #36 or #37 or #38 or #39 or #40 or #41 or #42 or #43 or #44 or #45 or #46 or #47	41	exercis*:ti
 diet*:ti (calor* near/3 restrict*):ti,ab ((portion? or serving) near/3 size?):ti,ab ((low* or restrict*) near/3 (salt or sodium)):ti,ab #13 or #14 or #15 or #16 or #17 or #18 or #19 or #20 or #21 or #22 or #23 or #24 or #25 or #26 or #27 or #28 or #29 or #30 or #31 or #32 or #33 or #34 or #35 or #36 or #37 or #38 or #39 or #40 or #41 or #42 or #43 or #44 or #45 or #46 or #47 	42	
45 (calor* near/3 restrict*):ti,ab 46 ((portion? or serving) near/3 size?):ti,ab 47 ((low* or restrict*) near/3 (salt or sodium)):ti,ab 48 #13 or #14 or #15 or #16 or #17 or #18 or #19 or #20 or #21 or #22 or #23 or #24 or #25 or #26 or #27 or #28 or #29 or #30 or #31 or #32 or #33 or #34 or #35 or #36 or #37 or #38 or #39 or #40 or #41 or #42 or #43 or #44 or #45 or #46 or #47	43	MeSH descriptor: [DIET] 1 tree(s) exploded
46 ((portion? or serving) near/3 size?):ti,ab 47 ((low* or restrict*) near/3 (salt or sodium)):ti,ab 48 #13 or #14 or #15 or #16 or #17 or #18 or #19 or #20 or #21 or #22 or #23 or #24 or #25 or #26 or #27 or #28 or #29 or #30 or #31 or #32 or #33 or #34 or #35 or #36 or #37 or #38 or #39 or #40 or #41 or #42 or #43 or #44 or #45 or #46 or #47	44	diet*:ti
47 ((low* or restrict*) near/3 (salt or sodium)):ti,ab 48 #13 or #14 or #15 or #16 or #17 or #18 or #19 or #20 or #21 or #22 or #23 or #24 or #25 or #26 or #27 or #28 or #29 or #30 or #31 or #32 or #33 or #34 or #35 or #36 or #37 or #38 or #39 or #40 or #41 or #42 or #43 or #44 or #45 or #46 or #47	45	(calor* near/3 restrict*):ti,ab
48 #13 or #14 or #15 or #16 or #17 or #18 or #19 or #20 or #21 or #22 or #23 or #24 or #25 or #26 or #27 or #28 or #29 or #30 or #31 or #32 or #33 or #34 or #35 or #36 or #37 or #38 or #39 or #40 or #41 or #42 or #43 or #44 or #45 or #46 or #47	46	((portion? or serving) near/3 size?):ti,ab
#30 or #31 or #32 or #33 or #34 or #35 or #36 or #37 or #38 or #39 or #40 or #41 or #42 or #43 or #44 or #45 or #46 or #47	47	((low* or restrict*) near/3 (salt or sodium)):ti,ab
49 #12 and #48	48	#30 or #31 or #32 or #33 or #34 or #35 or #36 or #37 or #38 or #39 or #40 or #41 or #42 or #43 or #44 or #45 or #46 or
	49	#12 and #48

Appendix C – Clinical evidence study selection



Appendex D – Clinical evidence tables

Table 4: Clinical evidence tables

Table 4: Clinical	OTTAGITO TAB	100			l.		
Study details	Participants			Interventions	Methods	Outcomes and Results	Comments
Full citation	Sample size		Interventions	Details	Results	Limitations	
randomised trial of low dose aspirin for the prevention of maternal and fetal complications in high risk pregnant women. ECPPA (Estudo Colaborativo para Prevenção da Pré-eclampsia com Aspirina) Collaborative Group, British Journal of Obstetrics and Gynaecology, 103, 39-47, 1996 Ref Id 787414 Country/ies where the study was carried out Brazil	Total population N = 1009 (n = 4 aspirin, n = 511 placebo) Women with ch N = 473 (n = 24 aspirin, n = 231 placebo) Characteristics Demographics entire population subgroup of work hypertension. Age, mean ± SD, years Estimated gestation at randomisation	498 randomise randomise 42 randomise randomise are reported on only, not	d to tension: ed to d to	Aspirin group: 60mg aspirin to be taken daily Placebo group: identical appearing placebo tablets containing cornstarch and microcrystalline cellulose.	Women were instructed to take their allocated intervention daily from 12 weeks (or immediately after randomisation, if this was later than 12 weeks gestation) until delivery. Computer generated randomisation lists were prepared by the Clinical Trial Service Unit, Oxford University. Baseline details of the women were recorded directly on the lists, and only after complete baseline information had been provided was a specific numbered trial treatment pack allocated. The study was analysed on an intention to treat basis. The study was double blind, with the contents of the treatment pack not to be revealed unless there was a clear medical reason for the treatment to be known.	Pre-eclampsia in women with chronic hypertension† Aspirin group: 23/231 Placebo group: 16/224 Preterm delivery < 37 weeks in women with chronic hypertension‡ Aspirin group: 56/231 Placebo group: 70/225 IUGR <3rd centile for sex and estimated maturity in women with chronic hypertension Aspirin group: 26/233 Placebo group: 26/226	Methodological limitations assessed using the Cochrane collaboration's tool for assessing risk of bias Random sequence generation: low risk (computer generated randomisation lists prepared by third party) Allocation concealment: unclear risk (no details reported. Authors state that allocation was only revealed if medically necessary during the trial, but no information as to how this data was released and who had access to the data) Blinding of participants and personnel: low risk (double blinded trial)

Study details	Participants		Participants		Interventions	Methods	Outcomes and Results	Comments
Study details Study type Multicentre RCT Aim of the study To determine whether low dose aspirin is effective in women at particularly high risk of adverse outcomes associated with pre-eclampsia. Study dates December 1989 to March 1993.	Participants mean ± SD, weeks < 12 weeks†, n (%) 12 ≤ 20 weeks, n (%) > 20 ≤ 28 weeks, n (%) > 28 weeks, n (%)	18 (4) 186 (37) 194 (39)	20 (4) 161 (32) 233 (46) 97 (19)	Interventions	Methods A sample size calculation is not reported. Pre-eclampsia was defined as the development of hypertension plus the detection of protein in the urine after randomisation. Hypertension was defined as a rise of ≥25 mmHg to a level of 90mmHg or higher for those with a baseline diastolic BP of <90mmHg. For those with a baseline diastolic of 90mmHg or above, an increment of 15mmHg was required.	Outcomes and Results Stillbirths and neonatal deaths in women with chronic hypertension Aspirin group: 22/233 Placebo group: 17/226 † data included in the individual participant meta-analysis by Askie 2007 ‡n.b. these data are not included in the individual participant meta-analysis by Van Vliet 2017. This is presumed to be because	Blinding of outcome assessment: low risk (double blinded trial) Blinding (performance bias and detection bias): low risk (see above information) Incomplete outcome data: low risk (drop-out 4% and no difference between groups) Selective reporting: low risk Other information	
Source of funding Sterling Drugs provided funding,	Systolic BP, mean ± SD, mmHg	127.3 ± 20.5	126.8 ± 20.5			data on spontaneous onset of delivery versus induction were unavailable.	company funded trial.	
and also supplied thee intervention and placebo drugs. Authors state that the	< 120 mmHg, n (%)	153 (31)	159 (31)					
study was designed, conducted, analysed and	120-139 mmHg, n (%)	171 (34)	183 (36)					
interpreted independently of the commercial sponsor.	≥ 140 mmHg, n (%)	174 (35)	169 (33)					

Study details	Participants			Interventions	Methods	Outcomes and Results	Comments
	Diastolic BP, mean ± SD, mmHg	81.3 ± 15.0	80.3 ± 14.8				
	< 90 mmHg, n (%)	314 (63)	333 (65)				
	90 - 109 mmHg, n (%)	155 (31)	159 (31)				
	≥ 110 mmHg, n (%)	29 (6)	19 (4)				
	Chronic hypertension, n (%)	242 (49)	231 (45)				
	† women rando were to start the weeks' gestation	e intervention					
	Women between gestation		2 weeks'				
	At sufficient risk its sequelae for aspirin to be co without clear in against its use responsible clir included, for ex	the use of ontemplated dications fo (in the view nician). Rea	low dose , but r or of the sons				

Study details	Participants	Interventions	Methods	Outcomes and Results	Comments
	hypertension, primigravity (especially with other risk factors such as extremes of age), diabetes, renal disease, previous preeclampsia or IUGR. Exclusion criteria Women with an increased risk of bleeding, asthma, allergy to aspirin, gastric ulcer and placenta praevia.				
Full citation	Sample size	Interventions	Details	Results	Limitations
Askie, L. M., Duley, L., Henderson- Smart, D. J., Stewart, L. A., Antiplatelet agents for prevention of pre- eclampsia: a meta-analysis of individual patient data, Lancet, 369, 1791-1798, 2007 Ref Id 787498 Country/ies where the study was carried out Multicentre	Data for primary outcome (primary prevention of preeclampsia) Total sample size N = 30822 (n = 15481 randomised to anti-platelet agents, n = 15341 randomised to control) Subgroup analysis for participants with chronic hypertension: N = 3303 (n = 1678 randomised to anti-platelet agents, n = 1625 randomised to control) Characteristics Demographics reported for entire population only, not for subgroup of women with chronic hypertension. 54% primigravida	98% women in the dataset). Aspirin was given in combination with dipyridamole in three trials (n =	Randomisation and therapy began before 20 weeks' gestation in 59% of the women enrolled. Data provided to the authors were checked for internal consistency, consistency with published reports and missing items. Inconsistencies of missing data were discussed with the trialists and amended as necessary. Quality and integrity of the randomisation processes were assessed by reviewing the chronological randomisation sequence and pattern of assignment, as well as the balance of	Development of pre- eclampsia in women with pre-existing hypertension Antiplatelet group: 293/1678 Control group: 295/1625 Relative risk 0.97 (0.84 to 1.12)	Assessed using the ROBIS tool Study eligibility criteria: Low risk of bias (clear inclusion/exclusion criteria with appropriate exclusions only) Identification and selection of studies: Low risk of bias (Cochrane database searched, supplemented by hand searching) Data collection and study appraisal: Unclear risk of bias (low risk generally, but method for assessing individual study quality is not reported)

Study details	Participants	Interventions	Methods	Outcomes and Results	Comments
Study type	92% singleton pregnancy	agents (dypiridamole	baseline characteristics across treatment groups.		Synthesis and findings:
Meta-analysis of individual	70% aged 20 to 35 years	and/or heparin, ozagrel, n =	The primary outcome (pre-		Low risk of bias (prespecified analyses
participant data from randomised	90% had at least one risk factor for pre-eclampsia (which could include	362).	eclampsia) was defined as hypertension with new onset		reported) Other information
controlled trials	primiparity)	Control group: women	proteinuria at or beyond 20 weeks' gestation.		Other information
Aim of the study	Inclusion criteria	received either placebo, or no			
To assess the use of anti-	Studies were included if they met the following criteria:	treatment (numbers not			
platelet agents for the primary prevention of pre- eclampsia and identify which women are likely to benefit the	women at risk of developing pre- eclampsia were randomised to receive one of more antiplatelet agents (e.g. low dose aspirin or dipyridamole) versus a placebo or no antiplatelet agent.	reported)			
most from their use.	for this analysis, only trials that included antiplatelet agent use for				
Study dates	women deemed to be at risk of pre- eclampsia were included (i.e.				
Included trials were identified from the period 1985 until 2005.	primary prevention). Trials that recruited women in both primary and secondary prevention settings were divided in such a way that only women enrolled in a primary				
36 trials were identified, 31 of	prevention setting were included.				
which included data relevant for orimary	exclusion criteria quasirandom study designs				
prevention of pre- eclampsia.	trials that included women who started treatment postpartum or had a diagnosis of pre-eclampsa at trial entry				

Study details	Participants	Interventions	Methods	Outcomes and Results	Comments
Source of funding					
The main funding source was the National Health and Medical Research Council (NHMRC) of Australia, through a 3-year project grant and a Sidney Sax Public Health Postdoctoral Fellowship for the first author. Additional support was provided by the Resource Centre for Randomised Trials and the UK Cochrane Centre(Oxford, UK); the Medical Research Council Clinical Trials Unit (London, UK); and the NHMRC Clinical Trials Centre (University of Sydney, Australia).					

Study details	Participants			Interventions	Methods	Outcomes and Results	Comments
Full citation	Sample size			Interventions	Details	Results	Limitations
Butters, L., Kennedy, S., Rubin, P. C., Atenolol in essential hypertension	N=29 women with chronic hypertension (n=15 randomised to atenolol and n=14 randomised to placebo) Characteristics			po daily. Number of tablets was increased at concealment allocation was not reported. Study was double blind.	concealment allocation was not reported. Study was double blind.	Neonatal outcomes Stillbirth Atenolol:1/ 15	Methodological limitations assessed using the Cochrane collaboration's tool for assessing risk of bias
during pregnancy, BMJ, 301, 587-9, 1990		Atenolol (n =15)	Placebo (n =14)	BP < 140/90 mmHg/ dose of 200 mg was reached.	Concurrent treatment, use of steroids, or whether a sample size calculation was	Placebo: 0/14 Small-for-gestational- age (BW<10th centile)	Random sequence generation: unclear risk (randomisation method was not reported)
Ref Id 659083	Age, years (mean, SD)	NR	NR	No intervention:	performed was not reported.	Atenolol:10/15 Placebo:0/14	Allocation concealment: unclear
Country/ies where the study was carried out	No. with chronic hypertension n (%)	15 (100)	14 (100)	placebo tablets		Birth weight Atenolol:2620 g (SDs not reported)	risk (not reported) Blinding of participants and personnel: low risk (double blinded trial) Blinding of outcome assessment: low risk (double blinded trial) Blinding (performance bias and detection
UK Study type RCT Aim of the study	Gestational age at admission, weeks (mean)	15.8	15.9			Placebo:3530 g (SDs not reported) MD -910, 95% CI: -440 to 1380, p<0.001	
To assess the effectiveness of atenolol in women with	Mean sBP/dBP at entry	144/86	148/86			Gestational age at delivery Atenolol: 39.5 (no SD was reported)	bias): low risk (see above information) Incomplete outcome
chronic hypertension Study dates 1970, month not specified	^a Chronic hype definition:sBP 90 to 110 mm separated by Inclusion crit	140 to 170 Hg on 2 oc at least 24	casions			Placebo: 38.5 (no SD was reported)	data: low risk (drop- out<20% and difference between groups <20%) Selective reporting: high risk (basic demographic information

Study details	Participants	Interventions	Methods	Outcomes and Results	Comments
Source of funding Not reported	sBP 140 to 170 and sBP 90 to 110 mmHg on 2 occasions separated by at least 24 hours. Women were recruited when they were between 12 and 24 weeks' gestation. Exclusion criteria Contraindications to the use of Beta-Blockers				and SD of the continuous outcomes have not been reported) Other information
Full citation	Sample size	Interventions	Details	Results	Limitations
the effects of specific treatment on the growth and development of the children, Lancet (London, England), 1, 647- 9, 1982	See Redman 1976 Characteristics See Redman 1976 Inclusion criteria See Redman 1976 Exclusion criteria See Redman 1976	See Redman 1976	See Redman 1976	See Redman 1976	See Redman 1976 Other information See Redman 1976
Ref Id 787716					

Study details	Participants	Interventions	Methods	Outcomes and Results	Comments
Country/ies where the study was carried out					
Study type					
See Redman 1976					
Aim of the study					
See Redman 1976					
Study dates					
See Redman 1976					
Source of funding					
See Redman 1976					
Full citation	Sample size	Interventions	Details	Results	Limitations
Gracia, P. V. D.,	N= 39(n= 20 randomised to	Amlodipine	Randomisation was performed to each of the	Neonatal outcomes	Methodological limitations assessed
Dominguez, L., Solis, A.,	amlodipine, and n=19 randomised to aspirin)	5mg/day PO	treatments in a 1:1:1 ratio	Stillbirth	using the Cochrane
Management of chronic	Characteristics	Aspirin 75 mg/day PO	using a computer generated code with block size of six.	Amlodipine: 0/20	collaboration's tool for assessing risk of bias
hypertension during pregnancy		If BP ≥160/110,	Allocation was concealed using sealed envelopes.	Aspirin: 1/19	Random sequence
with furosemide,		women were admitted to the	Open-label trial.	Neonatal death	generation: low risk (randomisation was
amlodipine or aspirin: A pilot		hospital and		Amlodipine: 0/20	(.a.idoiiiidatioii wad

Study details	Participants			Interventions	Methods	Outcomes and Results	Comments
clinical trial, Journal of Maternal-Fetal		pine		bolus doses of hydralazine or labetalol were	No details regarding use of concurrent treatment, use of	Aspirin: 0/19	performed with computer generated code)
and Neonatal Medicine, 27, 1291-1294, 2014		Amlodipine (n =20)	Aspirin (n=19)	administered to control severe hypertension,	antenatal steroids, duration of follow-up, or whether a sample size calculation was	Small-for-gestational- age (BW<10th centile)	Allocation concealment: low risk (opaque sealed
Ref Id		4 0	40	and the medication they	performed.	Amlodipine: 2/20	enveloped were used)
337195	Age, years (mean, SD)	34.1 (5.3)	33.9 (4.2)	were originally randomised to		Aspirin: 2/19 Birth weight	Blinding of participants and personnel: high risk (open-label trial)
Country/ies where the study				was not continued.		Amlodipine: 2873 (526)	Blinding of outcome
was carried out	No. with					Aspirin: 2936 (740)	assessment: high risk (open-label trial)
Panama Study type	chronic hypertension	20 (100)	19 (100)			Preterm birth (weeks not specified)	Blinding (performance
RCT	^a n (%)					Amlodipine: 3/20	bias): high risk (see above information)
Aim of the study						Aspirin: 1/19	Incomplete outcome
To assess the efficacy of amolodipine,	Gestational age at treatment,	17.6 (2.2)	17.1 (2.6)			Maternal outcomes:	data: low risk (drop- out<20% and difference between groups <20%)
furosemide, and aspirin in women with chronic hypertension	weeks (mean, SD)		(2.0)			Severe hypertension (sBP/dBP ≥ 160/110 mmHg)	Selective reporting: unclear risk (protocol not reported but it appears
during pregnancy	D : :	0 (40)	3			Amlodipine: 7/20	that all outcomes reported)
Study dates	Primiparous	2 (10)	(10.5)			Aspirin: 6/19	Other information
January 2010 to September 2012	sBP at entry	130.5 (9.4)	135.2 (9)			Placental abruption	
Source of funding			(3)			Amlodipine: 1/20	
						Aspirin: 0/19	

Study details	Participants			Interventions	Methods	Outcomes and Results	Comments
Not reported	a Chronic hypertension: BP >140/90 present before pregnancy or for first time before the 20th week of gestation. Mild/moderate chronic hypertension: sBP between 140–159mmHg or dBP between 90–109 mmHg. Inclusion criteria Women with singleton or twin pregnancy and mild/moderate chronic hypertension at ≤ 20 weeks of gestation with live pregnancy Exclusion criteria Chronic hypertension with sBP/dBP≥160/110 mmHg; renal failure; pre-existing renal disease; diabetes mellitus; autoimmune disease; major fetal abnormalities;				Mode of birth (C-section) Amlodipine: 12/20 Aspirin: 10/19		
Full citation	Sample size			Interventions	Details	Results	Limitations
Hamed, H. O., Alsheeha, M. A., Abu-Elhasan, A. M., Abd Elmoniem, A. E., Kamal, M. M., Pregnancy	N=76 (n=38 rainduction of la randomised to management) Characteristic	bour and n=3 expectant		take place immediately	Concurrent treatment: women in both groups were advised to continue their previous antihypertensive treatment, with a modification of dose to achieve control of blood pressure. <i>De novo</i>	Neonatal outcomes Perinatal mortality Induction of labour: 2/38	Methodological limitations assessed using the Cochrane collaboration's tool for assessing risk of bias

Study details	Participants			Interventions	Methods			Outcomes and Results	Comments
outcomes of expectant management of stable mild to moderate chronic hypertension as compared with planned delivery, International Journal of		Induction of labour (n =38)	Expectant management (n =38)	were present (such as, superimposed pre-eclampsia;	antihypertensi were started if BP ≥150/100 (methyldopa v of choice, see in the table be target BP was between 130/6 mmHg.	women mmHg was the the dis low). T to mai 30 to 14	n's first line tribution he ntain it 40/90	Expectant management: 1/38 Birth weight Induction of labour: 2800 (600) Expectant management: 3200 (600)	Random sequence generation: low risk (randomised using a computer generated table) Allocation concealment: unclear risk (not reported)
Gynecology and Obstetrics, 127, 15-20, 2014	Age, years (mean, SD)	28.4 (5.7)	29.2 (6.6)	severe superimposed pre-eclampsia [BP ≥ 160/110;		Induction	Expectant	Gestational age at delivery	Blinding of participants and personnel: unclear risk (not reported)
Ref Id 337201 Country/ies	No. with chronic hypertension ^a	38 (100)	38 (100)	proteinuria >5g/24 hours]; severe chronic hypertension	None	17 (44.7)	16 (42.1)	Induction of labour: 35.7 (1.2) Expectant management:38.1 (2.7)	Blinding of outcome assessment: unclear risk (not reported)
where the study was carried out	n (%) Parity 0-1	2 (5.3)	5 (13.2)	with a persistent high pressure [BP ≥	Methyldopa	13 (43.2)	13 (34.2)	Preterm birth (weeks were not reported)	bias and detection bias): unclear risk (see above information)
Egypt and Saudi Arabia	Parity 2-4	22 (57.9)	23 (60.5)	160/110] not responding to antihypertensiv	Labetalol	2 (5.3)	2 (5.3)	Induction of labour: 10/38	Incomplete outcome data: low risk (drop-
Study type RCT	Parity ≥ 5	14 (36.8)	10 (26.3)	e medications or prepartum	Combination	4	3	Expectant management:12/38	out<20% and difference between groups <20%)
Aim of the study	sBP ≥ at entry	153.2 (6.4)	154.8 (5.2)	fetal asphyxia). For women with bishop score >	Women were	random	nised	Admission to neonatal unit	Selective reporting: unclear risk (protocol not
To compare the outcomes between	dBP ≥ at entry	97.3 (5.1)	98.4 (4.5)	8, labour was induced by oxytocin infusion and	with a comput table and allow ratio to inducti expectant man	cated by	y 1:1 abour or	Induction of labour: 12/38 Expectant	reported but it appears that all outcomes reported)
induction of labour and expectant management in pregnant women	^a sBP between and dBP betwe mmHg least 6 I first half of preg	en 90 and hours apart	110		spontaneous up to 41 week came first.	onset o	f labour	management:3/38 Maternal outcomes:	Other information

Otandar datalla	Particle and	1	Madaaala	0.1	0
Study details	Participants		Methods	Outcomes and Results	Comments
with mild to moderate chronic hypertension. Study dates 1st of April 2012 to 31st of October 2013 Source of funding Qassim University	Inclusion criteria Mild to moderate chronic hypertension (dBP between 90 and 110 mmHg and sBP between 140 and 160 mmHg at least 6 hours apart in the first half of pregnancy) without proteinuria, singleton pregnancy, gestational age between 24 and 36 weeks. Exclusion criteria Severe chronic hypertension (dBP/sBP ≥ 160/110 mmHg); gestational hypertension; newly onset pre-eclampsia in a previously normotensive woman; women with secondary hypertension	ripening was induced by vaginal misoprostol at a dose of 50µg every 6 hours up to 200µg. Expectant management: this was continued until spontaneous labour. Elective delivery was carried out after 41 weeks, if the woman had completed 37 weeks and developed maternal or fetal complications (such as, superimposed pre-eclampsia; severe superimposed pre-eclampsia [BP ≥ 160/110; proteinuria >5g/24 hours]; severe chronic hypertension with a persistent high	Sample size calculations were performed and it was estimated that 74 participants would be needed to demonstrate a statistical difference between both groups with 80% power and type 1 error probability of 5%. Duration of follow-up was not reported	Severe chronic hypertension (dBP between 90 and 110 mmHg and sBP between 140 and 160 mmHg at least 6 hours apart in the first half of pregnancy) Induction of labour: 5/38 Expectant management: 3/38 Superimposed preclampsia Induction of labour: 12/38 Expectant management: 13/38 Placental abruption Induction of labour: 3/38 Expectant management: 3/38 Expectant management: 3/38	

Study details	Participants			Interventions	Methods	Outcomes and Results	Comments
				pressure [BP ≥ 160/110] not responding to antihypertensive medications, or prepartum fetal asphyxia).			
Full citation	Sample size			Interventions	Details	Results	Limitations
Kasawara, K. T., Burgos, C. S. G., Do Nascimento, S. L., Ferreira, N. O., Surita, F. G., Pinto, E. Silva J. L., Maternal and perinatal outcomes of exercise in	N=116 (n=58 ra exercise group n=58 randomis intervention gro	and ed to the no oup) s		women rode a stationary bike once a week during 30 mins under the supervision of a physical therapist every	performed using sequentially numbered by a statistical program and opaque envelopes Sample size calculations were performed. For a significance level of 5% and a power of 80%, n= 58 participants per arm would need to be included.	Neonatal outcomes Birth weight (<2500) Exercise: 9/56 No intervention: 11/53 Birth weight (2500-3999) Exercise: 41/56	Methodological limitations assessed using the Cochrane collaboration's tool for assessing risk of bias Random sequence generation: low risk (sequentially numbered enveloped using a statistical program) Allocation concealment: low risk (sealed opaque envelopes were used)
pregnant women with chronic hypertension		Exercise (n 58)	No intervention (n =58)	end of pregnancy. Heart rate was		No intervention: 35/53 Birth weight (≥4000)	
and/or previous preeclampsia: A randomized controlled trial, ISRN Obstetrics and Gynecology, 2013, 857047, 2013	Age, years < 19 (n,%)	1 (1.7)	1 (1.7)	monitored with a wristband Control group:	(approximately)	Exercise: 5/56 No intervention: 11/53	
	Age, years 20-29 (n,%)	21 (36.2)	20 (34.5)	not engaged in any physical exercise	reported	Admission to neonatal unit	Blinding of participants and personnel: high risk (not blinded)
Ref Id	Age, years 30-39 (n,%)	27 (46.6)	31 (53.5)			Exercise: 12/56 No intervention: 13/53	Blinding of outcome assessment: unclear
776154							

Study details	Participants			Interventions	Methods	Outcomes and Results	Comments
Country/ies where the study was carried out	Age, years ≥ 40 (n,%)	9 (15.5)	6 (10.3)			Mode of birth (C-section) Exercise: 36/56	risk (no information was provided) Blinding (performance
Brazil Study type	Chronic hypertension ^a n (%)	51 (87.9)	54 (93.1)			No intervention: 41/53	bias and detection bias): unclear risk (see above details)
RCT Aim of the study	Previous pre- eclampsia ^b n	7 (12.1)	4 (6.9)				Incomplete outcome data: low risk (drop-out<20% and difference between groups <20%)
To assess whether exercise improves outcomes in women with chronic	Gestational age at treatment, weeks (mean, SD)	17.3 (3.4)	23 (39.7)				Selective reporting: unclear risk (protocol not reported) Other information
hypertension Study dates	Ethnicity: white	41 (70.7)	35 (60.3)				
January 2008 to November 2011	Ethnicity: non- white	17 (29.3)	23 (39.7)				
Source of funding	Parity 0	13 (22.4)	9 (15.5)				
Not reported	Parity ≥1	45 (77.6)	19 (84.5)				
	^a Chronic hyper BP ≥ 140/90 mi before pregnan week's gestatio definition: not re	mHg diagno cy or befor n. ^b Pre-ec	osed e 20				

Study details	Participants	Interventions	Methods	Outcomes and Results	Comments
	Inclusion criteria 12 to 20 week's gestation, ≥18 y/o, and presenting with chronic hypertension (BP ≥ 140/90 mmHg) diagnosed before pregnancy or before 20 week's gestation. Previous pre-eclampsia and proterinuria after 20 weeks' gestation was considered a reported history of hypertension. Exclusion criteria Not to be engaged in any supervised physical exercise at the time of the study.				
Full citation Magee, L. A., von Dadelszen, P., Rey, E., Ross, S., Asztalos, E., Murphy, K. E., Menzies, J., Sanchez, J., Singer, J., Gafni, A., Gruslin, A., Helewa, M., Hutton, E., Lee, S. K., Lee, T., Logan, A. G., Ganzevoort, W., Welch, R.,	Sample size N=981 (n=493 randomised to lesstight control and n=488 randomised to tight control) Characteristics (Less-tight control: aiming for a target diastolic blood pressure, 100 mm Hg Tight control: aiming for a	Details No concurrent medications were used. Randomisation was stratified according to centre and type of hypertension. It was central and performed in permuted blocks of random size with the use of a telephone computerised randomisation service at the Data Co-ordinating Centre. Open trial.	Results Neonatal outcomes Stillbirth Less-tight control: 12/493 Tight control:7/488 Neonatal death up to 7 days Less-tight control: 2/493 Tight control:4/488 Small-for-gestational-age (BW<10th centile)	Limitations Methodological limitations assessed using the Cochrane collaboration's tool for assessing risk of bias Random sequence generation: low risk (a telephone computerised randomisation service at the Data Co-ordinating Centre was used) Allocation concealment: low

Study details	Participants			Interventions	Methods	Outcomes and Results	Comments
Thornton, J. G., Moutquin, J. M., Less-tight versus tight control of hypertension in	Age at expected day of birth, years (mean, SD)	34 (5.7)	33.7 (5.8)		A sample size of 514 was estimated for 80% power at a two-tailed alpha level of 0.05 Duration of follow-up	Less-tight control: 79/491 Tight control:96/488 Birth weight (mean, SD)	risk (central randomisation) Blinding of participants and personnel: high risk (not blinded)
pregnancy, New England Journal of Medicine, 372, 407-17, 2015	No. with chronic hypertension a n (%)	371 (74.6)	365 (74.5)		(median):12.1 weeks (IQR 6.4 to 18.8) in the less-tight control group and 11.4 weeks (IQR 6.6 to 19)	*Median (IQR) transformed to mean using the calculator developed by Hozo et al., 2005 (equations 4 and	Blinding of outcome assessment: high risk (not blinded)
377652 Country/ies where the study	Gestational hypertension b n (%)	126 (25.4)	125 (25.5)			12) Less-tight control: 2920.34 (305.90)	Blinding (performance bias and detection bias): high risk (see above details)
was carried out Argentina, Australia, Brazil, Canada, Chile,	Gestational age at treatment, weeks (mean, SD)	23.7 (6.3)	24.2 (6.3)			Tight control: 2951.41 (261.61) Gestational age at delivery	Incomplete outcome data: low risk (drop-outs were reported in both groups, however ITT analysis was used)
Colombia, Estonia, Hungary, Israel, Jordan,	Nulliparous	161 (32.4)	168 (34.3)			Less-tight control: 36.8 (3.4)	Selective reporting: low risk if (protocol reported
New Zealand, Poland, The Netherlands, UK, USA	Ethnicity: Caucasian	298 (60)	315 (64.3)			Tight control: 37.2 (3.1) Admission to neonatal unit	and all outcomes included) Other information
Study type	Ethnicity: Black	62 (12.5)	61 (12.4)			Less-tight control:141/480	
Aim of the study	Ethnicity: Asian	62 (12.5)	46 (9.4)			Tight control:139/479	
To assess the effects of tight versus less tight control of	Ethnicity: Hispanic	58 (11.7)	63 (12.9)			Maternal outcomes: Severe hypertension (BP ≥ 160/110 mmHg)	

hypertension in pregnancy outcomes Study dates 26th March to 2nd of August 2012 Source of funding Canadian Institutes of Health Research A Chronic hypertension: dBP ≥90 mmHg at 20 weeks or more of gestation Inclusion criteria Non-severe, non-proteinuric women Ethnicity: other 17 (3.4) 5 (1)
with either pre-existing hypertension (defined as dBP ≥90 mmHg before pregnancy or before 20 + 0 days gestation) or gestational hypertension (dBP ≥90 mmHg at 20 weeks or more of gestation), dBP 90 to 105 mmHg, not receiving antihypertensive medication, and with live singleton fetus with a gestational age of 14 to 33+6. If receiving antihypertensive Tight control:104/488 Onset of labour (induced onset) Less-tight control: 224/493 Tight control:218/488 Onset of labour (no labour - caesarean prior

Study details	Participants	Interventions	Methods	Outcomes and Results	Comments
	Exclusion criteria sBP ≥ 160 mmHg (although these patients were recruited subsequently if sBP <160 mmHg and met all other inclusion criter proteinuria; used an ACE inhibit 14 weeks+ 0 days gestation or la a pre-existing condition; needed be delivered for maternal or feta reasons, had a fetus with a major anomaly, or had previously participated in CHIPS.	g (a); or at ater; to		Tight control:164/488 Mode of birth (C-section) Less-tight control: 231/493 Tight control:250/488	
Moore, G. S., Allshouse, A. A., Post, A. L., Galan, H. L., Heyborne, K. D., Early initiation of low-dose aspirin for reduction in preeclampsia risk in high-risk women: a secondary analysis of the	Total sample size: N = 523 (n = randomised to aspirin, n = 258 randomised to placebo) Women with pre-existing chronic hypertension: N = 186 (n = 93 randomised to aspirin, n = 93 randomised to placebo) Characteristics Demographics are reported for to full study group, not only for those women with chronic hypertensions.	60mg aspirin daily Control group: received a lactose containing, identical appearing placebo tablet daily	Aspirin and placebo packets were prepared and labelled at a central location. A computer generated permuted block randomisation sequence was used, stratified according to clinical centre and risk group. Packages were shipped to the clinical centres and each woman received the next labelled packet.	Control group: 32/93 Preterm delivery at <34 weeks (due to pre- eclampsia) in women	Limitations Methodological limitations assessed using the Cochrane collaboration's tool for assessing risk of bias Random sequence generation: low risk (computer generated block randomisation sequence, with stratification for centre and co-morbidities)
MFMU High-Risk Aspirin Study, Journal of perinatology:	Aspirin Place n = 265 n = 2		Sample size calculation: an overall sample size of 2600 was chosen, to allow	with chronic hypertension‡ Aspirin group: 6/93	Allocation concealment: low risk (placebo/active treatments were

Study details	Participants			Interventions	Methods	Outcomes and Results	Comments
official journal of the California Perinatal Association, 35,	Age, mean (SE), years	26.7 (0.38)	27.5 (0.36)		detection of a 50% reduction in the risk of preeclampsia within each of the four risk groups, with a type I error of	Control group: 3/93	packaged identically and centrally, then despatched to the individual centres.
328-31, 2015 Ref Id	Chronic hypertension, n (%)	93 (35.09)	93 (36.05)		0.05 (two sided) and 80% power.	Infants born small for gestational age in women with chronic	Women were given the next labelled package for their centre)
657977 Country/ies where the study was carried out USA	Gestational age at randomisation mean (SE), days	106 (0.49)	106 (0.50)			hypertension defined as <10th percentile for gestational age, based on normative singleton birth weights	Blinding of participants and personnel: low risk (double blinded trial) Blinding of outcome assessment: low risk (double blinded trial)
Study type RCT (multicentre)	Proteinuria, n					Aspirin group: 8/93 Control group: 11/93	Blinding (performance bias and detection bias): low risk (see
Aim of the study To assess whether low dose	< 300mg per 24 hours	69 (70.41)	59 (67.82)			† data included in the individual participant meta-analysis by Askie	above information) Incomplete outcome data: low risk (missing
aspirin gives protection from pre-eclampsia when initiated	≥ 300mg per 24 hours	29 (29.59)	28 (32.18)			tata included in the secondary analysis by Van Vliet (2017) of the	data for 1.5% in aspirin group, 1.3% in placebo group) Selective reporting: low
prior to 17 weeks gestation, and to further characterise	Predominant race, n (%)					above individual participant meta-analysis	risk (study considers secondary outcomes of the original trial,
which women most benefit from low dose aspirin	White	94 (35.47)	96 (37.21)				but within a pre-specified subgroup of interest) Other information
during pregnancy. Study dates	Hispanic	21 (7.92)	22 (8.53)				
1991 to 1995							

Study details	Participants			Interventions	Methods	Outcomes and Results	Comments
(this publication is a secondary analysis of the original trial - the High Risk Aspirin Study, performed by the Maternal-Fetal Medicine Units Network) Source of funding This analysis was supported by the University of Colorado Department of Obstetrics and Gynaecology. The original study was funded by the National Institute of Child Health and Human Development.	Black Other SE standard error Inclusion criter For this subgrouwith chronic hypidentified as tho anti-hypertensivia resting blood pmmHg on two or hours apart, eith pregnancy, or deprior to 20 week	ria up analysis pertension se who us re agent, o pressure ≥ ccasions a ner prior to uring preg as gestation study: gestationa multifetal reeclamps ancy ria ubetes and ere include oup, theref	were ed an r who had 140/90 at least 4 nancy n. al, insulin- or chronic ia in a chronic ed in the ore are				

Study details	Participants			Interventions	Methods	Outcomes and Results	Comments
Full citation	Sample size			Interventions	Details	Results	Limitations
Moore, M. P., Redman, C. W. G., The treatment of hypertension in pregnancy, Current Medical		o and n=34 the methy		Labetalol: 100 mg/4 times per day Methyldopa: 25 0 mg 4 times	No information about concurrent treatment, use of statins, randomisation	Neonatal outcomes: Stillbirth Labetalol: 0/38	Methodological limitations assessed using the Cochrane collaboration's tool for assessing risk of bias
Research and Opinion, 8, 39-46, 1982 Ref Id		Labetalol (n =38)	Methyldopa (n =34)	per day Both antihypertensiv e medications were increased as needed to	calculations was reported.	Methyldopa: 0/34 Neonatal death up to 7 days Labetalol: 2/38 Methyldopa: 0/34	Random sequence generation: unclear risk (method was not reported) Allocation concealment: unclear
Country/ies where the study was carried out	Age, years (mean, SD)	NR	NR	maintain BP at about 140/90 mmHg.		Small-for-gestational- age	risk (method for allocation concealment was not reported)
UK Study type	No. with chronic hypertension a n (%)	22 (57.9)	25 (73.6)			Labetalol: 13/38 Methyldopa: 15/34	Blinding of participants and personnel: unclear risk (not reported)
RCT Aim of the study	Pre- eclampsia ^b	16 (42.1)	25 (73.6)			Labetalol: 2356 (724)	Blinding of outcome assessment: unclear risk (not reported)
To assess the effectiveness of methyldopa as compared with	sBP/dBP at	170.1 (11)/111. 7 (6.4)	173.4 (14.9)/11 1.3(9.1)			Methyldopa: 2349 (863) Gestational age at delivery	Blinding (performance bias and detection bias): unclear risk (see above details)
labetalol for the treatment of women with chronic hypertension Study dates	NR not reported a Chronic hypertension:s mmHg on two before 20 wee	sBP/dBP ≥ separate c	ccasions			Labetalol: 36.2 (2.3) Methyldopa: 36.1 (3.2) Admission to neonatal unit (report for medium	Incomplete outcome data: low risk (no drop outs were reported) Selective reporting: unclear risk (protocol not

Study details	Participants	Interventions	Methods	Outcomes and Results	Comments
Not reported Source of funding New Zealand Medical Research Council	pre-eclampsia: definition was not reported Inclusion criteria sBP/dBP ≥110/170 mmHg on two separate occasions Exclusion criteria Multiple pregnancy, insulindependent diabetes, rhesus isoimmunisation, those >36 weeks' GA.	Interventions	Methods	care, high care, and intensive care) Labetalol: 19/38 Methyldopa: 16/34 Maternal outcomes: Maximum sBP after entry (mean, SD) Labetalol: 167.6 (15.6) Methyldopa: 164.9 (20.6) Maximum dBP after entry (mean, SD) Labetalol: 110 (8.7) Methyldopa: 110.9 (12.7) Onset of labour (induced) Labetalol: 20/38 Methyldopa: 14/34 Mode of birth (lower segment C-section in labour and not in labour) Labetalol: 19/38 Methyldopa: 20/34	reported but it appears that all outcomes reported) Other bias: 4 of the participants assigned to labetalol switched to methyldopa, and it is unclear whether this could have introduced bias as it was not reported whether patients were analysed per protocol or intention to treat Other information
Full citation	Sample size	Interventions	Details	Results	Limitations

Study details	Participants			Interventions	Methods	Outcomes and Results	Comments
Parazzini, F., Benedetto, C., Frusca, T., Gregorini, G., Bocciolone, L., Marozio, L., Romero, M., Danesino, V., De Gaetano, G., Gastaldi, A., Massobrio, M., Remuzzi, G., Tognoni, G., Guaschino, S., Bianchi, C., Valcamonico, A., Giambuzzi, M., Ammendola, D., Casucci, F., Lowdose aspirin in prevention and treatment of intrauterine growth retardation and pregnancy- induced hypertension, Lancet, 341, 396- 400, 1993 Ref Id 788545	Total population N = 1106 (n = aspirin, n = 52 control) Women with connephropath N = 240 (n = 1 aspirin, n = 99 control Characteristic For chronic hy	583 randomic chronic hypey: 441 randomic randomise cs 25 repertension Aspirin (n = 141) 115 (82) 26 (18) aphic feature entire popup of worr	ertension nised to ed to group: Control (n = 99) 78 (78) 21 (21) ares are opulation, ten with	Aspirin: 50mg aspirin daily from randomisation until delivery Control: no treatment (no placebo was given)	Randomisation was performed by two randomisation centres, and participants were allocated by telephone. No details are provided as to the development of the randomisation lists. Analysis was conducted on an intention to treat basis. Sample size was calculated on the ability to detect a reduction of about one third in the frequency of babies born small for gestational age. The study had 80% power, with an α level of 0.05 (two tailed) to detect this change. The study was open label, with no placebo given.	Number of infants born small for gestational age (<10th centile) in women with chronic hypertension† Aspirin group: 25/134 Control group: 22/98 † denominator less than total group allocation, presumed due to exclusion of women who had miscarriage and those with no outcome data available	Methodological limitations assessed using the Cochrane collaboration's tool for assessing risk of bias Random sequence generation: unclear risk (randomisation method was not reported. Authors report an error in randomisation process - same randomisation sheets were used by different centres. This reduces confidence in the process) Allocation concealment: unclear risk (not reported) Blinding of participants and personnel: high risk (open label trial, no blinding) Blinding of outcome assessment: unclear risk (open label trial, no blinding but outcome measures not heavily influenced by subjectivity) Blinding (performance bias and detection

Study details	Participants			Interventions	Methods	Outcomes and Results	Comments
Country/ies where the study was carried out		Aspirin (n = 583)	Control (n = 523)				bias): high risk (see above information) Incomplete outcome data: low risk (drop-out
Study type	Age, mean ± SD, years	30.7 ± 6.4	30.5 ± 6.7				6% and difference between groups 5.7%)
Multicentre RCT Aim of the study	Systolic BP, mean ± SD, mmHg	129 ± 17	128 ± 19				Selective reporting: high risk (basic demographic information and SD of the continuous
To determine the effect of aspirin in women at intermediate risk	Diastolic BP, mean ± SD, mmHg	81 ± 11	81 ± 13				outcomes have not been reported) Other information
of pre-eclampsia or IUGR, and in women treated because of early signs of these disorders.	Pregnant wom 32 weeks of go one or more of criteria:	en betweer	o satisfied				Note: subgroup analysis included women with hypertension or nephropathy, and numbers of women with each specific diagnosis
Study dates September 1988 until September 1991. Source of	For those treat age <18 or >40 mild/moderate (diastolic BP 9	0 years chronic hy	pertension				are not reported.
funding Not reported	nephropathy w function and no history of PIH	ormal BP					
	proteinuria, de weeks in a pre	veloping af vious preg	ter 32 nancy				
	history of IUGF	R (<10th pe	rcentile)				

Study details	Participants	Interventions	Methods	Outcomes and Results	Comments
	multiple (twin) pregnancy For those treated therapeutically PIH (diastolic BP between 90 and 100mmHg) Early signs of IUGR (fetal abdominal circumference ≤2SD				
	below the mean for gestation) Exclusion criteria History of chronic disease (other than hypertension, renal disease or diabetes without hypertension/nephropathy). Allergy to aspirin. Documented fetal malformations.				
Full citation Poon, L. C., Wright, D., Rolnik, D. L., Syngelaki, A., Delgado, J. L., Tsokaki, T., Leipold, G., Akolekar, R., Shearing, S., De Stefani, L., Jani, J. C., Plasencia, W., Evangelinakis, N., Gonzalez-	Sample size Total population: N = 1620 (n = 798 randomised to aspirin, n = 822 randomised to placebo) Subgroup of women with chronic hypertension: N = 110 (n = 49 randomised to aspirin, n = 61 randomised to placebo) Characteristics	Interventions Aspirin group: 150mg aspirin per day from randomisation until 36 weeks (or onset of labour, in the event of early delivery) Placebo group: identical appearing placebo to be	Details Randomisation was performed in a 1:1 manner with the use of a web based system (Sealed Envelope). Stratification was performed according to participating centre. Sample size calculation was performed on the hypothesis that low dose aspirin would reduce the incidence of preterm pre-eclampsia by 50%. Enrollment of 1600	Results Development of preterm pre-eclampsia† in women with chronic hypertension Aspirin group: 5/49 Control group: 5/61 Odds ratio 1.30 (0.33 to 5.12)	Limitations Methodological limitations assessed using the Cochrane collaboration's tool for assessing risk of bias Random sequence generation: low risk (web based randomisation program used)

Study details	Participants			Interventions	Methods	Outcomes and Results	Comments
Vanegas, O., Persico, N., Nicolaides, K. H., Aspirin for	Demographics population, not with chronic hyp	subgroup		taken daily, as per the intervention group.	participants would give the trial 90% power to show a treatment effect with a two-sided α level of 0.05. Target		Allocation concealment: unclear risk (no details reported)
Aspirin for Evidence-Based Preeclampsia Prevention trial: effect of aspirin in prevention of preterm preeclampsia in subgroups of women according to their characteristics and medical and obstetrical history, American Journal of		Aspirin n = 798	Placebo n = 822		recruitment was inflated to 1776 to allow for attrition. Analyses were performed on an intention to treat basis. The trial was double blind.		Blinding of participants and personnel: low risk (double blinded trial)
	Gestational age at randomisation median (IQR), weeks	12.7 (12.3 - 13.1)	12.6 (12.3 - 13.0)				Blinding of outcome assessment: low risk (double blinded trial) Blinding (performance bias and detection
	Age, median (IQR), years	31.5 (27.3 - 35.8)	31.4 (26.9 - 35.8)				bias): low risk (see above information) Incomplete outcome data: low risk (drop-out
Obstetrics and Gynecology, 217, 585, 2017	Ethnicity, n (%)						<1%) Selective reporting: low
Ref Id 788591	White	528 (66.2)	559 (68.0)				risk (full demographic details reported in primary paper, published protocol available)
Country/ies where the study	Black	208 (26.1)	201 (24.5)				Other information
was carried out Multicentre	South Asian	37 (4.6)	37 (4.5)				Note: supplementary information obtained from primary trial publication,
Study type Multicentre RCT	East Asian	13 (1.6)	16 (1.9)				Rolnik et al. 2017
Countries included: UK,	Mixed race	12 (1.5)	9 (1.1)				

Study details	Participants	Interventions	Methods	Outcomes and Results	Comments
Spain, Italy, Belgium, Greece and Israel.	Inclusion criteria				
	Maternal age ≥ 18 years				
Aim of the study	Singleton pregnancy with live fetus				
To examine whether there are differences in the	Estimated risk of preterm PE of >1 in 100				
effect of aspirin on the incidence	Exclusion criteria				
of preterm pre- eclampsia in	Unconsious/severely ill status				
subgroups defined according	Major fetal abnormality identified at 11-13 weeks scan				
to maternal characteristics, and medical and	Learning difficulties or serious mental illness				
obstetrical history.	Regular treatment with aspirin in the 28 days preceding screening				
Study dates	Bleeding disorder e.g. von Willebrand's disease				
Trial commenced April 2014, but stopped in June	Peptic ulcer				
2014 (after recruitment of 56	Hypersensitivity to aspirin				
participants) because of	Lon term use of non-steroidal anti- inflammatory medication				
administrative difficulties with the supply of the trial products.	Participation in another drug trial within 28 days of screening				
The trial was restarted in July 2015 and					

Study details	Participants			Interventions	Methods	Outcomes and Results	Comments
continued until April 2016.							
Source of funding							
Grants from the European Union Seventh Framework Program and from the Fetal Medicine Foundation.							
Full citation	Sample size			Interventions	Details	Results	Limitations
Redman, C. W., Fetal outcome in trial of antihypertensive treatment in	N= 208 (n=107 methyldopa an to no interventi	d n=101 r ion)		dose and route of administration was not reported	antihypertensive medications, such as hydralazine, were used as needed to control blood pressure in the methyldopa group. All women were managed in a special antenatal hypertension clinic, and most of them were managed as outpatients. Follow-up: not reported	Neonatal outcomes Stillbirth Methyldopa: 1/98	Methodological limitations assessed using the Cochrane collaboration's tool for assessing risk of bias Random sequence generation: unclear risk (not reported) Allocation concealment: unclear risk (not reported) Blinding of participants
pregnancy, Lancet (London, England), 2, 753- 6, 1976 Ref Id 776552 Country/ies		Methyldopa (n = 107)	No intervention (n = 101)			No intervention:9/92 Birth weight (kgs) Methyldopa: 3.13 (0.50) No intervention:3.09 (0.60) Gestational age at	
where the study was carried out UK	Age, years (mean, SD)	28.6 (6.2)	27.9 (5.5)		Randomisation method, sample size calculations, and use of statins were not reported		and personnel: unclear risk (not reported)

Study details	Participants			Interventions	Methods	Outcomes and Results	Comments
Study details Study type RCT Aim of the study To assess the effectiveness of methyldopa in pregnancy outcomes of women with chronic hypertension Study dates Not reported Source of funding Merck, Sharp and Dohme Ltd.	No. with chronic hypertension an (%) Gestational age at entry, weeks (mean, SD) Parity >4 a sBP>140 or coccasions at lebefore 28 wee Inclusion crite sBP>140 or deat least 24 houweeks' gestation weeks' gestation crite women with sets.	20.5 (4.5) 6 (5.6%) dBP>90 of east 24 ho ks' gestateria BP>90 on urs apart to onal age teria evere hyperiane in the constant age teria	ours apart ional age 2 occasion perore 28 pertension		Methods	Outcomes and Results to mid trimester miscarriages] No intervention: 267 (11) [n=101] Impaired hearing (At 7 1/2 years old; criteria was not reported) *[data extracted from Cockburn 1982] Methyldopa: 7/96* (*the hearing test was not done in 2 children) No intervention:6/92 Impaired vision (At 7 1/2 years old; criteria was not reported)*[data extracted from Cockburn 1982] Methyldopa: 7/98 No intervention:14/92	Blinding of outcome assessment: unclear risk (not reported) Blinding (performance bias and detection bias): unclear risk (see above details) Incomplete outcome data: low risk if (dropout<20% and difference
	Women with severe hypertension (≥170/110 mmHg on 2 occasions more than 4 hours apart; or 180 or 120 mmHg on 2 occasions more than 5 minutes apart); women with obstetric risk factors (diabetes, multiple pregnancy, rhesus immunisation) were also excluded				No intervention. 14/32		
							pharmaceutical

Study details	Participants				Interventions	Methods	Outcomes and Results	Comments
								companies (Merck, Sharp, Dohme Ltd.)
Full citation	Sample size				Interventions	Details	Results	Limitations
	N=263 (N=90 intervention; n methyldopa ar to labetalol) Characteristic Age, years (mean, SD) No. with chronic hypertension a n (%) Gestational age at entry,	=88 ran nd n=86 s No intervention 29 (0.6)	athyldopa = 88)	d to nised	Methyldopa: 750 mg/day an increased as needed up to 4g/day. Labetalol: 300 mg/day increased up to 2400 mg/day. If maximum doses of either medication were not sufficient to control blood pressure (sBP/dBP<140/90), hydralazine was added to a maximum oral dose of 300 mg/day No intervention:	Randomisation was done with a computer-generated list of random numbers. No details were provided regarding use of concurrent medication; sample size calculation; use of statins or duration of follow-up	Neonatal outcomes Perinatal deaths No intervention: 1/90 Methyldopa: 1/88 Labetalol: 1/86 Small-for-gestationalage No intervention: 8/90 Methyldopa: 6/88 Labetalol: 7/86 Preterm birth (<37 weeks) No intervention: 9/90 Methyldopa: 11/88 Labetalol: 10/86	Methodological limitations assessed using the Cochrane collaboration's tool for assessing risk of bias Random sequence generation: low risk (randomisation was done with a computer-generated list of random numbers) Allocation concealment: unclear risk (method for allocation concealment was not reported) Blinding of participants and personnel: unclear risk (not reported) Blinding of outcome assessment: unclear risk (not reported)
US	weeks (mean, SD)	(0.2)	(0.2)	(0.2)	patients were managed without		Maternal outcomes: Superimposed pre-	Blinding (performance bias and detection
Study type RCT					medications, although if		eclampsia No intervention:14/90	bias): unclear risk (see above details)

Study details	Participants				Interventions	Methods	Outcomes and Results	Comments
Aim of the study To assess the effectiveness of methyldopa and labetalol as compared to no intervention in pregnancy outcomes of women with chronic hypertension Study dates Not reported Source of funding Not reported	sBP at entry dBP at entry a Definition for was not report finclusion crit to 13 weeks a history of ch (definition not) Exclusion crit Not reported	ted eria gestati ronic hy reporte	ional ago	e with	patients presented with severe hypertension (sBP >160 or dBP>110 mmHg) received methyldopa		Methyldopa: 16/88 Labetalol: 14/86 Placental abruption No intervention:2/90 Methyldopa: 1/88 Labetalol: 2/86 Mode of birth (C-section) No intervention:29/90 Methyldopa: 31/88 Labetalol: 30/86	Incomplete outcome data: low risk (drop-outs were reported, but these account for <20% in each of the groups and the difference between groups was < 20%) Selective reporting: unclear risk (protocol not reported but it appears that all outcomes reported) Other bias: some of the participants assigned to the no intervention group (N was not reported), switched to methyldopa, but for the analysis, remained in the non treatment group. It is unclear whether this could have introduced bias as it was not reported whether patients were analysed per protocol or intention to treat Other information
Full citation	Sample size (See also entr	y for As	skie 200	7)	Interventions	Details	Results	Limitations

Study details	Participants	Interventions	Methods	Outcomes and Results	Comments
van Vliet, Elvira D. G., Askie, Lisa A., Mol, Ben W. J., Oudijk, Martijn A., Antiplatelet Agents and the Prevention of Spontaneous Preterm Birth: A Systematic Review and Meta-analysis, Dbstetrics and Gynecology, 129, 327-336, 2017 Ref Id 788974 Country/ies where the study was carried out Multicentre Study type Meta-analysis of ndividual participant data from randomised controlled trials (see also entry for Askie 2007).	Data for primary outcome (risk of spontaneous preterm birth) Total sample size N = 27510 (n = 13825 randomised to antiplatelet treatment, n = 13685 randomised to control arm) Subgroup analysis for participants with chronic hypertension: N = 2518 (n = 1266 randomised to antiplatelet agent, n = 1252 randomised to control) Characteristics Demographics reported for entire population only, not for subgroup of women with chronic hypertension. 57% primigravida 96% singleton pregnancy 62% aged 20 - 35 years Inclusion criteria For the purpose of this analysis, only studies that reported on the primary outcome measure were included (spontaneous onset of labour as compared with induction/pre-labour caesarean section, and gestational age at delivery).	Antiplatelet group: aspirin was given alone in 15 of the included studies, in doses ranging from 60 to 150mg per day (accounting for 96%† of women in the dataset). One trial gave aspirin in combination with dipyridamole, and one trial gave dipyridamole alone. Control group: women received either placebo, or no treatment (number not reported) † calculated by the NGA from	details of data collection and assessment. The primary outcome measures were: Spontaneous preterm birth of a liveborn neonate between 20 and 37 weeks of gestation Spontaneous preterm birth of a liveborn neonate between 20 and 34 weeks of gestation Spontaneous preterm birth of a liveborn neonate between 20 and 28 weeks of gestation Preterm birth was defined as spontaneous when it followed prelabour premature rupture of membranes, or spontaneous labour with intact membranes (i.e. no induced labour and no nonlabour caesarean delivery).	Control group: 94/1252 Relative risk 0.73 (0.53 to 0.999) Spontaneous preterm	Assessed using the ROBIS tool Study eligibility criteria: Low risk of bias (clear inclusion/exclusion criteria with appropriate exclusions only) Identification and selection of studies: Low risk of bias (Cochrane database searched, supplemented by hand searching) Data collection and study appraisal: Unclear risk of bias (low risk generally, but method for assessing individual study quality is not reported) Synthesis and findings: Low risk of bias (prespecified analyses reported) Other information

Study details	Participants	Interventions	Methods	Outcomes and Results	Comments
To study whether antiplatelet agents reduce the risk of spontaneous preterm birth. Study dates Included studies were identified in the period between 1985 and 2005. 17 trials were identified which included data on the primary outcome (spontaneous onset of labour versus induction/non-labour caesarean	Quasirandom study designs.	13294/13825 women in the intervention arm		Control group: 9/1252 Relative risk 0.56 (0.19 to 1.68)	
delivery). Source of funding					
The first author was supported with a travel grant from the Dutch Ter Meulen Fund of the Royal Netherlands					

Study details	Participants	Interventions	Methods	Outcomes and Results	Comments
Academy of Arts					
and Sciences.					
The main funding					
source for the					
original study					
(Perinatal					
Antiplatelet					
Review of					
International					
Studies) was the					
National Health					
and Medical					
Research Council					
(NHMRC) of					
Australia, through					
a 3-year project					
grant and a					
Sidney Sax					
Public Health					
Postdoctoral					
Fellowship.					
Additional support					
was provided by					
the Resource					
Centre for					
Randomised					
Trials and the UK					
Cochrane Centre					
(Oxford, UK); the					
Medical Research					
Council Clinical					
Trials Unit					
(London, UK);					
and the NHMRC					
Clinical Trials					
Centre (University	'				

Study details	Participants			Interventions	Methods	Outcomes and Results	Comments
of Sydney, Australia).							
Full citation Viinikka,L., Hartikainen- Sorri,A.L., Lumme,R., Hiilesmaa,V., Ylikorkala,O.,		08 (n = 103 randomised to n, n = 105 randomised to bo) acteristics		be taken daily Control group: identically	participants were randomly allocated to the groups by the use of sealed envelopes (no further details were provided). Development of preeclampsia (study outcome reported as "exacerbation of hypertension with proteinuria") Methodological limitations assessed using the Cochran collaboration's too assessing risk of by the proteinuria"	Methodological limitations assessed using the Cochrane collaboration's tool for assessing risk of bias	
Low dose aspirin in hypertensive pregnant women: effect on pregnancy	Age, mean ± SD, years	Aspirin n = 103 33.2 ± 4.9	Placebo n = 105 32.7 ± 5.4	appearing and tasting tablets were to be taken daily	Sample size was calculated on the basis of the risk of blood pressure elevation of 50%, and the protective effect of aspirin being at least 50%. The study population	Aspirin group: 9/97 Control group: 11/100	Random sequence generation: unclear risk (insufficient details provided) Allocation
outcome and prostacyclin- thromboxane balance in mother and newborn, British Journal of	Gestation at randomisation, mean ± SD, weeks		15.5 ± 1.9		was calculated to be large enough to reveal the effect of aspirin with 95% probability. No further details were provided.	Exacerbation of hypertension (defined as a level of >160/120mmHg,	concealment: unclear risk (no details reported) Blinding of participants and personnel: low risk (double blinded trial)
Obstetrics and Gynaecology, 100, 809-815, 1993	Pre-existing hypertension, n (%)	89 (86.4)	96 (91.4)			necessitating initiation of antihypertensives, or an increase in dose of antihypertensives, or a rise in BP to >160/110 in	Blinding of outcome assessment: low risk (double blinded trial)
Ref Id 78531 Country/ies where the study	Severe preeclampsia in previous pregnancy, n (%)	14 (13.6)	9 (8.6)			those participants without chronic hypertension) Aspirin group: 21/97 Control group: 25/100	Blinding (performance bias and detection bias): low risk (see above information)
was carried out Finland	Diastolic BP at	88.8 ± 10.6	88.8 ± 9.9				data: low risk (drop-out <6% and difference between groups <2%)

Study details	Participants	Interventions	Methods	Outcomes and Results	Comments
Study type Single centre RCT Aim of the study To study the effect of aspirin on the complications in	mean ± SD, mmHg Inclusion criteria Chronic hypertension prior to pregnancy (BP >140/90 mmHg without treatment), or severe preeclampsia in a previous pregnancy.			Diastolic BP at 36th week of pregnancy, mean ± SD, mmHg Aspirin group: 90.1 ± 12.5 Control group: 90.3 ± 10.9	Selective reporting: low risk (main outcomes fully reported, demographic details reported) Other information
pregnancy of women with high risk pregnancy. Study dates Not reported. Source of	Exclusion criteria Presence of proteinuria (>300m 24 hr) prior to pregnancy.	g/		Gestational age at delivery, mean ± SD, weeks Aspirin group: 38.6 ± 2.1 Control group: 38.2 ± 2.0	
funding Academy of Finlan and the Sigrid Juselius Foundation. Medication was provided by Orion Ltd.				Spontaneous onset of labour (comparator: induction or elective caesarean section) Aspirin group: 45/97 Control group: 40/100	
				Infant birthweight, mean ± SD (grams) Aspirin group: 3348 ± 707 Control group: 3170 ± 665	

Study details	Participants	Interventions	Methods	Outcomes and Results	Comments
				Number of infants born small for gestational age (≤2 SD below the mean) Aspirin group: 4/97 Control group: 9/100 Admission to neonatal unit	
				Aspirin group: 10/97	
				Control group: 21/100	
				Perinatal death Aspirin group: 2/97 Control group: 0/100	
Full citation	Sample size	Interventions	Details	Results	Limitations
Webster, L. M., Myers, J. E., Nelson-Piercy, C., Harding, K., Kennedy		mg BID up to 1800 mg (600 mg TID)	Concurrent treatment: women could be prescribed additional antihypertensive treatment in order to reach the BP target (dBP ≤85	Neonatal outcomes Stillbirth Labetalol: 2/55	Methodological limitations assessed using the Cochrane collaboration's tool for assessing risk of bias

Study details	Participants			Interventions	Methods	Outcomes and Results	Comments
Cruickshank, J., Watt-Coote, I., Khalil, A., Wiesender, C., Seed, P. T., Chappell, L. C., Labetalol Versus Nifedipine as		Labetalol (n = 56)	Nifedipine (n =58)	Nifedipine: 10 mg BID up to 80 mg (40 mg BID)	mmHg). Women also received 75mg/day aspirin for prevention of preeclampsia Randomisation was performed via MedSciNet online minimisation protocol.	Nifedipine: 1/57 Neonatal death Labetalol: 0/55 Nifedipine: 0/57	Random sequence generation: low risk (randomisation was performed using MedSciNet online minimisation protocol)
Antihypertensive Treatment for Chronic	Age, years (n,%)	36 (32 to 39.1)	35 (30.3 to 38.5)		Stratification was performed by gestational age at randomisation, maternity	SGA (BW< 10th centile) Labetalol: 16/55	Allocation concealment: unclear risk (not reported)
Hypertension in Pregnancy: A Randomized Controlled Trial,	Chronic hypertension ^a n (%)	56 (100)	56 (100)		centre, sBP, and ethnicity. Treatment was open-label. No information was reported	Nifedipine: 17/57 Birth weight	Blinding of participants and personnel: high risk (open-label trial)
Hypertension, 70, 915-922, 2017	Gestational age at treatment,	16.6 (13.7 to	16.9(14. 6 to		regarding sample size calculations, use of statins or duration of follow-up	Labetalol: 2957 (790) Nifedipine: 2732 (883)	Blinding of outcome assessment: high risk (open-label trial)
776893 Country/ies	weeks (mean, SD)		21.1)			Admitted to neonatal unit Labetalol: 11/55	Blinding (performance bias and detection bias): high risk (see
where the study was carried out	Ethnicity: White	17 (30)	18 (31)			Nifedipine:15/57	above information) Incomplete outcome data: low risk (drop outs
UK Study type	Ethnicity: Black	30 (54)	32 (55)			Preterm birth (<37 weeks)	were not reported, ITT analysis was used)
RCT Aim of the study	Ethnicity: Asian	6 (11)	3(5)			Labetalol: 12/55 Nifedipine: 20/57	Selective reporting: low risk (protocol reported and all
To assess the efficacy of	Ethnicity: Other	3 (5)	5 (9)			Preterm birth (<34 weeks)	outcomes were covered) Other information
labetalol as compared to nifedipine in	Nulliparous	14 (25)	13 (22)			Labetalol: 10/55 Nifedipine: 11/57	

Study details	Participants			Interventions	Methods	Outcomes and Results	Comments
pregnancy outcomes of women with chronic hypertension Study dates August 2014 to October 2015 Source of funding King's Health Partners Research and Development Challenge Fund and Tommy's Charity	sBP at study entry dBP at study entry a Chronic hyper before 20 week antihypertensiv 27 + 6 Inclusion crite Aged > 18 year of chronic hyper BP ≥140/90 be gestation requireatment befor pregnancies; graph 12+0 and 27+6 Exclusion crite Contraindication ifedipine or late	eria rs; prenata retension of fore 20 wo ring antihy re 27 + 6; estation b weeks. eria on to the u	on requiring al diagnosi or eeks ypertensive singleton etween	o o o o o o o o o o o o o o o o o o o	Methods	Mother outcomes Gestational age at delivery *[means calculated from medians using the calculator developed by Hozo et.al., 2005 (equations 4 and 12) Labetalol: 38.5 (0.44) Nifedipine: 37.87 (0.71) Mode of delivery (spontaneous) Labetalol: 22/55 Nifedipine: 21/57	
						(assisted vaginal delivery) Labetalol: 2/55	
						Nifedipine: 4/57	

Study details	Participants	Interventions	Methods	Outcomes and Results	Comments
				Mode of delivery (elective prelabour LSCS)	
				Labetalol: 9/55 Nifedipine: 13/57	
				Trilledipilie. 13/37	
				Mode of delivery (emergency prelabour LSCS)	
				Labetalol: 14/55	
				Nifedipine: 11/57	
				Mode of delivery (emergency LSCS in labour)	
				Labetalol: 8/55 Nifedipine: 8/57	
				Superimposed pre- eclampsia	
				Labetalol: 8/55	
				Nifedipine: 15/57	

Study details	Participants	Interventions	Methods	Outcomes and Results	Comments
				Superimposed pre- eclampsia < 34 weeks	
				Labetalol: 6/55	
				Nifedipine: 6/57	
				Eclampsia	
				Labetalol: 0/55	
				Nifedipine: 0/57	
				Maternal death	
				Labetalol: 0/55	
				Nifedipine: 0/57	
Full citation	Sample size	Interventions	Details	Results	Limitations
Weitz, C.,	N=25 (n=13 randomised to the	Methyldopa:	Concurrent medication: other	Neonatal outcomes	Methodological
Khouzami, V., Maxwell, K.,	methyldopa group and n=12 randomised to the placebo group)	250 mg PO TID	antihypertensive medications (hydralazine and magnesium	Stillbirth	limitations assessed using the Cochrane
Johnson, J. W., Treatment of	Characteristics	Placebo: one tablet PO TID	sulphate) were used if severe superimposed pre-	Methyldopa: 0/13	collaboration's tool for assessing risk of bias
hypertension in	a a		eclampsia developed	Placebo: 0/12	Random sequence
pregnancy with methyldopa: a randomized	Methyldopa (n =13) Placebo (n =12)		Patients were randomly allocated, double blind trial.	Neonatal death up to 7 days	generation: unclear risk (method was not
double blind study, International	Me (n :		No information was reported regarding sample size	Methyldopa: 0/13	reported)

Study details F	Participants			Interventions	Methods	Outcomes and Results	Comments
Journal of Gynaecology & Obstetrics, 25, 35-40, 1987 Ref Id 392871 Country/ies where the study was carried out US Study type RCT Aim of the study To asses the efficacy of methyldopa in the pregnancy outcomes of women with chronic hypertension	Age, years (median) No. of women with chronic hypertension an (%) Ethnicity: black Primipara BP ≥140/90 roccasion at lease the control of the control o	9 (62) 8 (61.5) mmHg on 2 ast 6 hours of the hours of t	s apart separate apart; no 24 h urine	Interventions	Methods calculations, use of statins or duration of follow-up.	Placebo: 0/12 Gestational age at delivery Methyldopa: 273 (2.93) Placebo: 263 (3.48) Maternal outcomes: Superimposed preeclampsia Methyldopa: 5/13 Placebo: 4/12	Allocation concealment: unclear risk (method was not reported) Blinding of participants and personnel: low risk (double blind) Blinding of outcome assessment: low risk (double blind) Blinding (performance bias and detection bias): low risk (see above information) Incomplete outcome data: low risk (no drop outs were reported) Selective reporting: unclear risk (protocol not reported but all outcomes appear to have been reported) Other information

Appendix E - Forest plots

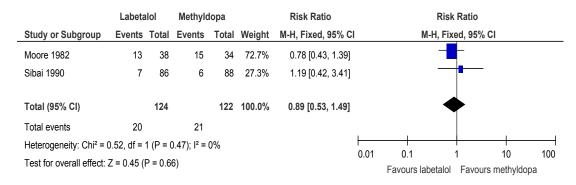
No forest plots were generated for comparisons 1- 6 and 8-10, as no meta-analyses were performed

Figure 1: Comparison 7. Labetalol versus methyldopa

Outcomes for babies

Critical outcomes:

Small-for-gestational-age (BW<10th centile)



Outcomes for women:

Important outcomes:

Mode of birth (C-section)

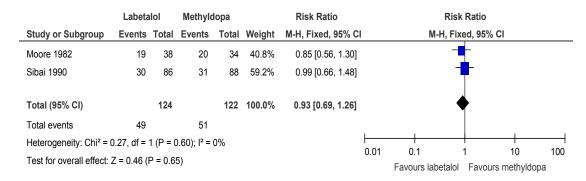
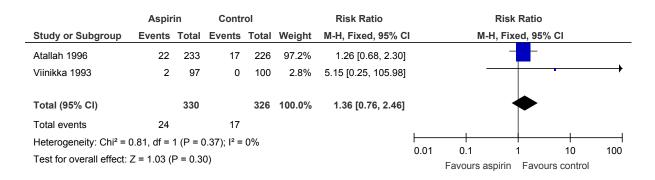


Figure 2: Comparison 11. Aspirin versus no intervention

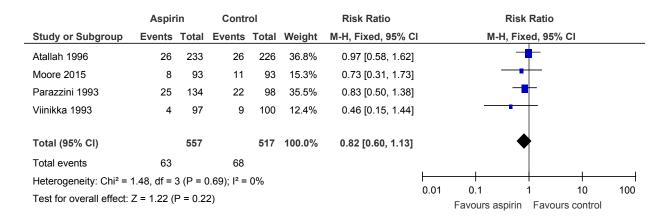
Outcomes for babies

Critical outcomes:

Stillbirth and neonatal death



Small-for-gestational age



Important outcomes

Preterm birth

	Aspir	in	Contr	ol		Risk Ratio		Risk Ratio
Study or Subgroup	Events	Total	Events	Total	Weight	M-H, Fixed, 95% C	1	M-H, Fixed, 95% CI
1.5.1 < 37 weeks								
Atallah 1996	56	231	70	225	41.7%	0.78 [0.58, 1.05]		-
Poon 2017	5	49	5	61	2.6%	1.24 [0.38, 4.06]		
van Vliet 2017	71	1266	94	1252	55.6%	0.75 [0.55, 1.01]		-
Subtotal (95% CI)		1546		1538	100.0%	0.77 [0.63, 0.95]		•
Total events	132		169					
Heterogeneity: Chi ² = 0	0.68, df =	2 (P = 0).71); I² =	0%				
Test for overall effect:	Z = 2.40 (P = 0.0	2)					
1.5.2 < 34 weeks								
van Vliet 2017	21	1266	27	1252	100.0%	0.77 [0.44, 1.35]		-
Subtotal (95% CI)		1266		1252	100.0%	0.77 [0.44, 1.35]		
Total events	21		27					
Heterogeneity: Not app	olicable							
Test for overall effect:	Z = 0.91 (P = 0.3	6)					
1.5.3 < 28 weeks								_
van Vliet 2017	5	1266	9	1252	100.0%	0.55 [0.18, 1.63]		-
Subtotal (95% CI)		1266		1252	100.0%	0.55 [0.18, 1.63]		
Total events	5		9					
Heterogeneity: Not app	olicable							
Test for overall effect:	Z = 1.08 (P = 0.2	8)					
							—	
							0.01	0.1 1 10 10
Tankform with many stiffs	_		07 45 0		00) 12 - 00	.,		Favours aspirin Favours control

Test for subgroup differences: Chi² = 0.37, df = 2 (P = 0.83), $I^2 = 0\%$

Development of pre-eclampsia

	Aspir	in	Contr	ol		Risk Ratio	Risk Ratio
Study or Subgroup	Events	Total	Events	Total	Weight	M-H, Fixed, 95% CI	M-H, Fixed, 95% CI
Askie 2007	293	1678	295	1625	95.1%	0.96 [0.83, 1.11]	
Poon 2017	5	49	5	61	1.4%	1.24 [0.38, 4.06]	
Viinikka 1993	9	97	11	100	3.4%	0.84 [0.37, 1.95]	
Total (95% CI)		1824		1786	100.0%	0.96 [0.83, 1.11]	•
Total events	307		311				
Heterogeneity: Chi ² =	0.28, df =	2 (P = 0).87); I² =	0%			
Test for overall effect:	Z = 0.53 (P = 0.5	9)				0.01 0.1 1 10 100 Favours aspirin Favours control

Appendix F – GRADE tables

Table 5: Clinical evidence profile. Comparison 1. Induction of labour versus expectant management

Quality ass	essment						Number of	patients	Effect			
Number of studies	Design	Risk of bias	Inconsistency	Indirectness	Imprecision	Other considerations	Induction of labour	Expectant management	Relative (95% CI)	Absolute	Quality	Importance
Perinatal m	ortality											
1 (Hamed 2014)	randomised trials	very serious ¹	no serious inconsistency	no serious indirectness	very serious ²	none	2/38 (5.3%)	1/38 (2.6%)	RR 2 (0.19 to 21.14)	26 more per 1000 (from 21 fewer to 530 more)	VERY LOW	CRITICAL
			ed by higher valu				00	00		MD 400	1.0)4/	IMPORTAN
1 (Hamed 2014)	randomised trials	very serious ¹	no serious inconsistency	no serious indirectness	no serious imprecision	none	38	38	-	MD 400 lower (669.79 to 130.21 lower)	LOW	IMPORTAN'
			tter indicated by									
1 (Hamed 2014)	randomised trials	very serious ¹	no serious inconsistency	no serious indirectness	serious ³	none	38	38	-	MD 2.40 lower (3.34 to 1.46 lower)	VERY LOW	IMPORTAN
Preterm bir	th (number of	weeks wei	e not reported)									
1 (Hamed 2014)	randomised trials	very serious ¹	no serious inconsistency	no serious indirectness	very serious ²	none	10/38 (26.3%)	12/38 (31.6%)	RR 0.83 (0.41 to 1.69)	54 fewer per 1000 (from 186 fewer to 218 more)	VERY LOW	IMPORTAN
	to neonatal ur											
1 (Hamed 2014)	randomised trials	very serious ¹	no serious inconsistency	no serious indirectness	serious ⁴	none	12/38 (31.6%)	3/38 (7.9%)	RR 4.00 (1.23 to 13.05)	237 more per 1000 (from 18 more to 951 more)	VERY LOW	IMPORTAN

Quality ass	essment						Number of	patients	Effect			
Number of studies	Design	Risk of bias	Inconsistency	Indirectness	Imprecision	Other considerations	Induction of labour	Expectant management	Relative (95% CI)	Absolute	Quality	Importance
1 (Hamed 2014)	randomised trials	very serious ¹	no serious inconsistency	no serious indirectness	very serious ²	none	5/38 (13.2%)	3/38 (7.9%)	RR 1.67 (0.43 to 6.49)	53 more per 1000 (from 45 fewer to 433 more)	VERY LOW	CRITICAL
Superimpos	sed pre-eclam	psia										
1 (Hamed 2014)	randomised trials	very serious ¹	no serious inconsistency	no serious indirectness	very serious ²	none	12/38 (31.6%)	13/38 (34.2%)	RR 0.92 (0.49 to 1.76)	27 fewer per 1000 (from 174 fewer to 260 more)	VERY LOW	IMPORTANT
Placental al	oruption											
1 (Hamed 2014)	randomised trials	very serious ¹	no serious inconsistency	no serious indirectness	very serious ²	none	3/38 (7.9%)	3/38 (7.9%)	RR 1.00 (0.22 to 4.65)	0 fewer per 1000 (from 62 fewer to 288 more)	VERY LOW	IMPORTANT

¹ The quality of the evidence was downgraded by two levels due to unclear risk of allocation concealment, performance and selection bias, and selective reporting

Table 6: Clinical evidence profile. Comparison 2. Exercise versus no intervention

Quality assessment						Number o	f patients	Effect				
Number of studies	Design	Risk of bias	Inconsistency	Indirectness	Imprecision	Other considerations	Exercise	No intervention	Relative (95% CI)	Absolute	Quality	Importance
Birth weight	<2500 grams											
1 (Kasawara 2013)	randomised trials	very serious ¹	no serious inconsistency	serious ²	very serious ³	none	9/56 (16.1%)	11/53 (20.8%)	RR 0.77 (0.35 to 1.72)	48 fewer per 1000 (from 135 fewer to	VERY LOW	IMPORTANT

² The quality of the evidence was downgraded by two levels as the 95% CI crossed 2 default MID thresholds (0.8 and 1.25)

³ The quality of the evidence was downgraded by one level as the 95% CI crossed 1 MID threshold (3.9 x + /-0.5 = +/-1.95)

⁴ The quality of the evidence was downgraded by one level as the 95% CI crossed 1 default MID threshold (1.25)

Quality asse	ssment						Number of	f patients	Effect			
Number of studies	Design	Risk of bias	Inconsistency	Indirectness	Imprecision	Other considerations	Exercise	No intervention	Relative (95% CI)	Absolute	Quality	Importance
										149 more)		
Birth weight	2500-3999 gra	ams										
1 (Kasawara 2013)	randomised trials	very serious ¹	no serious inconsistency	serious ²	serious ⁴	none	41/56 (73.2%)	35/53 (66%)	RR 1.11 (0.86 to 1.42)	73 more per 1000 (from 92 fewer to 277 more)	VERY LOW	IMPORTANT
	≥4000 grams											
1 (Kasawara 2013)	randomised trials	very serious ¹	no serious inconsistency	serious ²	serious ⁵	none	5/56 (8.9%)	11/53 (20.8%)	RR 0.43 (0.16 to 1.16)	fewer per 1000 (from 174 fewer to 33 more)	VERY LOW	IMPORTANT
Admission t	o neonatal uni	it										
1 (Kasawara 2013)	randomised trials	very serious ¹	no serious inconsistency	serious ²	very serious ³	none	12/56 (21.4%)	13/53 (24.5%)	RR 0.87 (0.44 to 1.74)	32 fewer per 1000 (from 137 fewer to 182 more)	VERY LOW	IMPORTANT
Mode of birt	h (caesarean s	section)										
1 (Kasawara 2013)	randomised trials	very serious ¹	no serious inconsistency	no serious indirectness	serious ⁵	none	36/56 (64.3%)	41/53 (77.4%)	RR 0.83 (0.65 to 1.06)	132 fewer per 1000 (from 271 fewer to 46 more)	VERY LOW	IMPORTANT

¹ The quality of the evidence was downgraded by 2 levels as participants and personnel were not blinded to treatment allocation; it was unclear whether outcome assessors were blinded to treatment allocation and there was an unclear risk of selective reporting

² The quality of the evidence was downgraded by 1 level as 9.49% of women did not present with chronic hypertension

³ The quality of the evidence was downgraded by 2 levels as the 95% CI crossed 2 default MID thresholds (0.8 and 1.25)

⁴ The quality of the evidence was downgraded by 1 level as the 95% CI crossed 1 default MID threshold (1.25)

⁵ The quality of the evidence was downgraded by 1 level as the 95% CI crossed 1 default MID threshold (0.8)

Table 7: Clinical evidence profile. Comparison 3. Less-tight versus tight control of blood pressure

Quality ass	essment						Number of patients	of	Effect			
Number of studies	Design	Risk of bias	Inconsistency	Indirectness	Imprecision	Other considerations	Less- tight control	Tight control	Relative (95% CI)	Absolute	Quality	Importance
Stillbirth												
1 (Magee 2015)	randomised trials	serious ¹	no serious inconsistency	serious ²	very serious ³	none	12/493 (2.4%)	7/488 (1.4%)	RR 1.70 (0.67 to 4.27)	10 more per 1000 (from 5 fewer to 47 more)	VERY LOW	CRITICAL
Neonatal de												
1 (Magee 2015)	randomised trials	serious ¹	no serious inconsistency	serious ²	very serious ³	none	2/493 (0.41%)	4/488 (0.82%)	RR 0.49 (0.09 to 2.69)	4 fewer per 1000 (from 7 fewer to 14 more)	VERY LOW	CRITICAL
			ht <10th percenti				- 4 / O O O	=1/00/	DD 0 = 1		. 014	ODITION.
1 (Magee 2015)	randomised trials	serious ¹	no serious inconsistency	no serious indirectness	serious ⁴	none	51/366 (13.9%)	71/361 (19.7%)	RR 0.71 (0.51 to 0.98)	57 fewer per 1000 (from 4 fewer to 96 fewer)	LOW	CRITICAL
			ed by higher valu		,							
1 (Magee 2015)	randomised trials		no serious inconsistency	serious ²	no serious imprecision	none	493	488	-	MD 31.07 lower (66.68 lower to 4.54 higher)	LOW	IMPORTANT
			(Better indicated									
1 (Magee 2015)	randomised trials	serious ¹	no serious inconsistency	serious ²	no serious imprecision	none	493	488	-	MD 0.40 lower (0.81 lower to 0.01 higher)	LOW	IMPORTANT
Admission	to neonatal un	it										
1 (Magee 2015)	randomised trials	serious ¹	no serious inconsistency	serious ²	no serious imprecision	none	141/480 (29.4%)	139/479 (29%)	RR 1.01 (0.83 to 1.23)	3 more per 1000 (from 49 fewer to 67 more)	LOW	IMPORTANT

Quality ass	essment						Number of patients	of	Effect			
Number of studies	Design	Risk of bias	Inconsistency	Indirectness	Imprecision	Other considerations	Less- tight control	Tight control	Relative (95% CI)	Absolute	Quality	Importance
Severe hyp	ertension											
1 (Magee 2015)	randomised trials	serious ¹	no serious inconsistency	no serious indirectness	no serious imprecision	none	159/369 (43.1%)	96/363 (26.4%)	RR 1.63 (1.32 to 2.01)	167 more per 1000 (from 85 more to 267 more)	MODERATE	CRITICAL
HELLP												
1 (Magee 2015)	randomised trials	serious ²	no serious inconsistency	serious ²	very serious ³	none	9/493 (1.8%)	2/488 (0.41%)	RR 4.45 (0.97 to 20.51)	14139 more per 1,000,000 (from 123 fewer to 79959 more)	VERY LOW	IMPORTANT
Placental al		. 1		. 2			444400	444400	55.000		\ (==\) (0\) (
1 (Magee 2015)	randomised trials	serious ¹	no serious inconsistency	serious ²	very serious ³	none	11/493 (2.2%)	11/488 (2.3%)	RR 0.99 (0.43 to 2.26)	0 fewer per 1000 (from 13 fewer to 28 more)	VERY LOW	IMPORTANT
Pre-eclamp												
1 (Magee 2015)	randomised trials	serious ¹	no serious inconsistency	no serious indirectness	serious ⁵	none	176/368 (47.8%)	155/363 (42.7%)	RR 1.12 (0.95 to 1.31)	51 more per 1000 (from 21 fewer to 132 more)	LOW	IMPORTAN ⁻
	oour (spontan											
1 (Magee 2015)	randomised trials	serious ¹	no serious inconsistency	serious ²	serious ⁵	none	109/493 (22.1%)	104/488 (21.3%)	RR 1.04 (0.82 to 1.32)	9 more per 1000 (from 38 fewer to 68 more)	VERY LOW	IMPORTAN ⁻
	oour (induced)			. 2			004/400	0404400	DD 4.00		1.014/	ILADODT:::
1 (Magee 2015)	randomised trials	serious ¹	no serious inconsistency	serious ²	no serious imprecision	none	224/493 (45.4%)	218/488 (44.7%)	RR 1.02 (0.89 to 1.17)	9 more per 1000 (from 49 fewer to 76 more)	LOW	IMPORTAN [*]

Quality ass	essment						Number of patients	of	Effect			
Number of studies	Design	Risk of bias	Inconsistency	Indirectness	Imprecision	Other considerations	Less- tight control	Tight control	Relative (95% CI)	Absolute	Quality	Importance
1 (Magee 2015)	randomised trials	serious ¹	no serious inconsistency	serious ²	no serious imprecision	none	159/493 (32.3%)	164/488 (33.6%)	RR 0.96 (0.80 to 1.15)	13 fewer per 1000 (from 67 fewer to 50 more)	LOW	IMPORTANT
Mode of bir	th (C-section)											
1 (Magee 2015)	randomised trials	serious ¹	no serious inconsistency	serious ²	no serious imprecision	none	231/493 (46.9%)	250/488 (51.2%)	RR 0.91 (0.80 to 1.04)	46 fewer per 1000 (from 102 fewer to 20 more)	LOW	IMPORTANT

¹ The quality of the evidence was downgraded by 1 level due to a high risk of performance and detection bias

Table 8: Clinical evidence profile. Comparison 4. Atenolol versus placebo

Quality asse	essment						Number o	f	Effect			
Number of studies	Design	Risk of bias	Inconsistency	Indirectness	Imprecision	Other considerations	Atenolol	Placebo	Relative (95% CI)	Absolute	Quality	Importance
Stillbirth												
1 (Butters 1990)	randomised trials	very serious ¹	no serious inconsistency	no serious indirectness	very serious ²	none	1/15 (6.7%)	0/14 (0%)	RR 2.81 (0.12 to 63.83) ⁵	-	VERY LOW	CRITICAL
Small-for-ge	estational age											
1 (Butters 1990)	randomised trials	very serious ¹	no serious inconsistency	no serious indirectness	no serious imprecision	none	10/15 (66.7%)	0/14 (0%)	RR 19.69 (1.26 to 307.41) ⁵	-	LOW	CRITICAL
Birth weight	t (grams) (Bett	er indicate	d by higher value	es)								
1 (Butters 1990)	randomised trials	very serious ¹	no serious inconsistency	no serious indirectness	very serious ³	none	15	14	-	MD 910 lower (440 to 1380)	VERY LOW	IMPORTANT

² The quality of the evidence was downgraded by 1 level as 25.5% of women did not present with chronic hypertension 3 The quality of the evidence was downgraded by 2 levels as the 95% CI crossed 2 default MID thresholds (0.8 and 1.25)

⁴ The quality of the evidence was downgraded by 1 level as the 95% CI crossed 1 default MID threshold (0.8)

⁵ The quality of the evidence was downgraded by 1 level as the 95% CI crossed 1 default MID threshold (1.25)

Quality asse	Quality assessment						Number o	f	Effect			
Number of studies	Design	Risk of bias	Inconsistency	Indirectness	Imprecision	Other considerations	Atenolol	Placebo	Relative (95% CI)	Absolute	Quality	Importance
Gestational	age at birth (v	veeks) (Bet	ter indicated by h	nigher values)								
1 (Butters 1990)	randomised trials	very serious ¹	no serious inconsistency	no serious indirectness	very serious ³	none	15	14	-	not calculable ⁴	VERY LOW	IMPORTANT
sBP after tre	eatment											
1 (Butters 1990)	randomised trials	very serious ¹	no serious inconsistency	no serious indirectness	very serious ³	none	-	-	-	MD 4 higher (1.4 lower to 8.6 higher)	VERY LOW	IMPORTANT
dBP after tre	eatment											
1 (Butters 1990)	randomised trials	very serious ¹	no serious inconsistency	no serious indirectness	very serious ³	none	-	-	-	MD 7 lower (2.9 to 10 lower)	VERY LOW	IMPORTANT

¹ The quality of the evidence was downgraded by 2 levels due to an unclear risk of random sequence generation and allocation concealment and a high risk of selective reporting

Table 9: Clinical evidence profile. Comparison 5. Labetalol versus no intervention

Quality asso	essment						Number of	patients	Effect			
Number of studies	Design	Risk of bias	Inconsistency	Indirectness	Imprecision	Other considerations	Labetalol	No intervention	Relative (95% CI)	Absolute	Quality	Importance
Perinatal de	eath											
1 (Sibai 1990)	randomised trials	very serious ¹	no serious inconsistency	no serious indirectness	very serious ²	none	1/86 (1.2%)	1/90 (1.1%)	RR 1.05 (0.07 to 16.47)	1 more per 1000 (from 10 fewer to 172 more)	VERY LOW	CRITICAL

² The quality of the evidence was downgraded by 2 levels as the 95% CI crossed 2 default MID thresholds (0.8 and 1.25)

³ The quality of the evidence was downgraded by 2 levels as imprecision could not be assessed as SDs have not been reported

⁴ Not enough information was provided to allow calculation (SDs have not been reported). The mean gestational age in the atenolol group was 39.5 weeks and in the placebo group was 38.5 weeks

⁵ Corresponding absolute risk was not calculated as there were no events reported in the control arm.

Quality ass	essment						Number of	patients	Effect			
Number of studies	Design	Risk of bias	Inconsistency	Indirectness	Imprecision	Other considerations	Labetalol	No intervention	Relative (95% CI)	Absolute	Quality	Importance
1 (Sibai 1990)	randomised trials	very serious ¹	no serious inconsistency	no serious indirectness	very serious ²	none	7/86 (8.1%)	8/90 (8.9%)	RR 0.92 (0.35 to 2.42)	7 fewer per 1000 (from 58 fewer to 126 more)	VERY LOW	CRITICAL
	th (<37 weeks)											
1 (Sibai 1990)	randomised trials	very serious ¹	no serious inconsistency	no serious indirectness	very serious ²	none	10/86 (11.6%)	9/90 (10%)	RR 1.16 (0.50 to 2.72)	16 more per 1000 (from 50 fewer to 172 more)	VERY LOW	IMPORTAN [*]
	sed pre-eclam											
1 (Sibai 1990)	randomised trials	very serious ¹	no serious inconsistency	no serious indirectness	very serious ²	none	14/86 (16.3%)	14/90 (15.6%)	RR 1.05 (0.53 to 2.06)	8 more per 1000 (from 73 fewer to 165 more)	VERY LOW	IMPORTAN [*]
Placental al	oruption											
1 (Sibai 1990)	randomised trials	very serious ¹	no serious inconsistency	no serious indirectness	very serious ²	none	2/86 (2.3%)	2/90 (2.2%)	RR 1.05 (0.15 to 7.26)	1 more per 1000 (from 19 fewer to 139 more)	VERY LOW	IMPORTAN [*]
	th (caesarean	section)										
1 (Sibai 1990)	randomised trials	very serious ¹	no serious inconsistency	no serious indirectness	very serious ²	none	30/86 (34.9%)	29/90 (32.2%)	RR 1.08 (0.71 to 1.64)	26 more per 1000 (from 93 fewer to 206 more)	VERY LOW	IMPORTAN'

¹ The quality of the evidence was downgraded by 2 levels due to an unclear risk of allocation concealment, performance and selection bias, and selective reporting 2 The quality of the evidence was downgraded by 2 levels as the 95% CI crossed 2 default MID thresholds (0.8 and 1.25)

Table 10: Clinical evidence profile. Comparison 6. Labetalol versus nifedipine

Quality as	ssessment						Number of	patients	Effect			
Number of studies	Design	Risk of bias	Inconsistency	Indirectness	Imprecision	Other considerations	Labetalol	Nifedipine	Relative (95% CI)	Absolute	Quality	Importance
Stillbirth		. 1					0/55	4.53	DD 0.07	40	\((ED) \((\ \ \ \ \ \ \ \ \ \ \ \ \ \ \ \ \	ODITION
1 (Webster 2017)	randomised trials	serious ¹	no serious inconsistency	no serious indirectness	very serious ²	none	2/55 (3.6%)	1/57 (1.8%)	RR 2.07 (0.19 to 22.21)	19 more per 1000 (from 14 fewer to 372 more)	VERY LOW	CRITICAL
Neonatal (
1 (Webster 2017)	randomised trials	serious ¹	no serious inconsistency	no serious indirectness	no serious imprecision	none	0/55 (0%)	0/57 (0%)	not calculable	not calculable	MODERATE	CRITICAL
Small-for-	-gestational ag	ge										
1 (Webster 2017)	randomised trials	serious ¹	no serious inconsistency	no serious indirectness	very serious ²	none	16/55 (29.1%)	17/57 (29.8%)	RR 0.98 (0.55 to 1.73)	6 fewer per 1000 (from 134 fewer to 218 more)	VERY LOW	CRITICAL
			ated by higher va		:3			F-7		MD 005	1.0\\\	IMPORTANT
1 (Webster 2017)	randomised trials	serious ¹	no serious inconsistency	no serious indirectness	serious ³	none	55	57	-	MD 225 higher (85.06 lower to 535.06 higher)	LOW	IMPORTANT
	oirth (<37 week						40/	00/55		100 5		
1 (Webster 2017)	randomised trials	serious ¹	no serious inconsistency	no serious indirectness	serious ⁴	none	12/55 (21.8%)	20/57 (35.1%)	RR 0.62 (0.34 to 1.15)	133 fewer per 1000 (from 232 fewer to 53 more)	LOW	IMPORTANT
Preterm b	oirth (<34 week						40/55	44/57	DD 0.04	40.6	\((ED) \((\ \ \ \ \ \ \ \ \ \ \ \ \ \ \ \ \	IMPOSTA:
1 (Webster 2017)	randomised trials	serious ¹	no serious inconsistency	no serious indirectness	very serious ²	none	10/55 (18.2%)	11/57 (19.3%)	RR 0.94 (0.44 to 2.04)	12 fewer per 1000 (from 108 fewer to 201 more)	VERY LOW	IMPORTANT

	sessment						Number of		Effect			
Number of studies	Design	Risk of bias	Inconsistency	Indirectness	Imprecision	Other considerations	Labetalol	Nifedipine	Relative (95% CI)	Absolute	Quality	Importance
1 (Webster 2017)	randomised trials	serious ¹	no serious inconsistency	no serious indirectness	very serious ²	none	11/55 (20%)	15/57 (26.3%)	RR 0.76 (0.38 to 1.51)	63 fewer per 1000 (from 163 fewer to 134 more)	VERY LOW	IMPORTANT
Gestation	al age at birth		etter indicated by	y higher values								
1 (Webster 2017)	randomised trials	serious ¹	no serious inconsistency	no serious indirectness	no serious imprecision	none	55	57	-	MD 0.63 higher (0.41 to 0.85 higher)	MODERATE	IMPORTANT
Mode of b	irth (caesarea	n section)										
1 (Webster 2017)	randomised trials	serious ¹	no serious inconsistency	no serious indirectness	very serious ²	none	17/55 (30.9%)	21/57 (36.8%)	RR 0.84 (0.50 to 1.41)	59 fewer per 1000 (from 184 fewer to 151 more)	VERY LOW	IMPORTANT
	osed pre-ecla						0/55	45/57	DD 0 55	440.5	1.014	MARCOTANIT
1 (Webster 2017)	randomised trials	serious ¹	no serious inconsistency	no serious indirectness	serious ⁴	none	8/55 (14.5%)	15/57 (26.3%)	RR 0.55 (0.25 to 1.20)	118 fewer per 1000 (from 197 fewer to 53 more)	LOW	IMPORTANT
	osed pre-ecla											
1 (Webster 2017)	randomised trials	serious ¹	no serious inconsistency	no serious indirectness	very serious ²	none	6/55 (10.9%)	6/57 (10.5%)	RR 1.04 (0.36 to 3.02)	4 more per 1000 (from 67 fewer to 213 more)	VERY LOW	IMPORTANT
Eclampsia	a											
1 (Webster 2017)	randomised trials	serious ¹	no serious inconsistency	no serious indirectness	no serious imprecision	none	0/55 (0%)	0/57 (0%)	not calculable	not calculable	MODERATE	IMPORTANT
Maternal o	death											
1 (Webster 2017)	randomised trials	serious ¹	no serious inconsistency	no serious indirectness	no serious imprecision	none	0/55 (0%)	0/57 (0%)	not calculable	not calculable	MODERATE	IMPORTANT

- 1 The quality of the evidence was downgraded by 1 level due to unclear risk of allocation concealment and a high risk of performance and detection bias 2 The quality of the evidence was downgraded by 2 levels as the 95% CI crossed 2 default MID thresholds (0.8 and 1.25) 3 The quality of the evidence was downgraded by 1 level as the 95% CI crossed 1 default MID threshold (883 x +/- 0.5= +/- 441.5)

- 4 95% CI crossed 1 default MID threshold (0.8)

Table 11: Clinical evidence profile. Comparison 7. Labetalol versus methyldopa

Quality as	sessment						Number of	patients	Effect			
Number of studies	Design	Risk of bias	Inconsistency	Indirectness	Imprecision	Other considerations	Labetalol	Methyldopa	Relative (95% CI)	Absolute	Quality	Importance
Stillbirth												
1 (Moore 1982)	randomised trials	very serious ¹	no serious inconsistency	serious ²	no serious imprecision	none	0/38 (0%)	0/34 (0%)	not calculable	not calculable	VERY LOW	CRITICAL
Neonatal o	death											
1 (Moore 1982)	randomised trials	very serious ¹	no serious inconsistency	serious ²	very serious ³	none	2/38 (5.3%)	0/34 (0%)	RR 4.49 (0.22 to 90.30) ⁶	-	VERY LOW	CRITICAL
Small for g	gestational ag	е										
2 (Moore 1982, Sibai 1990)	randomised trials	very serious ¹	no serious inconsistency	serious ²	very serious ³	none	20/124 (16.1%)	21/122 (17.2%)	RR 0.89 (0.53 to 1.49)	19 fewer per 1000 (from 81 fewer to 84 more)	VERY LOW	CRITICAL
Birth weig	ht (grams) (Be	etter indica	ted by higher val	ues)								
1 (Moore 1982)	randomised trials	very serious ¹	no serious inconsistency	serious ²	no serious imprecision	none	38	34	-	MD 7 higher (363.32 lower to 377.32 higher)	VERY LOW	IMPORTANT
Gestationa	al age at birth	(weeks) (B	etter indicated by	y higher values)							
1 (Moore 1982)	randomised trials	very serious ¹	no serious inconsistency	serious ²	no serious imprecision	none	38	34	-	MD 0.1 higher (1.2 lower to 1.4 higher)	VERY LOW	IMPORTANT

Quality as:	sessment						Number of	patients	Effect			
Number of studies	Design	Risk of bias	Inconsistency	Indirectness	Imprecision	Other considerations	Labetalol	Methyldopa	Relative (95% CI)	Absolute	Quality	Importance
1 (Moore 1982)	randomised trials	very serious ¹	no serious inconsistency	serious ²	very serious ³	none	19/38 (50%)	16/34 (47.1%)	RR 1.06 (0.66 to 1.71)	28 more per 1000 (from 160 fewer to 334 more)	VERY LOW	IMPORTANT
Maximum	sBP after entr	y (mmHg)	(Better indicated	by lower value	s)							
1 (Moore 1982)	randomised trials	very serious ¹	no serious inconsistency	serious ²	serious ⁴	none	38	34	-	MD 2.7 higher (5.82 lower to 11.22 higher)	VERY LOW	CRITICAL
Maximum	dBP after entr	y (mmHg)	(Better indicated	by lower value	s)							
1 (Moore 1982)	randomised trials	very serious ¹	no serious inconsistency	serious ²	serious ⁵	none	38	34	-	MD 0.9 lower (5.99 lower to 4.19 higher)	VERY LOW	CRITICAL
Onset of la	abour (induction	on)										
1 (Moore 1982)	randomised trials	very serious ¹	no serious inconsistency	serious ²	very serious ³	none	20/38 (52.6%)	14/34 (41.2%)	RR 1.28 (0.77 to 2.11)	115 more per 1000 (from 95 fewer to 457 more)	VERY LOW	IMPORTANT
Mode of bi	irth (C-section)										
2 (Moore 1982, Sibai 1990)	randomised trials	very serious ¹	no serious inconsistency	serious ²	very serious ³	none	49/124 (39.5%)	51/122 (41.8%)	RR 0.93 (0.69 to 1.26)	29 fewer per 1000 (from 130 fewer to 109 more)	VERY LOW	IMPORTANT

¹ The quality of the evidence was downgraded by 2 levels due to an unclear risk of random sequence generation, allocation concealment, performance and selection bias, and selective reporting

² The quality of the evidence was downgraded by 1 level as 34.8% of participants did not present with chronic hypertension

- 3 The quality of the evidence was downgraded by 2 levels as the 95% CI crossed 2 default MID thresholds (0.8 and 1.25) 4 The quality of the evidence was downgraded by 1 level as the 95% CI crossed 1 MID threshold (14.9 \times +/- 0.5 = +/- 7.45) 5 The quality of the evidence was downgraded by 1 level as the 95% CI crossed 1 default MID threshold (9.1 \times +/- 0.5 = +/-4.55)
- 6 The corresponding absolute risk was not calculated as there were no events reported in the control arm.

Table 12: Clinical evidence profile. Comparison 8. Methyldopa versus placebo

Quality as	ssessment						Number of pa	atients	Effect			
Number of studies	Design	Risk of bias	Inconsistency	Indirectness	Imprecision	Other considerations	Methyldopa	Placebo	Relative (95% CI)	Absolute	Quality	Importance
Stillbirth												
1 (Weitz 1987)	randomised trials	serious ¹	no serious inconsistency	no serious indirectness	no serious imprecision	none	0/13 (0%)	0/12 (0%)	not calculable	not calculable	MODERATE	CRITICAL
Neonatal	death											
1 (Weitz 1987)	randomised trials	serious ¹	no serious inconsistency	no serious indirectness	no serious imprecision	none	0/13 (0%)	0/12 (0%)	not calculable	not calculable	MODERATE	CRITICAL
Gestation	nal age at birth	n, weeks (E	Better indicated b	y higher values	;)							
1 (Weitz 1987)	randomised trials	serious ¹	no serious inconsistency	no serious indirectness	no serious imprecision	none	13	12	-	MD 1.43 higher (1.07 to 1.79 higher)	MODERATE	IMPORTANT
Superimp	osed pre-ecla	ampsia										
1 (Weitz 1987)	randomised trials	serious ¹	no serious inconsistency	no serious indirectness	very serious ²	none	5/13 (38.5%)	4/12 (33.3%)	RR 1.15 (0.40 to 3.31)	50 more per 1000 (from 200 fewer to 770 more)	VERY LOW	IMPORTANT

- 1 The quality of the evidence was downgraded by 1 level due to an unclear risk of random sequence generation, allocation concealment and selective reporting 2 The quality of the evidence was downgraded by 2 levels as the 95% CI crossed 2 default MID thresholds (0.8 and 1.25)

Table 13: Clinical evidence profile. Comparison 9. Methyldopa versus no intervention

Quality ass	sessment						No of patient	s	Effect			
No of studies	Design	Risk of bias	Inconsistency	Indirectness	Imprecision	Other considerations	Methyldopa	No intervention	Relative (95% CI)	Absolute	Quality	Importance
Stillbirth												
1 (Redman 1976)	randomised trials	very serious ¹	no serious inconsistency	no serious indirectness	serious ²	none	1/98 (1%)	9/92 (9.8%)	RR 0.1 (0.01 to 0.81)	88 fewer per 1000 (from 19 fewer to 97 fewer)	VERY LOW	CRITICAL
Perinatal d												
1 (Sibai 1990)	randomised trials	very serious ³	no serious inconsistency	no serious indirectness	very serious ⁴	none	1/88 (1.1%)	1/90 (1.1%)	RR 1.02 (0.06 to 16.10)	0 more per 1000 (from 10 fewer to 168 more)	VERY LOW	CRITICAL
	estational age											
1 (Sibai 1990)	randomised trials	very serious ³	no serious inconsistency	no serious indirectness	very serious ⁴	none	6/88 (6.8%)	8/90 (8.9%)	RR 0.77 (0.28 to 2.12)	20 fewer per 1000 (from 64 fewer to 100 more)	VERY LOW	CRITICAL
			ed by higher val									
1 (Redman 1976)	randomised trials	very serious ¹	no serious inconsistency	no serious indirectness	no serious imprecision	none	98	92	-	MD 40 higher (117.58 lower to 197.58 higher)	LOW	IMPORTANT
			etter indicated by				100	101		MD 0 00	1.0)4/	IMPORTANT
1 (Redman 1976)	randomised trials	very serious ¹	no serious inconsistency	no serious indirectness	no serious imprecision	none	103	101	-	MD 0.03 lower (0.48 lower to 0.42 higher)	LOW	IMPORTANT

Quality ass	essment						No of patient	s	Effect			
No of studies	Design	Risk of bias	Inconsistency	Indirectness	Imprecision	Other considerations	Methyldopa	No intervention	Relative (95% CI)	Absolute	Quality	Importance
1 (Sibai 1990)	randomised trials	very serious ³	no serious inconsistency	no serious indirectness	very serious ⁴	none	11/88 (12.5%)	9/90 (10%)	RR 1.25 (0.54 to 2.87)	25 more per 1000 (from 46 fewer to 187 more)	VERY LOW	IMPORTANT
Impaired vi	sion at 7.5 year	ars old								,		
1 (Cockburn 1982)	randomised trials	very serious ¹	no serious inconsistency	no serious indirectness	serious ²	none	7/98 (7.1%)	14/92 (15.2%)	RR 0.47 (0.20 to 1.11)	81 fewer per 1000 (from 122 fewer to 17 more)	VERY LOW	IMPORTANT
Impaired he	earing at 7.5 y	ears old										
1 (Cockburn 1982)	randomised trials	very serious ¹	no serious inconsistency	no serious indirectness	very serious ⁴	none	7/96 (7.3%)	6/92 (6.5%)	RR 1.12 (0.39 to 3.20)	8 more per 1000 (from 40 fewer to 143 more)	VERY LOW	IMPORTANT
	sed pre-eclam											
1 (Sibai 1990)	randomised trials	very serious ³	no serious inconsistency	no serious indirectness	very serious ⁴	none	16/88 (18.2%)	14/90 (15.6%)	RR 1.17 (0.61 to 2.25)	26 more per 1000 (from 61 fewer to 194 more)	VERY LOW	IMPORTANT
Placental a												
1 (Sibai 1990)	randomised trials	very serious ³	no serious inconsistency	no serious indirectness	very serious ⁴	none	1/88 (1.1%)	2/90 (2.2%)	RR 0.51 (0.05 to 5.54)	11 fewer per 1000 (from 21 fewer to 101 more)	VERY LOW	IMPORTANT
	rth (caesarean						0.1.100	00/00) (ED) (
1 (Sibai 1990)	randomised trials	very serious ³	no serious inconsistency	no serious indirectness	very serious ⁴	none	31/88 (35.2%)	29/90 (32.2%)	RR 1.09 (0.72 to 1.65)	29 more per 1000 (from 90 fewer to 209 more)	VERY LOW	IMPORTANT

- 1 The quality of the evidence was downgraded by 2 levels due to an unclear risk of random sequence generation, allocation concealment, performance and detection bias, and a high risk of selective reporting
- 2 The quality of the evidence was downgraded by 1 level as the 95% CI crossed 1 default MID threshold (0.8)
- 3 The quality of the evidence was downgraded by 2 levels due to an unclear risk of allocation concealment, performance and selection bias, and selective reporting
- 4 The quality of the evidence was downgraded by 2 levels as the 95% CI crossed 2 default MID thresholds (0.8 and 1.25)

Table 14: Clinical evidence profile. Comparison 10.Amlodipine versus aspirin

Quality a	ssessment						Number of pa	atients	Effect			
Number of studies	Design	Risk of bias	Inconsistency	Indirectness	Imprecision	Other considerations	Amlodipine	Aspirin	Relative (95% CI)	Absolute	Quality	Importance
Stillbirth												
1 (Vigil de Gracia 2014)	randomised trials	serious ¹	no serious inconsistency	no serious indirectness	very serious ²	none	0/20 (0%)	1/19 (5.3%)	RR 0.32 (0.01 to 7.35)	36 fewer per 1000 (from 52 fewer to 334 more)	VERY LOW	CRITICAL
Neonatal	death											
1 (Vigil de Gracia 2014)	randomised trials	serious ¹	no serious inconsistency	no serious indirectness	no serious imprecision	none	0/20 (0%)	0/19 (0%)	not calculable	not calculable	MODERATE	CRITICAL
Small-for	-gestational a	ge										
1 (Vigil de Gracia 2014)	randomised trials	serious ¹	no serious inconsistency	no serious indirectness	very serious ²	none	2/20 (10%)	2/19 (10.5%)	RR 0.95 (0.15 to 6.08)	5 fewer per 1000 (from 89 fewer to 535 more)	VERY LOW	CRITICAL
Birth wei	ght (grams) (B	etter indic	ated by higher va	alues)								
1 (Vigil de Gracia 2014)	randomised trials	serious ¹	no serious inconsistency	no serious indirectness	serious ³	none	20	19	-	MD 63 lower (467.79 lower to 341.79 higher)	LOW	IMPORTANT

Quality as	ssessment						Number of pa	atients	Effect			
Number of studies	Design	Risk of bias	Inconsistency	Indirectness	Imprecision	Other considerations	Amlodipine	Aspirin	Relative (95% CI)	Absolute	Quality	Importance
1 (Vigil de Gracia 2014)	randomised trials	serious ¹	no serious inconsistency	no serious indirectness	very serious ²	none	3/20 (15%)	1/19 (5.3%)	RR 2.85 (0.32 to 25.07)	97 more per 1000 (from 36 fewer to 1000 more)	VERY LOW	IMPORTANT
Severe hy	ypertension											
1 (Vigil de Gracia 2014)	randomised trials	serious ¹	no serious inconsistency	no serious indirectness	very serious ²	none	7/20 (35%)	6/19 (31.6%)	RR 1.11 (0.45 to 2.70)	35 more per 1000 (from 174 fewer to 537 more)	VERY LOW	CRITICAL
Placental	abruption											
1 (Vigil de Gracia 2014)	randomised trials	serious ¹	no serious inconsistency	no serious indirectness	very serious ²	none	1/20 (5%)	0/19 (0%)	RR 2.86 (0.12 to 66.11) ⁴	-	VERY LOW	IMPORTANT
Mode of I	birth (caesare	an section))									
1 (Vigil de Gracia 2014)	randomised trials	serious ¹	no serious inconsistency	no serious indirectness	very serious ²	none	12/20 (60%)	10/19 (52.6%)	RR 1.14 (0.65 to 1.99)	74 more per 1000 (from 184 fewer to 521 more)	VERY LOW	IMPORTANT

¹ The quality of the evidence was downgraded by 1 level due to a high risk of performance and selection bias and an unclear risk of selective reporting 2 The quality of the evidence was downgraded by 2 levels as the 95% CI crossed 2 default MID thresholds (0.8 and 1.25)

³ The quality of the evidence was downgraded by 1 level as the 95% CI crossed 1 default MID threshold (740 x +/- 0.5= +/- 370) 4 The corresponding absolute risk was not calculated as there were no events reported in the control arm.

Table 15: Comparison 11. Aspirin versus no intervention

Quality as	ssessment						No of patie	nts	Effect			
No of studies	Design	Risk of bias	Inconsistency	Indirectness	Imprecision	Other considerations	Aspirin compared to no treatment	Control	Relative (95% CI)	Absolute	Quality	Importance
Stillbirth	and neonatal d	leath									quanty	pertuniee
2 (Atallah 1996, Viinikka 1993)	randomised trials	no serious risk of bias	no serious inconsistency	serious ¹	very serious ²	none	24/330 (7.3%)	17/326 (5.2%)	RR 1.36 (0.76 to 2.46)	19 more per 1000 (from 13 fewer to 76 more)	VERY LOW	CRITICAL
Small-for-	-gestational ag											
4 (Atallah 1996, Moore 2015, Parazzini 1993, Viinikka 1993)	randomised trials	serious ³	no serious inconsistency	serious ⁴	serious ⁵	none	63/557 (11.3%)	68/517 (13.2%)	RR 0.82 (0.60 to 1.13)	24 fewer per 1000 (from 53 fewer to 17 more)	VERY LOW	CRITICAL
Birthweig	ht (grams; Bet	ter indicat	ted by higher valu	ıes)								
1 (Viinikka 1993)	randomised trials	no serious risk of bias	no serious inconsistency	serious ¹	serious ⁶	none	97	100	-	MD 178 higher (13.79 lower to 369.79 higher)	LOW	IMPORTANT
Gestation			s; Better indicated									
1 (Viinikka 1993)	randomised trials	no serious risk of bias	no serious inconsistency	serious ¹	no serious imprecision	none	97	100	-	MD 0.4 higher (0.17 lower to 0.97 higher)	MODERATE	IMPORTANT
	oirth <37 weeks	5										
3 (Atallah 1996, Poon 2017,	randomised trials	no serious risk of bias	no serious inconsistency	serious ⁷	serious ⁵	none	132/1546 (8.5%)	169/1538 (11%)	RR 0.77 (0.63 to 0.95)	25 fewer per 1000 (from 5 fewer to 41 fewer)	LOW	IMPORTANT

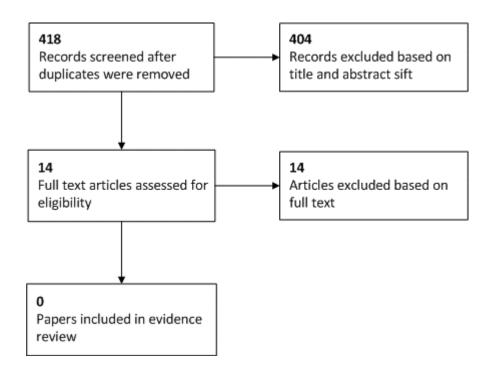
Quality as	ssessment						No of patie	nts	Effect			
No of studies	Design	Risk of bias	Inconsistency	Indirectness	Imprecision	Other considerations	Aspirin compared to no treatment	Control	Relative (95% CI)	Absolute	Quality	Importance
van Vliet 2017)							troutmont				Quanty	importanoo
Preterm b	irth <34 weeks	5										
1 (van Vliet 2017)	randomised trials	no serious risk of bias	no serious inconsistency	no serious indirectness	very serious ²	none	21/1266 (1.7%)	27/1252 (2.2%)	RR 0.77 (0.44 to 1.35)	5 fewer per 1000 (from 12 fewer to 8 more)	LOW	IMPORTAN ⁻
Preterm b	irth <28 weeks	5										
1 (van Vliet 2017)	randomised trials	no serious risk of bias	no serious inconsistency	no serious indirectness	very serious ²	none	5/1266 (0.39%)	9/1252 (0.72%)	RR 0.55 (0.18 to 1.63)	3 fewer per 1000 (from 6 fewer to 5 more)	LOW	IMPORTAN ⁻
	n to neonatal	unit										
1 (Viinikka 1993)	randomised trials	no serious risk of bias	no serious inconsistency	serious ¹	serious ⁵	none	10/97 (10.3%)	21/100 (21%)	RR 0.49 (0.24 to 0.99)	fewer per 1000 (from 2 fewer to 160 fewer)	LOW	IMPORTANT
Worsenin	g of hypertens	sion										
1 (Viinikka 1993)	randomised trials	no serious risk of bias	no serious inconsistency	serious ¹	very serious ²	none	21/97 (21.6%)	25/100 (25%)	RR 0.87 (0.52 to 1.44)	32 fewer per 1000 (from 120 fewer to 110 more)	VERY LOW	CRITICAL
		s' gestatio	n (mmHg; Better									
1 (Viinikka 1993)	randomised trials	no serious risk of bias	no serious inconsistency	serious ¹	no serious imprecision	none	97	100	-	MD 0.2 lower (3.48 lower to 3.08 higher)	MODERATE	CRITICAL

Quality as No of studies	ssessment Design	Risk of bias	Inconsistency	Indirectness	Imprecision	Other considerations	No of patier Aspirin compared to no treatment	nts Control	Effect Relative (95% CI)	Absolute	Quality	Importance
3 (Askie 2007, Poon 2017, Viinikka 1993)	randomised trials	no serious risk of bias	no serious inconsistency	serious ⁸	no serious imprecision	none	307/1824 (16.8%)	311/1786 (17.4%)	RR 0.96 (0.83 to 1.11)	7 fewer per 1000 (from 30 fewer to 19 more)	MODERATE	IMPORTANT
Spontane	ous onset of la	abour										
1 (Viinikka 1993)	randomised trials	no serious risk of bias	no serious inconsistency	serious ¹	serious ⁹	none	45/97 (46.4%)	40/100 (40%)	RR 1.16 (0.84 to 1.60)	64 more per 1000 (from 64 fewer to 240 more)	LOW	IMPORTANT

¹ The quality of the evidence was downgraded by 1 level as the study by Viinikka et al. 1993 included a mixed population of women, 89% of whom had chronic hypertension, and 11% had a history of pre-eclampsia in a previous pregnancy.

- 2 The quality of the evidence was downgraded by 2 levels as the 95% CI crosses 2 default MID thresholds (0.8 and 1.25)
- 3 The quality of the evidence was downgraded by 1 level as one study was at high risk of performance and detection bias (open label study)
- 4 Note that the outcomes reported have slight differences in the individual trials: Moore 2015 and Parazzini 1993 report <10th centile, Atallah 1996 reports <3rd centile and Viinikka 1993 reports <2SD below the mean for gestational age.
- 5 The quality of the evidence was downgraded by 1 level as the 95% CI crosses 1 default MID threshold (0.8)
- 6 The quality of the evidence was downgraded by 1 level as the 95% CI crosses 1 MID threshold (MID calculated as $0.5 \times 665 = +/-332.5g$)
- 7 Note that the outcomes reported have slight differences for individual trials: Atallah 1996 reports on all preterm delivery <37 weeks, Poon 2017 reports on preterm birth <37 weeks due to pre-eclampsia, van Vliet 2017 reports on incidence of spontaneous preterm birth only.
- 8 Note that the outcomes reported have slight differences in the individual trials: Askie 2007 reports on hypertension with new onset proteinuria after 20 weeks' gestation, Poon 2017 reports on delivery with pre-eclampsia before 37 weeks' gestation and Viinikka 1993 reports on exacerbation of hypertension with proteinuria.
- 9 The quality of the evidence was downgraded by 1 level as the 95% CI crosses 1 default MID threshold (1.25)

Appendix G – Economic evidence study selection



Appendix H – Economic evidence tables

No economic evidence was identified for this review question.

Appendix I – Health economic evidence profiles

No economic evidence was identified for this review question.

Appendix J – Health economic analysis

No health economic analysis was conducted for this review question.

Appendix K – Excluded studies

Clinical studies

Table 16: Clinical excluded studies with reasons for exclusion

Table 16: Clinical excluded studies with reas	
Study	Reason for exclusion
Aalami-Harandi, Rezvan, Karamali, Maryam, Asemi, Zatollah, The favorable effects of garlic intake on metabolic profiles, hs-CRP, biomarkers of oxidative stress and pregnancy outcomes in pregnant women at risk for preeclampsia: randomized, double-blind, placebo-controlled trial, The journal of maternal-fetal & neonatal medicine: the official journal of the European Association of Perinatal Medicine, the Federation of Asia and Oceania Perinatal Societies, the International Society of Perinatal Obstetricians, 28, 2020-7, 2015	Women with chronic hypertension were not included
Abalos, E., Duley, L., Steyn, D.W., Henderson-Smart, D.J., Antihypertensive drug therapy for mild to moderate hypertension during pregnancy, Cochrane Database of Systematic Reviews, 2007. Article Number, -, 2007	Studies included covered women with any type of hypertensive disorder. Studies including women with chronic hypertension have been considered for inclusion in this systematic review
Abramovici, Adi, Jauk, Victoria, Wetta, Luisa, Cantu, Jessica, Edwards, Rodney, Biggio, Joseph, Tita, Alan, Low-dose aspirin, smoking status, and the risk of spontaneous preterm birth, American Journal of Perinatology, 32, 445-50, 2015	No stratified analysis for women with chronic hypertension. Compares smokers and non-smokers only.
Allshouse, A. A., Jessel, R. H., Heyborne, K. D., The impact of low-dose aspirin on preterm birth: Secondary analysis of a randomized controlled trial, Journal of Perinatology, 36, 427-31, 2016	Only 41.5% of participants had chronic hypertension. No stratified analysis for women with chronic hypertension.
Anca-Daniela, S., Banica, R., Sima, R. M., Ples, L., Low dose aspirin for preventing fetal growth restriction: A randomised trial, Journal of Perinatal Medicine, 43, 2015	Participants had high risk first trimester screening result. No data on prevalence of chronic hypertension in population, and no stratified analysis for women with chronic hypertension.
Anonymous,, Nifedipine versus expectant management in mild to moderate hypertension in pregnancy. Gruppo di Studio Ipertensione in Gravidanza, British Journal of Obstetrics and Gynaecology, 105, 718-22, 1998	Less than 66% of participants presented with chronic hypertension
Anonymous,, CLASP: a randomised trial of low-dose aspirin for the prevention and treatment of pre-eclampsia among 9364 pregnant women. CLASP (Collaborative Low-dose Aspirin Study in Pregnancy) Collaborative Group, Lancet (London, England), 343, 619-29, 1994	20% of participants had chronic hypertension. No stratified analysis for this group of women only
Anonymous,, Low dose aspirin in pregnancy and early childhood development: follow up of the collaborative low dose aspirin study in pregnancy. CLASP collaborative group, British Journal of Obstetrics and Gynaecology, 102, 861-8, 1995	20% of participants had chronic hypertension, but results are not presented with stratified analysis for this group of women.
Aparna, J., A randomized, double-blind, comparative trial of nifedipine and methyldopa in	Paper unavailable

0.1	
Study	Reason for exclusion
moderate pregnancy induced hypertension, Der Pharmacia Lettre, 5, 274-277, 2013	
Arias, F., Zamora, J., Antihypertensive treatment and pregnancy outcome in patients with mild chronic hypertension, Obstetrics and Gynecology, 53, 489-94, 1979	Some of the participants received hydroclorothiazide
Atallah, A., Lecarpentier, E., Goffinet, F., Doret- Dion, M., Gaucherand, P., Tsatsaris, V., Aspirin for Prevention of Preeclampsia, Drugs, 77, 1819-1831, 2017	Narrative review article.
Baker, P. A., Chadd, M. A., Humphreys, D. M., Leather, H. M., Controlled trial of hypotensive agents in hypertension in pregnancy, British heart journal, 30, 871, 1968	Abstract
Baschat, A. A., Dewberry, D., Seravalli, V., Miller, J. L., Block-Abraham, D., Blitzer, M. G., Maternal blood pressure trends throughout pregnancy and development of pre-eclampsia in women receiving first trimester aspirin prophylaxis, Ultrasound in obstetrics & gynecology: the official journal of the International Society of Ultrasound in Obstetrics and Gynecology, 2017	Only 14.8% of participants had chronic hypertension, and no stratified analysis is presented for this subgroup.
Beaufils, M., Donsimoni, R., Uzan, S., Colau, J. C., Prevention of pre-elcampsia by early antiplatelet therapy, Lancet, 1, 840-842, 1985	Participants were recruited due to obstetric history (stillbirth, IUGR or miscarriage). Only 1 participant had hypertension.
Bergel, E., Carroli, G., Althabe, F., Ambulatory versus conventional methods for monitoring blood pressure during pregnancy, Cochrane Database of Systematic Reviews, CD001231, 2002	No trials were included
Bijvank, S.W.A.N., Duvekot, J.J., Nicardipine for the treatment of severe hypertension in pregnancy: A review of the literature, Obstetrical and Gynecological Survey, 65, 341-347, 2010	The studies included in this review were either not randomised or included women with preeclampsia
Bonnin, P, Mintz, P, Kedra, Aw, Pruna, A, Ciraru-Vigneron, N, Savin, E, Lefevre, V, Szyller, A, Belmont, C, Ferrand, S, Ravina, Jh, Idatte, Jm, Bailliart, O, Martineaud, Jp, Effects of nifedipine and atenolol on the fetal-maternal circulation in moderate hypertension in pregnancy, Therapie, 45, 525, 1990	Paper unavailable
Bortolus, R., Ricci, E., Chatenoud, L., Parazzini, F., Nifedipine administered in pregnancy: Effect on the development of children at 18 months, British Journal of Obstetrics and Gynaecology, 107, 792-794, 2000	Follow-up of a study that presented with less than 66% of participants presented with chronic hypertension
Brennecke, S. P., Brown, M. A., Crowther, C. A., Hague, W. M., King, J., McCowan, L., Morris, J., North, R., Pattison, N., Tippett, C., Wilson, D., Aspirin and prevention of preeclampsia, Australian and New Zealand Journal of Obstetrics and Gynaecology, 35, 38-41, 1995	Position statement only, no analysis or clinical data reported.
Broekhuijsen, K., Van Baaren, G. J., Van Pampus, M., Sikkema, M., Woiski, M., Oudijk, M., Bloemenkamp, K., Scheepers, H., Bremer, H., Rijnders, R., Van Loon, A., Perquin, D.,	Abstract

Study	Reason for exclusion
Sporken, J., Papatsonis, D., Van Huizen, M., Vredevoogd, C., Brons, J., Van Kaam, A., Groen, H., Porath, M., Mol, B., Franssen, M., Langenveld, J., Delivery versus expectant monitoring for late preterm hypertensive disorders of pregnancy (HYPITAT-II): A multicenter, open label, randomized controlled trial, American Journal of Obstetrics and Gynecology, 210, S2-S3, 2014	
Brown, M. A., Budle, M. L., Cario, G. M., Whitworth, J. A., Ambulatory blood pressure monitoring during pregnancy. Comparison with mercury sphygmomanometry, American Journal of Hypertension, 6, 745-749, 1993	Not a randomised trial
Brown, M. A., Roberts, L. M., Mackenzie, C., Mangos, G., Davis, G. K., A prospective randomized study of automated versus mercury blood pressure recordings in hypertensive pregnancy (PRAM Study), Hypertension in Pregnancy, 31, 107-19, 2012	Less than 66% of participants presented with chronic hypertension
Brown,M.A., Buddle,M.L., Farrell,T., Davis,G.K., Efficacy and safety of nifedipine tablets for the acute treatment of severe hypertension in pregnancy, American Journal of Obstetrics and Gynecology, 187, 1046-1050, 2002	Study compared two different types of nifedipine tables
Bujold, E., Roberge, S., Nicolaides, K. H., Low-dose aspirin for prevention of adverse outcomes related to abnormal placentation, Prenatal Diagnosis, 34, 642-8, 2014	Review article. No subgroup analysis for women with chronic hypertension.
Bujold,E., Roberge,S., Lacasse,Y., Bureau,M., Audibert,F., Marcoux,S., Forest,J.C., Giguere,Y., Prevention of preeclampsia and intrauterine growth restriction with aspirin started in early pregnancy: a meta-analysis, Obstetrics and Gynecology, 116, 402-414, 2010	No subgroup analysis for women with chronic hypertension.
Byaruhanga, R. N., Chipato, T., Rusakaniko, S., A randomized controlled trial of low-dose aspirin in women at risk from pre-eclampsia, International Journal of Gynecology and Obstetrics, 60, 129-135, 1998	Relevant data from this trial is included in the IPD meta-analysis by Askie et al. 2007.
Cameron, Ad, Walker, Jj, Bonduelle, M, Calder, Aa, A randomised trial of the antihypertensive agent, labetalol, against bed rest in pregnancy hypertension, Archives of gynecology, 237 Suppl, 295, 1985	Abstract
Cantu, J. A., Jauk, V. R., Owen, J., Biggio, J. R., Abramovici, A. R., Edwards, R. K., Tita, A. T., Is low-dose aspirin therapy to prevent preeclampsia more efficacious in non-obese women or when initiated early in pregnancy?, Journal of Maternal-Fetal & Neonatal Medicine, 28, 1128-1132, 2015	Relevant data are included in the IPD meta- analysis by Askie et al 2007
Cao, N. T., Vu, Q. H. N., Truong, Q. V., Vo, V. D., Tran, M. L., Effectiveness of low-dose aspirin for the prevention of pre-eclampsia, Journal of Obstetrics and Gynaecology Research, 43, 69, 2017	Conference abstract

Study	Reason for exclusion
Carbonne, B., Jannet, D., Touboul, C., Khelifati, Y., Milliez, J., Nicardipine treatment of hypertension during pregnancy, Obstetrics and Gynecology, 81, 908-14, 1993	Not a randomised trial
Caritis, S., Sibai, B., Hauth, J., Lindheimer, M. D., Klebanoff, M., Thom, E., Vandorsten, P., Landon, M., Paul, R., Miodovnik, M., Meis, P., Thurnau, G., Bottoms, S., McNellis, D., Roberts, J. M., Low-dose aspirin to prevent preeclampsia in women at high risk, New England Journal of Medicine, 338, 701-705, 1998	Relevant subgroup analysis from this trial in included in the papers by Askie et al 2007 (and van Vliet 2017).
Chiaffarino, F., Parazzini, F., Paladini, D., Acaia, B., Ossola, W., Marozio, L., Facchinetti, F., Giudice, A. D., A small randomised trial of low-dose aspirin in women at high risk of preeclampsia, European Journal of Obstetrics Gynecology and Reproductive Biology, 112, 142-144, 2004	No stratified analysis for participants with chronic hypertension.
Ciraru-Vigneron, N, Pruna, A, Akposso, K, Bonnin, P, Kedra, W, Mintz, P, Ferrand, S, Smadja, S, Martineaud, Jp, Idatte, Jm, Ravina,, Comparison of the effects of nefedipine and atenolol in the treatment of uncomplicated hypertension in pregnancy, Therapie, 47, 221, 1992	Paper unavailable
Cluver, C., Novikova, N., Koopmans, C. M., West, H. M., Planned early delivery versus expectant management for hypertensive disorders from 34 weeks gestation to term, Cochrane Database of Systematic Reviews, 2017, CD009273, 2017	Mixed population of women with PE, GE and CHT. The study that included women with CHT has already been included in this systematic review (Hamed 2014)
Coomarasamy,A., Honest,H., Papaioannou,S., Gee,H., Khan,K.S., Aspirin for prevention of preeclampsia in women with historical risk factors: A systematic review, Obstetrics and Gynecology, 101, 1319-1332, 2003	No subgroup analysis for women with chronic hypertension.
Cristina Rossi, A., D'Addario, V., Prevention of preeclampsia with low-dose aspirin or vitamins C/E: A systematic review with metaanalysis, American Journal of Obstetrics and Gynecology, 201, S266-S267, 2009	No subgroup analysis for women with chronic hypertension.
Cruickshank, D. J., Campbell, D., Robertson, A. A., MacGillivray, I., Intra-uterine growth retardation and maternal labetalol treatment in a random allocation controlled study, Journal of Obstetrics and Gynaecology, 12, 223-227, 1992	Women presented with gestational hypertension
Cruickshank, D. J., Robertson, A. A., Campbell, D. M., MacGillivray, I., Does labetalol influence the development of proteinuria in pregnancy hypertension? A randomised controlled study, European journal of obstetrics, gynecology, and reproductive biology, 45, 47-51, 1992	Women presented with gestational hypertension
Cruickshank, Dj, Campbell, Dm, Atenolol in essential hypertension during pregnancy, BMJ (Clinical research ed.), 301, 1103, 1990	Women presented with gestational hypertension
Cruickshank, D.J., Robertson, A.A., Campbell, D.M., MacGillivray, I., Maternal	Women presented with gestational hypertension

Otrod :	Decree for contrator
Study obstetric outcome measures in a randomised	Reason for exclusion
controlled study of labetalol in the treatment of hypertension in pregnancy, Clinical and Experimental Hypertension - Part B Hypertension in Pregnancy, 10, 333-344, 1991	
da Silva, S. G., Hallal, P. C., Domingues, M. R., Bertoldi, A. D., Silveira, M. F., Bassani, D., da Silva, I. C. M., da Silva, B. G. C., Coll, C. V. N., Evenson, K., A randomized controlled trial of exercise during pregnancy on maternal and neonatal outcomes: Results from the PAMELA study, International Journal of Behavioral Nutrition and Physical Activity, 14, 175, 2017	Women with CHT were not included
da Silva, Shana G., Ricardo, Luiza I., Evenson, Kelly R., Hallal, Pedro C., Leisure-Time Physical Activity in Pregnancy and Maternal-Child Health: A Systematic Review and Meta-Analysis of Randomized Controlled Trials and Cohort Studies, Sports medicine (Auckland, N.Z.), 47, 295-317, 2017	Women with CHT were not included
Di Mascio, D., Magro-Malosso, E. R., Saccone, G., Marhefka, G. D., Berghella, V., Exercise during pregnancy in normal-weight women and risk of preterm birth: a systematic review and meta-analysis of randomized controlled trials, American Journal of Obstetrics and Gynecology, 215, 561-571, 2016	Women with CHT were not included
Duggan,P.M., McCowan,L.M., Stewart,A.W., Antihypertensive drug effects on placental flow velocity waveforms in pregnant women with severe hypertension, Australian and New Zealand Journal of Obstetrics and Gynaecology, 32, 335-338, 1992	Non extractable data (only p-values have been reported)
Duley, L., Henderson-Smart, D. J., Meher, S., King, J. F., Antiplatelet agents for preventing pre-eclampsia and its complications, Cochrane Database of Systematic Reviews, CD004659, 2007	No data on number of women with chronic hypertension, and no subgroup analysis for this group of women.
Duley, L., Meher, S., Jones, L., Drugs for treatment of very high blood pressure during pregnancy, Cochrane Database of Systematic Reviews, CD001449, 2013	The majority of studies included in this review are not relevant for the protocol either because are abstracts, have been published in a foreign language or have no relevant interventions. The remaining studies have been considered for inclusion in this systematic review
Ebrashy,A., Ibrahim,M., Marzook,A., Yousef,D., Usefulness of aspirin therapy in high-risk pregnant women with abnormal uterine artery Doppler ultrasound at 14-16 weeks pregnancy: randomized controlled clinical trial, Croatian Medical Journal, 46, 826-831, 2005	35% participants had chronic hypertension. No subgroup analysis is reported for these women.
El Guindy, A. A., Nabhan, A. F., A randomized trial of tight vs. less tight control of mild essential and gestational hypertension in pregnancy, Journal of Perinatal Medicine, 36, 413-418, 2008	Less than 66% of participants presented with chronic hypertension
Elder, M. G., de Swiet, M., Sullivan, M., A randomised trial of low dose aspirin for primiparae in pregnancy (Golding)/Barbados low	Women did not present with CHT

Study dose aspirin study in pregnancy (BLASP)	Reason for exclusion
(Rotchell et al.), British Journal of Obstetrics and Gynaecology, 106, 180, 1999	
Farrell, B., Heineman, J., Handoll, H., Pearson, M., Collingwood, M., Belcher, J., Grant, A., Mutch, L., De Swiet, M., Redman, C., Collins, R., Elder, M., Rubin, P., Symonds, M., Wallenberg, H., Doll, R., Chalmers, I., Elstein, M., Peto, R., Low dose aspirin in pregnancy and early childhood development: Follow up of the collaborative low dose aspirin study in pregnancy, British Journal of Obstetrics and Gynaecology, 102, 861-868, 1995	<20% participants had chronic hypertension. No subgroup analysis reported for these women.
Finnstrom, O., Ezitis, J., Ryden, G., Wichman, K., Neonatal effects of beta-blocking drugs in pregnancy, Acta Obstetricia et Gynecologica Scandinavica - Supplement, 118, 91-3, 1984	No relevant intervention (metoprolol)
Firoz, T., Magee, L. A., Lalani, S., Sawchuck, D., Payne, B., Vidler, M., Gordon, R., Von Dadelszen, P., Oral antihypertensive therapy for severe hypertension in pregnancy, Pregnancy Hypertension, 2, 288, 2012	Some of the studies in this review are not relevant for the protocol either because included women with PE, published in a foreign language or presented with no relevant interventions. The relevant studies have been considered for inclusion
Fitton, C. A., Steiner, M. F. C., Aucott, L., Pell, J. P., Mackay, D. F., Fleming, M., McLay, J. S., Inutero exposure to antihypertensive medication and neonatal and child health outcomes: a systematic review, Journal of Hypertension, 11, 11, 2017	The majority of studies in this review are not relevant for the protocol either because included women with PE or presented with no relevant interventions. The relevant trials have been considered for inclusion
Gallery, E.D.M., Ross, M.R., Hawkins, M., Leslie, G., Gyory, A.Z., Low-dose aspirin in highrisk pregnancy?, Hypertension in Pregnancy, 16, 229-238, 1997	55.5% participants had chronic hypertension, but no stratified analysis is presented for these women.
Golding, J., A randomised trial of low dose aspirin for primiparae in pregnancy, British Journal of Obstetrics and Gynaecology, 105, 293-299, 1998	No data on number of participants with chronic hypertension, or subgroup analysis for these women.
Gonzalez, Jc, Andolcetti, R, Labetalol vs alpha methyldopa in the treatment of hypertension in pregnancy, Boletin medico de postgrado, 13, 3- 8, 1997	Study in Spanish
Grab, D., Paulus, W. E., Erdmann, M., Terinde, R., Oberhoffer, R., Lang, D., Muche, R., Kreienberg, R., Effects of low-dose aspirin on uterine and fetal blood flow during pregnancy: Results of a randomized, placebo-controlled, double-blind trial, Ultrasound in Obstetrics and Gynecology, 15, 19-27, 2000	No data on number of women included with chronic hypertension.
Gresham, E., Bisquera, A., Byles, J. E., Hure, A. J., Effects of dietary interventions on pregnancy outcomes: a systematic review and meta-analysis, Maternal & Child Nutrition, 12, 5-23, 2016	The studies included were not specific to women presenting with chronic hypertenion
Gresham, E., Bisquera, A., Hure, A., Byles, J., Gil, A., Martinez, J. A., A systematic review and meta-analysis of dietary intervention during pregnancy on maternal hypertensive disorders	Abstract

Study	Reason for exclusion
and preterm delivery, Annals of Nutrition and Metabolism, 63, 607, 2013	
Haapsamo,M., Martikainen,H., Tinkanen,H., Heinonen,S., Nuojua-Huttunen,S., Rasanen,J., Low-dose aspirin therapy and hypertensive pregnancy complications in unselected IVF and ICSI patients: a randomized, placebo-controlled, double-blind study, Human Reproduction, 25, 2972-2977, 2010	Women did not present with chronic hypertension
Henderson, J. T., Whitlock, E. P., O'Connor, E., Senger, C. A., Thompson, J. H., Rowland, M. G., Low-dose aspirin for prevention of morbidity and mortality from preeclampsia: A systematic evidence review for the u.s. preventive services task force, Annals of Internal Medicine, 160, 695-703, 2014	No subgroup analysis presented for women with chronic hypertension.
Hennessy,A., Thornton,C.E., Makris,A., Ogle,R.F., Henderson-Smart,D.J., Gillin,A.G., Child,A., A randomised comparison of hydralazine and mini-bolus diazoxide for hypertensive emergencies in pregnancy: the PIVOT trial, Australian and New Zealand Journal of Obstetrics and Gynaecology, 47, 279-285, 2007	No relevant intervention (diazoxide)
Hermida, R. C., Ayala, D. E., Fernandez, J. R., Mojon, A., Alonso, I., Silva, I., Ucieda, R., Codesido, J., Iglesias, M., Administration time-dependent effects of aspirin in women at differing risk for preeclampsia, Hypertension, 34, 1016-23, 1999	No data on muber of participants with chronic hypertension. No subgroup analysis for women with chronic hypertension.
Holbrook, B., Nirgudkar, P., Mozurkewich, E., Efficacy of hydralazine, labetalol, and nifedipine for the acute reduction of severe hypertension in pregnancy: A systematic review, American Journal of Obstetrics and Gynecology, 212, S287, 2015	Abstract
Horvath, J. S., Phippard, A., Korda, A., Clonidine hydrochloride - A safe and effective antihypertensive agent in pregnancy, Obstetrics and Gynecology, 66, 634-638, 1985	No relevant intervention (clonidine)
Imperiale, T.F., Petrulis, A.S., A meta-analysis of low-dose aspirin for the prevention of pregnancy-induced hypertensive disease, JAMA, 266, 260-264, 1991	No subgroup analysis for women with chronic hypertension
Jabeen, M., Yakoob, M. Y., Imdad, A., Bhutta, Z. A., Impact of interventions to prevent and manage preeclampsia and eclampsia on stillbirths, BMC Public Health, 11 Suppl 3, S6, 2011	No subgroup analysis for women with chronic hypertension.
Jiang, N., Liu, Q., Liu, L., Yang, W. W., Effect of calcium channel blockers plus low-dosage aspirin on hypertensive pregnancy outcomes, Obstetrics and Gynecology, 123, 57S, 2014	Abstract
Kasawara, K. T., Burgos, C. S. G., Nascimento, S. L., Costa, M. L., Surita, F., E Silva, J. L. Pinto, OS020. Effects of exercise on maternal and neonatal outcomes in pregnantwomen with	Abstract

Study	Reason for exclusion
chronic hypertension and/or previous	Treadon for exclusion
preecampsia: A randomized clinical trial, Pregnancy Hypertension, 2, 185-6, 2012	
Koren,G., Systematic review of the effects of maternal hypertension in pregnancy and antihypertensive therapies on child neurocognitive development, Reproductive Toxicology, 39, 1-5, 2013	This review included not relevant studies, assessing the effects of maternal hypertension in pregnancy. For those studies assessing the relationship between antihypertensive medications and neurodevelopmental outcomes, not all of them were relevant for the study protocol. Those which are relevant have been assessed for inclusion
Leather, H. M., Humphreys, D. M., Baker, P., Chadd, M. A., A controlled trial of hypotensive agents in hypertension in pregnancy, Lancet, 2, 488-90, 1968	For most of the relevant outcomes, data was not presented stratified by CHT, SDs were not reported for continuous outcomes.
Leslie, G. I., Gallery, E. D., Arnold, J. D., Ross, M. R., Gyory, A. Z., Neonatal outcome in a randomized, controlled trial of low-dose aspirin in high-risk pregnancies, Journal of Paediatrics & Child Health, 31, 549-52, 1995	No data on number of participants with chronic hypertension.
Liu, F. M., Zhao, M., Wang, M., Yang, H. L., Li, L., Effect of regular oral intake of aspirin during pregnancy on pregnancy outcome of high-risk pregnancy-induced hypertension syndrome patients, European Review for Medical & Pharmacological Sciences, 20, 5013-5016, 2016	Women with chronic (pre-existing) hypertension were excluded.
Liu, F., Yang, H., Li, G., Zou, K., Chen, Y., Effect of a small dose of aspirin on quantitative test of 24-h urinary protein in patients with hypertension in pregnancy, Experimental and Therapeutic Medicine, 13, 37-40, 2017	No data on number of participants with chronic hypertension.
Liu, J., Trivedi, T., Blair, S. N., Ness, A., Macdonald-Wallis, C., Lawlor, D. A., Physical activity and hypertensive disorders of pregnancy among british women, American Journal of Epidemiology, 175, S22, 2012	Abstract
Luchini, L., Bortolus, R., Parazzini, F., Multicentric, randomized, clinical trial on the efficacy of long-acting nifedipine in improving the prognosis of pregnancy in women with mild or moderate, chronic or pregnancy-induced hypertension, Journal of Nephrology, 6, 51-54, 1993	Study proposal
Magee,L.A., Duley,L., Oral beta-blockers for mild to moderate hypertension during pregnancy, Cochrane database of systematic reviews (Online), 2003. Date of Publication, -, 2003	The majority of studies included in this review are not relevant for the protocol either because are abstracts, have been published in a foreign language or have no relevant interventions. The remaining studies have been considered for inclusion in this systematic review
Magee,L.A., Elran,E., Bull,S.B., Logan,A., Koren,G., Risks and benefits of beta-receptor blockers for pregnancy hypertension: Overview of the randomized trials, European Journal of Obstetrics Gynecology and Reproductive Biology, 88, 15-26, 2000	The majority of studies included in this review are not relevant for the protocol either because are abstracts, have been published in a foreign language or have no relevant interventions. The remaining studies have been considered for inclusion in this systematic review
Meher, S., Duley, L., Hunter, K., Askie, L., Antiplatelet therapy before or after 16 weeks'	No subgroup data for women with chronic hypertension.

Study	Reason for exclusion
gestation for preventing preeclampsia: an	TOUGOTI TOT CACINGTOTI
individual participant data meta-analysis, American Journal of Obstetrics & Gynecology, 216, 121-128.e2, 2017	
Mutch, L. M., Moar, V. A., Ounsted, M. K., Redman, C. W., Hypertension during pregnancy, with and without specific hypotensive treatment. II. The growth and development of the infant in the first year of life, Early human development, 1, 59-67, 1977	Most of the participants included in this trial overlapped with those included in the Redman 1976 trial
Mutch,L.M., Moar,V.A., Ounsted,M.K., Redman,C.W., Hypertension during pregnancy, with and without specific hypotensive treatment. I. Perinatal factors and neonatal morbidity, Early Human Development, 1, 47-57, 1977	Most of the participants included in this trial overlapped with those included in the Redman 1976 trial
Nielsen, L. H., Ovesen, P., Hansen, M. R., Brantlov, S., Jespersen, B., Bie, P., Jensen, B. L., Changes in the renin-angiotensin-aldosterone system in response to dietary salt intake in normal and hypertensive pregnancy. A randomized trial, Journal of the american society of hypertension, 10, 881-890.e4, 2016	Women with chronic hypertension were not included
Nij, Bijvank Sw, Duvekot, Jj, Nicardipine for the treatment of severe hypertension in pregnancy: a review of the literature (Provisional abstract), Obstetrical and Gynecological Survey, 65, 341-347, 2010	This review included observational studies only
Novikova, N., Cluver, C., Koopmans, C. M., Delivery versus expectant management for hypertensive disorders from 34 weeks gestation to term, Cochrane Database of Systematic Reviews, 2011, CD009273, 2011	The majority of studies included in this review are not relevant for the protocol either because are abstracts, have been published in a foreign language or have no relevant interventions. The remaining studies have been considered for inclusion in this systematic review
Odibo, A. O., Goetzinger, K. R., Odibo, L., Tuuli, M. G., Early prediction and aspirin for prevention of pre-eclampsia (EPAPP) study: a randomized controlled trial, Ultrasound in Obstetrics & Gynecology, 46, 414-8, 2015	53% of participants had chronic hypertension. No subgroup analysis presented for these women.
Park, F., Russo, K., Pellosi, M., Puddephat, R., Walter, M., Leung, C., Saiid, R., Rawashdeh, H., Hyett, J., The impact of aspirin on the prevalence of early onset pre-eclampsia after first trimester screening, Prenatal Diagnosis, 34, e4, 2014	No subgroup analysis for women with chronic hypertension.
Patel, P., Koli, D., Maitra, N., Sheth, T., Vaishnav, P., Comparison of Efficacy and Safety of Intravenous Labetalol Versus Hydralazine for Management of Severe Hypertension in Pregnancy, Journal of Obstetrics and Gynecology of India, 1-6, 2017	No relevant comparator (hydralazine)
Peacock, Iv W. F., Hilleman, D. E., Levy, P. D., Rhoney, D. H., Varon, J., A systematic review of nicardipine vs labetalol for the management of hypertensive crises, American Journal of Emergency Medicine, 30, 981-993, 2012	This study did not cover women with chronic hypertension
Phippard, A. F., Fischer, W. E., Horvath, J. S., Child, A. G., Korda, A. R., Henderson-Smart, D.,	Women presented with gestational hypertension

Study	Reason for exclusion
Duggin, G. D., Tiller, D. J., Early blood pressure control improves pregnancy outcome in	
primigravid women with mild hypertension, Medical Journal of Australia, 154, 378-382, 1991	
Pickles, C. J., Broughton Pipkin, F., Symonds, E. M., A randomised placebo controlled trial of labetalol in the treatment of mild to moderate pregnancy induced hypertension, British Journal of Obstetrics & Gynaecology, 99, 964-8, 1992	Women presented with gestational hypertension
Raheem, I. A., Saaid, R., Omar, S. Z., Tan, P. C., Oral nifedipine versus intravenous labetalol for acute blood pressure control in hypertensive emergencies of pregnancy: a randomised trial, BJOG: An International Journal of Obstetrics & Gynaecology, 119, 78-85, 2012	Women presented with gestational hypertension
Ramaiya, C., Mgaya, H. N., Low dose aspirin in prevention of pregnancy-induced hypertension in primigravidae at the Muhimbili Medical Center, Dar es Salaam, East African medical journal, 72, 690-3, 1995	No data on number of participants with chronic hypertension.
Redman, C. W., Beilin, L. J., Bonnar, J., Treatment of hypertension in pregnancy with methyldopa: blood pressure control and side effects, British Journal of Obstetrics & Gynaecology, 84, 419-26, 1977	No relevant outcomes were reported
Rey,E., Morin,F., Boudreault,J., Pilon,F., Vincent,D., Ouellet,D., Blood pressure assessments in different subtypes of hypertensive pregnant women: office versus home patient- or nurse-measured blood pressure, Hypertension in Pregnancy, 28, 168- 177, 2009	Observational study
Rezaei, Z., Sharbaf, F. R., Pourmojieb, M., Youefzadeh-Fard, Y., Motevalian, M., Khazaeipour, Z., Esmaeili, S., Comparison of the efficacy of nifedipine and hydralazine in hypertensive crisis in pregnancy, Acta Medica Iranica, 49, 701-6, 2011	No relevant comparison (hydralazine)
Rhodes, C. A., Beevers, D. G., Churchill, D., A randomized trial of ambulatory blood pressure monitoring versus clinical blood pressure measurement in the management of hypertension in pregnancy. A feasibility study, Pregnancy Hypertension, 2017	Less than 66% of participants presented with chronic hypertension
Roberge, S., Bujold, E., Nicolaides, K. H., Aspirin for the prevention of preterm and term preeclampsia: Systematic review and metaanalysis, American Journal of Obstetrics and Gynecology, 2017	No subgroup analysis for women with chronic hypertension.
Roberge, S., Giguere, Y., Villa, P., Nicolaides, K., Vainio, M., Forest, J. C., Von Dadelzen, P., Vaiman, D., Tapp, S., Bujold, E., Early administration of low-dose aspirin for the prevention of severe and mild preeclampsia: A systematic review and meta-analysis, American Journal of Perinatology, 29, 551-556, 2012	No information on number of women with chronic hypertension, or subgroup analysis for these women.

Otrodo	December analysis
Study	Reason for exclusion
Roberge, S., Nicolaides, K. H., Demers, S., Villa, P., Bujold, E., Prevention of perinatal death and adverse perinatal outcome using low-dose aspirin: a meta-analysis, Ultrasound in Obstetrics & Gynecology, 41, 491-9, 2013	No subgroup analysis for women with chronic hypertension.
Roberge, S., Nicolaides, K., Demers, S., Hyett, J., Chaillet, N., Bujold, E., The role of aspirin dose on the prevention of preeclampsia and fetal growth restriction: systematic review and meta-analysis, American Journal of Obstetrics & Gynecology, 216, 110-120.e6, 2017	No subgroup analysis for women with chronic hypertension.
Roberge, S., Sibai, B., McCaw-Binns, A., Bujold, E., Low-Dose Aspirin in Early Gestation for Prevention of Preeclampsia and Small-for-Gestational-Age Neonates: Meta-analysis of Large Randomized Trials, American Journal of Perinatology, 33, 781-785, 2016	No subgroup analysis for women with chronic hypertension.
Roberge, S., Villa, P., Nicolaides, K., Giguere, Y., Vainio, M., Bakthi, A., Ebrashy, A., Bujold, E., Early administration of low-dose aspirin for the prevention of preterm and term preeclampsia: a systematic review and meta-analysis, Fetal Diagnosis & Therapy, 31, 141-6, 2012	No subgroup analysis for women with chronic hypertension.
Roberge, Stephanie, Bujold, Emmanuel, Nicolaides, Kypros H., Meta-analysis on the effect of aspirin use for prevention of preeclampsia on placental abruption and antepartum hemorrhage, American Journal of Obstetrics and Gynecology, 2018	No subgroup analysis for women with chronic hypertension.
Rogers, M. S., Fung, H. Y., Hung, C. Y., Calcium and low-dose aspirin prophylaxis in women at high risk of pregnancy-induced hypertension, Hypertension in Pregnancy, 18, 165-72, 1999	Women with chronic hypertension were not included.
Rolnik, Dl, Wright, D, Poon, Lc, O'Gorman, N, Syngelaki, A, Paco, Matallana C, Akolekar, R, Cicero, S, Janga, D, Singh, M, Molina, Fs, Persico, N, Jani, Jc, Plasencia, W, Papaioannou, G, Tenenbaum-Gavish, K, Meiri, H, Gizurarson, S, Maclagan, K, Nicolaides, Kh, Aspirin versus Placebo in Pregnancies at High Risk for Preterm Preeclampsia, New England Journal of Medicine, 377, 613-622, 2017	No subgroup analysis presented for women with chronic hypertension. Data from secondary publication of this trial (Poon 2017) are included.
Rotchell, Y. E., Cruickshank, J. K., Gay, M. P., Griffiths, J., Stewart, A., Farrell, B., Ayers, S., Hennis, A., Grant, A., Duley, L., Collins, R., Barbados Low Dose Aspirin Study in Pregnancy (BLASP): a randomised trial for the prevention of pre-eclampsia and its complications, British Journal of Obstetrics and Gynaecology, 105, 286-92, 1998	<1% participants had chronic hypertension.
Rubin, P. C., Butters, L., Clark, D. M., Reynolds, B., Sumner, D. J., Steedman, D., Low, R. A., Reid, J. L., Placebo-controlled trial of atenolol in treatment of pregnancy-associated hypertension, Lancet, 1, 431-4, 1983	Women presented with gestational hypertension

Cturdy	December evaluation
Study Rubin,P.C., Butters,L., Low,R.A., Reid,J.L.,	Reason for exclusion Non randomised trial
Atenolol in the treatment of essential hypertension during pregnancy, British Journal of Clinical Pharmacology, 14, 279-281, 1982	Non randomised than
Sabir, S., Yasmin, S., Abbas, G., Comparison of oral nifedipine with intravenous hydralazine for acute hypertensive emergencies of pregnancy, Journal of Postgraduate Medical Institute, 30, 328-330, 2016	Women presented with gestational hypertension
Schiff, E., Peleg, E., Goldenberg, M., Rosenthal, T., Ruppin, E., Tamarkin, M., Barkai, G., Ben-Baruch, G., Yahal, I., Blankstein, J., Goldman, B., Mashiach, S., The use of aspirin to prevent pregnancy-induced hypertension and lower the ratio of thromboxane A2 to prostacyclin in relatively high risk pregnancies, New England Journal of Medicine, 321, 351-356, 1989	Women with chronic hypertension were excluded.
Sharma, C., Soni, A., Gupta, A., Verma, A., Verma, S., Hydralazine vs nifedipine for acute hypertensive emergency in pregnancy: A randomized controlled trial, American Journal of Obstetrics and Gynecology, 2017	Women with chronic hypertension were excluded
Shekhar, S., Gupta, N., Kirubakaran, R., Pareek, P., Oral nifedipine versus intravenous labetalol for severe hypertension during pregnancy: a systematic review and meta-analysis, BJOG: An International Journal of Obstetrics & Gynaecology, 123, 40-7, 2016	No relevant studies were included
Shekhar, S., Sharma, C., Thakur, S., Verma, S., Oral nifedipine or intravenous labetalol for hypertensive emergency in pregnancy: a randomized controlled trial, Obstetrics & Gynecology, 122, 1057-63, 2013	Women with chronic hypertension were excluded
Sibai, B. M., Grossman, R. A., Grossman, H. G., Effects of diuretics on plasma volume in pregnancies with long-term hypertension, American Journal of Obstetrics and Gynecology, 150, 831-835, 1984	Type or dose of diuretics was not specified
Souza, Mesquita Mr, Atallah, An, Bertini, Am, The use of hydralazine and nifedipine as treatment for hypertension emergency during pregnancy, Proceedings of 14th european congress of perinatal medicine;1994 june 5-8; helsinki, finland, Abstract no: 163, 1994	Abstract
Stanescu, A. D., Banica, R., Sima, R. M., Ples, L., Low dose aspirin for preventing fetal growth restriction: A randomised trial, Journal of Perinatal Medicine, 2018	No data on prevalence of chronic hypertension in participants.
Subtil, D, Goeusse, P, Houfflin-Debarge, V, Puech, F, Lequien, P, Breart, G, Uzan, S, Quandalle, F, Delcourt, Ym, Malek, Ym, Randomised comparison of uterine artery Doppler and aspirin (100 mg) with placebo in nulliparous women: the Essai Régional Aspirine Mère-Enfant study (Part 2), Bjog, 110, 485-491, 2003	Women with chronic hypertension were excluded.

Study	Reason for exclusion
Subtil, D, Goeusse, P, Puech, F, Lequien, P,	Women with chronic hypertension were
Biausque, S, Breart, G, Uzan, S, Marquis, P, Parmentier, D, Churlet, A, Aspirin (100 mg) used for prevention of pre-eclampsia in nulliparous women: the Essai Régional Aspirine Mère-Enfant study (Part 1), Bjog, 110, 475-484, 2003	excluded.
Sureau, C., Prevention of perinatal consequences of pre-eclampsia with low-dose aspirin: Results of the epreda trial, European Journal of Obstetrics Gynecology and Reproductive Biology, 41, 71-73, 1991	All participants received aspirin.
Tewari,S., Kaushish,R., Sharma,S., Gulati,N., Role of low dose aspirin in prevention of pregnancy induced hypertension, Journal of the Indian Medical Association, 95, 43-44, 1997	No details on inclusion/exclusion of women with chronic hypertension.
Trivedi, N. A., A meta-analysis of low-dose aspirin for prevention of preeclampsia, Journal of Postgraduate Medicine, 57, 91-5, 2011	No subgroup analysis for women with chronic hypertension.
Tuimala, R., Hartikainen-Sorri, A. L., Randomized comparison of atenolol and pindolol for treatment of hypertension in pregnancy, Current Therapeutic Research - Clinical and Experimental, 44, 579-584, 1988	Women presented with gestational hypertension
Villa, P. M., Kajantie, E., Raikkonen, K., Pesonen, A. K., Hamalainen, E., Vainio, M., Taipale, P., Laivuori, H., Aspirin in the prevention of pre-eclampsia in high-risk women: A randomised placebo-controlled PREDO Trial and a meta-analysis of randomised trials, BJOG: An International Journal of Obstetrics and Gynaecology, 120, 64-74, 2013	16.5% participants had chronic hypertension, but no stratified analysis is reported for these women.
Vogel, S. A., Rajaii, R., Ottaviano, G., Kim, L., Yeaton-Massey, A., Caughey, A. B., Low-dose aspirin for prevention of preeclampsia and its complications: A cost effectiveness analysis, Archives of Disease in Childhood: Fetal and Neonatal Edition, 95, 2010	Conference abstract
Voto, Ls, Lapidus, Am, Neira, J, Magulies, M, Treatment of hypertension in pregnancy: atenolol versus alpha-methyldopa, Obstetricia y ginecologia latino-americanas, 43, 335-341, 1985	Study in Spanish
Walker, J. J., Greer, I., Calder, A. A., Treatment of acute pregnancy-related hypertension: Labetalol and hydralazine compared, Postgraduate Medical Journal, 59, 168-170, 1983	Unclear whether women presented with CHT; only p-values were reported, therefore non abstractable data
Walker, K. F., Bugg, G. J., Macpherson, M., McCormick, C., Grace, N., Wildsmith, C., Bradshaw, L., Smith, G. C. S., Thornton, J. G., Randomized trial of labor induction in women 35 years of age or older, New England Journal of Medicine, 374, 813-822, 2016	Inclusion criteria for the trial covered diferent conditions, and a minority of women presented with hypertension
Wallenburg, H. C., Dekker, G. A., Makovitz, J. W., Rotmans, P., Low-dose aspirin prevents pregnancy-induced hypertension and preeclampsia in angiotensin-sensitive	Trial did not include women with chronic hypertension.

Study	Reason for exclusion
primigravidae, Lancet (London, England), 1, 1-3, 1986	
Webster, L. M., Conti-Ramsden, F., Seed, P. T., Webb, A. J., Nelson-Piercy, C., Chappell, L. C., Impact of antihypertensive treatment on maternal and perinatal outcomes in pregnancy complicated by chronic hypertension: A systematic review and meta-analysis, Journal of the American Heart Association, 6, e005526, 2017	Some of the included studies used antihypertensive medications not relevant for the protocol of this review. The remaining included studies have been considered for inclusion
Welt, S. I., Dorminy, J. H., 3rd, Jelovsek, F. R., Crenshaw, M. C., Gall, S. A., The effects of prophylactic management and therapeutics on hypertensive disease in pregnancy: preliminary studies, Obstetrics and Gynecology, 57, 557-65, 1981	No relevant comparator (hydralazine)
Xu, T. T., Zhou, F., Deng, C. Y., Huang, G. Q., Li, J. K., Wang, X. D., Low-Dose Aspirin for Preventing Preeclampsia and Its Complications: A Meta-Analysis, Journal of Clinical Hypertension, 17, 567-73, 2015	No stratified analysis for women with chronic hypertension.

Economic studies

Table 17: Economic excluded studies with reasons for exclusion

Study	Reason for exclusion
Ahmed RJ, Gafni A, Hutton EK, Hu ZJ, Pullenayegum E, Von Dadelszen P, Rey E, Ross S, Asztalos E, Murphy KE, Menzies J, Sanchez JJ, Ganzevoort W, Helewa M, Lee SK, Lee T, Logan AG, Moutquin JM, Singer J, Thornton JG, Welch R, Magee LA. The Cost Implications of Less Tight Versus Tight Control of Hypertension in Pregnancy (CHIPS Trial). Hypertension 68(4):1049-1055. 2016	Not cost-effectiveness analysis. Costs consider Canadian healthcare system and are therefore of limited relevance to UK setting.
Barton JR, Istwan NB, Rhea D, Collins A, Stanziano GJ. Cost-savings analysis of an outpatient management program for women with pregnancy-related hypertensive conditions. Dis Manag 9(4):236-41. 2006	Not cost-effectiveness analysis. Costs considered reflect US healthcare setting therefore of limited relevance to UK.
Caughey AB, Sundaram V, Kaimal AJ, Cheng YW, Gienger A, Little SE, Lee JF, Wong L, Shaffer BL, Tran SH, Padula A, McDonald KM, Long EF, Owens DK, Bravata DM. Maternal and neonatal outcomes of elective induction of labor. Evidence report/technology assessment (176) 1-257. 2009	Not specific to women with chronic hypertension
Lai J, Niu B, Caughey AB. A cost-effectiveness analysis on the optimal timing of delivery for women with preeclampsia without severe features. American Journal of Obstetrics and Gynecology, 214(1):S237-S238 2016	Different population - women with pre-eclampsia
Meads CA, Cnossen JS, Meher S, Juarez- Garcia A, ter Riet G, Duley L, Roberts TE, Mol	Not specific to women with chronic hypertension.

Otrod :	Decree for contrator
Study PW Van der Beet IA Leeflang MM Barton DM	Reason for exclusion
BW, Van der Post JA, Leeflang MM, Barton PM, Hyde CJ, Gupta JK, Khan KS. Methods of prediction and prevention of pre-eclampsia: systematic reviews of accuracy and effectiveness literature with economic modelling. Health Technol Assess;12(6). 2008	
Meertens LJE, Scheepers HCJ, Willemse JPMM, Spaanderman MEA, Smits LJM. Should women be advised to use calcium supplements during pregnancy? A decision analysis. Matern Child Nutr 14:e12479. 2018	Not specific to women with chronic hypertension
Merrill M, Aviram A, Niu B, Kuo K, Caughey AB. Tight versus less tight control of blood pressure in pregnant women with chronic hypertension - a cost-effective analysis. American Journal of Obstetrics & Gynecology 214(1):S406-S407 2016	Available as abstract only (conference poster)
O'Mahony JF, Mone F, Tyrrell E, Mulcahy C, McParland P, Breathnach F, Morrison JJ, Higgins J, Daly S, Cotter A, Hunter A, Dicker P, Tully E, Malone FD, Normand C, McAuliffe FM. The cost effectiveness of a policy of universal aspirin versus aspirin indicated by a positive pre-eclampsia screening test. American Journal of Obstetrics & Gynecology 216(1): S483 2017 2016	Not specific to women with chronic hypertension.
Rogozinska E, Marlin N, Jackson L, Rayanagoudar G, Ruifrok AE, Dodds J, Molyneaux E, van Poppel MNM, Poston L, Vinter CA, McAuliffe F, Dodd JM, Owens J, Barakat R, Perales M, Cecatti JG, Surita F, Yeo SA, Bogaerts A, Devlieger R, Teede H, Harrison C, Haakstad L, Shen GX, Shub A, El Beltagy N, Motahari N, Khoury J, Tonstad S, Luoto R, Kinnunen TI, Guelfi K, Facchinetti F, Petrella E, Phelan S, Scudeller TT, Rauh K, Hauner H, Renault K, de Groot CJM, Sagedal LR, Vistad I, Stafne SN, Morkved S, Salvesen KA, Jensen DM, Vitolo M, Astrup A, Geiker NRW, Kerry S, Barton P, Roberts T, Riley RD, Coomarasamy A, Mol BW, Khan KS, Thangaratinam S. Effects of antenatal diet and physical activity on maternal and fetal outcomes: individual patient data meta-analysis and health economic evaluation. Health Technol Assess;21(41) 2017	Not specific to chronic hypertension
van Baaren G-J, Broekhuijsen K, van Pampus MG, Ganzevoort W, Sikkema JM, Woiski MD, Oudijk MA, Bloemenkamp KWM, Scheepers HCJ, Bremer HA, Rijnders RJP, van Loon AJ, Perquin DAM, Sporken JMJ, Papatsonis DNM, van Huizen ME, Vredevoogd CB, Brons JTJ, Kaplan M, van Kaam AH, Groen H, Porath M, van den Berg PP, Mol BWJ, Franssen MTM, Langenveld J, for the HYPITAT-II Study Group. An economic analysis of immediate delivery and expectant monitoring in women with hypertensive disorders of pregnancy, between	Not cost-utility analysis. Costs considered reflect US healthcare setting therefore of limited relevance to UK.

Study	Reason for exclusion
34 and 37 weeks of gestation (HYPITAT-II). BJOG 2017;124:453–461 2017	
Vijgen S, Koopmans C, Opmeer B, Groen H, Bijlenga D, Aarnoudse J, Bekedam D, van den Berg P, de Boer K, Burggraaff J, Bloemenkamp K, Drogtrop A, Franx A, de Groot C, Huisjes A, Kwee A, van Loon A, Lub A, Papatsonis D, van der Post J, Roumen F, Scheepers H, Stigter R, Willekes C, Mol B, Van Pampus M. An economic analysis of induction of labour and expectant monitoring in women with gestational hypertension or pre-eclampsia at term (HYPITAT trial). BJOG, 117: 1577-1585. 2010	Not specific to women with chronic hypertension
Vogel SA, Rajaii R, Ottaviano G, Kim L, Yeaton-Massey A, Caughey AB. Low-dose aspirin for prevention of pre-eclampsia and its complications: a cost-effectiveness analysis. Archives of Disease in Childhood - Fetal and Neonatal Edition;95:Fa46. 2010	Not specific to women with chronic hypertension.
Werner EF, Hauspurg AK, Rouse DJ. A Cost- Benefit Analysis of Low-Dose Aspirin Prophylaxis for the Prevention of Preeclampsia in the United States. Obstet Gynecol 126(6):1242-50 2015	Not specific to women with chronic hypertension
Yeaton-Massey A, Ohno M, Caughey A. Optimal delivery timing for mild gestational hypertension: a decision analysis. American Journal of Obstetrics & Gynecology 210(1): S192 2014	Different population - mild gestational hypertension not chronic hypertension.

Appendix L - Research recommendations

1. In women who require treatment for chronic hypertension in pregnancy, what is the effectiveness and safety of antihypertensive agents (compared in head-to-head trials) in improving maternal and perinatal outcomes?

Why this is important

There is a lack of head-to-head evidence comparing the effectiveness and safety of antihypertensive agents in pregnancy. It is not therefor possible to determine the optimal treatment to reduce blood pressure and improve clinical outcomes, while minimising the risk of adverse effects to both the woman and her baby.

Table 18: Research recommendation rationale

Research question	In women who require treatment for chronic hypertension in pregnancy, what is the effectiveness and safety of antihypertensive agents (compared in head-to-head trials) in improving maternal and perinatal outcomes?
Importance to 'patients' or the population	Use of treatments shown to be effective and safe in pregnancy may reduce the risk of adverse events due to high blood pressure, reduce the burden of monitoring for the woman and reduce the incidence of adverse effects for both the woman and her baby.
Relevance to NICE guidance	The committee searched for evidence on this topic but found no high-quality evidence. The committee therefore made the recommendations to consider treatment based on limited available evidence, ensuring that choices of medication take into account pre-existing treatment and the safe use of medicines in pregnancy. However, clinical trials in this area would allow more definitive evidence-based recommendations to be made.
Relevance to the NHS	Evidence in this area would lead to better care of women with hypertension in pregnancy, may reduce the need for admission and progression to preeclampsia, and lead to better outcomes for both women and their babies (with fewer adverse effects).
National priorities	The Department of Health and Social Care Single Departmental Plan (May 2018) aims to reduce variation in health outcomes, and reduce maternal deaths by 20% by 2020 and 50% by 2025. This research recommendation is in response to an identified need in the population.
Current evidence base	Lack of evidence; some low or very low quality evidence available.
Equality	Pregnant women are entitled to safe pharmacological treatment of their chronic hypertension, without risk to either themselves or their baby

Table 19: Research recommendation modified PICO table

Criterion	Explanation
Population	Women who require treatment for chronic hypertension, including in the first trimester. Setting – hospital-based care.
Intervention	Antihypertensive agents, to include labetalol, calcium channel blocker, and to consider use of methyldopa, with specific choice of these and other agents to be justified.
Comparator	Comparator antihypertensive agents in head-to-head trial.
Outcome	 Women: severe hypertension, adverse maternal outcomes to be defined, side-effects.
	 Baby: pregnancy loss; congenital anomalies; birthweight centile; neonatal care admission; neonatal hypoglycaemia.
Study design	Randomised controlled trial with an internal pilot phase with clear progression criteria to the main trial.

Criterion	Explanation
Timeframe	Minimum duration of follow-up: To primary discharge of woman and baby.

2. In women who require treatment for hypertension in pregnancy, what are the adverse neonatal outcomes associated with maternal use of beta-blockers (or mixed alpha-beta blockers)?

There is evidence that beta-blockers and mixed alpha-beta blockers used in pregnancy result in an increased incidence of neonatal hypoglycaemia. However, there is a known transient physiological nadir in glucose levels in well neonates in the immediate postnatal period. It is not clear if the use of beta-blockers/mixed alpha-beta blockers in pregnancy results in a significant decrease in the plasma glucose concentration of a term or preterm neonate, associated with signs and symptoms, resulting in increased hospital length of stay, separation of baby from woman in the immediate postnatal period, or long term adverse outcomes in the baby.

Table 20: Research recommendation rationale

Research question	In women who require treatment for hypertension in pregnancy, what are the adverse neonatal outcomes associated with maternal use of beta-blockers (or mixed alpha/beta-blockers)?
Importance to 'patients' or the population	Further studies would clarify if beta or mixed alpha/beta-blockers are associated with neonatal hypoglycaemia and may reduce or eliminate the need for invasive heel prick testing to monitor blood glucose in some or all of these babies.
Relevance to NICE guidance	The committee searched for evidence on this topic but found no high-quality evidence. Clinical studies in this area would allow more definitive evidence-based recommendations to be made.
Relevance to the NHS	Clear recommendations in this area would reduce the likelihood of morbidity and separation of woman and baby in the immediate postnatal period.
National priorities	The Department of Health and Social Care Single Departmental Plan (May 2018) aims to reduce the 2010 rate of neonatal deaths and brain injuries in babies that occur during or soon after birth by 20% by 2020 and 50% by 2025
Current evidence base	A systematic review published in 2016 found that there is an increased risk of neonatal blood glucose levels falling below 2.6mmol/L shortly after birth if their mothers received beta blockers or labetalol, a mixed alpha and beta blocker in late pregnancy. However, it is physiological for a newborn's blood glucose level to fall below this threshold in the immediate postnatal period. This systematic review does not address whether these neonatal blood glucose levels below 2.6mmol/L were associated with any clinical problems or long-term morbidity.
Equality	Babies born to women with hypertension in pregnancy are entitled to safe care without risk of long term morbidity.

Table 21: Research recommendation modified PICO table

Criterion	Explanation
Population	Women who require treatment for hypertension. Setting: hospital or community
Intervention/Exposure	Maternal use of beta-blocker or mixed alpha/beta-blocker during late pregnancy and peripartum period, with consideration of timing and duration of use.
Comparator	Women not using these agents in late pregnancy.
Outcome	Important outcomes:

Criterion	Explanation
	Baby: hypoglycaemia, need for additional treatment for hypoglycaemia, birthweight centile.
	(Consideration should be given to use of routinely collected data for determination of some outcomes)
Study design	A variety of study designs may be suitable, but consideration of a cohort design (with comparator data) should be included.
Timeframe	Minimum duration of follow-up: To primary discharge of woman and baby.