National Institute for Health and Care Excellence

Draft for consultation

End of Life Care for adults: service delivery

[E] Evidence review: Multiprofessional team

NICE guideline Evidence review April 2019

Draft for consultation

This evidence review was developed by the National Guideline Centre



Disclaimer

The recommendations in this guideline represent the view of NICE, arrived at after careful consideration of the evidence available. When exercising their judgement, professionals are expected to take this guideline fully into account, alongside the individual needs, preferences and values of their patients or service users. The recommendations in this guideline are not mandatory and the guideline does not override the responsibility of healthcare professionals to make decisions appropriate to the circumstances of the individual patient, in consultation with the patient and, where appropriate, their careful or guardian.

Local commissioners and providers have a responsibility to enable the guideline to be applied when individual health professionals and their patients or service users wish to use it. They should do so in the context of local and national priorities for funding and developing services, and in light of their duties to have due regard to the need to eliminate unlawful discrimination, to advance equality of opportunity and to reduce health inequalities. Nothing in this guideline should be interpreted in a way that would be inconsistent with compliance with those duties.

NICE guidelines cover health and care in England. Decisions on how they apply in other UK countries are made by ministers in the <u>Welsh Government</u>, <u>Scottish Government</u>, and <u>Northern Ireland Executive</u>. All NICE guidance is subject to regular review and may be updated or withdrawn.

Copyright

© NICE 2017. All rights reserved. Subject to Notice of rights.

Contents

1	Mult	Multiprofessional teams			
	1.1	facilita	w question: What is the best composition of a multiprofessional team to ate the continuity and coordination of care for people who are in their last f life?		
	1.2	•	uction		
	1.3	PICO	table	6	
	1.4	Clinica	al evidence	7	
		1.4.1	Included studies	7	
		1.4.2	Excluded studies	7	
		1.4.3	Summary of clinical studies included in the evidence review	8	
		1.4.4	Quality assessment of clinical studies included in the evidence review	16	
	1.5	Econo	mic evidence	32	
		1.5.1	Included studies	32	
		1.5.2	Excluded studies	32	
		1.5.3	Summary of studies included in the economic evidence review	33	
		1.5.4	Unit costs	35	
	1.6	Resou	Irce cost	36	
	1.7	Evider	nce statements	36	
		1.7.1	Multiprofessional team versus usual care	36	
		1.7.2	Multiprofessional team versus other team	37	
		1.7.3	Health economic evidence statements	37	
	1.8	Recor	nmendations	37	
	1.9	Ratior	nale and impact	38	
		1.9.1	Why the committee made the recommendations	38	
		1.9.2	Impact of the recommendations on practice	38	
	1.10	The co	ommittee's discussion of the evidence	38	
		1.10.1	Interpreting the evidence	38	
		1.10.2	Cost effectiveness and resource use	40	
		1.10.3	Other factors the committee took into account	41	
Ap	pendi	ces		59	
- 1-	-	endix A:			
	• •	endix B:	•		
	•••	endix C	-		
	• •	endix D			
	• •	endix E:		120	
	• •	endix F:			
	• •	endix G			
	• •	endix H			

Appendix I:	Excluded studies
-------------	------------------

1 1Multiprofessional teams

1.1 Review question: What is the best composition of a multiprofessional team to facilitate the continuity and coordination of care for people who are in their last year of life?

6 **1.2 Introduction**

2

3

4

5

7

8 9

10

11

12

17

NHS England defines a multiprofessional team as one where health and care professionals work together. The aim of a multiprofessional team is to appropriately utilise knowledge, skills and best practice from multiple disciplines and across all services provider boundaries (i.e. health, social care or voluntary and private sector). Multiprofessional teams work together to define, re scope and reframe health and social care delivery issues and reach solutions based on an improved collective understanding of complex patient need(s).

13This review evaluates the clinical and cost-effective compositions of multiprofessional teams14for patients who are in the last 12 months of life with complex needs.

15 **1.3 PICO table**

16 For full details see the review protocol in Appendix A.

Table 1: PICO characteristics of review question Adults (aged over 18 years) with progressive life-limiting conditions thought to be Population entering the last year of life Intervention Multiprofessional team service Comparisons Multiprofessional team service Other service (not based on Multiprofessional team) Usual care CRITICAL **Outcomes** - Quality of life (Continuous) - Preferred and actual place of death (Dichotomous) - Preferred and actual place of care (Dichotomous) IMPORTANT - Length of survival (Dichotomous) - Length of stay (Continuous) - Hospitalisation (Dichotomous) - Number of hospital visits (Dichotomous) - Number of visits to accident and emergency (Dichotomous) - Number of unscheduled admissions (Dichotomous) - Use of community services (Dichotomous) - Patient/carer reported outcomes (satisfaction) (Continuous) - Staff satisfaction (Continuous) - Avoidable/inappropriate admissions to ICU (Dichotomous) - Inappropriate resuscitation (Dichotomous) **Study design** Systematic Review

Non-randomised comparative study

RCT

1 **1.4 Clinical evidence**

1.4.1 Included studies

2

3 4

5

6

7

Ten studies (reported in 12 papers) were included in the review^{34,36,71,86,103,104,112-114,174,189,217}; these are summarised in Table 2 below. Evidence from these studies is summarised in the clinical evidence summary below (Table 3). See also the study selection flow chart in Appendix B, forest plots in Appendix D, study evidence tables in Appendix E, GRADE tables in Appendix G and excluded studies list in Appendix I.

8 1.4.2 Excluded studies

9 See the excluded studies list in Appendix I.

1.4.3 Summary of clinical studies included in the evidence review

Table 2: Summary of included studies

Study	Intervention and comparison	Population	Outcomes	Comments
Brumley 2003 ³⁶	Multiprofessional team service: Multiprofessional palliative care program (TCPC), an interdisciplinary home-based program for patients at the end of life. The program offers enhanced pain control, symptom management and psychosocial support to improve quality of life. Care is provided by a core team consisting of a physician, nurse and social worker with expertise in pain control, other symptom management and psychosocial intervention. Patients are assigned a palliative care physician who coordinates care from a variety of health care practitioners. Home visits are provided by all team members (including physicians) to provide medical care, support and education as needed by patients and their caregivers. Telephone support and afterhours visits are available 24/7, as needed by the patient. ACP is provided. Usual care: hospice patients who did not receive the program	Hospice homebound patients with a diagnosis of a life threatening disease, primarily Chronic obstructive pulmonary disease (COPD), Chronic heart failure (CHF), or cancer; two or more emergency department visits or hospital admissions in the past year, and limited life expectancy (not more than approximately one year to live). N=558 USA	Preferred and actual place of death; Use of community services (physicians visits; skilled nursing care visits, total home care visits); Number of hospital visits; Number of visits to accident and emergency	
Brumley 2007 ³⁴	Multiprofessional team service: In house palliative care program (IHCP), designed to provide treatment to	Patients with a primary diagnosis of chronic heart failure, chronic obstructive pulmonary disease or	Hospitalisation; Number of visits to accident and emergency;	

Study	Intervention and comparison	Population	Outcomes	Comments
	enhance comfort, manage symptoms and improve quality of life. Interdisciplinary team approach: core care team consists of patient and family, physician, nurse and a social worker with expertise in symptom management and bio-psychosocial intervention; responsible for coordinating and managing care across all settings and providing assessment, evaluation, planning, care delivery, follow up, monitoring and continuous reassessment of care. Additional team members: spiritual counsellor, or chaplain, bereavement, coordinator, home health aide, pharmacist, dietician, volunteer, physical therapist, occupational therapist, and speech therapist. Usual care: standard care including various amounts and levels of home health services, acute care services, primary care services and hospice care, plus on-going home care for acute conditions	cancer and a life expectancy of 12 months or less, who visited the emergency department or hospital at least once within the previous year, and scored 70% or less on the Palliative Performance Scale N=310 USA	Use of community services; Preferred and actual place of death; Patient/carer reported outcomes (satisfaction); Length of survival	
Gade 2008 ⁷¹	Multiprofessional team service: Interdisciplinary inpatient palliative care consultative service (IPCS) including a palliative care physician and nurse, hospital social worker and chaplain. All teams provided care in accordance with key palliative care components: assessment of patient knowledge and perception of disease, discussion of medical issues, assisting	Patients hospitalised with at least one life-limiting diagnosis and whose attending physician indicated they would not be surprised if the patient died within 1 year. N=517 USA	Quality of life (self-reported quality of life); Length of stay (index hospitalisation; hospice); Length of survival; Use of community services (patients admitted to hospice); Patient/carer reported outcomes (satisfaction)	

Study	Intervention and comparison	Population	Outcomes	Comments
	patient to identify personal goals for end of life care, assessment and management of physical symptoms, assessment and management of psychological, spiritual, and practical needs, assessment of discharge planning. Team was available Monday-Friday but a PC physician was on call after hours. N=280 Usual care: usual hospital care N=237			
Hanks 2002 ⁸⁶	Multiprofessional team service: this was the usual service delivered by the Palliative Care Team (PCT), which during the study comprised two clinical academic consultants, one specialist registrar and three clinical nurse specialists (2.5 full-time equivalents). The PCT had close links with a clinical psychologist, a local hospice and community based palliative care services and access to social workers, rehabilitation staff and the chaplaincy in the hospital. Initial assessment of patients was undertaken by a specialist doctor or specialist nurse, either alone or together, and detailed advice about any problems identified was written in the patients' case notes and communicated to the patient's medical and nursing team Usual care. Telephone PCT. This was	All new inpatient referrals to the Palliative Care Team, were assessed for entry into the study. Initially only patients with cancer were included, but following a pilot study, all diagnostic groups were admitted. N=261 UK	Length of stay; Number of unscheduled admissions (readmissions); Preferred and actual place of care (days spent at home); Use of community services (G.P. visits per day spent at home; district nurse visits); Patient/carer reported outcomes (patient satisfaction: information given about illness; information given about treatment and medication; availability of doctors for discussions; availability of nurses for discussion); Patient/carer reported outcomes (carer satisfaction: information giving; availability of care; physical patient care; psychosocial care); Quality of life (HRQoL).	

Study	Intervention and comparison	Population	Outcomes	Comments
	a more limited form of the intervention above. There was no direct contact between the PCT and the patient or their family. Instead within one working day of referral, a telephone consultation took place between a senior medical member of the PCT and the referring doctor and also between a PCT nurse specialist and a member of the ward nursing staff directly involved with the patient.			
Hughes 2000 ¹⁰⁴ ; Hughes 1992 ¹⁰³	Multiprofessional team service. The program encompasses an interdisciplinary team that is led by a physician and includes nurses, a social worker, a physical therapist, a dietician and health technicians. The program orientated, interdisciplinary patient care plans at team meetings and schedules visits according to patient need. The Hospital-based team home care (HBHC) physician also manages the HBHC patients both in and out of hospital. The model emphasises the provision of comprehensive services based on need, the importance of timely communication about patients across team members and the instruction and involvement of informal caregivers to the maximum possible extent. Multiprofessional team service. Service delivered by skilled nursing team. No other details provided.	Admissions admitted to medicine, surgery and neurology with a prognosis of a life expectancy less than six months. All patients had to have a caregiver who was willing to take major responsibility for assisting the patient upon discharge from acute care. N=171 USA	Length of stay; Rehabilitation days; Intermediate bed days; General bed days; Total days; Emergency room visits; Extended care days; Outpatient visits; Length of survival	

Study	Intervention and comparison	Population	Outcomes	Comments
Jongen 2011 ¹¹²	Multiprofessional team service: multiprofessional palliative care team (PCT) palliative care composed of nurses, a medical oncologist, a neurologist and a team of Anaesthesiologists. The team can be consulted for palliative care for cancer patients and is available 24/7. The aim of the PCT is to deliver rapid symptom control and accelerated transfer to an out-of-hospital setting. The PCT focuses on symptom management, psychosocial support and medical decision making at the end of life. Usual care: routine oncological care, historical control group. Symptomatic cancer pain relief was provided by palliative care nurses and consulting anaesthesiologists, the latter as a 24/7 service.	Patients with advanced cancer. N=365 Netherlands	Length of stay (hospital); Use of community service	
Jordhoy 2000, 2001 ¹¹³ ,114	Multiprofessional team service: Palliative Medicine Unit (PMU), including outpatient and inpatient clinics as well as a multiprofessional consultant team working daytime hours. The team is composed of 2 palliative care nurses, 0.5 (part time) physiotherapist, 1 social worker, 1 nutritionist, 1 priest and 1 physician serving PMU outpatients and inpatients clinic and community professionals working with patients admitted to the palliative care program. Intervention was based on a holistic philosophy, including a	People with incurable malignant disease, life expectancy of 2-9 months (estimated at referral) N=434 Norway	Quality of life; Length of stay (hospital, nursing home); Hospitalisation; Use of community services; Preferred and actual place of death	

Study	Intervention and comparison	Population	Outcomes	Comments
	multiprofessional approach to the patients' needs (physical, psychological, social and spiritual needs). Usual care: conventional care for advanced cancer patients shared among the hospital departments and the community according to diagnosis and medical needs. No well-defined follow-up routine. Poor communication between levels of services. No specialist palliative care service available. No multiprofessional team.			
Ozcelik 2014 ¹⁷⁴	Multiprofessional team service: Immediate consultation and follow up in the case management by the palliative care team (including a medical oncologist, a case manager nurse, and a clinical nurse, an algologist, a psychiatrist, a physical therapy expert, a social services expert, and a liaison consultant nurse with a doctorate in psychiatry) based on a philosophy of multiprofessional care. After a comprehensive diagnosis, effective symptom management, psychological stress management, social support, care and training support, and family counselling services were organised. Standard care: An oncologist obtained medical history, examined the patient, and ordered various tests. Treatment plans were made, and orders given to ward nurses. The nurses provided the	Patients with acute need for palliative care, aged older than 18 years, advanced stage cancer, with a life expectancy of between 6 to 12 months. N=44 Turkey	Quality of life; Patient satisfaction; Family satisfaction	Data for quality of life was edited (negative change scores transformed to positive change scores) as results were incorrectly reported by the paper.

Study	Intervention and comparison	Population	Outcomes	Comments
	treatment, according to doctors' orders and implemented usual nursing care.			
Sahlen 2016 ¹⁸⁹	Multiprofessional team service: Patients offered a multiprofessional approach involving collaboration between specialists in palliative and heart failure care, (specialised nurses, palliative care nurses, cardiologist, palliative care physician, physiotherapist, and occupational therapist). Full access to hospital- based emergency care. The programme included patient education on self-care maintenance and management of heart failure; establishment of an ACP, designed with patients and revised regularly. Key individuals for example, nurse and physician were identified for each patient (point of contact). Out of hours providers were informed of the identity of these patients and know how to respond to calls. Standard care: standard care usually provided by a primary health care centre or the nurse-led heart failure clinic at the hospital. Full access to hospital-based emergency care.	Confirmed diagnosis of CHF according to criteria of European Society of Cardiology, NYHA functional class 3 symptoms, one of: hospitalised episode of worsening heart failure that resolved with the injection/infusion of diuretics or addition of other heart failure treatment in the preceding 6 months; the need for frequent or continual iv support; chronically poor quality of life; signs of cardiac cachexia; and life expectancy of <1 year. N=72 Sweden	Quality of life (EQ5D)	
Tan 2016 ²¹⁷	Multiprofessional team service. A multiprofessional team comprised physicians, nurses and medical social workers with an oversight of care provided by a specialist palliative care physician. They provided holistic, 24/7	Patients diagnosed with cancer, with an expected prognosis of 1 year or less, and were referred to a home hospice. N=593 Singapore.	Hospitalisation (hospitalisation at 6 months, 3 months and 1 month prior to death); Number of visits to A&E Preferred and actual place of death (location of death: home; inpatient	

Study	Intervention and comparison	Population	Outcomes	Comments
	hospice home care services including nursing and medical care to manage patients' pain and symptoms coaching for caregivers on how to care for patients at home, psychosocial care to assist patients and families with the emotional and social aspects of coping with patients' illness and bereavement counselling after death. There was nurse-led case management whereby the nurses work closely with the other healthcare professionals in the team to develop care plans for their patients and discussed complex cases during multiprofessional case conferences. ACP was conducted using a structured approach. The team ensured that the patients' preferences, in a 'Preferred Plan of Care' were made known to all providers involved in the care of the patient by means of a patient-held medical records as well as electronic medical records.		hospice; hospital; nursing home)	

See Appendix D for full evidence tables.

1.4.4 Quality assessment of clinical studies included in the evidence review

Table 3: Multiprofessional team versus usual care: data unsuitable for GRADE due to inadequate reporting of outcome measure

Study	Outcome	Intervention results	Interventio n group (n)	Comparison results	Compariso n group (n)	Risk of bias ^a
Brumley 2007 ³⁴	Preferred and actual place of death (death at home)	condition. 75% (n=223) of pe study period; for 98 available. Intervent	OR 2.2 (Cl 1.3-3.7), controlling for age, survival time and medical condition. 75% (n=223) of people included in the final analysis died during the study period; for 98% (n=219) of these site of death data was available. Intervention group (n not reported): 71% died at home; control group (n not reported): 51% died at home.			
	Patient/carer reported outcomes (satisfaction, Reid Gunlach Satisfaction with Services instrument 0-45 at 90 days after enrolment	OR 3.37 (CI 0.65-4	I.96), N=149 (N	for separate groups r	not reported)	Very high
Gade 2008 ⁷¹	Length of survival (Survival from study enrolment (days))	Median (IQR): 30 (6, 104)	280	Median (IQR): 36 (13, 106)	237	Very high
	Length of survival (Survival from study enrolment for patients who did not die during index hospitalization (days))	Median (IQR): 43 (17, 134)	228	Median (IQR): 43.5 (16, 117)	218	Very high
	Length of stay (hospice length of stay)	Median (IQR): 24 (7, 94)	280	Median (IQR): 12 (4, 48)	237	Very high
	Length of stay (index hospitalisation length of stay)	Median (IQR): 7 (4, 12)	280	Median (IQR): 7 (4, 12)	237	Very high
Hanks 2016 ⁸⁶	HRQoL (difference in means at 1 week adjusted for baseline)	OR 2.35 (CI -3.7, 8 telephone group.	8.4) p=0.45 N=1	17 for Full PCT group	and N=56 for	Very high
Jongen 2011 ¹¹²	Length of stay (duration of hospital stay) end of follow up	Median: 10 (1- 63)	235	Median: 14 (1-61)	130	Very high
Jordhoy 2000 ^{113,114}	EORTOC-QLQ-C30 Functioning scales (Cognitive)	Mean: 71	56	Mean: 72	52	Very high

Study	Outcome	Intervention results	Interventio n group (n)	Comparison results	Compariso n group (n)	Risk of bias ^a
	EORTOC-QLQ-C30 Functioning scales (Emotional)	Mean: 71	56	Mean: 76	52	Very high
	EORTOC-QLQ-C30 Functioning scales (Global health)	Mean: 55	56	Mean: 52	52	Very high
	EORTOC-QLQ-C30 Functioning scales (Physical)	Mean: 53	56	Mean: 56	52	Very high
	EORTOC-QLQ-C30 Functioning scales (Role)	Mean: 47	56	Mean: 43	52	Very high
	EORTOC-QLQ-C30 Functioning scales (Social)	Mean: 67	56	Mean: 58	52	Very high
Sahlen 2016 ¹⁸⁹	Quality of life (EQ5D)	Mean change score: +0.006	36	Mean change score: -0.024	36	High
Ozcelik 2014 ¹⁷⁴	Patient/carers reported outcome (Patient satisfaction)	Mean: 4.15	22	Mean:3.27	22	High
	Patient/carers reported outcome (Family satisfaction)	Mean: 4.06	22	Mean:3.07	22	High

^a Risk of bias is from checklist for individual studies, see evidence tables for more details.

Table 4: Clinical evidence summary: Multiprofessional team (multiprofessional palliative care program) versus usual care

Outcomes	No of Participa nts (studies) Follow up	Quality of the evidence (GRADE)	Relati ve effect (95% Cl)	Anticipated absolute effects Risk with Usual care	Risk difference with MPT (home- based palliative care program) (95% Cl)
People dying at home	298 (1 study)	$\oplus \ominus \ominus \ominus$ VERY LOW ^{a,b} due to risk of bias, indirectness	RR 1.53 (1.31 to 1.79)	568 per 1000	301 more per 1000 (from 176 more to 449 more)
Number of hospital visits	300	$\oplus \Theta \Theta \Theta$	-	The mean number of hospital visits	The mean number of hospital visits in

	No of		Relati	Anticipated absolute effects	
Outcomes	Participa nts (studies) Follow up	Quality of the evidence (GRADE)	ve effect (95% CI)	Risk with Usual care	Risk difference with MPT (home- based palliative care program) (95% Cl)
	(1 study)	VERY LOW ^{b,c} due to risk of bias, imprecision		in the control groups was 9.352	the intervention groups was 6.99 lower (9.46 to 4.52 lower)
Number of visits to accident and emergency (ED visits)	300 (1 study)	$\bigoplus \ominus \ominus$ VERY LOW ^{b,c} due to risk of bias, imprecision	-	The mean number of visits to accident and emergency (Emergency Department visits) in the control groups was 2.297	The mean number of visits to accident and emergency (Emergency Department visits) in the intervention groups was 1.37 lower (1.78 to 0.95 lower)
Use of community services (physicians visits)	300 (1 study)	$\bigoplus \ominus \ominus$ VERY LOW ^{b,c} due to risk of bias, imprecision	-	The mean use of community services (physicians visits) in the control groups was 11.089	The mean use of community services (physicians visits) in the intervention groups was 5.75 lower (8.9 to 2.6 lower)
Use of community services (skilled nursing care visits)	300 (1 study)	$\bigoplus \ominus \ominus \ominus$ VERY LOW ^{b,c} due to risk of bias, imprecision	-	The mean use of community services (skilled nursing care visits) in the control groups was 4.575	The mean use of community services (skilled nursing care visits) in the intervention groups was 3.72 lower (6.2 to 1.24 lower)
Use of community services (total home health visits)	300 (1 study)	$\bigoplus \bigcirc \bigcirc$ VERY LOW ^{b,c} due to risk of bias, imprecision	-	The mean use of community services (total home health visits) in the control groups was 13.247	The mean use of community services (total home health visits) in the intervention groups was 21.8 higher (14.63 to 28.98 higher)

End of Life Care for a Multiprofessional teams

Care for adults: service delivery: DRAFT FOR CONSULTATION

^a Downgraded by 1 or 2 increments because the majority of the evidence had indirect outcomes ^b Downgraded by 1 increment if the confidence interval crossed one MID or by 2 increments if the confidence interval crossed both MIDs ^c Downgraded by 1 increment if the majority of the evidence was at high risk of bias, and downgraded by 2 increments if the majority of the evidence was at very high risk of bias

	No of			Anticipated absolute effects	S
Outcomes	Participa nts (studies) Follow up	Quality of the evidence (GRADE)	Relati ve effect (95% CI)	Risk with Usual care	Risk difference with MPT (In-home palliative care service) (95% CI)
Hospitalisation (people hospitalised) - MPT (In- home palliative care service) versus usual care	297 (1 study)	⊕⊕⊕⊝ due to risk of bias	RR 0.58 (0.45 to 0.75)	618 per 1000	260 fewer per 1000 (from 154 fewer to 340 fewer)
N of visits to A&E (people accessing Emergency Department) - MPT (In-home palliative care service) versus usual care	297 (1 study)	⊕⊖⊖⊖ VERY LOW ^{a,b,c} due to risk of bias, indirectness, imprecision	RR 0.61 (0.41 to 0.9)	329 per 1000	128 fewer per 1000 (from 33 fewer to 194 fewer)
Use of community services (people enrolled in hospice) - MPT (In-home palliative care service) versus usual care	297 (1 study)	$\oplus \oplus \ominus \ominus$ LOW ^{a,c} due to risk of bias, imprecision	RR 0.69 (0.48 to 0.98)	362 per 1000	112 fewer per 1000 (from 7 fewer to 188 fewer)
Length of survival (days of survival after enrolment)	297 (1 study)	⊕⊕⊕⊝ due to risk of bias	-	The mean length of survival (days of survival after enrolment) in the control groups was 242	The mean length of survival (days of survival after enrolment) in the intervention groups was 46 lower (87.51 to 4.49 lower)

a Downgraded by 1 increment if the majority of the evidence was at high risk of bias, and downgraded by 2 increments if the majority of the evidence was at very high risk of bias

b Downgraded by 1 increment because the majority of the evidence had indirect outcomes c Downgraded by 1 increment if the confidence interval crossed one MID or by 2 increments if the confidence interval crossed both MIDs

	No of			Anticipated absolute effects	
Outcomes	Participa nts (studies) Follow up	Quality of the evidence (GRADE)	Relati ve effect (95% CI)	Risk with Usual care	Risk difference with MPT (inpatient palliative care team) (95% CI)
Use of community services (people admitted to hospice)	512 (1 study)	 ⊕ ⊖ ⊖ VERY LOW^{a,b} due to risk of bias, imprecision 	RR 0.92 (0.74 to 1.15)	405 per 1000	32 fewer per 1000 (from 105 fewer to 61 more)
Patient/carer reported outcomes (doctor, nurses/other health professional providers)	341 (1 study)	 ⊕⊖⊖ VERY LOW^{a,b} due to risk of bias, imprecision 		The mean patient/carer reported outcomes (doctor, nurses/other health professional providers) in the control groups was 7.4	The mean patient/carer reported outcomes (doctor, nurses/other health professional providers) in the intervention groups was 0.6 higher (0.27 to 0.93 higher)
Patient/carer reported outcomes (place of care environment scale)	295 (1 study)	⊕⊖⊖⊖ VERY LOW ^{a,b} due to risk of bias, imprecision		The mean patient/carer reported outcomes (place of care environment scale) in the control groups was 6.4	The mean patient/carer reported outcomes (place of care environment scale) in the intervention groups was 0.4 higher (0.16 to 0.64 higher)
Quality of life (self-reported quality of life, MCHPQ 0-10 (Modified City of Hope Patient Questionnaire))	390 (1 study)	 ⊕⊖⊖ VERY LOW^{a,c} due to risk of bias, indirectness 		The mean quality of life (self- reported quality of life, MCHPQ 0- 10) in the control groups was 6.3	The mean quality of life (self-reported quality of life, MCHPQ 0-10) in the intervention groups was 0.1 higher (0.34 lower to 0.54 higher)

Multiprofessional team (investigate pollistics care team) versus MDT (pollistics care unit)

^a Downgraded by 1 increment if the majority of the evidence was at high risk of bias, and downgraded by 2 increments if the majority of the evidence was at very high risk of bias

^b Downgraded by 1 increment if the confidence interval crossed one MID or by 2 increments if the confidence interval crossed both MIDs

^c Downgraded by 1 or 2 increments because the majority of the evidence had indirect outcomes (proxy and patients combined responses)

	Palliative care team) versus usual care (telephone palliative care team)						
	No of		Relativ	Anticipated absolu			
Outcomes	Participan ts (studies) Follow up	Quality of the evidence (GRADE)	e effect (95% CI)	Risk with usual care	Risk difference with MPT (Palliative care team) versus usual care (telephone palliative care team) (95% CI)		
Length of stay in hospital	109 (1 study)	⊕⊕⊖⊖ LOW ^{a,c} due to risk of bias, imprecision	-	The mean length of stay in hospital in the control group was 13.2	The mean length of stay in hospital in the intervention groups was 1.5 higher (2.4 lower to 5.4 higher)		
Readmissions	109 (1 study)	⊕⊕⊖⊖ LOW ^a due to risk of bias	-	The mean readmissions in the control group was 0.18	The mean readmissions in the intervention groups was 0 higher (0.16 lower to 0.16 higher)		
GP visits per day spent at home	109 (1 study)	⊕⊖⊖⊖ VERY LOW ^{a,b} due to risk of bias, indirectness	-	The mean G.P. visits per day spent at home in the control group was 0.13	The mean G.P visits per day spent at home in the intervention groups was 0.1 higher (0.42 lower to 0.62 higher)		
District nurse visits per day spent at home	109 (1 study)	⊕⊖⊖⊖ VERY LOW ^{a,b} due to risk of bias, indirectness	-	The mean district nurse visits per day spent at home in the control group was 0.34	The mean district nurse visits per day spent at home in the intervention groups was 0.11 higher (13.16 lower to 13.38 higher)		
Patient satisfaction: information given about illness	187 (1 study)	⊕⊕⊝⊖ LOW ^{a,c} due to risk of bias, imprecision	-	The mean patient satisfaction: information given about illness in the control group was 3.3	The mean patient satisfaction: information given about illness in the intervention groups was 0.2 higher (0.08 lower to 0.48 higher)		
Patient satisfaction: information given about treatment and medication	186 (1 study)	⊕⊕⊕⊝ due to risk of bias	-	The mean patient satisfaction: information given about treatment and medication in	The mean patient satisfaction: information given about treatment and medication in the intervention groups was 0.1 higher (0.06 lower to 0.26 higher)		

NA..... л т/ <u>س</u> ۱ . . /toloph المحالة Talal -.... . : 4. 4 **^**

	No of		Relativ	Anticipated absolu	ite effects
Outcomes	Participan ts (studies) Follow up	Quality of the evidence (GRADE)	e effect (95% CI)	Risk with usual care	Risk difference with MPT (Palliative care team) versus usual care (telephone palliative care team) (95% Cl)
				the control group was 3.5	
Patient satisfaction: availability of doctors for discussion	187 (1 study)	⊕⊕⊕⊝ due to risk of bias	-	The mean patient satisfaction: availability of doctors for discussion in the control group was 3.5	The mean patient satisfaction: availability of doctors for discussion in the intervention groups was 0.1 higher (0.13 lower to 0.33 higher)
Patient satisfaction: availability of nurses for discussions	185 (1 study)	$ \bigoplus_{a} \oplus \oplus \bigoplus_{a} $ due to risk of bias	-	The mean patient satisfaction for availability of nurses for discussions in the control group was 3.6	The mean patient satisfaction: availability of nurses for discussions in the intervention groups was 0 higher (1.2 lower to 1.2 higher)
Carer satisfaction: information giving	102 (1 study)	⊕⊕⊖⊖ LOW ^{a,c} due to risk of bias, imprecision	-	The mean carer satisfaction: information giving in the control group was 2.4	The mean carer satisfaction: information giving in the intervention groups was 0.1 higher (0.26 lower to 0.46 higher)
Carer satisfaction: availability of care	112 (1 study)	⊕⊕⊖⊖ LOW ^{a,c} due to risk of bias, imprecision	-	The mean carer satisfaction: availability of care in the control group was 1.9	The mean carer satisfaction: availability of care in the intervention groups was 0.1 higher (0.19 lower to 0.39 higher)
Carer satisfaction: physical patient care	110 (1 study)	⊕⊕⊖⊖ LOW ^{a,c} due to risk of bias, imprecision	-	The mean carer satisfaction: physical patient care in the control group was 2.2	The mean carer satisfaction: physical patient care in the intervention groups was 0.1 lower (0.4 lower to 0.2 higher)

	No of		Relativ	Anticipated absolute effects		
Outcomes	Participan ts (studies) Follow up	Quality of the evidence (GRADE)	e effect (95% CI)	Risk with usual care	Risk difference with MPT (Palliative care team) versus usual care (telephone palliative care team) (95% CI)	
Carer satisfaction: psychosocial care	101 (1 study)	⊕⊕⊝⊖ LOW ^{a.c} due to risk of bias, imprecision	-	The mean carer satisfaction: psychosocial care in the control group was 2.3	The mean carer satisfaction: psychosocial care in the intervention groups was 0 higher (0.35 lower to 0.35 higher)	
Days at home	109 (1 study)	⊕⊖⊖⊖ VERY LOW ^{a,c} due to risk of bias, indirectness	-	The mean days at home in the control group was 13.2	The mean days at home in the intervention groups was 2.7 lower (5.95 lower to 0.55 higher)	

^a Downgraded by 1 increment if the majority of the evidence was at high risk of bias, and downgraded by 2 increments if the majority of the evidence was at very high risk of bias ^b Downgraded by 1 or 2 increments because the majority of the evidence had indirect outcomes ^c Downgraded by 1 increment if the confidence interval crossed one MID or by 2 increments if the confidence interval crossed both MIDs

Table 8: Clinical evidence summary: Multiprofessional team (interdisciplinary team) versus MPT (skilled nurses team)

	No of			Anticipated absolute effects	
Outcomes	Participa nts (studies) Follow up	Quality of the evidence (GRADE)	Relati ve effect (95% CI)	Risk with MPT (skilled nurses team)	Risk difference with MPT (interdisciplinary team) (95% CI)
Length of survival (mortality at 6 months)	171 (1 study)	⊕⊕⊖⊖ LOW ^{a,b} due to risk of bias, indirectness	RR 1.02 (0.87 to 1.19)	777 per 1000	16 more per 1000 (from 101 fewer to 148 more)
Length of survival	171	$\oplus \oplus \oplus \ominus$		The mean length of survival in the	The mean length of survival in the

	No of			Anticipated absolute effects	
Outcomes	Participa nts (studies) Follow up	Quality of the evidence (GRADE)	Relati ve effect (95% CI)	Risk with MPT (skilled nurses team)	Risk difference with MPT (interdisciplinary team) (95% CI)
	(1 study)	^a due to risk of bias		control groups was 83.1	intervention groups was 6.9 lower (27.17 lower to 13.37 higher)
Length of survival (survival of people who died)	134 (1 study)	$\bigoplus_{a} \bigoplus \bigoplus \bigoplus \bigoplus$ due to risk of bias		The mean length of survival (survival of people who died) in the control groups was 54.5	The mean length of survival (survival of people who died) in the intervention groups was 6.5 lower (21.94 lower to 8.94 higher)
Length of stay (VA services - emergency room visits)	171 (1 study)	⊕⊕⊝⊝ LOW ^a due to risk of bias		The mean length of stay (VA services - emergency room visits) in the control groups was 0.72	The mean length of stay (VA services - emergency room visits) in the intervention groups was 0.15 lower (0.41 lower to 0.11 higher)
Length of stay (VA services - extended care days)	171 (1 study)	⊕⊕⊝⊝ LOW ^a due to risk of bias		The mean length of stay (VA services - extended care days) in the control groups was 0	The mean length of stay (VA services - extended care days) in the intervention groups was 0.38 higher (0.4 lower to 1.16 higher)
Length of stay (VA services - general bed days)	171 (1 study)	⊕⊖⊖⊖ VERY LOW ^{a,c} due to risk of bias, imprecision		The mean length of stay (VA services - general bed days) in the control groups was 12.06	The mean length of stay (VA services - general bed days) in the intervention groups was 6.43 lower (10.29 to 2.57 lower)
Length of stay (VA services - intensive care hospital days)	171 (1 study)	⊕⊕⊝⊝ LOW ^a due to risk of bias		The mean length of stay (VA services - intensive care hospital days) in the control groups was 0.45	The mean length of stay (VA services - intensive care hospital days) in the intervention groups was 0.32 lower (1.15 lower to 0.51 higher)
Length of stay (VA services - intermediate bed days)	171 (1 study)	⊕⊕⊝⊝ LOW ^a due to risk of bias		The mean length of stay (VA services - intermediate bed days) in the control groups was 2.52	The mean length of stay (VA services - intermediate bed days) in the intervention groups was 1.48 higher (0.9 lower to 3.86 higher)
Length of stay (VA services - outpatient clinic visits)	171 (1 study)	⊕⊖⊝⊖ VERY LOW ^{a,c}		The mean length of stay (VA services - outpatient clinic visits) in	The mean length of stay (VA services - outpatient clinic visits) in the

	No of			Anticipated absolute effects	
Outcomes	Participa nts (studies) Follow up	Quality of the evidence (GRADE)	Relati ve effect (95% CI)	Risk with MPT (skilled nurses team)	Risk difference with MPT (interdisciplinary team) (95% CI)
		due to risk of bias, imprecision		the control groups was 2.59	intervention groups was 1.86 lower (3.22 to 0.5 lower)
Length of stay (VA services - rehabilitation days)	171 (1 study)	⊕⊕⊖⊖ LOW ^a due to risk of bias		The mean length of stay (VA services - rehabilitation days) in the control groups was 0.14	The mean length of stay (VA services - rehabilitation days) in the intervention groups was 1.86 lower (3.22 to 0.5 lower)
Length of stay (VA services - total days)	171 (1 study)	⊕⊖⊖⊖ VERY LOW ^{a,c} due to risk of bias, imprecision		The mean length of stay (VA services - total days) in the control groups was 15.86	The mean length of stay (VA services - total days) in the intervention groups was 5.92 lower (11.03 to 0.81 lower)

^a Downgraded by 1 increment if the majority of the evidence was at high risk of bias, and downgraded by 2 increments if the majority of the evidence was at very high risk of bias

^b Downgraded by 1 increment because the majority of the evidence had indirect outcomes (not a measure of length of survival) ^c Downgraded by 1 increment if the confidence interval crossed one MID or by 2 increments if the confidence interval crossed both MIDs

Table 9: Clinical evidence summary: Multiprofessional team (cancer palliative care team) versus usual care

	No of		Relati	Anticipated absolute effects	
Outcomes	Participa nts (studies) Follow up	Quality of the evidence (GRADE)	ve effect (95% Cl)	Risk with Usual care	Risk difference with MPT (cancer palliative care team) (95% CI)
Use of community services (patients referred to hospital, nursing home or hospice)	334 (1 study)	$\bigoplus \ominus \ominus \ominus$ VERY LOW ^{a,b,c} due to risk of bias, indirectness,	RR 0.87 (0.51 to	160 per 1000	21 fewer per 1000 (from 78 fewer to 75 more)

	No of	Quality of the evidence (GRADE)	Relati	Anticipated absolute effects		
Outcomes	Participa nts (studies) Follow up		ve effect (95% Cl)	Risk with Usual care	Risk difference with MPT (cancer palliative care team) (95% CI)	
		imprecision	1.47)			

^a Downgraded by 1 increment if the majority of the evidence was at high risk of bias, and downgraded by 2 increments if the majority of the evidence was at very high risk of bias

^b Downgraded by 1 increment because the majority of the evidence had indirect outcomes (includes other hospital) ^c Downgraded by 1 increment if the confidence interval crossed one MID or by 2 increments if the confidence interval crossed both MIDs

Table 10: Clinical evidence summary: Multiprofessional team (palliative medicine unit team) versus usual care

	No of Particip			Anticipated absolute effects		
Outcomes	Particip ants (studies) Follow up	Quality of the evidence (GRADE)	Relat ive effec t (95% CI)	Risk with Usual care	Risk difference with MPT (palliative medicine unit team) (95% CI)	
Preferred and actual place of death (death at home)	395 (1 study)	 ⊕⊖⊖⊖ VERY LOW^{a,b,c} due to risk of bias, indirectness, imprecision 	RR 1.67 (1.09 to 2.55)	148 per 1000	99 more per 1000 (from 13 more to 229 more)	
Preferred and actual place of death (death at a nursing home)	395 (1 study)	 ⊕⊖⊖⊖ VERY LOW^{a,b,c} due to risk of bias, indirectness, imprecision 	RR 0.42 (0.25 to 0.71)	205 per 1000	119 fewer per 1000 (from 59 fewer to 154 fewer)	
Preferred and actual place of death (death in the hospital)	395 (1 study)		RR 1.03	648 per 1000	19 more per 1000 (from 71 fewer to 123 more)	

	No of			Anticipated absolute effects			
Outcomes	Particip ants (studies) Follow up	Quality of the evidence (GRADE)	Relat ive effec t (95% CI)	Risk with Usual care	Risk difference with MPT (palliative medicine unit team) (95% CI)		
		LOW ^{a,b} due to risk of bias, indirectness	(0.89 to 1.19)				
Hospitalisation	395 (1 study)	⊕⊕⊝⊖ LOW ^a due to risk of bias	RR 0.96 (0.88 to 1.04)	869 per 1000	35 fewer per 1000 (from 104 fewer to 35 more)		
Use of community services (patients admitted to nursing home) last month before death	395 (1 study)	 ⊕⊖⊖⊖ VERY LOW^{a,c} due to risk of bias, imprecision 	RR 0.54 (0.35 to 0.83)	239 per 1000	110 fewer per 1000 (from 41 fewer to 155 fewer)		
Length of stay (number of days under observation at nursing home) last month before death	395 (1 study)	⊕⊕⊖⊖ LOW ^a due to risk of bias		The mean length of stay (number of days under observation at nursing home) last month before death - MPT (palliative medicine unit team) versus usual care in the control groups was 14.6	The mean length of stay (number of days under observation at nursing home) last month before death - MPT (palliative medicine unit team) versus usual care in the intervention groups was7.4 lower (12.77 to 2.03 lower)		
Length of stay (n of days under observation in hospital) last month before death	395 (1 study)	⊕⊕⊝⊝ LOW ^a due to risk of bias		The mean length of stay (number of days under observation in hospital) last month before death - MPT (palliative medicine unit team) versus usual care in the control groups was 45.3	The mean length of stay (number of days under observation in hospital) last month before death - MPT (palliative medicine unit team) versus usual care in the intervention groups was 0.2 higher (6.57 lower to 6.97 higher)		

	No of Particip F		Anticipated absolute effects		
Outcomes	Particip ants (studies) Follow up	Quality of the evidence (GRADE)	Relat ive effec t (95% Cl)	Risk with Usual care	Risk difference with MPT (palliative medicine unit team) (95% CI)
Length of stay (n of inpatients days at nursing home) last month before death	395 (1 study)	⊕⊕⊖⊖ LOW ^a due to risk of bias		The mean length of stay (number of inpatients days at nursing home) last month before death - MPT (palliative medicine unit team) versus usual care in the control groups was 4.3	The mean length of stay (number of inpatients days at nursing home) last month before death - MPT (palliative medicine unit team) versus usual care in the intervention groups was 2.1 lower (3.76 to 0.44 lower)
Length of stay (n of inpatients days at hospital) last month before death	395 (1 study)	⊕⊕⊝⊝ LOW ^a due to risk of bias		The mean length of stay (number of inpatients days at hospital) last month before death - MPT (palliative medicine unit team) versus usual care in the control groups was 12.4	The mean length of stay (number of inpatients days at hospital) last month before death - MPT (palliative medicine unit team) versus usual care in the intervention groups was 0.3 lower (2.22 lower to 1.62 higher)

^a Downgraded by 1 increment if the majority of the evidence was at high risk of bias, and downgraded by 2 increments if the majority of the evidence was at very high risk of bias
 ^b Downgraded by 1 increment because the majority of the evidence had indirect outcomes
 ^c Downgraded by 1 increment if the confidence interval crossed one MID or by 2 increments if the confidence interval crossed both MIDs

Table 11: Clinical evidence summary: Multiprofessional Team (palliative care case management) versus usual care

	No of		Relativ	Anticipated absolute effects				
Outcomes	Participan ts (studies) Follow up	Quality of the evidence (GRADE)	e effect (95% Cl)	Risk with Usual care	Risk difference with MPT (palliative care case management) (95% CI)			
Quality of life (EORTC QLQ- C30 - Physical) European Organization for Research and Treatment of Cancer Quality of Life Questionnaire	44 (1 study) 2 years	⊕⊕⊖⊖ LOW ^{a,b} due to risk of bias,		The mean change in quality of life (EORTC QIQ-c30 - physical) in the control groups was 1.81	The mean quality of life (EORTC QLQ- c30 - physical) in the intervention groups was 4.24 higher (5.16 lower to 13.64 higher)			

	No of		Relativ	Anticipated absolute effects				
Outcomes	Participan ts (studies) Follow up	Quality of the evidence (GRADE)	e effect (95% CI)	Risk with Usual care	Risk difference with MPT (palliative care case management) (95% CI)			
Scale from: 0 to 100.		imprecision						
Quality of life (EORTC QLQ- C30 - Role) Scale from: 0 to 100.	44 (1 study) 2 years	⊕⊕⊖⊖ LOW ^{a,b} due to risk of bias, imprecision		The mean change in quality of life (EORTC QLQ-c30 - role) in the control groups was 3.03	The mean quality of life (EORTC QLQ- c30 - role) in the intervention groups was 15.87 higher (5.39 to 26.35 higher)			
Quality of life (EORTC QLQ- C30 - Emotional) Scale from: 0 to 100.	44 (1 study) 2 years	⊕⊕⊖⊖ LOW ^{a,b} due to risk of bias, imprecision		The mean change in quality of life (EORTC QLQ-c30 - emotional) in the control groups was 12.1	The mean quality of life (EORTC QLQ- c30 - emotional) in the intervention groups was 21.5 higher (9.04 to 33.96 higher)			
Quality of life (EORTC QLQ- C30 - Cognitive) Scale from: 0 to 100.	44 (1 study) 2 years	⊕⊕⊖ LOW ^{a,b} due to risk of bias, imprecision		The mean change in quality of life (EORTC QLQ-c30 - cognitive) in the control groups was 13.6	The mean quality of life (EORTC QLQ- c30 - cognitive) in the intervention groups was 13.6 higher (2.34 lower to 29.54 higher)			
Quality of life (EORTC QLQ- C30 - Social) Scale from: 0 to 100.	44 (1 study) 2 years	⊕⊕⊖⊖ LOW ^{a,b} due to risk of bias, imprecision		The mean change in quality of life (EORTC QLQ-c30 - social) in the control groups was 0.75	The mean quality of life (EORTC QLQ- c30 - social) in the intervention groups was 22.65 higher (11.27 to 34.03 higher)			
Quality of life (EORTC QLQ- C30 - Global) Scale from: 0 to 100.	44 (1 study) 2 years	⊕⊖⊖⊖ VERY LOW ^{a,b} due to risk of bias, imprecision		The mean change in quality of life (EORTC QLQ-c30 - social) in the control groups was 9.09	The mean quality of life (EORTC QLQ- c30 - global) in the intervention groups was 21.21 higher (11.25 to 31.17 higher)			
Patient satisfaction Scale from: 1 to 5.	44 (1 study) 2 years	⊕⊕⊖⊖ LOW ^{a,b} due to risk of bias, imprecision		The mean patient satisfaction in the control groups was 3.27	The mean patient satisfaction in the intervention groups was 1.12 higher (0.04 to 2.2 higher)			

	No of		Relativ	Anticipated absolute effects				
Outcomes	Participan ts (studies) Follow up	Quality of the evidence (GRADE)	e effect (95% CI)	Risk with Usual care	Risk difference with MPT (palliative care case management) (95% CI)			
Family satisfaction Scale from: 1 to 5.	44 (1 study) 2 years	⊕⊕⊖⊖ LOW ^{a,b} due to risk of bias, imprecision		The mean family satisfaction in the control groups was 3.07	The mean family satisfaction in the intervention groups was 0.99 higher (0.03 to 1.95 higher)			

^a Downgraded by 1 increment if the majority of the evidence was at high risk of bias, and downgraded by 2 increments if the majority of the evidence was at very high risk of bias
 ^b Downgraded by 1 increment if the confidence interval crossed one MID or by 2 increments if the confidence interval crossed both MIDs

	No of			Anticipat	ed absolute effects
Outcomes	Participant s (studies) Follow up	Quality of the evidence (GRADE)	Relative effect (95% CI)	Risk with Control	Risk difference with MPT (hospice MPT and case management) versus usual care (95% CI)
Hospitalisation at 6 months prior to death	914 (1 study)	 ⊕⊖⊖⊖ VERY LOW^{a,b} due to risk of bias, imprecision 	OR 0.26 (0.14 to 0.48)	956 per 1000	106 fewer per 1000 (from 43 fewer to 203 fewer)
Hospitalisation at 3 months prior to death	914 (1 study)	⊕⊖⊝⊖ VERY LOW ^a due to risk of bias	OR 0.23 (0.15 to 0.35)	906 per 1000	218 fewer per 1000 (from 135 fewer to 316 fewer)
Hospitalisation at 1 month prior to death	914 (1 study)	⊕⊖⊝⊖ VERY LOW ^a due to risk of bias	OR 0.19 (0.14 to 0.26)	720 per 1000	392 fewer per 1000 (from 319 fewer to 455 fewer)
Number of visits to A&E at 6 months prior to death	914 (1 study)	⊕⊖⊝⊖ VERY LOW ^a due to risk of bias	OR 0.26 (0.16 to 0.42)	936 per 1000	144 fewer per 1000 (from 76 fewer to 236 fewer)
Number of visits to A&E at 3 months prior to death	914 (1 study)	⊕⊖⊝⊖ VERY LOW ^{a,b}	OR 0.23 (0.16 to	870 per 1000	264 fewer per 1000 (from 182 fewer to 353 fewer)

	No of			Anticipated absolute effects	
Outcomes	Participant s (studies) Follow up	Quality of the evidence (GRADE)	Relative effect (95% CI)	Risk with Control	Risk difference with MPT (hospice MPT and case management) versus usual care (95% CI)
		due to risk of bias, imprecision	0.33)		
Number of visits to A&E at 1 month prior to death	914 (1 study)	⊕⊖⊝⊖ VERY LOW ^a due to risk of bias	OR 0.18 (0.13 to 0.25)	659 per 1000	401 fewer per 1000 (from 333 fewer to 458 fewer)
Location of death: home	914 (1 study)	⊕⊖⊝⊖ VERY LOW ^a due to risk of bias	RR 1.72 (1.52 to 1.95)	400 per 1000	288 more per 1000 (from 208 more to 380 more)
Location of death: inpatient hospice	914 (1 study)	⊕⊖⊝⊖ VERY LOW ^a due to risk of bias	RR 2.24 (1.74 to 2.89)	142 per 1000	176 more per 1000 (from 105 more to 268 more)
Location of death: hospital	914 (1 study)	 ⊕⊖⊖⊖ VERY LOW^{a,c} due to risk of bias, indirectness 	RR 0.33 (0.25 to 0.44)	427 per 1000	286 fewer per 1000 (from 239 fewer to 320 fewer)
Location of death: nursing home	914 (1 study)	$\bigoplus \ominus \ominus \ominus$ VERY LOW ^a due to risk of bias	RR 1.85 (0.38 to 9.1)	5 per 1000	4 more per 1000 (from 3 fewer to 41 more)

^a Downgraded by 1 increment if the majority of the evidence was at high risk of bias, and downgraded by 2 increments if the majority of the evidence was at very high risk of bias

^b Downgraded by 1 increment if the confidence interval crossed one MID or by 2 increments if the confidence interval crossed both MIDs ^c Downgraded by 1 or 2 increments because the majority of the evidence had indirect outcomes.

See Appendix F for full GRADE tables.

1 **1.5 Economic evidence**

1.5.1 Included studies

Two health economic studies were identified with the relevant comparison and have been
 included in this review.^{174 189} These are summarised in the health economic evidence profile
 below (Table 13) and the health economic evidence tables in Appendix F.

6 1.5.2 Excluded studies

One economic study relating to this review question was identified but was excluded due to
 limited applicability.¹³⁷ This is listed in Appendix I, with reasons for exclusion given.

9 See also the health economic study selection flow chart in Appendix C.

10

1.5.3 Summary of studies included in the economic evidence review

Table 13: Health economic evidence profile: Multiprofessional team care versus standard care

Study	Applicability	Limitations	Other comments	Increment al cost per patient	Increment al effects per patient	Cost- effectiveness	Uncertainty
Sahlen 2016 ¹⁸⁹ (Sweden) Perspective: Swedish provider	Partially applicable ^(a)	Potentially serious limitations ^(b)	Economic Analysis: Within-trial analysis Intervention: person centred integrated heart failure and palliative home care. Follow-up: 6 months.	Saves £279 ^(c)	0.015 QALYs ^(d)	Dominant	A sensitivity analysis was performed using a standard cost model for Sweden that was developed by the HCM Healthcare Management in October 2011. When using these significantly higher costs (including costs of overheads, travel expenses) costs were still lower in the intervention group.
Ozcelik 2014 ¹⁷⁴ (Turkey) Perspective: Turkish Healthcare system	Partially applicable ^(e)	Potentially serious limitations ^(f)	Economic Analysis: Cost- consequences analysis alongside a block RCT where patients were divided randomly according to age, sex and education level into the intervention or the control group. Intervention: multiprofessional approach Comparator: oncologist led standard care.	Saves £8,614 ^(g)	EORTC QLQ-C30 Quality of life questionnai re (0-100): -39.39(h) Patient satisfaction (0-5): 0.88 Family satisfaction (0-5): 0.99	NA	NA

Abbreviations: ICER: incremental cost-effectiveness ratio; QALY: quality-adjusted life years;

- End of Life Care tor a Multiprofessional teams Care for adults: service delivery: DRAFT FOR CONSULTATION
- (a) Study conducted in Sweden. The study is not looking at the best composition of a multiprofessional team but it is comparing having an MPT compared to not having an MPT. The intervention has more elements to it than just the implementation of a multiprofessional team and therefore the positive outcomes cannot be attributed to the MPT care alone. It is not possible to disaggregate the effect that implementing the MPT had on outcomes. Offering structured palliative care at home with easy access to care was also a large part of the intervention that was not available to the control group.
- (b) The study has a small sample size (total of 72 participants).
- (c) 2012 Euros converted using 2012 purchasing power parities; cost components included in the analysis were: Costs of primary health care and hospital based care. Costs were calculated by multiplying the allocated time given for each service by the average salaries of the staff providing the services.
- (d) QALYs were estimated using EQ-5D data
- (e) Study conducted in Turkey. The study is not looking at the best composition of a multiprofessional team it is comparing having an MPT compared to not having an MPT. The intervention had more elements to it than just the implementation of a multiprofessional team it included symptom assessment measurement in the clinic using the Edmonton Symptom Assessment System (ESAS) and they used the palliative care protocol in advanced care planning. It is therefore difficult to attribute the positive outcomes and lower costs to the fact that the intervention group received care provided by an MPT.
- (f) The study has a small sample size (total of 44 participants).
- (g) 2012 US dollars converted using 2012 purchasing power parities; cost components included in the analysis were: direct health expenditure which consisted of all expenses incurred while in hospital. For example, medicines used from the start of the patient's stay in hospital, medical equipment, laboratory and diagnosis tests, consultations, professional care and hospital stay expenses (including those of companions).
- (h) For this measurement the lower the score the better the quality of life therefore a negative incremental value represents an improvement in QoL.

1.5.4 Unit costs

1

2

3

4

5

The table below reports the unit cost per hour of work for the members of staff listed as being part of the multiprofessional teams in the studies that have been identified in the clinical and economic reviews of this question.

	Health care professional	
Study	in MPT	Cost per working hour
Brumley (2003, 2007) ^{34,36}	Nurse	£22-£122 (Band 2 to Band 9)
• • • •	Physician	£106*
	Social worker	£55
Hanks (2002) ⁸⁶	Clinical academic consultant	£106
Hanks (2002) Hughes (1992) ¹⁰³	Specialist registrar	£40
	Clinical Nurse Specialist	£22-£122 (Band 2 to Band 9)
Hughes (1992) ¹⁰³	Nurse	£22-£122 (Band 2 to Band 9)
	Social worker	£55
	Health technician	Not found
	Physical therapist	£23-£77** (Band 2 to Band 8b)
	Dietician	£23-£77 (Band 2 to Band 8b)
Jongen (2011) ¹¹²	Nurse	£22-£122 (Band 2 to Band 9)
	Anaesthesiologist	£106*
	Neurologist	£106*
	Oncologist physician	£106*
Jordhoy (2000,2001) ^{114,113}	Physician	£106*
	Social worker	£55
	Nutritionist	Not found
	Physiotherapist	£23-£77 (Band 2 to Band 8b)
	Priest	Not found
Ozcelik (2014) ¹⁷⁴	Palliative care nurse	£22-£122 (Band 2 to Band 9)
Ozcelik (2014) ¹⁷⁴	Social worker	£55
	Case manager nurse	£22-£122 (Band 2 to Band 9)
	Psychiatrist	£139
	Dietician	£23-£77 (Band 2 to Band 8a)
	Oncologist physician	£106*
	Physiotherapist	£23-£77 (Band 2 to Band 8b)
Gade (2008) ⁷¹	Social worker	£55
	Chaplain	Not found
	Palliative care physician	£106*
Sahlen (2016) ¹⁸⁹	Palliative care nurse	£22-£122 (Band 2 to Band 9)
	Physiotherapist	£23-£77 (Band 2 to Band 8a)
	Cardiologist	£106*
	Occupational therapist	£23-£77 (Band 2 to Band 8b)
	Specialised nurse	£22-£122 (Band 2 to Band 9)
	Palliative care physician	£106*
Tan (2016) ²¹⁷	Physician	£106*

Table 14: Cost of MPT based on composition in included studies

© NICE 2017. All rights reserved. Subject to Notice of rights.

Nurse £22-£122 (Band 2 to E	ur
	3and 9)
Medical social worker £55	

Source of costs: Curtis (2016)⁴⁹ *cost of a consultant reported **cost of a physiotherapist reported

1

2 3

4

5 6

7

9

26

27 28

1.6 Resource cost

Recommendations made based on this review (see section 1.8) are not expected to have a substantial impact on resources.

1.7 Evidence statements

8 1.7.1 Multiprofessional team versus usual care

Multiprofessional team (multiprofessional palliative care program) versus usual care

10 There was evidence of clinically important benefit in the number of people dying at home, 11 number of hospital visits, number of visits to accident and emergency, use of community 12 services (physicians visits, nursing care visits) (1 study, n=300, very low quality). Clinical 13 benefit in favour of the control group was observed for the outcome of use of community 14 services (total home health visits) (1 study, n=300, very low quality).

15 Multiprofessional team (in-home palliative care service) versus usual care

16There was a clinically important difference in favour of the intervention group for17hospitalisation, number of visits to accident and emergency and use of community services18(people enrolled in hospice) (1 study, n=297, very low to moderate quality). Clinical benefit in19favour of the control group was observed for length of survival (1 study, n=297, moderate20quality).

21 Multiprofessional team (inpatient palliative care team) versus usual care

There was no clinically important difference between the groups with respect to the use of community services (people admitted to hospice), quality of life, and patient satisfaction (1 study, n=390-512, very low quality).

25 Multiprofessional team (cancer palliative care team) versus usual care

No clinically importance difference was observed between groups in the use of community services (patients referred to hospital, nursing home or hospice) (1 study, n=334, very low quality).

29 Multiprofessional team (palliative medicine unit team) versus usual care

30 For the outcome of preferred and actual place of death at home and at a nursing home there 31 was a clinically important higher proportion of people in the intervention group compared to the control group (1 study, n=395, very low quality). There was no clinically importance 32 difference between groups in the number of people dying in a hospital (1 study, n=395, very 33 low quality). There was also no clinically important difference in hospitalisation between 34 35 groups (1 study, n=395, low quality). A clinically important difference was observed between 36 groups with a lower number of patients in the intervention group being admitted to a nursing 37 home in the last month before death (1 study, n=395, very low quality). For the outcome of length of stay there was mixed evidence: there was a clinically important difference between 38 39 groups with the intervention group having fewer days under observation at nursing home and 40 fewer inpatients days at a nursing home in the last month before death. However, there was

no clinically important difference in the days under observation at the hospital and inpatients
 days at the hospital in the last month before death (1 study, n=395, low quality).

3 Multiprofessional team (palliative care case management) versus usual care

There was evidence of a clinically important benefit for quality of life (as measured by EORTOC QLQ-30, all subdomains) in the intervention group (1 study, n=44, very low to low quality). There was also a clinically important benefit for patient satisfaction in the intervention group, but no clinically important difference between groups in family satisfaction (1 study, n=44, low quality).

9 Multiprofessional Team (hospice MPT and case management) versus usual care

10 There was evidence of a clinically important benefit for reducing hospitalisation (at 6 months, 11 3 months and 1 month prior to death), reducing number of visits to A&E (at 6 months, 3 12 months and 1 month prior to death) and location of death (at home, inpatient hospice and 13 hospital) in the intervention group (1 study, n=914, very low quality), but not for nursing home 14 for location of death (1 study, n=914, very low quality).

15 **1.7.2 Multiprofessional team versus other team**

4 5

6

7 8

36

37 38

39

40 41

16Multiprofessional team (interdisciplinary team) versus Multiprofessional Team (skilled17nurses team)

18 No clinically important difference was observed between groups in terms of length of survival 19 (mortality at 6 months, survival of people who died during study) (1 study; n=171, low to 20 moderate quality). There was mixed evidence in terms of length of stay, with some evidence 21 of clinically important benefit of the intervention for general bed days, intensive care hospital 22 days, intermediate bed days, outpatient clinic visits, rehabilitation days and total days, and no 23 difference between groups in the other outcomes (1 study, n=171, very low to low quality).

24 Multiprofessional Team (palliative care team) versus telephone palliative care team

No clinically important difference was observed between groups in terms of length of stay in hospital, days at home, readmissions, GP and District Nurse visits, patient satisfaction and carer satisfaction (1 study; n=261, moderate to very low quality). There was a clinically important benefit for HRQoL (1 study, n=261, very low quality).

29 **1.7.3** Health economic evidence statements

30One cost utility analysis and one cost consequence analysis both found that a31multiprofessional team approach to care was dominant (less costly and more effective)32compared to usual care, at providing end of life care services to people expected to die33within the next twelve months. Both analyses were assessed as partially applicable with very34serious limitations.

35 **1.8 Recommendations**

- E1. Provide adults approaching the end of their life, their carers and other people important to them with access to the expertise of highly skilled health and social care practitioners, when needed, to:
 - meet complex care and support needs
 - prevent and minimise crises
 - support people to stay in their preferred place of care, if possible.
- 42 E2. Provide care from health and social care practitioners with the skills to meet the 43 person's identified needs, which may be:

- disease-specific, including symptom management and access to medication
 physical
 - psychological

4

5

6

7

8

9

- social, including support and advice (for example, signposting advice on benefits and finance)
 - support with activities of daily living, including access to equipment and rehabilitation services
- spiritual
- cultural.

10 **1.9 Rationale and impact**

11 **1.9.1 Why the committee made the recommendations**

12 The evidence showed that a multipractitioner I approach to care was favourable and had a 13 positive impact on supporting adults to stay in their preferred place of care. The committee 14 agreed that the skills and expertise of many specialities and disciplines is needed to meet 15 people's varied and changing needs. However, there is no clear evidence on the ideal 16 composition of a multipractitioner team and so instead of identifying specific roles the 17 committee set out the type of support people may need access to in the last year of life.

18 **1.9.2 Impact of the recommendations on practice**

- 19 The recommendations reflect current good practice available in some services, but there is 20 variation nationally. Care that meets the person's identified needs and is delivered by health 21 and social care practitioners with the relevant skills may reduce costs by minimising crises 22 and helping to avoid emergency unplanned care and unnecessary hospital attendances and 23 admissions.
- Further details of the evidence and the committee's discussions can be found in chapter L: additional services.

1.10 The committee's discussion of the evidence

27 **1.10.1 Interpreting the evidence**

28 1.10.1.1 The outcomes that matter most

- The committee identified quality of life, and preferred place of care and death as the critical outcomes for measuring the impact of a multiprofessional team. The following outcomes were identified as important: length of stay, length of survival, hospitalisation, number of hospital visits, number of visits to accident and emergency, number of unscheduled admissions, use of community services, avoidable or inappropriate admissions to ICU, inappropriate attempts at cardiopulmonary resuscitation, staff satisfaction, and patient or carer reported outcomes.
- 36 See tables 7 and 8 in the Methods chapter for a detailed explanation of why the committee 37 selected these outcomes.

38

Five studies reported quality of life of people in the last year of life. Four studies reported
 actual place of death, which was a surrogate outcome for actual place of death compared to
 preferred place of death. None of the studies reported actual and preferred place of care.

1 For the important outcomes, five studies reported the use of community services. One study 2 reported number of GP and District Nurse visits. One study reported the number of hospital 3 visits. Three studies reported the number of visits to accident and emergency. Three studies reported the outcome of hospitalisation but none reported whether these were unscheduled 4 5 or avoidable. One study reported readmission. Four studies reported length of stay. One study reported days at home. Five studies reported the outcome length of survival. Four 6 7 studies reported satisfaction of patient or family. No studies reported number of unscheduled admissions, inappropriate or avoidable admissions to ICU, inappropriate resuscitation or staff 8 satisfaction. 9

10 1.10.1.2 The quality of the evidence

- The quality of the evidence ranged from very low to moderate. This was due to study design,
 selection and performance bias, resulting in a high risk of bias rating and imprecision.
 Indirectness in some outcomes (actual and final place of death; hospital admissions) further
 contributed to the final GRADE rating.
- For two of the intervention trials, data were only reported as median and interquartile range
 for pain, function and health-related quality of life and therefore conclusions on the efficacy
 based on these outcomes could not be made with confidence.
- 18 The Committee was unable to pre-specify confounders that may affect the results of the 19 studies. Some of the studies performed multivariate analysis but only included a limited 20 number of potential confounders.
- A number of the studies did not describe the comparator and it was unclear how the
 intervention differed in the other group .This was often described as usual care but without
 any detail of what care was given.
- The Committee noted the limited applicability of the evidence from the VA hospital in the USA. The population included in the study was mostly composed of males, who were younger than expected for an end of life of care study and who were mostly unemployed
- The Committee noted that all the studies were conducted outside of the UK. Most of the studies were conducted in the US and the Committee commented on the differences in the care systems between the two countries, particularly on the difference in the concept of hospice care. In the US this does not always indicate a physical environment but an overall palliative and end of life care approach.

32 1.10.1.3 Benefits and harms

- The Committee commented that the best type of study to answer this review question should have compared different multiprofessional teams (MPTs) with individual team members being added to a core team. No such study was found so the Committee examined the evidence from studies comparing MPT versus usual care, or MPT versus a different team composition.
- 38 The Committee acknowledged there was a limited evidence base indicating a benefit of 39 additional team members to a core care team in reducing the use of community services, hospitalisation, hospital death, length of stay and visits to accident and emergency. There 40 was some evidence of an increase in the number of people dying at home and in hospices 41 42 and an increase in health-related quality of life. However, multiple service components were 43 delivered as interventions alongside the availability of the core MPT in the majority of studies, and it was not possible to conclude where the benefit was from. The benefit could have been 44 45 from individual components of the additional services or as a combination of the services 46 delivered together.

Furthermore, the Committee agreed there was not enough evidence to support recommending one composition of a MPT over another. However, the Committee agreed to recommend that a person in their last year of life should have access to a MPT that has the skills to meet the person's identified needs. The Committee discussed that the population of people in the last year of life is heterogeneous and their needs so diverse that it is impossible to list the key professions that should be in a team, In order to address this the Committee listed the needs that people may have.

8 1.10.2 Cost effectiveness and resource use

1 2

3

4 5

6 7

9

10

11

12

13 14

15

16

17 18

19

20

21

22

23

24

25 26

27

28

29

An MPT approach to a patient's end of life care means that their care is provided by a number of different health care professionals who work together to ensure effective and smooth coordination of the different services involved in the patient's care. This might involve MPT meetings and/or sharing information through regular communication between team members. The impact that working in an MPT could have on key outcomes of costs and resource use depends on whether the MPT care provides patients with access or better access to members of staff that they wouldn't otherwise have. If, for example, a patient receiving MPT care receives services from a dietician that they wouldn't have access to in a standard care model then the MPT care could increase the level of resource use per patient. However, these additional costs could be offset by the MPT approach reducing duplications of tasks through better and more efficient sharing of information. Services provided in an MPT model of care could also help avoid unnecessary futures hospital admissions, for example, a patient gaining access to an occupational therapist could ensure they receive the appropriate level of support at home to allow them to safely be there, avoiding them being admitted to hospital in the future. The effect of resource use and costs also depends on the composition of the MPT; which health care professionals make up the MPT. Different members of staff cost the NHS different amounts (see the unit costs section of section 1.5), therefore the composition and the level of involvement of each member will influence the level of resource use required on average per patient. As there is currently no evidence on the effectiveness of different compositions of MPT care for end of life services, it was not possible to determine whether any MPT compositions were cost-effective.

30 No economic studies were found that assessed different compositions of MPTs. Two studies 31 were identified that reported the costs and health outcomes of patients receiving care provided by an MPT versus care not provided by an MPT. A Swedish cost utility study, found 32 33 that care provided by an MPT dominated (was less costly and more effective) standard care, 34 as the costs of primary health care and hospital based care for people in the MPT group was lower than for the people in the standard care group, whilst the average number of QALYs 35 gained in the MPT group was higher. Unfortunately the Committee was not able to identify 36 37 the drivers of the outcomes reported in the study as the intervention included a number of 38 different elements to it, such as offering structured palliative care at home with easy access 39 to care. The QALYs gained could therefore not be attributed to the care being provided by an 40 MPT. Another study also reported lower costs and some improved outcomes from having MPT provided end of life care. However, the intervention in the study also included other 41 42 elements such as using a palliative care protocol in advanced care planning therefore again the positive outcomes could not be attributed to the fact that the care was provided by an 43 44 MPT.

- The Committee agreed that the fact that costs in the MPT groups were lower in both studies was at least some indication that working in MPTs could be cost saving. However, the Committee agreed that a significant limitation of the evidence was that both studies were not conducted in the UK, and therefore the costs of the different team members involved in the MPTs and the direct medical costs of the patients would differ to that of a UK setting.
- 50 Due to the lack of evidence the Committee was not able to recommend a specific MPT 51 composition, but they agreed that the composition should help ensure that the identified 52 needs of the person in the last year of life are met as this should be fundamental to good

end-of-life care. For example, if a person is identified as requiring some emotional support
 then a healthcare professional who can deliver this should be a member of the MPT for the
 duration that their services are required.

4 **1.10.3 Other factors the committee took into account**

5 The Committee commented that they knew of new MPT formats currently being developed 6 across the NHS. However, the Committee was not aware of any published evidence about 7 on their specific components. The Committee noted that there are specialist MPTs and 8 generalist MPTs (for example, with a strong district nurses element) in current practice. The 9 composition of a specialist multiprofessional palliative care team is generally more standard 10 than composition of a generalist MPT.

References

1

2

3 4

5

6

7

8

9 10

11

12

13

14

15

16

17

18

19

20

21

22

23

24

25

26 27

28

29

30 31

32

33

34

35

36

37

38

- 1. Addington-Hall JM, MacDonald LD, Anderson HR, Chamberlain J, Freeling P, Bland JM et al. Randomised controlled trial of effects of coordinating care for terminally ill cancer patients. BMJ. 1992; 305(6865):1317-1322
- Ahlner-Elmqvist M, Jordhoy MS, Jannert M, Fayers P, Kaasa S. Place of death: hospital-based advanced home care versus conventional care. A prospective study in palliative cancer care. Palliative Medicine. 2004; 18(7):585-593
 - 3. Ahmed A. Quality and outcomes of heart failure care in older adults: Role of multidisciplinary disease-management programs. Journal of the American Geriatrics Society. 2002; 50(9):1590-1593
- 4. Aiken LS, Butner J, Lockhart CA, Volk-Craft BE, Hamilton G, Williams FG. Outcome evaluation of a randomized trial of the PhoenixCare intervention: Program of case management and coordinated care for the seriously chronically ill. Journal of Palliative Medicine. 2006; 9(1):111-126
- 5. Alfaya Gongora Mdel M, Bueno Pernias MJ, Hueso Montoro C, Guardia Mancilla P, Montoya Juarez R, Garcia Caro MP. Palliative care team visits. Qualitative study through participant observation. Colombia Medica. 2016; 47(1):38-44
- 6. Allen KR, Hazelett SE, Radwany S, Ertle D, Fosnight SM, Moore PS. The Promoting Effective Advance Care for Elders (PEACE) randomized pilot study: Theoretical framework and study design. Population Health Management. 2012; 15(2):71-77
- Almack K, Cox K, Moghaddam N. After you : conversations between patients and healthcare professionals in planning for end of life care. BMC Palliative Care. 2012; 11:15
- 8. Alsirafy SA, Abou-Alia AM, Ghanem HM. Palliative care consultation versus palliative care unit: which is associated with shorter terminal hospitalization length of stay among patients with cancer? American Journal of Hospice & Palliative Medicine. 2015; 32(3):275-279
- Anonymous. The role of the social worker in interdisciplinary geriatric teams. Social Work Interest Group of the Hartford Geriatric Interdisciplinary Team Training (GITT) Program. Continuum (Society for Social Work Administrators in Health Care). 1999; 19(1):4-6
 - 10. Anonymous. CMs coordinate care for patient at end of life. Hospital Case Management. 2005; 13(5):75-77
 - 11. Anonymous. Care coordinators work 24/7 to increase efficiency, decrease length of stay. Hospital case management : the monthly update on hospital-based care planning and critical paths. 2009; 17(12):183-184
- Arriola KRJ, Braithwaite RL. Assessing the impact of community case management on change in health status among HIV-infected ex-offenders. Journal of Multicultural Nursing & Health (JMCNH). 2003; 9(3):24-29
- 4013.Badger F, Clifford CHATK. An evaluation of the implementation of a programme to41improve end-of-life care in nursing homes. Palliative Medicine. 2009; 23(6):502-511
- 42 14. Bainbridge D, Brazil K, Krueger P, Ploeg J, Taniguchi A, Darnay J. Measuring
 43 horizontal integration among health care providers in the community: An examination

1 of a collaborative process within a palliative care network. Journal of Interprofessional 2 Care. 2015; 29(3):245-252 3 15. Bainbridge D, Brazil K, Ploeg J, Krueger P, Taniguchi A. Measuring healthcare integration: Operationalization of a framework for a systems evaluation of palliative 4 5 care structures, processes, and outcomes. Palliative Medicine. 2016; 30(6):567-579 6 16. Bajwah S, Ross JR, Wells AU, Mohammed K, Oyebode C, Birring SS et al. Palliative care for patients with advanced fibrotic lung disease: A randomised controlled phase 7 8 II and feasibility trial of a community case conference intervention. Thorax. 2015; 9 70(9):830-839 10 17. Baker A, Leak P, Ritchie LD, Lee AJ, Fielding S. Anticipatory care planning and 11 integration : A primary care pilot study aimed at reducing unplanned hospitalisation. 12 British Journal of General Practice. 2012; 62(595):e113-e120 13 18. Bakitas M, Lyons KD, Hegel MT, Balan S, Barnett KN, Brokaw FC et al. The project 14 ENABLE II randomized controlled trial to improve palliative care for rural patients with 15 advanced cancer: Baseline findings, methodological challenges, and solutions. Palliative and Supportive Care. 2009; 7(1):75-86 16 17 19. Becker CL, Arnold RM, Park SY, Rosenzweig M, Smith TJ, White DB et al. A cluster 18 randomized trial of a primary palliative care intervention (CONNECT) for patients with advanced cancer: Protocol and key design considerations. Contemporary Clinical 19 Trials. 2017; 54:98-104 20 21 20. Becze E. New therapies for advanced prostate cancer: The nurse as part of the 22 multidisciplinary team. ONS connect. 2007; 22(Suppl 8):47-48 23 21. Bekelman DB, Plomondon ME, Carey EP, Sullivan MD, Nelson KM, Hattler B et al. 24 Primary results of the patient-centered disease management (PCDM) for heart failure 25 study: A randomized clinical trial. JAMA Internal Medicine. 2015; 175(5):725-732 26 22. Bekelman JE, Halpern SD, Blankart CR, Bynum JP, Cohen J, Fowler R et al. Comparison of site of death, health care utilization, and hospital expenditures for 27 28 patients dying with cancer in 7 developed countries. JAMA. 2016; 315(3):272-283 29 23. Bergman J, Ballon-Landa E, Lorenz KA, Saucedo J, Saigal CS, Bennett CJ et al. 30 Community-partnered collaboration to build an integrated palliative care clinic. American Journal of Hospice & Palliative Medicine. 2016; 33(2):164-170 167p 31 Bernacki R, Hutchings M, Vick J. Development of the Serious Illness Care Program : 32 24. 33 a randomised controlled trial of a palliative care communication intervention. BMJ 34 Open. 2015; 5(10):e009032 35 25. Biernacki PJ, Champagne MT, Peng S, Maizel DR, Turner BS. Transformation of 36 care: Integrating the registered nurse care coordinator into the patient-centered 37 medical home. Population Health Management. 2015; 18(5):330-336 38 26. Bliss J, While A. Decision-making in palliative and continuing care in the community: an analysis of the published literature with reference to the context of UK care 39 40 provision. International Journal of Nursing Studies. 2003; 40(8):881-888 41 27. Boyd K, Murray SA. Recognising and managing key transitions in end of life care. BMJ. 2010; 341:c4863 42 43 28. Boyd KJ. The role of specialist home care teams: views of general practitioners in south London. Palliative Medicine. 1995; 9(2):138-144 44

1 29. Boyd KJ, Worth A, Kendall M, Pratt R, Hockley J, Denvir M et al. Making sure 2 services deliver for people with advanced heart failure: a longitudinal gualitative study of patients, family carers, and health professionals. Palliative Medicine. 2009; 3 4 23(8):767-776 5 30. Brajtman S. Terminal restlessness: perspectives of an interdisciplinary palliative care team. International Journal of Palliative Nursing. 2005; 11(4):170, 172-178 6 7 Branch LG, Coulam RF, Zimmerman YA. The PACE evaluation: Initial findings. 31. 8 Gerontologist. 1995; 35(3):349-359 9 32. Brandt K. The physician-hospice partnership: Expanding opportunities to improve 10 end-of-life care. Journal of Medical Practice Management. 2001; 16(5):232-236 Brogaard T, Jensen AB, Sokolowski I, Olesen F, Neergaard MAr. Who is the key 11 33. worker in palliative home care? Views of patients, relatives and primary care 12 professionals. Scandinavian Journal of Primary Health Care. 2011; 29(3):150-156 13 14 34. Brumley R, Enguidanos S, Jamison P, Seitz R, Morgenstern N, Saito S et al. 15 Increased satisfaction with care and lower costs: results of a randomized trial of in-16 home palliative care. Journal of the American Geriatrics Society. 2007; 55(7):993-17 1000 18 35. Brumley RD. Future of end-of-life care: the managed care organization perspective. Journal of Palliative Medicine. 2002; 5(2):263-270 19 Brumley RD, Enguidanos S, Cherin DA. Effectiveness of a home-based palliative 20 36. 21 care program for end-of-life. Journal of Palliative Medicine. 2003; 6(5):715-724 22 Callahan MB. Using quality of life measurement to enhance interdisciplinary 37. 23 collaboration. Advances in Renal Replacement Therapy. 2001; 8(2):148-151 24 38. Candy B, Holman A, Leurent B, Davis S, Jones L. Hospice care delivered at home, in nursing homes and in dedicated hospice facilities: A systematic review of quantitative 25 26 and qualitative evidence. International Journal of Nursing Studies. 2011; 48(1):121-133 27 Carduff E, Finucane A, Kendall M. Understanding the barriers to identifying carers of 28 39. 29 people with advanced illness in primary care: Triangulating three data sources. BMC 30 Family Practice. 2014; 14:48 31 40. Casarett D, Johnson M, Smith D, Richardson D. The optimal delivery of palliative 32 care: a national comparison of the outcomes of consultation teams vs inpatient units. 33 Archives of Internal Medicine. 2011; 171(7):649-655 Cheng SY, Dy S, Fang PH, Chen CY, Chiu TY. Evaluation of inpatient 34 41. multidisciplinary palliative care unit on terminally ill cancer patients from providers' 35 36 perspectives: A propensity score analysis. Japanese Journal of Clinical Oncology. 37 2013; 43(2):161-169 42. Cheung W, Aggarwal G, Fugaccia E, Thanakrishnan G, Milliss D, Anderson R et al. 38 39 Palliative care teams in the intensive care unit: a randomised, controlled, feasibility study. Critical Care and Resuscitation. 2010; 12(1):28-35 40 41 43. Coldewey LJ. Parish nursing: A system approach. Suggestions for planning and implementing parish partnerships. Health Progress. 1993; 74(9):54-57, 66 42 Connolly J, Milligan S, Stevens E. Advance care planning in a community setting. 43 44. 44 Nursing Standard. 2015; 29(23):43-51

1 45. Corr B, Frost E, Traynor BJ, Hardiman O. Service provision for patients with 2 ALS/MND: A cost-effective multidisciplinary approach. Journal of the Neurological Sciences. 1998; 160 (Suppl 1):S141-145 3 4 46. Costantini M, Higginson IJ, Boni L, Orengo MA, Garrone E, Henriquet F et al. Effect of a palliative home care team on hospital admissions among patients with advanced 5 cancer. Palliative Medicine. 2003; 17(4):315-321 6 7 Crawford GB. Continuity of care: Palliative care in the community. Cancer Forum. 47. 8 2002; 26(1):11-13 9 48. Crawford GB, Price SD. Team working: Palliative care as a model of interdisciplinary practice. Medical Journal of Australia. 2003; 179(Suppl 6):S32-S34 10 11 49. Curtis L, Burns A. Unit costs of health & social care 2016. Canterbury. University of Kent Personal Social Services Research Unit, 2016. 12 13 50. Daly BJ. Organizational change and delivery of multidisciplinary palliative care. 14 Respiratory Care. 2000; 45(12):1501-1510; discussion 1510-1502 15 51. Daly D, Matzel SC. Building a transdisciplinary approach to palliative care in an acute 16 care setting. Omega. 2013; 67(1-2):43-51 17 52. Daniels L, Linnane J. Developing a framework for primary palliative care services. British Journal of Community Nursing. 2001; 6(11):592-600 18 Davison G, Shelby-James TM. Palliative care case conferencing involving general 19 53. 20 practice: An argument for a facilitated standard process. Australian Health Review. 2012; 36(1):115-119 21 Deja K. Social workers breaking bad news: The essential role of an interdisciplinary 22 54. 23 team when communicating prognosis. Journal of Palliative Medicine. 2006; 9(3):807-24 809 25 55. Desmedt M, Michel H. Palliative home care: improving co-operation between the 26 specialist team and the family doctor. Supportive Care in Cancer. 2002; 10(4):343-27 348 Detering K, Hancock A, Reade M. The impact of advance care planning on end of life 28 56. care in elderly patients : randomised controlled trial. BMJ. 2010; 340(7751):c1345 29 30 Devlin M, McIlfatrick S. The role of the home-care worker in palliative and end-of-life 57. 31 care in the community setting: A literature review. International Journal of Palliative 32 Nursing. 2009; 15(11):526-532 33 58. Downar J, Rodin D, Barua R, Lejnieks B, Gudimella R, McCredie V et al. Rapid 34 response teams, do not resuscitate orders, and potential opportunities to improve 35 end-of-life care: A multicentre retrospective study. Journal of Critical Care. 2013; 36 28(4):498-503 Dudgeon DJ, Knott C, Chapman C, Coulson K, Jeffery E, Preston S et al. 37 59. 38 Development, implementation, and process evaluation of a regional palliative care 39 quality improvement project. Journal of Pain and Symptom Management. 2009; 38(4):483-495 40 60. Ellen Netting F, Williams FG. Geriatric case managers: Integration into physician 41 practices. Care Management Journals. 1999; 1(1):3-9 42 43 61. Emanuel L, Barry M, Stoeckle J, Ettelson LM, Emanuel E. Advance directives for medical care a case for greater use. New England Journal of Medicine. 1991; 44 45 324(13):889-895

1 62. Enguidandos SM, Cherin DBR. Home-based palliative care study: site of dealth, and 2 costs of medical care for patients with congestive heart failure, chronic obstructive pulmonary disease and cancer. Journal of Social Work in End-of-Life and Palliative 3 4 Care. 2005; 1(3):37-56 5 Ennis L, Kinley J, Hockley J. The cost of providing end of life care for nursing care 63. home residents: A retrospective cohort study. Health Services Management 6 Research. 2015; 28(1-2):16-23 7 8 64. Fendler TJ, Swetz KM, Allen LA. Team-based palliative and end-of-life care for heart failure. Heart Failure Clinics. 2015; 11(3):479-498 9 10 65. Feuz C. The role of the keyworker in breaking down professional culture barriers to providing high-quality palliative care: A literature review. Journal of Radiotherapy in 11 12 Practice. 2013; 13(4):465-472 13 66. Feuz C. Shared decision making in palliative cancer care: A literature review. Journal 14 of Radiotherapy in Practice. 2014; 13(3):340-349 15 67. Finkelstein EA, Bilger M, Flynn TN, Malhotra C. Preferences for end-of-life care among community-dwelling older adults and patients with advanced cancer: A 16 discrete choice experiment. Health Policy. 2015; 119(11):1482-1489 17 18 68. Forster AJ, Clark HD, Menard A, Dupuis N, Chernish R, Chandok N et al. Effect of a 19 nurse team coordinator on outcomes for hospitalized medicine patients. American 20 Journal of Medicine. 2005; 118(10):1148-1153 Friedman A, Howard J, Shaw EK, Cohen DJ, Shahidi L, Ferrante JM. Facilitators and 21 69. barriers to care coordination in patient-centered medical homes (PCMHs) from 22 23 coordinators' perspectives. Journal of the American Board of Family Medicine. 2016; 24 29(1):90-101 25 70. Frost MH, Arvizu RD, Jayakumar S, Schoonover A, Novotny P, Zahasky K. A 26 multidisciplinary healthcare delivery model for women with breast cancer: Patient satisfaction and physical and psychosocial adjustment. Oncology Nursing Forum. 27 28 1999; 26(10):1673-1680 29 71. Gade G, Venohr I, Conner D, McGrady K, Beane J, Richardson RH et al. Impact of 30 an inpatient palliative care team: A randomized control trial. Journal of Palliative Medicine. 2008; 11(2):180-190 31 Gaertner J, Frechen S, Sladek M, Ostgathe C, Voltz R. Palliative care consultation 32 72. 33 service and palliative care unit: Why do we need both? Oncologist. 2012; 17(3):428-34 435 35 73. Gaertner J, Siemens W, Meerpohl JJ, Antes G, Meffert C, Xander C et al. Effect of 36 specialist palliative care services on quality of life in adults with advanced incurable 37 illness in hospital, hospice, or community settings: systematic review and metaanalysis. BMJ. 2017; 357:j2925 38 74. Gage H, Holdsworth LM, Flannery C, Williams P, Butler C. Impact of a hospice rapid 39 response service on preferred place of death, and costs. BMC Palliative Care. 2015; 40 14:75 41 75. Gardner-Nix JS, Brodie R, Tjan E, Wilton M, Zoberman L, Barnes F et al. 42 Scarborough's Palliative 'At-home' Care Team (PACT): A model for a suburban 43 44 physician palliative care team. Journal of Palliative Care. 1995; 11(3):43-49

3

4

5

6

7

8

9

10

11 12

13

14

15

20

21

22

23

24

25 26

27

28

29

30

31

32

33

34

35

36

37

38

39

- Gardner JK, Rall LC, Peterson CA. Lack of multidisciplinary collaboration is a barrier to outcomes research. Journal of the American Dietetic Association. 2002; 102(1):65-71
- 77. Garralda E, Hasselaar J, Carrasco JM, Van Beek K, Siouta N, Csikos A et al. Integrated palliative care in the Spanish context: a systematic review of the literature. BMC Palliative Care. 2016; 15:49
- 78. Gillett K, Reed L, Bryan L. Using action learning sets to support change in end-of-life care. Leadership in Health Services. 2017; 30(2):184-193
- 79. Gomes B, Calanzani N, Curiale V, McCrone P, Higginson IJ. Effectiveness and costeffectiveness of home palliative care services for adults with advanced illness and their caregivers. Cochrane Database of Systematic Reviews 2013, Issue 6. Art. No.: CD007760. DOI: 10.1002/14651858.CD007760.pub2.
 - 80. Gordon E, Ridley B, Boston J, Dahl E. The building bridges initiative: learning with, from and about to create an interprofessional end-of-life program. Dynamics. 2012; 23(4):37-41
- 1681.Gow P, Berg S, Smith D, Ross D. Care co-ordination improves quality-of-care at17South Auckland Health. Journal of Quality in Clinical Practice. 1999; 19(2):107-110
- 18 82. Grande GE. Does hospital at home for palliative care facilitate death at home?
 19 Randomised controlled study. BMJ. 1999; 4(12):1472-1475
 - 83. Grande GE, Todd CJ, Barclay SIG, Farquhar MC. A randomized controlled trial of a hospital at home service for the terminally ill. Palliative Medicine. 2000; 14(5):375-385
 - 84. Grogan E, Paes P, Peel T. Excellence in cost-effective inpatient specialist palliative care in the NHS : A new model. Clinical Medicine. 2016; 16(1):7-11
 - Hall S, Kolliakou A, Petkova H, Froggatt K, Higginson IJ. Interventions for improving palliative care for older people living in nursing care homes. Cochrane Database of Systematic Reviews 2011, Issue 3. Art. No.: CD007132. DOI: 10.1002/14651858.CD007132.pub2.
 - 86. Hanks GW, Robbins M, Sharp D, Forbes K, Done K, Peters TJ et al. The imPaCT study: A randomised controlled trial to evaluate a hospital palliative care team. British Journal of Cancer. 2002; 87(7):733-739
 - 87. Hanson LC, Reynolds KS, Henderson M, Pickard CG. A quality improvement intervention to increase palliative care in nursing homes. Journal of Palliative Medicine. 2005; 8(3):576-584
 - 88. Head BA, LaJoie S, Augustine-Smith L, Cantrell M, Hofmann D, Keeney C et al. Palliative care case management: Increasing access to community-based palliative care for Medicaid recipients. Professional Case Management. 2010; 15(4):206-217
 - 89. Health Quality Ontario. Team-based models for end-of-life care: An evidence-based analysis. Ontario Health Technology Assessment Series. 2014; 14(20):1-49
 - 90. Heath H. Outcomes from the work of registered nurses working with older people in UK care homes. International Journal of Older People Nursing. 2010; 5(2):116-127
- 41 91. Higginson IJ, Evans CJ. What is the evidence that palliative care teams improve 42 outcomes for cancer patients and their families? Cancer Journal. 2010; 16(5):423-435
- 43 92. Higginson IJ, Finlay I, Goodwin DM, Cook AM, Hood K, Edwards AGK et al. Do
 44 hospital-based palliative teams improve care for patients or families at the end of life?
 45 Journal of Pain and Symptom Management. 2002; 23(2):96-106

1 93. Higginson IJ, Finlay IG, Goodwin DM, Hood K, Edwards AG, Cook A et al. Is there 2 evidence that palliative care teams alter end-of-life experiences of patients and their caregivers? Journal of Pain and Symptom Management. 2003; 25(2):150-168 3 Hill A. Multiprofessional teamwork in hospital palliative care teams. International 4 94. Journal of Palliative Nursing. 1998; 4(5):214-221 5 6 95. Hockley J. The development of a palliative care team at the Western General Hospital, Edinburgh. Supportive care in cancer : official journal of the Multinational 7 8 Association of Supportive Care in Cancer. 1996; 4(2):77-81 Hodgen RK, Ferguson D, Davis C, White A. Congestive heart failure: examining the 9 96. influence of nurse case management on health care outcomes. Care Management. 10 2002; 8(4):16-22 11 97. Hoek PD, Schers HJ, Bronkhorst EM, Vissers KCP, Hasselaar JGJ. The effect of 12 13 weekly specialist palliative care teleconsultations in patients with advanced cancer -a 14 randomized clinical trial. BMC Medicine. 2017; 15(1):119 15 98. Hollingworth S, Zhang J, Vaikuntam BP, Jackson C, Mitchell G. Case conference primary-secondary care planning at end of life can reduce the cost of hospitalisations. 16 BMC Palliative Care. 2016; 15 (1):84 17 Hong BY, Bainbridge D, Hsien S. Measuring interprofessional collaboration between 18 99. two palliative care teams. Journal of Hospice and Palliative Nursing. 2015; 17(3):229-19 20 234 21 100. Horey DE, Street AF, Sands AF. Acceptability and feasibility of end-of-life care pathways in Australian residential aged care facilities. Medical Journal of Australia. 22 23 2012; 197(2):106-109 101. Houben CHM, Spruit MA, Wouters EFM. A randomised controlled trial on the efficacy 24 25 of advance care planning on the quality of end-of-life care and communication in 26 patients with COPD : the research protocol. BMJ Open. 2014; 4(1):e004465 27 Houston K, Petronis K, Denham K, Kosier M. An interdisciplinary approach to 102. 28 inpatient palliative care. Continuum (Society for Social Work Administrators in Health 29 Care). 1995; 15(6):9-16 30 Hughes SL, Cummings J, Weaver F, Manheim L, Braun B, Conrad K. A randomized 103. trial of the cost effectiveness of VA hospital-based home care for the terminally ill. 31 32 Health Services Research. 1992; 26(6):801-817 33 104. Hughes SL, Weaver FM, Giobbie-Hurder A, Manheim L, Henderson W. Effectiveness of team-managed home-based primary care: a randomized multicenter trial. JAMA. 34 35 2000; 284(22):2877-2885 36 Hui D, Bruera E. Models of integration of oncology and palliative care. Annals of 105. 37 Palliative Medicine. 2015; 4(3):89-98 Hummel DL, Hill C, Shaw JG, Slightam C, Asch SM, Zulman DM. Nurse 38 106. 39 Practitioner-led Intensive Outpatient Team: Effects on End-of-life Care. The Journal 40 for Nurse Practitioners. 2017; 13(5):e245-e248 41 107. Hussainy SY, Box M, Scholes S. Piloting the role of a pharmacist in a community palliative care multidisciplinary team: an Australian experience. BMC Palliative Care. 42 43 2011; 10:16 44 108. Ingleton C, Chatwin J, Seymour J, Payne S. The role of health care assistants in supporting district nurses and family carers to deliver palliative care at home:

1 2		Findings from an evaluation project. Journal of Clinical Nursing. 2011; 20(13-14):2043-2052
3 4 5	109.	Iwase S, Murakami T, Saito Y, Nakagawa K. Preliminary statistical assessment of intervention by a palliative care team working in a Japanese general inpatient unit. American Journal of Hospice & Palliative Medicine. 2007; 24(1):29-35 27p
6 7	110.	Jacobson JO. Multidisciplinary cancer management: A systems-based approach to deliver complex care. Journal of Oncology Practice. 2010; 6(6):274-275
8 9 10	111.	Johnson M, Nunn A, Hawkes T, Stockdale S, Daley A. Planning for end-of-life care in heart failure: Experience of two integrated cardiology-palliative care teams. British Journal of Cardiology. 2012; 19(2):71-75
11 12 13 14	112.	Jongen JL, Overbeck A, Stronks DL, van Zuylen L, Booms M, Huygen FJ et al. Effectiveness of a multidisciplinary consultation team for cancer pain and palliative care in a large university hospital in The Netherlands. BMJ Supportive & Palliative Care. 2011; 1(3):322-328
15 16 17	113.	Jordhoy MS, Fayers P, Loge JH, Ahlner-Elmqvist M, Kaasa S. Quality of life in palliative cancer care: results from a cluster randomized trial. Journal of Clinical Oncology. 2001; 19(18):3884-3894
18 19 20	114.	Jordhoy MS, Fayers P, Saltnes T, Ahlner-Elmqvist M, Jannert M, Kaasa S. A palliative-care intervention and death at home: a cluster randomised trial. Lancet. 2000; 356(9233):888-893
21 22 23 24	115.	Kasper EK, Gerstenblith G, Hefter G, Van Anden E, Brinker JA, Thiemann DR et al. A randomized trial of the efficacy of multidisciplinary care in heart failure outpatients at high risk of hospital readmission. Journal of the American College of Cardiology. 2002; 39(3):471-480
25 26	116.	Kayser-Jones J, Chan J, Kris A. A model long-term care hospice unit: Care, community, and compassion. Geriatric Nursing. 2005; 26(1):16-20, 64
27 28 29	117.	Kenny R, Wilson E. Successful multidisciplinary team working: An evaluation of a Huntington's disease service. British Journal of Neuroscience Nursing. 2012; 8(3):137-142 136p
30 31	118.	Kirby E, Broom A, Good P. The role and significance of nurses in managing transitions to palliative care: A qualitative study. BMJ Open. 2014; 4(9):e006026
32 33	119.	Klaasen K, Lamont L, Krishnan P. Setting a new standard of care in nursing homes. Canadian Nurse. 2009; 105(9):24-30
34 35 36	120.	Klarare A, Hagelin CL, Furst CJ, Fossum B. Team interactions in specialized palliative care teams: A qualitative study. Journal of Palliative Medicine. 2013; 16(9):1062-1069
37 38 39	121.	Klinger CA, Howell D, Zakus D, Deber RB. Barriers and facilitators to care for the terminally ill: A cross-country case comparison study of Canada, England, Germany, and the United States. Palliative Medicine. 2014; 28(2):111-120
40 41 42 43 44	122.	Knight G, Jordan C. All-Wales integrated care pathway project for care homes: Completing the audit cycle: Retrospective baseline audit findings of documented care during the last days of life of residents who died in care homes and the re-audit findings following implementation of the ICP. Journal of Integrated Care Pathways. 2007; 11(3):112-119

1 123. Koczywas M, Cristea M, Thomas J, McCarty C, Borneman T, Del Ferraro C et al. 2 Interdisciplinary palliative care intervention in metastatic non-small-cell lung cancer. Clinical Lung Cancer. 2013; 14(6):736-744 3 4 124. Lamba S, Nagurka R, Zielinski A, Scott SR. Palliative care provision in the emergency department: Barriers reported by emergency physicians. Journal of 5 Palliative Medicine. 2013; 16(2):143-147 6 7 125. Lamont T, Richardson A. Better endings: A review of end-of-life services. Nursing 8 Times. 2016; 112(12):16-18 9 126. Leclerc BS, Blanchard L, Cantinotti M, Couturier Y, Gervais D, Lessard S et al. The effectiveness of interdisciplinary teams in end-of-life palliative care: A systematic 10 review of comparative studies. Journal of Palliative Care. 2014; 30(1):44-54 11 127. Levesque RF. The PACE (Program of All-Inclusive Care for the Elderly) model--12 13 success in cooperation. Caring. 1993; 12(10):62-66 14 128. Lingard L, Espin S, Evans C, Hawryluck L. The rules of the game: Interprofessional 15 collaboration on the intensive care unit team. Critical Care. 2004; 8(6):R403-408 Llobera J, Sanso N, Ruiz A, Llagostera M, Serratusell E, Serrano C et al. 16 129. 17 Strengthening primary health care teams with palliative care leaders: protocol for a cluster randomized clinical trial. BMC Palliative Care. 2017; 17(1):4 18 19 130. Lloyd-Williams M, Rashid A. An analysis of calls to an out-of-hours palliative care 20 advice line. Public Health. 2003; 117(2):125-127 21 Long MJ, Marshall BS, Kurowski S. The effect of case management and type of case 131. 22 manager on service use and costs during the last month of life: results of a 23 randomized trial. Abstract Book/Association for Health Services Research. 1997; 24 14:153-154 25 132. Lu CY, Shen WC, Kao CY, Wang HM, Tang SC, Chin TL et al. Impact of palliative 26 care consultation service on terminally ill cancer patients: A 9-year observational 27 cohort study in Taiwan. Medicine. 2016; 95(10):e2981 Luckett T, Chenoweth L, Phillips J, Brooks D, Cook J, Mitchell G et al. A facilitated 28 133. 29 approach to family case conferencing for people with advanced dementia living in 30 nursing homes: Perceptions of palliative care planning coordinators and other health professionals in the ideal study. International Psychogeriatrics. 2017; 29(10):1713-31 32 1722 33 134. Luckett T, Phillips J, Agar M, Verdun C, Green A, Davidson PM. Elements of effective palliative care models : a rapid review. BMC Health Services Research. 2014; 14:136 34 MacDonald LD, Addington-Hall JM, Anderson HR. Acceptability and perceived 35 135. 36 effectiveness of a district co-ordinating service for terminal care: Implications for guality assurance. Journal of Advanced Nursing. 1994; 20(2):337-343 37 MacMahon DG. Parkinson's disease nurse specialists: an important role in disease 38 136. 39 management. Neurology. 1999; 52(7 Suppl 3):S21-25 40 137. MacNeil Vroomen JL, Boorsma M, Bosmans JE, Frijters DH, Nijpels G, van Hout HP. Is it time for a change? A cost-effectiveness analysis comparing a multidisciplinary 41 42 integrated care model for residential homes to usual care. PloS One. 2012; 43 7(5):e37444

1 138. Madden KA, Waldo M, Cleeter D. The specialized role of the RN in the Program of 2 All-inclusive Care for the Elderly (PACE) interdisciplinary care team. Geriatric Nursing. 2014; 35(3):199-204 3 4 139. Maeyama E, Kawa M, Miyashita M, Ozawa T, Futami N, Nakagami Y et al. Multiprofessional team approach in palliative care units in Japan. Supportive Care in 5 Cancer. 2003; 11(8):509-515 6 7 140. Mahmood-Yousuf K, Munday D, King N, Dale J. Interprofessional relationships and 8 communication in primary palliative care: Impact of the Gold Standards Framework. British Journal of General Practice. 2008; 58(549):256-263 9 10 141. Main J. The development of an Integrated Care Pathway for all patients with advanced life-limiting illness: The Supportive Care Pathway. Journal of Nursing 11 12 Management. 2006; 14(7):521-528 Marie Curie Cancer Care. Committed to carers : supporting carers of people at the 13 142. 14 end of life. 2012. Available from: 15 http://www.mariecurie.org.uk/Documents/HEALTHCARE-PROFESSIONALS/commissioning-services/committed-to-care-Mar-12.pdf 16 Marsh CJ, Boult M, Wang JX, Maddern GJ, Roder DM, Kollias J. National breast 17 143. 18 cancer audit: The use of multidisciplinary care teams by breast surgeons in Australia and New Zealand. Medical Journal of Australia. 2008; 188(7):385-386 19 20 144. Martin JS, Ummenhofer W, Manser T, Spirig R. Interprofessional collaboration among 21 nurses and physicians: Making a difference in patient outcome. Swiss Medical 22 Weekly. 2010; 140:w13062 23 145. Martoni AA, Melotti B, Degli Esposti C, Mutri V, Lelli G, Ansaloni S et al. Impact of 24 intervention aimed at improving the integration of oncology units and local palliative 25 care services: results of the multicentre prospective sequential MIRTO study. Esmo 26 Open. 2017; 2(1):e000116 27 146. McIllmurray MB, Cummings M, Hopkins E, McCann C. Cancer support nurses: a co-28 ordinating role in cancer care. European Journal of Cancer Care. 1998; 7(2):125-128 29 147. Meier DE, Beresford L. Palliative care in long-term care: How can hospital teams 30 interface? Journal of Palliative Medicine. 2010; 13(2):111-115 31 148. Meier DE, Thar W, Jordan A, Goldhirsch SL, Siu A, Morrison RS. Integrating case management and palliative care. Journal of Palliative Medicine. 2004; 7(1):119-134 32 33 149. Melin AL. A randomized trial of multidisciplinary in-home care for frail elderly patients awaiting hospital discharge. Aging. 1995; 7(3):247-250 34 Mellor F, Foley T, Connolly M, Mercer V, Spanswick M. Role of a clinical facilitator in 35 150. 36 introducing an integrated care pathway for the care of the dying. International Journal of Palliative Nursing. 2004; 10(10):497-501 37 151. Miller JJ, Frost MH, Rummans TA, Huschka M, Atherton P, Brown P et al. Role of a 38 39 medical social worker in improving quality of life for patients with advanced cancer with a structured multidisciplinary intervention. Journal of Psychosocial Oncology. 40 41 2007; 25(4):105-119 42 152. Minetti A. Working together. An interdisciplinary approach to dying patients in a 43 palliative care unit. Journal of Medical Ethics. 2011; 37(12):715-718

1 Mitchell GK, Senior HE, Bibo MP, Makoni B, Young SN, Rosenberg JP et al. 153. Evaluation of a pilot of nurse practitioner led, GP supported rural palliative care 2 provision. BMC Palliative Care. 2016; 15(1):93 3 Mitton C, O'Neil D, Simpson L, Hoppins Y, Harcus S. Nurse-Physician Collaborative 4 154. Partnership: a rural model for the chronically ill. Canadian Journal of Rural Medicine. 5 2007; 12(4):208-216 6 7 155. Modrcin M, Rapp CA, Poertner J. The evaluation of case management services with 8 the chronically mentally ill. Evaluation and Program Planning. 1988; 11(4):307-314 9 156. Morita T, Fujimoto K, Tei Y. Palliative care team: The first year audit in Japan. Journal of Pain and Symptom Management. 2005; 29(5):458-465 10 11 157. Morrison RS, Dietrich J, Ladwig S, Quill T, Sacco J, Tangeman J et al. Palliative care consultation teams cut hospital costs for Medicaid beneficiaries. Health Affairs. 2011; 12 13 30(3):454-463 14 158. Mullen MM, Divine LM, Porcelli BP, Wilkinson-Ryan I, Dans MC, Powell MA et al. The 15 effect of a multidisciplinary palliative care initiative on end of life care in gynecologic oncology patients. Gynecologic Oncology. 2017; 04:04 16 17 159. Munday D, Mahmood K, Dale J, King N. Facilitating good process in primary palliative care: Does the Gold Standards Framework enable quality performance? Family 18 Practice. 2007; 24(5):486-494 19 20 160. Murphy A, Siebert K, Owens D, Doorenbos A. Health care utilization by patients is 21 managed by a primary palliative Whose Care Care Clinic. Journal of Hospice and Palliative Nursing. 2013; 15(7):372-381 22 23 161. Nagaviroj K, Anothaisintawee T. A study of the association between multidisciplinary home care and home death among Thai palliative care patients. American Journal of 24 25 Hospice & Palliative Medicine. 2017; 34(5):397-403 26 162. National Institute for Health and Care Excellence. Developing NICE guidelines: the manual. London. National Institute for Health and Care Excellence, 2014. Available 27 28 from: 29 http://www.nice.org.uk/article/PMG20/chapter/1%20Introduction%20and%20overview 30 Neergaard MA, Vedsted P, Olesen F, Sokolowski I, Jensen AB. Associations 163. 31 between home death and GP involvement in palliative cancer care. British Journal of 32 General Practice. 2009; 59(566):671-677 33 164. Nelson C, Chand P, Sortais J, Oloimooja J, Rembert G. Inpatient palliative care consults and the probability of hospital readmission. Permanente Journal. 2011; 34 35 15(2):48-51 36 165. Nelson JE, Bassett R, Boss RD, Brasel KJ, Campbell ML, Cortez TB et al. Models for structuring a clinical initiative to enhance palliative care in the intensive care unit: A 37 report from the IPAL-ICU Project (Improving Palliative Care in the ICU). Critical Care 38 39 Medicine. 2010; 38(9):1765-1772 40 166. Noome M, Dijkstra BM, Leeuwen E, Vloet LCM. Effectiveness of supporting intensive 41 care units on implementing the guideline 'End-of-life care in the intensive care unit, 42 nursing care': a cluster randomized controlled trial. Journal of Advanced Nursing. 2017; 73(6):1339-1354 43 44 167. O'Connor M, Palfreyman S, Le B, Lau R. Establishing a nurse practitioner model to enhance continuity between palliative care settings. International Journal of Palliative 45 46 Nursing. 2016; 22(12):581-585

2

3

4 5

6

7

8

9

10

11

12

13

14

15

16

17

18

19

20

21

22

23

24 25

26

27

28

29

30

31

32

33

34

35

36

37

- 168. O'Mahony S, Coyle N, Payne R. Multidisciplinary care of the terminally ill patient. Surgical Clinics of North America. 2000; 80(2):729-745, xi
 - O'Neill WM, O'Connor PO, Latimer EJ. Hospital palliative care services: Three models in three countries. Journal of Pain and Symptom Management. 1992; 7(7):406-413
- 170. Ogelby M, Goldstein RD. Interdisciplinary Care: Using your team. Pediatric Clinics of North America. 2014; 61(4):823-834
- 171. Oliver D. The development of an interdisciplinary outpatient clinic in specialist palliative care. International Journal of Palliative Nursing. 2004; 10(9):446-448
- 172. Organisation for Economic Co-operation and Development (OECD). Purchasing power parities (PPP). 2017. Available from: http://www.oecd.org/std/ppp Last accessed: 25/08/2017.
- 173. Owens D, Eby K, Burson S, Green M, McGoodwin W, Isaac M. Primary palliative care clinic pilot project demonstrates benefits of a nurse practitioner-directed clinic providing primary and palliative care. Journal of the American Academy of Nurse Practitioners. 2012; 24(1):52-58
- 174. Ozcelik H, Fadiloglu C, Karabulut B, Uyar M. Examining the effect of the case management model on patient results in the palliative care of patients with cancer. American Journal of Hospice & Palliative Medicine. 2014; 31(6):655-664
- Parker Oliver D, Wittenberg-Lyles EM, Day M. Variances in perceptions of interdisciplinary collaboration by hospice staff. Journal of Palliative Care. 2006; 22(4):275-280
 - 176. Parsons M, Senior H, Kerse N, Chen Mh, Jacobs S, Vanderhoorn S et al. Should care managers for older adults be located in primary care? A randomized controlled trial. Journal of the American Geriatrics Society. 2012; 60(1):86-92
- 177. Pawlowska I, Pawlowski L, Lichodziejewska-Niemierko M. The role of a pharmacist in a hospice: A nationwide survey among hospice directors, pharmacists and physicians. European Journal of Hospital Pharmacy. 2016; 23(2):106-112
- 178. Pesut B, Duggleby W, Warner G, Fassbender K, Antifeau E, Hooper B et al. Volunteer navigation partnerships: Piloting a compassionate community approach to early palliative care. BMC Palliative Care. 2017; 17(1):2
- Pesut B, Hooper B, Jacobsen M, Nielsen B, Falk M, BP OC. Nurse-led navigation to provide early palliative care in rural areas: a pilot study. BMC Palliative Care. 2017; 16(1):37
- 180. Pinelle D, Gutwin C. Supporting collaboration in multidisciplinary home care teams. Proceedings of the AMIA Symposium. 2002:617-621
- 181. Porter-Williamson K, Parker M, Babbott S, Steffen P, Stites S. A model to improve value: the interdisciplinary palliative care services agreement. Journal of Palliative Medicine. 2009; 12(7):609-615
- 40 182. Powazki RD, Walsh D, Shrotriya S. A prospective study of the clinical content of
 41 palliative medicine interdisciplinary team meetings. American Journal of Hospice &
 42 Palliative Medicine. 2015; 32(8):789-796
- Radwany S, Mason H, Clarke JS, Clough L, Sims L, Albanese T. Optimizing the
 success of a palliative care consult service: How to average over 110 consults per
 month. Journal of Pain and Symptom Management. 2009; 37(5):873-883

- 184. Randstrom KB, Wengler Y, Asplund K, Svedlund M. Working with 'hands-off' support: A qualitative study of multidisciplinary teams' experiences of home rehabilitation for older people. International Journal of Older People Nursing. 2014; 9(1):25-33
 - 185. Reese DJ, Sontag MA. Successful interprofessional collaboration on the hospice team. Health and Social Work. 2001; 26(3):167-175
- 186. Riolfi M, Buja A, Zanardo C, Marangon CF, Manno P. Effectiveness of palliative home-care services in reducing hospital admissions and determinants of hospitalization for terminally ill patients followed up by a palliative home-care team: A retrospective cohort study. Palliative Medicine. 2014; 28(5):403-411
- 187. Rock W. Interdisciplinary teamwork in palliative care and hospice settings. The American journal of hospice & palliative care. 2003; 20(5):331-333
 - 188. Ruiz-Iniguez R, Bravo Sobrino N, Pena Ibanez F, Navarro Siguero N, Seco Martinez A, Carralero Montero A. Nursing intervention on quality of life in people with homebased palliative care: a systematic review. Medicina Paliativa. 2017; 24(2):72-82
- 189. Sahlen KG, Boman K, Brannstrom M. A cost-effectiveness study of person-centered integrated heart failure and palliative home care: Based on a randomized controlled trial. Palliative Medicine. 2016; 30(3):296-302
- 190. Schoch M, Bennett P, Fiolet R, Kent B, Au C. Renal access coordinators' impact on haemodialysis patient outcomes and associated service delivery: A systematic review. JBI Library of Systematic Reviews. 2012; 10(Suppl 56):S227-S238
 - 191. Schrader SL, Horner A, Eidsness L, Young S, Wright C, Robinson M. A team approach in palliative care: enhancing outcomes. South Dakota Journal of Medicine. 2002; 55(7):269-278
 - 192. Seamark D, Blake S, Brearley S. Dying at home : a qualitative study of family carers' views of support provided by GPs community staff. British Journal of General Practice. 2014; 64(629):633-634
 - 193. Seow H, Brazil K, Sussman J. Impact of community based, specialist palliative care teams on hospitalisations and emergency department visits late in life and hospital deaths. BMJ. 2014; 348:g3496
 - 194. Shafer JW. Interdisciplinary consultation service: a team approach to counseling hospitalized and terminally ill patients. Bulletin American Protestant Hospital Association. 1977; 41(2):42-46
 - 195. Shah S, Marcinkoski R. Who cares for the dying? Using a consultant pharmacist to implement a call back program for palliative patients. Canadian Pharmaceutical Journal. 2002; 135(3):23-25
- 196. Shannon K, Van Reenen C. PACE (Program of All-Inclusive Care for the Elderly): Innovative care for the frail elderly. Comprehensive services enable most participants to remain at home. Health Progress. 1998; 79(5):41-45
- 39 197. Shelby-James TM, Butow P, Davison G, Currow DC. Case conferences in palliative
 40 care a substudy of a cluster randomised controlled trial. Australian Family Physician.
 41 2012; 41(8):608-612
- 42198.Sheppherd S, Iliffe S. The effectiveness of hospital at home compared with in-patient43hospital care: A systemic review. Journal of Public Health Medicine. 1998; 20(3):344-44350

- 199. Sherr VT, Goffi MT. On-site geropsychiatric services to guests of residential homes. Journal of the American Geriatrics Society. 1977; 25(6):269-272
 - 200. Sherry D. Reinventing home care: the transdisciplinary team. Home Healthcare Nurse. 1994; 12(5):9
 - 201. Shipman C, Addington-Hall J, Thompson M, Pearce A, Barclay S, Cox I et al. Building bridges in palliative care: Evaluating a GP Facilitator programme. Palliative Medicine. 2003; 17(7):621-627
- 202. Silbermann M, Pitsillides B, Al-Alfi N, Omran S, Al-Jabri K, Elshamy K et al. Multidisciplinary care team for cancer patients and its implementation in several Middle Eastern countries. Annals of Oncology. 2013; 24(suppl 7):vii41-vii47
 - 203. Siouta N, Van Beek K, van der Eerden ME, Preston N, Hasselaar JG, Hughes S et al. Integrated palliative care in Europe: a qualitative systematic literature review of empirically-tested models in cancer and chronic disease. BMC Palliative Care. 2016; 15:56
- 204. Skilbeck JK, Payne SA, Ingleton MC, Nolan M, Carey I, Hanson A. An exploration of family carers' experience of respite services in one specialist palliative care unit. Palliative Medicine. 2005; 19(8):610-618
- 205. Smeenk FWJM. Effectiveness of home care programmes for patients with incurable cancer on their quality of life and time spent in hospital : Systematic review. BMJ. 1998; 316(7149):1939-1944
 - 206. Smith AP. Case management: key to access, quality, and financial success. Nursing Economics. 2003; 21(5):237-240, 244
 - 207. Smith M, Yuen K. Palliative care in the home. The GP/home hospice team. Australian Family Physician. 1994; 23(7):1260-1265
 - Sommers LS, Marton KI, Barbaccia JC, Randolph J. Physician, nurse, and social worker collaboration in primary care for chronically ill seniors. Archives of Internal Medicine. 2000; 160(12):1825-1833
 - 209. Soukop M, Robinson A, Soukop D, Ingham-Clark CL, Kelly MJ. Results of a survey of the role of multidisciplinary team coordinators for colorectal cancer in England and Wales. Colorectal Disease. 2007; 9(2):146-150
 - 210. Stewart F, Goddard CSRHS. Advanced care planning in care homes for older people
 : a qualitative study of the views of care staff and families. Age and Ageing. 2011;
 40(4):330-335
 - 211. Stranges PM, Marshall VD, Walker PC, Hall KE, Griffith DK, Remington T. A multidisciplinary intervention for reducing readmissions among older adults in a patient-centered medical home. American Journal of Managed Care. 2015; 21(2):106-113
 - 212. Street A, Blackford J. Communication issues for the interdisciplinary community palliative care team. Journal of Clinical Nursing. 2001; 10(5):643-650
- 213. Strohscheer I, Verebes J, Samonigg H. Implementation of a palliative care team in an Austrian university hospital. Supportive Care in Cancer. 2006; 14(8):795-801
- 42 214. Strong S, Blencowe NS, Fox T, Reid C, Crosby T, Ford HER et al. The role of multi43 disciplinary teams in decision-making for patients with recurrent malignant disease.
 44 Palliative Medicine. 2012; 26(7):954-958

215. Sun V, Grant M, Koczywas M, Freeman B, Zachariah F, Fujinami R et al. 1 2 Effectiveness of an interdisciplinary palliative care intervention for family caregivers in lung cancer. Cancer. 2015; 121(20):3737-3745 3 Tan LH, Delaney A. Medical emergency teams and end-of-life care: a systematic 4 216. review. Critical Care and Resuscitation. 2014; 16(1):62-68 5 6 217. Tan WS, Lee A, Yang SY, Chan S, Wu HY, Ng CW et al. Integrating palliative care 7 across settings: A retrospective cohort study of a hospice home care programme for cancer patients. Palliative Medicine. 2016; 30(7):634-641 8 9 218. Taylor Jr DH, Bull J, Zhong X, Samsa G, Abernethy AP. The effect of palliative care on patient functioning. Journal of Palliative Medicine. 2013; 16(10):1227-1231 10 11 219. Temkin-Greener H, Ladwig S, Ye Z, Norton SA, Mukamel DB. Improving palliative care through teamwork (IMPACTT) in nursing homes: Study design and baseline 12 13 findings. Contemporary Clinical Trials. 2017; 56:1-8 14 220. Teno JM. Family perspectives on end-of-life care at the last place of care. JAMA. 15 2004; 291(1):88-93 16 221. Terashita-Tan S. Striving for wholeness and transdisciplinary teamwork at a pacific 17 basin's pain and palliative care department. Omega. 2013; 67(1-2):207-212 The National Council for Palliative Care. Dying out-of-hours : 24/7 care at the end of 18 222. 19 life : conference report. 2011. Available from: http://www.macmillan.org.uk/Documents/GetInvolved/Campaigns/Campaigns/Dyingo 20 21 utofhours.pdf 22 223. Thomas K, Rowlands MS, Wilson JA. PA18 Heart of gold. integrating cross boundary 23 care across different sectors with patients at the heart of care - a population-based public health perspective. BMJ Supportive & Palliative Care. 2015; 5 (Suppl. 1):A25 24 Valgus J, Jarr S, Schwartz R, Rice M, Bernard SA. Pharmacist-led, interdisciplinary 25 224. 26 model for delivery of supportive care in the ambulatory cancer clinic setting. Journal of Oncology Practice. 2010; 6(6):e1-e4 27 van de Mortel TF, Marr K, Burmeister E, Koppe H, Ahern C, Walsh R et al. Reducing 28 225. 29 avoidable admissions in rural community palliative care: a pilot study of care coordination by General Practice registrars. Australian Journal of Rural Health. 2017; 30 31 25(3):141-147 32 226. van der Plas AG, Hagens M, Pasman HR, Schweitzer B, Duijsters M, Onwuteaka-Philipsen BD. PaTz groups for primary palliative care: Reinventing cooperation 33 34 between general practitioners and district nurses in palliative care: an evaluation 35 study combining data from focus groups and a questionnaire. BMC Family Practice. 36 2014; 15:14 37 227. van der Plas AGM, Francke AL, Vissers KC, Jansen WJJ, Deliens L, Onwuteaka-38 Philipsen BD. Case management in primary palliative care is associated more strongly with organisational than with patient characteristics: Results from a cross-39 40 sectional prospective study. BMC Palliative Care. 2015; 02 41 228. van der Plas AGM, Onwuteaka-Philipsen BD, Vissers KC, Deliens L, Jansen WJJ, Francke AL. Appraisal of cooperation with a palliative care case manager by general 42 43 practitioners and community nurses: A cross-sectional questionnaire study. Journal of 44 Advanced Nursing. 2016; 72(1):147-157 45 229. Van Der Plas AGM, Vissers KC, Francke AL, Donker GA, Jansen WJJ, Deliens L et 46 al. Involvement of a case manager in palliative care reduces hospitalisations at the

1 end of life in cancer patients; a mortality follow- back study in primary care. PloS One. 2 2015; 10(7):e0133197 3 230. Vanbutsele G, Van Belle S, De Laat M, Surmont V, Geboes K, Eecloo K et al. The systematic early integration of palliative care into multidisciplinary oncology care in 4 the hospital setting (IPAC), a randomized controlled trial: The study protocol. BMC 5 Health Services Research. 2015; 15:554 6 7 231. Ventafridda V. Providing continuity of care for cancer patients. Journal of 8 Psychosocial Oncology. 1990; 8(2-3):3-10 9 232. Villarreal D, Restrepo MI, Healy J, Howard B, Tidwell J, Ross J et al. A model for increasing palliative care in the intensive care unit: Enhancing interprofessional 10 consultation rates and communication. Journal of Pain and Symptom Management. 11 12 2011; 42(5):676-679 13 233. Walling AM, D'Ambruoso SF, Malin JL, Hurvitz S, Zisser A, Coscarelli A et al. Effect 14 and efficiency of an embedded palliative care nurse practitioner in an oncology clinic. 15 Journal of Oncology Practice. 2017; 13(9):e792-e799 234. Walshe C, Caress A, Chew-Graham C, Todd C. Implementation and impact of the 16 Gold Standards Framework in community palliative care: A qualitative study of three 17 18 primary care trusts. Palliative Medicine. 2008; 22(6):736-743 19 Weng TC, Yang YC, Chen PJ, Kuo WF, Wang WL, Ke YT et al. Implementing a novel 235. 20 model for hospice and palliative care in the emergency department. Medicine. 2017; 21 96(19):e6943 22 236. Wiebe LA, Von Roenn JH. Working with a palliative care team. Cancer Journal. 2010; 23 16(5):488-492 24 Wierzchowiecki M, Poprawski K, Nowicka A, Kandziora M, Piatkowska A, Jankowiak 237. 25 M et al. A new programme of multidisciplinary care for patients with heart failure in 26 Pozna?: One-year follow-up. Kardiologia Polska. 2006; 64(10):1063-1070; discussion 1071-1062 27 28 238. Wilks JA, Liebig C, Tasleem SH, Haderxhanaj K, Lee L, Farrow B et al. Rectal cancer 29 patients benefit from implementation of a dedicated colorectal cancer center in a 30 Veterans Affairs Medical Center. American Journal of Surgery. 2009; 198(1):100-104 31 239. Willingham N. Developing an end-of-life program for long term care residents. Joint 32 Commission Journal on Quality & Patient Safety. 2005; 31(6):328-329 33 240. Wittenberg-Lyles E, Parker Oliver D, Demiris G, Baldwin P. The active intervention in hospice interdisciplinary team meetings: Exploring family caregiver and hospice team 34 35 communication. Journal of Computer-Mediated Communication. 2010; 15(3):465-481 36 241. Wootton R, Gramotnev H, Hailey D. Telephone-supported care coordination in an Australian veterans population: A randomized controlled trial. Journal of Telemedicine 37 38 and Telecare. 2010; 16(2):57-62 39 242. Yamada M, Hagihara A, Nobutomo K. Family caregivers and care manager support 40 under long-term care insurance in rural Japan. Psychology, Health & Medicine. 2009; 41 14(1):73-85 243. Yuen KJ, Behrndt MM, Jacklyn C, Mitchell GK. Palliative care at home: General 42 43 practitioners working with palliative care teams. Medical Journal of Australia. 2003; 179(Suppl 6):S38-40 44

- 244. Zimmer JG, Groth-Juncker A, McCusker J. A randomized controlled study of a home health care team. American Journal of Public Health. 1985; 75(2):134-141
 - 245. Zimmermann C. Effectiveness of specialized palliative care : a systematic review. JAMA. 2008; 299(14):1698-1709

1

2

5

Appendices

Appendix A: Review protocols

Table 15: Review protocol for what is the best composition of a multiprofessional teamto facilitate the continuity and coordination of care for people who are intheir last year of life?

6 Question number: 4

Relevant section of Scope: Service delivery models for end of life care, including both acute, community and third sector settings covering:

- types of services (supportive and palliative care) provided by generalists and
 specialists during the course of the last year of life,
- who delivers the services and how, multidisciplinary team composition,
- 12 timing and review of service provision,
- 13 location of services, for example, place of care,
 - out of hours, weekend and 24/7 availability of services.
 - Field names are based on PRISMA-P.]
- 16

14

15

1

2

3

4 5

7

8

ID	Field	Content
I	Review question	What is the best composition of a multiprofessional team to facilitate the continuity and coordination of care for people who are in their last year of life?
II	Type of review question	Intervention review. A review of health economic evidence related to the same review question was conducted in parallel with this review. For details see the health economic review protocol for this NICE guideline.
III	Objective of the review	To identify the most clinically and cost-effective MPT composition to facilitate the continuity and coordination of care for people who are in their last year of life
IV	Eligibility criteria – population / disease / condition / issue / domain	Adults (aged over 18 or over) with progressive life-limiting conditions thought to be entering the last year of life.
V	Eligibility criteria – intervention(s) / exposure(s) / prognostic factor(s)	Multiprofessional team service
VI	Eligibility criteria – comparator(s) / control or reference (gold) standard	 To each other (different MPT composition) Other service (not based on multiprofessional team) Usual care
VII	Outcomes and prioritisation	 CRITICAL Quality of life (Continuous) Preferred and actual place of death (Dichotomous) Preferred and actual place of care (Dichotomous)

© NICE 2017. All rights reserved. Subject to Notice of rights.

		 IMPORTANT Length of survival (Continuous) Length of stay (Continuous) Hospitalisation (Dichotomous) Number of hospital visits (Dichotomous) Number of visits to accident and emergency (Dichotomous) Number of unscheduled admissions (Dichotomous) Use of community services (Dichotomous) Avoidable/inappropriate admissions to ICU (Dichotomous) Use of community services (Dichotomous) Ise of community services (Dichotomous) Staff satisfaction (Continuous) Patient/carer reported outcomes (satisfaction) (Continuous)
VIII	Eligibility criteria – study design	 Systematic reviews RCTs Non-randomised comparative studies, including before and after studies
IX	Other inclusion exclusion criteria	 Children and young people (17 years or younger) in their last year of life Studies will only be included if they reported one of more of the outcomes listed above Descriptive (non-comparative) studies will be excluded
X	Proposed sensitivity / subgroup analysis, or meta-regression	 Subgroup analyses if there is no heterogeneity: Younger adults (aged 18-25) Frail elderly People with dementia People with hearing loss People with advanced heart and lung disease People in prisons Socioeconomic inequalities (people from lower income brackets) Homeless people/vulnerably housed Travellers People with disabilities People with disabilities People with mental health problems Migrant workers LGBT People in whom life-prolonging therapies are still an active option
XI	Selection process – duplicate screening / selection / analysis	 Quality assurance will be undertaken by a senior research fellow prior to completion. Review strategy/other analysis: Information on identification tools used as part of a service will be extracted. Due to the expected complexity of the service models implemented in the studies, studies will be reported separately if necessary. In such case, studies on the populations included

		in the subgroup list will be highlighted to the Committee and will be considered when making the recommendations
	Data management (software)	 Pairwise meta-analyses were performed using Cochrane Review Manager (RevMan5). GRADEpro was used to assess the quality of evidence for each outcome. Endnote was used for: Bibliography, citations, sifting and reference management Evibase was used for Data extraction and quality assessment / critical appraisal
	nformation sources – databases and dates	Clinical search databases to be used: Medline, Embase, Cochrane Library, Current Nursing and Allied Health Literature (CINAHL), PsycINFO, Healthcare Management Information Consortium (HMIC), Social Policy and Practice (SSP), Applied Social Sciences Index and Abstracts (ASSIA) Date: All years Health economics search databases to be used: Medline, Embase, NHSEED, HTA Date: Medline, Embase from 2014 NHSEED, HTA – All years Language: Restrict to English only
XIV Id	dentify if an update	Not applicable.
XV A	Author contacts	https://www.nice.org.uk/guidance/indevelopment/gid-cgwave0799
	Highlight if amendment o previous protocol	For details please see section 4.5 of Developing NICE guidelines: the manual.
	Search strategy – for one database	For details please see Appendix B
XVIII C	Data collection process - forms / duplicate	A standardised evidence table format will be used, and published as Appendix D of the evidence report.
v	Data items – define all variables to be collected	For details please see evidence tables in Appendix D (clinical evidence tables) or H (health economic evidence tables).
b	Methods for assessing bias at outcome / study evel	Standard study checklists were used to critically appraise individual studies. For details please see section 6.2 of Developing NICE guidelines: the manual The risk of bias across all available evidence was evaluated for each outcome using an adaptation of the 'Grading of Recommendations Assessment, Development and Evaluation (GRADE) toolbox' developed by the international GRADE working group http://www.gradeworkinggroup.org/ [Please document any deviations/alternative approach when GRADE isn't used or if a modified GRADE approach has been used for non-intervention or non-comparative studies.]
		used for non-intervention of non-comparative studies.]

© NICE 2017. All rights reserved. Subject to Notice of rights.

XXIIMethods for quantitative analysis - combining studies and exploring (in)consistencyFor details please see the separate Methods report for this guideline.XXIIIMeta-bias assessment - publication bias, selective reporting biasFor details please see section 6.2 of Developing NICE guidelines: the manual.XXIVConfidence in cumulative evidenceFor details please see sections 6.4 and 9.1 of Developing NICE guidelines: the manual.XXVRationale / context - what is knownFor details please see the introduction to the evidence review.XXVIDescribe contributions of authors and guarantorA multi-disciplinary committee [https://www.nice.org.uk/guidance/indevelopment/gid- guave0799] developed the evidence review. The committee was convened by the National Guideline Centre (NGC) and chaired by Mark Thomas in line with section 3 of Developing NICE guidelines: the manual.XXVIISources of funding / supportNGC is funded by NICE and hosted by the Royal College of Physicians.XXVIIIName of sponsorNGC is funded by NICE and hosted by the Royal College of Physicians.XXIXRoles of sponsorNICE funds NGC to develop guidelines for those working in the NHS, public health and social care in England.XXXIIPROSPERO registration numberNot registered			
- publication bias, selective reporting biasthe manual.XXIVConfidence in cumulative evidenceFor details please see sections 6.4 and 9.1 of Developing NICE guidelines: the manual.XXVRationale / context - what is knownFor details please see the introduction to the evidence review.XXVRationale / context - what is knownFor details please see the introduction to the evidence review.XXVIDescribe contributions of authors and guarantorA multi-disciplinary committee (https://www.nice.org.uk/guidance/indevelopment/gid- cgwave0799] developed the evidence review. The committee was convened by the National Guideline Centre (NGC) and chaired by Mark Thomas in line with section 3 of Developing NICE guidelines: the manual.XXVIISources of funding / supportNGC undertook systematic literature searches, appraised the evidence, conducted meta-analysis and cost- effectiveness analysis where appropriate, and drafted the evidence review in collaboration with the committee. For details please see Developing NICE guidelines: the manual.XXVIISources of funding / supportNGC is funded by NICE and hosted by the Royal College of Physicians.XXIXRoles of sponsorNICE funds NGC to develop guidelines for those working in the NHS, public health and social care in England.XXXPROSPERONot registered	XXII	quantitative analysis – combining studies and exploring	
XXVRationale / context – what is knownFor details please see the introduction to the evidence review.XXVRationale / context – what is knownFor details please see the introduction to the evidence review.XXVIDescribe contributions of authors and guarantorA multi-disciplinary committee [https://www.nice.org.uk/guidance/indevelopment/gid- cgwave0799] developed the evidence review. The committee was convened by the National Guideline Centre (NGC) and chaired by Mark Thomas in line with section 3 of Developing NICE guidelines: the manual.XXVIISources of funding / supportStaff from NGC undertook systematic literature searches, appraised the evidence, conducted meta-analysis and cost- effectiveness analysis where appropriate, and drafted the evidence review in collaboration with the committee. For details please see Developing NICE guidelines: the manual.XXVIISources of funding / supportNGC is funded by NICE and hosted by the Royal College of Physicians.XXVIIIName of sponsorNGC is funded by NICE and hosted by the Royal College of Physicians.XXIXRoles of sponsorNICE funds NGC to develop guidelines for those working in the NHS, public health and social care in England.XXXPROSPERONot registered	XXIII	 publication bias, 	
what is knownXXVIDescribe contributions of authors and guarantorA multi-disciplinary committee [https://www.nice.org.uk/guidance/indevelopment/gid- cgwave0799] developed the evidence review. The committee was convened by the National Guideline Centre (NGC) and chaired by Mark Thomas in line with section 3 of Developing NICE guidelines: the manual. Staff from NGC undertook systematic literature searches, appraised the evidence, conducted meta-analysis and cost- effectiveness analysis where appropriate, and drafted the evidence review in collaboration with the committee. For details please see Developing NICE guidelines: the manual.XXVIISources of funding / supportNGC is funded by NICE and hosted by the Royal College of Physicians.XXVIIIName of sponsorNGC is funded by NICE and hosted by the Royal College of Physicians.XXIXRoles of sponsorNICE funds NGC to develop guidelines for those working in the NHS, public health and social care in England.XXXPROSPERONot registered	XXIV		
of authors and guarantor[https://www.nice.org.uk/guidance/indevelopment/gid- cgwave0799] developed the evidence review. The committee was convened by the National Guideline Centre (NGC) and chaired by Mark Thomas in line with section 3 of Developing NICE guidelines: the manual.Xthe manual.Staff from NGC undertook systematic literature searches, appraised the evidence, conducted meta-analysis and cost- effectiveness analysis where appropriate, and drafted the evidence review in collaboration with the committee. For details please see Developing NICE guidelines: the manual.XXVIISources of funding / supportNGC is funded by NICE and hosted by the Royal College of Physicians.XXVIIIName of sponsorNICE funded by NICE and hosted by the Royal College of Physicians.XXIXRoles of sponsorNICE fundes NGC to develop guidelines for those working in the NHS, public health and social care in England.XXXPROSPERONot registered	XXV		For details please see the introduction to the evidence review.
supportPhysicians.XXVIIIName of sponsorNGC is funded by NICE and hosted by the Royal College of Physicians.XXIXRoles of sponsorNICE funds NGC to develop guidelines for those working in the NHS, public health and social care in England.XXXPROSPERONot registered	XXVI	of authors and	[https://www.nice.org.uk/guidance/indevelopment/gid- cgwave0799] developed the evidence review. The committee was convened by the National Guideline Centre (NGC) and chaired by Mark Thomas in line with section 3 of Developing NICE guidelines: the manual. Staff from NGC undertook systematic literature searches, appraised the evidence, conducted meta-analysis and cost- effectiveness analysis where appropriate, and drafted the evidence review in collaboration with the committee. For details
XXIXRoles of sponsorNICE funds NGC to develop guidelines for those working in the NHS, public health and social care in England.XXXPROSPERONot registered	XXVII	6	, , , , ,
XXX PROSPERO NHS, public health and social care in England.	XXVIII	Name of sponsor	
	XXIX	Roles of sponsor	
	XXX		Not registered

2

Table 16: Health economic review protocol

Review question	All questions – health economic evidence
Objective s	To identify health economic studies relevant to any of the review questions.
Search criteria	 Populations, interventions and comparators must be as specified in the clinical review protocol above.
	 Studies must be of a relevant health economic study design (cost-utility analysis, cost-effectiveness analysis, cost-benefit analysis, cost-consequences analysis, comparative cost analysis).
	• Studies must not be a letter, editorial or commentary, or a review of health economic evaluations. (Recent reviews will be ordered although not reviewed. The bibliographies will be checked for relevant studies, which will then be ordered.)
	 Unpublished reports will not be considered unless submitted as part of a call for evidence.
	 Studies must be in English.
Search strategy	A health economic study search will be undertaken using population-specific terms and a health economic study filter – see Appendix G [in the Full guideline]
Review	Studies not meeting any of the search criteria above will be excluded. Studies

strategy published before 2007, abstract-only studies and studies from non-OECD countries or the USA will also be excluded.

Each remaining study will be assessed for applicability and methodological limitations using the NICE economic evaluation checklist which can be found in Appendix H of Developing NICE guidelines: the manual (2014).¹⁶²

Inclusion and exclusion criteria

- If a study is rated as both 'Directly applicable' and with 'Minor limitations' then it will be included in the guideline. A health economic evidence table will be completed and it will be included in the health economic evidence profile.
- If a study is rated as either 'Not applicable' or with 'Very serious limitations' then it will usually be excluded from the guideline. If it is excluded then a health economic evidence table will not be completed and it will not be included in the health economic evidence profile.
- If a study is rated as 'Partially applicable', with 'Potentially serious limitations' or both then there is discretion over whether it should be included.

Where there is discretion

The health economist will make a decision based on the relative applicability and quality of the available evidence for that question, in discussion with the guideline committee if required. The ultimate aim is to include health economic studies that are helpful for decision-making in the context of the guideline and the current NHS setting. If several studies are considered of sufficiently high applicability and methodological quality that they could all be included, then the health economist, in discussion with the committee if required, may decide to include only the most applicable studies and to selectively exclude the remaining studies. All studies excluded on the basis of applicability or methodological limitations will be listed with explanation as excluded health economic studies in Appendix M.

The health economist will be guided by the following hierarchies. *Setting:*

- UK NHS (most applicable).
- OECD countries with predominantly public health insurance systems (for example, France, Germany, Sweden).
- OECD countries with predominantly private health insurance systems (for example, Switzerland).
- Studies set in non-OECD countries or in the USA will be excluded before being assessed for applicability and methodological limitations.

Health economic study type:

- Cost-utility analysis (most applicable).
- Other type of full economic evaluation (cost-benefit analysis, cost-effectiveness analysis, cost-consequences analysis).
- Comparative cost analysis.
- Non-comparative cost analyses including cost-of-illness studies will be excluded before being assessed for applicability and methodological limitations.
- Year of analysis:
- The more recent the study, the more applicable it will be.
- Studies published in 2007 or later but that depend on unit costs and resource data entirely or predominantly from before 2007 will be rated as 'Not applicable'.
- Studies published before 2007 will be excluded before being assessed for applicability and methodological limitations.

Quality and relevance of effectiveness data used in the health economic analysis:

• The more closely the clinical effectiveness data used in the health economic analysis match with the outcomes of the studies included in the clinical review the more useful the analysis will be for decision-making in the guideline.

2

Appendix B: Literature search strategies

- The literature searches for this review are detailed below and complied with the methodology
 outlined in Developing NICE guidelines: the manual 2014, updated 2017
 https://www.nice.org.uk/guidance/pmg20/resources/developing-nice-guidelines-the-manual pdf-72286708700869
- 7 For more detailed information, please see the Methodology Review.

8 B.1 Clinical search literature search strategy

Searches for were constructed using a PICO framework where population (P) terms were
combined with Intervention (I) and in some cases Comparison (C) terms. Outcomes (O) are
rarely used in search strategies for interventions as these concepts may not be well
described in title, abstract or indexes and therefore difficult to retrieve. Search filters were
applied to the search where appropriate.

Database	Dates searched	Search filter used
Medline (Ovid)	1946 – 04 January 2019	Exclusions
Embase (Ovid)	1974 – 04 January 2019	Exclusions
The Cochrane Library (Wiley)	Cochrane Reviews to Issue 1 of 12, January 2019 CENTRAL to Issue 1 of 12, January 2019 DARE, and NHSEED to Issue 2 of 4 2015 HTA to Issue 4 of 4 2016	None
CINAHL, Current Nursing and Allied Health Literature (EBSCO)	Inception – 04 January 2019	Limiters - English Language; Exclude MEDLINE records; Publication Type: Clinical Trial, Journal Article, Meta Analysis, Randomized Controlled Trial, Systematic Review: Age Groups: All Adult; Language: English
PsycINFO (ProQuest)	Inception - 04 January 2019	Study type
HMIC. Healthcare Management Information Consortium (Ovid)	1979 – 04 January 2019	Exclusions
SPP, Social Policy and Practice	1981 – 04 January 2019	Study types
ASSIA, Applied Social Sciences Index and Abstracts (ProQuest)	1987 – 04 January 2019	None

14 Table 17: Database date parameters and filters used

15

Medline (Ovid) search terms

1.	Palliative care/
2.	Terminal care/
3.	Hospice care/
4.	palliat*.ti,ab.
5.	Terminally III/
6.	((terminal* or long term or longterm) adj2 (care* or caring or ill*)).ti,ab.
7.	((dying or terminal) adj (phase* or stage*)).ti,ab.
8.	life limit*.ti,ab.
9.	Nursing Homes/
10.	((care or nursing) adj2 (home or homes)).ti,ab.
11.	Respite Care/
12.	((respite or day) adj2 (care or caring)).ti,ab.
13.	Hospices/
14.	hospice*.ti,ab.
15.	*Patient care planning/
16.	*"Continuity of Patient Care"/
17.	((advance* or patient*) adj3 (care or caring) adj3 (continu* or plan*)).ti,ab.
18.	*Attitude to Death/
19.	(attitude* adj3 (death* or dying*)).ti,ab.
20.	*Physician-Patient Relations/
21.	*Long-Term Care/
22.	*"Delivery of Health Care"/
23.	(end adj2 life).ti,ab.
24.	EOLC.ti,ab.
25.	((last or final) adj2 (year or month*) adj2 life).ti,ab.
26.	((dying or death) adj2 (patient* or person* or people or care or caring)).ti,ab.
27.	or/1-26
28.	letter/
29.	editorial/
30.	news/
31.	exp historical article/
32.	Anecdotes as Topic/
33.	comment/
34.	case report/

35.	(letter or comment*).ti.
	or/28-35
36.	randomized controlled trial/ or random*.ti,ab.
37.	36 not 37
38.	animals/ not humans/
39.	
40.	exp Animals, Laboratory/
41.	exp Animal Experimentation/
42.	exp Models, Animal/
43.	exp Rodentia/
44.	(rat or rats or mouse or mice).ti.
45.	or/38-44
46.	27 not 45
47.	limit 46 to English language
48.	(exp child/ or exp pediatrics/ or exp infant/) not (exp adolescent/ or exp adult/ or exp middle age/ or exp aged/)
49.	47 not 48
50.	patient care team/
51.	interdisciplinary communication/
52.	(((interdisciplin* or inter-disciplin* or interprofession* or inter-profession* or multidisciplin* or multi-disciplin* or multi-profession* or multiprofession* or transprofession* or trans-profession*) adj2 (team* or staff* or meeting* or manag* or appointment* or system* or program* or practic* or advic* or advis* or caring or intervention* or ward* or round* or panel* or forum* or fora or communicat* or collaborat* or relat*)) or MDT or IDT).ti,ab.
53.	(((integrat* or network*) adj2 (team* or staff* or meeting* or manag* or appointment* or system* or program* or practic* or advic* or advis* or caring or intervention* or ward* or round* or panel* or forum* or fora or communicat* or collaborat* or relat*)) or MDT or IDT).ti,ab.
54.	(key adj2 work*).ti,ab.
55.	((healthcare or care) adj2 (lead or leader or leads or facilitat*)).ti,ab.
56.	((healthcare or care) adj1 profession*).ti,ab.
57.	*Case Management/
58.	(case adj2 manage*).ti,ab.
59.	(co-ordinator* or coordinator* or coordinate* or co-ordinate*).ti,ab.
60.	Or/50-59
61.	49 and 60
62.	interdisciplinary communication/
63.	exp Communication Barriers/
64.	(communicat* or discuss* or speak* or talk* or convers* or contact).ti,ab.
65.	((handover or hand over or share or shared or sharing or transfer*) adj3 information*).ti,ab.
66.	(followup or follow up).ti,ab.
67.	(palliativ* adj2 (care or caring)).ti,ab.
68.	Or/74-79
69.	49 and 60 and 68
70.	(commission* adj2 (support* or service* or model*)).ti,ab.
71.	((service* or program* or co-ordinat* or co ordinat* or coordinat*) adj2 (model* or deliver* or strateg* or support* or access* or method* or system* or policies or policy or

	availab*)).ti,ab.
72.	Critical Pathways/
73.	((critical or clinic* or service* or care) adj2 path*).ti,ab.
74.	Patient Care Bundles/
75.	(care adj2 (bundle* or service* or package* or standard*)).ti,ab.
76.	or/70-75
77.	(assess* or criteria* or predict* or recogni* or identif* or refer*).ti,ab.
78.	49 and 76 and 77
79.	gold standard*.ti,ab.
80.	49 and 79
81.	(amber adj2 bundle).ti,ab.
82.	78 or 80 or 81
83.	Social Welfare/ec, ed, es, eh, ma, st, sn, td [Economics, Education, Ethics, Ethnology, Manpower, Standards, Statistics & Numerical Data, Trends]
84.	Charities/ec, ed, es, ma, mt, og, st, sn, sd, td, ut [Economics, Education, Ethics, Manpower, Methods, Organization & Administration, Standards, Statistics & Numerical Data, Supply & Distribution, Trends, Utilization]
85.	Home Care Services/ec, ed, es, ma, mt, og, st, sn, sd, td, ut [Economics, Education, Ethics, Manpower, Methods, Organization & Administration, Standards, Statistics & Numerical Data, Supply & Distribution, Trends, Utilization]
86.	Community Health Nursing/ec, ed, es, ma, mt, og, st, sn, sd, td, ut [Economics, Education, Ethics, Manpower, Methods, Organization & Administration, Standards, Statistics & Numerical Data, Supply & Distribution, Trends, Utilization]
87.	Telemedicine/ec, es, ma, mt, og, st, sn, td, ut [Economics, Ethics, Manpower, Methods, Organization & Administration, Standards, Statistics & Numerical Data, Trends, Utilization]
88.	exp remote consultation/
89.	*telemedicine/ or *telepathology/ or *teleradiology/ or *telerehabilitation/
90.	(telemedicine or tele medicine or telehealth or tele health or virtual hospital* or helpline* or help line* or rapid response team* or telepathology or teleradiology or teleradiology or telerabilitatio).ti,ab.
91.	((tele* or remote) adj2 consult*).ti,ab.
92.	Mobile Health Units/ec, es, ma, og, st, sn, sd, td, ut [Economics, Ethics, Manpower, Organization & Administration, Standards, Statistics & Numerical Data, Supply & Distribution, Trends, Utilization]
93.	(mobile adj2 (health or care) adj2 unit*).ti,ab.
94.	(hospital-based home care or HBHC or hospital-based hospice care or acute hospital care).ti,ab.
95.	(hospital adj3 (domicil* or home)).ti,ab.
96.	home hospitali*ation.ti,ab.
97.	exp Home Care Agencies/
98.	(social adj (welfare or care)).ti,ab.
99.	(nurs* adj4 (home-visit* or home visit* or home-based or home based)).ti,ab.
100.	((district* or communit* or home or visit*) adj nurs*).ti,ab.
101.	(community adj2 (health care or healthcare or nursing or nurse*)).ti,ab.
102.	((hospitali*ation* or admission* or readmission* or admit*) adj3 (reduc* or avoid* or prevent* or inappropiate or increase* or risk*)).ti,ab.
103.	Or/83-102
104.	*"Continuity of Patient Care"/
105.	*Aftercare/ or *Patient discharge/ or *Patient handoff/ or *Patient transfer/ or

© NICE 2017. All rights reserved. Subject to Notice of rights.

	*Transitional care/
106.	Patient Discharge Summaries/
107.	((patient* or person* or people or nursing* or clinic*) adj (discharg* or handover* or hand* over* or handoff* or hand off* or signout* or sign* out* or signover* or sign* over*)).ti,ab.
108.	((care or caring or serv*) adj2 (continu* or change* or transition* or transfer*)).ti,ab.
109.	(discharg* adj2 (facilitat* or rapid* or pathway* or path way* or plan* or program*)).ti,ab.
110.	Or/104-109
111.	exp Advance Care Planning/
112.	(advance* adj2 (plan* or decision* or directive*)).ti,ab.
113.	living will*.ti,ab.
114.	or/111-113
115.	After-Hours Care/
116.	((morning* or evening* or weekday or weekend* or 7 day or seven day or seven-day or after-hour* or 24 hour* or 24hour* or twenty-four-hour* or out-of-hour* or 9-5 or Monday-Friday or Saturday or Sunday) adj3 (service* or access* or availab* or hour* or appointment* or care or caring or palliativ* or pharmacy* or telephone* or advic* or advis* or consult* or support* or nurs* or speciali* or physician* or doctor* or expert* or professional* or paramedic* or general practioner* or GP* or social worker* or case worker* or ambulance* or health worker* or physiotherapist* or therapist*)).ti,ab.
117.	rapid response.ti,ab.
118.	Hospital Rapid Response Team/
119.	(critical care adj2 outreach).ti,ab.
120.	medical emergency team*.ti,ab.
121.	(hospital* adj2 home*).ti,ab.
122.	hospital at night.ti,ab.
123.	("NHS 111" or "NHS 24" or "NHS Direct").ti,ab.
124.	exp telemedicine/
125.	(telehealth* or tele-health* or telemedicine* or tele-medicine* or teleconsult* or tele- consult* or tele-monitor* or telemonitor* or telemanag* or tele-manag* or telepharm* or tele-pharm* or telenurs* or tele-nurs* or tele-homecare or telehomecare or tele-support or telesupport or mobile health or ehealth or e-health or mhealth or m-health).ti,ab.
126.	hotlines/
127.	(hotline* or helpline* or help-line* or call cent* or call service*).ti,ab.
128.	((email* or e-mail* or telephone* or phone* or video*) adj3 (servic* or advic* or advis* or consult* or support* or care* or caring* or appoint*)).ti,ab.
129.	Or/115-128
130.	Caregivers/
131.	Spouses/
132.	Family/
133.	(spouse* or wife or wives or husband* or carer* or caregiver* or care giver* or significant other* or friend* or partner* or family or families or individual* or sibling* or brother* or sister* or relative or relatives or mothers* or daughters* or father* or son or sons or uncle* or aunt* or grand mother* or grandmother* or grandfather* or grand father* or aunt* or uncle* or cousin* or niece* or nephew*).ti,ab.
134.	Or/130-133
135.	((replacement or break* or holiday* or respite) adj3 (care* or service*)).ti,ab.
136.	((communit* or support* or psychosocial* or psycholog*) adj3 (service* or group* or system*)).ti,ab.

137.	((group* or support* or psychosocial* or psycholog*) adj3 (selfhelp or self help or therap*)).ti,ab.
138.	((psychosocial* or psycholog*) adj2 support*).ti,ab.
139.	Self-Help Groups/
140.	exp social support/
141.	Counseling/
142.	(counseling or counselling*).ti,ab.
143.	(buddy* or buddies).ti,ab.
144.	((health* or medical*) adj2 check*).ti,ab.
145.	((spouse* or wife or wives or husband* or carer* or caregiver* or care giver* or significant other* or friend* or partner* or family or families or individual* or sibling* or brother* or sister* or relative or relatives or mothers* or daughters* or father* or son or sons or uncle* or aunt* or grand mother* or grandmother* or grandfather* or grand father* or aunt* or uncle* or cousin* or niece* or nephew*) adj3 (education or educate or educating or information or literature or leaflet* or booklet* or pamphlet* or website* or knowledge)).ti,ab.
146.	or/125-145
147.	49 and 134 and 146
148.	49 and (103 or 110 or 114 or 129)
149.	61 or 69 or 82 or 147 or 148

Embase (Ovid) search terms

1.	*Palliative therapy/
2.	*Terminal care/
3.	*Hospice care/
4.	palliat*.ti,ab.
5.	*Terminally ill patient/
6.	((terminal* or long term or longterm) adj2 (care* or caring or ill*)).ti,ab.
7.	((dying or terminal) adj (phase* or stage*)).ti,ab.
8.	life limit*.ti,ab.
9.	*Nursing home/
10.	((care or nursing) adj2 (home or homes)).ti,ab.
11.	*Respite Care/
12.	((respite or day) adj2 (care or caring)).ti,ab.
13.	*Hospice/
14.	hospice*.ti,ab.
15.	*Patient care planning/
16.	((advance* or patient*) adj3 (care or caring) adj3 (continu* or plan*)).ti,ab.
17.	*Patient care/
18.	*Attitude to Death/
19.	(attitude* adj3 (death* or dying*)).ti,ab.
20.	*Doctor patient relation/
21.	*Long term care/
22.	*Health care delivery/
23.	(end adj2 life).ti,ab.
24.	EOLC.ti,ab.
25.	((last or final) adj2 (year or month*) adj2 life).ti,ab.

26.	((dying or death) adj2 (patient* or person* or people or care or caring)).ti,ab.
27.	or/1-26
28.	letter.pt. or letter/
29.	note.pt.
30.	editorial.pt.
31.	case report/ or case study/
32.	(letter or comment*).ti.
33.	or/28-32
34.	randomized controlled trial/ or random*.ti,ab.
35.	33 not 34
36.	animal/ not human/
37.	nonhuman/
38.	exp Animal Experiment/
39.	exp Experimental Animal/
40.	animal model/
41.	exp Rodent/
42.	(rat or rats or mouse or mice).ti.
43.	or/35-42
44.	27 not 43
45.	(exp child/ or exp pediatrics/ or exp infant/) not (exp adolescent/ or exp adult/ or exp middle age/ or exp aged/)
46.	44 not 45
47.	limit 46 to English language
48.	interdisciplinary communication/
49.	patient care team*.ti,ab.
50.	(((interdisciplin* or inter-disciplin* or interprofession* or inter-profession* or multidisciplin* or multi-disciplin* or multi-profession* or multiprofession* or transprofession* or trans-profession*) adj2 (team* or staff* or meeting* or manag* or appointment* or system* or program* or practic* or advic* or advis* or caring or intervention* or ward* or round* or panel* or forum* or fora or communicat* or collaborat* or relat*)) or MDT or IDT).ti,ab.
51.	(((integrat* or network*) adj2 (team* or staff* or meeting* or manag* or appointment* or system* or program* or practic* or advic* or advis* or caring or intervention* or ward* or round* or panel* or forum* or fora or communicat* or collaborat* or relat*)) or MDT or IDT).ti,ab.
52.	(key adj2 work*).ti,ab.
53.	((healthcare or care) adj2 (lead or leader or leads or facilitat*)).ti,ab.
54.	((healthcare or care) adj1 profession*).ti,ab.
55.	*Case Management/
56.	(case adj2 manage*).ti,ab.
57.	(co-ordinator* or coordinator* or coordinate* or co-ordinate*).ti,ab.
58.	Or/50-57
59.	47 and 58
60.	interdisciplinary communication/
61.	(communicat* or discuss* or speak* or talk* or convers* or contact).ti,ab.
62.	((handover or hand over or share or shared or sharing or transfer*) adj3 information*).ti,ab.
63.	(followup or follow up).ti,ab.

© NICE 2017. All rights reserved. Subject to Notice of rights.

61	(palliativ* adi2 (care or caring)) ti ab
64.	(palliativ* adj2 (care or caring)).ti,ab.
65.	Or/60-64
66.	47 and 58 and 65
67.	(commission* adj2 (support* or service* or model*)).ti,ab.
68.	((service* or program* or co-ordinat* or co ordinat* or coordinat*) adj2 (model* or deliver* or strateg* or support* or access* or method* or system* or policies or policy or availab*)).ti,ab.
69.	*Clinical Pathway/
70.	((critical or clinic* or service* or care) adj2 path*).ti,ab.
71.	*Care Bundle/
72.	(care adj2 (bundle* or service* or package* or standard*)).ti,ab.
73.	or/67-72
74.	(assess* or criteria* or predict* or recogni* or identif* or refer*).ti,ab.
75.	47 and 73 and 74
76.	gold standard*.ti,ab.
77.	47 and 76
78.	(amber adj2 bundle).ti,ab.
79.	75 or 77 or 78
80.	(advance* adj2 (plan* or decision* or directive*)).ti,ab.
81.	living will*.ti,ab.
82.	80 or 81
83.	*Caregiver/
84.	*Spouse/
85.	*Family/
86.	(spouse* or wife or wives or husband* or carer* or caregiver* or care giver* or significant other* or friend* or partner* or family or families or individual* or sibling* or brother* or sister* or relative or relatives or mothers* or daughters* or father* or son or sons or uncle* or aunt* or grand mother* or grandmother* or grandfather* or grand father* or aunt* or uncle* or cousin* or niece* or nephew*).ti,ab.
87.	Or/83-86
88.	((replacement or break* or holiday* or respite) adj3 (care* or service*)).ti,ab.
89.	((communit* or support* or psychosocial* or psycholog*) adj3 (service* or group* or system*)).ti,ab.
90.	((group* or support* or psychosocial* or psycholog*) adj3 (selfhelp or self help or therap*)).ti,ab.
91.	((psychosocial* or psycholog*) adj2 support*).ti,ab.
92.	*Self-Help/
93.	*Social support/
94.	*Counseling/
95.	(counseling or counselling*).ti,ab.
96.	(buddy* or buddies).ti,ab.
97.	((health* or medical*) adj2 check*).ti,ab.
98.	((spouse* or wife or wives or husband* or carer* or caregiver* or care giver* or significant other* or friend* or partner* or family or families or individual* or sibling* or brother* or sister* or relative or relatives or mothers* or daughters* or father* or son or sons or uncle* or aunt* or grand mother* or grandmother* or grandfather* or grand father* or aunt* or uncle* or cousin* or niece* or nephew*) adj3 (education or educate or educating or information or literature or leaflet* or booklet* or pamphlet* or website* or knowledge)).ti,ab.

99.	or/88-98
100.	47 and 87 and 99
101.	*social welfare/
102.	*community health nursing/ or *community care/
103.	*senior center/
104.	*telemedicine/ or *telehealth/
105.	*teleconsultation/
106.	(telehealth or tele health or virtual hospital* or helpline* or help line* or rapid response team* or mobile health unit*).ti,ab.
107.	*home care/ or *home health agency/ or *home monitoring/ or *home oxygen therapy/ or *home physiotherapy/ or *home rehabilitation/ or *home respiratory care/ or *respite care/ or *visiting nursing service/
108.	*health care personnel/ or *health auxiliary/ or *nursing home personnel/
109.	(telemedicine or tele medicine or telehealth or tele health or virtual hospital* or helpline* or help line* or rapid response team* or telepathology or teleradiology or telerehabilitatio).ti,ab.
110.	((tele* or remote) adj2 consult*).ti,ab.
111.	(mobile adj2 (health or care) adj2 unit*).ti,ab.
112.	(hospital-based home care or HBHC or hospital-based hospice care or acute hospital care).ti,ab.
113.	(hospital adj3 (domicil* or home)).ti,ab.
114.	home hospitali*ation.ti,ab.
115.	(social adj (welfare or care)).ti,ab.
116.	(nurs* adj4 (home-visit* or home visit* or home-based or home based)).ti,ab.
117.	((district* or communit* or home or visit*) adj nurs*).ti,ab.
118.	(community adj2 (health care or healthcare or nursing or nurse*)).ti,ab.
119.	((hospitali*ation* or admission* or readmission* or admit*) adj3 (reduc* or avoid* or prevent* or inappropiate or increase* or risk*)).ti,ab.
120.	Or/101-119
121.	*patient care/ or *case management/ or *patient care planning/ or *rapid response team/
122.	*aftercare/
123.	*hospital discharge/
124.	*clinical handover/
125.	*transitional care/
126.	*patient care planning/
127.	*medical record/
128.	((patient* or person* or people or nursing* or clinic*) adj (discharg* or handover* or hand* over* or handoff* or hand off* or signout* or sign* out* or signover* or sign* over*)).ti,ab.
129.	((care or caring or serv*) adj2 (continu* or change* or transition* or transfer*)).ti,ab.
130.	(discharg* adj2 (facilitat* or rapid* or pathway* or path way* or plan* or program*)).ti,ab.
131.	Or/121-130
132.	(after hours care or after-hours care).ti,ab.
133.	((morning* or evening* or weekday or weekend* or 7 day or seven day or seven-day or after-hour* or 24 hour* or 24hour* or twenty-four-hour* or out-of-hour* or 9-5 or Monday-Friday or Saturday or Sunday) adj3 (service* or access* or availab* or hour* or appointment* or care or caring or palliativ* or pharmacy* or telephone* or advic* or

advis* or consult* or support* or nurs* or speciali* or physician* or doctor* or expert* or professional* or paramedic* or general practioner* or GP* or social worker* or case worker* or ambulance* or health worker* or physiotherapist* or therapist*)).ti,ab.
rapid response.ti,ab.
rapid response team/
(critical care adj2 outreach).ti,ab.
medical emergency team*.ti,ab.
(hospital* adj2 home*).ti,ab.
hospital at night.ti,ab.
("NHS 111" or "NHS 24" or "NHS Direct").ti,ab.
exp telehealth/
(telehealth* or tele-health* or telemedicine* or tele-medicine* or teleconsult* or tele- consult* or tele-monitor* or telemonitor* or telemanag* or tele-manag* or telepharm* or tele-pharm* or telenurs* or tele-nurs* or tele-homecare or telehomecare or tele-support or telesupport or mobile health or ehealth or e-health or mhealth or m-health).ti,ab.
telephone/
(hotline* or helpline* or help-line* or call cent* or call service*).ti,ab.
((email* or e-mail* or telephone* or phone* or video*) adj3 (servic* or advic* or advis* or consult* or support* or care* or caring* or appoint*)).ti,ab.
or/132-145
47 and (82 or 120 or 131 or 146)
59 or 66 or 79 or 100 or 147

Cochrane Library (Wiley) search terms

1

#1.	MeSH descriptor: [Palliative Care] this term only
#2.	MeSH descriptor: [Terminal Care] this term only
#3.	MeSH descriptor: [Hospice Care] this term only
#4.	palliat*:ti,ab
#5.	MeSH descriptor: [Terminally III] this term only
#6.	((terminal* or long term or longterm) near/2 (care* or caring or ill*)):ti,ab
#7.	((dying or terminal) near (phase* or stage*)):ti,ab
#8.	life limit*:ti,ab
#9.	MeSH descriptor: [Nursing Homes] explode all trees
#10.	((care or nursing) near/2 (home or homes)):ti,ab
#11.	MeSH descriptor: [Respite Care] this term only
#12.	((respite or day) near/2 (care or caring)):ti,ab
#13.	MeSH descriptor: [Hospices] this term only
#14.	hospice*:ti,ab
#15.	MeSH descriptor: [Patient Care Planning] this term only
#16.	MeSH descriptor: [Continuity of Patient Care] this term only
#17.	((advance* or patient*) near/3 (care or caring) near/3 (continu* or plan*)):ti,ab
#18.	MeSH descriptor: [Attitude to Death] explode all trees
#19.	(attitude* near/3 (death* or dying*)):ti,ab
#20.	MeSH descriptor: [Physician-Patient Relations] this term only
#21.	MeSH descriptor: [Long-Term Care] this term only
#22.	MeSH descriptor: [Delivery of Health Care] this term only
#23.	(end near/2 life):ti,ab

#24.	EOLC:ti,ab
#25.	((last or final) near/2 (year or month*) near/2 life):ti,ab
#26.	((dying or death) near/2 (patient* or person* or people or care or caring)):ti,ab
#27.	(or #1-#26)
#28.	MeSH descriptor: [Patient Care Team] explode all trees
#29.	MeSH descriptor: [Interdisciplinary Communication] explode all trees
#30.	(((interdisciplin* or inter-disciplin* or interprofession* or inter-profession* or multidisciplin* or multi-disciplin* or multi-profession* or multiprofession* or transprofession* or trans-profession*) near/2 (team* or staff* or meeting* or manag* or appointment* or system* or program* or practic* or advic* or advis* or caring or intervention* or ward* or round* or panel* or forum* or fora or communicat* or collaborat* or relat*)) or MDT or IDT):ti,ab
#31.	((integrat* or network*) near/2 (team* or staff* or meeting* or manag* or appointment* or system* or program* or practic* or advic* or advis* or caring or intervention* or ward* or round* or panel* or forum* or fora or communicat* or collaborat* or relat*)):ti,ab
#32.	(key near/2 work*):ti,ab
#33.	((healthcare or care) near/2 (lead or leader or leads or facilitat*)):ti,ab
#34.	((healthcare or care) near/1 profession*):ti,ab
#35.	MeSH descriptor: [Case Management] this term only
#36.	(case near/2 manage*):ti,ab
#37.	(co-ordinator* or coordinator* or coordinate* or co-ordinate*):ti,ab
#38.	(or #28-#37)
#39.	#27 and #38
#40.	MeSH descriptor: [Interdisciplinary Communication] explode all trees
#41.	MeSH descriptor: [Communication Barriers] explode all trees
#42.	(communicat* or discuss* or speak* or talk* or convers* or contact):ti,ab
#43.	((handover or hand over or share or shared or sharing or transfer*) near/3 information*):ti,ab
#44.	(followup or follow up):ti,ab
#45.	(palliativ* near/2 (care or caring)):ti,ab
#46.	(or #40-#45)
#47.	#27 and #38 and #46
#48.	MeSH descriptor: [Advance Care Planning] explode all trees
#49.	(advance* near/2 (plan* or decision* or directive*)):ti,ab
#50.	living will*:ti,ab
#51.	(or #48-#50)
#52.	(commission* near/2 (support* or service* or model*)):ti,ab
#53.	((service* or program* or co-ordinat* or co ordinat* or coordinat*) near/2 (model* or deliver* or strateg* or support* or access* or method* or system* or policies or policy or availab*)):ti,ab
#54.	MeSH descriptor: [Critical Pathways] explode all trees
#55.	((critical or clinic* or service* or care) near/2 path*):ti,ab
#56.	MeSH descriptor: [Patient Care Bundles] explode all trees
#57.	(care near/2 (bundle* or service* or package* or standard*)):ti,ab
#58.	(or #52-#57)
#59.	(assess* or criteria* or predict* or recogni* or identif* or refer*):ti,ab
#60.	#27 and #58 and #59
#61.	gold standard*:ti,ab

#62.	#27 and #61
#63.	(amber near/2 bundle):ti,ab
#64.	#60 or #62 or #63
#65.	MeSH descriptor: [Caregivers] this term only
#66.	MeSH descriptor: [Spouses] this term only
#67.	MeSH descriptor: [Family] this term only
#68.	(spouse* or wife or wives or husband* or carer* or caregiver* or care giver* or significant other* or friend* or partner* or family or families or individual* or sibling* or brother* or sister* or relative or relatives or mothers* or daughters* or father* or son or sons or uncle* or aunt* or grand mother* or grandmother* or grandfather* or grand father* or aunt* or uncle* or cousin* or niece* or nephew*):ti,ab
#69.	(or #65-68)
#70.	((replacement or break* or holiday* or respite) near/3 (care* or service*)):ti,ab
#71.	((communit* or support* or psychosocial* or psycholog*) near/3 (service* or group* or system*)):ti,ab
#72.	((group* or support* or psychosocial* or psycholog*) near/3 (selfhelp or self help or therap*)):ti,ab
#73.	((psychosocial* or psycholog*) near/2 support*):ti,ab
#74.	MeSH descriptor: [Self-Help Groups] this term only
#75.	MeSH descriptor: [Social Support] explode all trees
#76.	MeSH descriptor: [Counseling] this term only
#77.	(counseling or counselling*):ti,ab
#78.	(buddy* or buddies):ti,ab
#79.	(health or medical*) near/3 check*:ti,ab
#80.	(spouse* or wife or wives or husband* or carer* or caregiver* or care giver* or significant other* or friend* or partner* or family or families or individual* or sibling* or brother* or sister* or relative or relatives or mothers* or daughters* or father* or son or sons or uncle* or aunt* or grand mother* or grandmother* or grandfather* or grand father* or aunt* or uncle* or cousin* or niece* or nephew*) near/3 (education or educate or educating or information or literature or leaflet* or booklet* or pamphlet* or website* or knowledge):ti,ab
#81.	(or #70-#60)
#82.	#27 and #69 and #81
#83.	MeSH descriptor: [Social Welfare] explode all trees
#84.	MeSH descriptor: [Charities] explode all trees
#85.	MeSH descriptor: [Adult Day Care Centers] explode all trees
#86.	MeSH descriptor: [Community Health Nursing] explode all trees
#87.	MeSH descriptor: [Home Care Services] explode all trees
#88.	MeSH descriptor: [Senior Centers] explode all trees
#89.	MeSH descriptor: [Telemedicine] this term only
#90.	MeSH descriptor: [Remote Consultation] explode all trees
# 91.	(telehealth or tele health or virtual hospital* or helpline* or help line* or rapid response team*):ti,ab
#92.	MeSH descriptor: [Mobile Health Units] explode all trees
# 93.	((community based or community dwelling home or rural) near/3 (care or health care or healthcare)):ti,ab
#94.	(hospital-based home care or HBHC or hospital-based hospice care or acute hospital care):ti,ab
#95.	((hospitali*ation* or admission* or readmission* or admit*) near/3 (reduc* or avoid* or prevent* or inappropriate or increase* or risk*)):ti,ab

#96.	(home based versus hospital based):ti,ab
#97.	(hospital near/3 (domicil* or home)):ti,ab
#98.	(home hospitali*ation):ti,ab
#99.	MeSH descriptor: [Home Care Services, Hospital-Based] explode all trees
#100.	MeSH descriptor: [Home Health Nursing] explode all trees
#101.	MeSH descriptor: [Homemaker Services] explode all trees
#102.	MeSH descriptor: [Home Care Agencies] explode all trees
#103.	MeSH descriptor: [Home Health Aides] explode all trees
#104.	(social care):ti,ab
#105.	MeSH descriptor: [Nurses, Community Health] explode all trees
#106.	(nurs* near/4 (home-visit* or home visit* or home-based or home based)):ti,ab
#107.	((district* or communit* or home or visit*) near nurs*):ti,ab
#108.	(Or #83-#107)
#109.	MeSH descriptor: [Continuity of Patient Care] this term only
#110.	MeSH descriptor: [Aftercare] this term only
#111.	MeSH descriptor: [Patient Discharge] this term only
#112.	MeSH descriptor: [Patient Handoff] this term only
#113.	MeSH descriptor: [Patient Transfer] this term only
#114.	MeSH descriptor: [Transitional Care] this term only
#115.	MeSH descriptor: [Patient Discharge Summaries] this term only
#116.	((patient* or person* or people or nursing* or clinic*) near (discharg* or handover* or hand* over* or handoff* or hand off* or signout* or sign* out* or signover* or sign* over*)):ti,ab
#117.	((care or caring or serv*) near/2 (continu* or change* or transition* or transfer*)):ti,ab
#118.	(discharg* near/2 (facilitat* or rapid* or pathway* or path way* or plan* or program*)):ti,ab
#119.	(or #109-#118)
#120.	MeSH descriptor: [After-Hours Care] explode all trees
#121.	((morning* or evening* or weekday or weekend* or 7 day or seven day or seven-day or after-hour* or 24 hour* or 24hour* or twenty-four-hour* or out-of-hour* or 9-5 or Monday-Friday or Saturday or Sunday) near/3 (service* or access* or availab* or hour* or appointment* or care or caring or palliativ* or pharmacy* or telephone* or advic* or advis* or consult* or support* or nurs* or speciali* or physician* or doctor* or expert* or professional* or paramedic* or general practioner* or GP* or social worker* or case worker* or ambulance* or health worker* or physiotherapist* or therapist*)):ti,ab
#122.	rapid next response:ti,ab
#123.	MeSH descriptor: [Hospital Rapid Response Team] explode all trees
#124.	medical next emergency next team*:ti,ab
#125.	(hospital* near/2 home*):ti,ab
#126.	hospital next at next night:ti,ab
#127.	(NHS next (111 or 24 or direct)):ti,ab
#128.	MeSH descriptor: [Telemedicine] this term only
#129.	(telehealth* or tele-health* or telemedicine* or tele-medicine* or teleconsult* or tele- consult* or tele-monitor* or telemonitor* or telemanag* or tele-manag* or telepharm* or tele-pharm* or telenurs* or tele-nurs* or tele-homecare or telehomecare or tele-support or telesupport or mobile health or ehealth or e-health or mhealth or m-health):ti,ab
#130.	MeSH descriptor: [Hotlines] explode all trees
#131.	(hotline* or helpline* or help-line* or call cent* or call service*):ti,ab

#132.	((email* or e-mail* or telephone* or phone* or video*) near/3 (servic* or advic* or advis* or consult* or support* or care* or caring* or appoint*)):ti,ab
#133.	(or #120-#132)
#134.	#27 and (#51 or #108 or #119 or #133)
#135.	#39 or #47 or #64 or #82 or #134

CINAHL (EBSCO) search terms

1

S1.	MH Palliative care
S2.	MH Terminal care
S3.	MH Hospice care
S4.	TI palliat* OR AB palliat*
S5.	MW Terminally ill
S6.	TI (terminal* or long term or longterm) AND TI (care* or caring or ill*)
S7.	AB (terminal* or long term or longterm) AND AB (care* or caring or ill*)
S8.	TI (dying or terminal) AND TI (phase* or stage*)
S9.	AB (dying or terminal) AND AB (phase* or stage*)
S10.	TI life limit* OR AB life limit*
S11.	MH Nursing homes
S12.	TI (care or nursing) AND TI (home or homes)
S13.	AB (care or nursing) AND AB (home or homes)
S14.	MH Respite care
S15.	TI (respite or day) AND TI (care or caring)
S16.	AB (respite or day) AND AB (care or caring)
S17.	MH Hospices
S18.	TI Hospice* OR AB Hospice*
S19.	(MH "Patient Care Plans")
S20.	MH Attitude to Death
S21.	TI attitude* AND TI (death* or dying)
S22.	AB attitude* AND AB (death* or dying)
S23.	MH Physician-Patient Relations
S24.	(MH "Long Term Care")
S25.	(MH "Health Care Delivery")
S26.	TI end AND TI life OR AB end AND AB life
S27.	TI EOLC OR AB EOLC
S28.	TI (last or final) AND TI (year or month) AND TI life
S29.	AB (last or final) AND AB (year or month) AND AB life
S30.	TI (dying or death) AND TI (patient* or person* or people or care or caring)
S31.	AB (dying or death) AND AB (patient* or person* or people or care or caring)
S32.	TI advance* AND TI (plan* or decision* or directive*)
S33.	AB advance* AND AB (plan* or decision* or directive*)
\$34.	S1 OR S2 OR S3 OR S4 OR S5 OR S6 OR S7 OR S8 OR S9 OR S10 OR S11 OR S12 OR S13 OR S14 OR S15 OR S16 OR S17 OR S18 OR S19 OR S20 OR S21 OR S22 OR S23 OR S24 OR S25 OR S26 OR S27 OR S28 OR S29 OR S30 OR S31 OR S32 OR S33
S35.	(MH "Multidisciplinary Care Team+")
S36.	MDT OR IDT
S37.	((interdisciplin* or inter-disciplin* or interprofession* or inter-profession* or

	multidisciplin* or multi-disciplin* or multi-profession* or multiprofession* or transprofession* or trans-profession*) n2 (team* or staff* or meeting* or manag* or appointment* or system* or program* or practic* or advic* or advis* or caring or intervention* or ward* or round* or panel* or forum* or fora or communicat* or collaborat* or relat*))
S38.	((integrat* or network*) n2 (team* or staff* or meeting* or manag* or appointment* or system* or program* or practic* or advic* or advis* or caring or intervention* or ward* or round* or panel* or forum* or fora or communicat* or collaborat* or relat*))
S39.	TI (key n2 work*) OR AB (key n2 work*)
S40.	TI (((healthcare or care) n2 (lead or leader or leads or facilitat*))) OR AB (((healthcare or care) n2 (lead or leader or leads or facilitat*)))
S41.	TI (((healthcare or care) n1 profession*)) OR AB (((healthcare or care) n1 profession*))
S42.	MH Case Management
S43.	TI (case n2 manage*) OR AB (case n2 manage*)
S44.	TI ((co-ordinator* or coordinator* or coordinate* or co-ordinate*)*)) OR AB ((co- ordinator* or coordinator* or coordinate* or co-ordinate*))
S45.	S35 OR S36 OR S37 OR S38 OR S39 OR S40 OR S41 OR S42 OR S43 OR S44
S46.	S34 AND S45
S47.	MeSH descriptor: [Interdisciplinary Communication] explode all trees
S48.	MeSH descriptor: [Communication Barriers] explode all trees
S49.	(communicat* or discuss* or speak* or talk* or convers* or contact):ti,ab
S50.	((handover or hand over or share or shared or sharing or transfer*) near/3 information*):ti,ab
S51.	(followup or follow up):ti,ab
S52.	(palliativ* near/2 (care or caring)):ti,ab
S53.	S47 OR S48 OR S49 OR S50 OR S51 OR S52
S54.	S34 AND S45 AND S53
\$55.	TI commission* AND TI ((support* or service* or model*))
S56.	AB commission* AND AB ((support* or service* or model*))
S57.	TI (service* or program* or co-ordinat* or co ordinat* or coordinat*) AND TI (model* or deliver* or strateg* or support* or access* or method* or system* or policies or policy or availab*)
S58.	AB (service* or program* or co-ordinat* or co ordinat* or coordinat*) AND AB (model* or deliver* or strateg* or support* or access* or method* or system* or policies or policy or availab*)
S59.	TI (critical or clinic* or service* or care) AND TI path*
S60.	AB (critical or clinic* or service* or care) AND AB path*
S61.	TI care AND TI (bundle* or service* or package* or standard*)
S62.	AB care AND AB (bundle* or service* or package* or standard*)
S63.	S55 OR S56 OR S57 OR S58 OR S59 OR S60 OR S61 OR S62
S64.	TI (assess* or criteria* or predict* or recogni* or identif* or refer*) OR AB (assess* or criteria* or predict* or recogni* or identif* or refer*)
S65.	S34 AND S63 AND S64
S66.	TI gold standard* OR AB gold standard*
S67.	S34 AND S66
S68.	TI amber AND TI bundle
S69.	AB amber AND AB bundle
S70.	S68 OR S69

S71.	S65 OR S67 OR S70
S72.	TI advance* AND TI (plan* or decision* or directive*)
S73.	AB advance* AND AB (plan* or decision* or directive*)
S74.	S72 OR S73
S75.	(MM "Social Welfare")
S76.	(MH "Charities")
S77.	(MM "Adult Day Center (Saba CCC)") OR (MM "Housing for the Elderly") OR (MM "Older Adult Care (Saba CCC)")
S78.	(MH "Community Health Nursing+") OR (MM "Community Health Centers")
S79.	(MH "Home Health Care+") OR (MM "Home Health Aides") OR (MM "Home Health Care Information Systems") OR (MM "Home Health Aide Service (Saba CCC)")
S80.	(MM "Housing for the Elderly") OR (MM "Rural Health Centers") OR (MM "Community Health Centers")
S81.	(MH "Telemedicine+") OR (MH "Telehealth+")
S82.	(MM "Remote Consultation") OR (MM "Telephone Consultation (Iowa NIC)") OR (MM "Services for Australian Rural and Remote Allied Health")
S83.	telehealth or tele health or virtual hospital* or helpline* or help line* or rapid response team* or senior center*
S84.	(MM "Rural Health Personnel") OR (MM "Mobile Health Units")
S85.	remote consultation
S86.	((community based or community dwelling home or rural) n3 (care or health care or healthcare))
S87.	hospital-based home care or HBHC or hospital-based hospice care or acute hospital care
S88.	((hospitali?ation* or admission* or readmission* or admit*) n3 (reduc* or avoid* or prevent* or inappropiate or increase* or risk*))
S89.	home based versus hospital based
S90.	(hospital n3 (domicil* or home))
S91.	home hospitali?ation
S92.	home care service*
S93.	(MM "Home Health Agencies") OR (MM "Nursing Home Personnel")
S94.	(MM "Homemaker Services") OR (MM "Health Services for the Aged")
S95.	(MH "Home Health Care+") OR (MM "Home Care Equipment and Supplies") OR (MH "Nursing Homes") OR (MM "National Association for Home Care & Hospice") OR (MM "Nursing Home Patients")
S96.	social care
S97.	(MM "Hospitals, Community")
S98.	(MM "Home Nursing") OR (MM "Home Nursing, Professional")
S99.	(nurs* n4 (home-visit* or home visit* or home-based or home based))
S100.	((district* or communit* or home or visit*) n nurs*)
S101.	S75 OR S76 OR S77 OR S78 OR S79 OR S80 OR S81 OR S82 OR S83 OR S84 OR S85 OR S86 OR S87 OR S88 OR S89 OR S90 OR S91 OR S92 OR S93 OR S94 OR S95 OR S96 OR S97 OR S98 OR S99 OR S100
S102.	MH Continuity of Patient Care OR MH Aftercare OR MH Patient discharge OR MH Patient handoff OR MH Patient transfer OR MH Transitional care
S103.	(MM "Discharge Planning") OR (MM "Patient Discharge Summaries")
S104.	TI (((patient* or person* or people or nursing* or clinic*)) AND TX ((discharg* or handover* or hand* over* or handoff* or hand off* or signout* or sign* out* or signover* or sign* over*))
S105.	AB (((patient* or person* or people or nursing* or clinic*)) AND AB ((discharg* or

	handover* or hand* over* or handoff* or hand off* or signout* or sign* out* or signover* or sign* over*))
S106.	AB ((care or caring or serv*)) AND AB ((continu* or change* or transition* or transfer*))
S107.	TI ((care or caring or serv*)) AND TI ((continu* or change* or transition* or transfer*))
S108.	TI discharg* AND TI (facilitat* or rapid* or pathway* or path way* or plan* or program*)
S109.	AB discharg* AND AB (facilitat* or rapid* or pathway* or path way* or plan* or program*))
S110.	S102 OR S103 OR S104 OR S105 OR S106 OR S107 OR S108 OR S109
S111.	out of hours care
S112.	((morning* or evening* or weekday or weekend* or 7 day or seven day or seven-day or after-hour* or 24 hour* or 24hour* or twenty-four-hour* or out-of-hour* or 9-5 or Monday-Friday or Saturday or Sunday) n3 (service* or access* or availab* or hour* or appointment* or care or caring or palliativ* or pharmacy* or telephone* or advic* or advis* or consult* or support* or nurs* or speciali* or physician* or doctor* or expert* or professional* or paramedic* or general practioner* or GP* or social worker* or case worker* or ambulance* or health worker* or physiotherapist* or therapist*))
S113.	rapid response
S114.	(critical care n2 outreach) OR medical emergency team* OR (hospital* n2 home*) OR hospital at night
S115.	NHS 111 OR NHS 24 OR NHS Direct
S116.	(MH "Telemedicine") OR (MH "Telehealth")
S117.	(telehealth* or tele-health* or telemedicine* or tele-medicine* or teleconsult* or tele- consult* or tele-monitor* or telemonitor* or telemanag* or tele-manag* or telepharm* or tele-pharm* or telenurs* or tele-nurs* or tele-homecare or telehomecare or tele-support or telesupport or mobile health or ehealth or e-health or mhealth or m-health)
S118.	(MH "Telephone Information Services")
S119.	(hotline* or helpline* or help-line* or call cent* or call service*)
S120.	((email* or e-mail* or telephone* or phone* or video*) n3 (servic* or advic* or advis* or consult* or support* or care* or caring* or appoint*))
S121.	S111 OR S112 OR S113 OR S114 OR S115 OR S116 OR S117 OR S118 OR S119 OR S120
S122.	S34 AND (S74 OR S101 OR S110 OR S121)
S123.	S46 OR S54 OR S71 OR S122

PsycINFO (ProQuest) search terms

1

1.	 (ti,ab(commission* NEAR/2 (support* OR service* OR model*)) OR ((service* OR program* OR co-ordinat* OR coordinat*) NEAR/2 (model* OR deliver* OR strateg* OR support* OR access* OR method* OR system* OR policies OR policy OR availab*))) AND (SU.EXACT("Palliative Care") OR SU.EXACT("Terminally III Patients") OR SU.EXACT("Hospice") OR ti,ab(palliat*) OR ti,ab((terminal* OR long-term OR longterm) NEAR/2 (care* OR caring OR ill*)) OR ti,ab((dying OR terminal) NEAR/1 (phase* OR stage*)) OR ti,ab(life-limit*) OR SU.EXACT("Nursing Homes") OR ti,ab((care OR nursing) NEAR/2 (home OR homes)) OR SU.EXACT("Respite Care") OR ti,ab((respite OR day) NEAR/2 (care OR caring)) OR ti,ab(hospice*) OR MJSUB.EXACT("Treatment Planning") OR MJSUB.EXACT("Continuum of Care") OR ti,ab((advance* OR patient*) NEAR/3 (care OR caring) NEAR/3 (continu* OR plan*))) OR ti,ab(end NEAR/2 life) OR ti,ab(EOLC) OR ti,ab((last OR final) NEAR/2 (year OR month*) NEAR/2 life) OR ti,ab((dying OR death) NEAR/2 (patient* OR person* OR people OR care OR caring))))
2.	Adolescence (13-17 Yrs), Adulthood (18 Yrs & Older), Aged (65 Yrs & Older), Middle Age (40-64 Yrs), Thirties (30-39 Yrs), Very Old (85 Yrs & Older), Young Adulthood (18-29 Yrs)

3.	1 and 2
4.	Conference Proceedings, Journal Article, Peer Reviewed Journal
5.	3 and 4

2

HMIC (Ovid) search terms

0) 01	
1.	exp End of life care/
2.	(terminal* adj ill*).ti,ab.
3.	((dying or terminal) adj (phase* or stage*)).ti,ab.
4.	life limit*.ti,ab.
5.	(end adj2 life).ti,ab.
6.	EOLC.ti,ab.
7.	((last or final) adj2 (year or month*) adj2 life).ti,ab.
8.	((dying or death) adj2 (patient* or person* or people or care or caring)).ti,ab.
9.	or/2-8
10.	(exp child/ or exp Paediatrics/ or exp infant/) not (exp adolescent/ or exp adult/ or exp middle age/ or exp older people/)
11.	9 not 10
12.	limit 11 to English
13.	limit 12 to (audiovis or book or chapter dh helmis or circular or microfiche dh helmis or multimedias or website)
14.	limit 12 to (audiocass or books or cdrom or chapter or dept pubs or diskettes or folio pamp or "map" or marc or microfiche or multimedia or pamphlet or parly or press or press rel or thesis or trustdoc or video or videos or website)
15.	13 or 14
16.	12 not 15
17.	euthanasia/
18.	euthanasia.ti,ab.
19.	17 or 18
20.	16 not 19

SPP (Ovid) search terms

1.	palliat*.ti,ab.
2.	((dying or terminal) adj (phase* or stage*)).ti,ab.
3.	life limit*.ti,ab.
4.	hospice*.ti,ab.
5.	(advance* adj2 (plan* or decision* or directive*)).ti,ab.
6.	living will*.ti,ab.
7.	((advance* or patient*) adj3 (care or caring) adj3 (continu* or plan*)).ti,ab.
8.	(attitude* adj3 (death* or dying*)).ti,ab.
9.	(end adj2 life).ti,ab.
10.	EOLC.ti,ab.
11.	((last or final) adj2 (year or month*) adj2 life).ti,ab.
12.	((dying or death) adj2 (patient* or person* or people or care or caring)).ti,ab.
13.	(nursing adj2 (home or homes)).ti,ab.
14.	(terminal* adj2 ill*).ti,ab.
15.	(respite adj2 (care or caring)).ti,ab.
16.	or/1-15

17.	(child* or infant*).ti,ab.
18.	(adult* or adolescent*).ti,ab.
19.	17 not 18
20.	16 not 19
21.	limit 20 to (journal or journal article or online resource or online report or report)

1

1.

ASSIA (ProQuest) search terms

palliat*.ti,ab. ((ti,ab(commission* N/2 (support* or service* or model*)) OR ti,ab((service* or program* or co-ordinat* or coordinat*) N/2 (model* or deliver* or strateg* or support* or access* or method* or system* or policies or policy or availab*))) AND ((SU.EXACT("Care" OR "Clinical nursing" OR "Community homes" OR "Community nursery nursing" OR "Community nursing" OR "Compassionate care" OR "Continuing care" OR "District nursing" OR "Family centred care" OR "Geriatric wards" OR "Group care" OR "Health visiting" OR "Home care" OR "Home from home care" OR "Home health aides" OR "Home helps" OR "Hospices" OR "Hostel wards" OR "Informal care" OR "Integrated care pathways" OR "Intentional care" OR "Intermediate care" OR "Intermediate care centres" OR "Lack of care" OR "Learning disability nursing" OR "Length of stay" OR "Liaison nursing" OR "Long stay wards" OR "Long term care" OR "Long term home care" OR "Long term residential care" OR "Nurse led care" OR "Nursing" OR "Occupational health nursing" OR "Ontological care" OR "Out of home care" OR "Outreach nursing" OR "Palliative care" OR "Paranursing" OR "Pastoral care" OR "Patient care" OR "Primary nursing" OR "Private residential care" OR "Process centred care" OR "Quality of care" OR "Radical health visiting" OR "Residential care" OR "Residential group care" OR "Respite care" OR "Shared care" OR "Social care" "Temporary care" OR "Terminal care" OR "Wards") OR (SU.EXACT("Terminally ill elderly people") OR SU.EXACT("Terminally ill fathers") OR SU.EXACT("Terminally ill elderly men") OR SU.EXACT("Terminally ill elderly women") OR SU.EXACT("Terminally ill young adults") OR SU.EXACT("Terminally ill parents") OR SU.EXACT("Terminally ill women") OR SU.EXACT("Terminally ill widowed sisters") OR SU.EXACT("Terminally ill colleagues") OR SU.EXACT("Terminally ill young girls") OR SU.EXACT("Terminally ill people") OR SU.EXACT("Terminally ill men")) OR SU.EXACT("Advance directives" OR "Do not resuscitate orders" OR "Durable power of attorney for health care" OR "Living wills" OR "Treatment preferences" OR "Treatment needs")) OR (ti,ab((advance* or patient*) N/3 (care or caring) N/3 (continu* or plan*)) or ti,ab(attitude* N/3 (death* or dying*)) or ti,ab(end N/2 life) or ti,ab(EOLC) or ti,ab((last or final) N/2 (year or month*) N/2 life) or ti,ab((dying or death) N/2 (patient* or person* or people or care or caring))))) OR SU.EXACT("End of life decisions")

2

4

5

6

7

8

9

10

B.2 Health Economics literature search strategy

Health economic evidence was identified by conducting a broad search relating to end of life care in NHS Economic Evaluation Database (NHS EED – this ceased to be updated after March 2015) and the Health Technology Assessment database (HTA) with no date restrictions. NHS EED and HTA databases are hosted by the Centre for Research and Dissemination (CRD). Additional searches were run on Medline and Embase for health economics, economic modelling and quality of life studies.

Table 18: Database date parameters and filters used

Database	Dates searched	Search filter used
Medline	2014 – 04 January 2019	Exclusions Health economics studies Health economics modelling studies Quality of life studies

Database	Dates searched	Search filter used
Embase	2014 – 04 January 2019	Exclusions Health economics studies Health economics modelling studies Quality of life studies
Centre for Research and Dissemination (CRD)	HTA - Inception – 04 January 2019 NHSEED - Inception to March 2015	None

Medline (Ovid) search terms

Palliative care/
Terminal care/
Hospice care/
palliat*.ti,ab.
Terminally III/
((terminal* or long term or longterm) adj2 (care* or caring or ill*)).ti,ab.
((dying or terminal) adj (phase* or stage*)).ti,ab.
life limit*.ti,ab.
Nursing Homes/
((care or nursing) adj2 (home or homes)).ti,ab.
Respite Care/
((respite or day) adj2 (care or caring)).ti,ab.
Hospices/
hospice*.ti,ab.
exp Advance Care Planning/
(advance* adj2 (plan* or decision* or directive*)).ti,ab.
living will*.ti,ab.
*Patient care planning/
*"Continuity of Patient Care"/
((advance* or patient*) adj3 (care or caring) adj3 (continu* or plan*)).ti,ab.
*Attitude to Death/
(attitude* adj3 (death* or dying*)).ti,ab.
*Physician-Patient Relations/
*Long-Term Care/
*"Delivery of Health Care"/
(end adj2 life).ti,ab.
EOLC.ti,ab.
((last or final) adj2 (year or month*) adj2 life).ti,ab.
((dying or death) adj2 (patient* or person* or people or care or caring)).ti,ab.
or/1-29
letter/
editorial/
news/

34.	exp historical article/
35.	Anecdotes as Topic/
35.	comment/
30. 37.	case report/
38.	(letter or comment*).ti.
39.	or/31-38
40.	randomized controlled trial/ or random*.ti,ab.
40.	39 not 40
41.	animals/ not humans/
42.	exp Animals, Laboratory/
43.	exp Animals, Laboratory/ exp Animal Experimentation/
44.	exp Models, Animal/
45. 46.	exp Rodentia/
-	
47.	(rat or rats or mouse or mice).ti. or/41-47
48.	
49.	30 not 48
50.	limit 49 to English language
51.	(exp child/ or exp pediatrics/ or exp infant/) not (exp adolescent/ or exp adult/ or exp middle age/ or exp aged/)
52.	50 not 51
53.	economics/
54.	value of life/
55.	exp "costs and cost analysis"/
56.	exp Economics, Hospital/
57.	exp Economics, medical/
58.	Economics, nursing/
59.	economics, pharmaceutical/
60.	exp "Fees and Charges"/
61.	exp budgets/
62.	budget*.ti,ab.
63.	cost*.ti.
64.	(economic* or pharmaco?economic*).ti.
65.	(price* or pricing*).ti,ab.
66.	(cost* adj2 (effectiv* or utilit* or benefit* or minimi* or unit* or estimat* or variable*)).ab.
67.	(financ* or fee or fees).ti,ab.
68.	(value adj2 (money or monetary)).ti,ab.
69.	or/53-68
70.	exp models, economic/
71.	*Models, Theoretical/
72.	*Models, Organizational/
73.	markov chains/
74.	monte carlo method/
75.	exp Decision Theory/
76.	(markov* or monte carlo).ti,ab.
77.	econom* model*.ti,ab.

78. (decision* adj2 (tree* or analy* or model*)).ti,ab. 79. or/70-78 80. quality-adjusted life years/ 81. sickness impact profile/ 82. (quality adj2 (wellbeing or well being)).ti,ab. 83. sickness impact profile.ti,ab. 84. disability adjusted life.ti,ab. 85. (qal* or qtime* or qwb* or daly*).ti,ab. 86. (euroqol* or eq5d* or eq 5*).ti,ab. 87. (qol* or hql* or hqol* or hqol* or hrqol*).ti,ab. 88. (health utility* or utility score* or disutilit* or utility value*).ti,ab. 89. (hui or hui1 or hui2 or hui3).ti,ab. 90. (health* year* equivalent* or hye or hyes).ti,ab. 91. discrete choice*.ti,ab. 92. rosser.ti,ab. 93. (willingness to pay or time tradeoff or time trade off or tto or standard gamble*).ti,ab. 94. (sf36* or sf 36* or short form 20 or shortform 36* or shortform36*).ti,ab. 95. (sf20 or sf 12* or short form 12* or shortform 12* or shortform12*).ti,ab. 97. (sf8* or sf 8* or short form 36* or shortform 6* or shortform36*).ti,ab. 98. (sf6* or sf 6* or short form 20 or shortform 12* or shortform12*).ti,ab. 97. <		
80.quality-adjusted life years/81.sickness impact profile/82.(quality adj2 (wellbeing or well being)).ti,ab.83.sickness impact profile.ti,ab.84.disability adjusted life.ti,ab.85.(qal* or qtime* or qwb* or daly*).ti,ab.86.(euroqol* or eq5d* or eq 5*).ti,ab.87.(qol* or hql* or hqol* or h qol* or hrqol* or hr qol*).ti,ab.88.(health utility* or utility score* or disutilit* or utility value*).ti,ab.89.(hui or hui1 or hui2 or hui3).ti,ab.90.(health* year* equivalent* or hye or hyes).ti,ab.91.discrete choice*.ti,ab.92.rosser.ti,ab.93.(willingness to pay or time tradeoff or time trade off or to or standard gamble*).ti,ab.94.(sf36* or sf 36* or short form 36* or shortform36*).ti,ab.95.(sf12* or sf 12* or short form 12* or shortform 12* or shortform12*).ti,ab.97.(sf8* or sf 6* or short form 8* or shortform6*).ti,ab.98.(sf6* or sf 6* or short form 6* or shortform6*).ti,ab.99.or/80-98	78.	(decision* adj2 (tree* or analy* or model*)).ti,ab.
 sickness impact profile/ (quality adj2 (wellbeing or well being)).ti,ab. sickness impact profile.ti,ab. disability adjusted life.ti,ab. disability adjusted life.ti,ab. (qal* or qtime* or qwb* or daly*).ti,ab. (qal* or qtime* or qyb* or daly*).ti,ab. (qol* or hql* or hqol* or hq of or hr qol*).ti,ab. (qol* or hql* or hqol* or h qol* or hrqol* or hr qol*).ti,ab. (health utility* or utility score* or disutilit* or utility value*).ti,ab. (hui or hui1 or hui2 or hui3).ti,ab. (health year* equivalent* or hye or hyes).ti,ab. (health* year* equivalent* or hye or hyes).ti,ab. (sf36* or sf 36* or short form 36* or shortform 36* or shortform36*).ti,ab. (sf12* or sf 12* or short form 12* or shortform 12* or shortform3*).ti,ab. (sf6* or sf 6* or short form 6* or shortform 6* or shortform6*).ti,ab. or/80-98 	79.	or/70-78
 82. (quality adj2 (wellbeing or well being)).ti,ab. 83. sickness impact profile.ti,ab. 84. disability adjusted life.ti,ab. 85. (qal* or qtime* or qwb* or daly*).ti,ab. 86. (euroqol* or eq5d* or eq 5*).ti,ab. 87. (qol* or hql* or hqol* or h qol* or hrqol* or hr qol*).ti,ab. 88. (health utility* or utility score* or disutilit* or utility value*).ti,ab. 89. (hui or hui1 or hui2 or hui3).ti,ab. 90. (health* year* equivalent* or hye or hyes).ti,ab. 91. discrete choice*.ti,ab. 92. rosser.ti,ab. 93. (willingness to pay or time tradeoff or time trade off or tto or standard gamble*).ti,ab. 94. (sf36* or sf 36* or short form 20 or shortform 36* or shortform36*).ti,ab. 95. (sf20 or sf 12* or short form 12* or shortform12*).ti,ab. 97. (sf8* or sf 8* or short form 8* or shortform 8* or shortform6*).ti,ab. 98. (sf6* or sf 6* or short form 6* or shortform 6* or shortform6*).ti,ab. 	80.	quality-adjusted life years/
 sickness impact profile.ti,ab. disability adjusted life.ti,ab. (qal* or qtime* or qwb* or daly*).ti,ab. (quroqol* or eq5d* or eq 5*).ti,ab. (qol* or hql* or hqol* or h qol* or hrqol* or hr qol*).ti,ab. (qol* or hql* or hqol* or h qol* or hrqol* or tr qol*).ti,ab. (health utility* or utility score* or disutilit* or utility value*).ti,ab. (hui or hui1 or hui2 or hui3).ti,ab. (health* year* equivalent* or hye or hyes).ti,ab. (health* year* equivalent* or hye or hyes).ti,ab. (willingness to pay or time tradeoff or time trade off or tto or standard gamble*).ti,ab. (sf36* or sf 36* or short form 36* or shortform 36* or shortform36*).ti,ab. (sf12* or sf 12* or short form 12* or shortform8*).ti,ab. (sf6* or sf 6* or short form 6* or shortform 6* or shortform6*).ti,ab. or/80-98 	81.	sickness impact profile/
84.disability adjusted life.ti,ab.85.(qal* or qtime* or qwb* or daly*).ti,ab.86.(euroqol* or eq5d* or eq 5*).ti,ab.87.(qol* or hql* or hqol* or h qol* or hrqol* or hr qol*).ti,ab.88.(health utility* or utility score* or disutilit* or utility value*).ti,ab.89.(hui or hui1 or hui2 or hui3).ti,ab.90.(health* year* equivalent* or hye or hyes).ti,ab.91.discrete choice*.ti,ab.92.rosser.ti,ab.93.(willingness to pay or time tradeoff or time trade off or to or standard gamble*).ti,ab.94.(sf36* or sf 36* or short form 36* or shortform 36* or shortform36*).ti,ab.95.(sf20 or sf 20 or short form 20 or shortform 12* or shortform12*).ti,ab.97.(sf8* or sf 6* or short form 8* or shortform 6* or shortform6*).ti,ab.98.(sf6* or sf 6* or short form 6* or shortform6*).ti,ab.99.or/80-98	82.	(quality adj2 (wellbeing or well being)).ti,ab.
 85. (qal* or qtime* or qwb* or daly*).ti,ab. 86. (euroqol* or eq5d* or eq 5*).ti,ab. 87. (qol* or hql* or hqol* or h qol* or hrqol* or hr qol*).ti,ab. 88. (health utility* or utility score* or disutilit* or utility value*).ti,ab. 89. (hui or hui1 or hui2 or hui3).ti,ab. 90. (health* year* equivalent* or hye or hyes).ti,ab. 91. discrete choice*.ti,ab. 92. rosser.ti,ab. 93. (willingness to pay or time tradeoff or time trade off or tto or standard gamble*).ti,ab. 94. (sf36* or sf 36* or short form 36* or shortform 36* or shortform36*).ti,ab. 95. (sf20 or sf 20 or short form 12* or shortform20).ti,ab. 96. (sf12* or sf 12* or short form 8* or shortform 8* or shortform8*).ti,ab. 98. (sf6* or sf 6* or short form 6* or shortform 6* or shortform6*).ti,ab. 99. or/80-98 	83.	sickness impact profile.ti,ab.
 86. (euroqol* or eq5d* or eq 5*).ti,ab. 87. (qol* or hql* or hqol* or h qol* or hrqol* or hr qol*).ti,ab. 88. (health utility* or utility score* or disutilit* or utility value*).ti,ab. 89. (hui or hui1 or hui2 or hui3).ti,ab. 90. (health* year* equivalent* or hye or hyes).ti,ab. 91. discrete choice*.ti,ab. 92. rosser.ti,ab. 93. (willingness to pay or time tradeoff or time trade off or tto or standard gamble*).ti,ab. 94. (sf36* or sf 36* or short form 36* or shortform 36* or shortform36*).ti,ab. 95. (sf20 or sf 20 or short form 20 or shortform 12* or shortform12*).ti,ab. 96. (sf12* or sf 12* or short form 8* or shortform 8* or shortform8*).ti,ab. 97. (sf8* or sf 6* or short form 6* or shortform 6* or shortform6*).ti,ab. 98. (sf6* or sf 6* or short form 6* or shortform 6* or shortform6*).ti,ab. 	84.	disability adjusted life.ti,ab.
 87. (qol* or hql* or hqol* or h qol* or hrqol* or hr qol*).ti,ab. 88. (health utility* or utility score* or disutilit* or utility value*).ti,ab. 89. (hui or hui1 or hui2 or hui3).ti,ab. 90. (health* year* equivalent* or hye or hyes).ti,ab. 91. discrete choice*.ti,ab. 92. rosser.ti,ab. 93. (willingness to pay or time tradeoff or time trade off or tto or standard gamble*).ti,ab. 94. (sf36* or sf 36* or short form 36* or shortform 36* or shortform36*).ti,ab. 95. (sf20 or sf 20 or short form 20 or shortform 20 or shortform20).ti,ab. 96. (sf12* or sf 12* or short form 12* or shortform 12* or shortform3*).ti,ab. 97. (sf8* or sf 6* or short form 8* or shortform8*).ti,ab. 98. (sf6* or sf 6* or short form 6* or shortform6*).ti,ab. 99. or/80-98 	85.	(qal* or qtime* or qwb* or daly*).ti,ab.
 88. (health utility* or utility score* or disutilit* or utility value*).ti,ab. 89. (hui or hui1 or hui2 or hui3).ti,ab. 90. (health* year* equivalent* or hye or hyes).ti,ab. 91. discrete choice*.ti,ab. 92. rosser.ti,ab. 93. (willingness to pay or time tradeoff or time trade off or tto or standard gamble*).ti,ab. 94. (sf36* or sf 36* or short form 36* or shortform 36* or shortform36*).ti,ab. 95. (sf20 or sf 20 or short form 20 or shortform 12* or shortform12*).ti,ab. 96. (sf12* or sf 12* or short form 8* or shortform 8* or shortform8*).ti,ab. 97. (sf8* or sf 6* or short form 6* or shortform 6* or shortform6*).ti,ab. 98. (sf6* or sf 6* or short form 6* or shortform 6* or shortform6*).ti,ab. 	86.	(euroqol* or eq5d* or eq 5*).ti,ab.
 89. (hui or hui1 or hui2 or hui3).ti,ab. 90. (health* year* equivalent* or hye or hyes).ti,ab. 91. discrete choice*.ti,ab. 92. rosser.ti,ab. 93. (willingness to pay or time tradeoff or time trade off or tto or standard gamble*).ti,ab. 94. (sf36* or sf 36* or short form 36* or shortform 36* or shortform36*).ti,ab. 95. (sf20 or sf 20 or short form 20 or shortform 20 or shortform20).ti,ab. 96. (sf12* or sf 12* or short form 12* or shortform 12* or shortform12*).ti,ab. 97. (sf8* or sf 8* or short form 8* or shortform 8* or shortform8*).ti,ab. 98. (sf6* or sf 6* or short form 6* or shortform6*).ti,ab. 99. or/80-98 	87.	(qol* or hql* or hqol* or h qol* or hrqol* or hr qol*).ti,ab.
90.(health* year* equivalent* or hye or hyes).ti,ab.91.discrete choice*.ti,ab.92.rosser.ti,ab.93.(willingness to pay or time tradeoff or time trade off or tto or standard gamble*).ti,ab.94.(sf36* or sf 36* or short form 36* or shortform 36* or shortform36*).ti,ab.95.(sf20 or sf 20 or short form 20 or shortform 20 or shortform20).ti,ab.96.(sf12* or sf 12* or short form 12* or shortform 12* or shortform12*).ti,ab.97.(sf8* or sf 8* or short form 8* or shortform 8* or shortform8*).ti,ab.98.(sf6* or sf 6* or short form 6* or shortform 6* or shortform6*).ti,ab.99.or/80-98	88.	(health utility* or utility score* or disutilit* or utility value*).ti,ab.
91.discrete choice*.ti,ab.92.rosser.ti,ab.93.(willingness to pay or time tradeoff or time trade off or tto or standard gamble*).ti,ab.94.(sf36* or sf 36* or short form 36* or shortform 36* or shortform36*).ti,ab.95.(sf20 or sf 20 or short form 20 or shortform 20 or shortform20).ti,ab.96.(sf12* or sf 12* or short form 12* or shortform 12* or shortform12*).ti,ab.97.(sf8* or sf 8* or short form 8* or shortform 8* or shortform8*).ti,ab.98.(sf6* or sf 6* or short form 6* or shortform 6* or shortform6*).ti,ab.99.or/80-98	89.	(hui or hui1 or hui2 or hui3).ti,ab.
92.rosser.ti,ab.93.(willingness to pay or time tradeoff or time trade off or tto or standard gamble*).ti,ab.94.(sf36* or sf 36* or short form 36* or shortform 36* or shortform36*).ti,ab.95.(sf20 or sf 20 or short form 20 or shortform 20 or shortform20).ti,ab.96.(sf12* or sf 12* or short form 12* or shortform 12* or shortform12*).ti,ab.97.(sf8* or sf 8* or short form 8* or shortform 8* or shortform8*).ti,ab.98.(sf6* or sf 6* or short form 6* or shortform 6* or shortform6*).ti,ab.99.or/80-98	90.	(health* year* equivalent* or hye or hyes).ti,ab.
 93. (willingness to pay or time tradeoff or time trade off or tto or standard gamble*).ti,ab. 94. (sf36* or sf 36* or short form 36* or shortform 36* or shortform36*).ti,ab. 95. (sf20 or sf 20 or short form 20 or shortform 20 or shortform20).ti,ab. 96. (sf12* or sf 12* or short form 12* or shortform 12* or shortform12*).ti,ab. 97. (sf8* or sf 8* or short form 8* or shortform 8* or shortform8*).ti,ab. 98. (sf6* or sf 6* or short form 6* or shortform 6* or shortform6*).ti,ab. 99. or/80-98 	91.	discrete choice*.ti,ab.
94. (sf36* or sf 36* or short form 36* or shortform 36* or shortform36*).ti,ab. 95. (sf20 or sf 20 or short form 20 or shortform 20 or shortform20).ti,ab. 96. (sf12* or sf 12* or short form 12* or shortform 12* or shortform12*).ti,ab. 97. (sf8* or sf 8* or short form 8* or shortform 8* or shortform8*).ti,ab. 98. (sf6* or sf 6* or short form 6* or shortform 6* or shortform6*).ti,ab. 99. or/80-98	92.	rosser.ti,ab.
95. (sf20 or sf 20 or short form 20 or shortform 20 or shortform20).ti,ab. 96. (sf12* or sf 12* or short form 12* or shortform 12* or shortform12*).ti,ab. 97. (sf8* or sf 8* or short form 8* or shortform 8* or shortform8*).ti,ab. 98. (sf6* or sf 6* or short form 6* or shortform 6* or shortform6*).ti,ab. 99. or/80-98	93.	(willingness to pay or time tradeoff or time trade off or tto or standard gamble*).ti,ab.
96.(sf12* or sf 12* or short form 12* or shortform 12* or shortform12*).ti,ab.97.(sf8* or sf 8* or short form 8* or shortform 8* or shortform8*).ti,ab.98.(sf6* or sf 6* or short form 6* or shortform 6* or shortform6*).ti,ab.99.or/80-98	94.	(sf36* or sf 36* or short form 36* or shortform 36* or shortform36*).ti,ab.
97.(sf8* or sf 8* or short form 8* or shortform 8* or shortform8*).ti,ab.98.(sf6* or sf 6* or short form 6* or shortform 6* or shortform6*).ti,ab.99.or/80-98	95.	(sf20 or sf 20 or short form 20 or shortform 20 or shortform20).ti,ab.
98.(sf6* or sf 6* or short form 6* or shortform 6* or shortform6*).ti,ab.99.or/80-98	96.	(sf12* or sf 12* or short form 12* or shortform 12* or shortform12*).ti,ab.
99. or/80-98	97.	(sf8* or sf 8* or short form 8* or shortform 8* or shortform8*).ti,ab.
	98.	(sf6* or sf 6* or short form 6* or shortform 6* or shortform6*).ti,ab.
100. 52 and (69 or 79 or 99)	99.	or/80-98
	100.	52 and (69 or 79 or 99)

Embase (Ovid) search terms

1

1.	*Palliative therapy/
2.	*Terminal care/
3.	*Hospice care/
4.	palliat*.ti,ab.
5.	*Terminally ill patient/
6.	((terminal* or long term or longterm) adj2 (care* or caring or ill*)).ti,ab.
7.	((dying or terminal) adj (phase* or stage*)).ti,ab.
8.	life limit*.ti,ab.
9.	*Nursing home/
10.	((care or nursing) adj2 (home or homes)).ti,ab.
11.	*Respite Care/
12.	((respite or day) adj2 (care or caring)).ti,ab.
13.	*Hospice/
14.	hospice*.ti,ab.
15.	*Patient care planning/
16.	(advance* adj2 (plan* or decision* or directive*)).ti,ab.
17.	living will*.ti,ab.
18.	*Patient care/

19.	((advance* or patient*) adj3 (care or caring) adj3 (continu* or plan*)).ti,ab.
20.	*Attitude to Death/
21.	(attitude* adj3 (death* or dying*)).ti,ab.
22.	*Doctor patient relation/
23.	*Long term care/
24.	*Health care delivery/
25.	(end adj2 life).ti,ab.
26.	EOLC.ti,ab.
27.	((last or final) adj2 (year or month*) adj2 life).ti,ab.
28.	((dying or death) adj2 (patient* or person* or people or care or caring)).ti,ab.
29.	or/1-28
30.	letter.pt. or letter/
31.	note.pt.
32.	editorial.pt.
33.	case report/ or case study/
34.	(letter or comment*).ti.
35.	or/30-34
36.	randomized controlled trial/ or random*.ti,ab.
37.	35 not 36
38.	animal/ not human/
39.	nonhuman/
40.	exp Animal Experiment/
41.	exp Experimental Animal/
42.	animal model/
43.	exp Rodent/
44.	(rat or rats or mouse or mice).ti.
45.	or/37-44
46.	29 not 45
47.	limit 46 to English language
48.	(exp child/ or exp pediatrics/ or exp infant/) not (exp adolescent/ or exp adult/ or exp middle age/ or exp aged/)
49.	47 not 48
50.	health economics/
51.	exp economic evaluation/
52.	exp health care cost/
53.	exp fee/
54.	budget/
55.	funding/
56.	budget*.ti,ab.
57.	cost*.ti.
58.	(economic* or pharmaco?economic*).ti.

59.	(price* or pricing*).ti,ab.
60.	(cost* adj2 (effectiv* or utilit* or benefit* or minimi* or unit* or estimat* or variable*)).ab.
61.	(financ* or fee or fees).ti,ab.
62.	(value adj2 (money or monetary)).ti,ab.
63.	or/50-62
64.	statistical model/
65.	exp economic aspect/
66.	64 and 65
67.	*theoretical model/
68.	*nonbiological model/
69.	stochastic model/
70.	decision theory/
71.	decision tree/
72.	monte carlo method/
73.	(markov* or monte carlo).ti,ab.
74.	econom* model*.ti,ab.
75.	(decision* adj2 (tree* or analy* or model*)).ti,ab.
76.	or/66-75
77.	quality-adjusted life years/
78.	"quality of life index"/
79.	short form 12/ or short form 20/ or short form 36/ or short form 8/
80.	sickness impact profile/
81.	(quality adj2 (wellbeing or well being)).ti,ab.
82.	sickness impact profile.ti,ab.
83.	disability adjusted life.ti,ab.
84.	(qal* or qtime* or qwb* or daly*).ti,ab.
85.	(euroqol* or eq5d* or eq 5*).ti,ab.
86.	(qol* or hql* or hqol* or h qol* or hrqol* or hr qol*).ti,ab.
87.	(health utility* or utility score* or disutilit* or utility value*).ti,ab.
88.	(hui or hui1 or hui2 or hui3).ti,ab.
89.	(health* year* equivalent* or hye or hyes).ti,ab.
90.	discrete choice*.ti,ab.
91.	rosser.ti,ab.
92.	(willingness to pay or time tradeoff or time trade off or tto or standard gamble*).ti,ab.
93.	(sf36* or sf 36* or short form 36* or shortform 36* or shortform36*).ti,ab.
94.	(sf20 or sf 20 or short form 20 or shortform 20 or shortform20).ti,ab.
95.	(sf12* or sf 12* or short form 12* or shortform 12* or shortform12*).ti,ab.
96.	(sf8* or sf 8* or short form 8* or shortform 8* or shortform8*).ti,ab.
07	(of 6* or of 6* or obort form 6* or obortform 6* or obortform 6*) ti ob
97.	(sf6* or sf 6* or short form 6* or shortform 6* or shortform6*).ti,ab.

99.	49 and (63 or 76 or 98)
-----	-------------------------

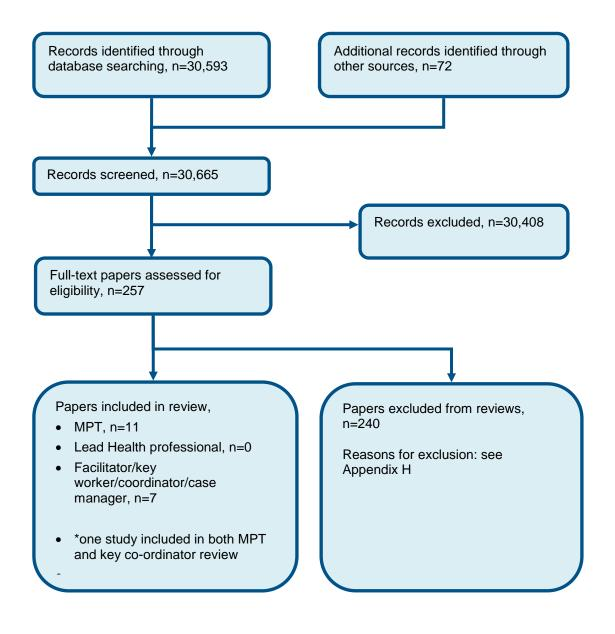
T

#1.	MeSH DESCRIPTOR Palliative Care IN NHSEED, HTA
#2.	MeSH DESCRIPTOR Terminal Care IN NHSEED, HTA
#3.	MeSH DESCRIPTOR Hospice Care IN NHSEED, HTA
#4.	(palliat*) IN NHSEED, HTA
#5.	MeSH DESCRIPTOR Terminally III IN NHSEED, HTA
#6.	(((terminal* or long term or longterm) adj2 (care* or caring or ill*))) IN NHSEED, HTA
#7.	(((dying or terminal) adj (phase* or stage*))) IN NHSEED, HTA
#8.	(life limit*) IN NHSEED, HTA
#9.	MeSH DESCRIPTOR Nursing Homes IN NHSEED, HTA
#10.	(((care or nursing) adj2 (home or homes))) IN NHSEED, HTA
#11.	MeSH DESCRIPTOR Respite Care IN NHSEED, HTA
#12.	(((respite or day) adj2 (care or caring))) IN NHSEED, HTA
#13.	MeSH DESCRIPTOR Hospices IN NHSEED, HTA
#14.	(hospice*) IN NHSEED, HTA
#15.	MeSH DESCRIPTOR Advance Care Planning EXPLODE ALL TREES IN NHSEED, HTA
#16.	((advance* adj2 (plan* or decision* or directive*))) IN NHSEED, HTA
#17.	(living will*) IN NHSEED, HTA
#18.	MeSH DESCRIPTOR Patient Care Planning IN NHSEED, HTA
#19.	MeSH DESCRIPTOR Continuity of Patient Care IN NHSEED, HTA
#20.	(((advance* or patient*) adj3 (care or caring) adj3 (continu* or plan*))) IN NHSEED, HTA
#21.	MeSH DESCRIPTOR Attitude to Death IN NHSEED, HTA
#22.	((attitude* adj3 (death* or dying*))) IN NHSEED, HTA
#23.	MeSH DESCRIPTOR Physician-Patient Relations IN NHSEED, HTA
#24.	MeSH DESCRIPTOR Long-Term Care IN NHSEED, HTA
#25.	MeSH DESCRIPTOR Delivery of Health Care IN NHSEED, HTA
#26.	((end adj2 life)) IN NHSEED, HTA
#27.	(EOLC) IN NHSEED, HTA
#28.	(((last or final) adj2 (year or month*) adj2 life)) IN NHSEED, HTA
#29.	(((dying or death) adj2 (patient* or person* or people or care or caring))) IN NHSEED, HTA
#30.	#1 OR #2 OR #3 OR #4 OR #5 OR #6 OR #7 OR #8 OR #9 OR #10 OR #11 OR #12 OR #13 OR #14 OR #15 OR #16 OR #17 OR #18 OR #19 OR #20 OR #21 OR #22 OR #23 OR #24 OR #25 OR #26 OR #27 OR #28 OR #29
#31.	(#30) IN NHSEED
#32.	(#30) IN HTA

2

Appendix C: Clinical evidence selection

Figure 1: Flow chart of clinical study selection for the review of what is the best composition of a multiprofessional team to facilitate the continuity and coordination of care for people who are in their last year of life



2 3

1

Appendix D: Clinical evidence tables

Study	Brumley 2003 ³⁶
Study type	RCT (Patient randomised; Parallel)
Number of studies (number of participants)	1 (n=297)
Countries and setting	Conducted in USA; Setting: Southern California TriCentral Service Hospice
Line of therapy	Not applicable
Duration of study	Intervention + follow up: 2 years (September 2002-March 2004)
Method of assessment of guideline condition	Adequate method of assessment/diagnosis: Physicians are asked to refer any patient to the TCPC Program if the physician 'would not be surprised if this patient died in the next year'
Stratum	Adults (aged 18 years or over).
Subgroup analysis within study	Not applicable
Inclusion criteria	Kaiser Permanente (KP) hospice homebound patients who had a diagnosis of a life threatening disease, primarily Chronic obstructive pulmonary disease (COPD), Chronic heart failure (CHF), or cancer; two or more emergency department visits or hospital admissions in the past year, and limited life expectancy (not more than approximately one year to live)
Exclusion criteria	Not stated
Recruitment/selection of patients	Referrals originate from many sources, including physicians, discharge planners, home health nurses, and social workers
Age, gender and ethnicity	Age - Other: Not stated. Gender (M:F): Not stated. Ethnicity: 18% Asian/Pacific Islanders, 13% Hawaiian, 4% Latino, 2% other
Further population details	1. Any specific population:
Extra comments	
Indirectness of population	No indirectness
Interventions	(n=210) Intervention 1: Multiprofessional team service. The TriCentral Palliative Care (TCPC) program is an interdisciplinary home-based program for patients at the end of life. The program offers enhanced pain control, symptom management and psychosocial support to improve quality of life. By blending palliative care and curative measures, the TCP program provides gradual transition for patients allowing them to retain their primary physician while receiving home visits from the palliative care team and physician. The program uses an interdisciplinary approach that focuses on the patient and family and in which care is provided by a core team consisting of a physician, nurse and social worker with expertise in pain control, other symptom

Study	Brumley 2003 ³⁶
	management and psychosocial intervention. Patients are assigned a palliative care physician who coordinates care from a variety of health care practitioners (including the patients' primary care physician), thus preventing service fragmentation. Home visits are provided by all team members (including physicians) to provide medical care, support and education as needed by patients and their caregivers. On-going care management to fill gaps in care is provided to ensure that the patients' medical, social and spiritual needs are being met. Telephone support and afterhours visits are available 24/7, as needed by the patient. ACP that empowers patients and their family to make informed decisions and choices of care about EOLC is provided Duration 1.5 year. Concurrent medication/care: Usual primary care (n=348) Intervention 2: Usual care. Kaiser Permanente hospice patients who did not receive the TCPC program. Duration 1.5 year. Concurrent medication/care: Not stated.
Funding	Other (The study was funded by the Kaiser Permanente Garfield Memorial Fund)

RESULTS (NUMBERS ANALYSED) AND RISK OF BIAS FOR COMPARISON: MULTIPROFESSIONAL PALLIATIVE CARE PROGRAM (TCPC) versus USUAL CARE

Protocol outcome 1: Number of hospital visits

- Actual outcome for Adults (aged 18 years or over): Hospital visits at end of follow-up; Group 1: mean 2.359 (SD 10.96); n=161, Group 2: mean 9.352 (SD 10.82); n=139; Risk of bias: All domain - Very high, Selection - Very high, Blinding - High, Incomplete outcome data - Low, Outcome reporting - Low, Measurement - Low, Crossover - Low; Indirectness of outcome: No indirectness; Baseline details: Not reported; Group 1 Number missing: 51, Reason: did not die; Group 2 Number missing: 209, Reason: did not die

Protocol outcome 2: Number of visits to accident and emergency

- Actual outcome for Adults (aged 18 years or over): Emergency department visits at end of follow-up; Group 1: mean 0.93 (SD 2.51); n=161, Group 2: mean 2.297 (SD 0.92); n=139; Risk of bias: All domain - Very high, Selection - Very high, Blinding - High, Incomplete outcome data - Low, Outcome reporting - Low, Measurement - Low, Crossover - Low; Indirectness of outcome: No indirectness; Baseline details: Not reported; Group 1 Number missing: 51, Reason: did not die; Group 2 Number missing: 209, Reason: did not die

Protocol outcome 3: Use of community services

- Actual outcome for Adults (aged 18 years or over): Physician visits at end of follow-up; Group 1: mean 5.335 (SD 13.97); n=161, Group 2: mean 11.089 (SD 13.81); n=139; Risk of bias: All domain - Very high, Selection - Very high, Blinding - High, Incomplete outcome data - Low, Outcome reporting - Low, Measurement - Low, Crossover - Low; Indirectness of outcome: No indirectness; Baseline details: Not reported; Group 1 Number missing: 51, Reason: did not die; Group 2 Number missing: 209, Reason: did not die

- Actual outcome for Adults (aged 18 years or over): Skilled nursing care visits at end of follow-up; Group 1: mean 0.851 (SD 11); n=161, Group 2: mean 4.575 (SD 10.87); n=139; Risk of bias: All domain - Very high, Selection - Very high, Blinding - High, Incomplete outcome data - Low, Outcome reporting - Low, Measurement - Low, Crossover - Low; Indirectness of outcome; No indirectness; Baseline details; Not reported; Group 1 Number missing; 51.

Study	Brumley 2003 ³⁶
Reason: did not die; Group 2 Number missin	
	r over): Total home health visits at end of follow-up; Group 1: mean 35.048 (SD 31.83); n=161, Group 2:
mean 13.247 (SD 31.44); n=139; Risk of bias: All domain - Very high, Selection - Very high, Blinding - High, Incomplete outcome data - Low, Outcome reporting - Low, Measurement - Low, Crossover - Low; Indirectness of outcome: No indirectness; Baseline details: Not reported; Group 1 Number missing	
51, Reason: did not die; Group 2 Number mi	
51, Reason. did not die, Group 2 Number mi	ssing. 209, Reason. did not die
Protocol outcome 4: Preferred and actual pla	ce of death
•	r over): People dying at home at end of follow-up; Group 1: 138/159, Group 2: 79/139; Risk of bias: All
	nding - High, Incomplete outcome data - Low, Outcome reporting - Low, Measurement - Low, Crossover -
	ctness, Comments: Preferred place of death not reported; Baseline details: Not reported; Group 1 Number
missing: 51, Reason: did not die; Group 2 Nu	Imber missing: 209, Reason: did not die

Protocol outcomes not reported by the	Quality of life; Hospitalisation; Number of unscheduled admissions; Length of survival; Staff satisfaction;
study	Avoidable/inappropriate admissions to ICU; Inappropriate resuscitation; Patient/carer reported outcomes
	(satisfaction); Preferred and actual place of care; Length of stay

Study	Brumley 2007 ³⁴
Study type	RCT (Patient randomised; Parallel)
Number of studies (number of participants)	1 (n=297)
Countries and setting	Conducted in USA; Setting: Two group-model, closed-panel, non-profit health maintenance organisations (HMOs) providing integrated healthcare services in Hawaii and Colorado. Colorado site (Denver): > 500 physicians (all medical specialties) in 16 separate ambulatory medical offices spread across a great metropolitan area; HMO contracts with outside providers for ED, hospital home health and hospice care. Hawaii site (Oahu): 18 medical offices, 317 medical group physicians; HMO provides all outpatient and most inpatient care (217-bed medical centre, internal home health agency); outside provider referral for hospice care.
Line of therapy	Not applicable
Duration of study	Intervention + follow up: 2 years (September 2002-March 2004)
Method of assessment of guideline condition	Adequate method of assessment/diagnosis: To determine life expectancy, the primary care physician care was asked, 'would you be surprised if this patient died in the next year?'. Patients with physician responses indicating no surprise if the patient died within the next year were included in the study
Stratum	Adults (aged 18 years or over)
Subgroup analysis within study	Stratified then randomised

Study	Brumley 2007 ³⁴
Inclusion criteria	Patients eligible to participate in the study must have a primary diagnosis of chronic heart failure, chronic obstructive pulmonary disease or cancer and a life expectancy of 12 months or less, have visited the emergency department or hospital at least once within the previous year, and scored 70% or less on the Palliative Performance Scale (modified Karnofski scale ranking health condition from 0, death to 100, normal used to assess severity of illness).
Exclusion criteria	Not stated
Recruitment/selection of patients	Participants were enrolled and followed from September 2002 to August 2004. Discharge planners, primary care physicians, and other specialty physicians referred potentially eligible terminally ill patients to the study.
Age, gender and ethnicity	Age - Mean (SD): Intervention group 73.9 (11.1), control group 73.7 (13). Gender (M:F): Intervention group 80/65; control group 71/81. Ethnicity: 18% Asian/Pacific Islanders, 13% Hawaiian, 4% Latino, 2% other
Further population details	1. Any specific population:
Extra comments	Primary diagnosis in intervention (n=145) and control group (n=152), respectively: cancer 64, 74; CHF 45, 52; COPD 36, 26. Baseline characteristics (mean (SD)) in intervention (n=145) and control group (n=152), respectively: Palliative performance scale score 57.8 (13.1), 58.5 (12.0); satisfaction 40.8(5.2), 39.3 (6.2).
Indirectness of population	No indirectness
Interventions	(n=155) Intervention 1: Multiprofessional team service. The IHPC program is an interdisciplinary home- based program designed to provide treatment with the primary intent of enhancing comfort, managing symptoms and improving quality of life. The program uses an interdisciplinary team approach: core care team consists of patient and family, physician, nurse and a social worker with expertise in symptom management and bio-psychosocial intervention; responsible for coordinating and managing care across all settings and providing assessment, evaluation, planning, care delivery, follow up, monitoring and continuous reassessment of care. Upon admission, the team assesses the physical, medical, psychological, social and spiritual needs of the patient and family. All patients received initial assessments from physicians, nurses and social workers. Additional team members, including spiritual counsellor, or chaplain, bereavement, coordinator, home health aide, pharmacist, dietician, volunteer, physical therapist, occupational therapist, and speech therapist, join the core care team in service provision as needed. The team convenes to develop a care plan in accordance with the wishes of the patient and the family. Frequency of medical visits is based on individual needs of the patients. Physicians conduct home visits and are available along with nursing services on a 24-hrs on-call basis. In addition, advanced care planning is provided that involves patients and their families in making informed decisions and choices about care goals and EOLC. The team provides education, support and medical care to the patients and families. Additionally, patients and families are trained in the use of medications, self-management of skills and crisis intervention in the home with the goal of stabilising the patient and minimising excessive ED visits and acute care admissions. Duration 2 years. Concurrent medication/care: Customary and standard care within individual health benefit limits in addition to IHPC program.

Study	Brumley 2007 ³⁴
	(n=155) Intervention 2: Usual care. Standard care to meet the needs of the patients and followed Medicare guidelines for home healthcare criteria. These services included various amounts and levels of home health services, acute care services, primary care services and hospice care. Patients were treated for conditions and symptoms when they presented them to the attending physicians. Additionally, they received on-going home care when they met the Medicare-certified criteria for an acute condition. Duration 2 years. Concurrent medication/care: Not stated.
Funding	Other (The study was funded by the Kaiser Permanente Garfield Memorial Fund)

RESULTS (NUMBERS ANALYSED) AND RISK OF BIAS FOR COMPARISON: MULTIPROFESSIONAL IN-HOUSE PALLIATIVE CARE TEAM SERVICE versus USUAL CARE

Protocol outcome 1: Hospitalisation

- Actual outcome for Adults (aged 18 years or over): People hospitalised at end of follow-up; Group 1: 52/145, Group 2: 94/152; Risk of bias: All domain - High, Selection - High, Blinding - Low, Incomplete outcome data - Low, Outcome reporting - Low, Measurement - Low, Crossover - Low; Indirectness of outcome: No indirectness; Baseline details: No significant differences between groups in baseline measures other than satisfaction (those randomised to intervention demonstrated significantly higher satisfaction with services at baseline than those assigned to usual care); Group 1 Number missing: 10, Reason: 2 withdrew from study, 8 died before intervention; Group 2 Number missing: 3, Reason: 3 withdrew from study

Protocol outcome 2: Number of visits to accident and emergency

- Actual outcome for Adults (aged 18 years or over): People accessing emergency department at end of follow-up; Group 1: 29/145, Group 2: 50/152; Risk of bias: All domain - High, Selection - High, Blinding - Low, Incomplete outcome data - Low, Outcome reporting - Low, Measurement - Low, Crossover - Low; Indirectness of outcome: Serious indirectness, Comments: People accessing service, not n of visits; Baseline details: No significant differences between groups in baseline measures other than satisfaction (those randomised to intervention demonstrated significantly higher satisfaction with services at baseline than those assigned to usual care); Group 1 Number missing: 10, Reason: 2 withdrew from study, 8 died before intervention; Group 2 Number missing: 3, Reason: 3 withdrew from study

Protocol outcome 3: Use of community services

- Actual outcome for Adults (aged 18 years or over): People enrolled in hospice at end of follow-up; Group 1: 36/145, Group 2: 55/152; Risk of bias: All domain - High, Selection - High, Blinding - Low, Incomplete outcome data - Low, Outcome reporting - Low, Measurement - Low, Crossover - Low; Indirectness of outcome: No indirectness; Baseline details: No significant differences between groups in baseline measures other than satisfaction (those randomised to intervention demonstrated significantly higher satisfaction with services at baseline than those assigned to usual care); Group 1 Number missing: 10, Reason: 2 withdrew from study, 8 died before intervention; Group 2 Number missing: 3, Reason: 3 withdrew from study

Protocol outcome 4: Preferred and actual place of death

- Actual outcome for Adults (aged 18 years or over): People dying at home at end of follow-up; OR 2.2 (95%CI 1.3 to 3.7) (75% (n=223) of people

 \odot

NICE 2017. All rights reserved. Subject to Notice of rights

Brumley 2007³⁴

included in the final analysis died during the study period; for 98% (n=219) of these site of death data was available. Intervention group: 71% died at home; control group: 51% died at home. OR data: controlling for age, survival time and medical condition); Risk of bias: All domain - High, Selection - High, Blinding - Low, Incomplete outcome data - Low, Outcome reporting - Low, Measurement - Low, Crossover - Low; Indirectness of outcome: Serious indirectness, Comments: Preferred place of death not reported; Baseline details: No significant differences between groups in baseline measures other than satisfaction (those randomised to intervention demonstrated significantly higher satisfaction with services at baseline than those assigned to usual care);

Protocol outcome 5: Length of survival

- Actual outcome for Adults (aged 18 years or over): Survival after enrolment at end of follow-up; Group 1: mean 196 (SD 164); n=145, Group 2: mean 242 (SD 200); n=152; Risk of bias: All domain - High, Selection - High, Blinding - Low, Incomplete outcome data - Low, Outcome reporting - Low, Measurement - Low, Crossover - Low; Indirectness of outcome: No indirectness; Baseline details: No significant differences between groups in baseline measures other than satisfaction (those randomised to intervention demonstrated significantly higher satisfaction with services at baseline than those assigned to usual care);

Protocol outcome 6: Patient/carer reported outcomes (satisfaction)

- Actual outcome for Adults (aged 18 years or over): Satisfaction with care at 90 days; OR 3.37 (95%CI 0.65 to 4.96); Risk of bias: All domain - Very high, Selection - High, Blinding - High, Incomplete outcome data - High, Outcome reporting - High, Measurement - Low, Crossover - Low; Indirectness of outcome: No indirectness; Baseline details: No significant differences between groups in baseline measures other than satisfaction (those randomised to intervention demonstrated significantly higher satisfaction with services at baseline than those assigned to usual care);

Protocol outcomes not reported by the study Quality of life; Number of hospital visits; Number of unscheduled admissions Define; Staff satisfaction; Avoidable/inappropriate admissions to ICU; Inappropriate resuscitation; Preferred and actual place of care; Length of stay

Study	Gade 2008 ⁷¹
Study type	RCT (Patient randomised; Parallel)
Number of studies (number of participants)	1 (n=517)
Countries and setting	Conducted in USA; Setting: San Francisco and Portland hospitals as part of a managed care organisation's MCO delivery system. Denver's community hospital had a contract with the MCO.
Line of therapy	Not applicable
Duration of study	Intervention time: 6 months
Method of assessment of guideline condition	Adequate method of assessment/diagnosis: Attending physician indicated they would not be surprised if the participant died within 1 year
Stratum	Adults (aged 18 years or over):

Study	Gade 2008 ⁷¹
Subgroup analysis within study	Not applicable
Inclusion criteria	Eligible patients were 18 or more years of age, hospitalised with at least one life-limiting diagnosis and whose attending physician indicated they would not be surprised if the patient died within 1 year.
Exclusion criteria	Patients were excluded if they had impaired cognitive status and no surrogate or were currently enrolled in hospice or other PC studies.
Recruitment/selection of patients	Referrals were received from all medical services and inpatients units, Monday-Friday
Age, gender and ethnicity	Age - Mean (SD): Intervention group:73.6 (12.6); 73.1(13.2). Gender (M:F): 229/283. Ethnicity:
Further population details	1. Any specific population: Not applicable
Extra comments	Characteristics at baseline for intervention and control group, respectively: quality of life, median (IQR) 4 (1,7), 4 (2,6); life limiting diagnosis, cancer n=64, n=95; chronic heart failure n=21, n=17; myocardial infarction n=3, n=6; other heart disease n=7, n=3; COPD n=31, n=35; other pulmonary disease n=3, n=3; ESRD n=10, n=2; organ failure n=29, n=28; stroke n=20, n=10; dementia n=8, n=13.
Indirectness of population	No indirectness
Interventions	 (n=280) Intervention 1: Multiprofessional team service. Interdisciplinary inpatient palliative care consultative service (IPCS) included a palliative care physician and nurse, hospital social worker and chaplain. In Denver and Portland teams were newly formed, while in San Francisco the team had been operating for 1 year. All teams provided care in accordance with key palliative care components: assessment of patient knowledge and perception of disease, discussion of medical issues, assisting patient to identify personal goals for end of life care, assessment and management of physical symptoms, assessment and management of psychological, spiritual, and practical needs, assessment of discharge planning. The team met prior to each consultation to share what was known about the patient from the medical record, baseline questionnaire, and hospital providers. The entire team met with the patient/family to address symptoms, diagnosis, prognosis and goals of care. After the patient/family meeting, the team convened to synthesize a palliative care plan and organise follow-up. IPCS provided consultation on intervention patients to the attending involved subspecialists and staff on all aspects of PC. Team was available Mon-Fri but a PC physician was on call after hours Duration 6 months follow up. Concurrent medication/care: Not stated Comments: To ensure treatment consistency there were biweekly telephone conferences among the 3 sites to review cases and promote protocol adherence.
Funding	medication/care: Usual hospital care Other (Garfield memorial fund)
i unung	

RESULTS (NUMBERS ANALYSED) AND RISK OF BIAS FOR COMPARISON: INPATIENT PALLIATIVE CARE CONSULTATIVE SERVICE versus

Gade 2008⁷¹

USUAL CARE

Protocol outcome 1: Quality of life

- Actual outcome for Adults (aged 18 years or over): Self-reported quality of life at end of follow-up; Group 1: mean 6.4 (SD 2.3); n=199, Group 2: mean 6.3 (SD 2.1); n=191; Modified City of Hope Patient Questionnaire 0-10 Top=High is good outcome; Risk of bias: All domain - Very high, Selection - High, Blinding - High, Incomplete outcome data - High, Outcome reporting - Low, Measurement - Low, Crossover - Low, Comments - ; Indirectness of outcome: Serious indirectness, Comments: combined patient and proxy responses; Baseline details: There were no differences in any baseline measures between groups, except for the life-limiting diagnoses of stroke and end-stage renal disease.; Group 1 Number missing: 81, Reason: 5 withdrew their consent and were dropped from the study, 76 not stated; Group 2 Number missing: 46, Reason: 46 not stated

Protocol outcome 2: Length of stay

- Actual outcome for Adults (aged 18 years or over): Index hospitalization length of stay (days) at end of index hospitalisation; Risk of bias: Very high; Indirectness of outcome: No indirectness

- Actual outcome for Adults (aged 18 years or over): Hospice length of stay (days) at end of follow-up; Risk of bias: All domain - Very high, Selection - High, Blinding - High, Incomplete outcome data - Low, Outcome reporting - Low, Measurement - Low, Crossover - Low, Comments - Blinding/performance scores high also considering the difference in care delivery in different sites; Indirectness of outcome: No indirectness ; Baseline details: There were no differences in any baseline measures between groups, except for the life-limiting diagnoses of stroke and end-stage renal disease.; Group 1 Number missing: 5, Reason: 5 withdrew their consent and were dropped from the study; Group 2 Number missing: 0

Protocol outcome 3: Use of community services

- Actual outcome for Adults (aged 18 years or over): Patients admitted to hospice at end of follow-up; Group 1: 103/275, Group 2: 96/237; Risk of bias: All domain - Very high, Selection - High, Blinding - High, Incomplete outcome data - Low, Outcome reporting - Low, Measurement - Low, Crossover - Low, Comments - Blinding/performance scores high also considering the difference in care delivery in different sites; Indirectness of outcome: No indirectness; Baseline details: There were no differences in any baseline measures between groups, except for the life-limiting diagnoses of stroke and end-stage renal disease.; Group 1 Number missing: 5, Reason: 5 withdrew their consent and were dropped from the study; Group 2 Number missing: 0

Protocol outcome 4: Length of survival

Actual outcome for Adults (aged 18 years or over): Survival from study enrolment (days) at end of follow-up; Risk of bias: All domain - Very high, Selection - High, Blinding - High, Incomplete outcome data - Low, Outcome reporting - Low, Measurement - Low, Crossover - Low, Comments - Blinding/performance scores high also considering the difference in care delivery in different sites; Indirectness of outcome: No indirectness; Baseline details: There were no differences in any baseline measures between groups, except for the life-limiting diagnoses of stroke and end-stage renal disease.; Group 1 Number missing: 5, Reason: 5 withdrew their consent and were dropped from the study; Group 2 Number missing: 0
Actual outcome for Adults (aged 18 years or over): Survival from study enrolment for patients who did not die during index hospitalization (days) at end of follow-up; Risk of bias: All domain - Very high, Selection - High, Blinding - High, Incomplete outcome data - Low, Outcome reporting - Low, Measurement - Low, Crossover - Low, Comments - Blinding/performance scores high also considering the difference in care delivery in different sites; Indirectness of outcome: No indirectness; Baseline details: There were no differences in any baseline measures between groups, except for the life-limiting diagnoses of stroke and end-stage renal disease.; Group 1 Number missing: 5, Reason: 5 withdrew their consent and were dropped from the study: Crossover - Low, Comments - Blinding/performance scores high also considering the difference in care delivery in different sites; Indirectness of outcome: No indirectness; Baseline details: There were no differences in any baseline measures between groups, except for the life-limiting diagnoses of stroke and end-stage renal disease.; Group 1 Number missing: 5, Reason: 5 withdrew their consent and were dropped from the

 \odot

Study

 \odot

NICE 2017. All rights reserved. Subject to Notice of rights 98 1

Gade 2008⁷¹

study; Group 2 Number missing: 0

Protocol outcome 5: Patient/carer reported outcomes (satisfaction)

- Actual outcome for Adults (aged 18 years or over): Place of care environment scale at end of follow-up; Group 1: mean 6.8 (SD 1); n=156, Group 2: mean 6.4 (SD 1.1); n=139; Place of care environment scale 0-10 Top=High is good outcome: Risk of bias: All domain - Very high, Selection - High, Blinding - High, Incomplete outcome data - High, Outcome reporting - Low, Measurement - Low, Crossover - Low, Comments - ; Indirectness of outcome: Serious indirectness, Comments: combined patient and proxy responses; Baseline details: There were no differences in any baseline measures between groups, except for the life-limiting diagnoses of stroke and end-stage renal disease.; Group 1 Number missing: 119, Reason: 5 withdrew their consent and were dropped from the study, 119 not stated: Group 2 Number missing: 98, Reason: 98 not stated- Actual outcome for Adults (aged 18 years or over): Doctors, nurses/other health care provider communication scale at end of follow-up; Group 1: mean 8 (SD 1.4); n=185, Group 2: mean 7.4 (SD 1.7); n=156; Doctor, nurses/other health care professional providers 0-10 Top=High is good outcome; Risk of bias: All domain - Very high, Selection - High, Blinding - High, Incomplete outcome data - High, Outcome reporting - Low, Measurement - Low, Crossover - Low, Comments - ; Indirectness of outcome: Serious indirectness, Comments: combined patient and proxy responses; Baseline details: There were no differences in any baseline measures between groups, except for the life-limiting diagnoses of stroke and end-stage renal disease.; Group 1 Number missing: 95, Reason: 5 withdrew their consent and were dropped from the study, 90 not stated; Group 2 Number missing: 81, Reason: 81 not stated

Protocol outcomes not reported by the study

Number of hospital visits; Number of visits to accident and emergency; Number of unscheduled admissions; Preferred and actual place of death; Staff satisfaction at; Avoidable/inappropriate admissions to ICU; Inappropriate resuscitation; Preferred and actual place of care; Hospitalisation

Study	imPaCT study trial: Hanks 2002 ⁸⁶
Study type	RCT (Patient randomised; Parallel)
Number of studies (number of participants)	1 (n=261)
Countries and setting	Conducted in United Kingdom
Line of therapy	Not applicable
Duration of study	Intervention + follow up: 4 weeks
Method of assessment of guideline condition	Method of assessment /diagnosis not stated: Does not specifically mention last year of life but was palliative care and 36% and 45% were dead by 4 weeks.
Stratum	Overall
Subgroup analysis within study	Not applicable
Inclusion criteria	Initially only patients with cancer were included, but following a pilot study, all diagnostic groups were admitted.
Exclusion criteria	Unable to give informed consent; were not well enough to undertake the baseline assessment; were not

Study	imPaCT study trial: Hanks 2002 ⁸⁶
	aware of their diagnosis; were likely to die or be discharged within 24 hours, or needed advice very urgently.
Recruitment/selection of patients	All new inpatient referrals to the PCT were assessed for entry into the study.
Age, gender and ethnicity	Age - Mean (range): 68.4 (26-93); 67.5 (18-95). Gender (M:F): 142/119. Ethnicity: Not reported.
Further population details	1. Any specific population:
Indirectness of population	No indirectness
Interventions	(n=175) Intervention 1: Multiprofessional team service. The full PCT service: this was the usual service delivered by the PCT, which during the study comprised two clinical academic consultants, one specialist registrar and three clinical nurse specialists (2.5 full-time equivalents). The PCT had close links with a clinical psychologist, a local hospice and community based palliative care services and access to social workers, rehabilitation staff and the chaplaincy in the hospital. Initial assessment of patients was undertaken by a specialist doctor or specialist nurse, either alone or together, and detailed advice about any problems identified was written in the patients' case notes and communicated to the patient's medical and nursing team personally or by telephone. Appropriate follow-up was then instituted which usually involved both telephone and in-person consultations with the patient, their family and the medical and nursing staff caring for the patient by one of the specialist nurses or the registrar. All patients were reviewed at least weekly by one of the consultants. For patients who were discharged from hospital, the PCT also provided liaison with community based health professionals and outpatient follow-up in the Palliative Care clinic if appropriate Duration 4 weeks. Concurrent medication/care: Not reported. Indirectness: No indirectness. (n=86) Intervention 2: Usual care. Telephone PCT. This was a more limited form of intervention to be a control to the usual care (full PCT service). There was no direct contact between the PCT and the patient or their family. Instead within one working day of referral, a telephone consultation took place between a senior medical member of the PCT and the referring doctor and also between a PCT nurse specialist and a member of the ward nursing staff directly involved with the patient. A second telephone consultation could be made if necessary but thereafter no further follow-up or advice was given. Such a telephone advisory service commonly forms a
Funding	Academic or government funding (NHS National Cancer R&D Programme)

RESULTS (NUMBERS ANALYSED) AND RISK OF BIAS FOR COMPARISON: MULTIPROFESSIONAL TEAM SERVICE versus USUAL CARE

Protocol outcome 1: Quality of life

© NICE 2017. All rights reserved. Subject to Notice of rights.

66

- Actual outcome: HRQoL at 4 weeks;

Risk of bias: All domain - Very high, Selection - Low, Blinding - High, Incomplete outcome data - High, Outcome reporting - High, Measurement - Low,

 \bigcirc

NICE 2017. All rights reserved. Subject to Notice of rights

imPaCT study trial: Hanks 2002⁸⁶

Crossover - Low; Indirectness of outcome: No indirectness; Baseline details: Gender distribution differed; Group 1 Number missing: 99, Reason: Patients died or were too ill, tired or just not available; Group 2 Number missing: 53, Reason: Patients died or were too ill, tired or just not available

Protocol outcome 2: Length of stay

- Actual outcome: Length of stay at 4 weeks; Group 1: mean 14.7 Days (SD 9.4); n=76, Group 2: mean 13.2 Days (SD 9.6); n=33 Risk of bias: All domain - Very high, Selection - Low, Blinding - Low, Incomplete outcome data - High, Outcome reporting - High, Measurement - Low, Crossover - Low; Indirectness of outcome: No indirectness ; Baseline details: Gender distribution difference; Group 1 Number missing: 99, Reason: Patients died or were too ill, tired or just not available ; Group 2 Number missing: 53, Reason: Patients died or were too ill, tired or just not available

Protocol outcome 3: Number of unscheduled admissions

- Actual outcome: Readmissions at 4 weeks; Group 1: mean 0.18 (SD 0.4); n=76, Group 2: mean 0.18 (SD 0.4); n=33

Risk of bias: All domain Very high, Selection - Low, Blinding - Low, Incomplete outcome data - High, Outcome reporting - High, Measurement - Low, Crossover - Low; Indirectness of outcome: No indirectness; Baseline details: Gender distribution differed; Group 1 Number missing: 99, Reason: Patients died or were too ill, tired or just not available; Group 2 Number missing: 53, Reason: Patients died or were too ill, tired or just not available

Protocol outcome 4: Use of community services

- Actual outcome: GP visits per day spent at home at 4 weeks; Group 1: mean 0.23 GP visits per day (SD 2.3); n=76, Group 2: mean 0.13 GP visits per day (SD 0.13); n=33

Risk of bias: All domain - Very high, Selection - Low, Blinding - Low, Incomplete outcome data - High, Outcome reporting - High, Measurement - Low, Crossover - Low; Indirectness of outcome: No indirectness ; Baseline details: Gender distribution difference; Group 1 Number missing: 99, Reason: Patients died or were too ill, tired or just not available ; Group 2 Number missing: 53, Reason: Patients died or were too ill, tired or just not available - Actual outcome: District nurse visits at 4 weeks; Group 1: mean 0.45 District nurse visits. (SD 0.59); n=76, Group 2: mean 0.34 District nurse visits. (SD 0.54); n=33

Risk of bias: All domain - Very high Selection - Low, Blinding - Low, Incomplete outcome data - High, Outcome reporting - High, Measurement - Low, Crossover - Low; Indirectness of outcome: No indirectness ; Baseline details: Gender distribution differed; Group 1 Number missing: 99, Reason: Patients died or were too ill, tired or just not available; Group 2 Number missing: 53, Reason: Patients died or were too ill, tired or just not available

Protocol outcome 5: Patient/carer reported outcomes (satisfaction)

- Actual outcome: Patient satisfaction: information given about illness at 4 weeks; Group 1: mean 3.5 (SD 0.82); n=127,

Risk of bias: All domain - High, Selection - Low, Blinding - High, Incomplete outcome data - High, Outcome reporting - Low, Measurement - Low, Crossover - Low, Subgroups - Low; Indirectness of outcome: No indirectness ; Baseline details: Gender distribution differed; Group 1 Number missing: 48, Reason: Patients died or were too ill, tired or just not available; Group 2 Number missing: 26, Reason: Patients died or were too ill, tired or just not available

- Actual outcome: Patient satisfaction: information given about treatment and medication at 4 weeks; Group 1: mean 3.6 (SD 0.79); n=126, Risk of bias: All domain - High, Selection - Low, Blinding - High, Incomplete outcome data - High, Outcome reporting - Low, Measurement - Low, Crossover - Low, Subgroups - Low; Indirectness of outcome: No indirectness ; Baseline details: Gender distribution differed; Group 1 Number missing: 49, Reason: Patients died or were too ill, tired or just not available; Group 2 Number missing: 26, Reason: Patients died or were too ill, tired or just not

imPaCT study trial: Hanks 2002⁸⁶

Study

available

- Actual outcome: Patient satisfaction: availability of doctors for discussions at 4 weeks; Group 1: mean 3.6 (SD 0.65); n=127, Risk of bias: All domain - High, Selection - Low, Blinding - High, Incomplete outcome data - High, Outcome reporting - Low, Measurement - Low, Crossover - Low, Subgroups - Low; Indirectness of outcome: No indirectness ; Baseline details: Gender distribution differed; Group 1 Number missing: 48, Reason: Patients died or were too ill, tired or just not available; Group 2 Number missing: 26, Reason: Patients died or were too ill, tired or just not available

- Actual outcome: Patient satisfaction: availability of nurses for discussions at 4 weeks; Group 1: mean 3.6 (SD 0.68); n=126,

Risk of bias: All domain - High, Selection - Low, Blinding - High, Incomplete outcome data - High, Outcome reporting - Low, Measurement - Low, Crossover - Low, Subgroups - Low; Indirectness of outcome: No indirectness ; Baseline details: Gender distribution differed; Group 1 Number missing: 49, Reason: Patients died or were too ill, tired or just not available; Group 2 Number missing: 27, Reason: Patients died or were too ill, tired or just not available

- Actual outcome: Carer satisfaction: information giving at 4 weeks; Group 1: mean 2.5 (SD 0.83); n=64, Group 2: mean 2.4 (SD 0.94); n=38 Risk of bias: All domain - High, Selection - Low, Blinding - High, Incomplete outcome data - Low, Outcome reporting - Low, Measurement - Low, Crossover - Low, Subgroups - Low; Indirectness of outcome: No indirectness ; Baseline details: Gender distribution differed; Group 1 Number missing: 21, Reason: Not reported.; Group 2 Number missing: 4, Reason: Not reported

- Actual outcome: Carer satisfaction: availability of care at 4 weeks; Group 1: mean 2 (SD 0.74); n=75; Group 2: mean 1.9 (SD 0.72); n=42, Risk of bias: All domain - High, Selection - Low, Blinding - High, Incomplete outcome data - Low, Outcome reporting - Low, Measurement - Low, Crossover - Low, Subgroups - Low; Indirectness of outcome: No indirectness; Baseline details: Gender distribution differed; Group 1 Number missing: 10, Reason: Not reported.; Group 2 Number missing: 5, Reason: Not reported

- Actual outcome: Carer satisfaction: physical patient care at 4 weeks; Group 1: mean 2.1 (SD 0.71); n=72; Group 2: mean ,2.2 (SD 0.80); n=42 Risk of bias: All domain - High, Selection - Low, Blinding - High, Incomplete outcome data - Low, Outcome reporting - Low, Measurement - Low, Crossover - Low, Subgroups - Low; Indirectness of outcome: No indirectness; Baseline details: Gender distribution differed; Group 1 Number missing: 13, Reason: Not reported.; Group 2 Number missing: 4, Reason: Not reported

- Actual outcome: Carer satisfaction: psychosocial care at 4 weeks; Group 1: mean 2.3 (SD 0.78); n=64; Group 2: mean 2.3 (SD 0.91); n=42, Risk of bias: All domain - High, Selection - Low, Blinding - High, Incomplete outcome data - Low, Outcome reporting - Low, Measurement - Low, Crossover - Low, Subgroups - Low; Indirectness of outcome: No indirectness ; Baseline details: Gender distribution differed; Group 1 Number missing: 21, Reason: Not reported.; Group 2 Number missing: 5, Reason: Not reported

Protocol outcome 6: Preferred and actual place of care

- Actual outcome: Days at home at 4 weeks; Group 1: mean 13.2 Days (SD 8.1); n=76, Group 2: mean 15.9 Days (SD 7.9); n=33 Risk of bias: All domain - Very high, Selection - Low, Blinding - Low, Incomplete outcome data - High, Outcome reporting - High, Measurement - Low, Crossover - Low; Indirectness of outcome: No indirectness ; Baseline details: Gender distribution differed; Group 1 Number missing: 99, Reason: Patients died or were too ill, tired or just not available; Group 2 Number missing: 53, Reason: Patients died or were too ill, tired or just not available

Protocol outcomes not reported by the	Number of hospital visits; Number of visits to accident and emergency; Preferred and actual place of death;
study	Length of survival; Staff satisfaction; Avoidable/inappropriate admissions to ICU; Inappropriate resuscitation;
	Hospitalisation

 \odot

Study (subsidiary papers)	Hughes 2000 ¹⁰⁴ (Hughes 1992 ¹⁰³)
Study type	Non-randomised comparative study
Number of studies (number of participants)	1 (n=171)
Countries and setting	Conducted in USA; Setting: Patients who were hospitalised but discharged home
Line of therapy	Mixed line
Duration of study	Intervention + follow up: Oct 1994 - Sept 1998
Method of assessment of guideline condition	Adequate method of assessment/diagnosis
Stratum	Adults (aged 18 years or over):
Subgroup analysis within study	Not applicable
Inclusion criteria	People who lived within the 25 to 35 mile catchment areas served by the programme. Presence of an available caregiver
Exclusion criteria	Not reported
Age, gender and ethnicity	Age - Mean (SD): HBHC white 93% control 85%. Gender (M:F): HBHC white 93% control 85%. Ethnicity: White HBHC 93% Control 85%
Further population details	1. Any specific population: Not applicable
Extra comments	Hospitalised patients with a terminal diagnoses.
Indirectness of population	No indirectness
Interventions	(n=86) Intervention 1: Multiprofessional team service. The program encompasses an interdisciplinary team that is led by a physician and includes nurses, a social worker, a physical therapist, a dietician and health technicians. The program reinstated, interdisciplinary patient care plans at team meetings and schedules visits according to patient need. The HBHC physician also manages the HBHC patients both in and out of hospital. The model emphasises the provision of comprehensive services based on need, the importance of timely communication about patients across team members and the instruction and involvement of informal caregivers to the maximum possible extent. Model compliance: target care to high-risk patients 93.8%, designate primary care manager within team 93.8%, provide 24-hr contact for patients 68.8%, prior approval of scheduled bospital readmission 68.8% transfer stable readmitted natients to step-down beds 75%

designate primary care manager within team 93.8%, provide 24-hr contact for patients 68.8%, prior approval of scheduled hospital readmission 68.8%, transfer stable readmitted patients to step-down beds 75%, involve HBHC team in readmission discharge 56.2%. Duration 6 months. Concurrent medication/care: Not stated

Study (subsidiary papers)	Hughes 2000 ¹⁰⁴ (Hughes 1992 ¹⁰³)
	(n=85) Intervention 2: Multiprofessional team service. Service delivered by skilled nursing team. No other details provided. Duration 6 months. Concurrent medication/care: Not stated
Funding	Funding not stated

RESULTS (NUMBERS ANALYSED) AND RISK OF BIAS FOR COMPARISON: MULTIPROFESSIONAL TEAM SERVICE versus MULTIPROFESSIONAL TEAM SERVICE

Protocol outcome 1: Length of stay

- Actual outcome: VA services - intensive care hospital days at not applicable; Group 1: mean 0.13 (SD 0.8); n=86, Group 2: mean 0.45 (SD 3.8); n=85; Risk of bias: All domain - Very high, Selection - High, Blinding - High, Incomplete outcome data - Low, Outcome reporting - Low, Measurement - Low, Crossover - Low; Indirectness of outcome: No indirectness ; Baseline details: Malignant neoplasms HBHC 73% control 80%

- Actual outcome: VA services - rehabilitation days at not applicable; Group 1: mean 0 (SD 0); n=86, Group 2: mean 0.14 (SD 1.3); n=85; Risk of bias: All domain - Very high, Selection - High, Blinding - High, Incomplete outcome data - Low, Outcome reporting - Low, Measurement - Low, Crossover - Low; Indirectness of outcome: No indirectness ; Baseline details: Malignant neoplasms HBHC 73% control 80%

- Actual outcome: VA services - intermediate bed days at not applicable; Group 1: mean 4 (SD 8); n=86, Group 2: mean 2.52 (SD 7.9); n=85; Risk of bias: Very high; Indirectness of outcome: No indirectness

- Actual outcome: VA services - general bed days at not applicable; Group 1: mean 5.63 (SD 10); n=86, Group 2: mean 12.06 (SD 15.2); n=85; Risk of bias: All domain - Very high, Selection - High, Blinding - High, Incomplete outcome data - Low, Outcome reporting - Low, Measurement - Low, Crossover - Low; Indirectness of outcome: No indirectness ; Baseline details: Malignant neoplasms HBHC 73% control 80%

- Actual outcome: VA services - total days at not applicable; Group 1: mean 9.94 (SD 13.3); n=86, Group 2: mean 15.86 (SD 20.1); n=85; Risk of bias: All domain - Very high, Selection - High, Blinding - High, Incomplete outcome data - Low, Outcome reporting - Low, Measurement - Low, Crossover - Low; Indirectness of outcome: No indirectness ; Baseline details: Malignant neoplasms HBHC 73% control 80%

- Actual outcome: VA services - emergency room visits at not applicable; Group 1: mean 0.57 (SD 0.8); n=86, Group 2: mean 0.72 (SD 0.9); n=85; Risk of bias: All domain - Very high, Selection - High, Blinding - High, Incomplete outcome data - Low, Outcome reporting - Low, Measurement - Low, Crossover - Low; Indirectness of outcome: No indirectness; Baseline details: Malignant neoplasms HBHC 73% control 80%

- Actual outcome: VA services - extended care days at not applicable; Group 1: mean 0.38 (SD 3.6); n=86, Group 2: mean 0 (SD 0); n=85; Risk of bias: All domain - Very high, Selection - High, Blinding - High, Incomplete outcome data - Low, Outcome reporting - Low, Measurement - Low, Crossover - Low; Indirectness of outcome: No indirectness ; Baseline details: Malignant neoplasms HBHC 73% control 80%

Study (subsidiary papers)

Hughes 2000¹⁰⁴ (Hughes 1992¹⁰³)

- Actual outcome: VA services - outpatient clinic visits at not applicable; Group 1: mean 0.73 (SD 1.9); n=86, Group 2: mean 2.59 (SD 6.1); n=85; Risk of bias: All domain - Very high, Selection - High, Blinding - High, Incomplete outcome data - Low, Outcome reporting - Low, Measurement - Low, Crossover -Low; Indirectness of outcome: No indirectness : Baseline details: Malignant neoplasms HBHC 73% control 80%

Protocol outcome 2: Length of survival

- Actual outcome: Mortality at 6 months; Group 1: 68/86, Group 2: 66/85; Risk of bias: All domain - High, Selection - High, Blinding - Low, Incomplete outcome data - Low, Outcome reporting - Low, Measurement - Low, Crossover - Low; Indirectness of outcome: Serious indirectness, Comments: /not a measure of length of survival; Baseline details: Malignant neoplasms HBHC 73% control 80%; Group 1 Number missing: ; Group 2 Number missing: - Actual outcome: Length of survival; Group 1: mean 76.2 (SD 67.1); n=86, Group 2: mean 83.1 (SD 68.1); n=85; Risk of bias: All domain - High, Selection - High, Blinding - Low, Incomplete outcome data - Low, Outcome reporting - Low, Measurement - Low, Crossover - Low; Indirectness of outcome: No indirectness; Baseline details: Malignant neoplasms HBHC 73% control 80%

- Actual outcome: Length of survival - people who died; Group 1: mean 48 (SD 43.3); n=68, Group 2: mean 54.5 (SD 47.7); n=66; Risk of bias: All domain - High, Selection - High, Blinding - Low, Incomplete outcome data - Low, Outcome reporting - Low, Measurement - Low, Crossover - Low; Indirectness of outcome: No indirectness ; Baseline details: Malignant neoplasms HBHC 73% control 80%

Protocol outcomes not reported by the study

Quality of life; Number of hospital visits; Number of visits to accident and emergency at; Number of unscheduled admissions; Use of community services; Preferred and actual place of death; Staff satisfaction; Avoidable/inappropriate admissions to ICU at ; Inappropriate resuscitation; Patient/carer reported outcomes (satisfaction); Preferred and actual place of care; Hospitalisation

Study	Jongen 2011 ¹¹²
Study type	Non-randomised comparative study
Number of studies (number of participants)	1 (n=486 patients (565 admissions, some patients were admitted more than once))
Countries and setting	Conducted in Netherlands; Setting: 769 bed general university hospital (Erasmus MC)
Line of therapy	Not applicable
Duration of study	Intervention + follow up: 2 years (1 January 2007/31 December 2008)
Method of assessment of guideline condition	Adequate method of assessment/diagnosis
Stratum	Adults (aged 18 years or over)
Subgroup analysis within study	Not applicable
Inclusion criteria	Intervention group (2008): admissions of advanced cancer patients (some patients admitted more than once) to the multiprofessional Palliative care team service. Control group (2006): historical control, patients

Study	Jongen 2011 ¹¹²
	accessing the predecessor of PCT (routine oncological care).
Exclusion criteria	Not stated
Age, gender and ethnicity	Age - Mean (SD): 2006 and 2008 groups, respectively: 58.9(12.9); 59.7(13.9). Gender (M:F): 323/242 (tot 565 admissions). Ethnicity: Not stated
Further population details	1. Any specific population:
Extra comments	Intervention group: most prevalent cancer sites were gastrointestinal tract (42.4%) and urological (14.5%), metastases were present in 69.8%, median WHO performance status was 2.97. Control group: most prevalent cancer sites were gastrointestinal tract (35.3%) and urological (23.1%), metastases were present in 61.4%, median WHO performance status was 2.82.
Indirectness of population	Serious indirectness: Advanced cancer patients. 70-80% no more anticancer treatment; others receiving chemotherapy, radiotherapy, surgery (alone or in combinations). Life expectancy not stated.
Interventions	 (n=235) Intervention 1: Multiprofessional team service. Multiprofessional Palliative care team (PCT) consisting of palliative care nurses, a medical oncologist, a neurologist and a team of Anesthesiologists. The team does not have beds at their disposal, but can be consulted for palliative care for cancer patients. The team is available 24/7. The aim of the PCT is to deliver rapid symptom control and accelerated transfer to an out-of-hospital setting. The PCT focuses on symptom management, psychosocial support and medical decision making at the end of life. 1) Regarding symptom management, symptomatic as well as disease modifying interventions are considered, depending on the type and underlying causes of symptoms, the patient's condition and life expectancy; medication is directly prescribed in all department except from Medical Oncology (where doctors are more familiar with prescription of opioids); to support adherence, the palliative care nurse explains medications to patients and instructs the nursing staff. 2) The palliative care nurse evaluates the psychosocial and home situation of the patient, to accelerate transfer to an out of hospital setting and by detecting the need for additional physical and mental health care; in case of need, a social worker, clinical psychologist or spiritual adviser may be consulted. 3) The team closely collaborates in medical decision-making with the treating physicians, for example, the team is actively involved in decisions on treatment, symptom control, and end-of-life care including palliative sedation. Duration 1 year (2008). Concurrent medication/care: Not stated. (n=130) Intervention 2: Usual care. Historical control group (year 2006). A service predecessor of the multiprofessional PCT. Symptomatic cancer pain relief was provided by palliative care nurses and consulting Anesthesiologists, the latter as a 24/7 service. Described as routine oncological care Duration 1 year (2006). Concurrent medication/care: Not stated.
Funding	Funding not stated (Authors declare no competing interests. The paper was not commissioned.)
-	

Protocol outcomes not reported by the Quality of life; Number of hospital visits; Number of visits to accident and emergency at; Number of unscheduled admissions; Preferred and actual place of death; Length of survival; Staff satisfaction; study Avoidable/inappropriate admissions to ICU; Inappropriate resuscitation; Patient/carer reported outcomes (satisfaction); Preferred and actual place of care; Hospitalisation Jordhoy 2000¹¹⁴ (Jordhoy 2001¹¹³) Study (subsidiary papers) RCT (Service randomised; Parallel) Study type 2 (n=434)

Number of studies (number of participants) Conducted in Norway; Setting: Palliative Medicine Unit (PMU) at the University Hospital of Trondheim, Countries and setting Norway within the Norwegian Public Health service, which provides hospital and community care Line of therapy Not applicable Intervention + follow up: 2 years Duration of study Method of assessment of guideline Adequate method of assessment/diagnosis condition Adults (aged 18 years or over): Stratum Subgroup analysis within study Stratified then randomised: The 8 healthcare district were defined as clusters and stratified into pairs, according to the number of inhabitants older than 60 years and whether the areas were rural or urban.

Study

 \odot

NICE 2017. All rights reserved. Subject to Notice of rights

Jongen 2011¹¹²

RESULTS (NUMBERS ANALYSED) AND RISK OF BIAS FOR COMPARISON: MULTIPROFESSIONAL PALLIATIVE CARE TEAM SERVICE (2008) versus USUAL CARE (2006)

Protocol outcome 1: Length of stav

- Actual outcome for Adults (aged 18 years or over): Duration of hospital stay at follow up; Risk of bias: All domain - Very high, Selection - Very high, Blinding - Low, Incomplete outcome data - Low, Outcome reporting - Low, Measurement - Low, Crossover - Low; Indirectness of outcome: No indirectness

Protocol outcome 2: Use of community services

- Actual outcome for Adults (aged 18 years or over): Patients referred to a hospice, nursing home or other hospital at follow up; Group 1: 29/209, Group 2: 20/125; Risk of bias: All domain - Very high, Selection - Very high, Blinding - Low, Incomplete outcome data - High, Outcome reporting - Low, Measurement - Low, Crossover - Low, Comments - : Indirectness of outcome: Serious indirectness, Comments; includes 'other hospital' which is not a community service; Group 1 Number missing: 16, Reason: not stated; Group 2 Number missing: 5, Reason: not stated

Study (subsidiary papers)	Jordhoy 2000 ¹¹⁴ (Jordhoy 2001 ¹¹³)
Inclusion criteria	Incurable malignant disease, life expectancy of 2-9 months (estimated at referral) and age > 18 years. Written informed consent and ability to complete the first questionnaire on quality of life were mandatory for trial entry
Exclusion criteria	Haematological malignant disorders other than lymphomas and participation in other trials with health-related quality of life as an outcome
Recruitment/selection of patients	Patients referred to trial. The recruitment was based on cooperation with all healthcare professional within the trial area. Information about trial design and purpose was given through staff meetings or personal letters, and during the recruitment period, written reminders were distributed at regular intervals .Two research assistants made weekly screening visits at relevant hospital departments and handled referrals, informed patients and completed enrolment. All eligible patients were invited to participate; those residing in a cluster that was allocated to intervention were asked for transferal to PMU.
Age, gender and ethnicity	Age - Median (range): Intervention group: 70 (38-90); control group 69 (37-93). Gender (M:F): Intervention group 132/103; control group 98/101. Ethnicity: Not stated
Further population details	1. Any specific population
Extra comments	Not applicable
Indirectness of population	Serious indirectness: Follow-up for each patients was stopped after 2 years; 10 and 13 patients were still alive when follow-up completed in the intervention and control group, respectively
Interventions	 (n=235) Intervention 1: Multiprofessional team service. Palliative Medicine Unit (PMU): includes outpatient and inpatient clinics as well as a multiprofessional consultant team working daytime hours. The team is composed of 2 palliative care nurses, 0.5 (part time) physiotherapist, 1 social worker, 1 nutritionist, 1 priest and 1 physician serving PMU outpatients and inpatients clinic and community professionals working with patients admitted to the palliative care program. Intervention was based on a holistic philosophy, including a multiprofessional approach to the patients' needs (physical, psychological, social and spiritual needs). Intervention was separated into four main points: 1) all inpatient and outpatient services were provided at the PMU unless care elsewhere was required for medical reasons, 2) team at PMU served as a link to the community, 3) predefined guidelines were used to keep the interaction as optimum between services, 4) community purse were defined as the main professional caregiver. Plans for treatment care were set up in a joint meeting with patients, caregivers, family physician, community nurse and a consultant nurse or physician from the unit. Thereafter consultations by community staff were set up as routine. PMY team coordinated care and was available for supervision and advice to join visits at home. Multiprofessional staff meetings were arranged weekly. Educational programme for community staff included bedside training and lectures on symptoms and difficulties in palliative care. Duration 2 years. Concurrent medication/care: Not stated.

Study (subsidiary papers)	Jordhoy 2000 ¹¹⁴ (Jordhoy 2001 ¹¹³)
	PMU inpatient unit (12 beds); inpatients staff - 18 nurses and 2 physicians; MPT - PMU consultant team; outpatients' consultations - PMU by palliative care nurse and physician. Routines: principal caregivers - home care nurse and GP; hospital contacts - PMU physician and nurse; care coordinator - PMU consultant nurse; treatment plan - set up in joint meeting (PMU and community service); home care and GP visit - regular, according to needs and predefined standards; hospital admittance - on request, cooperation with the community service; hospital discharge - early planning with patient, family, and community service; assistance to community service - PMU team, ambulatory consultative service.
	(n=199) Intervention 2: Usual care. Conventional care for advanced cancer patients is shared among the hospital departments and the community according to diagnosis and medical needs. No well-defined follow-up routine exist. Poor communication between level of services. No specialist palliative care service is available. No multiprofessional team, overall approximately 15 social workers, 3 priests and 47 physios serving 946 beds. Patient approach: ad hoc, mainly addressing physical needs Duration 2 years. Concurrent medication/care: Not stated
	Comments: Community service: GPs, home care nurses, nursing homes. Hospital service: inpatient care - other hospital ward (mainly surgery departments, medicine and general oncology); inpatients staff - comparable to the PMU inpatient unit; MPT - none; outpatients consultations - other departments by physician. Routines: principal caregivers - seldom clearly defined; hospital contacts - seldom clearly defined; care coordinator - none; treatment plan - ad hoc, no joint meeting; home care and GP visit - ad hoc; hospital admittance - on request; hospital discharge - ad hoc; assistance to community service - No.
Funding	Academic or government funding (Grants from the Norwegian Cancer Society, The Swedish Cancer Society, and The Norwegian Medical Association Fund for Quality Improvement.)

RESULTS (NUMBERS ANALYSED) AND RISK OF BIAS FOR COMPARISON: MULTIPROFESSIONAL TEAM SERVICE versus USUAL CARE

Protocol outcome 1: Quality of life

- Actual outcome for Adults (aged 18 years or over): EORTOC-QLQ-C30 Functioning scales (Physical) at 6 months; Mean Intervention (n=56): 53; control (n=52): 56; Risk of bias: All domain - Very high, Selection - Very high, Blinding - Low, Incomplete outcome data - Low, Outcome reporting - High, Measurement - Low, Crossover - Low; Indirectness of outcome: No indirectness ; Baseline details: At baseline, pts differed for housing, access to informal help, home-care nursing and living situation, diagnosis group and time from diagnosis to inclusion. ; Group 1 Number missing: 16, Reason: 6 withdrew from study; 10 still alive when follow up completed; Group 2 Number missing: 23, Reason: 10 withdrew from study; 13 still alive when follow up completed

- Actual outcome for Adults (aged 18 years or over): EORTOC-QLQ-C30 Functioning scales (Role) at 6 months; Mean Intervention (n=56): 47; Control (n=52): 43; Risk of bias: All domain - Very high, Selection - Very high, Blinding - Low, Incomplete outcome data - Low, Outcome reporting - High, Measurement - Low, Crossover - Low; Indirectness of outcome: No indirectness; Baseline details: At baseline, pts differed for housing, access to informal

Study (subsidiary papers)

Jordhoy 2000¹¹⁴ (Jordhoy 2001¹¹³)

help, home-care nursing and living situation, diagnosis group and time from diagnosis to inclusion. ; Group 1 Number missing: 16, Reason: 6 withdrew from study; 10 still alive when follow up completed; Group 2 Number missing: 23, Reason: 10 withdrew from study; 13 still alive when follow up completed

- Actual outcome for Adults (aged 18 years or over): EORTOC-QLQ-C30 Functioning scales (Emotional) at 6 months; Mean Intervention (n=56): 71, control (n=52): 76; Risk of bias: All domain - Very high, Selection - Very high, Blinding - Low, Incomplete outcome data - Low, Outcome reporting - High, Measurement - Low, Crossover - Low; Indirectness of outcome: No indirectness ; Baseline details: At baseline, pts differed for housing, access to informal help, home-care nursing and living situation, diagnosis group and time from diagnosis to inclusion. ; Group 1 Number missing: 16, Reason: 6 withdrew from study; 10 still alive when follow up completed; Group 2 Number missing: 23, Reason: 10 withdrew from study; 13 still alive when follow up completed

- Actual outcome for Adults (aged 18 years or over): EORTOC-QLQ-C30 Functioning scales (Cognitive) at 6 months; Mean Intervention (n=56): 71; control (n=52): 72 EORTOC-QLQ-C30 0-100 Top=High is good outcome; Risk of bias: All domain - Very high, Selection - Very high, Blinding - Low, Incomplete outcome data - Low, Outcome reporting - High, Measurement - Low, Crossover - Low; Indirectness of outcome: No indirectness ; Baseline details: At baseline, pts differed for housing, access to informal help, home-care nursing and living situation, diagnosis group and time from diagnosis to inclusion. ; Group 1 Number missing: 16, Reason: 6 withdrew from study; 10 still alive when follow up completed; Group 2 Number missing: 23, Reason: 10 withdrew from study; 13 still alive when follow up completed

- Actual outcome for Adults (aged 18 years or over): EORTOC-QLQ-C30 Functioning scales (Social) at 6 months; Mean Intervention (n=56): 67; control (n=52): 58 EORTOC-QLQ-C30 0-100 Top=High is good outcome; Risk of bias: All domain - Very high, Selection - Very high, Blinding - Low, Incomplete outcome data - Low, Outcome reporting - High, Measurement - Low, Crossover - Low; Indirectness of outcome: No indirectness; Baseline details: At baseline, pts differed for housing, access to informal help, home-care nursing and living situation, diagnosis group and time from diagnosis to inclusion.; Group 1 Number missing: 16, Reason: 6 withdrew from study; 10 still alive when follow up completed; Group 2 Number missing: 23, Reason: 10 withdrew from study; 13 still alive when follow up completed

- Actual outcome for Adults (aged 18 years or over): EORTOC-QLQ-C30 Functioning scales (Global health) at 6 months; Mean Intervention (n=56): 55; control(n=52): 52 EORTOC-QLQ-C30 0-100 Top=High is good outcome; Risk of bias: All domain - Very high, Selection - Very high, Blinding - Low, Incomplete outcome data - Low, Outcome reporting - High, Measurement - Low, Crossover - Low; Indirectness of outcome: No indirectness ; Baseline details: At baseline, pts differed for housing, access to informal help, home-care nursing and living situation, diagnosis group and time from diagnosis to inclusion. ; Group 1 Number missing: 16, Reason: 6 withdrew from study; 10 still alive when follow up completed; Group 2 Number missing: 23, Reason: 10 withdrew from study; 13 still alive when follow up completed

Protocol outcome 2: Length of stay

- Actual outcome for Adults (aged 18 years or over): Number of inpatient days at nursing home at last month before death; Group 1: mean 2.2 (SD 6.8); n=219, Group 2: mean 4.3 (SD 9.3); n=176; Risk of bias: All domain - Very high, Selection - Very high, Blinding - Low, Incomplete outcome data - Low, Outcome reporting - Low, Measurement - Low, Crossover - Low; Indirectness of outcome: No indirectness; Baseline details: At baseline, pts differed for housing, access to informal help, home-care nursing and living situation, diagnosis group and time from diagnosis to inclusion. ; Group 1 Number missing: 16, Reason: 6 withdrew from study; 10 still alive when follow up completed; Group 2 Number missing: 23, Reason: 10 withdrew from study; 13 still alive Jordhov 2000¹¹⁴ (Jordhov 2001¹¹³)

when follow up completed

- Actual outcome for Adults (aged 18 years or over): Number of days under observation spent at nursing home at last month before death; Group 1: mean 7.2 (SD 22); n=219, Group 2: mean 14.6 (SD 30.5); n=176; Risk of bias: All domain - Very high, Selection - Very high, Blinding - Low, Incomplete outcome data - Low, Outcome reporting - Low, Measurement - Low, Crossover - Low; Indirectness of outcome: No indirectness; Baseline details: At baseline, pts differed for housing, access to informal help, home-care nursing and living situation, diagnosis group and time from diagnosis to inclusion.; Group 1 Number missing: 16, Reason: 6 withdrew from study; 10 still alive when follow up completed; Group 2 Number missing: 23, Reason: 10 withdrew from study; 13 still alive when follow up completed

- Actual outcome for Adults (aged 18 years or over): Number of inpatients-days at last month before death; Group 1: mean 12.1 (SD 10); n=219, Group 2: mean 12.4 (SD 9.4); n=176; Risk of bias: All domain - Very high, Selection - Very high, Blinding - Low, Incomplete outcome data - Low, Outcome reporting - Low, Measurement - Low, Crossover - Low; Indirectness of outcome: No indirectness ; Baseline details: At baseline, pts differed for housing, access to informal help, home-care nursing and living situation, diagnosis group and time from diagnosis to inclusion. ; Group 1 Number missing: 16, Reason: 6 withdrew from study; 10 still alive when follow up completed; Group 2 Number missing: 23, Reason: 10 withdrew from study; 13 still alive when follow up completed

- Actual outcome for Adults (aged 18 years or over): Number of days under observation spent in hospital at last month before death; Group 1: mean 45.5 (SD 35.2); n=219, Group 2: mean 45.3 (SD 33.2); n=176; Risk of bias: All domain - Very high, Selection - Very high, Blinding - Low, Incomplete outcome data - Low, Outcome reporting - Low, Measurement - Low, Crossover - Low; Indirectness of outcome: No indirectness ; Baseline details: At baseline, pts differed for housing, access to informal help, home-care nursing and living situation, diagnosis group and time from diagnosis to inclusion. ; Group 1 Number missing: 16, Reason: 6 withdrew from study; 10 still alive when follow up completed; Group 2 Number missing: 23, Reason: 10 withdrew from study; 13 still alive when follow up completed

Protocol outcome 3: Hospitalisation

Actual outcome for Adults (aged 18 years or over): Number of patients admitted to hospital at last month before death; Group 1: 182/219, Group 2: 153/176; Risk of bias: All domain - Very high, Selection - Very high, Blinding - Low, Incomplete outcome data - Low, Outcome reporting - Low, Measurement - Low, Crossover - Low; Indirectness of outcome: No indirectness; Baseline details: At baseline, pts differed for housing, access to informal help, home-care nursing and living situation, diagnosis group and time from diagnosis to inclusion.; Group 1 Number missing: 16, Reason: 6 withdrew from study; 10 still alive when follow up completed; Group 2 Number missing: 23, Reason: 10 withdrew from study; 13 still alive when follow up completed

Protocol outcome 4: Use of community services

- Actual outcome for Adults (aged 18 years or over): Patients admitted to nursing home at last month before death; Group 1: 28/219, Group 2: 42/176; Risk of bias: All domain - Very high, Selection - Very high, Blinding - Low, Incomplete outcome data - Low, Outcome reporting - Low, Measurement - Low, Crossover - Low; Indirectness of outcome: No indirectness; Baseline details: At baseline, pts differed for housing, access to informal help, home-care nursing and living situation, diagnosis group and time from diagnosis to inclusion. ; Group 1 Number missing: 16, Reason: 6 withdrew from study; 10 still alive when follow up completed; Group 2 Number missing: 23, Reason: 10 withdrew from study; 13 still alive when follow up completed

Study (subsidiary papers)

Jordhoy 2000¹¹⁴ (Jordhoy 2001¹¹³)

Protocol outcome 5: Preferred and actual place of death

- Actual outcome for Adults (aged 18 years or over): Death at home at follow-up; Group 1: 54/219, Group 2: 26/176; Risk of bias: All domain - Very high, Selection - Very high, Blinding - Low, Incomplete outcome data - Low, Outcome reporting - Low, Measurement - Low, Crossover - Low; Indirectness of outcome: Serious indirectness, Comments: Only actual place of death reported; Baseline details: At baseline, pts differed for housing, access to informal help, home-care nursing and living situation, diagnosis group and time from diagnosis to inclusion. ; Group 1 Number missing: 16, Reason: 6 withdrew from study; 10 still alive when follow up completed; Group 2 Number missing: 23, Reason: 10 withdrew from study; 13 still alive when follow up completed

- Actual outcome for Adults (aged 18 years or over): Death in the hospital at follow-up; Group 1: 146/219, Group 2: 114/176; Risk of bias: All domain -Very high, Selection - Very high, Blinding - Low, Incomplete outcome data - Low, Outcome reporting - Low, Measurement - Low, Crossover - Low; Indirectness of outcome: Serious indirectness, Comments: Only actual place of death reported; Baseline details: At baseline, pts differed for housing, access to informal help, home-care nursing and living situation, diagnosis group and time from diagnosis to inclusion. ; Group 1 Number missing: 16, Reason: 6 withdrew from study; 10 still alive when follow up completed; Group 2 Number missing: 23, Reason: 10 withdrew from study; 13 still alive when follow up completed

- Actual outcome for Adults (aged 18 years or over): Death in a nursing home at follow-up; Group 1: 19/219, Group 2: 36/176; Risk of bias: All domain - Very high, Selection - Very high, Blinding - Low, Incomplete outcome data - Low, Outcome reporting - Low, Measurement - Low, Crossover - Low; Indirectness of outcome: Serious indirectness, Comments: Only actual place of death reported; Baseline details: At baseline, pts differed for housing, access to informal help, home-care nursing and living situation, diagnosis group and time from diagnosis to inclusion. ; Group 1 Number missing: 16, Reason: 6 withdrew from study; 10 still alive when follow up completed; Group 2 Number missing: 23, Reason: 10 withdrew from study; 13 still alive when follow up completed

Protocol outcomes not reported by the	Number of visits to accident and emergency; Number of unscheduled admissions; Length of survival; Staff
study	satisfaction; Avoidable/inappropriate admissions to ICU; Inappropriate resuscitation; Patient/carer reported
	outcomes (satisfaction); Preferred and actual place of care; Number of hospital visits

Study	Ozcelik 2014 ¹⁷⁴
Study type	RCT (Patient randomised; Parallel)
Number of studies (number of participants)	1 (n=44)
Countries and setting	Conducted in Turkey; Setting: Tulay Aktas Oncology Hospital
Line of therapy	Mixed line
Duration of study	Intervention + follow up: 2 years
Method of assessment of guideline condition	Adequate method of assessment/diagnosis

1

 \odot

	174
Study	Ozcelik 2014 ¹⁷⁴
Stratum	Adults (aged 18 years or over)
Subgroup analysis within study	Not applicable
Inclusion criteria	Acute need for palliative care, older than 18 years, advanced stage cancer, life expectancy of between 6 to 12 months.
Exclusion criteria	Not stated
Recruitment/selection of patients	Recruited from hospital
Age, gender and ethnicity	Age - Mean (SD): 53.11 (12.83). Gender (M:F): 11/33. Ethnicity: NA
Further population details	1. Any specific population:
Extra comments	Baseline EORTOC QLQ-C30 quality of life, mean (SD), for intervention group and control group, respectively: physical 17.5 (13.8), 15.15(11.3); role 15.9 (16.6), 18.9 (16.5); emotional 30.9 (18.3), 38.4 (15.3); cognitive 43.1 (26.0), 55.3 (20.1); social 14.3 (16.5), 16.6 (19.2); global quality of life 25.0 (19.7), 33.3 (9.27).
Indirectness of population	No indirectness
Interventions	(n=22) Intervention 1: Multiprofessional team service. Immediate consultation and follow up in the case management by the palliative care team (including a medical oncologist, a case manager nurse, and a clinical nurse, an algologist, a psychiatrist, a physical therapy expert, a social services expert, and a liaison consultant nurse with a doctorate in psychiatry) based on a philosophy of multiprofessional care. After a comprehensive diagnosis, effective symptom management, psychological stress management, social support, care and training support, and family counselling services were organised. The case management palliative care is based on a model of acute palliative care in a hospital care. Case management palliative care team, the palliative care consultation consists of an assessment by both a RN case manager and an oncologist physician; dietician, psychiatrist, social worker, and physiotherapist are involved. Additional referrals may be made to other members of the interdisciplinary team. Patients are referred to the team by their medical, for pain management, treatment of other symptoms, and palliative care planning. Recommendations are made for symptom and palliative care treatment, education, counselling, and care support. The consultation process has been described previously, patients are seen first by RN case manager and oncologist who assess the patient and collect the names of their medications. The physician then conducts a full medical, physical, and psychosocial assessment, following which recommendations are made for symptom and psychosocial assessment, following which recommendations are made for symptom as essess the patient and collect the names of their medications. The physician then conducts a full medical, physical, and psychosocial assessment, following which recommendations are made for symptom and palliative care treatment, education, counselling, and care support. The case management palliative care team includes a social worker, psychiatrists, and dietician who are involved depend

Study	Ozcelik 2014 ¹⁷⁴	
	(n=22) Intervention 2: Usual care. An oncologist obtained medical history, examined the patient, and ordered various tests. Treatment plans were made, and orders given to ward nurses. The nurses provided the treatment, according to doctors' orders and implemented usual nursing care. Duration NA. Concurrent medication/care: NA	
Funding	No funding	
RESULTS (NUMBERS ANALYSED) AND RISK OF BIAS FOR COMPARISON: MULTIPROFESSIONAL TEAM SERVICE versus USUAL CARE NB data for quality of life was edited (negative change scores transformed to positive change scores) as results were incorrectly reported by the paper. Protocol outcome 1: Quality of life - Actual outcome: EORTC QLQ-C30 Quality-of-Life Functional Subgroup Score (physical) at NA; Group 1: mean 6.05 (SD 11.44); n=22, Risk of bias: All domain - High, Selection - Low, Blinding - High, Incomplete outcome data - Low, Outcome reporting - Low, Measurement - Low, Crossover - Low; Indirectness of outcome: No indirectness - Actual outcome: EORTC QLQ-C30 Quality-of-Life Functional Subgroup Score (Role) at NA; Group 1: mean 18.9 (SD 19.4); n=22, Risk of bias: All		
domain - High, Selection - Low, Blinding - H Indirectness of outcome: No indirectness	ligh, Incomplete outcome data - Low, Outcome reporting - Low, Measurement - Low, Crossover - Low;	
- Actual outcome: EORTC QLQ-C30 Quality-of-Life Functional Subgroup Score (Emotional) at NA; Group 1: mean 33.6 (SD 22.8); n=22, Risk of bias: All domain - High, Selection - Low, Blinding - High, Incomplete outcome data - Low, Outcome reporting - Low, Measurement - Low, Crossover - Low; Indirectness of outcome: No indirectness		
	y-of-Life Functional Subgroup Score (Cognitive) at NA; Group 1: mean 27.2 (SD 27.9); n=22, Risk of bias: All ligh, Incomplete outcome data - Low, Outcome reporting - Low, Measurement - Low, Crossover - Low;	
- Actual outcome: EORTC QLQ-C30 Qualit	y-of-Life Functional Subgroup Score (Social) at NA; Group 1: mean 23.4 (SD 25); n=22, Risk of bias: All	

domain - High, Selection - Low, Blinding - High, Incomplete outcome data - Low, Outcome reporting - Low, Measurement - Low, Crossover - Low; Indirectness of outcome: No indirectness

- Actual outcome: EORTC QLQ-C30 Quality-of-Life Functional Subgroup Score (Global) at NA; Group 1: mean 30.3 (SD 18.2); n=22, Risk of bias: All domain - High, Selection - Low, Blinding - High, Incomplete outcome data - Low, Outcome reporting - Low, Measurement - Low, Crossover - Low; Indirectness of outcome: No indirectness

Study	Ozcelik 2014 ¹⁷⁴
data - Low, Outcome reporting - Low, Measu - Actual outcome: Family satisfaction at NA;	outcomes (satisfaction) MD 1.12 (SE 0.55); Risk of bias: All domain - High, Selection - Low, Blinding - High, Incomplete outcome urement - Low, Crossover - Low; Indirectness of outcome: No indirectness MD 0.99 (SE 0.49); Risk of bias: All domain - High, Selection - Low, Blinding - High, Incomplete outcome urement - Low, Crossover - Low; Indirectness of outcome: No indirectness
Protocol outcomes not reported by the study	Hospitalisation; Number of hospital visits; Number of visits to accident and emergency at; Number of unscheduled admissions; Use of community services; Preferred and actual place of death; Length of survival; Staff satisfaction; Avoidable/inappropriate admissions to ICU; Inappropriate resuscitation; Preferred and actual place of care; Length of stay

Study	Sahlen 2016 ¹⁸⁹
Study type	RCT (Patient randomised; Parallel)
Number of studies (number of participants)	1 (n=72)
Countries and setting	Conducted in Sweden; Setting: Advanced home care unit providing services Monday - Friday, based in a county hospital.
Line of therapy	Unclear
Duration of study	Intervention time: 6 months
Method of assessment of guideline condition	Adequate method of assessment/diagnosis
Stratum	Overall
Subgroup analysis within study	Not applicable
Inclusion criteria	Confirmed diagnosis of CHF according to criteria of European Society of Cardiology, NYHA functional class 3 symptoms, one of: hospitalised episode of worsening heart failure that resolved with the injection/infusion of diuretics or addition of other heart failure treatment in the preceding 6 months; the need for frequent or continual iv support; chronically poor quality of life; signs of cardiac cachexia; and life expectancy of <1 year.
Exclusion criteria	People who did not want to take part to the study; people with severe communication problems, people with severe dementia; people with other serious diseases in where heart failure is of secondary importance; people with other life-threatening illnesses as their primary diagnosis and an expected short survival time; people whose primary care centre responsible for their care is geographically located > 30 km from the hospital; people who are already participating in another clinical trial.

Study	Sahlen 2016 ¹⁸⁹
Age, gender and ethnicity	Age - Other: NA. Gender (M:F): NA. Ethnicity: NA
Further population details	1. Any specific population:
Extra comments	Full methods reported in previous study 'Brannstrom et al., 2013. A new model for integrated heart failure and palliative advanced homecare - rationale and design of a prospective randomised study.'
Indirectness of population	No indirectness
Interventions	 (n=36) Intervention 1: Multiprofessional team service. Patients offered a multiprofessional approach involving collaboration between specialists in palliative and heart failure care, (specialised nurses, palliative care nurses, cardiologist, palliative care physician, physiotherapist, and occupational therapist). The programme included patient education on self-care maintenance and management of heart failure, and establishment of an ACP, designed with patients and revised regularly. Key individuals (for example, nurse and physician) were identified for each patient (point of contact). Out of hours providers were informed of the identity of these patients and know how to respond to calls. Duration 6 months. Concurrent medication/care: Full access to hospital-based emergency care. (n=36) Intervention 2: Usual care. Standard care, usually provided by a primary health care centre or the nurse-led heart failure clinic at the hospital. Duration 6 months. Concurrent medication/care: Full access to hospital-based emergency care.
Funding	Academic or government funding (Swedish Association of Local Authorities and Regions, and the Strategic Research Program in Health Care Services)

RESULTS (NUMBERS ANALYSED) AND RISK OF BIAS FOR COMPARISON: MULTIPROFESSIONAL TEAM SERVICE versus USUAL CARE

Protocol outcome 1: Quality of life

- Actual outcome: EQ5D at 6 months; Group 1: mean 0.006; n=36, Group 2: mean -0.024; n=36; Risk of bias: All domain - Very high, Selection - High, Blinding - High, Incomplete outcome data - Low, Outcome reporting - Low, Measurement - Low, Crossover - Low; Indirectness of outcome: No indirectness

Protocol outcomes not reported by the	Hospitalisation; Number of hospital visits; Number of visits to accident and emergency at; Number of
study	unscheduled admissions; Use of community services; Preferred and actual place of death; Length of
	survival; Staff satisfaction; Avoidable/inappropriate admissions to ICU; Inappropriate resuscitation; Patient/carer reported outcomes (satisfaction); Preferred and actual place of care; Length of stay at

Study	Tan 2016 ²¹⁷
Study type	Non-randomised comparative study

Study	Tan 2016 ²¹⁷
Number of studies (number of participants)	1 (n=914)
Countries and setting	Conducted in Singapore
Line of therapy	Not applicable
Duration of study	Other: Between September 2012 to June 2014 for intervention group and January 2007 to January 2011 for comparison group.
Method of assessment of guideline condition	Unclear method of assessment/diagnosis: Diagnosed with cancer and had an expected prognosis of 1 year or less, does not give more details.
Stratum	Overall
Subgroup analysis within study	Not applicable
Inclusion criteria	Deceased patients with cancer; prognosis of one year or less; discharged home, and were enrolled into the DPH hospice home care programme between September 2012 and June 2014.
Exclusion criteria	Terminal discharges whereby the patients were discharged home, at their own request because death was imminent.
Recruitment/selection of patients	They were identified using the in-house Palliative Medicine Care (PMC) database in Tan Tock Seng Hospital.
Age, gender and ethnicity	Age - Mean (SD): 71.0 (14.4) in the intervention group and 69.4 (13.0) in the comparator group. Gender (M:F):537/914. Ethnicity: Chinese, Malay, Indian and Others.
Further population details	N/A
Extra comments	N/A
Indirectness of population	No indirectness
Interventions	(n=321) Intervention 1: Multiprofessional team service. A multiprofessional team comprised physicians, nurses and medical social workers with an oversight of care provided by a specialist palliative care physician. They provided holistic, 24/7 hospice home care services including nursing and medical care to manage patients' pain and symptoms coaching for caregivers on how to care for patients at home, psychosocial care to assist patients and families with the emotional and social aspects of coping with patients' illness and bereavement counselling after death. There was nurse-led case management whereby the nurses work closely with the other healthcare professionals in the team to develop care plans for their patients and discussed complex cases during multiprofessional case conferences. ACP was conducted using a structured approach. The team ensured that the patients' preferences, in a 'Preferred Plan of Care' were made known to all providers involved in the care of the patient by means of a patient-held medical records as well as electronic medical records. Duration Not reported. Concurrent medication/care: Not reported. Indirectness: No indirectness

Study	Tan 2016 ²¹⁷
	Comments: The intervention is not just multiprofessional care but a mix of MPT, Case management and ACP.
	(n=593) Intervention 2: Usual care. Hospice home care was provided by Voluntary Welfare Organisations in Singapore. There was little formal integration and coordination existing between hospices and acute care providers. Duration Not reported. Concurrent medication/care: Not reported. Indirectness: Serious indirectness; Indirectness comment: This differs to UK as usual care is conducted by Voluntary Work Organisations.
Funding	Academic or government funding (The Singapore Tote Board, the Ministry of Health and Dover Park Hospice.)

RESULTS (NUMBERS ANALYSED) AND RISK OF BIAS FOR COMPARISON: MULTIPROFESSIONAL TEAM SERVICE versus USUAL CARE

Protocol outcome 1: Hospitalisation

- Actual outcome: Hospitalisation at 6 months prior to death; Group 1: 284/321, Group 2: 567/593 (adjusted OR 0.26 (0.14 to 0.48) Risk of bias: All domain - Very high, Selection - Very high, Blinding - Low, Incomplete outcome data - Low, Outcome reporting - Low, Measurement - Low, Crossover - Low, Subgroups - Low; Indirectness of outcome: No indirectness ; Baseline details: There were significant differences for marital status, caregiver, mobility, swallowing ability, mental ability and active oncological treatment.; Group 1 Number missing:0 ; Group 2 Number missing:0

- Actual outcome: Hospitalisation at 3 months prior to death; Group 1: 238/321, Group 2: 537/593 (adjusted OR 0.23 (0.15 to 0.35) Risk of bias: All domain - Very high, Selection - Very high, Blinding - Low, Incomplete outcome data - Low, Outcome reporting - Low, Measurement - Low, Crossover - Low, Subgroups - Low; Indirectness of outcome: No indirectness ; Baseline details: There were significant differences for marital status, caregiver, mobility, swallowing ability, mental ability and active oncological treatment.; Group 1 Number missing:0 ; Group 2 Number missing:0

- Actual outcome: Hospitalisation at 1 month prior to death; Group 1: 125/321, Group 2: 427/593 (adjusted OR (0.19 (0.14 to 0.26) Risk of bias: All domain - Very high, Selection - Very high, Blinding - Low, Incomplete outcome data - Low, Outcome reporting - Low, Measurement - Low, Crossover - Low, Subgroups - Low; Indirectness of outcome: No indirectness ; Baseline details: There were significant differences for marital status, caregiver, mobility, swallowing ability, mental ability and active oncological treatment.; Group 1 Number missing:0 ; Group 2 Number missing:0

Protocol outcome 2: Number of visits to accident and emergency

Actual outcome: ED visits at 6 months prior to death; Group 1: 270/321, Group 2: 555/593 (adjusted OR 0.26 (0.16 to 0.42)
Risk of bias: All domain - Very high, Selection - Very high, Blinding - Low, Incomplete outcome data - Low, Outcome reporting - Low, Measurement - Low, Crossover - Low, Subgroups - Low; Indirectness of outcome: No indirectness ; Baseline details: There were significant differences for marital status, caregiver, mobility, swallowing ability, mental ability and active oncological treatment.; Group 1 Number missing:0 ; Group 2 Number missing:0
Actual outcome: ED visits at 3 months prior to death; Group 1: 216/321, Group 2: 516/593 (adjusted OR 0.23 (0.16 to 0.33)

Study

Tan 2016²¹⁷

Risk of bias: All domain - Very high, Selection - Very high, Blinding - Low, Incomplete outcome data - Low, Outcome reporting - Low, Measurement - Low, Crossover - Low, Subgroups - Low; Indirectness of outcome: No indirectness; Baseline details: There were significant differences for marital status, caregiver, mobility, swallowing ability, mental ability and active oncological treatment.; Group 1 Number missing:0; Group 2 Number missing:0 - Actual outcome: ED visits at 1 month prior to death; Group 1: 100/321, Group 2: 391/593 (adjusted OR 0.18 (0.13 to 0.25)

Risk of bias: All domain - Very high, Selection - Very high, Blinding - Low, Incomplete outcome data - Low, Outcome reporting - Low, Measurement - Low, Crossover - Low, Subgroups - Low; Indirectness of outcome: No indirectness ; Baseline details: There were significant differences for marital status, caregiver, mobility, swallowing ability, mental ability and active oncological treatment.; Group 1 Number missing:0 ; Group 2 Number missing:0

Protocol outcome 3: Preferred and actual place of death

- Actual outcome: Location of death: home; Group 1: 221/321, Group 2: 237/593

Risk of bias: All domain - Very high, Selection - Very high, Blinding - Low, Incomplete outcome data - Low, Outcome reporting - Low, Measurement - Low, Crossover - Low, Subgroups - Low; Indirectness of outcome: Serious indirectness, Comments: There are no details of preferred place of death; Baseline details: There were significant differences for age, marital status, caregiver, mobility, swallowing ability, mental ability and active oncological treatment.; Group 1 Number missing: 0; Group 2 Number missing: 16

- Actual outcome: Location of death: inpatient hospice; Group 1: 102/321, Group 2: 84/593

Risk of bias: All domain - Very high, Selection - Very high, Blinding - Low, Incomplete outcome data - Low, Outcome reporting - Low, Measurement - Low, Crossover - Low, Subgroups - Low; Indirectness of outcome: Serious indirectness, Comments: There are no details of preferred place of death; Baseline details: There were significant differences for marital status, caregiver, mobility, swallowing ability, mental ability and active oncological treatment.; Group 1 Number missing: 0; Group 2 Number missing: 16

- Actual outcome: Location of death: hospital; Group 1: 45/321, Group 2: 253/593

Risk of bias: All domain - Very high, Selection - Very high, Blinding - Low, Incomplete outcome data - Low, Outcome reporting - Low, Measurement - Low, Crossover - Low, Subgroups - Low; Indirectness of outcome: Serious indirectness, Comments: There are no details of preferred place of death; Baseline details: There were significant differences for marital status, caregiver, mobility, swallowing ability, mental ability and active oncological treatment.; Group 1 Number missing: 0; Group 2 Number missing: 16

- Actual outcome: Location of death: nursing home; Group 1: 3/321, Group 2: 3/593

Risk of bias: All domain - Very high, Selection - Very high, Blinding - Low, Incomplete outcome data - High, Outcome reporting - Low, Measurement - Low, Crossover - Low, Subgroups - Low; Indirectness of outcome: Serious indirectness, Comments: There are no details of preferred place of death; Baseline details: There were significant differences for marital status, caregiver, mobility, swallowing ability, mental ability and active oncological treatment.; Group 1 Number missing: 0; Group 2 Number missing: 16

Protocol outcomes not reported by the	Quality of life; Number of hospital visits; Number of unscheduled admissions; Use of community services;
study	Length of survival; Staff satisfaction; Avoidable/inappropriate admissions to ICU; Inappropriate resuscitation;
	Patient/carer reported outcomes (satisfaction); Preferred and actual place of care; Length of stay

End of Life Care for adults: service delivery: DRAFT FOR CONSULTATION Multiprofessional teams

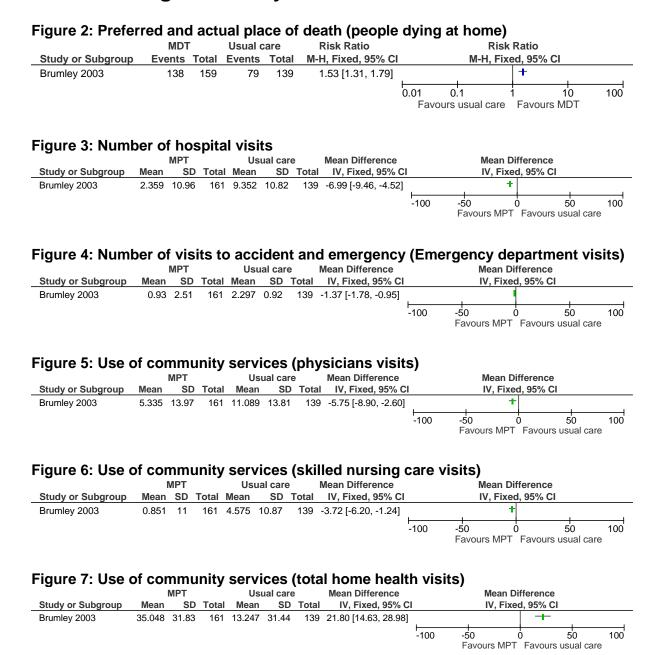
Appendix E: Forest plots

1

2 3

4

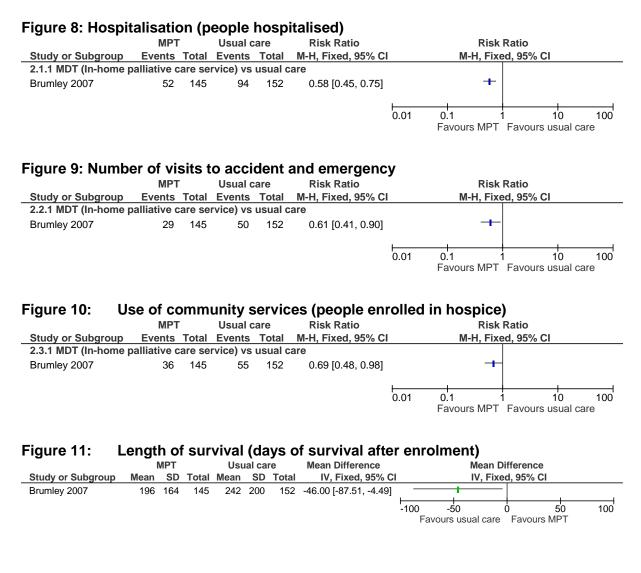
E.1 MPT (home-based palliative care service) versus usual care in adults with progressive life-limiting conditions thought to be entering their last year of life



1 2

3

E.2 MPT (in-home palliative care service) versus usual care in adults with progressive life-limiting conditions thought to be entering their last year of life



4

E.3 MPT (Inpatient palliative care team) versus usual care in adults with progressive life-limiting conditions thought to be entering their last year of life

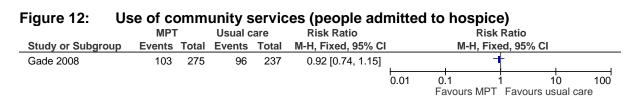


Figure 13: Patient/carer reported outcome (doctor, nurses/other health professional provider)

	1	MPT		Usu	ial ca	re	Mean Difference		Me	ean Differen	се	
Study or Subgroup	Mean	SD	Total	Mean	SD	Total	IV, Fixed, 95% CI		IV	, Fixed, 95%	CI	
Gade 2008	8	1.4	185	7.4	1.7	156	0.60 [0.27, 0.93]			+		
								10			<u> </u>	10
								-10 Fa	-ə vours usual	care Favo	o urs MPT	10

Figure 14: Patient/carer reported outcomes (place of care environment scale, 0-10)

	N	ΛPT		Usu	al ca	re	Mean Difference		Mean Di	fference	
Study or Subgroup	Mean	SD	Total	Mean	SD	Total	IV, Fixed, 95% CI		IV, Fixe	d, 95% Cl	
Gade 2008	6.8	1	156	6.4	1.1	139	0.40 [0.16, 0.64]	1	1	+	
								-10 ·	.5 (5 5	5 10
								Favours	s usual care	Favours MF	Ϋ́Τ

Figure 15: Quality of life (self-reported quality of life, MCHPQ 0-10)

-	ľ	MPT		Usu	al ca	re	Mean Difference		Mea	n Differer	ce	
Study or Subgroup	Mean	SD	Total	Mean	SD	Total	IV, Fixed, 95% CI		IV, F	ixed, 95%	6 CI	
Gade 2008	6.4	2.3	199	6.3	2.1	191	0.10 [-0.34, 0.54]			+	1	
								-10	-5	Ó	5	10
								Fav	ours usual ca	are Favo	urs MPT	

E.4 MPT (MPT) versus usual care (telephone palliative care team)

Figure 16:	Leng	th o	of st	ay									
	I	MPT		Tele	ephor	ne		Mean Difference		Me	an Differen	се	
Study or Subgroup	Mean	SD	Total	Mean	SD	Total	Weight	IV, Fixed, 95% CI		IV,	Fixed, 95%	CI	
Hanks 2002	14.7	9.4	76	13.2	9.6	33		1.50 [-2.40, 5.40]			ŧ		
									-100	-50	Ó	50	100
									Fa	vours teleph	none Favo	urs MPT	

3

Figure 17:	Read	mi	ssioi	ns									
	l.	ИРT		Tele	phon	e		Mean Difference		Me	an Differen	се	
Study or Subgroup	Mean	SD	Total	Mean	SD	Total	Weight	IV, Fixed, 95% CI		IV,	Fixed, 95%	CI	
Hanks 2002	0.18	0.4	76	0.18	0.4	33		0.00 [-0.16, 0.16]			•		
									-100	-50	0	50	100
										Favours	MPT Favo	urs telephor	ne

4

Figure 18:	GP vi	isit	s pe	r day	/								
	N	ИРT		Tel	ephon	е		Mean Difference		Mean	Differen	се	
Study or Subgroup	Mean	SD	Total	Mean	SD	Total	Weight	IV, Fixed, 95% CI		IV, Fix	ed, 95%	CI	
Hanks 2002	0.23	2.3	76	0.13	0.13	33		0.10 [-0.42, 0.62]					
									-100	-50	0	50	100
										Favours MP	TFavo	urs telephor	าย




Figure 20: Patient satisfaction: information given about illness

•								•						
		MPT		Tel	ephon	e		Mean Difference		Ν	lean Di	fference		
Study or Subgroup	Mean	SD	Total	Mean	SD	Total	Weight	IV, Fixed, 95% CI		I	V, Fixed	d, 95% CI		
Hanks 2002	3.5	0.82	127	3.3	0.95	60		0.20 [-0.08, 0.48]						
									-100	-50	()	50	100
									Fa	avours tele	phone	Favours N	ЛРТ	

Figure 21: Patient satisfaction: information given about treatment and medication

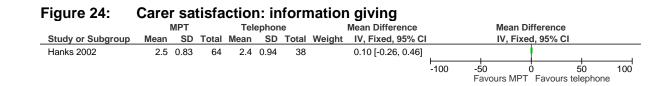
		MPT		Tele	ephon	e		Mean Difference		M	ean Di	fference		
Study or Subgroup	Mean	SD	Total	Mean	SD	Total	Weight	IV, Fixed, 95% CI		1\	/, Fixed	d, 95% CI		
Hanks 2002	3.6	0.79	126	3.5	0.29	60		0.10 [-0.06, 0.26]	-100 Fay	-50) () { Favours Mi	 Ю РТ	100

Figure 22: Patient satisfaction: availability of doctors for discussions

-	I	MPT		Tel	ephon	е		Mean Difference			Mean D	ifferen	се	
Study or Subgroup	Mean	SD	Total	Mean	SD	Total	Weight	IV, Fixed, 95% CI			IV, Fixe	d, 95%	CI	
Hanks 2002	3.6	0.65	127	3.5	0.79	60		0.10 [-0.13, 0.33]						
									-100	-50		0	50	100
									Fa	avours te	elephone	Favo	urs MPT	

Figure 23: Patient satisfaction: availability of nurses for discussions

-	N	ΛPT		Tele	ephor	ne		Mean Difference			Mean D	ifference		
Study or Subgroup	Mean	SD	Total	Mean	SD	Total	Weight	IV, Fixed, 95% CI			IV, Fixe	d, 95% C	I	
Hanks 2002	3.6	6.8	126	3.6	0.7	59		0.00 [-1.20, 1.20]				ŧ		
									-100	-50		0	50	100
									Fa	avours te	lephone	Favours	MPT	

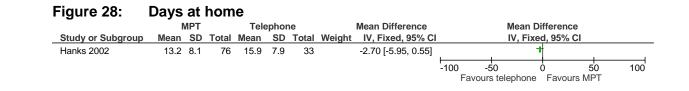


2

3

		MPT		Tel	ephor	ne		Mean Difference		Mean Di	ifference	
Study or Subgroup	Mean	SD	Total	Mean	SD	Total	Weight	IV, Fixed, 95% CI		IV, Fixe	d, 95% Cl	
Hanks 2002	2	0.74	75	1.9	0.72	37		0.10 [-0.19, 0.39]			•	
									-100	00	0 50 Favours telep	10 hone
Figure 26:	Care	r sa	tisfa	ctio	ם : ה	hvsi	cal p	atient care				
							oui p					
-		MPT		Tel	ephor	ne	-	Mean Difference			ifference	
Study or Subgroup	Mean	MPT SD	Total	Tel Mean	ephor SD	ne Total	-	Mean Difference IV, Fixed, 95% CI			ifference d, 95% Cl	
-	Mean	MPT		Tel Mean	ephor SD	ne	-	Mean Difference	H	IV, Fixed	d, 95% Cl	
Study or Subgroup	Mean	MPT SD	Total	Tel Mean	ephor SD	ne Total	-	Mean Difference IV, Fixed, 95% CI	⊢ -100	IV, Fixe		
Study or Subgroup	Mean	MPT SD	Total	Tel Mean	ephor SD	ne Total	-	Mean Difference IV, Fixed, 95% CI	H	IV, Fixe	d, 95% CI	
Study or Subgroup	Mean 2.1	MPT <u>SD</u> 0.71	Total 72	Tel <u>Mean</u> 2.2	ephor SD 0.8	ne <u>Total</u> 38	Weight	Mean Difference IV, Fixed, 95% CI	H	IV, Fixe	d, 95% CI	
Study or Subgroup Hanks 2002	Mean 2.1 Care	MPT 5D 0.71	Total 72	Tel <u>Mean</u> 2.2 Ction Tel	ephor SD 0.8	ne Total 38 38 sycł	Weight	Mean Difference IV, Fixed, 95% CI -0.10 [-0.40, 0.20] Cial care Mean Difference	-100	IV, Fixed -50 Favours MPT	d, 95% CI	10 hone
Study or Subgroup Hanks 2002	Mean 2.1 Care Mean	MPT 5D 0.71	Total 72	Tel <u>Mean</u> 2.2 C tio Tel Mean	ephor SD 0.8	ne Total 38 38 sycł	Weight	Mean Difference IV, Fixed, 95% CI -0.10 [-0.40, 0.20]	-100	IV, Fixer -50 Favours MPT	d, 95% Cl	

4



-100

-50

ό

Favours MPT Favours telephone

50

100

E.5 MPT (interdisciplinary team) versus MPT (skilled nurses team) in adults with progressive life-limiting conditions thought to be entering their last year of life

Figure 29:	Length	of s	urvival (r	nortali	ty) 6 months					
	MPT	Г	skilled nurse	s team	Risk Ratio			Risk Ratio)	
Study or Subgroup	Events	Total	Events	Total	M-H, Fixed, 95% Cl		M-F	I, Fixed, 95	5% CI	
Hughes 1992	68	86	66	85	1.02 [0.87, 1.19]			+		
						0.01 Favo	0.1 urs Nurses t	1 eam Fav	10 ours MPT	100

Figure 30:	Lengtl	n of	surviv	val						
_	MPT			nurses te		Mean Difference			ifference	
Study or Subgroup Hughes 1992	Mean SD 76.2 67.1			SD 68.1	Total 85	IV, Fixed, 95% (-6.90 [-27.17, 13.37		IV, Fixe	d, 95% Cl	
Hughes 1992	70.2 07.1	00	03.1	00.1	60	-0.90 [-27.17, 13.37]	I -100 -50	•	0 50	400
									0 50 Favours MPT (interdiscip)	100
			_		_					
Figure 31:	Lengtl	n of	surviv	/al (s	urviv	val of peop	le who die	d)		
Churches and Curk management	MPT	T-4-1		nurses t SD		Mean Difference			ifference	
Study or Subgroup Hughes 1992	Mean SE 48 43.3	<u>Total</u> 68		47.7	Total 66	IV, Fixed, 95% C -6.50 [-21.94, 8.94]	1		d, 95% Cl	
							-100 -50) (0 50	100
									Favours MPT (interdiscip)	
		-								
Figure 32:		n of				es – emerg	gency roon			
Study or Subaroun	Mean SD	Total		nurses te		Mean Difference		Mean Dif		
Study or Subgroup Hughes 1992	Mean SD 0.57 0.8	10tai 86	Mean 0.72	<u>SD</u> 0.9		IV, Fixed, 95% CI -0.15 [-0.41, 0.11]		IV, Fixed	I, 95% CI	
riugiles 1552	0.57 0.0	00	0.72	0.5	00	0.13[0.41, 0.11]	-100 -50]		100
								0) 50 Favours MPT (nurses)	100
								(1)	· · · · ·	
Figure 33:	Lengtl	n of	stay (VA s	ervic	ces – exten	ded care d	ays)		
-	MPT		skilled	nurses te	eam	Mean Difference		Mean Di		
Study or Subgroup	Mean SD		Mean	SD	Total	IV, Fixed, 95% C		IV, Fixed	l, 95% Cl	
Hughes 1992	0.38 3.6	86	0	0	85	Not estimable	⊢ −−−+			
							-100 -50 Favours MP		50 Favours MPT (nurses)	100
Figure 34:	Lenat	n of	stav (VA s	ervic	es – gener	al bed dav	s)		
J	MPT	-	skilled n			Mean Difference	· · · · · · · · · · · · · · · · · · ·	Mean Di	fference	
Study or Subgroup	Mean SD		Mean	SD	Total	IV, Fixed, 95% C	1		d, 95% CI	
Hughes 1992	5.63 10	86	12.06	15.2	85	-6.43 [-10.29, -2.57]	L	+		
							-100 -50		50 Favours MPT (nurses)	100
							T avours Ivir	r (interdiscip)		
Figure 35:	Lenat	n of	stav (VA s	ervic	es – intens	sive care h	ospital o	davs)	
0	MPT			nurses te		Mean Difference		Mean Dif		
Study or Subgroup	Mean SD		Mean	SD	Total	IV, Fixed, 95% CI		IV, Fixed	l, 95% Cl	
Hughes 1992	0.13 0.8	86	0.45	3.8	85	-0.32 [-1.15, 0.51]	F			
							-100 -50	Ó (interdiscin)) 50 Favours MPT (nurses)	100
								(interdiscip)		
Figure 36:	Lenat	n of	stav (VA s	ervio	es – intern	nediate beo	d davs)		
	MPT			nurses te		Mean Difference		Mean Di	fference	
Study or Subgroup	Mean SD		Mean	SD	Total	IV, Fixed, 95% C		IV, Fixed	d, 95% Cl	
Hughes 1992	4 8	86	2.52	7.9	85	1.48 [-0.90, 3.86]	L		ł-	
							-100 -50		50	100
							Favours MP	I (interdiscip)	Favours MPT (nurses)	
Figure 37:	Longt	a of	ctov (onvio	es – outpa	tiont clinic	vicite)		
Figure 57.	MPT	101		VA 3		Mean Difference		Mean Dif	forence	
Study or Subgroup	Mean SD	Total	Mean	SD	Total	IV, Fixed, 95% CI			I, 95% CI	
Hughes 1992	0.73 1.9	86	2.59	6.1		-1.86 [-3.22, -0.50]		+	,	
							-100 -50) 50	100
							Favours MP	Г (interdiscip)	Favours MPT (nurses)	
		-			-					
Figure 38:	-	n of				es – rehab	ilitation da	• •		
-	MPT		skilled	nurses t	eam	Mean Difference		Mean Di		
Study or Subgroup	MPT Mean SD	Total	skilled Mean	nurses te SD	eam Total	Mean Difference IV, Fixed, 95% C		Mean Di	fference d, 95% Cl	
-	MPT	Total	skilled	nurses t	eam	Mean Difference		Mean Di IV, Fixed	d, 95% Cl	
Study or Subgroup	MPT Mean SD	Total	skilled Mean	nurses te SD	eam Total	Mean Difference IV, Fixed, 95% C	 -100 -50	Mean Di IV, Fixed	d, 95% Cl	100

© NICE 2017. All rights reserved. Subject to Notice of rights.

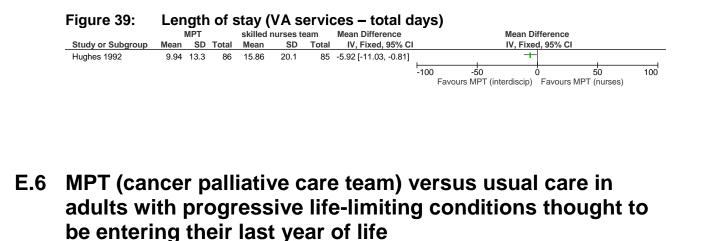
1

2

3

4

5



Use of community services (patients referred to hospital, nursing home, Figure 40: or hospice) MPT Usual care **Risk Ratio Risk Ratio** Events Total Events Total M-H, Fixed, 95% CI Study or Subgroup M-H, Fixed, 95% CI 3.1.1 MPT (cancer palliative care team) vs usual care Jongen 2011 29 209 20 125 0.87 [0.51, 1.47]

0.01

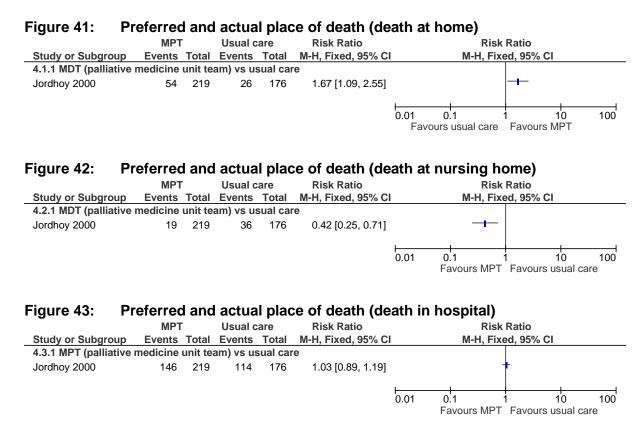
0.1

10

Favours MPT Favours usual care

100

E.7 MPT (palliative medicine unit team) versus usual care in adults with progressive life-limiting conditions thought to be entering their last year of life



© NICE 2017. All rights reserved. Subject to Notice of rights.

Figure 44: Hospitalisation last month before death MPT Usual care **Risk Ratio Risk Ratio** Events Total Events Total M-H, Fixed, 95% Cl M-H, Fixed, 95% CI Study or Subgroup 4.4.1 MPT (palliative medicine unit team) vs usual care Jordhoy 2000 182 219 153 176 0.96 [0.88, 1.04] 0.01 0.1 10 100 Favours MPT Favours usual care

Figure 45: Use of community services (patients admitted to nursing home) last month before death

	MPT	•	Usual o	are	Risk Ratio		Risk Ratio		
Study or Subgroup	Events	Total	Events	Total	M-H, Fixed, 95% Cl		M-H, Fixed, 95%	6 CI	
4.5.1 MPT (palliative)	medicine	unit te	am) vs u	sual car	re				
Jordhoy 2000	28	219	42	176	0.54 [0.35, 0.83]		-+-		
						L	0.1 1 Favours MPT Favou	10 urs usual ca	100 are

Figure 46: Length of stay (number of days under observation at nursing home) last month before death

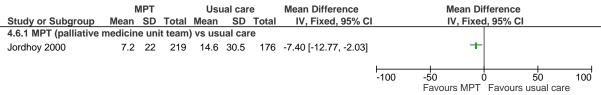


Figure 47: Length of stay (number of days under observation in hospital) last month before death




Figure 48: Length of stay (number of inpatient days at nursing home) last month before death

	I.	ΛPT		Usu	al ca	e	Mean Difference	Mean Difference Mean			n Difference				
Study or Subgroup	Mean	SD	Total	Mean	SD	Total	IV, Fixed, 95% CI		IV	, Fixed, 95%					
4.8.1 MPT (palliative)	medicin	e uni	t team) vs usı	ial ca	re									
Jordhoy 2000	2.2	6.8	219	4.3	9.4	176	-2.10 [-3.76, -0.44]			*					
								-100	-50	0	50	100			
									Favours	s MPT Favo	urs usual ca	are			

Figure 49: Length of stay (number of inpatients days at nursing home) last month before death

	N	IPT		Usu	al ca	re	Mean Difference		Me	an Difference		
Study or Subgroup	Mean	SD	Total	Mean	SD	Total	IV, Fixed, 95% CI		IV	, Fixed, 95% C	I	
4.9.1 MPT (palliative)	medicin	e uni	it team)) vs usı	ial ca	re						
Jordhoy 2000	12.1	10	219	12.4	9.4	176	-0.30 [-2.22, 1.62]					
								— —				
								-100	-50 Favours	0 MPT Favours	50 s usual o	100 care

© NICE 2017. All rights reserved. Subject to Notice of rights.

1 2

3

E.8 MPT (palliative care case management) versus usual care in adults with progressive life-limiting conditions thought to be entering their last year of life

Figure 50: Quality of life (EORTC QLQ-C30 - Physical)

	I	МРТ		Usı	ual car	e	Mean Difference		Me	ean Differen	ce	
Study or Subgroup	Mean	SD	Total	Mean	SD	Total	IV, Fixed, 95% CI		IV	, Fixed, 95%	CI	
Ozcelik 2014	6.05	11.4	22	1.81	19.4	22	4.24 [-5.16, 13.64]	1		+-		
								-100 Favo	-50 ours usual		50 JIS MPT	100

Figure 51: Quality of life (EORTC QLQ-C30 - Role)

	1	MPT		Usu	al car	е	Mean Difference		Mean Di	fference	
Study or Subgroup	Mean	SD	Total	Mean	SD	Total	IV, Fixed, 95% CI		IV, Fixe	d, 95% Cl	
Ozcelik 2014	18.9	19.4	22	3.03	15.9	22	15.87 [5.39, 26.35]			→	
								-100	-50	0 50	100
								Favou	urs usual care	Favours MP1	Г

Figure 52: Quality of life (EORTC QLQ-C30 - Emotional)

	I	MPT		Usı	ual car	е	Mean Difference		Mean Di	fference	
Study or Subgroup	Mean	SD	Total	Mean	SD	Total	IV, Fixed, 95% CI		IV, Fixe	d, 95% Cl	
Ozcelik 2014	33.6	22.8	22	12.1	19.2	22	21.50 [9.04, 33.96]	1			
								-100 -	50	5 5	0 100
								Favour	s usual care	Favours MP	Т

Figure 53: Quality of life (EORTC QLQ-C30 - Cognitive)

		MPT		Usu	al cai	re	Mean Difference		Me	an Differen	се	
Study or Subgroup	Mean	SD	Total	Mean	SD	Total	IV, Fixed, 95% CI		IV,	Fixed, 95%	CI	
Ozcelik 2014	27.2	27.9	22	13.6	26	22	13.60 [-2.34, 29.54]					
								-100	-50 ours usual	0	50 urs MPT	100

5

4

Figure 54:


Quality of life (EORTC QLQ-C30 - Social)

	N					е	Mean Difference				
Study or Subgroup	Mean	SD	Total	Mean	SD	Total	IV, Fixed, 95% CI		IV, Fixe	d, 95% Cl	
Ozcelik 2014	23.4	25	22	0.75	10.8	22	22.65 [11.27, 34.03]				
									50 (s usual care	0 5 Favours MF	

7

8

Figure 55: Quality of life (EORTC QLQ-C30 - Global)



9

10

Figure 56: Patient reported outcomes – satisfaction (Patient satisfaction)

			MPT	Usual care		Mean Difference		Mea	an Differe	nce	
Study or Subgroup	Mean Difference	SE	Total	Total	Weight	IV, Fixed, 95% CI		IV,	Fixed, 95	% CI	
Ozcelik 2014	1.12	0.55	22	22		1.12 [0.04, 2.20]				<u>⊢_</u>	
						-	-4	-2	Ó	2	4
							Favo	urs usual o	care Fav	ours MPT	

⁶

Figure 57: Carers reported outcomes – satisfaction (Family satisfaction)

			MPT	Usual care		Mean Difference		Mean	Differe	nce	
Study or Subgroup	Mean Difference	SE	Total	Total	Weight	IV, Fixed, 95% CI		IV, Fi	xed, 95%	∕₀ CI	
Ozcelik 2014	0.99	0.49	22	22		0.99 [0.03, 1.95]				<u> </u>	
						-	-4	-2	Ó	2	4
							Favou	irs usual ca	e Favo	ours MPT	

2 3

1

E.9 MPT (hospice MPT and case management) versus usual care

6

Figure 58: H	ospitalisation at 6 mon	ths prior to death		
		Odds Ratio	Odds Ratio	
Study or Subgroup	log[Odds Ratio] SE Weig	ht IV, Fixed, 95% Cl	IV, Fixed, 95% Cl	
Tan 2016	-1.3471 0.3158	0.26 [0.14, 0.48]	- 	
		0.01	0.1 1 10	100
		0.01	Favours MPT Favours usual ca	

7

Figure 59: Hospitalisation at 3 months prior to death

				Odds Ratio			Odds	Ratio		
_	Study or Subgroup	log[Odds Ratio]	SE Weight	IV, Fixed, 95% CI			IV, Fixed	d, 95% CI		
	Tan 2016	-1.4697 0).2181	0.23 [0.15, 0.35]		. –	+-			
					0.01	0.1		1	10	100
						Favou	Irs MPT	Favours us	sual car	e

8

Figure 60: Hospitalisation at 1 month prior to death

-	-		Odds Ratio		Odds	Ratio	
Study or Subgroup	log[Odds Ratio]	SE Weight	IV, Fixed, 95% CI		IV, Fixed	l, 95% Cl	
Tan 2016	-1.6607	0.1558	0.19 [0.14, 0.26]		+		
				<u> </u>			
				0.01	0.1 [·]	l 10	100
					Favours MPT	Favours usua	l care

9

Figure 61: Number of visits to A&E in 6 months prior to death

			Odds Ratio		Odds	Ratio		
Study or Subgroup	log[Odds Ratio]	SE Weight	IV, Fixed, 95% CI		IV, Fixe	d, 95% CI		
Tan 2016	-1.3471 0.2	477	0.26 [0.16, 0.42]	1				
				0.01	0.1 Favours MPT	1 1 Favours us	0 Jual care	100 e

Figure 62: Number of visits to A&E in 3 months prior to death

		Odds Ratio	Odds Ra	atio
Study or Subgroup	log[Odds Ratio] SE We	eight IV, Fixed, 95% CI	IV, Fixed, 9	5% CI
Tan 2016	-1.4697 0.1852	0.23 [0.16, 0.33]	+	
		0.0*	1 0.1 1	10 100
			Favours MPT Fa	avours usual care

Figure 63: Number of visits to A&E in 1 month prior to death

			Odds Ratio		Odds	Ratio	
Study or Subgroup	log[Odds Ratio]	SE Weight	IV, Fixed, 95% CI		IV, Fixed	d, 95% Cl	
Tan 2016	-1.7148 (0.166	0.18 [0.13, 0.25]		· +-		
				0.01	0.1	1 10	100
					Favours MPT	Favours usu	al care

Figure 64: I	_ocatio	on of	death	: hor	ne					
	MPT	Г	Usual o	are		Risk Ratio	Risk	Ratio		
Study or Subgroup	Events	Total	Events	Total	Weight	M-H, Fixed, 95% Cl	M-H, Fix	ed, 95%	CI	
Tan 2016	221	321	237	593		1.72 [1.52, 1.95]		+		
							 0.1 s usual care	1 Favour	10 's MPT	100

Figure 65: Location of death: inpatient hospice Risk Ratio MPT **Risk Ratio** Usual care Events Total Events Total Weight Study or Subgroup M-H, Fixed, 95% CI M-H, Fixed, 95% CI + Tan 2016 102 321 84 593 2.24 [1.74, 2.89] 0.01 100 0.1 10 Favours usual care Favours MPT

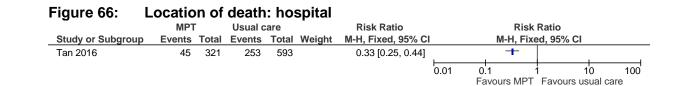




Figure 67: L	.ocatic	on of	death	: nu	rsing ł	nome				
	MPT	Г	Usual o	are		Risk Ratio		Risk	Ratio	
Study or Subgroup	Events	Total	Events	Total	Weight	M-H, Fixed, 95% Cl		M-H, Fixe	ed, 95% Cl	
Tan 2016	3	321	3	593		1.85 [0.38, 9.10]	1			1
							0.01 0 Favours	.1 usual care	1 10 Favours MPT	100

Appendix F: GRADE tables Table 19: Clinical evidence profile: Multiprofessional team (home based palliative care program) versus usual care

© NICE 2017. All rights reserved. Subject to Notice of rights.

			Quality as	sessment			No of patients Effect				0	
No of studies	Design	Risk of bias	Inconsistency	Indirectness	Imprecision	Other considerations	MPT (home-based palliative care program)	Usual care	Relative (95% CI)	Absolute	Quanty	Importance
People dy	ying at home	_			_					-		
1	randomised trials	very serious ^a	no serious inconsistency	serious ^b	no serious imprecision	none	138/159 (86.8%)	56.8%	RR 1.53 (1.31 to 1.79)	301 more per 1000 (from 176 more to 449 more)	⊕OOO VERY LOW	CRITICAL
Number o	of hospital vis	sits (Bette	r indicated by low	ver values)								
1		very serious ^a		no serious indirectness	serious ^c	none	161	139	-	MD 6.99 lower (9.46 to 4.52 lower)	⊕OOO VERY LOW	IMPORTANT
Number o	of visits to ac	cident and	d emergency (ED	visits) (Better in	dicated by low	er values)						
1		very serious ^a		no serious indirectness	serious ^c	none	161	139	-	MD 1.37 lower (1.78 to 0.95 lower)	⊕OOO VERY LOW	IMPORTANT
Use of co	mmunity ser	vices (ph	ysicians visits) (B	etter indicated b	y lower values)						
1		very serious ^a		no serious indirectness	serious ^c	none	161	139	-	MD 5.75 lower (8.9 to 2.6 lower)	⊕OOO VERY LOW	IMPORTANT
Use of co	ommunity ser	vices (ski	lled nursing care	visits) (Better in	dicated by lowe	er values)						

	randomised trials		no serious inconsistency	no serious indirectness	serious ^c	none	161	139	-	MD 3.72 lower (6.2 to 1.24 lower)	⊕OOO VERY LOW	IMPORTANT
Use of co	ommunity ser	vices (tota	al home health vi	sits) (Better indi	cated by lower	values)	[I	r		
	randomised trials	.,	no serious inconsistency	no serious indirectness	serious ^c	none	161	139	-	MD 21.8 higher (14.63 to 28.98	⊕000 VERY	IMPORTANT

¹ Downgraded by 1 increment if the majority of the evidence was at high risk of bias, and downgraded by 2 increments if the majority of the evidence was at very high risk of bias ² Downgraded by 1 or 2 increments because the majority of the evidence had indirect outcomes ³ Downgraded by 1 increment if the confidence interval crossed one MID or by 2 increments if the confidence interval crossed both MIDs

Table 20: Clinical evidence profile: Multiprofessional team (in-home palliative care team) versus usual care

			Quality as	sessment			No of patien	ts		Effect	Quality	
No of studies	Design	Risk of bias	Inconsistency	Indirectness	Imprecision	Other considerations	MPT (In-home palliative care service)	Usual care	Relative (95% CI)	Absolute	Quality	Importance
Hospitalis	sation (people	e hospital	lised)									
	randomised trials	seriousª	no serious inconsistency		no serious imprecision	none	52/145 (35.9%)	61.8%	RR 0.58 (0.45 to 0.75)	260 fewer per 1000 (from 154 fewer to 340 fewer)	⊕⊕⊕O	IMPORTANT
Number o	of visits to A8	E (people	e accessing Emer	gency Departme	nt)							
	randomised trials	seriousª	no serious inconsistency	serious ^b	serious ^c	none	29/145 (20%)	32.9%	RR 0.61 (0.41 to 0.9)	128 fewer per 1000 (from 33 fewer to 194 fewer)	⊕000 VERY LOW	IMPORTANT
Use of co	ommunity serv	vices (peo	ople enrolled in he	ospice)								
1	randomised trials	seriousª	no serious inconsistency	no serious indirectness	serious ^c	none	36/145 (24.8%)	36.2%	RR 0.69 (0.48 to 0.98)	112 fewer per 1000 (from 7 fewer to 188 fewer)	⊕⊕OO LOW	IMPORTANT

Length of	Length of survival (days of survival after enrolment) (Better indicated by higher values)													
	randomised trials		no serious inconsistency	no serious indirectness	no serious imprecision	none	145	152	-	MD 46 lower (87.51 to 4.49 lower)		IMPORTANT		

^a Downgraded by 1 increment if the majority of the evidence was at high risk of bias, and downgraded by 2 increments if the majority of the evidence was at very high risk of bias ^b Downgraded by 1 increment because the majority of the evidence had indirect outcomes ^c Downgraded by 1 increment if the confidence interval crossed one MID or by 2 increments if the confidence interval crossed both MIDs

Table 21: Clinical evidence profile: Multiprofessional team (inpatient palliative care team) versus usual care

			Quality as	sessment			No of patients Effect			Effect	Quality	/ Importance
No of studies	Design	Risk of bias	Inconsistency	Indirectness	Imprecision	Other considerations	MPT (inpatient palliative care team)	Usual care	Relative (95% CI)	Absolute	Quanty	Importance
Use of co	mmunity serv	vices (pec	pple admitted to h	ospice)								
	randomised trials	very serious ^a	no serious inconsistency	no serious indirectness	serious ^b	none	103/275 (37.5%)	40.5%	RR 0.92 (0.74 to 1.15)	32 fewer per 1000 (from 105 fewer to 61 more)	⊕OOO VERY LOW	IMPORTANT
Patient/ca	arer reported	outcomes	s (doctor, nurses/	other health prof	essional provid	lers) (Better indica	ated by higher valu	es)				
	randomised trials	very serious ^a	no serious inconsistency	no serious indirectness	serious⁵	none	185	156	-	MD 0.6 higher (0.27 to 0.93 higher)	⊕OOO VERY LOW	IMPORTANT
Patient/ca	arer reported	outcomes	s (place of care en	vironment scale) (Better indicat	ted by higher valu	es)					
	randomised trials	very seriousª	no serious inconsistency	no serious indirectness	serious⁵	none	156	139	-	MD 0.4 higher (0.16 to 0.64 higher)	⊕OOO VERY LOW	IMPORTANT
Quality of	f life (self-rep	orted qua	lity of life, MCHPC	Q 0-10) (Better in	dicated by high	er values)						
	randomised trials	very serious ^a	no serious inconsistency	serious ^c	no serious imprecision	none	199	191	-	MD 0.1 higher (0.34 lower to 0.54 higher)	⊕OOO VERY LOW	CRITICAL

^a Downgraded by 1 increment if the majority of the evidence was at high risk of bias, and downgraded by 2 increments if the majority of the evidence was at very high risk of bias ^b Downgraded by 1 increment if the confidence interval crossed one MID or by 2 increments if the confidence interval crossed both MIDs ^c Downgraded by 1 or 2 increments because the majority of the evidence had indirect outcomes (proxy and patients combined responses)

Table 22: MPT (Palliative care team) versus usual care (telephone palliative care team)

			Quality as	sessment			No of patients			Effect		
No of studies	Design	Risk of bias	Inconsistency	Indirectness	Imprecision	Other considerations	MPT (Palliative care team) versus usual care (telephone palliative care team)	Control	Relative (95% Cl)	Absolute	Quality	Importance
Length o	f stay in hosj	pital (Bett	er indicated by lo	ower values)	1	<u> </u>	<u> </u>	I	ļ	<u> </u>	<u></u>	<u> </u>
1		very serious ^a	no serious inconsistency	no serious indirectness	serious imprecision ³	none	76	33	-	MD 1.5 higher (2.4 lower to 5.4 higher)		IMPORTANT
Readmis	sions (Better	indicated	d by lower values)					1			I
1		very serious ^a	no serious inconsistency	no serious indirectness	no serious imprecision	none	76	33	-	MD 0 higher (0.16 lower to 0.16 higher)	⊕⊕OO LOW	IMPORTANT
GP visits	per day spe	nt at hom	e (Better indicate	d by lower valu	les)	1	<u> </u>	I	<u> </u>	<u> </u>	<u> </u>	
1		very serious ^a	no serious inconsistency	serious ^b	no serious imprecision	none	76	33	-	MD 0.1 higher (0.42 lower to 0.62 higher)	⊕000 VERY LOW	IMPORTANT
District n	urse visits p	er day sp	ent at home (Bett	er indicated by	lower values)	<u> </u>	I	<u> </u>	<u> </u>		I	
1		very serious ^a	no serious inconsistency	serious ^b	no serious imprecision	none	76	33	-	MD 0.11 higher (13.16 lower to 13.38 higher)	⊕OOO VERY LOW	IMPORTANT
Patient s	atisfaction: ii	nformatio	n given about illr	ness (Better ind	icated by highe	er values)		ł	ł	1	-	ł

1	randomised trials	serious ^a	no serious inconsistency	no serious indirectness	serious ^c	none	127	60	-	MD 0.2 higher (0.08 lower to 0.48 higher)	⊕⊕OO LOW	IMPORTAN ⁻
Patien	t satisfaction: in	nformatio	on given about tr	eatment and me	edication (Bett	er indicated by hig	her values)					
1	randomised trials	serious ^a	no serious inconsistency	no serious indirectness	no serious imprecision	none	126	60	-	MD 0.1 higher (0.06 lower to 0.26 higher)	⊕⊕⊕O	IMPORTAN'
Patien	t satisfaction: a	vailability	y of doctors for	discussion (Bet	ter indicated b	y higher values)						
1	randomised trials	seriousª	no serious inconsistency	no serious indirectness	no serious imprecision	none	127	60	-	MD 0.1 higher (0.13 lower to 0.33 higher)	⊕⊕⊕O	IMPORTAN [®]
Patien	t satisfaction: a	vailability	y of nurses for d	iscussions (Bet	tter indicated b	y higher values)	1			1		1
1	randomised trials	serious ^a	no serious inconsistency	no serious indirectness	no serious imprecision	none	126	59	-	MD 0 higher (1.2 lower to 1.2 higher)		IMPORTAN
Carer	satisfaction: inf	ormation	giving (Better in	ndicated by low	er values)	_ I	<u></u>					
1	randomised trials	seriousª	no serious inconsistency	no serious indirectness	serious ^c	none	64	38	•	MD 0.1 higher (0.26 lower to 0.46 higher)	⊕⊕OO LOW	IMPORTAN
Carer	satisfaction: av	ailability	of care (Better ir	dicated by low	er values)							
1	randomised trials	serious ^a	no serious inconsistency	no serious indirectness	serious ^c	none	75	37	-	MD 0.1 higher (0.19 lower to 0.39 higher)	⊕⊕OO LOW	IMPORTAN [®]
Carer	satisfaction: ph	ysical pa	tient care (Bette	r indicated by lo	ower values)	1	I			<u> </u>		I
1	randomised trials	serious ^a	no serious inconsistency	no serious indirectness	serious ^c	none	72	38	-	MD 0.1 lower (0.4 lower to 0.2 higher)		IMPORTAN

End of Life Care for adults: service delivery: DRAFT FOR CONSULTATION Multiprofessional teams

	randomised trials		no serious inconsistency	no serious indirectness	serious ^c	none	64	37	-	MD 0 higher (0.35 lower to 0.35 higher)	LOW	IMPORTAN
Days at	home (Better i	indicated	by higher values	5)	-							
	randomised	very	no serious	serious⁵	no serious	none	76	33		MD 2.7 lower (5.95		

^a Downgraded by 1 increment if the majority of the evidence was at high risk of bias, and downgraded by 2 increments if the majority of the evidence was at very high risk of bias ^b Downgraded by 1 or 2 increments because the majority of the evidence had indirect outcomes ^c Downgraded by 1 increment if the confidence interval crossed one MID or by 2 increments if the confidence interval crossed both MIDs

Table 23: Clinical evidence profile: Multiprofessional team (interdisciplinary team) versus Multiprofessional team (skilled nurses team)

			Quality as:	sessment			No of patie	ents		Effect	Quality	
No of studies	Design	Risk of bias	Inconsistency	Indirectness	Imprecision	Other considerations	MPT (interdisciplinary team)	MPT (skilled nurses team)	Relative (95% Cl)	Absolute	Quality	Importance
Length of	ngth of survival (mortality at 6 months)											
	randomised trials	serious ^a	no serious inconsistency		no serious imprecision	none	68/86 (79.1%)	77.7%	RR 1.02 (0.87 to 1.19)	16 more per 1000 (from 101 fewer to 148 more)	⊕⊕OO LOW	IMPORTANT
Length of survival (Better indicated by higher values)												
	randomised trials	seriousª			no serious imprecision	none	86	85	-	MD 6.9 lower (27.17 lower to 13.37 higher)	⊕⊕⊕O	IMPORTANT

1	randomised trials	serious ^a	no serious inconsistency	no serious indirectness	no serious imprecision	none	68	66	-	MD 6.5 lower (21.94 lower to 8.94 higher)	⊕⊕⊕O	IMPORTAN
Lengt	h of stay (VA se	rvices - e	mergency room	visits) (Better i	ndicated by lov	ver values)						
1		very serious ^a	no serious inconsistency	no serious indirectness	no serious imprecision	none	86	85	-	MD 0.15 lower (0.41 lower to 0.11 higher)	⊕⊕OO LOW	IMPORTAN
Lengt	th of stay (VA se	rvices - e	xtended care da	ys) (Better indie	cated by lower	values)						
1	randomised trials	very serious ^a	no serious inconsistency	no serious indirectness	no serious imprecision	none	86	85	-	MD 0.38 higher (0.4 lower to 1.16 higher)	⊕⊕OO LOW	IMPORTAN
Lengt	th of stay (VA se	rvices - g	eneral bed days) (Better indicat	ed by lower va	lues)		•				•
1	randomised trials	very serious ^ª	no serious inconsistency	no serious indirectness	serious ^c	none	86	85	-	MD 6.43 lower (10.29 to 2.57 lower)	⊕OOO VERY LOW	IMPORTAN
Lengt	h of stay (VA se	rvices - iı	ntensive care ho	spital days) (Be	tter indicated I	by lower values)						•
1	randomised trials	very serious ^a	no serious inconsistency	no serious indirectness	no serious imprecision	none	86	85	-	MD 0.32 lower (1.15 lower to 0.51 higher)	⊕⊕OO LOW	IMPORTAN
Lengt	h of stay (VA se	rvices - iı	ntermediate bed	days) (Better in	dicated by low	er values)						
1	randomised trials	very serious ^a	no serious inconsistency	no serious indirectness	no serious imprecision	none	86	85	-	MD 1.48 higher (0.9 lower to 3.86 higher)	⊕⊕OO LOW	IMPORTAN
Lengt	h of stay (VA se	rvices - o	utpatient clinic	visits) (Better in	dicated by low	er values)	1					
1		very serious ^a	no serious inconsistency	no serious indirectness	serious ^c	none	86	85	-	MD 1.86 lower (3.22 to 0.5 lower)	⊕OOO VERY	IMPORTAI

	randomised trials	-)			no serious imprecision	none	86	85	-	MD 1.86 lower (3.22 to 0.5 lower)		IMPORTANT
Length o	f stay (VA sei	vices - to	otal days) (Better	indicated by lov	wer values)							
	randomised trials			no serious indirectness	serious ^c	none	86	85	-	MD 5.92 lower (11.03 to 0.81 lower)	⊕000 VERY LOW	IMPORTANT

^a Downgraded by 1 increment if the majority of the evidence was at high risk of bias, and downgraded by 2 increments if the majority of the evidence was at very high risk of bias

^b Downgraded by 1 increment because the majority of the evidence had indirect outcomes (not a measure of length of survival)

^c Downgraded by 1 increment if the confidence interval crossed one MID or by 2 increments if the confidence interval crossed both MIDs

Table 24: Clinical evidence profile: Multiprofessional team (cancer palliative care team) versus usual care

			Quality assess	ment			No of patien	ts		Effect	Quality	Immediance
No of studies	Design	Risk of bias	Inconsistency	Indirectness	Imprecision	Other considerations	MPT (cancer palliative care team)	Usual care	Relative (95% CI)	Absolute	Quanty	Importance
Use of community services (patients referred to hospital, nursing home or hospic				spice)		T			ſ			
1	observational very no serious serious ^t studies serious ^a inconsistency				very serious ^c	none	29/209 (13.9%)	16%	RR 0.87 (0.51 to 1.47)	21 fewer per 1000 (from 78 fewer to 75 more)	⊕OOO VERY LOW	IMPORTANT

^a Downgraded by 1 increment if the majority of the evidence was at high risk of bias, and downgraded by 2 increments if the majority of the evidence was at very high risk of bias

^b Downgraded by 1 increment because the majority of the evidence had indirect outcomes (includes other hospital)

^c Downgraded by 1 increment if the confidence interval crossed one MID or by 2 increments if the confidence interval crossed both MIDs

Table 25: Clinical evidence profile: Multiprofessional team (palliative medicine unit team) versus usual care

Quality assessment	No of patients	Effect	Quality Importance

9

No of studies	Design	Risk of bias	Inconsistency	Indirectness	Imprecision	Other considerations	MPT (palliative medicine unit team)	Usual care	Relative (95% CI)	Absolute		
Preferred	and actual p	lace of de	ath (death at hom	ie)								
1		very seriousª	no serious inconsistency	serious ^b	serious ^c	none	54/219 (24.7%)	14.8%	RR 1.67 (1.09 to 2.55)	99 more per 1000 (from 13 more to 229 more)	⊕OOO VERY LOW	CRITICAL
Preferred	and actual p	lace of de	ath (death at a nu	rsing home) -								
1		very serious ^ª	no serious inconsistency	serious ^b	serious ^c	none	19/219 (8.7%)	20.5%	RR 0.42 (0.25 to 0.71)	119 fewer per 1000 (from 59 fewer to 154 fewer)	⊕000 VERY LOW	CRITICAL
Preferred	and actual p	lace of de	ath (death in the	hospital) last mo	onth before deat	th						
1	randomised trials	very serious ^a	no serious inconsistency	serious⁵	no serious imprecision	none	146/219 (66.7%)	64.8%	RR 1.03 (0.89 to 1.19)	19 more per 1000 (from 71 fewer to 123 more)	⊕OOO VERY LOW	CRITICAL
Hospitalis	sation	1	1	,		.				<u> </u>		ł
1	randomised trials	very serious ^a	no serious inconsistency	no serious indirectness	no serious imprecision	none	182/219 (83.1%)	86.9%	RR 0.96 (0.88 to 1.04)	35 fewer per 1000 (from 104 fewer to 35 more)	⊕⊕OO LOW	IMPORTAN
Use of co	mmunity serv	vices (pat	ients admitted to	nursing home) l	ast month befo	re death				-		-
1		very serious ^ª	no serious inconsistency	no serious indirectness	serious ^c	none	28/219 (12.8%)	23.9%	RR 0.54 (0.35 to 0.83)	110 fewer per 1000 (from 41 fewer to 155 fewer)	⊕OOO VERY LOW	IMPORTAN ⁻
Length of	f stay (n of da	ys under	observation at nu	irsing home) las	t month before	death		•				·
1		very serious ^a	no serious inconsistency	no serious indirectness	no serious imprecision	none	219	176	-	MD 7.4 lower (12.77 to 2.03 lower)	⊕⊕OO LOW	IMPORTAN ⁻
Length of	f stay (n of da	ys under	observation in ho	ospital) last mon	th before death							

End of Life Care for adults: service delivery: DRAFT FOR CONSULTATION Multiprofessional teams

1	randomised trials	- ,	no serious inconsistency	no serious indirectness	no serious imprecision	none	219	176	-	MD 0.2 higher (6.57 lower to 6.97 higher)	⊕⊕OO LOW	IMPORTANT
Length c	of stay (n of inj	patients d	ays at nursing ho	ome) last month	before death							
1	randomised trials	- ,	no serious inconsistency	no serious indirectness	no serious imprecision	none	219	176	-	MD 2.1 lower (3.76 to 0.44 lower)	⊕⊕OO LOW	IMPORTANT
Length c	of stay (n of inj	patients d	ays at hospital) la	ast month before	death	•						
1	randomised trials		no serious inconsistency	no serious indirectness	no serious imprecision	none	219	176	-	MD 0.3 lower (2.22 lower to 1.62 higher)	⊕⊕OO LOW	IMPORTANT

End of Life Care for adults: service delivery: DRAFT FOR CONSULTATION Multiprofessional teams

¹ Downgraded by 1 increment if the majority of the evidence was at high risk of bias, and downgraded by 2 increments if the majority of the evidence was at very high risk of bias ² Downgraded by 1 increment because the majority of the evidence had indirect outcomes ³ Downgraded by 1 increment if the confidence interval crossed one MID or by 2 increments if the confidence interval crossed both MIDs

Table 26: Clinical evidence profile	e: Multiprofessional tean	n (home-based palliative ca	re service) versus Usual care

			Quality as	sessment			No of patients			Effect		
No of studies	Design	Risk of bias	Inconsistency	Indirectness	Imprecision	Other considerations	MPT (home-based palliative care service)	Usuai	Relative (95% CI)		Quality	Importance
Quality of	life (QALYs) (follow-up	mean 6 months; ra	ange of scores: 0	-1; Better indica	ted by higher valu	es)					
1	randomised trials	- ,			no serious imprecision	none	36	36	-	MD 0.03 higher (0 to 0.06 higher)	⊕⊕OO LOW	CRITICAL

^a Downgraded by 1 increment if the majority of the evidence was at high risk of bias, and downgraded by 2 increments if the majority of the evidence was at very high risk of bias

r	nce profile: M	ultiprofes								
Quality assessment										
	Inconsistency	Indirectness								
- Physical) (follow-up mean 2 ye										
	no serious inconsistency	no serious indirectness								
•	Role) (follow-up ı	nean 2 years;								
	no serious inconsistency	no serious indirectness								
	Emotional) (follow	w-up mean 2 y								
	no serious inconsistency	no serious indirectness								
	Cognitive) (follow	v-up mean 2 y								
	no serious inconsistency	no serious indirectness								
	· Social) (follow-up	o mean 2 years								

Table 27: Clinical evider sional team (home-based palliative care service) versus Usual care

		essment		No of patients			Effect						
No of studies	Design	Risk of bias	Inconsistency	Indirectness	Imprecision	Other considerations	MPT (palliative care case management)	Usual care	Relative (95% CI)	Absolute	Quality	Importance	
Quality o	uality of life (EORTC QLQ-C30 - Physical) (follow-up mean 2 years; range of scores: 0-100; Better indicated by higher values)												
1	randomised trials		no serious inconsistency	no serious indirectness	serious ^b	none	22	22	-	MD 4.24 higher (5.16 lower to 13.64 higher)	⊕⊕OO LOW	CRITICAL	
Quality o	Quality of life (EORTC QLQ-C30 - Role) (follow-up mean 2 years; range of scores: 0-100; Better indicated by higher values)												
1	randomised trials		no serious inconsistency	no serious indirectness	serious ^b	none	22	22	-	MD 15.87 higher (5.39 to 26.35 higher)	⊕⊕OO LOW	CRITICAL	
Quality o	f life (EORTC	QLQ-C30	- Emotional) (follo	w-up mean 2 yea	ars; range of	scores: 0-100; Bet	ter indicated by higher	values)					
1	randomised trials		no serious inconsistency	no serious indirectness	serious⁵	none	22	22	-	MD 21.5 higher (9.04 to 33.96 higher)	⊕⊕OO LOW	CRITICAL	
Quality o	f life (EORTC	QLQ-C30	- Cognitive) (follow	w-up mean 2 yea	rs; range of s	scores: 0-100; Bet	ter indicated by higher v	/alues)	•				
1	randomised trials		no serious inconsistency	no serious indirectness	serious⁵	none	22	22	-	MD 13.6 higher (2.34 lower to 29.54 higher)	⊕⊕OO LOW	CRITICAL	
Quality o	f life (EORTC	QLQ-C30	- Social) (follow-u	p mean 2 years;	range of sco	res: 0-100; Better i	ndicated by higher valu	es)					
1	randomised trials		no serious inconsistency	no serious indirectness	serious ^b	none	22	22	-	MD 22.65 higher (11.27 to 34.03 higher)	⊕⊕OO LOW	CRITICAL	
Quality o	f life (EORTC	QLQ-C30	- Global) (follow-u	p mean 2 years;	range of sco	res: 0-100; Better	indicated by higher valu	ies)					
1	randomised trials		no serious inconsistency	no serious indirectness	very serious [♭]	none	22	22	-	MD 21.21 higher (11.25 to 31.17 higher)	⊕000 VERY LOW	CRITICAL	

Patient	Patient satisfaction (follow-up mean 2 years; range of scores: 1-5; Better indicated by higher values)													
1	randomised trials		no serious inconsistency	no serious indirectness	serious⁵	none	22	22	-	MD 1.12 higher (0.04 to 2.2 higher)	⊕⊕OO LOW	IMPORTAN		
Family satisfaction (follow-up mean 2 years; range of scores: 1-5; Better indicated by higher values)														
1	randomised trials		no serious inconsistency	no serious indirectness	serious⁵	none	22	22	-	MD 0.99 higher (0.03 to 1.95 higher)	⊕⊕OO LOW	IMPORTAN		

^a Downgraded by 1 increment if the majority of the evidence was at high risk of bias, and downgraded by 2 increments if the majority of the evidence was at very high risk of bias ^b Downgraded by 1 increment if the confidence interval crossed one MID or by 2 increments if the confidence interval crossed both MIDs

Table 28: MPT (hospice MPT and case management) versus usual care

Quality assessment							No of patients		Effect	Quality	Importance	
No of studies	Design	Risk of bias	Inconsistency	Indirectness	Imprecision	Other considerations	MPT (hospice MPT and case management) versus usual care	Control	Relative (95% Cl)	Absolute		
Hospital	isation at 6 mor	nths prior	to death			I		1		1		
1	observational studies		no serious inconsistency	no serious indirectness	Serious⁵	none	284/321 (88.5%)	95.6%	OR 0.26 (0.14 to 0.48)	106 fewer per 1000 (from 43 fewer to 203 fewer)	VERY	IMPORTANT
Hospitali	isation at 3 moi	nths prior	to death	<u> </u>		1	<u> </u>	<u> </u>		1		
1	observational studies	very serious ^a	no serious inconsistency		no serious imprecision	none	238/321 (74.1%)	90.6%	OR 0.23 (0.15 to 0.35)	218 fewer per 1000 (from 135 fewer to 316 fewer)	⊕OOO VERY LOW	IMPORTANT
Hospitali	isation at 1 mo	nth prior	to death		ł	•		• •			<u> </u>	•
1	observational studies		no serious inconsistency		no serious imprecision	none	125/321 (38.9%)	72%	OR 0.19 (0.14 to	392 fewer per 1000 (fro 319	⊕OOO VERY	IMPORTANT

		1	1						0.00)			1
									0.26)	fewer to 455 fewer)	LOW	
Numbe	er of visits to A&	E at 6 mo	hths prior to dea	ath				1				
1	observational	very	no serious	no serious	no serious	none	270/321	93.6%	OR 0.26	144 fewer per		IMPORTAN
	studies	serious ^a	inconsistency	indirectness	imprecision		(84.1%)		(0.16 to	1000 (from 76	VERY	
									0.42)	fewer to 236 fewer)	LOW	
Numbe	er of visits to A&	E at 3 mo	nths prior to dea	ath				<u> </u>				ļ
1	observational	verv	no serious	no serious	serious ^b	none	216/321	87%	OR 0.23	264 fewer per	⊕000	IMPORTAN
•	studies	,	inconsistency	indirectness	0011040		(67.3%)	01.70	(0.16 to	1000 (from 182	VERY	
			,						0.33)	fewer to 353 fewer)	LOW	
Numbe	er of visits to A&	E at 1 mo	nth prior to deat	:h								
			•									
1	observational	very	no serious	no serious	no serious	none	100/321	65.9%	OR 0.13 to			IMPORTAN
	studies	serious ^a	inconsistency	indirectness	imprecision		(31.2%)		0.25)	1000 (from 333	VERY	
										fewer to 458 fewer)	LOW	
Locatio	on of death: hom	ne	<u> </u>			_						<u> </u>
1	observational	very	no serious	serious ³	no serious	none	221/321	40%	RR 1.72	288 more per 1000	⊕000	IMPORTAN [®]
	studies	serious ^a	inconsistency		imprecision		(68.8%)		(1.52 to	(from 208 more to	VERY	
									1.95)	380 more)	LOW	
Locatio	on of death: inpa	atient hos	pice									
1	observational	very	no serious	serious ^{2,4}	no serious	none	102/321	14.2%	RR 2.24	176 more per 1000	⊕000	IMPORTAN ⁻
	studies	serious ^a	inconsistency	conouc	imprecision		(31.8%)	1.1.270	(1.74 to	(from 105 more to	VERY	
			,				()		2.89)	268 more)	LOW	
Locatio	on of death: hos	pital										
1	observational	Von	no serious	serious ³	no serious	none	45/321	42.7%	RR 0.33	286 fewer per	0000	IMPORTAN [®]
1	studies	very serious ^a	inconsistency	501005	imprecision	none	(14%)	42.1%	(0.25 to	1000 (from 239	⊕000 VERY	
	3100103	3611003	riconsistency				(1470)		0.44)	fewer to 320 fewer)	LOW	
									0.11)		2011	
			1	1	1			1				L

End of Life Care for adults: service delivery: DRAFT FOR CONSULTATION Multiprofessional teams

Location	Location of death: nursing home											
1		.,	no serious inconsistency	serious ³	serious ²	none	3/321 (0.93%)	0.5%	RR 1.85 (0.38 to 9.1)	4 more per 1000 (from 3 fewer to 41 more)		

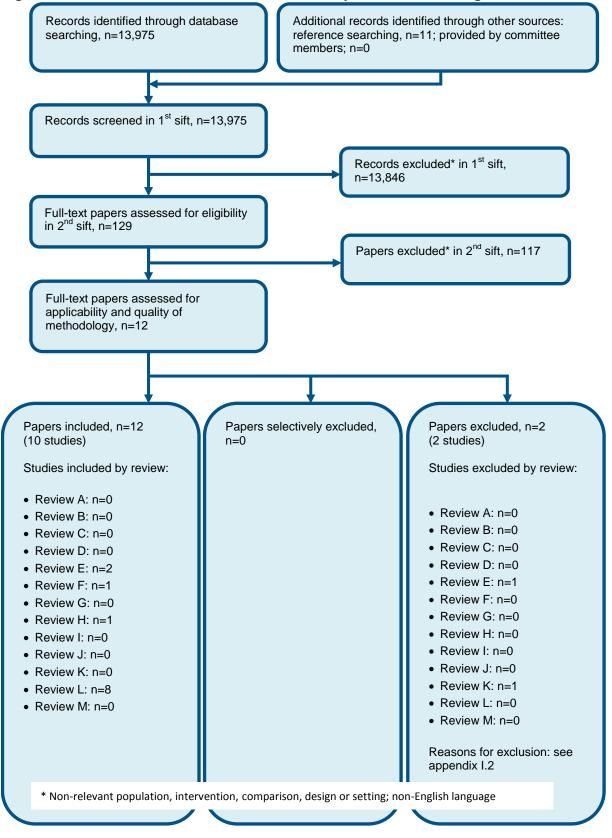
^a Downgraded by 1 increment if the majority of the evidence was at high risk of bias, and downgraded by 2 increments if the majority of the evidence was at very high risk of bias ^b Downgraded by 1 increment if the confidence interval crossed one MID or by 2 increments if the confidence interval crossed both MIDs ^c Downgraded by 1 or 2 increments because the majority of the evidence had indirect outcomes

^d Upgraded due to large effect size.

1 2

Appendix G: Health economic evidence selection

Figure 68: Flow chart of health economic study selection for the guideline



© NICE 2017. All rights reserved. Subject to Notice of rights.

Appendix H: Health economic evidence tables Study Sahlen 2016 189

Study details Population & interventions Costs Health outcomes Cost-effectiveness Economic analysis: Population: Total costs (mean per Change in QALYs ICER (Intervention 2 versus CUA (health outcome: patient): (from initial QoL utility Intervention 1): Confirmed diagnosis of CHF QALYs) value at the start of Intervention 2 dominates intervention 1 according to criteria of Intervention 1:£970 study to after 6 months European Society of Cardiology, Intervention 2: £691 95% CI: NR NYHA functional class 3 follow-up; mean per Study design: Incremental (2-1): saves patient): symptoms, one of: hospitalised Economic evaluation £279 episode of worsening heart Intervention 1: -0.012 alongside an RCT (95% CI: NR; p=NR) Analysis of uncertainty: failure that resolved with the Intervention 2: 0.003 Approach to analysis: A sensitivity analysis was performed injection/infusion of diuretics or Incremental (2-1): An RCT assessing the Currency & cost year: using the standard cost model for addition of other heart failure 0.015 effect of introducing a Sweden that was developed by the treatment in the preceding 6 2012 Euros (presented (95% CI: NR; p=NR) person centred HCM Healthcare Management in months: the need for frequent or here as 2012 UK integrated heart failure October 2011. Using these costs pounds^(a)) continual iv support; chronically and palliative home significantly higher costs were derived poor quality of life; signs of care service. Data because this model includes the costs cardiac cachexia: and life Cost components collected included cost of overheads, travel expenses and so expectancy of <1 year. incorporated: estimates for on for each item. In the sensitivity healthcare, and patient Costs of primary health analysis costs were still lower in the Patient characteristics: responses to the EQcare and hospital based intervention group. 5D quality of life N=72 (36 intervention group, 36 care. Costs were instrument. control group) calculated by multiplying the allocated time given Mean age: NR for each service by the Male: NR Perspective: Swedish average salaries of the provider perspective staff providing the Intervention 1: services. Time horizon/Follow-Standard care: standard care up 6 months usually provided by a primary health care centre or the nurseled heart failure clinic at the Discounting: Costs: hospital. Full access to hospital-

Study	Sahlen 2016 ¹⁸⁹		
NA; Outcomes: NA	based emergency care. Intervention 2: Multiprofessional team service: Patients offered a multiprofessional approach involving collaboration between specialists in palliative and heart failure care (specialised nurses, palliative care nurses, cardiologist, palliative care physician, physiotherapist, and occupational therapist). Full access to hospital-based emergency care.		

Data sources

Health outcomes: Quality of life EQ-5D questionnaire answered by study participants at inclusion of the study and at the end of the project (after 6 months). Quality-of-life weights: The study does not report what tariff was used. Cost sources: Costs were calculated by multiplying the allocated time for given services by the average salaries. Physician salary was sourced from Statistics Sweden + 50% VAT and employers' charges and overhead, costs of hospital care (emergency and inpatient care) were sourced from the average costs for a hospital stay in Västerbotten County.

Comments

Source of funding: The Swedish Association of Local Authorities and Regions, the Strategic Research Program in Health Care Sciences (SFO-V), "Bridging Research and Practice for Better Health, Sweden", the Swedish Heart and Lung Association, Konung Gustav V och drottning Viktorias frimurarstiftelse and the Rönnbäret Fund Skellefteå Municipality. Applicability: Study conducted in Sweden. The study is not looking at the best composition of a multiprofessional team but it is comparing having an MPT compared to not having an MPT. Limitations: The intervention has more elements to it than just the implementation of a multiprofessional team and therefore the positive outcomes cannot be attributed to the MPT care alone. It is not possible to disaggregate the effect that implementing the MPT had on outcomes. Offering structured palliative care at home with easy access to care was also a large part of the intervention that was not available to the control group. The study has a small sample size (total of 72 participants). Other:

Overall quality^(c) Very serious limitations Overall applicability:^(b) Partially applicable

Abbreviations: 95% CI: 95% confidence interval; CHF: Chronic heart failure; CUA: cost-utility analysis; EQ-5D: Eurogol 5 dimensions (scale: 0.0 [death] to 1.0 [full health], negative values mean worse than death): ICER: incremental cost-effectiveness ratio: NR: not reported: NYHA: new York heart association: QALYs: guality-adjusted life years (a) Converted using 2012 purchasing power parities¹⁷²

(b) Directly applicable / Partially applicable / Not applicable

(c) Minor limitations / Potentially serious limitations / Very serious limitations

Multiprofessional teams

of Life

Care

for adults: service delivery: DRAFT FOR CONSULTATION

Study	Ozcelik 2014 ¹⁷⁴			
Study details	Population & interventions	Costs	Health outcomes	Cost-effectiveness
Economic analysis: CCA Study design: Economic evaluation alongside an RCT Approach to analysis: A block RCT where patients were divided randomly according to age, sex and education level into the intervention group (where they received a multiprofessional approach to their care) or the control group (where they received oncologist led standard care). They reported outcomes from a diagnosis system, performance scale, quality of life scale, a patient and family satisfaction form and a patient cost record form. Perspective: Turkish healthcare system Time horizon/Follow-up	Population: Patients with acute need for palliative care, aged older than 18 years, advanced stage cancer, with a life expectancy of between 6 to 12 months. Cohort settings: N=44 Mean age: Intervention 1:53.63 ± 12.31 Intervention 2:52.59 ± 13.31 Male: Intervention 1: 7 (31.8%) Intervention 2: 4 (18.2%) Intervention 1: Standard care: An oncologist obtained medical history, examined the patient, and ordered various tests. Treatment plans were made, and orders given to ward nurses. The nurses provided the treatment, according to doctors' orders and implemented usual nursing care. Intervention 2: Multiprofessional team	Total costs (mean per patient): Intervention 1: £57,413 Intervention 2: £48,769 Incremental (2–1): saves £8,644 (95% CI: NR; p=NR) Currency & cost year: 2012 US dollars (presented here as 2012 UK pounds(b)) Cost components incorporated: Direct health expenditure which consisted of all expenses incurred while in hospital. For example, medicines used from the start of the patient's stay in hospital, medical equipment, laboratory and diagnosis tests, consultations, professional care and hospital stay expenses (including those of companions).	The change in EORTC QLQ-C30 Quality of life questionnaire, Global quality of life*(mean per patient; 0- 100): Intervention 1: -9.09 Intervention 2: -30.3 Incremental (2-1): - 39.39 (95% CI: NR; p=NR) Patient satisfaction (0- 5): Intervention 1: 3.27 Intervention 2: 4.15 Incremental (2-1): 0.88 Family satisfaction (0-5): Intervention 1: 3.07 Intervention 2: 4.06 Incremental (2-1): 0.99	ICER (Intervention 2 versus Intervention 1): NA 95% CI: NA Analysis of uncertainty: No sensitivity analysis was reported.

Study	Ozcelik 2014 ¹⁷⁴
2 years Treatment effect duration:(a) 6 months Discounting: Costs: not discounted; Outcomes: not discounted	service: Immediate consultation and follow up in the case management by the palliative care team (including a medical oncologist, a case manager nurse, and a clinical nurse, an algologist, a psychiatrist, a physical therapy expert, a social services expert, and a liaison consultant nurse with a doctorate in psychiatry) based on a philosophy of multiprofessional care. After a comprehensive diagnosis, effective symptom management, psychological stress management, social support, care and training support, and family counselling services were organised.

Data sources

Health outcomes: Data from the study participants completing the EORTC QLQ-C30 quality of life and patient and family satisfaction questionnaires. Quality-of-life weights: NR Cost sources: The direct health costs were recorded at the time of discharge on the expenses form in the patient's file by referring to the clinic secretary's patient expenses record at Tulay Aktas Oncology Hospital, Medical Oncology Clinic, Ege University and Hospital.

Comments

Source of funding: The authors received no financial support for the research, authorship or publication. Applicability: Study conducted in Turkey therefor not directly relevant to service delivery in the UK. The study is not looking at the best composition of a multiprofessional team; it is comparing having an MPT to not having an MDT. Limitations: The intervention had more elements to it than just the implementation of a multiprofessional team it included symptom assessment measurement in the clinic using the Edmonton Symptom Assessment System (ESAS) and they used the palliative care protocol in advanced care planning. It is therefore difficult to attribute the positive outcomes and lower costs to the fact that the intervention group received care provided by an MPT. The study has a small sample size (total of 44 participants). Other:

Overall applicability:(c) Partially applicable Overall quality(d) Very serious limitations

Abbreviations: CCA: cost-consequence analysis; 95% CI: 95% confidence interval; ICER: incremental cost-effectiveness ratio; NR: not reported; QALYs: quality-adjusted life years

(a) For studies where the time horizon is longer than the treatment duration, an assumption needs to be made about the continuation of the study effect. For example, does a

(c) Directly applicable / Partially applicable / Not applicable

(d) Minor limitations / Potentially serious limitations / Very serious limitations

*For this measurement the lower the scorer the better the quality of life.

1

4

² Appendix I: Excluded studies

3 I.1 Excluded clinical studies

Table 29: Studies excluded from the clinical review

Table 23. Studies excluded	
Study	Exclusion reason
Addington-Hall 1992 ¹	Incorrect interventions
Ahlner-Elmqvist 2004 ²	Incorrect interventions
Ahmed 2002 ³	Systematic review is not relevant to review question or unclear PICO
Aiken 2006 ⁴	Incorrect interventions
Alfaya Ggongora Mdel 2016 ⁵	Inappropriate study design
Allen 2012 ⁶	Inappropriate study design
Almack 2012 ⁷	Incorrect interventions. Inappropriate study design
Alsirafy 2015 ⁸	Inappropriate comparison
Anonymous 1999 ⁹	Inappropriate study design
Anonymous 2005 ¹⁰	Inappropriate study design
Anonymous 2009 ¹¹	Inappropriate study design
Arriola 2003 ¹²	Not review population
Badger 2009 ¹³	Incorrect interventions
Bainbridge 2015 ¹⁴	Inappropriate study design
Bainbridge 2016 ¹⁵	Inappropriate study design
Bajwah 2015 ¹⁶	Incorrect interventions
Baker 2012 ¹⁷	Incorrect interventions
Bakitas 2009 ¹⁸	Incorrect interventions
Becker 2017 ¹⁹	inappropriate study design
Becze 2007 ²⁰	Inappropriate study design
Bekelman 2015 ²¹	Not guideline condition. Not review population
Bekelman 2016 ²²	Incorrect interventions
Beklman 2018{Bekelman, 2018 #3537}	Inappropriate intervention and not review population
Bergman 2016 ²³	Inappropriate study design
Bernacki 2015 ²⁴	Incorrect interventions. Inappropriate study design
Biernacki 2015 ²⁵	Not review population
Bliss 2003 ²⁶	Inappropriate study design
Boyd 1995 ²⁸	Inappropriate study design
Boyd 2009 ²⁹	Inappropriate study design
Boyd 2010 ²⁷	Incorrect interventions. Inappropriate study design
Brajtman 2005 ³⁰	Inappropriate study design. Incorrect interventions
Branch 1995 ³¹	Not review population
Brandt 2001 ³²	Inappropriate study design
Brogaard 2011 ³³	inappropriate study design
Brumley 2002 ³⁵	Unclear comparator. Inappropriate comparison
Callahan 2001 ³⁷	Incorrect interventions. Inappropriate study design

© NICE 2017. All rights reserved. Subject to Notice of rights.

Study	Exclusion reason
Candy 2011 ³⁸	Not relevant to PICO
Carduff 2014 ³⁹	Incorrect interventions. Inappropriate study design
Casarett 2011 ⁴⁰	inappropriate study design
Cheng 2013 ⁴¹	Incorrect interventions
Cheung 2010 ⁴²	Incorrect interventions
Coldewey 1993 ⁴³	Incorrect interventions. Inappropriate study design
Connolly 2015 ⁴⁴	Incorrect interventions. Inappropriate study design
Constantini 2003 ⁴⁶	Incorrect interventions
Corr 1998 ⁴⁵	Inappropriate study design
Crawford 2002 ⁴⁷	inappropriate study design
Crawford 2003 ⁴⁸	Inappropriate study design
Daly 2000 ⁵⁰	Inappropriate study design
Daly 2013 ⁵¹	Incorrect interventions. Inappropriate study design
Daniels 2001 ⁵²	
Davison 2012 ⁵³	inappropriate study design
Deja 2006 ⁵⁴	Inappropriate study design
Desmedt 2002 ⁵⁵	inappropriate study design
	Inappropriate study design
Detering 2010 ⁵⁶	Incorrect interventions
Devlin 2009 ⁵⁷	Inappropriate study design
Downar 2013 ⁵⁸	Inappropriate study design . Incorrect interventions
Dudgeon 2009 ⁵⁹	inappropriate study design
Ellen Netting 1999 ⁶⁰	inappropriate study design
Emanuel 1991 ⁶¹	Incorrect interventions. Not review population
Enguidandos 2005 ⁶²	Not review population
Ennis 2015 ⁶³	Incorrect interventions. Inappropriate study design
Fendler 2015 ⁶⁴	Inappropriate study design
Feuz 2013 ⁶⁵	inappropriate study design
Feuz 2014 ⁶⁶	Inappropriate study design. Incorrect interventions
Finkelstein 2015 ⁶⁷	Does not match PICO
Forster 2005 ⁶⁸	not relevant population
Friedman 2016 ⁶⁹	inappropriate study design
Frost 1999 ⁷⁰	Inappropriate study design
Gaertner 2012 ⁷²	Inappropriate comparison (no details for MPT in the control group. Comparison of different models for palliative care, not MPT)
Gaertner 2017 ⁷³	Relevant to a number of questions
Gage 2015 ⁷⁴	Incorrect interventions
Gardner 2002 ⁷⁶	inappropriate study design
Gardner-Nix 1995 ⁷⁵	inappropriate study design
Garralda 2016 ⁷⁷	inappropriate study design
Gillett 2017 ⁷⁸	inappropriate study design
Gomes 2013 ⁷⁹	Inappropriate study design . Incorrect interventions
Gordon 2012 ⁸⁰	inappropriate study design
Gow 1999 ⁸¹	not relevant population
Grande 1999 ⁸²	Not review population. Incorrect interventions
Grande 2000 ⁸³	Incorrect interventions. Not review population
Grogan 2016 ⁸⁴	Inappropriate study design
•	

© NICE 2017. All rights reserved. Subject to Notice of rights.

Study	Exclusion reason
Hall 2011 ⁸⁵	Not relevant to PICO
Hanson 2005 ⁸⁷	not relevant to rice
Harrison Dening 2018{Harrison Dening, 2018 #3518}	Inappropriate study design. No comparison
Head 2010 ⁸⁸	Not review population. Incorrect interventions
Health Quality Ontario 2014 ⁸⁹	Systematic review: literature search not sufficiently rigorous
Heath 2010 ⁹⁰	Inappropriate study design. Not review population
Higginson 2002 ⁹²	inappropriate study design
Higginson 2003 ⁹³	inappropriate study design
Higginson 2010 ⁹¹	Systematic review is not relevant to review question or unclear PICO
Hill 1998 ⁹⁴	Inappropriate study design
Hockley 1996 ⁹⁵	inappropriate study design
Hodgen 2002 ⁹⁶	not relevant population
Hoek 2017 ⁹⁷	not review population/inappropriate intervention
Hollingworth 201698	inappropriate intervention
Hong 2015 ⁹⁹	Not review population
Horey 2012 ¹⁰⁰	Incorrect interventions
Houben 2014 ¹⁰¹	Incorrect interventions. Inappropriate study design
Houston 1995 ¹⁰²	inappropriate study design
Hughes 2000 ¹⁰⁴	Inappropriate population
Hui 2015 ¹⁰⁵	Inappropriate study design
Hummel 2017 ¹⁰⁶	Inappropriate comparison
Hussainy 2011 ¹⁰⁷	inappropriate study design
Ingleton 2011 ¹⁰⁸	inappropriate study design
lwase 2007 ¹⁰⁹	No relevant outcomes
Jacobson 2010 ¹¹⁰	Inappropriate study design
Johnson 2012 ¹¹¹	Incorrect interventions
Johnston 2018{Johnston, 2018 #3526}	Inappropriate study design (non-comparative)
Kasper 2002 ¹¹⁵	not review population
Kayser-Jjones 2005 ¹¹⁶	Case series
Kenny 2012 ¹¹⁷	Inappropriate study design
Kirby 2014 ¹¹⁸	Inappropriate study design. Incorrect interventions
Kuruvilla 2018{Kuruvilla, 2018 #3545}	Not review population
Klaasen 2009 ¹¹⁹	Not review population
Klarare 2013 ¹²⁰	Inappropriate study design
Klinger 2014 ¹²¹	Incorrect interventions. Inappropriate study design
Knight 2007 ¹²²	Inappropriate study design (audit report). Incorrect interventions
Koczywas 2013 ¹²³	Incorrect interventions. Phase 1 of study
Lamba 2013 ¹²⁴	Inappropriate study design. Incorrect interventions
Lamont 2016 ¹²⁵	Inappropriate study design. Incorrect interventions
Leclerc 2014 ¹²⁶	Systematic review is not relevant to review question or unclear PICO
Levesque 1993 ¹²⁷	Inappropriate study design

Study	Exclusion reason
Lingard 2004 ¹²⁸	Not guideline condition. Inappropriate study design
Llobera 2017 ¹²⁹	inappropriate study design
Lloyd-Williams 2003 ¹³⁰	Inappropriate study design. Incorrect interventions
Long 1997 ¹³¹	Unable to locate
Lu 2016 ¹³²	inappropriate study design
Luckett 2014 ¹³⁴	Systematic review is not relevant to review question or unclear
	PICO
Luckett 2017 ¹³³	not review population
Macdonald 1994 ¹³⁵	Incorrect interventions
Macmahon 1999 ¹³⁶	Not review population. Incorrect interventions. Inappropriate study design
Madden 2014 ¹³⁸	Inappropriate study design. Not guideline condition
Maeyama 2003 ¹³⁹	Inappropriate study design
Mahmood-Yousuf 2008 ¹⁴⁰	Inappropriate study design
Main 2006 ¹⁴¹	Incorrect interventions. Inappropriate study design
Marie Curie Cancer Care 2012 ¹⁴²	Incorrect interventions. Inappropriate study design
Marsh 2008 ¹⁴³	Inappropriate study design. Not review population
Martin 2010 ¹⁴⁴	inappropriate study design
Martoni 2017 ¹⁴⁵	inappropriate intervention
McIIImurray 1998 ¹⁴⁶	inappropriate study design
Meier 2004 ¹⁴⁸	Inappropriate study design (protocol)
Meier 2010 ¹⁴⁷	Incorrect interventions. Inappropriate study design
Melin 1995 ¹⁴⁹	Not review population
Mellor 2004 ¹⁵⁰	Inappropriate study design. Incorrect interventions
Miller 2007 ¹⁵¹	Not review population
Minetti 2011 ¹⁵²	Inappropriate study design
Mitchell 2016 ¹⁵³	in appropriate study design
Mitton 2007 ¹⁵⁴	not relevant population
Modrcin 1988 ¹⁵⁵	not relevant population
Morita 2005 ¹⁵⁶	Inappropriate study design
Morrison 2011 ¹⁵⁷	Inappropriate study design
Mullen 2017 ¹⁵⁸	inappropriate study design
Munday 2007 ¹⁵⁹	Inappropriate study design . Incorrect interventions
Murphy 2013 ¹⁶⁰	not relevant population
Nagaviroj 2016 ¹⁶¹	Inappropriate comparison
Neergaard 2009 ¹⁶³	Incorrect interventions. Inappropriate study design
Nelson 2010 ¹⁶⁵	Inappropriate study design
Nelson 2011 ¹⁶⁴	inappropriate comparison
Noome 2017 ¹⁶⁶	inappropriate intervention
O'Connor 2016 ¹⁶⁷	inappropriate study design
O'Donnell 2018{O'Donnell, 2018 #3539}	No outcomes
Ogelby 2014 ¹⁷⁰	inappropriate study design
Oliver 2004 ¹⁷¹	inappropriate study design
O'Mahony 2000 ¹⁶⁸	Inappropriate study design
	mappi oprialo study ussign

Study	Exclusion reason
O'Neill 1992 ¹⁶⁹	inappropriate study design
Owens 2012 ¹⁷³	inappropriate study design
Parker Oliver 2006 ¹⁷⁵	Incorrect interventions. Inappropriate study design
Parsons 2012 ¹⁷⁶	not relevant population
Pawlowska 2016 ¹⁷⁷	Inappropriate study design
Pesut 2017 ¹⁷⁸	inappropriate intervention
Pesut 2017 ¹⁷⁹	inappropriate study design
Pinelle 2002 ¹⁸⁰	
Porter-Williamson 2009 ¹⁸¹	Inappropriate study design Incorrect interventions. Inappropriate study design
Powazki 2015 ¹⁸²	
Radwany 2009 ¹⁸³	Incorrect interventions. Inappropriate study design
Radwany 2009 Randstrom 2014 ¹⁸⁴	Incorrect interventions. Inappropriate study design
	Inappropriate study design
Reese 2001 ¹⁸⁵	Inappropriate study design
Riolfi 2014 ¹⁸⁶	Incorrect interventions
Rock 2003 ¹⁸⁷	inappropriate study design
Ruiz-Iniguez 2017 ¹⁸⁸	Not able to locate
Schoch 2012 ¹⁹⁰	No relevant outcomes
Schrader 2002 ¹⁹¹	inappropriate comparison
Seamark 2014 ¹⁹²	Incorrect interventions. Inappropriate study design
Seow 2014 ¹⁹³	Incorrect interventions
Shafer 1977 ¹⁹⁴	inappropriate study design
Shah 2002 ¹⁹⁵	inappropriate study design
Shannon 1998 ¹⁹⁶	Inappropriate study design
Shelby-James 2012 ¹⁹⁷	Inappropriate study design
Sheppherd 1998 ¹⁹⁸	Systematic review is not relevant to review question or unclear PICO
Sherr 1977 ¹⁹⁹	Not review population. Incorrect interventions
Sherry 1994 ²⁰⁰	inappropriate study design
Shipman 2003 ²⁰¹	inappropriate study design
Silbermann 2013 ²⁰²	Inappropriate study design
Siouta 2016 ²⁰³	Systematic review is not relevant to review question or unclear PICO
Skilbeck 2005 ²⁰⁴	Incorrect interventions
Smeenk 1998 ²⁰⁵	Systematic review is not relevant to review question or unclear PICO
Smith 1994 ²⁰⁷	Incorrect interventions. Inappropriate study design
Smith 2003 ²⁰⁶	inappropriate study design
Sommers 2000 ²⁰⁸	Not review population
Soukop 2007 ²⁰⁹	inappropriate study design
Stewart 2011 ²¹⁰	Not review population. Incorrect interventions. Inappropriate study design
Stranges 2015 ²¹¹	Not review population
Street 2001 ²¹²	Inappropriate study design
Strohscheer 2006 ²¹³	Not review population. Incorrect interventions
Strong 2012 ²¹⁴	Not review population. Inappropriate study design
Sun 2015 ²¹⁵	Incorrect interventions

Study	Exclusion reason
Tan 2014 ²¹⁶	Systematic review is not relevant to review question or unclear PICO
Taylor Jr 2013 ²¹⁸	Incorrect interventions. Inappropriate study design
Temkin-Greener 2017 ²¹⁹	inappropriate study design
Teno 2004 ²²⁰	Incorrect interventions
Terashita-Tan 2013 ²²¹	Inappropriate study design
The National Council for Palliative Care 2011 ²²²	Inappropriate study design . Incorrect interventions
Thomas 2015 ²²³	Not available for order
Valgus 2010 ²²⁴	Not review population
van de Mortel 2016 ²²⁵	not review population
Van der Plas 2014 ²²⁶	Inappropriate study design
van der Plas 2015 ²²⁷	inappropriate study design
Van der Plas 2015 ²²⁹	Inappropriate study design
van der Plas 2016 ²²⁸	inapporpirate study design
Vanbutsele 2015 ²³⁰	Inappropriate study design
Ventafridda 1990 ²³¹	Inappropriate study design
Villarreal 2011 ²³²	Inappropriate study design
Walling 2017 ²³³	Not able to locate
Walshe 2008 ²³⁴	Incorrect interventions. Inappropriate study design
Weng 2017 ²³⁵	inappropriate intervention
Wiebe 2010 ²³⁶	Inappropriate study design
Wierzchowiecki 2006 ²³⁷	Not review population
Wilks 2009 ²³⁸	Not review population
Willingham 2005 ²³⁹	inappropriate intervention
Wittenberg-lyles 2010 ²⁴⁰	Inappropriate study design
Wootton 2010 ²⁴¹	Not review population. Incorrect interventions
Yamada 2009 ²⁴²	inappropriate study design
Yang 2018{Yang, 2018 #3542}	Not review population
Yuen 2003 ²⁴³	Inappropriate study design
Zimmer 1985 ²⁴⁴	Not review population
Zimmermann 2008 ²⁴⁵	Systematic review is not relevant to review question or unclear PICO

1

3

2 I.2 Excluded health economic studies

Table 30: Studies excluded from the health economic review

Reference	Reason for exclusion
Vroomen 2012 ¹³⁷	This study was assessed as not applicable as the study population was not specifically end of life.

4