National Institute for Health and Care Excellence

Draft

Cannabis-based medicinal products

[C] Evidence review for spasticity

NICE guideline <number>

Evidence review underpinning recommendations 1.3.1 and 1.3.2 in the NICE guideline

[August 2019]

Draft for Consultation

These evidence reviews were developed by NICE Guideline Updates Team



Disclaimer

The recommendations in this guideline represent the view of NICE, arrived at after careful consideration of the evidence available. When exercising their judgement, professionals are expected to take this guideline fully into account, alongside the individual needs, preferences and values of their patients or service users. The recommendations in this guideline are not mandatory and the guideline does not override the responsibility of healthcare professionals to make decisions appropriate to the circumstances of the individual patient, in consultation with the patient and/or their carer or guardian.

Local commissioners and/or providers have a responsibility to enable the guideline to be applied when individual health professionals and their patients or service users wish to use it. They should do so in the context of local and national priorities for funding and developing services, and in light of their duties to have due regard to the need to eliminate unlawful discrimination, to advance equality of opportunity and to reduce health inequalities. Nothing in this guideline should be interpreted in a way that would be inconsistent with compliance with those duties.

NICE guidelines cover health and care in England. Decisions on how they apply in other UK countries are made by ministers in the <u>Welsh Government</u>, <u>Scottish Government</u>, and <u>Northern Ireland Executive</u>. All NICE guidance is subject to regular review and may be updated or withdrawn.

Copyright

© NICE 2019. All rights reserved. Subject to Notice of rights.

ISBN:

Contents

| Effective | ness of cannabis-based medicinal products for | the treatment of spasticity 7 |
|-----------|--|-------------------------------|
| Intro | duction | 7 |
| Revie | ew question | 7 |
| | Table 1 PICO table | 7 |
| Evide | ence review | |
| | Methods and process | |
| | Clinical evidence | 9 |
| | Quality assessment of clinical studies included in the | ne evidence review 10 |
| | Interventions | |
| | Summary of clinical studies included in the evidence | e review 11 |
| | Economic evidence | |
| | Economic model | |
| | Resource impact | Error! Bookmark not defined. |
| | Evidence statements | |
| | Recommendations | Error! Bookmark not defined. |
| | Rationale and impact | Error! Bookmark not defined. |
| | The committee's discussion of the evidence | |
| Glossary | / | |
| | Cannabis-based medicinal products | |
| Appendi | x A – Review protocols | |
| Appendi | x B- Methods | |
| 1.1 | Priority screening | |
| 1.2 | Incorporating published systematic reviews | Error! Bookmark not defined. |
| | Quality assessment | |
| 1.3 | Evidence synthesis and meta-analyses | |
| 1.4 | Evidence of effectiveness of interventions | |
| | Quality assessment | |
| | Methods for combining intervention evidence | |
| | Minimal clinically important differences (MIDs) | |
| | GRADE for pairwise meta-analyses of intervention | |
| | Publication bias | Error! Bookmark not defined. |
| | Evidence statements | Error! Bookmark not defined. |
| | Quality assessment | |
| Appendi | x C- Literature search strategies | |
| Appendi | x D– Clinical evidence study selection | |
| | RCTs and systematic reviews of RCTs search | |

| Health economics search | 54 |
|---|-----|
| Appendix E– Clinical evidence table | 55 |
| E.1 Parallel RCTs | 55 |
| Ball 2015 | 55 |
| Collin 2007 | 60 |
| Collin 2010 | 64 |
| Langford 2013 | 69 |
| Markova 2018 | 75 |
| Novotna 2011 | 79 |
| Riva 2018 | 83 |
| van Amerongen 2018 | 88 |
| Wade 2004 | |
| Zajicek 2003 | |
| Zajicek 2005 | 103 |
| Zajicek 2012 | 104 |
| E.2 Cross-over RCTs | 108 |
| Leocani 2015 | 108 |
| Pooyania 2010 | 113 |
| Wissel 2006 | 117 |
| Appendix F– Forest plots | 122 |
| Multiple sclerosis | 122 |
| Appendix H - GRADE tables | 133 |
| Multiple sclerosis | 133 |
| Motor neurone disease | 144 |
| Spinal cord injury | 145 |
| Appendix I – Adverse events | 147 |
| Multiple sclerosis | 147 |
| THC:CBD oromucosal spray | 147 |
| THC capsules (synthetic THC) | 149 |
| THC capsules (purified THC from cannabis extract) | 151 |
| THC:CBD cannabis extract capsules | 151 |
| Motor neurone disease | 153 |
| THC:CBD oromucosal spray | 153 |
| THC capsules (synthetic THC) | 153 |
| Spinal cord injury | 153 |
| Nabilone | 153 |
| Appendix J– Excluded studies | 154 |
| Clinical studies | 154 |
| Economic studies | 162 |

| Appendix K– R | esearch recommendations | 164 |
|----------------|---|------|
| 1. | What is the clinical and cost effectiveness of cannabis based medici products for people with spasticity, particularly cerebral palsy? In particular, what is the impact of spasticity on improvements in quality life? | y of |
| Appendix L– H | ealth Economics Evidence Tables | 166 |
| Appendix M– C | ost-utility analysis | 170 |
| Backg | pround | 170 |
| Metho | ds170 | |
| Resul | ts 203 | |
| Discu | ssion | 215 |
| Refere | ence | 217 |
| Appendix N– In | cluded studies | 220 |
| Appendix N – I | ncluded studies | 201 |

Effectiveness of cannabis-based medicinal products for the treatment of spasticity

4 Introduction

5 Spasticity is a specific form of increased muscle tone (hypertonia) associated with a number of neurological disorders. The prevalence of lower limb spasticity reported in 6 7 a systematic review was 28-37% in people with stroke, 41-69% in people with 8 multiple sclerosis, 13% in people with traumatic brain injury and 75% moderatesevere spasticity in people with cerebral palsy. The impact of spasticity and co-9 10 existing disorders on the individual varies. Common problems include motor 11 developmental delay (in children), pain from muscle spasms, impaired motor function 12 affecting the person's ability to participate in society, and difficulties with daily care 13 due to the onset of secondary complications of spasticity. Management should be 14 tailored to meet the problems faced by the individual and achieve their goals.

- 15 The NICE guidelines on <u>Spasticity in under 19s</u>, <u>Multiple sclerosis</u>, <u>Cerebral palsy in</u>
- 16 <u>adults</u>, <u>Cerebral palsy in under 25s</u> and <u>Motor neurone disease</u>, include
- 17 recommendations on how to manage spasticity in these conditions.
- 18 The aim of this review is to examine the effectiveness of cannabis-based medicinal
- 19 products (CBMP) for people with spasticity. This review also aims to identify adverse
- 20 events, complications and contraindications associated with the use of CBMP.
- 21 Additionally, this review will examine individual patient requirements, treatment
- durations, reviewing and stopping criteria with the use of CBMP.

23 **Review question**

- 24 What is the clinical and cost effectiveness of cannabis-based medicinal products for 25 people with spasticity?
- What are the adverse effects or complications of cannabis-based medicinal productsfor people with spasticity?
- 28 What are the contraindications, potential interactions and risks and cautions for use 29 of cannabis-based medicinal products for people with spasticity?
- 30 What are the individual patient monitoring requirements, treatment durations,
- 31 reviewing and stopping criteria, including how should treatment be withdrawn or
- 32 stopped, for use of cannabis-based medicinal products for people with spasticity?
- The review protocol for this review question is in <u>Appendix A</u>. The PICO table below formed part of the search strategy to identify studies associated with spasticity.

35 Table 1 PICO table

| | Adults, young people, children and babies with spasticity. Specific considerations will be given to: |
|------------|---|
| | Young people, children and babies |
| | Pregnant women and women who are breastfeeding |
| | People with existing substance abuse |
| Population | People with hepatic and renal failure |

| Interventions | Cannabis-based medicinal product |
|---------------|---|
| Comparator | Placebo Any relevant treatment (including physiotherapy, botulinum toxin, other management of symptoms) Combination of treatments Usual or standard care. |
| Outcomes | 30% or greater improvement in spasticity Change in spasticity using any validated scale which measures spasticity Serious adverse events Adverse events including but not limited to sleep problems, fatigue, road traffic accidents, psychological distress, dizziness, headache, confusion state, paranoia, psychosis, substance dependence, diarrhoea at the start of treatment Withdrawals due to adverse events Substance abuse due to the use of cannabis-based medicinal product Misuse/diversion Hepatic and renal failure |
| | Outcomes requiring a narrative synthesis: Contraindications as listed in exclusion criteria Monitoring requirements, treatment durations, reviewing and stopping criteria, including how treatment should be withdrawn and stopped in the methods of included studies |

Evidence review 1

2 Methods and process

- 3 This evidence review was developed using the methods and process described in
- 4 Developing NICE guidelines: the manual (2018). A review protocol was developed to
- 5 encompass the 4 review questions around effectiveness, adverse events,
- 6 contraindications and monitoring requirements. This review protocol can be found in 7 Appendix A. Methods specific to the review questions are described in the review
- 8 protocol in Appendix B.
- 9 Declarations of interest were recorded according to NICE's 2018 conflicts of interest po<u>licy.</u> 10
- 11 A broad search strategy was used to identify all studies that examined the
- 12 effectiveness of cannabis-based medicinal products (CBMP) in the treatment of
- intractable nausea and vomiting, chronic pain, spasticity and severe treatment-13
- resistant epilepsy. Review protocol highlighted in Table 1 and Appendix A was used 14 15
- to identify studies associated with spasticity.
- 16 For the adult population, randomised controlled trials (RCTs) and systematic review
- 17 of RCTs were considered. The committee noted that a minimum of 5 RCTs were
- 18 required to provide adequate evidence. If fewer than 5 RCTs were identified,
- 19 prospective cohort studies would also be considered for inclusion.

- 1 For children, RCTs and systematic reviews of RCTs were considered. The review
- 2 protocol also specified that in the event of fewer than 5 RCTs being identified,
- 3 prospective and retrospective cohort studies would also be considered for inclusion.

Additional information on safety concerns and contraindications will be obtained from the Summary of Product Characteristics and other relevant sources, such as the U.S

- 6 Food and Drugs Administration.
- 7 Studies were also excluded if they examined the use of:
- 8 Synthetic cannabinoids in schedule 1 of the 2001 regulations,
- 9 Smoked cannabis-based products

The review protocol also specifies that where possible, subgroup analyses would be
 conducted to explore the effectiveness of cannabis-based medicinal products in

- 12 young people, children and babies, pregnant women and women who are
- breastfeeding, people with existing substance abuse and people with hepatic andrenal failure.

15 For THC:CBD spray (THC:CBD spray), some studies used a dose greater than the maximum 12 sprays per day recommended in the product SPC. As the higher doses 16 could have a different level of effectiveness or number of adverse events, the results 17 for THC:CBD spray were split into subgroups: those within the recommended dose 18 19 and those above the recommended dose. Two of the studies that used a dose within that recommended by the SPC were enriched enrolment trials. This design split the 20 21 trials into two phases: Phase A where all participants were given THC: CBD spray 22 and Phase B (RCT phase) where only those participants who responded to the 23 treatment were included. This study design may result in more favourable outcomes 24 for the intervention and fewer cases of adverse events. As a result, the studies that 25 used an enriched enrolment design were highlighted in the forest plots and brought 26 to the attention of the committee while they were discussing the evidence. There 27 was not a large evidence base for any of the CBMP for spasticity and so it was 28 decided not to group the results by length of follow-up period.

Some results were presented as the least squares mean. These results were
included in the meta-analysis and a sensitivity analysis was used to assess their
impact on the outcomes. Sensitivity analysis revealed that none of the least squares
means changed the outcomes of the meta-analyses and so the results were
included. Any results that were presented as least squares means have been
identified in the footnotes of relevant forest plots.

35 Clinical evidence

36 The overall search for evidence of effectiveness of cannabis-based medicinal 37 products for spasticity, nausea and vomiting, severe treatment resistant epilepsy and 38 chronic pain returned a total of 19,491 results. . After removing duplicates, 9,341 39 references were screened on their titles and abstracts. 75 studies were obtained for 40 treatment of spasticity and reviewed against the inclusion criteria as described in the 41 review protocol for spasticity (Appendix A). Overall, 15 RCTs (12 parallel and 3 crossover) were included (see Appendix E for evidence tables). The effectiveness 42 43 and safety of CBMP was investigated for people with spasticity related to multiple 44 sclerosis (13 studies), motor neurone disease (2 studies) and spinal cord injury (1 45 study). All studies investigated spasticity in adults (see Table 2). No studies were 46 identified for any of the subgroup analyses.

47 See <u>Appendix E</u> for evidence tables and <u>Appendix N</u> for excluded studies.

1 Quality assessment of clinical studies included in the evidence review

- 2 In this review, parallel RCTs and crossover RCTs were identified. The quality of the
- 3 evidence was initially graded as high. Most of the evidence identified was for the use
- 4 of CBMP for people with multiple sclerosis. For crossover studies, the committee
- 5 identified 1 week as an adequate washout period.
- See <u>Aappendix H</u> for full GRADE tables and <u>Appendix F</u> for forest plots in situations
 where data have been meta-analysed.

8 Interventions

- 9 Of the 15 studies included, 12 studies looked at management of spasticity in multiple 10 sclerosis, 2 studies looked at spasticity in motor neurone disease and 1 investigated 11 spasticity resulting from spinal cord injury. The included studies looked at the 12 following interventions:
- Tetrahydrocannabinol: Cannabidiol (THC: CBD) spray
- THC capsules (synthetic THC)
- 15 THC capsules (cannabis extract)
- 16 Nabilone
- 17 At the time of writing this evidence review, with the exception of THC:CBD spray
- 18 (Sativex), most CBMP such as tetrahydrocannabinol (a schedule 2 controlled drug)
- 19 did not have a UK marketing authorisation for treating spasticity.

1 Summary of clinical studies included in the evidence review

2 Table 2: summary of included adult studies

| Reference | Population | Intervention/ comparator | Outcomes | Limitations | |
|--|--|--|---|--|--|
| Multiple scleros | Multiple sclerosis: THC: CBD spray versus placebo | | | | |
| Collin 2007 (UK, Romania) Parallel RCT | Patients with spasticity due to MS in at least 2 muscle groups with an Ashworth score of 2 or more whose current therapy failed to provide adequate relief. Patients had stable disease for at least 3 months before the study.Follow-up: 2 and 6 weeks after beginning treatment | THC: CBD spray (Sativex: 2.7 mg: 2.5 mg) vs placebo (n=189) During a 2-week titration phase the initial dose (1 spray) was increased to a maximum 48 sprays per day. The maintenance dose was sustained for 4 weeks. | Change in spasticity from baseline (Ashworth) Change in spasticity from baseline (NRS) NRS responder (30% reduction in spasticity score) | Maximum dose was above the recommended maximum in the SPC for Sativex of 12 sprays per day | |
| Collin 2010 (UK, Czech Republic) Parallel RCT | Patients who have had spasticity due to MS for at least 3 months and had a mean daily NRS spasticity score of at least 24 during the 6-day baseline period. Patients had to have stable treatment for at least 30 days before study entry. Follow-up: 14 weeks | THC: CBD spray (Sativex: 2.7 mg: 2.5 mg) vs placebo (n=337) During the titration phase patients self-titrated to their optimal dose with a maximum of 24 sprays per day. No information on length of the titration phase | Change in spasticity from baseline (NRS) NRS responder (30% reduction in spasticity score) Adverse events Serious adverse events | Maximum dose was above the recommended maximum in the SPC for Sativex of 12 sprays per day | |

| Reference | Population | Intervention/ comparator | Outcomes | Limitations |
|---|---|--|--|--|
| Langford 2013 (UK, Czech Republic, Canada, Spain, France) Parallel RCT | Patients with central neuropathic pain due to MS for at least 3 months and a score of at least 24 on pain NRS in the 6 days before study entry. Follow up: 14 weeks | THC: CBD spray (Sativex: 2.7 mg: 2.5 mg) vs placebo (n=141) During the 1-week titration period patients self-titrated to their optimal dose using a pre-defined escalation scheme. The maximum dose was 12 sprays per day. | Change in spasticity from baseline (NRS) Treatment-related adverse events Treatment-related serious adverse events Withdrawal due to adverse events | |
| Leocani 2015 (Italy) Cross-over RCT | Patients with progressive primary or secondary MS for at least 12 months with moderate to severe spasticity as defined by a Modified Ashworth Scale score of at least 1+ in 1 limb. Patients were 18 years or older with an EDSS score of 3.0-6.5. Follow up: 2 weeks per study arm | THC: CBD spray (Sativex: 2.7 mg: 2.5 mg) vs placebo (n=34) During the 2-week titration phase the initial dose was increased by 1 spray per day until symptom relief was obtained with the minimum number of adverse events. The maximum does was 12 sprays per day. | Change in spasticity from baseline (Ashworth) Total adverse events Withdrawal due to adverse events | |
| Markova 2018 (Czech Republic, Austria) Parallel RCT | Patients with MS-related spasticity symptoms for at least 12 months with moderate to severe spasticity defined as an NRS score greater than 4. Patients were 18 years or older, had at least a 20% reduction in spasticity during Phase A. During the wash-out period from Phase A, at least 80% of this reduction had to be lost (i.e. an | THC: CBD spray (Sativex: 2.7 mg: 2.5 mg) vs placebo (n=106) Dose was titrated up during the single-blind 4-week trial period (Phase A) to a maximum of 12 sprays per day. | Change in spasticity from baseline (Modified Ashworth) Change in spasticity from baseline (NRS) | Enriched enrolment study. Patients were only included in the RCT phase of the trial if they showed a minimum 20% improvement in spasticity during the single-blind phase (Phase A) of the trial. This may increase |

| Reference | Population | Intervention/ comparator | Outcomes | Limitations |
|--|---|---|--|--|
| | increase in spasticity once treatment was stopped). Follow up: 12 weeks | | NRS responder (30% reduction in spasticity score) Total adverse events Serious adverse events Withdrawal due to adverse events | efficacy and reduce the incidence of adverse events. |
| Novotna 2011 (UK, Spain, Poland, Czech Republic, Italy) Parallel RCT | Patients with a diagnosis of MS for at least 6 months and moderate to severe spasticity due to MS (defined by an NRS score of 4 or higher) for at least 3 months. Patients had to have at least a 20% reduction in spasticity during phase A. Follow up: 12 weeks | THC: CBD spray (Sativex: 2.7 mg: 2.5 mg) vs placebo (n=241) During the 10-day titration period patients self-titrated using a pre- defined escalation scheme to a maximum 12 sprays per day. | Change in spasticity from baseline (NRS) NRS responder (30% reduction in spasticity score) | Enriched enrolment study. Patients were only included in the RCT phase of the trial if they showed a minimum 20% improvement in spasticity during the single-blind phase (Phase A) of the trial. This may increase efficacy and reduce the incidence of adverse events. There was no evidence of a wash-out period between Phase A and Phase B. |

| Reference | Population | Intervention/ comparator | Outcomes | Limitations |
|--------------------------------------|--|--|--|--|
| Wade 2004 (UK) Parallel RCT | Patients with a diagnosis of MS and 1 of 5 target symptoms at a sufficient level of severity (spasticity, spasms, bladder problems, tremor, pain other than musculoskeletal). Follow up: 6 weeks | THC: CBD spray (Sativex: 2.7 mg: 2.5 mg) vs placebo (n=160) Patients were instructed to slowly self- titrate, aiming for an optimal balance of symptom relief and adverse events. Maximum dose was 120 mg THC and 120 mg CBD (approximately 44 sprays per day) | Change in spasticity from baseline (VAS) Change in spasticity from baseline (Modified Ashworth Scale) Withdrawal due to adverse events | Maximum dose was above the recommended maximum in the SPC for Sativex of 12 sprays per day |
| Multiple scleros | is: THC capsules versus placebo (synthetic T | HC) | | |
| Ball 2015 (UK) Parallel RCT | Patients with a diagnosis of primary or secondary MS with evidence of disease progression in the year before study enrolment. Patients were aged 18-65 with an EDSS score of 4.0-6.5 | Delta9-THC 3.5 mg capsules (synthetic THC - dronabinol) vs placebo (n=498) During the 4-week titration phase patients could increase the initial dose by 1 capsule twice daily until the maximum weight-related dose was achieved or adverse events developed | MSSS-88 score Adverse events | |
| Zajicek 2003 (UK) Parallel RCT | Patients who had a diagnosis of MS which was stable for 6 months before study entry and an Ashworth score of 2 or higher in 2 or more lower limb muscles. Patients were aged 18-64 years. Follow up: 15 weeks | 2 intervention arms v placebo: 1. Delta9-THC 2.5 mg capsules (synthetic THC - dronabinol) 2. THC: CBD capsules (2.5 mg:1.25 mg) (cannabis extract) (n=657) | Change in spasticity from baseline (Ashworth Scale) Adverse events | |

| Reference | Population | Intervention/ comparator | Outcomes | Limitations |
|--|--|---|--|-------------|
| | | During the 5-week titration phase patients could increase the initial dose each week by 1 capsule twice per day. Maximum dose was based on body weight | Serious adverse events | |
| Zajicek 2005 (UK) Parallel RCT | Long-term follow-up from Zajicek 2003 Follow up: 52 weeks | See Zajicek 2003 n=383 | See Zajicek 2003 | |
| Multiple sclerosi | s: THC capsules versus placebo (purified TH | IC from cannabis extract) | | |
| Van Amerongen 2018 (Netherlands) Parallel RCT | Patients with progressive primary or secondary MS according to revised McDonald criteria for more than 1 year. Patients had moderate spasticity defined by an Ashworth score of 2 or higher, stable treatment for at least 30 days before study enrolment and an EDSS score of 4.5-7.5 Follow up: 4 weeks | Delta9-THC capsules (Namisol - purified THC from cannabis extract) at doses of 3, 5 and 8 mg vs placebo The optimal dose was found during 2 clinic visits with a cross-over of 3, 5 and 8 mg THC and 100-minute interval between doses. No information on the timing of the clinic visits | Change in spasticity from baseline (Ashworth Scale) Change in spasticity from baseline (NRS) Adverse events | |
| Multiple sclerosi | s: THC:CBD cannabis extract capsules versu | us placebo (purified THC from cannabi | s extract) | |
| Zajicek 2003 (UK) Parallel RCT | See Zajicek 2003 (THC capsules) | See Zajicek 2003 (THC capsules) | See Zajicek 2003 (THC capsules) | |
| Zajicek 2005 (UK) Parallel RCT | See Zajicek 2003 (THC capsules) | See Zajicek 2003 (THC capsules) | See Zajicek 2003 (THC capsules) | |

| Reference | Population | Intervention/ comparator | Outcomes | Limitations |
|--------------------------------------|--|---|---|-------------|
| Zajicek 2012 (UK) Parallel RCT | Patients aged 18-64 years with a diagnosis of MS according to the McDonald criteria and stable symptoms for 6 months prior to study entry Follow up: 12 weeks | Delta9-THC capsules (extract from cannabis sativa L, standardised on cannabidiol (range $0.8-1.8$ mg) and containing 2.5 mg Δ 9- THC:1.25 mg CBD as the main cannabinoid vs placebo (n=279) During the 2-week titration phase the initial dose was increased by 5 mg per day every 3 days for up to 12 days to a maximum dose of 25 mg per day | MSSS-88 score (by category not overall score) Treatment-related adverse events Total serious adverse events Withdrawals due to adverse events | |
| Motor neurone of | disease: THC: CBD spray versus placebo | | | |
| Riva 2018 (Italy) Parallel RCT | Patients aged 18-80 with amyotrophic lateral sclerosis as defined by the revised El Escorial criteria or primary lateral sclerosis according to Pringle's criteria. Patients had a spasticity score of at least 1 on the Modified Ashworth scale in 2 or more muscle groups and had stable treatment for 30 days before study enrolment Follow up: 4 weeks | THC: CBD spray (2.7 mg: 2.5 mg) vs placebo (n=60) During the 2-week titration phase the initial dose was increased up to a maximum dose of 12 sprays per day. No information provided on how the dose was titrated | Change in spasticity from baseline (NRS) Change in spasticity from baseline (Ashworth) Total adverse events Treatment-related adverse events Total serious adverse events | |

1

| Reference | Population | Intervention/ comparator | Outcomes | Limitations | | |
|---|--|---|--|-------------|--|--|
| Motor neurone | Motor neurone disease: Nabilone versus placebo | | | | | |
| Wissel 2006 (Austra, Germany, Switzerland) Cross-over RCT | Patients with chronic upper motor neurone syndrome and disabling spasticity-related pain. Passive stretch of the spastic muscles had to result in increased pain perception in the stimulated muscles | Delta9-THC capsules (nabilone – 0.5 mg) vs placebo (n=13) During the 1-week titration phase the initial dose (0.5 mg) could be increased to 1 mg per day | Change in spasticity from baseline (Ashworth) | | | |
| Spinal cord inju | ry: Nabilone versus placebo | | | | | |
| Pooyania 2010 (Canada) Cross-over RCT | Patients aged 18-65 with spinal cord injury which occurred within the previous year at level C5 (ASIA grade A-D) or below. Patients had moderate spasticity with an Ashworth score of 3 or above, no change in ASIA neurologic level in the last 6 months and stable treatment for 30 days before study entry | Delta9-THC capsules (nabilone – 0.5 mg) vs placebo (n=12) During weeks 3 and 4 the initial dose (0.5 mg) could be increased to 0.5 mg twice per day depending on adverse events | Change in spasticity from baseline (Ashworth) Change in spasticity from baseline (VAS) | | | |
| | Follow up: 4 weeks per trial arm | | Total serious adverse events | | | |

- 1 See <u>Appendix E</u> for evidence tables and <u>Appendix I</u> for further information on adverse events.
- 2 As part of this evidence review, in addition to reviewing efficacy and safety data, studies were reviewed for information about patient monitoring
- 3 and reviewing and stopping criteria when cannabis-based medicinal products were prescribed.
- 4 The interventions, doses, monitoring and stopping criteria are summarised in tables 4 and 5 below:
- 5 Table 4: summary of interventions and doses in the included studies with adult population

| Intervention (number of studies, n) | Indication | Dose and duration | Patient monitoring | Stopping criteria |
|-------------------------------------|---|--|--|-------------------|
| THC: CBD spray Multip | Multiple sclerosisHigher dose than recommendedMaximum 24 - 48 sprays per day (1 spray = 2.7 mg | Two RCTs included monitoring visits 2 weeks after the beginning of treatment. One study also included an additional follow-up at 6 weeks. Monitoring visits included a review of the doses used, use of concomitant medication, spasticity and adverse events. | One RCT reported that the development of adverse events could lead to medication being stopped. No information was provided on how the dose was reduced. | |
| | | Two RCTs reported the timing of monitoring visits. One study included a visit 2 weeks after the start of treatment and the other reported visits at baseline followed by 4, 6 and 10 weeks after beginning medication. | One RCT reported that patients were monitored for adverse events and, if necessary, the dose was reduced until adverse events were resolved. No information was provided on how the dose was reduced. | |

| Intervention (number of studies, n) | Indication | Dose and duration | Patient monitoring | Stopping criteria |
|---|-----------------------|---|--|--|
| | | per day until symptom relief was achieved with minimum adverse events No information on timing of doses | Monitoring included a review of adverse events, spasticity and routine blood and urine analysis including a review of THC levels. | |
| THC capsules (synthetic THC) (n=3) | Multiple sclerosis | Maximum dose was based on body weight Titration phases were between 4 – 5 weeks during which time the dose could be increased each week by 1 capsule twice daily. Dose could be increased until maximum age-related dose was reached, or adverse events developed No information on timing of doses | One RCT included initial monitoring visits at 2 and 4 weeks after the beginning of treatment to allow for dose adjustment and monitoring of adverse events. Later follow-up visits were at 3 and 6 months and every 6 months from then on. Another RCT included monitoring visits at 2, 4, 8 and 12 weeks. Monitoring visits included a review of adverse events, spasticity, muscle spasms, walking ability, haematology, liver function and a general health questionnaire. | One RCT reported that patients were monitored for adverse events. If adverse events were considered intolerable then the dose was reduced. If necessary, medication was reduced by 1 capsule twice daily until the patient was off medication. |
| THC capsules (cannabis extract) (n=1) | Multiple sclerosis | Maximum dose 16 mg per day (initial dose of 3, 5 and 8 mg) | One RCT included a monitoring visit at 2 weeks. | One RCT reported that adverse events were monitored, and patients were |

| Intervention (number of studies, n) | Indication | Dose and duration | Patient monitoring | Stopping criteria returned to their initial dose if adverse |
|--|-----------------------------|---|--|--|
| | | Titration phase took place during 2 clinic visits No information on timing of doses | No information was provided for the timing of further follow up visits or what was reviewed during these visits. | events were intolerable. No information was provided on how the dose was reduced. |
| THC: CBD capsules (cannabis extract) (n=3) | Multiple sclerosis | Maximum dose was based on body weight for 1 study and was 25 mg THC for another (Initial dose was 1 capsule – 2.5 mg THC:1.25 mg CBD) Titration phase for 1 study was 5 weeks during which time the dose was increased each week by 1 capsule twice daily. Another study had a titration phase of 12 days during which the dose could be increased by 5 mg THC every 3 days No information on the timing of doses | One RCT included monitoring visits every 2 weeks for the first 6 weeks after the start of medication followed by visits every 2-4 weeks from week 7 onwards. Another study included monitoring visits at 2, 4, 8 and 12 weeks. Monitoring visits included a review of adverse events, spasticity, muscle spasms, walking ability and a general health questionnaire. | Not reported |
| THC: CBD spray (n=1) | Motor neurone disease | Maximum 12 sprays per day (1 spray = 2.7 mg THC:2.5 mg CBD) | One RCT included monitoring visits at baseline and 4 weeks after the beginning of medication | Medication was stopped if there was no improvement in symptoms. If patients experienced intolerable adverse events, they were advised not to increase the |

| Intervention (number of studies, n) | Indication | Dose and duration | Patient monitoring | Stopping criteria |
|--|-----------------------------|---|---|--|
| | | Titration phase of 2 weeks but no information on how dose was titrated No information on the timing of doses | in addition to a follow up phone call at 3 weeks. Monitoring included a review of adverse events, spasticity, pain, spasm frequency and sleep quality. | dose. Medication was temporarily stopped if nausea and anxiety were reported. No information was provided on how the dose was reduced. |
| THC capsules (synthetic THC) (n=1) | Motor neurone disease | Maximum 1 mg per day (initial dose 0.5 mg per day) During the 3 rd week the dose could be increased to the maximum dose No information provided on the timing of doses | No information was provided on the timing of monitoring visits. Monitoring included a review of spasticity, motor performance, use of concomitant medication and adverse events. | Not reported |
| THC capsules (synthetic THC) (n=1) | Spinal cord injury | Maximum 0.5 mg twice per day initial dose 0.5 mg once per day) depending on adverse events No information provided on the timing of doses | No information was provided on the timing of monitoring visits. Monitoring included a review of side effects, vital signs and adverse events. | Patients were monitored for adverse events. If considered necessary, they could return to the initial dose at any time during treatment. No information was provided on how the dose was reduced. |

1 See <u>Appendix E</u> for evidence tables.

1 Economic evidence

2 Included studies

A systematic review of the economic literature was conducted. 1,863 studies were
retrieved by the search. Following review of titles and abstracts, 9 full-text studies
were retrieved for detailed consideration. Two relevant cost–utility analyses were
identified and included in this review.

The included studies were critically appraised using the economic evaluation
 checklist from NICE guideline manual 2018 <u>Appendix H</u>.

9 THC: CBD spray plus standard of care vs. standard of care alone for the 10 treatment of spasticity in multiple sclerosis

11 Gras et al. 2016

12 Gras et al. (2016) conducted a cost-utility analysis in the UK, from the perspective of 13 the NHS in Wales and Personal Social Services. This study was funded by the

the NHS in Wales and Personal Social Services. This study was funded by the manufacturer of THC: CBD spray. The model was a Markov model comparing T

manufacturer of THC: CBD spray. The model was a Markov model comparing THC:
 CBD spray plus standard of care (SoC) with SoC alone for the treatment of moderate

15 CBD spray plus standard of care (SoC) with SoC alone for the treatment of moderate 16 to severe spasticity in multiple sclerosis (NRS score \geq 4, measured using the

17 spasticity 0–10 NRS). Patients had not responded adequately to other anti-spasticity

18 medication.

19 Treatment effects were taken from the pivotal trial (Novotna et al. 2011), an enriched 20 design randomised controlled trial. (n=572 at the enrichment phase, n=241 RCT 21 phase). Patients were only included in the RCT phase of the trial if they showed a 22 minimum 20% improvement in spasticity during the single-blind enrichment phase of 23 the trial. The utility was measured using the EQ-5D data from the same trial.

Resource use was based on a published clinical expert survey (Stevenson et al.
2015), including community-based visits, outpatient clinic visits, A&E visits, hospital
admissions, home care visits, equipment costs (such as wheelchairs, walking aids).
The model assumed all resource use from Stevenson et al. 2015 were attributed to
spasticity alone while some of the costs might overlap with the management costs of

- 29 MS patients.
- Costs were taken from the Department of Health (DoH) NHS reference costs 2012-2013 and Unit costs of health and social care (PSSRU 2013).

Base care results showed that compared to SoC alone, THC: CBD spray plus SoC was £3,836 more expensive and produced 0.35 more QALYs over a 30-year time horizon. Probabilistic sensitivity analysis showed a 100% probability that THC: CBD spray plus SoC was a cost-effective strategy compared to SoC alone at the £20,000-£30,000 per QALY threshold.

Parameter uncertainty was explored on the unit cost, resource utilisation rates,
resource quantities, utility values, and discount rate. The uncertainty of the transition
probabilities or the discontinuations remained unclear as the model did not explore
these in the sensitivity analysis.

This study was judged as directly applicable but with very serious limitations (see
 <u>Appendix L</u>).

43 Lu et al. 2012

- 1 Lu et al. (2012) conducted a cost-utility analysis in the UK, from the UK NHS
- 2 perspective. The model was a Markov model comparing Sativex (THC: CBD spray)
- 3 plus standard treatment with standard treatment alone for patients with spasticity due
- 4 to MS and not responding adequately to oral anti-spasticity medication.
- 5 Treatment withdrawal rates were taken from the pivotal trial (Novotna et al. 2011.
- 6 The utility was measured using the EQ-5D data from a conference presentation
- 7 (Montalban et al. 2009 based on the RCT by Novotna et al. 2011). The utility of
- 8 response and no response were 0.57 and 048, respectively.
- 9 Resource use was based on expert opinions and only consisted of clinical visits.
- 10 Costs were taken from the NHS reference costs 2009. The model assumed no other
- 11 resource use associated with spasticity due to MS. Costs were taken from the NHS 12 reference costs 2009.
- Base care results showed that compared to standard treatment alone, THC: CBD
 spray plus standard treatment was £7,627 more expensive and produced 0.1548
 more QALYs over a 5-year time horizon. Probabilistic sensitivity analysis showed a
 10.2% probability that THC: CBD spray plus standard treatment was a cost-effective
- 17 strategy compared to standard treatment alone at £30,000 per QALY threshold.
- 18 Parameter uncertainty was explored on the transition probabilities, utilities, THC:
- 19 CBD average daily sprays, cost of clinic visits. Several scenario analyses (e.g. time 20 horizon) were also conducted.
- This study was judged as directly applicable but with potentially serious limitations
 (see <u>Appendix L</u>).

23 Excluded studies

Seven studies were excluded following the full-text review. The list of excluded
studies can be found in <u>Appendix J</u>.

26 Economic model

A de-novo cost-utility analysis was developed for this guideline (see <u>Appendix M</u> for full details). The analysis was a Markov model comparing the standard of care (SoC) plus cannabis to the standard of care alone over the 5-year time horizon. The target population are patients with spasticity who had not responded adequately to any standard spasticity treatment. The standard of care is defined as any interventions that would usually be used in this patient group, including licensed oral anti-spasticity medications if appropriate.

34 Cohorts of patients were followed from the initiation of the treatment. In the cannabis 35 strategy, patients who did not achieve a response may discontinue cannabis. 36 Responders remained on treatment but were subject to treatment discontinuation, 37 after which they transitioned to the non-responder state. In the SoC strategy, the model assumed that a proportion of responders would lose the treatment benefit and 38 39 become non-responders. This was modelled as discontinuation of the treatment 40 benefit. The model assumed that all patients would always receive SoC in the 41 background.

- The treatment effects of THC: CBD spray, derived from the meta-analysis of four
 relevant RCTs of THC: CBD spray in patients with MS spasticity (see <u>Appendix F</u> for
- 44 details), were presented as odds ratios (ORs) compared to the placebo from the
- 45 RCTs (Collin et al., 2007, 2010; Novotna et al., 2011; Markova et al., 2019). The

- treatment response for the THC: CBD spray strategy]) was based on a large
 observational study (Messina et al. 2017).
- 3 Baseline characteristics of the model cohort and discontinuation in patients achieving
- 4 a treatment response are based on the same observational study (N=1,597) of THC:
- 5 CBD spray in multiple sclerosis spasticity. Treatment response was defined as a
- 6 reduction of \geq 30% on the numerical rating scale (NRS) for spasticity.

7 Health state utilities in the model were based on a published utility regression model 8 of EQ-5D, spasticity NRS and EDSS (Svensson, Borg and Nilsson, 2014). The 9 committee agreed that medicinal cannabis was unlikely to have an impact on EDSS 10 scores, but that mean EDSS should be reflected, based on their experience and published evidence. We simulated 10,000 hypothetical patients with NRS and EDSS 11 scores based on the baseline NRS (mean 7.5; SD 1.45) and mean EDSS (mean 6.4; 12 13 SD 1.2) data from Messina et al. (2017). We used data on the patients who had 14 improved by at least 30% from the Messina et al. (2017) dataset and estimated the 15 proportion of patients achieving greater levels of response (for example, 45-49% 16 response). The weighted average utility of response and no response were 0.44 and 17 0.288, respectively. The utility difference between response and no response was 18 much greater compared with the ones applied in Lu et al. 2012 (response and no 19 response utility were 057 and 0.48, respectively), which were based on data 20 observed in the underpinning trial.

- 21 Drug acquisition costs were estimated using pack/vial costs and the number of doses 22 required per 4-week model cycle. The model applied the Sativex (THC: CBD spray) 23 discount: NHS Pay for Responder scheme that first 3 x 10ml vial (90 doses per vial) 24 for free and pay for responder only. The background management costs associated 25 with spasticity were taken from a published UK study (Stevenson, Gras, Bardos, & 26 Broughton, 2015), which reported spasticity management costs by NRS categories. 27 Some of the reported resource use from Stevenson et al. (2015) might not be 28 spasticity specific, such as wheelchair use. The model assumed that 25% of the 29 resource use costs from Stevenson et al. (2015) were attributed to spasticity alone 30 and therefore could be influenced by the treatment effect, based on a suggestion 31 from the committee.
- The model incorporated adverse events (AEs), based on the estimated incidence rate of serious and non-serious AEs for cannabinoid and control (placebo) (Wang et al., 2008). Costs and disutility associated with AEs were incorporated into the model.
- Base care results showed that compared to standard of care alone, THC: CBD spray
 plus SoC was £4,157 more expensive and produced 0.081 more QALYs over a 5year time horizon. The ICER was £51,321 per QALY gained. Probabilistic sensitivity
 analysis showed a 0.9% probability that THC: CBD spray plus SoC was a costeffective strategy compared to standard treatment alone at £20,000 per QALY
 threshold.
- 41 Parameter uncertainty was explored on the baseline characteristics, treatment 42 effects, adverse events, discontinuation, mortality, utilities, THC: CBD average daily 43 sprays, cost of spasticity management. Several scenario analyses, particularly on the 44 assumptions on discontinuation, treatment response and utility estimation, were also 45 conducted. The model was most sensitive to treatment effects. Overall the sensitivity 46 analyses showed that the model results were robust. A threshold analysis on the 47 ORs of THC: CBD spray + SoC vs SoC showed that the ORs of treatment effect 48 would have to increase from 2.6 to 18 for the cannabis strategy to become cost-49 effective at a threshold of £20,000/QALY.

1 Summary of evidence

2 The summary of evidence in this section reflects the evidence on effectiveness of cannabis-based medicinal products. Evidence statements are

3 stratified by population and reflect evidence that was statistically significant. Further information on adverse events is also provided. The format

4 of the evidence summary table is explained in the methods in <u>Appendix B</u>. Further information on adverse events is provided in <u>Appendix</u> I.

5 Clinical evidence

6 THC: CBD spray (dose higher than recommended) versus placebo

| No. of studies | Study design | Sample size | Effect size (95% CI) | Quality | Interpretation of effect | | | |
|---|---|----------------|----------------------------|----------|--------------------------|--|--|--|
| Reduction in patient-reported spasticity fror | Reduction in patient-reported spasticity from baseline (Numerical rating scale) | | | | | | | |
| 3 (Collin 2007, Collin 2010, Wade 2004) | Parallel RCTs | 558 | MD -0.76 (-1.50, -0.01) | Very low | Favours THC:CBD spray | | | |
| Number of people reporting 30% or greater | reduction in spasticit | y (Numeri | cal rating scale) | | | | | |
| 2 (Collin 2007, Collin 2010) | Parallel RCTs | 521 | RR 0.71 (0.53, 0.94) | Moderate | Favours THC:CBD spray | | | |
| Total adverse events | | | | | | | | |
| 1 (Collin 2010) | Parallel RCT | 288 | RR 1.20 (1.10, 1.32) | Moderate | Favours placebo | | | |

7

8 Commonly reported adverse events

• Commonly reported adverse events in studies included dizziness, somnolence, fatigue, nausea, dry mouth and asthenia

10

9

1 THC: CBD spray (within recommended dose) versus placebo

| No. of studies | Study design | Sample size | Effect size (95% CI) | Quality | Interpretation of effect |
|--|-------------------------------------|----------------|----------------------------|----------|---------------------------|
| Reduction in patient-reported spasticity from | n baseline (Numerica | al rating sc | ale) | | |
| 4 (Langford 2013, Leocani 2015, Markova 2018, Novotna 2011) | 3 Parallel RCTs 1 cross-over RCT | 754 | MD -0.78 (-1.51, -0.06) | Very low | Favours THC: CBD spray |
| Number of people with 30% or greater redu | ction in clinician-mea | asured spa | sticity (Ashworth scale) | | |
| 1 (Novotna 2011) | Parallel RCTs | 241 | RR 0.69 (0.56, 0.85) | Low | Favours THC: CBD spray |
| Number of people reporting 30% or greater | reduction in spasticit | ty (Numeri | cal rating scale) | | |
| 2 (Markova 2018, Novotna 2011) | Parallel RCTs | 347 | RR 0.55 (0.33, 0.92) | Very low | Favours THC: CBD spray |
| Treatment-related adverse events | | | | | |
| 2 (Langford 2013, Markova 2018) | Parallel RCTs | 445 | RR 1.20 (1.03, 1.40) | High | Favours placebo |
| Withdrawal due to adverse events | | | | | |
| 3 (Langford 2013, Leocani 2015, Novotna 2011) | 2 Parallel RCTs | 650 | RR 2.02 (1.05, 3.87) | High | Favours placebo |
| 2011) | 1 cross-over RCT | | | | |

2

3 Commonly reported adverse events

• Commonly reported adverse events in studies included dizziness, somnolence, nausea, vertigo and fatigue

1 THC capsules (synthetic THC) versus placebo

| Study design | Sample size | Effect size (95% CI) | Quality | Interpretation of effect | | | | |
|--|---|--|---|--|--|--|--|--|
| Reduction in clinician-measured total body spasticity from baseline (Ashworth scale) | | | | | | | | |
| Parallel RCTs | 749 | MD -1.38 (-2.47, -0.29) | Moderate | Favours THC capsules | | | | |
| Withdrawals due to adverse events | | | | | | | | |
| Parallel RCTs | 823 | RR 3.55 (1.82, 6.91) | Moderate | Favours placebo | | | | |
| | | | | | | | | |
| Commonly reported adverse events | | | | | | | | |
| | pasticity from baselir Parallel RCTs | Study designsizepasticity from baseline (AshwoParallel RCTs749 | Study designsizeEffect size (95% CI)pasticity from baseline (Ashworth scale)Parallel RCTs749MD -1.38 (-2.47, -0.29)RR 3.55 | Study designsizeEffect size (95% CI)Qualitypasticity from baseline (Ashworth scale)Parallel RCTs749MD -1.38 (-2.47, -0.29)ModerateParallel RCTs749RR 3.55Moderate | | | | |

- Commonly reported adverse events in studies included dizziness, sleep problems, balance problems, dissociative or perception disorders and somnolence.
- 5 6

2

3

4

7 THC capsules (purified THC from cannabis extract) versus placebo

- 8 No significant results were found for purified THC capsules v placebo 9
- 10 Commonly reported adverse events
 - Commonly reported adverse events in studies included dizziness, muscular weakness, headache, euphoric mood and dry mouth.
- 11 12
- 13

1 THC: CBD cannabis extract capsules versus placebo

| No. of studies | Study design | Sample size | Effect size (95% CI) | Quality | Interpretation of effect | | | | |
|---|---|----------------|-------------------------|----------|--------------------------|--|--|--|--|
| Effect of spasticity on muscle stiffness (MSS | Effect of spasticity on muscle stiffness (MSSS-88 subscale) | | | | | | | | |
| 1 (Zajicek 2012) | Parallel RCT | 277 | MD 3.70 (1.77, 5.63) | Moderate | Favours THC:CBD capsules | | | | |
| Effect of spasticity on muscle spasms (MSS | S-88 subscale) | | | | | | | | |
| 1 (Zajicek 2012) | Parallel RCT | 277 | MD 3.10 (0.85, 5.35) | Moderate | Favours THC:CBD capsules | | | | |
| Effect of spasticity on ability to walk (MSSS | -88 subscale) | | | | | | | | |
| 1 (Zajicek 2012) | Parallel RCT | 277 | MD 1.60 (0.43, 2.77) | Moderate | Favours THC:CBD capsules | | | | |
| Effect of spasticity on body movement (MSS | SS-88 subscale) | | | | | | | | |
| 1 (Zajicek 2012) | Parallel RCT | 277 | MD 2.10 (0.26, 3.94) | Moderate | Favours THC:CBD capsules | | | | |
| Treatment-related adverse events | | | | | | | | | |
| 1 (Zajicek 2012) | Parallel RCT | 277 | RR 1.25 (1.12, 1.39) | Moderate | Favours placebo | | | | |
| Withdrawals due to adverse events | | | | | | | | | |
| 3 (Zajicek 2003, Zajicek 2005, Zajicek 2012) | Parallel RCTs | 1115 | RR 2.96 (1.81, 4.83) | Moderate | Favours placebo | | | | |

2

Commonly reported adverse events 1

- Commonly reported adverse events in studies included dizziness, sleep problems, gastrointestinal problems, bladder problems and fatigue
- 3 4

2

Motor neurone disease 5

6 THC: CBD spray versus placebo

| No. of studies | Study design | Sample size | Effect size (95% CI) | Quality | Interpretation of effect | | | | |
|--|--|----------------|----------------------------|---------|--------------------------|--|--|--|--|
| Reduction in clinician-measured spasticity f | Reduction in clinician-measured spasticity from baseline (Modified Ashworth scale) | | | | | | | | |
| 1 (Riva 2019) | Parallel RCT | 59 | MD -0.27 (-0.51, -0.03) | High | Favours THC:CBD spray | | | | |
| Total adverse events | | | | | | | | | |
| 1 (Riva 2019) | Parallel RCT | 59 | RR 2.84 (1.52, 5.33) | High | Favours placebo | | | | |
| Treatment-related adverse events | | | | | | | | | |
| 1 (Riva 2019) | Parallel RCT | 59 | RR 5.43 (2.12, 13.90) | High | Favours placebo | | | | |

7

Commonly reported adverse events 8

9 • Commonly reported adverse events in studies included asthenia, somnolence, vertigo, nausea and syncope.

THC capsules (purified THC from cannabis extract) versus placebo No significant results were found for purified THC capsules v placebo 10

11

1 Commonly reported adverse events

- Commonly reported adverse events in studies included drowsiness and slight weakness in lower limbs.
- 2 3
- 4 Spinal cord injury

5 THC capsules (purified THC from cannabis extract) versus placebo

| No. of studies Reduction in clinician-measured spasticity fr | Study design | Sample size | Effect size (95% CI) | Quality | Interpretation of effect |
|---|----------------|----------------|----------------------------|----------|--------------------------|
| 1 (Pooyania 2010) | Cross-over RCT | 22 | MD -2.55 (-3.84, -1.26) | Moderate | Favours THC capsules |

6

7 Commonly reported adverse events

Commonly reported adverse events in studies included drowsiness, dry mouth and asthenia, mild vertigo, mild ataxia, and headache
 and lack of motivation.

1 Health economics evidence statements

2 Two published, directly applicable, UK-based cost-utility analyses compared 3 oromucosal THC: CBD spray plus standard of care with standard of care alone for 4 the treatment of spasticity in multiple sclerosis. An independently produced study 5 with potentially serious limitations found that THC: CBD spray is associated with an 6 ICER of £49,300 per QALY, with 10.2% probability that the ICER is £30,000 per 7 QALY or better. The other, a manufacturer-sponsored analysis with very serious 8 limitations, found that THC: CBD spray is associated with an ICER of £11,000 per 9 QALY, with 100% probability that the ICER is £30,000 per QALY or better. 10 One directly applicable UK cost-utility analysis with minor limitations conducted for

this guideline compared THC: CBD spray plus standard treatment with standard treatment alone for the treatment of spasticity. THC: CBD spray plus standard

13 treatment compared to standard treatment alone was £4,157 more expensive and

14 produced 0.081 more QALYs over five years (ICER = £51,321/QALY). Probability

- sensitivity analysis showed a 0.9% probability that that the ICER is £20,000 per
- 16 QALY or better.

17 The committee's discussion of the evidence

18 Interpreting the evidence

19 **The outcomes that matter most**

The committee decided that outcomes including reduction in spasticity from baseline and the proportion of patients achieving 30% or greater improvement in spasticity were key outcomes for assessing effectiveness. The number of adverse events was also considered important to evaluate the safety of cannabis-based medicinal products. Other outcomes considered by the committee included the dose, treatment duration, contraindications, monitoring requirements and stopping criteria.

26

27 The quality of the evidence

Most of the evidence examined the use of THC:CBD spray for people with multiple sclerosis. However, the outcomes for these were low quality and had short follow up periods. Only 2 studies examined the use of cannabis-based medicinal products for people with motor neurone disease and 1 evaluated their use for people with spinal cord injury. The committee therefore agreed that they only had sufficient evidence to assess the effectiveness and adverse events for the use of THC:CBD spray for people with spasticity due to multiple sclerosis.

35 Seven studies examined the use of THC:CBD spray for spasticity in people with 36 multiple sclerosis. All were directly applicable, but some were downgraded for risk of 37 bias, most commonly because of an enriched enrolment design or limited information 38 on randomisation, allocation concealment and blinding. Three of these studies used 39 maximum doses of between 24-48 sprays per day, higher than the maximum dose of 40 12 sprays per day recommended in the SPC, although the mean dose in two of these 41 was similar to that in the dose-capped studies. The effectiveness and adverse events 42 associated with allowing higher doses could differ to those which would be 43 experienced when in the maximum dose is restricted, as in current clinical practice. 44 Consequently, we conducted subgroup analysis on the studies that did and did not 45 have their maximum daily dose restricted to 12 doses per day.

1 Two of the studies that used THC:CBD spray within the recommended dose used an enriched-enrolment study design (Markova 2018, Novotna 2011). This design split 2 3 the trials into two phases: Phase A where all participants were given THC:CBD spray 4 and Phase B (RCT phase) where only those participants who responded to the 5 treatment were included. Both studies classified responders as people who showed a 20% reduction in spasticity during Phase A. The Markova trial also specified that 6 7 patients who experienced a 20% improvement had to show an 80% reduction in that 8 improvement during a 4-week washout period before the RCT began. The committee 9 discussed the risk of bias of these studies, with some stating that, in comparison to a 10 standard RCT, this study design is more similar to the process that would be followed in clinical practice. However, others highlighted that this design may favour 11 12 responders and result in more positive outcomes and fewer adverse events once the 13 RCT phase is reached. Given these potential effects on the outcomes, the studies 14 were downgraded for risk of bias but were evaluated as directly applicable. 15 The committee highlighted potential issues with the sensitivity of some of the

16 outcomes used to assess spasticity. Clinician-measured spasticity was assessed 17 using the 5-point Ashworth or 6-point Modified Ashworth scale and although these 18 are commonly used to measure spasticity in research they are not often used in 19 clinical practice and can be insensitive to change that would be considered 20 meaningful to individual patients. As a result, improvements in spasticity may not 21 register on the Ashworth or Modified Ashworth scales but this change may still be 22 considered an improvement by the patient. A bigger treatment effect may therefore 23 be seen in other outcomes, such as patient-reported change in spasticity, which is 24 often scored using a 10-point numerical rating scale or 100-point visual analogue 25 score.

Although there were limitations to some of the studies, most of the evidence for THC:CBD spray was from recent studies. The committee were therefore satisfied that the treatments used in the trials before the addition of cannabis-based medicinal products reflected current practice.

30 Benefits and harms

The committee agreed that there were benefits for the use of THC:CBD spray for the treatment of spasticity in multiple sclerosis. The evidence showed improvements in patient-reported spasticity and could not differentiate between adverse events for THC:CBD spray and placebo. However, the economic analysis showed that the benefits associated with this treatment were too small to justify the large treatment costs.

37 There was limited evidence for the use of other cannabis-based medicinal products 38 for the treatment of spasticity in other conditions. As a result, the committee could not 39 confidently assess either the benefits or harms associated with these treatments and 40 could not recommend them for use. There was also concern that if a 41 recommendation was made against the use of THC:CBD spray but not against the 42 use of other cannabis-based medicinal products then these may be used as an 43 alternative despite limited understanding of their benefits, harms and cost-44 effectiveness. The committee therefore made a recommendation and research 45 recommendation designed to help improve the understanding of the effects of these 46 other products. The research recommendation included a broad definition of 47 cannabis-based medicinal products so that the effects of both THC:CBD spray and 48 other cannabis-based medicinal products could be examined. The committee also 49 highlighted that it is important to understand the effects of these products for people 50 with conditions other than multiple sclerosis. People with cerebral palsy are a group

that could particularly benefit from treatments that may help to reduce spasticity and
so were included as a consideration for subgroup analysis.

3 Although one of the main concerns over the use of cannabis-based medicinal 4 products is the potential for adverse events, the evidence could not differentiate 5 between THC:CBD spray and placebo for the majority of the adverse event-related 6 outcomes. However, it was suggested that the number of adverse events in the 7 meta-analysis may have been reduced due to the studies which used enriched 8 enrolment designs. The committee decided that despite the potential effect of the 9 enriched enrolment studies, adverse events may not be a major concern. This 10 decision was based on reports from some of the studies that many of the adverse 11 events occurred near the beginning of treatment and could often be resolved during 12 the dose titration phase. This was supported by the clinical experience of the 13 committee, suggesting that the longer-term benefits of THC:CBD spray may 14 outweigh the potential harms.

15 **Cost effectiveness and resource use**

16 The committee considered the evidence from two published economic evaluations 17 that had been included in the clinical review. One manufacturer funded study (Gras 18 2016) found that THC: CBD spray was associated with an incremental costeffectiveness ratio (ICER) of around £10,000/QALY gained over standard care (SoC) 19 in the MS population. This study found that THC: CBD spray was associated with a 20 21 QALY gain of 0.35 over 30 years and an incremental cost of £3,836 which was 22 derived from £98,501 costs in the SoC arm and £102,337 in the THC: CBD spray 23 arm. The relatively small incremental (and high absolute) costs arise in this model 24 because it uses estimates of resource use associated with different spasticity NRS 25 scores that reflect the totality of background MS management costs and then makes 26 the assumption that use of these resources is entirely related to NRS. Because of the 27 wide variety of reasons that a patient might receive more or less intense 28 management, the committee found this assumption highly implausible and so 29 considered this study had overestimated the resource savings associated with 30 reducing spasticity and therefore had serious limitations for decision-making. The 31 other study included in the review was Lu 2012. This study was funded by the 32 National Institute for Health Research and concluded that THC: CBD spray was 33 associated with an additional 0.15 QALYS over 5 years at an additional £7,627, 34 leading to an ICER of £49,257/QALY gained. This was the economic evaluation that 35 underpinned the 2014 MS guideline committee's decision not to recommend THC: 36 CBD spray on the grounds of cost-ineffectiveness. This study's clinical evidence is 37 based solely on the Novotna 2011 RCT and had a number of other potential 38 limitations including the sources of utility and cost data, not considering costs 39 associated with adverse events and a different threshold for treatment response. 40 Overall the committee considered this study relevant but with potentially serious 41 limitations for decision-making.

A *de novo* economic model was produced for this review question which aimed to
improve upon the published analyses by including evidence from all the relevant
RCTs in the area along with recently published longer term patient registry data,
adverse event data and the flexibility to conduct sensitivity and scenario analyses.

The committee noted that despite THC: CBD spray being found to be clinically effective at reducing spasticity, no studies found any significant differences in healthrelated quality of life (HRQoL) measures whether using the EQ-5D, SF-36 or VAS 0-100 instruments. Additionally, differences in point estimates between the two arms of all trials collecting HRQoL measures were very small. They considered that this might be because HRQoL measures have some level of insensitivity to changes in

- 1 spasticity NRS and are therefore not capturing the benefits of the treatment
- 2 appropriately. Another contributory factor could be condition severity in the
- 3 population in the trials, as patients with advanced MS typically have many other
- 4 important symptoms that can influence their HRQoL and reducing spasticity might
- 5 not change their self-reported scores by much. The economic model estimated a
- fairly large difference in HRQoL between responders and non-responders of 0.15,
 which may therefore have been an overestimate. This difference was 0.09 in data
- which may therefore have been an overestimate. This difference was 0.09 in data
 that Lu et al report was observed in the Novotna trial, but using a lower response cut-
- 9 off, which might also explain the discrepancy.
- The economic model was mostly based on short term data from the RCTs and single arm discontinuation data from a registry of advanced MS patients treated with THC: CBD spray. The short-term response data was extrapolated over a 5 year time horizon, making use of the discontinuation data as well as estimated spasticity management costs and adverse event data. The committee discussed these limitations and requested a series of scenario analyses that examined discontinuation from response in both arms of the model over time.
- 17 The model only included data on >30% responders but the committee felt that
- 18 THC:CBD spray might be prescribed on an ongoing basis for >20% responders in
- 19 clinical practice, who would receive all of the treatment cost but less of the benefit.
- 20 It's results may therefore be biased in favour of THC:CBD spray.
- 21 Over 5 years, the model produced costs of £15,987 in the SoC arm and £20,144 in 22 the SoC + cannabis arm with an incremental QALYs of 0.081 leading to an ICER of 23 ~£51,000/QALY gained. A large number of sensitivity and scenario analyses were 24 conducted on the model and there were few plausible analyses that moved the ICER 25 into the range normally considered cost-effective by NICE's advisory committees. 26 The committee discussed the use of the SoC + THC: CBD spray and SoC + placebo 27 arms of the RCTs to model the THC: CBD spray and SoC arms of the economic 28 analysis. While this method is standard for Health Technology Assessment, they 29 noted that the response levels were reasonably high in both arms of the RCTs 30 although the economic model, which combined the RCT with patient registry data 31 predicted this value at ~13%. Some element of this response would be attributable to 32 regression to the mean and some to the placebo effect, the latter of which they 33 suspected would wane over time. They noted that without longer term data on 34 differential response rates it was difficult to be confident that the extrapolations used 35 in the model represented clinical reality. Nevertheless, all plausible variations in 36 parameters and assumptions led to ICERs that were outside the normal range of 37 cost-effectiveness of £20,000-£30,000/QALY gained and the model's most important 38 limitations were likely to overestimate the cost-effectiveness rather than 39 underestimate it. A scenario analysis using 20% instead of 30% as the cut-off for treatment response and continuation produced an ICER of ~£60,000/QALY. They 40 41 noted that the NIHR funded Lu study that had formed the basis of the MS 42 committee's recommendation in 2014 had also found that THC:CBD spray was not 43 cost-effective and concluded, based on the totality of the evidence, that 44 recommendation should not be changed unless THC:CBD spray becomes available 45 at an acquisition cost of £188 per pack or less.
- As the product with the cheapest acquisition costs and the most effectiveness evidence, the committee considered that if THC: CBD spray was not cost-effective then other CBMPs were unlikely to be cost-effective either. However, there was little direct evidence and no cost-effectiveness data on the quality of life improvements and resource savings associated with using other CBMPs in spasticity in general so they decided to make a recommendation against using them outside the context of a clinical trial.

1 Other factors the committee took into account

2 The committee agreed that the results showed benefits for the use of THC:CBD 3 spray for people with spasticity due to multiple sclerosis. However, the cost-4 effectiveness evidence meant that they could not recommend its use. The committee 5 discussed whether there may be certain cohorts of patients that could benefit the 6 most from treatment and whether recommendations could be made for these groups 7 of people. However, they agreed that it would be difficult to identify these cohorts as 8 there is currently no evidence to indicate who will or will not have good and persistent 9 levels of response to the use of cannabis-based medicinal products. 10 It was highlighted that one of the difficulties faced when trying to determine the effects of a treatment in multiple sclerosis is that it is a progressive disease. Most 11 12 studies appeared to control for this by stating that patients must have had stable 13 treatment for a specified period before the beginning of the trial. This may have 14 helped to identify treatment effects rather than changes due to disease progression. 15 However, it was suggested that this criterion may have meant that the people 16 included in these trials had less severe spasticity than some of those who might be 17 prescribed cannabis-based medicinal products. Many studies also specified that 18 people should have an Ashworth or Modified Ashworth score of 2 or above. This

19 suggests that many participants had less severe spasticity than those who may be 20 prescribed cannabis-based medicinal products, who often have more severe 21 spasticity categorised by an Ashworth score or 3 or 4. The effectiveness and costs of 22 cannabis-based medicinal products for a population with more severe spasticity are 23 therefore currently unknown. However, these groups of people are often excluded 24 from clinical trials because it is more difficult to monitor the effects of treatment when 25 people have more severe symptoms or frequently relapse.

26 The committee also discussed the need for improved tools to assess outcomes for 27 people with spasticity. This was particularly important for quality of life, where a 28 reduction in spasticity is not always accompanied by improvements in quality of life 29 scores. Although there are a number of questionnaires available to assess quality of 30 life, such as the EQ-5D, none of these are specifically designed for people with 31 spasticity. The committee thought that this was an important factor to consider when 32 assessing treatment effectiveness and so this was included as part of the research 33 recommendation.

- 33 34 35
- 00
- 36
- 37
- 38
- 39
- 40
- ...
- 41
- 42
- 43
- 44

1 Glossary

2 Cannabis-based medicinal products

- 3 In this guideline cannabis-based medicinal products include:
- cannabis-based products for medicinal use as set out by the UK Government in
 the <u>2018 Regulations</u>
- the licensed products delta-9-tetrahydrocannibinol and cannabidiol (Sativex) and
 nabilone
- plant-derived cannabinoids such as pure cannabidiol (CBD)
- synthetic compounds which are identical in structure to naturally occurring
- 10 cannabinoids such as delta-tetrahydrocannabinol (THC), for example, dronabinol.
- 11

12

1 Appendix A – Review protocols

2 Review protocol for clinical effectiveness, cost effectiveness, contraindications, potential interactions, individual patient monitoring

3 requirements, treatment durations, reviewing and stopping criteria for cannabis based medicinal products

| Field (based on <u>PRISMA-P</u> | Content |
|---|---|
| Review question | What is the clinical and cost effectiveness of cannabis-based medicinal products for people with spasticity? |
| | What are the adverse effects or complications of cannabis-based medicinal products for people with spasticity? |
| | What are the contraindications, potential interactions and risks and cautions for use of cannabis-based medicinal products for people with spasticity? |
| | What are the individual patient monitoring requirements, treatment durations, reviewing and stopping criteria, including how should treatment be withdrawn or stopped, for use of cannabis-based medicinal products for people with spasticity? |
| Type of review question | Intervention |
| Objective of the review | To determine the effectiveness, harms and cost-effectiveness of cannabis based medicinal products in reducing spasticity |
| Eligibility criteria – population/disease/c | Adults, young people, children and babies. Specific considerations will be given to: |
| ondition/issue/domai | Young people, children and babies |
| | Pregnant women and women who are breastfeeding |
| | People with existing substance misuse |
| | People with hepatic and renal failure |
| | The following definition of spasticity was used: |
| | A specific form of increased muscle tone (hypertonia) where one or more of the following are present: |

| Field (based on <u>PRISMA-P</u> | Content |
|------------------------------------|--|
| | • The resistance to externally imposed movement increases with increasing speed of stretch and varies with the direction of joint movement. |
| | The resistance to externally imposed movement increases rapidly beyond a threshold speed or joint angle |
| Eligibility criteria – | Cannabis-based products for medicinal use (as per government definition): |
| intervention | A cannabis-based product for medicinal use that is a preparation or other product, other than one to which paragraph 5 of part 1 of schedule 4 applies, which: |
| | is or contains cannabis, cannabis resin, cannabinol or a cannabinol derivative (not being dronabinol or its stereoisomers) is produced for medicinal use in humans; and |
| | is a medicinal product, or |
| | a substance or preparation for use as an ingredient of, or in the production of an ingredient of, a medicinal product (<u>MDR 2018</u> regulations) |
| | Synthetic compounds which are identical in structure to naturally occurring cannabinoids such as delta-9-tetrahydrocannabinol (THC) for example dronabinol |
| | Licensed products Sativex and nabilone |
| | Plant-derived cannabinoids such as pure cannabidiol |
| | For the purpose of this guideline, all the interventions above will be classed as cannabis-based medicinal products. |
| Eligibility criteria – | Placebo |
| comparator | Any relevant treatment (including physiotherapy, botulinum toxin, other management of symptoms) Combination of treatments |
| | Usual or standard care. |
| Outcomes | 30% or greater improvement in spasticity Change in spasticity measured using any validated scale which measures spasticity. Serious adverse events |
| | Adverse events including but not limited to: sleep problems, fatigue, road traffic accidents, psychological distress, dizziness, headache, confusion state, paranoia, psychosis, substance dependence, diarrhoea at the start of treatment |

| Field (based on PRISMA-P | Content |
|---------------------------------|---|
| | Withdrawals due to adverse events |
| | Substance abuse due to the use of cannabis-based medicinal product. |
| | Misuse/diversion |
| | Hepatic or renal failure |
| | Outcomes requiring a narrative synthesis: |
| | Contraindications as listed in exclusion criteria |
| | Monitoring requirements, treatment durations, reviewing and stopping criteria, including how should treatment be withdrawn stopped as discussed in the methods of included studies. |
| Eligibility criteria – | For adults: |
| study design | RCTs |
| | Systematic reviews of RCTs |
| | The committee noted that a minimum of 5 RCTs were required to provide adequate evidence. If less than five RCTs identified, prospective cohort studies will be used. |
| | For children: |
| | RCTs |
| | Systematic reviews of RCTs |
| | If less than five RCTs identified, prospective and retrospective cohort studies will be used. |
| | Additional information on safety concerns and contraindications will be obtained from the Summary of Product Characteristics and other relevant sources, such as the U.S Food and Drugs Administration. |
| Other | Inclusion |
| inclusion/exclusion criteria | Cannabis-based products for the medicinal use when other treatments haven't helped or have been discounted. Exclusion |
| | Synthetic cannabinoids In schedule 1 of the 2001 regulations, |
| | Smoked cannabis-based products |
| | Studies which do not report the doses or the concentration of cannabinoid constituents. |
| | For randomised crossover studies, washout periods of less than 1 week. |

| Field (based on <u>PRISMA-P</u> | Content | |
|--|--|--|
| | Rigidity due to Parkinson's disease. The committee noted that studies for Parkinson's disease may be measuring rigidity rather than spasticity. | |
| sub-group analysis | Subgroups, where possible, will include: Young people, children and babies Pregnant women and women who are breastfeeding People with existing substance abuse Spasticity in relation to multiple sclerosis (MS) People with hepatic and renal failure | |
| Selection process – duplicate screening/selection/a nalysis | 10% of the abstracts will be reviewed by two reviewers, with any disagreements will be resolved by discussion or, if necessary, a third independent reviewer. If meaningful disagreements are found between the different reviewers, a further 10% of the abstracts will be reviewed by two reviewers, with this process continuing until agreement is achieved between the two reviewers. From this point, the remaining abstracts will be screened by a single reviewer. | |
| Data management (software) | See Appendix B. | |
| Information sources – databases and dates | Sources to be searched Clinical searches - Medline, Medline in Process, Medline EPub Ahead of Print, Embase, Cochrane CDSR, CENTRAL, DARE (legacy records), HTA, MHRA. Economic searches - Medline, Medline in Process, Medline EPub Ahead of Print, Embase, Econlit, NHS EED (legacy records) and HTA, with economic evaluations and quality of life filters applied. Supplementary search techniques None identified Limits Studies reported in English Study design RCT, SR and Observational filter will be applied (as agreed) Animal studies will be excluded from the search results Conference abstracts will be excluded from the search results No date limit will be set. | |
| Identify if an update | N/A | |

| Field (based on PRISMA-P | Content |
|---|---|
| Author contacts | Guideline updates team |
| Highlight if amendment to previous protocol | This is a new protocol. |
| Search strategy – for one database | For details please see <u>Appendix C</u> of relevant chapter. |
| Data collection process – forms/duplicate | A standardised evidence table format will be used, and published as <u>Appendix D</u> (clinical evidence tables) or H (economic evidence tables). |
| Data items – define all variables to be collected | For details please see evidence tables in <u>Appendix D</u> (clinical evidence tables) or H (economic evidence tables). |
| Methods for assessing bias at outcome/study level | Study checklists were used to critically appraise individual studies. For details please see <u>Appendix H</u> of <u>Developing NICE</u> <u>guidelines: the manual</u> The following checklists will be used: |
| | Risk of bias of intervention studies - systematic reviews and meta-analyses will be assessed using the Risk of Bias in Systematic Reviews (ROBIS) checklist |
| | Risk of bias of intervention studies – randomised controlled trials (individual or cluster) will be assessed using the Cochrane risk of bias (RoB) 2.0 tool |
| | Risk of bias of cohort studies will be assessed using Cochrane ROBINS-I |
| | The risk of bias across all available evidence was evaluated for each outcome using an adaptation of the 'Grading of Recommendations Assessment, Development and Evaluation (GRADE) toolbox' developed by the international GRADE working group http://www.gradeworkinggroup.org/ |
| Criteria for quantitative synthesis | For details please see section 6 of <u>Developing NICE guidelines: the manual</u> |
| Methods for quantitative analysis – combining studies | For details please see the methods and process section of the main file. |

1

| Field (based on <u>PRISMA-P</u> | Content | |
|---|--|--|
| and exploring (in)consistency | | |
| Meta-bias assessment – publication bias, selective reporting bias | For details please see section 6 of <u>Developing NICE guidelines: the manual</u> . | |
| Confidence in cumulative evidence | For details please see sections 6 of <u>Developing NICE guidelines: the manual</u> | |
| Rationale/context – what is known | For details please see the introduction to the evidence review in the main file. | |
| Describe contributions of authors and guarantor | A multidisciplinary committee [add link to history page of the guideline] developed the evidence review. The committee was convened by NICE Guideline Updates Team and chaired by Steve Pilling in line with section 3 of <u>Developing NICE guideline</u> the manual. Staff from NICE undertook systematic literature searches, appraised the evidence, conducted meta-analysis and cost-effectiveness analysis where appropriate, and drafted the evidence review in collaboration with the committee. For details please see <u>Developing NICE guidelines</u> : the manual. | |
| Sources of funding/support | The NICE Guideline Updates Team is an internal team within NICE. | |
| Name of sponsor | The NICE Guideline Updates Team is an internal team within NICE. | |
| Roles of sponsor | The NICE Guideline Updates Team is an internal team within NICE. | |

1 Appendix B - Methods

1.1 **Priority screening**

- 3 The reviews undertaken for this guideline all made use of the priority screening functionality
- 4 with the EPPI-reviewer systematic reviewing software. This uses a machine learning
- 5 algorithm (specifically, an SGD classifier) to take information on features (1, 2 and 3 word
- 6 blocks) in the titles and abstract of papers marked as being 'includes' or 'excludes' during the
- title and abstract screening process, and re-orders the remaining records from most likely to
 least likely to be an include, based on that algorithm. This re-ordering of the remaining
- 9 records occurs every time 25 additional records have been screened.
- 10 As an additional check to ensure this approach did not miss relevant studies, the included
- 11 studies lists of included systematic reviews were searched to identify any papers not
- 12 identified through the primary search.

112 Evidence synthesis and meta-analyses

14 Where possible, meta-analyses were conducted to combine the results of quantitative 15 studies for each outcome. For continuous outcomes analysed as mean differences, where 16 change from baseline data were reported in the trials and were accompanied by a measure 17 of spread (for example standard deviation), these were extracted and used in the metaanalysis. Where measures of spread for change from baseline values were not reported, the 18 19 corresponding values at study end were used and were combined with change from baseline 20 values to produce summary estimates of effect. These studies were assessed to ensure that 21 baseline values were balanced across the treatment groups; if there were significant 22 differences at baseline these studies were not included in any meta-analysis and were 23 reported separately. For continuous outcomes analysed as standardised mean differences, 24 where only baseline and final time point values were available, change from baseline 25 standard deviations were estimated, assuming a correlation coefficient of 0.5.

128 Evidence of effectiveness of interventions

27 Quality assessment

Parallel RCTs and crossover RCTs were quality assessed using the Cochrane Risk of BiasTool 2.0.

- 30 Each individual study was classified into one of the following three groups:
- Low risk of bias The true effect size for the study is likely to be close to the estimated effect size.
- Some concern around risk of bias There is a possibility the true effect size for the study is substantially different to the estimated effect size.
- High risk of bias It is likely the true effect size for the study is substantially different to
 the estimated effect size.
- 37 Each individual study was also classified into one of three groups for directness, based on if
- 38 there were concerns about the population, intervention, comparator and/or outcomes in the
- 39 study and how directly these variables could address the specified review question. Studies 40 were rated as follows:
- 40 were rated as follows:

- Direct No important deviations from the protocol in population, intervention, comparator and/or outcomes.
- Partially indirect Important deviations from the protocol in one of the population,
 intervention, comparator and/or outcomes.

Indirect – Important deviations from the protocol in at least two of the following areas:
 population, intervention, comparator and/or outcomes.

7 Methods for combining intervention evidence

8 Meta-analyses of interventional data were conducted with reference to the Cochrane 9 Handbook for Systematic Reviews of Interventions (Higgins et al. 2011).

10 A pooled relative risk was calculated for dichotomous outcomes (using the Mantel–Haenszel 11 method) reporting numbers of people having an event. Both relative and absolute risks were 12 presented, with absolute risks calculated by applying the relative risk to the pooled risk in the 13 comparator arm of the meta-analysis (all pooled trials).

Fixed- and random-effects models (der Simonian and Laird) were fitted for all syntheses, with
the presented analysis dependent on the degree of heterogeneity in the assembled
evidence. Fixed-effects models were the preferred choice to report, but in situations where
the assumption of a shared mean for fixed-effects model were clearly not met, even after
appropriate pre-specified subgroup analyses were conducted, random-effects results are
presented. Fixed-effects models were deemed to be inappropriate if one or both of the
following conditions was met:
Significant between study heterogeneity in methodology, population, intervention or

- Significant between study heterogeneity in methodology, population, intervention or
 comparator was identified by the reviewer in advance of data analysis. This decision was
 made and recorded before any data analysis was undertaken.
- The presence of significant statistical heterogeneity in the meta-analysis, defined as
 I²≥50%.
- 26 Meta-analyses were performed in Cochrane Review Manager V5.3

27 Minimal clinically important differences (MIDs)

28 The Core Outcome Measures in Effectiveness Trials (COMET) database was searched to 29 identify published minimal clinically important difference thresholds relevant to this guideline. 30 Identified MIDs were assessed to ensure they had been developed and validated in a 31 methodologically rigorous way, and were applicable to the populations, interventions and 32 outcomes specified in this guideline. In addition, the Guideline Committee were asked to 33 prospectively specify any outcomes where they felt a consensus MID could be defined from 34 their experience. In particular, any questions looking to evaluate non-inferiority (that one 35 treatment is not meaningfully worse than another) required an MID to be defined to act as a 36 non-inferiority margin.

37 No MIDs were identified. Therefore, line of no effect was used to assess imprecision.

38 When decisions were made in situations where MIDs were not available, the 'Evidence to

39 Recommendations' section of that review should make explicit the committee's view of the

- 40 expected clinical importance and relevance of the findings. In particular, this includes
- 41 consideration of whether the whole effect of a treatment (which may be felt across multiple
- 42 independent outcome domains) would be likely to be clinically meaningful, rather than simply
- 43 whether each individual sub outcome might be meaningful in isolation.

6

1 GRADE for pairwise meta-analyses of interventional evidence

2 GRADE was used to assess the quality of evidence for the selected outcomes as specified in

3 'Developing NICE guidelines: the manual (2018)'. Data from all study designs was initially

4 rated as high quality and the quality of the evidence for each outcome was downgraded or

5 not from this initial point, based on the criteria given in Table 1

Table 1: Rationale for downgrading quality of evidence for intervention studies **GRADE** criteria **Reasons for downgrading quality** Risk of bias Not serious: If less than 33.3% of the weight in a meta-analysis came from studies at moderate or high risk of bias, the overall outcome was not downgraded. Serious: If greater than 33.3% of the weight in a meta-analysis came from studies at moderate or high risk of bias, the outcome was downgraded one level. Very serious: If greater than 33.3% of the weight in a meta-analysis came from studies at high risk of bias, the outcome was downgraded two levels. Outcomes meeting the criteria for downgrading above were not downgraded if there was evidence the effect size was not meaningfully different between studies at high and low risk of bias. Indirectness Not serious: If less than 33.3% of the weight in a meta-analysis came from partially indirect or indirect studies, the overall outcome was not downgraded. Serious: If greater than 33.3% of the weight in a meta-analysis came from partially indirect or indirect studies, the outcome was downgraded one level. Very serious: If greater than 33.3% of the weight in a meta-analysis came from indirect studies, the outcome was downgraded two levels. Outcomes meeting the criteria for downgrading above were not downgraded if there was evidence the effect size was not meaningfully different between direct and indirect studies. Concerns about inconsistency of effects across studies, occurring when there Inconsistency is unexplained variability in the treatment effect demonstrated across studies (heterogeneity), after appropriate pre-specified subgroup analyses have been conducted. This was assessed using the I² statistic. N/A: Inconsistency was marked as not applicable if data on the outcome was only available from one study. Not serious: If the I² was less than 33.3%, the outcome was not downgraded. Serious: If the I² was between 33.3% and 66.7%, the outcome was downgraded one level. Very serious: If the I² was greater than 66.7%, the outcome was downgraded two levels. Outcomes meeting the criteria for downgrading above were not downgraded if there was evidence the effect size was not meaningfully different between studies with the smallest and largest effect sizes. If the line of no effect was defined as an MID for the outcome, it was Imprecision downgraded once if the 95% confidence interval for the effect size crossed the line of no effect (i.e. the outcome was not statistically significant), and twice if the sample size of the study was sufficiently small that it is not plausible any realistic effect size could have been detected. Outcomes meeting the criteria for downgrading above were not downgraded if the confidence interval was sufficiently narrow that the upper and lower bounds would correspond to clinically equivalent scenarios.

7 The quality of evidence for each outcome was upgraded if any of the following three

8 conditions were met:

- Data from non-randomised studies showing an effect size sufficiently large that it cannot be explained by confounding alone.
- Data showing a dose-response gradient.
- Data where all plausible residual confounding is likely to increase our confidence in the effect estimate.

6 Summary of the evidence

7 The evidence is presented in the form of a table because the committee agreed in advance
8 that effect sizes would be an important consideration. Summary of evidence is stratified by
9 comparison and reflects evidence that was statistically significant.

Where the data are only consistent, at a 95% confidence level, with an effect in one direction (i.e. one that is 'statistically significant'), and the magnitude of that effect is most likely to meet or exceed the MID (i.e. the point estimate is not in the zone of equivalence). In such cases, we state that the evidence showed that there is an effect. In all other cases, we state that the evidence could not differentiate between the comparators.

15

16

17 **Quality assessment**

Single arm studies were also included in this review. These studies were quality assessed
using the Institute of Health Economics (IHE) Quality Appraisal Checklist. Studies were
assessed on the methods of participant recruitment, retention and outcome measurement
(as appropriate), with each individual study classified into one of the following three groups:

- Low risk of bias The true result for the study is likely to be close to the estimated result
- Moderate risk of bias There is a possibility the true result for the study is substantially different to the estimated result.
- High risk of bias It is likely the true result for the study is substantially different to the estimated result.

Each individual study was also classified into one of three groups for directness, based on if
there were concerns about the population or outcomes in the study and how directly these
variables could address the specified review question. Studies were rated as follows:

- Direct No important deviations from the protocol in population, intervention, comparator and/or outcomes.
- Partially indirect Important deviations from the protocol in one of the population, intervention, comparator and/or outcomes.
- Indirect Important deviations from the protocol in at least two of the population,
- 35 intervention, comparator and/or outcomes.

Appendix C - Literature search strategies

A single systematic search was conducted for all of the questions within this evidence review
 between 19th December 2018 and 21st January 2019. The following databases were

4 searched MEDLINE, MEDLINE in Process, MEDLINE e pub Ahead of print, Embase, (all via

5 the Ovid platform), Cochrane Database of Systematic Reviews CENTRAL (all via the Wiley

- 6 platform), and the HTA and DARE databases (both via the CRD platform). NICE inhouse
- 7 RCT, systematic review, and observational filters were attached where appropriate.
- 8 The MEDLINE strategy is presented below. This was translated for other databases
- 9 1 Medical Marijuana/
- 10 2 cannabinoids/ or cannabidiol/ or cannabinol/ or cannabis/

3 ((cannabi* or hemp or marijuana or marihuana) adj4 (medicine* or medicinal or medical
or oil or oils or product* or extract* or therap* or CBD or vap* or spray* or inhal* or
compound* or resin* or derivative*)).tw.

- 14 4 (epidiolex* or cannabidiol* or cannabinoid*).tw.
- 15 5 (sativex or nabiximols or tetrabinex or nabidiolex).tw.
- 16 6 (nabilone or cesamet).tw.
- 17 7 (tilray* or bedrocan* or bedrobinol* or bedica* or bediol* or bedrolite*).tw.
- 18 8 Dronabinol/
- 19 9 (dronabinol* or marinol* or syndros*).tw.
- 20 10 (9-ene-tetrahydrocannabinol* or 9enetetrahydrocannabinol*).tw.
- 21 11 (THC or tetrahydrocannabinol*).tw.
- 12 ("delta(1)-thc*" or "delta(1)-tetrahydrocannabinol*" or "delta(9)-thc*" or "delta(9) 23 tetrahydrocannabinol*").tw.
- 13 (9-delta-tetra-hydrocannabinol* or "9-delta-THC*" or "9 delta tetra hydrocannabinol*" or
 25 "9 delta THC*").tw.
- 14 (1-delta-tetra-hydrocannabinol* or "1-delta-THC*" or "1 delta tetra hydrocannabinol" or
 27 "1 delta thc*").tw.
- 28 15 THCa.tw.
- 29 16 CBDa.tw.
- 30 17 cannabinol*.tw.
- 31 18 cannabigerol*.tw.
- 32 19 cannabichromene*.tw.
- 33 20 (tetrahydrocannabivarin* or THCV).tw.
- 34 21 (cannabidivarin* or CBDV).tw.
- 35 22 or/1-21

| 1 | 23 | animals/ not humans/ | | |
|----|----|--|--|--|
| 2 | 24 | 22 not 23 | | |
| 3 | 25 | limit 24 to english language | | |
| 4 | 26 | Randomized Controlled Trial.pt. | | |
| 5 | 27 | Controlled Clinical Trial.pt. | | |
| 6 | 28 | Clinical Trial.pt. | | |
| 7 | 29 | xp Clinical Trials as Topic/ | | |
| 8 | 30 | Placebos/ | | |
| 9 | 31 | Random Allocation/ | | |
| 10 | 32 | Double-Blind Method/ | | |
| 11 | 33 | Single-Blind Method/ | | |
| 12 | 34 | Cross-Over Studies/ | | |
| 13 | 35 | ((random\$ or control\$ or clinical\$) adj3 (trial\$ or stud\$)).tw. | | |
| 14 | 36 | (random\$ adj3 allocat\$).tw. | | |
| 15 | 37 | placebo\$.tw. | | |
| 16 | 38 | ((singl\$ or doubl\$ or trebl\$ or tripl\$) adj (blind\$ or mask\$)).tw. | | |
| 17 | 39 | (crossover\$ or (cross adj over\$)).tw. | | |
| 18 | 40 | or/20-33 | | |
| 19 | 41 | Meta-Analysis.pt. | | |
| 20 | 42 | Network Meta-Analysis/ | | |
| 21 | 43 | Meta-Analysis as Topic/ | | |
| 22 | 44 | Review.pt. | | |
| 23 | 45 | exp Review Literature as Topic/ | | |
| 24 | 46 | (metaanaly\$ or metanaly\$ or (meta adj3 analy\$)).tw. | | |
| 25 | 47 | (review\$ or overview\$).ti. | | |
| 26 | 48 | (systematic\$ adj5 (review\$ or overview\$)).tw. | | |
| 27 | 49 | ((quantitative\$ or qualitative\$) adj5 (review\$ or overview\$)).tw. | | |
| 28 | 50 | ((studies or trial\$) adj2 (review\$ or overview\$)).tw. | | |
| 29 | 51 | (integrat\$ adj3 (research or review\$ or literature)).tw. | | |
| 30 | 52 | (pool\$ adj2 (analy\$ or data)).tw. | | |
| 31 | 53 | (handsearch\$ or (hand adj3 search\$)).tw. | | |
| 32 | 54 | (manual\$ adj3 search\$).tw. | | |

- 1 55 or/35-48
- 2 56 34 or 49
- 3 57 19 and 50
- 4 58 Observational Studies as Topic/
- 5 59 Observational Study/
- 6 60 Epidemiologic Studies/
- 7 61 exp Case-Control Studies/
- 8 62 exp Cohort Studies/
- 9 63 Cross-Sectional Studies/
- 10 64 Controlled Before-After Studies/
- 11 65 Historically Controlled Study/
- 12 66 Interrupted Time Series Analysis/
- 13 67 Comparative Study.pt.
- 14 68 case control\$.tw.
- 15 69 case series.tw.
- 16 70 (cohort adj (study or studies)).tw.
- 17 71 cohort analy\$.tw.
- 18 72 (follow up adj (study or studies)).tw.
- 19 73 (observational adj (study or studies)).tw.
- 20 74 longitudinal.tw.
- 21 75 prospective.tw.
- 22 76 retrospective.tw.
- 23 77 cross sectional.tw.
- 24 78 or/26-45
- 25 79 25 and 46
- 26 80 57 or 79
- 27

Searches to identify economic evidence were run on 20th December 2018 in MEDLINE,
MEDLINE in Process, MEDLINE e pub Ahead of print, Econlit and Embase (all va the Ovid
platform), NHS EED and the Health Technology Assessment Database (via the CRD
platform). NICE inhouse economic evaluation and Quality of Life filters were attached to lines
to 25 of the core strategy (lines 1 to 25 of the MEDLINE version shown above) in the

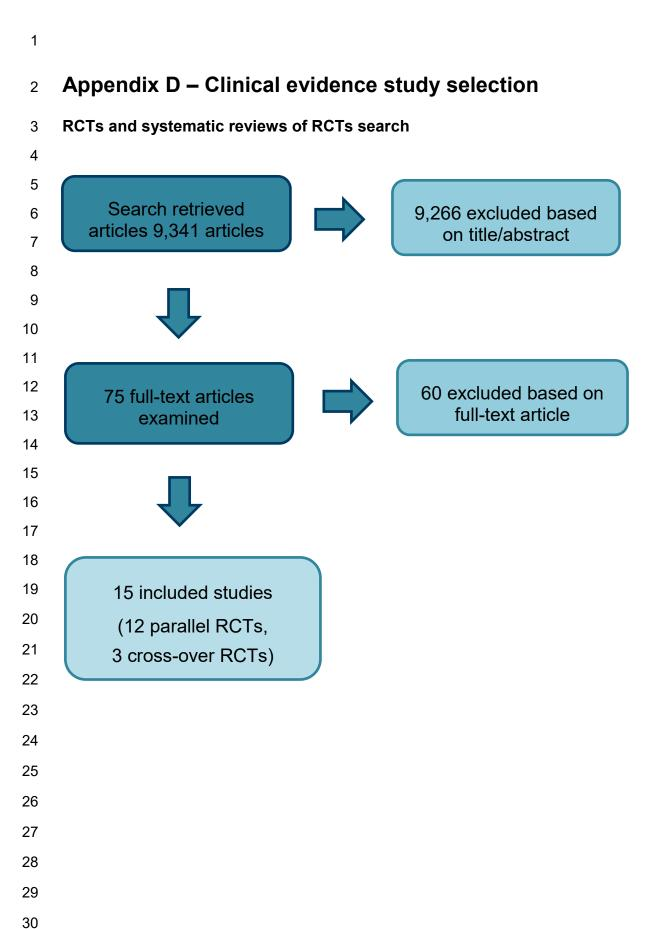
- 33 MEDLINE and Embase databases. The MEDLINE version of the filters is displayed below.
- 34 Economic evaluations

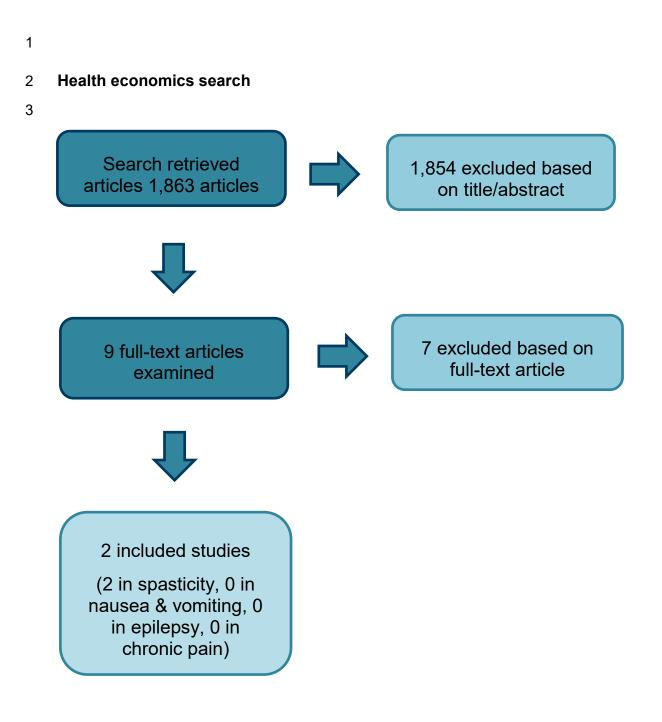
Spasticity

| 1 | Economics/ |
|----|---|
| 2 | exp "Costs and Cost Analysis"/ |
| 3 | Economics, Dental/ |
| 4 | exp Economics, Hospital/ |
| 5 | exp Economics, Medical/ |
| 6 | Economics, Nursing/ |
| 7 | Economics, Pharmaceutical/ |
| 8 | Budgets/ |
| 9 | exp Models, Economic/ |
| 10 | Markov Chains/ |
| 11 | Monte Carlo Method/ |
| 12 | Decision Trees/ |
| 13 | econom\$.tw. |
| 14 | cba.tw. |
| 15 | cea.tw. |
| 16 | cua.tw. |
| 17 | markov\$.tw. |
| 18 | (monte adj carlo).tw. |
| 19 | (decision adj3 (tree\$ or analys\$)).tw. |
| 20 | (cost or costs or costing\$ or costly or costed).tw. |
| 21 | (price\$ or pricing\$).tw. |
| 22 | budget\$.tw. |
| 23 | expenditure\$.tw. |
| 24 | (value adj3 (money or monetary)).tw. |
| 25 | (pharmacoeconomic\$ or (pharmaco adj economic\$)).tw. |
| 26 | or/1-25 |
| 27 | |
| 28 | |
| 29 | Quality of Life |
| 30 | |
| 31 | "Quality of Life"/ |
| 32 | quality of life.tw. |

1 "Value of Life"/ 2 Quality-Adjusted Life Years/ 3 quality adjusted life.tw. 4 (qaly\$ or qald\$ or qale\$ or qtime\$).tw. 5 disability adjusted life.tw. 6 daly\$.tw. 7 Health Status Indicators/ 8 (sf36 or sf 36 or short form 36 or shortform 36 or sf thirtysix or sf thirty six or shortform 9 thirtysix or shortform thirty six or short form thirtysix or short form thirty six).tw. 10 (sf6 or sf 6 or short form 6 or shortform 6 or sf six or sfsix or shortform six or short form 11 six).tw. 12 (sf12 or sf 12 or short form 12 or shortform 12 or sf twelve or sftwelve or shortform twelve 13 or short form twelve).tw. 14 (sf16 or sf 16 or short form 16 or shortform 16 or sf sixteen or sfsixteen or shortform 15 sixteen or short form sixteen).tw. 16 (sf20 or sf 20 or short form 20 or shortform 20 or sf twenty or sftwenty or shortform twenty 17 or short form twenty).tw. 18 (eurogol or euro gol or eq5d or eq 5d).tw. 19 (qol or hql or hqol or hrqol).tw. 20 (hye or hyes).tw. 21 health\$ year\$ equivalent\$.tw. 22 utilit\$.tw. 23 (hui or hui1 or hui2 or hui3).tw. 24 disutili\$.tw. 25 rosser.tw. 26 quality of wellbeing.tw. 27 quality of well-being.tw. 28 qwb.tw. 29 willingness to pay.tw. 30 standard gamble\$.tw. 31 time trade off.tw. 32 time tradeoff.tw. 33 tto.tw. 34 or/1-30

- 1
- 2
- 3 A search of the MHRA was undertaken on the 24th January 2019 to look for safety updates,
- 4 alerts and recalls. The search terms are displayed below.
- 5 Sativex
- 6 Dronabinol
- 7 Epidiolex
- 8 Nabiximols
- 9 Abalone
- 10 Tetrabinex
- 11 Nabidiolex
- 12 Cesamet
- 13 Tilray
- 14 Bedrocan
- 15 Bedrobinol
- 16 Bedica
- 17 Bediol
- 18 Bedrolite
- 19 Marinol
- 20 Syndros
- 21 THC
- 22 Tetrahydrocannabinol
- 23 Cannabinol
- 24 Cannibigerol
- 25 Cannabichromene
- 26 Tetrahydrocannabivarin
- 27 Cannabidivarin
- 28
- 29
- 30
- 31
- 32





1 Appendix E – Clinical evidence table

2 E.1 Parallel RCTs

3 Ball 2015

Bibliographic Reference Ball, Susan; Vickery, Jane; Hobart, Jeremy; Wright, Dave; Green, Colin; Shearer, James; Nunn, Andrew; Cano, Mayam Gomez; MacManus, David; Miller, David; Mallik, Shahrukh; Zajicek, John; The Cannabinoid Use in Progressive Inflammatory brain Disease (CUPID) trial: a randomised double-blind placebo-controlled parallel-group multicentre trial and economic evaluation of cannabinoids to slow progression in multiple sclerosis; Health technology assessment (Winchester, England); 2015; vol. 19 (no. 12); vii-187

4 Study details

| Study type | Randomised controlled trial (RCT) | |
|-------------------------|--|--|
| Study location | 27 NHS sites - England, Wales, Scotland | |
| | 25 hospital neurology departments | |
| Study setting | 2 rehabilitation departments | |
| Study dates | May 2006 - July 2008 | |
| Duration of follow-up | 36 months | |
| | MRC | |
| Sources of funding NIHR | | |
| Inclusion criteria | Age 18 - 65 years Diagnosis of MS Primary or secondary progressive MS | |
| | Evidence of disease progression | |

Spasticity

| | In previous year | |
|------------------------------------|---|--|
| | Expanded Disability Status Scale score 4.0 - 6.5 | |
| | Willing to abstain from other cannabis use during trial | |
| | Immunosuppressive/immunomodulatory therapy Previous 12 months | |
| | Taking corticosteroids Previous 3 months | |
| | Significant MS relapse Previous 6 months | |
| Exclusion criteria | Serious illness/medical condition likely to interfere with study assessment | |
| | History of psychotic illness | |
| | Sesame seed allergy | |
| | Pregnancy | |
| | Prior cannabinoid use Including nabilone. In 4 weeks before study (identified by positive urinary cannabinoid test prior to study entry) | |
| Sample size | 498 | |
| Condition specific characteristics | Mean EDSS score Δ9-THC: 5.83 (0.69) Placebo: 5.88 (0.67) | |
| Intervention 1 | Δ9-THC capsules 3.5 mg Δ9-THC (dronabinol) gelatin capsules, 2-4 times per day (weight dependent) | |
| Intervention 2 | Placebo Identical sesame oil capsules | |
| | Incidences of adverse events | |
| Outcome measures | Quality of life | |

Cannabis-based medicinal products: evidence reviews for spasticity DRAFT (August 2019)

Spasticity

MS Spasticity Scale-88 score Mean annual change

1

2 Study arms

| Δ9-THC capsules (N = 332) | | |
|---|--|--|
| Loss to follow-up | 62 | |
| % Female | 59.6% | |
| Mean age (SD) | 52.29 (7.6) | |
| Condition specific characteristics | Mean EDSS score 5.83 (0.69) | |
| Formulation | 3.5 mg Δ 9-THC (dronabinol) gelatin capsules, administered orally | |
| How dose was titrated up | 4 week titration phase. Could increase dose by 1 capsule twice daily until reached maximum weight-related dose or development of adverse events. | |
| What the maintenance dose was | Maximum 2-4 capsules per day (weight dependent). Mean (SD) number of capsules: 5 weeks - 5 (1.91) 31 months - 3.91 (1.93) | |
| How long the maintenance dose was sustained for | 36 months | |

Cannabis-based medicinal products: evidence reviews for spasticity DRAFT (August 2019)

| | Initially monitored at 2 and 4 weeks after start of treatment to allow for dose adjustment and monitoring of adverse events. If adverse events developed, advised not to increase dose. If adverse events intolerable then dose reduced. |
|---|--|
| Monitoring/reviewi procedure | ^{ng} Follow-up at 3 and 6 months followed by every 6 months. |
| | Monitoring included review of seizure diary, adverse events, depression, vital signs, haemotology and liver function. |
| Stopping criteria | No information provided |
| Placebo (N = 166) Identical capsules | |
| % Female | 59.2% |
| Mean age (SD) | 51.97 (8.2) |
| Condition specific characteristics | Mean EDSS score 5.88 (0.67) |
| Formulation | Placebo sesame seed oil capsules which appeared identical to active treatment |
| | Mean (SD) number of capsules: |
| What the maintenance dose was | 5 weeks - 6.32 (1.57) |
| was | 31 months - 5.85 (1.92) |
| Risk of bias | |
| | |

Domain 1: Bias arising from the randomization process

Spasticity

Risk of bias judgement for this domain

Low

Domain 2: Risk of bias due to deviations from the intended interventions (effect of assignment to intervention)

Risk of bias for this domain

Low

Domain 3. Bias due to missing outcome data

Risk-of-bias judgement for this domain

Some concerns

(19% of patients allocated CBD and 9% of patients allocated placebo lost to follow-up)

Domain 4. Bias in measurement of the outcome

Risk-of-bias judgement for this domain

Low

Domain 5. Bias in selection of the reported result

Risk-of-bias judgement domain

Low

Overall bias and Directness

Risk of bias judgement

Some concerns

(19% of patients allocated CBD and 9% of patients allocated placebo lost to follow-up)

Overall Directness

Spasticity

Partially directly applicable

(study aimed at slowing disease progression rather than reducing spasticity)

1

2

3 Collin 2007

| Bibliographic | Collin, C.; Davies, P.; Mutiboko, I. K.; Ratcliffe, S.; Sativex Spasticity in, M. S. Study Group; Randomized controlled trial of cannabis-based |
|---------------|---|
| Reference | medicine in spasticity caused by multiple sclerosis; European journal of neurology; 2007; vol. 14 (no. 3); 290-6 |

4 Study details

| Study type | Randomised controlled trial (RCT) | | |
|-----------------------|--|--|--|
| Study location | UK and Romania | | |
| Study setting | Eight centres | | |
| Study dates | pril 2002 - March 2004 | | |
| Duration of follow-up | 6 weeks | | |
| Sources of funding | GW Pharma Ltd | | |
| Inclusion criteria | Age >18 years Diagnosis of MS Stable disease for at least 3 months before study entry Willing to abstain from other cannabis use during trial For at least 7 days before study entry and throughout the study Spasticity | | |

Spasticity

| | In at least 2 muscle groups with Ashworth score of 2 or more |
|--------------------|--|
| | Current therapy failed to provide adequate relief |
| | Stable treatment For at least 30 days before study entry and during the study |
| | Use of effective contraception |
| | Known history of alcohol or substance abuse Known hypersensitivity to cannabinoids |
| | History of psychotic illness Psychosis or severe psychiatric disorder other than depression |
| Exclusion criteria | Pregnancy or lactation |
| | Severe cardiovascular disorder Including poorly controlled hypertension |
| | History of seizures |
| Sample size | 189 |
| Outcome measures | Change in spasticity from baseline (NRS) Weekly, up to 6 weeks Change in spasticity from baseline (Ashworth) |
| | Baseline to 4 weeks |
| | NRS responder (30% reduction in spasticity score) |
| | NRS responder (50% reduction in spasticity score) |

1

2 Study arms

2.7 mg Δ 9-THC : 2.5 mg CBD oromucosal spray (Sativex) (N = 120)

Cannabis-based medicinal products: evidence reviews for spasticity DRAFT (August 2019)

| | Current therapy failed to provide adequate relief | | |
|---|---|--|--|
| Split between study groups | 120 | | |
| Loss to follow-up | 1 | | |
| % Female | 64.5% | | |
| Mean age (SD) | 49.7 (10.2) | | |
| | Duration of MS - years (SD) 13.6 (8.6) | | |
| Formulation | 2.7 mg Δ9-THC : 2.5 mg CBD (Sativex) | | |
| | 2 week titration phase - increased from initial dose to maximum 48 sprays/day. Other medications & therapies maintained | | |
| maintenance dose | Maximum 48 sprays per day Mean sprays per day (SD): 9.4 (6.4) | | |
| How long the maintenance dose was sustained for | 4 weeks | | |
| Monitoring/reviewing | Monitored at 2 and 6 weeks. | | |
| procedure | Monitoring included review of adverse events, other medication use and diary entries | | |
| Stopping criteria | No information provided | | |

Cannabis-based medicinal products: evidence reviews for spasticity DRAFT (August 2019)

| Split between study groups | 64 |
|-------------------------------------|---|
| Loss to follow-up | 1 |
| % Female | 52.3% |
| Mean age (SD) | 47.8 (9.5) |
| Condition specific characteristics | Duration of MS - years (SD) 12.2 (7.7) |
| Formulation | Identically flavoured placebo |
| What the maintenance dose was | Mean sprays per day (SD): 14.7 (8.4) |

1 Risk of bias

Domain 1: Bias arising from the randomization process

Risk of bias judgement for this domain

Low

Domain 2: Risk of bias due to deviations from the intended interventions (effect of assignment to intervention)

Risk of bias for this domain

Low

Domain 3. Bias due to missing outcome data

Risk-of-bias judgement for this domain

Cannabis-based medicinal products: evidence reviews for spasticity DRAFT (August 2019)

Spasticity

Some concerns

(19% of patients allocated CBD and 9% of patients allocated placebo lost to follow-up)

Domain 4. Bias in measurement of the outcome

Risk-of-bias judgement for this domain

Low

Domain 5. Bias in selection of the reported result

Risk-of-bias judgement domain

Low

Overall bias and Directness

Risk of bias judgement

Some concerns

(19% of patients allocated CBD and 9% of patients allocated placebo lost to follow-up)

Overall Directness

Directly applicable

1

2 Collin 2010

Bibliographic Reference Collin, C.; Ehler, E.; Waberzinek, G.; Alsindi, Z.; Davies, P.; Powell, K.; Notcutt, W.; O'Leary, C.; Ratcliffe, S.; Novakova, I.; Zapletalova, O.; Pikova, J.; Ambler, Z.; A double-blind, randomized, placebo-controlled, parallel-group study of Sativex, in subjects with symptoms of spasticity due to multiple sclerosis; Neurological research; 2010; vol. 32 (no. 5); 451-9

3 Study details

Cannabis-based medicinal products: evidence reviews for spasticity DRAFT (August 2019)

Spasticity

| Study type | Randomised controlled trial (RCT) | |
|-----------------------|--|--|
| Study location | UK, Czech Republic | |
| | UK: 15 centres | |
| Study setting | Czech Republic: 8 centres | |
| Study dates | Not reported | |
| Duration of follow-up | 14 weeks | |
| Sources of funding | GW Pharma Ltd | |
| Inclusion criteria | Diagnosis of MS For at least 6 months Spasticity At least 3 month history of spasticity due to MS Current therapy failed to provide adequate relief NRS score Spasticity score of at least 24 during last 6 days of baseline period (min mean daily score of 4 - moderate spasticity) Stable treatment At least 30 days before study entry | |
| Exclusion criteria | Spasticity not due to MS History of seizures History of psychotic illness Severe cardiovascular disorder History of renal or hepatic disorder | |
| Sample size | 337 | |

Cannabis-based medicinal products: evidence reviews for spasticity DRAFT (August 2019)

Spasticity

| Outcome measures Change in spasticity from baseline (NRS) Mean NRS score over the last 14 days of treatment NRS responder (30% reduction in spasticity score) Incidences of adverse events Serious adverse events | |
|---|--|
|---|--|

1

2 Study arms

| Split between study groups | 167 | |
|---------------------------------------|--|--|
| Loss to follow-up | 1 | |
| % Female | 33% | |
| Mean age (SD) | 48.0 (10.06) | |
| Condition specific characteristics | Mean EDSS score 6.0 (1.56) Duration of MS - years (SD) 14.4 (8.29) Duration of spasticity symptoms 7.5 (5.14) | |
| Formulation | 2.7 mg THC / 2.5 mg CBD | |
| How dose was titrated up | Self-titrated to optimal dose. No information on length of titration phase provided | |

Cannabis-based medicinal products: evidence reviews for spasticity DRAFT (August 2019)

| What the maintenance dose was | Maximum 24 sprays per day |
|---|---|
| | Mean (range) sprays per day: 8.5 (1 - 22) |
| How long the maintenance dose was sustained for | 15 weeks |
| | No information on timing of reviews. |
| Monitoring/reviewing procedure | Monitoring included review of medication usage, spasticity, timed 10 m walk test, pain, fatigue, tremor, bladder symptoms & sleep quality |
| Stopping criteria | Adverse events |

Placebo (N = 170)

| Split between study groups | 170 | | |
|------------------------------------|---|--|--|
| Loss to follow-up | | | |
| % Female | 9% | | |
| Mean age (SD) | 47.1 (9.15) | | |
| Condition specific characteristics | Mean EDSS score 6.0 (1.50) Duration of MS - years (SD) 16.0 (8.48) Duration of spasticity symptoms 16.0 (8.48) | | |

Spasticity

| Formulation | Oromucosal spray |
|-------------------------------------|--|
| What the maintenance dose was | Mean (range) sprays per day: 15.4 (2 - 23) |

1 Risk of bias

Domain 1: Bias arising from the randomization process

Risk of bias judgement for this domain

Some concerns

(No information about randomisation or concealment of allocation sequence)

Domain 2: Risk of bias due to deviations from the intended interventions (effect of assignment to intervention)

Risk of bias for this domain

Some Concerns

(No information about whether people delivering the intervention were aware of the assigned intervention)

Domain 2: Risk of bias due to deviations from the intended interventions (effect of adhering to intervention)

Risk of bias judgement for this domain

This question has not yet been answered.

Domain 3. Bias due to missing outcome data

Risk-of-bias judgement for this domain

Some concerns

(21% of people assigned to CBD and 12% of people assigned to placebo withdrew from the trial)

Cannabis-based medicinal products: evidence reviews for spasticity DRAFT (August 2019)

Spasticity

Domain 4. Bias in measurement of the outcome

Risk-of-bias judgement for this domain

Some concerns

(No information about whether outcome assessors were blinded to intervention)

Domain 5. Bias in selection of the reported result

Risk-of-bias judgement domain

Low

Overall bias and Directness

Risk of bias judgement

Some concerns

(All outcomes: No information about the randomisation process, allocation concealment or whether outcome assessors were blinded to the intervention. Higher % of people withdrew from the active arm than placebo)

Overall Directness

Directly applicable

1

- 2 Langford 2013
 - **Bibliographic Reference** Langford, R. M.; Mares, J.; Novotna, A.; Vachova, M.; Novakova, I.; Notcutt, W.; Ratcliffe, S.; A double-blind, randomized, placebocontrolled, parallel-group study of THC/CBD oromucosal spray in combination with the existing treatment regimen, in the relief of central neuropathic pain in patients with multiple sclerosis; Journal of neurology; 2013; vol. 260 (no. 4); 984-97
- 3 Study details

Study type Randomised controlled trial (RCT)

Cannabis-based medicinal products: evidence reviews for spasticity DRAFT (August 2019)

Spasticity

| Study location | 33 study sites - UK (12), Czech republic (7), Canada (5), Spain (5), France (4) | | |
|-------------------------------|---|--|--|
| Study setting | Not disclosed | | |
| Study dates | Not disclosed. Study was submitted for publication in 2012. | | |
| Duration of follow-up | Phase A (standard RCT): 14 weeks Phase B (withdrawal RCT): 14 weeks | | |
| Sources of funding | GW Pharma LTD | | |
| Inclusion criteria | Central neuropathic pain due to multiple sclerosis for at least 3 months Sum score of at least 24 on a pain 0-10 point NRS on the last 6 days Stable analgesia regimen for at least 2 weeks prior to study entry | | |
| Exclusion criteria | Pain from other concomitant conditions Other pain that was not central neuropathic pain Patients with a history of significant pychiatric conditions (other than depression) Patients with history of renal, hepatic, cardiovascular, convulsive disorder, or with sensitivity to cannabis | | |
| Sample size | Phase A (standard RCT): At start: 339; Completed: 297 Phase B (withdrawal RCT): At start: 42; Completed: 41 | | |
| Split between study groups | Phase A (standard RCT): THC + CBD: 141; placebo: 156 Phase B (withdrawal RCT): THC + CBD: 21; placebo: 20 | | |
| Loss to follow-up | Phase A (standard RCT): THC + CBD: 26; placebo: 16 Phase B (withdrawal RCT): THC + CBD: 0; placebo: 1 | | |

Spasticity

| | Phase A (standard RCT): THC + CBD: 68%; placebo: 68% |
|------------------|--|
| % Female | Phase B (withdrawal RCT): THC + CBD: 52%; placebo: 67% |
| Mean age (SD) | Phase A (standard RCT): THC + CBD: 48.42 (10.43); placebo: 49.51 (10.50) |
| | Phase B (withdrawal RCT): THC + CBD: 46.20 (10.39); placebo: 49.82 (9.75) |
| | Response to treatment - an improvement of 30% or more in patient's mean pain NRS from baseline |
| Outcome measures | Incidences of adverse events |
| | Response to treatment - an improvement of 50% or more in patient's mean pain NRS from baseline |
| | Opioid dose |
| | Global Impression of Change |
| | Quality of life |

1

2 Study arms

| | Oromucosal spray 1 | ΓHC 2.7 mg and CBD 2.5 mg per 100 microlitre actuation (Sativex) (N = 141) |
|--|-------------------------------------|--|
| | Formulation | Oromucosal spray THC 2.7 mg and CBD 2.5 mg per 100 microlitre actuation. |
| | How dose was titrated up | 1-week baseline period allowing for dosing optimization preceded the 14-week treatment phase. During the baseline period, patients self-titrated, titrating upwards via a pre-defined escalation scheme to reach their optimal dose depending on efficacy, tolerability, and maximum permitted dose. |
| | What the maintenance dose was | Patients were restricted to a maximum of 12 sprays per 24-h period. |

Cannabis-based medicinal products: evidence reviews for spasticity DRAFT (August 2019)

| How long the maintenance dose was sustained for | 14 days |
|---|---|
| Monitoring/reviewing procedure | Review at 14 days |
| Stopping criteria | None described |
| Placebo (N = 156) | |
| Formulation | Placebo delivered the excipient plus colorants. |
| How dose was titrated up | The same protocol was used for the placebo as for the medicinal cannabis. |
| How long the maintenance dose was sustained for | 14 days |
| Monitoring/reviewing procedure | Reviewed at 14 days. |
| Withdrawal arm: Orc | Criteria 1 French and Czech patients who had completed phase A of the study were invited to take part in phase B. Patients were required to have received average of three or more sprays of THC: CBD per day in the 7 days prior to completion of phase A, shown tolerability to the study medication, and maintained a stable treatment regimen throughout the study for all neuropathic pain medications. |
| Formulation | Oromucosal spray THC 2.7 mg and CBD 2.5 mg per 100 microlitre actuation |
| How dose was titrated up | To escalate the dose to a maximum of 12 daily sprays during the phase B |

Cannabis-based medicinal products: evidence reviews for spasticity DRAFT (August 2019)

| What the maintenance dose was | Maximum dose of 12 daily sprays. | | |
|---|--|--|--|
| How long the maintenance dose was sustained for | 28 days | | |
| Monitoring/reviewing procedure | No details provided | | |
| Stopping criteria | No details provided | | |
| Withdrawal arm: Pla | Withdrawal arm: Placebo (N = 20) | | |
| Inclusion criteria | Criteria 1 French and Czech patients who had completed phase A of the study were invited to take part in phase B. Patients were required to have received an average of three or more sprays of THC: CBD per day in the 7 days prior to completion of phase A, shown tolerability to the study medication, and maintained a stable treatment regimen throughout the study for all neuropathic pain medications. | | |
| Formulation | Placebo delivered the excipient plus colorants. | | |
| How dose was titrated up | Same as intervention arm | | |
| How long the maintenance dose was sustained for | 28 days | | |
| Monitoring/reviewing procedure | No details provided | | |

1 Risk of bias

Cannabis-based medicinal products: evidence reviews for spasticity DRAFT (August 2019)

Spasticity

Domain 1: Bias arising from the randomization process

Risk of bias judgement for this domain

Low

Domain 2: Risk of bias due to deviations from the intended interventions (effect of assignment to intervention)

Risk of bias for this domain

Low

Domain 2: Risk of bias due to deviations from the intended interventions (effect of adhering to intervention)

Risk of bias judgement for this domain

Low

Domain 3. Bias due to missing outcome data

Risk-of-bias judgement for this domain

Low

Domain 4. Bias in measurement of the outcome

Risk-of-bias judgement for this domain

Low

Domain 5. Bias in selection of the reported result

Risk-of-bias judgement domain

Low

Overall bias and Directness

Risk of bias judgement

Spasticity

| Low | |
|---------------------|--|
| Overall Directness | |
| Directly applicable | |
| | |
| | |
| Markova 2018 | |
| Reference | Markova, Jolana; Essner, Ute; Akmaz, Bulent; Marinelli, Marcella; Trompke, Christiane; Lentschat, Arnd; Vila, Carlos; Sativex as add-on therapy vs. further optimized first-line ANTispastics (SAVANT) in resistant multiple sclerosis spasticity: a double-blind, placebo-controlled randomised clinical trial; The International journal of neuroscience; 2018; 1-10 |
| Study details | |
| Study type | Randomised controlled trial (RCT) |
| Study location | Czech Republic and Austria |
| Study setting | 15 sites (14 Czech Republic, 1 Austria) |
| Study dates | Not reported |
| Duration of follow- | up ¹² weeks |
| Sources of funding | Almirall Hermal GmbH and Almirall S.A. |
| Inclusion criteria | Age ¹⁸ years or over Diagnosis of MS MS spasticity symptoms for at least 12 months |

Cannabis-based medicinal products: evidence reviews for spasticity DRAFT (August 2019)

Spasticity

| Moderate to severe spasticity defined as a score ≥4 on MS spasticity NRS scale Previous treatment with at least 2 different optimised oral MS spasticity therapies, including oral baclofen and/or oral tizanidine Receiving optimised treatment with one or more oral antispasticity drugs for at least 3 months before screening without adequate relief of MS spasticity symptoms At least 80% reduction in NRS spasticity score in Phase A Use of botulinum toxin in 6 months prior to study entry Prior use of THC:CBD spray Use of cannabis herb or other cannabinoid-based drugs within 30 days before study entry Known history of alcohol or substance abuse |
|---|
| Receiving optimised treatment with one or more oral antispasticity drugs for at least 3 months before screening without adequate relief of MS spasticity symptoms At least 80% reduction in NRS spasticity score in Phase A Use of botulinum toxin In 6 months prior to study entry Prior use of THC:CBD spray Use of cannabis herb or other cannabinoid-based drugs within 30 days before study entry |
| of MS spasticity symptoms At least 80% reduction in NRS spasticity score in Phase A Use of botulinum toxin In 6 months prior to study entry Prior use of THC:CBD spray Use of cannabis herb or other cannabinoid-based drugs within 30 days before study entry |
| Use of botulinum toxin In 6 months prior to study entry Prior use of THC:CBD spray Use of cannabis herb or other cannabinoid-based drugs within 30 days before study entry |
| In 6 months prior to study entry Prior use of THC:CBD spray Use of cannabis herb or other cannabinoid-based drugs within 30 days before study entry |
| |
| Known history of alcohol or substance abuse |
| |
| Exclusion criteria Pregnancy Possibility of pregnancy or lactation |
| Family history of major psychiatric disorders other than depression |
| History of myocardial infarction or clinically significant cardiac dysfunction |
| Clinically significant impaired renal function or impaired hepatic function |
| Sample size 106 |
| NRS responder (30% reduction in spasticity score) |
| Change in spasticity from baseline (NRS) |
| Outcome measures Change in spasticity from baseline (Ashworth) Modified Ashworth scale |
| Expanded Disability Status Scale Change from baseline |
| Incidences of adverse events |

Spasticity

Serious adverse events

Withdrawals due to adverse events

1

2 Study arms

| THC:CBD Oromucos | sal spray (N = 53) |
|---|---|
| Split between study groups | 53 |
| Loss to follow-up | 3 |
| % Female | Baseline characteristics n |
| Formulation | THC:CBD oromucosal spray (Sativex) |
| How dose was titrated up | During single-blind 4 week trial period (Phase A) |
| What the maintenance dose was | Maximum 12 sprays per day (based on optimal dose) |
| How long the maintenance dose was sustained for | 12 weeks |
| Monitoring/reviewing procedure | Not reported |
| Stopping criteria | Not reported |

Spasticity

1

Placebo (N = 53) Placebo Formulation **Risk of bias** Domain 1: Bias arising from the randomization process Risk of bias judgement for this domain Some concerns (Limited information on randomisation and allocation concealment. Baseline data for each arm in phase B not reported) Domain 2: Risk of bias due to deviations from the intended interventions (effect of assignment to intervention) Risk of bias for this domain Low Domain 3. Bias due to missing outcome data Risk-of-bias judgement for this domain Low Domain 4. Bias in measurement of the outcome Risk-of-bias judgement for this domain Some concerns (No information on blinding of outcome assessors) Domain 5. Bias in selection of the reported result Risk-of-bias judgement domain

Low

Overall bias and Directness

Risk of bias judgement

High

(RCT phase was an enriched enrolment design which only included patients who showed a positive response to the active treatment. Limited information for randomisation and blinding. No baseline information for each arm of phase B.)

Overall Directness

Directly applicable

1

2 Novotna 2011

Bibliographic Reference Novotna, A.; Mares, J.; Ratcliffe, S.; Novakova, I.; Vachova, M.; Zapletalova, O.; Gasperini, C.; Pozzilli, C.; Cefaro, L.; Comi, G.; Rossi, P.; Ambler, Z.; Stelmasiak, Z.; Erdmann, A.; Montalban, X.; Klimek, A.; Davies, P.; Sativex Spasticity Study, Group; A randomized, double-blind, placebo-controlled, parallel-group, enriched-design study of nabiximols* (Sativex()), as add-on therapy, in subjects with refractory spasticity caused by multiple sclerosis; European journal of neurology; 2011; vol. 18 (no. 9); 1122-31

3 Study details

| Study location | Europe |
|-----------------------|--|
| Study setting | 51 sites (18 UK, 11 Spain, 10 Poland, 8 Czech Republic, 5 Italy) |
| Study dates | Not reported |
| Duration of follow-up | 12 weeks |
| Sources of funding | GW Pharma Ltd |

Cannabis-based medicinal products: evidence reviews for spasticity DRAFT (August 2019)

1

| Inclusion criteria | Diagnosis of MS for at least 6 months Spasticity due to MS for at least 3 months which was not fully relived with current antispasticity medication Antispasticity agents and/or disease-modifying medications were maintained at a stable dose for 30 days prior to and throughout the study Moderate to severe spasticity defined as a score ≥4 on MS spasticity NRS scale At least 20% reduction in NRS spasticity score in Phase A |
|--------------------|--|
| Exclusion criteria | Concomitant disease or disorder that has spasticity-like symptoms Medical history that suggested relapse or remission was likely to recur during the study which could affect spasticity Use of cannabis herb or other cannabinoid-based drugs within 30 days before study entry History of psychiatric, renal, hepatic, cardiovascular or convulsive disorders Known history of alcohol or substance abuse Current non-prescribed use of any prescription drug |
| Sample size | 241 |
| % Female | 60% (results not separated by study arm) |
| Mean age (SD) | 48.6 (9.33) (results not separated by study arm) |
| Outcome measures | Change in spasticity from baseline (NRS) NRS responder (30% reduction in spasticity score) NRS responder (50% reduction in spasticity score) |

Cannabis-based medicinal products: evidence reviews for spasticity DRAFT (August 2019)

1 Study arms

| THC:CBD oromucosal spray (Sativex) (N = 124) | | |
|---|--|--|
| Split between study groups | 92 | |
| Loss to follow-up | 15 | |
| Formulation | THC:CBD oromucosal spray. 2.7 mg THC:2.5 mg CBD | |
| How dose was titrated up | 10 day titration period. Patients self-titrated through a pre-defined escalation scheme to a maximum 12 sprays per day | |
| What the maintenance dose was | Maximum dose 12 sprays per day | |
| How long the maintenance dose was sustained for | 12 weeks | |
| Monitoring/reviewing | g Spasticity NRS was recorded each day using interactive voice recognition system. | |
| Stopping criteria | Not reported | |
| Placebo (N = 117) | | |
| Split between study groups | 60 | |
| Loss to follow-up | 2 | |
| Formulation | Placebo | |

Cannabis-based medicinal products: evidence reviews for spasticity DRAFT (August 2019)

Spasticity

1 Risk of bias

Domain 1: Bias arising from the randomization process

Risk of bias judgement for this domain

Some concerns

(Limited information on randomisation and allocation concealment. Baseline data not reported separately for each study arm in phase B)

Domain 2: Risk of bias due to deviations from the intended interventions (effect of assignment to intervention)

Risk of bias for this domain

Low

Domain 3. Bias due to missing outcome data

Risk-of-bias judgement for this domain

Low

Domain 4. Bias in measurement of the outcome

Risk-of-bias judgement for this domain

Some concerns

(Limited information about blinding of outcome assessors)

Domain 5. Bias in selection of the reported result

Risk-of-bias judgement domain

Some concerns

(Secondary end-points not stated in the methods)

Overall bias and Directness

Risk of bias judgement

High

(RCT phase was enriched enrollment design which only included patients who showed a positive response to active treatment. Limited information on randomisation and blinding, Baseline characteristics not reported for each study arm. Secondary end-points not stated in the methods)

Overall Directness

Directly applicable

1

2 Riva 2018

Bibliographic
ReferenceRiva, Nilo; Mora, Gabriele; Soraru, Gianni; Lunetta, Christian; Ferraro, Ottavia E.; Falzone, Yuri; Leocani, Letizia; Fazio, Raffaella; Comola,
Mauro; Comi, Giancarlo; Group, Canals Study; Safety and efficacy of nabiximols on spasticity symptoms in patients with motor neuron
disease (CANALS): a multicentre, double-blind, randomised, placebo-controlled, phase 2 trial; The Lancet. Neurology; 2018

3 Study details

| Study type | Randomised controlled trial (RCT) |
|-----------------------|--|
| Study location | Italy |
| Study setting | 4 tertiary centres for motor neurone disease |
| Study dates | January 2013 - December 2014 |
| Duration of follow-up | 4 weeks |
| | Fondazione Italiana di Ricerca per la Sclerosi Laterale Amiotrofica (AriSLA) |
| Sources of funding | Fondazione Vialli e Mauro |

Cannabis-based medicinal products: evidence reviews for spasticity DRAFT (August 2019)

| | Age 18-80 |
|--------------------|--|
| Inclusion criteria | Amyotrophic lateral sclerosis As defined by revised El Escorial criteria |
| | Primary lateral sclerosis According to Pringle's criteria |
| | Spasticity Spasticity score of 1 or greater on 5-point Modified Ashworth Scale in 2 or more muscle groups |
| | Current therapy failed to provide adequate relief Current therapy for at least 3 months for spasticity due to motor neurone disease |
| | Stable treatment 30 days before study and throughout treatment |
| | Optimised any physiotherapy or medication likely to affect spasticity In 3 weeks before start of treatment |
| Exclusion criteria | Spasticity from other concomitant conditions |
| | Prior cannabinoid use In 30 days before study entry |
| | Use of botulinum toxin In 6 months before study entry |
| | History of renal or hepatic disorder |
| | History of psychotic illness |
| | Known history of alcohol or substance abuse |
| | Being bedridden or tracheotomised |
| Sample size | 60 |
| | Change in spasticity from baseline (Ashworth) |
| Outcome measures | Incidences of adverse events |

Spasticity

Sleep disruption

1

2 Study arms

| 2.7 mg Δ9-THC / 2.5 | mg CBD oromucosal spray (N = 30) |
|------------------------------------|--|
| Split between study groups | 30 |
| Loss to follow-up | 1 |
| % Female | 38% |
| Mean age (SD) | 58.4 (10.6) |
| Condition specific characteristics | Duration of spasticity symptoms 2.9 (2.1) Duration of motor neurone disease 4.8 (2.8) Score on Modified Ashworth Scale 2.3 (0.6) Spasticity NRS score 5.7 (1.7) |
| Formulation | 2.7 mg Δ 9-THC / 2.5 mg CBD oromucosal spray (Sativex) |
| How dose was titrated up | 2-week titration phase. Increased initial dose up to maximum 12 sprays/day |

Cannabis-based medicinal products: evidence reviews for spasticity DRAFT (August 2019)

| What the | Maximum 12 sprays per day |
|---|--|
| maintenance dose was | Mean (SD) sprays per day: 8.03 (2.9) |
| How long the maintenance dose was sustained for | 4 week maintenance phase Followed by 6 week open-label (optional) |
| Monitoring/reviewing | Follow-up at baseline, 3 weeks (phone call) and 4 weeks |
| procedure | Monitoring included review of adverse effects, spasticity, pain, spasm frequency and sleep |
| | No improvement in symptoms. |
| Stopping criteria | Adverse events. Advised not to increase dose if intolerable adverse events occurred. Temporarily discontinued for nausea & anxiety |

Placebo (N = 30)

| Split between study groups | 30 |
|------------------------------------|--|
| Loss to follow-up | 0 |
| % Female | 47% |
| Mean age (SD) | 57.2 (13.8) |
| Condition specific characteristics | Duration of spasticity symptoms 3.6 (3.9) Duration of motor neurone disease 4.6 (4.79) Score on Modified Ashworth Scale 2.4 (0.6) |

| | Spasticity NRS score 6.1 (1.8) |
|-------------------------------------|--------------------------------------|
| Formulation | Identical oromucosal spray |
| What the maintenance dose was | Mean (SD) sprays per day: 11.2 (1.4) |

1 Risk of bias

Domain 1: Bias arising from the randomization process

Risk of bias judgement for this domain

Low

Domain 2: Risk of bias due to deviations from the intended interventions (effect of assignment to intervention)

Risk of bias for this domain

Low

Domain 3. Bias due to missing outcome data

Risk-of-bias judgement for this domain

Low

Domain 4. Bias in measurement of the outcome

Risk-of-bias judgement for this domain

Low

Domain 5. Bias in selection of the reported result

Risk-of-bias judgement domain

Cannabis-based medicinal products: evidence reviews for spasticity DRAFT (August 2019)

1

2

3

| Low | |
|---|---|
| Overall bias and | d Directness |
| Risk of bias jud | gement |
| Low | |
| Overall Directne | ess |
| Directly applica | ble |
| van Amerongen Bibliographic Reference | 2018 van Amerongen, Guido; Kanhai, Kawita; Baakman, Anne Catrien; Heuberger, Jules; Klaassen, Erica; Beumer, Tim L.; Strijers, Rob L. M.; Killestein, Joep; van Gerven, Joop; Cohen, Adam; Groeneveld, Geert Jan; Effects on Spasticity and Neuropathic Pain of an Oral Formulation of DELTA9-tetrahydrocannabinol in Patients WithProgressive Multiple Sclerosis; Clinical therapeutics; 2018; vol. 40 (no. 9); 1467-1482 |
| Study details | |
| Study type | Randomised controlled trial (RCT) |
| Study location | Netherlands |
| Study setting | Centre for Human Drug Research |

| | VO University medical Centre |
|-----------------------|------------------------------|
| Study dates | August 2011 - January 2013 |
| Duration of follow-up | 4 weeks |
| Sources of funding | Echo Pharmaceuticals |

Spasticity

| Inclusion criteria | Diagnosis of MS Progressive primary or secondary MS according to revised McDonald criteria for more than 1 year Stable treatment At least 30 days before study enrollment Spasticity Moderate spasticity defined by Ashworth score ≥2 Expanded Disability Status Scale score 4.5 - 7.5 at baseline |
|--------------------|--|
| Exclusion criteria | Prior cannabinoid use Current use of Δ9-THC, confirmed by urine drugs screen |
| Sample size | 24 |
| Outcome measures | Sleep disruption Symbol digit substitution test (to assess visual perception, attention and working memory) Expanded Disability Status Scale Change in spasticity from baseline (Ashworth) Weeks 2 and 4 Change in spasticity from baseline (NRS) Weeks 2 and 4 Incidences of adverse events |

2 Study arms

1

 Δ 9-THC tablets (N = 12)

Split between study 12 groups

Cannabis-based medicinal products: evidence reviews for spasticity DRAFT (August 2019)

| Loss to follow-up | 1 |
|---|--|
| % Female | 66.7% |
| Mean age (SD) | 57.3 (9.0) |
| Condition specific characteristics | Mean EDSS score 6.2 (1.2) Duration of MS - years (SD) 10.3 (6.5) |
| Formulation | THC tablets (Namisol - purified THC extracted from cannabis extract). 3, 5 and 8 mg |
| How dose was titrated up | 2 clinic visits with cross-over with 3, 5 and 8 mg with 100 min interval between doses. 7-14 day washout period between two visits |
| What the maintenance dose was | 16 mg Range in daily dose: 15 mg - 28.5 mg |
| How long the maintenance dose was sustained for | 4 weeks (dose increased after 2 weeks where appropriate) |
| Monitoring/reviewing procedure | Follow up at 2 weeks |
| Stopping criteria | Adverse events monitored. Patient returned to initial dose if adverse events intolerable |
| Placebo (N = 12) | |
| Split between study groups | 12 |

Cannabis-based medicinal products: evidence reviews for spasticity DRAFT (August 2019)

| Loss to follow-up | 0 |
|------------------------------------|---|
| % Female | 66.7% |
| Mean age (SD) | 51.4 (8.0) |
| Condition specific characteristics | Mean EDSS score 6.3 (0.5) Duration of MS - years (SD) 12.6 (4.9) |
| Formulation | Identical placebo tablets |

1 Risk of bias

Domain 1: Bias arising from the randomization process

Risk of bias judgement for this domain

Some concerns

(Limited information for randomisation and allocation concealment)

Domain 2: Risk of bias due to deviations from the intended interventions (effect of assignment to intervention)

Risk of bias for this domain

Some Concerns

(No information on blinding of participants or people delivering the interventions)

Domain 3. Bias due to missing outcome data

Risk-of-bias judgement for this domain

Low

Cannabis-based medicinal products: evidence reviews for spasticity DRAFT (August 2019)

Spasticity

Domain 4. Bias in measurement of the outcome

Risk-of-bias judgement for this domain

Some concerns

(No information on blinding of outcome assessors)

Domain 5. Bias in selection of the reported result

Risk-of-bias judgement domain

Low

Overall bias and Directness

Risk of bias judgement

Some concerns

(All outcomes: Limited information for randomisation, allocation concealment and blinding)

Overall Directness

Directly applicable

1

- 2 Wade 2004
 - **Bibliographic Reference** Wade, Derick T.; Makela, Petra; Robson, Philip; House, Heather; Bateman, Cynthia; Do cannabis-based medicinal extracts have general or specific effects on symptoms in multiple sclerosis? A double-blind, randomized, placebo-controlled study on 160 patients; Multiple sclerosis (Houndmills, Basingstoke, England); 2004; vol. 10 (no. 4); 434-41

3 Study details

| Study type | Randomised controlled trial (RCT) |
|------------|-----------------------------------|
|------------|-----------------------------------|

Cannabis-based medicinal products: evidence reviews for spasticity DRAFT (August 2019)

Spasticity

| Study location | UK |
|-----------------------|---|
| Study setting | 3 clinical centres |
| Study dates | Not reported. This study was submitted for publication in 2014. |
| Duration of follow-up | 6 weeks |
| Sources of funding | GW Pharmaceuticals |
| Inclusion criteria | Diagnosis of MS of any type Stable symptoms Over previous 4 weeks with no relapse Stable treatment Unchanged in 4 weeks before study entry Willing to abstain from other cannabis use during trial 7 days before screening and throughout study 1 of 5 target symptoms at a sufficient level of severity Spasticity, spasms, bladder problems, tremor, pain (not musculoskeletal). If more than 1, patients nominated most troublesome |
| Exclusion criteria | Primary symptom rated less than 50% maximal severity using VAS Known history of alcohol or substance abuse Patients with a history of significant pychiatric conditions (other than depression) Other than depression associated with MS Severe cardiovascular disorder History of renal or hepatic disorder History of seizures Planned travel abroad during study |

Cannabis-based medicinal products: evidence reviews for spasticity DRAFT (August 2019)

Spasticity

| | At start: 160 |
|---------------------|---|
| Sample size | Completed: 154 |
| | At start: |
| Split between study | THC: CBD spray: 80 (20 with spasticity primary symptom; 18 with pain) |
| groups | Placebo: 80 (19 with spasticity primary symptom; 19 with pain) |
| | Completed: intervention: 77; placebo 77 |
| | THC: CBD spray: 3 |
| Loss to follow-up | Placebo: 3 |
| | THC: CBD spray: 58.7% |
| % Female | Placebo: 65% |
| | THC: CBD spray: 51.0 (9.4) |
| Mean age (SD) | Placebo: 50.4 (9.3) |
| 0 | Mean average pain intensity Visual Analogue Scale (0-100) |
| Outcome measures | Incidences of adverse events |

1

2 Study arms

| Oromucosal spray T | HC 2.7 mg and CBD 2.5 mg per 100 microlitre actuation (Sativex) (N = 77) |
|--------------------|--|
| Formulation | Oromucosal spray THC 2.7 mg and CBD 2.5 mg per 100 microlitre actuation |

Cannabis-based medicinal products: evidence reviews for spasticity DRAFT (August 2019)

| How dose was titrated up | Supervision of the first dose, given in the clinic, was followed by instructions to titrate slowly during home dosin aiming for optimal balance of symptom relief and unwanted effects. Guidelines were given for increments up to maximum of 120 mg THC and 120 mg CBD per day with no more than 20 mg of each in any 3-hour period. |
|---|---|
| What the maintenance dose was | This study exceeded the SPC's advice of a maximum of 12 actuations per day. The mean number of actuation was 17.5 per day. |
| How long the maintenance dose was sustained for | 6 weeks |
| Monitoring/reviewing procedure | During the initial dose titration phase, patients recorded the time and number of actuations per day, in a dosing diary. Regular telephone contact was maintained according to individual patient requirements and a brief safet visit was conducted after two weeks, to review dosing and adverse events. |
| Stopping criteria | None |
| Placebo (N = 77) Formulation | The placebo spray contained excipients only. All preparations incorporated a peppermint flavour and colouring disguise the taste and appearance of medicinal cannabis. |
| How dose was titrated up | Same as the medicinal cannabis |
| | |
| What the maintenance dose was | Same as the medicinal cannabis |
| maintenance dose | Same as the medicinal cannabis 6 weeks |

Spasticity

Stopping criteria None

1 Risk of bias

Domain 1: Bias arising from the randomization process

Risk of bias judgement for this domain

Some concerns

(Limited information for randomisation and allocation concealment)

Domain 2: Risk of bias due to deviations from the intended interventions (effect of assignment to intervention)

Risk of bias for this domain

Some Concerns

(No information on blinding of participants or people delivering the interventions)

Domain 3. Bias due to missing outcome data

Risk-of-bias judgement for this domain

Low

Domain 4. Bias in measurement of the outcome

Risk-of-bias judgement for this domain

Some concerns

(No information on blinding of outcome assessors)

Domain 5. Bias in selection of the reported result

Risk-of-bias judgement domain

1

2

3

| | Low | | |
|---|--|--|--|
| | Overall bias and Directness | | |
| | Risk of bias judgem | ent | |
| | Some concerns | | |
| | (All outcomes: Limited information for randomisation, allocation concealment and blinding) | | |
| | Overall Directness | | |
| | Directly applicable | | |
| | | | |
| 2 | Zajicek 2003 | | |
| | Reference C | ajicek, John; Fox, Patrick; Sanders, Hilary; Wright, David; Vickery, Jane; Nunn, Andrew; Thompson, Alan; Group, Uk Ms Research; annabinoids for treatment of spasticity and other symptoms related to multiple sclerosis (CAMS study): multicentre randomised placebo- ontrolled trial; Lancet (London, England); 2003; vol. 362 (no. 9395); 1517-26 | |
| 3 | Study details | | |
| | Study type | Randomised controlled trial (RCT) Associated studies Zajicek 2005 (12 month follow up study) | |
| | Study location | UK | |
| | Study setting | 33 neurology and rehabilitation centres | |
| | Study dates | December 2000 - October 2002 | |
| | Duration of follow-u | Zajikec 2003: 15 weeks p | |

Cannabis-based medicinal products: evidence reviews for spasticity DRAFT (August 2019)

Spasticity

| | Zajikec 2005: 52 weeks | | |
|--------------------|---|--|--|
| Sources of funding | Medical Research Council | | |
| Inclusion criteria | Age 18 - 64 Diagnosis of MS Stable for 6 months before study entry Spasticity Ashworth score ≥2 in 2 or more lower limb muscles Optimised any physiotherapy or medication likely to affect spasticity Not altered during 30 days before study entry | | |
| Exclusion criteria | Severe cardiovascular disorder Taking medication which could affect spasticity Unable to stop driving throughout study period Cognitive impairment History of psychotic illness Pregnancy Prior cannabinoid use Use of Δ9-THC at any point or use of cannabis in 30 days before entering study | | |
| Sample size | 2003 study: 657 2005 study: 383 | | |
| Outcome measures | Change in spasticity from baseline (Ashworth) United Kingdom Neurological Disability Score | | |

Spasticity

| Barthel Index GHQ-30 |
|------------------------------|
| Incidences of adverse events |
| Serious adverse events |

1

2 Study arms

| | 2003 study: 216 |
|------------------------------------|---|
| Split between study groups | 2005 study: 125 |
| | 2003 study:9 |
| Loss to follow-up | 2005 study: 8 |
| % Female | 69.4% |
| Mean age (SD) | 50.2 (8.2) |
| Condition specific characteristics | Score on Ashworth scale - mean (SD) 22.6 (10.1) |
| Formulation | 2.5 mg ΔTHC capsules (Dronabinol) |
| How dose was titrated up | 5 week titration phase. Increase initial dose by 1 capsule (2.5 mg THC), twice per day every week |

| | Mean (SD) dose based on bodyweight: |
|---|---|
| | 30 - 49 kg: 3.22 (1.12) mg |
| What the | 50 - 69 kg: 4.58 (1.80) mg |
| maintenance dose was | 70 - 89 kg: 6.30 (2.10) mg |
| | >89 kg: 6.56 (3.27) mg |
| How long the maintenance dose was sustained for | 8 weeks |
| | Adverse events monitored. If developed, didn't increase the dose. If intolerable, dose was reduced. |
| Stopping criteria | Medication reduced by 1 capsule twice daily until off medication |
| THC:CBD capsules | (N = 219) |
| | 2003 study: 219 |
| Split between study groups | 2005 study: 138 |
| | |
| | 2003 study: 4 |
| Loss to follow-up | 2003 study: 4 2005 study: 11 |
| Loss to follow-up % Female | |
| | 2005 study: 11 |

Cannabis-based medicinal products: evidence reviews for spasticity DRAFT (August 2019)

| How dose was titrated up | 5 week titration phase. Increase initial dose by 1 capsule (2.5 mg THC), twice per day every week | |
|---|---|--|
| | Mean (SD) dose based on bodyweight: | |
| | 30 - 49 kg: 2.34 (1.44) mg | |
| What the maintenance dose | 50 - 69 kg: 4.78 (1.78) mg | |
| was | 70 - 89 kg: 5.79 (2.33) mg | |
| | >89 mg: 7.99 (2.86) mg | |
| How long the maintenance dose was sustained for | 8 weeks | |
| | Follow up in first 6 weeks: Every 2 weeks | |
| Monitoring/reviewing | Follow up weeks 7-16: Every 2-4 weeks | |
| procedure | Monitoring included review of adverse events, spasticity, 10 m timed walk, general health questionnaire, Barthel index, depression, sleep, tiredness, tremor, and muscle spasms | |
| Stanning aritaria | Adverse events monitored. If developed, didn't increase the dose. If intolerable, dose was reduced. | |
| Stopping criteria | Medication reduced by 1 capsule twice daily until off medication | |
| \mathbf{D} | | |
| Placebo (N = 222) | 2002 atudy: 222 | |

| Split between | 2003 study: 222 |
|-------------------|-----------------|
| study groups | 2005 study: 120 |
| Loss to follow-up | 2003 study: 6 |

Cannabis-based medicinal products: evidence reviews for spasticity DRAFT (August 2019)

Spasticity

| | 2005 study: 9 |
|-------------------------------------|---|
| % Female | 63.3% |
| Mean age (SD) | 50.9 (7.6) |
| Condition specific characteristics | Score on Ashworth scale - mean (SD) 21.4 (8.5) |
| Formulation | Placebo matched to THC or plant extract capsule |
| What the maintenance dose was | Mean (SD) dose based on bodyweight: 30 - 49 kg: 3.57 (1.24) mg 50 - 69 kg: 5.21 (1.46) mg 70 - 89 kg: 7.11 (1.89) mg >89 mg: 8.47 (2.23) mg |

1 Risk of bias

Domain 1: Bias arising from the randomization process

Risk of bias judgement for this domain

Low

Domain 2: Risk of bias due to deviations from the intended interventions (effect of assignment to intervention)

Risk of bias for this domain

Low

Domain 3. Bias due to missing outcome data

Cannabis-based medicinal products: evidence reviews for spasticity DRAFT (August 2019)

Spasticity

Risk-of-bias judgement for this domain

Low

Domain 4. Bias in measurement of the outcome

Risk-of-bias judgement for this domain

Low

Domain 5. Bias in selection of the reported result

Risk-of-bias judgement domain

Some concerns

(Ashworth scale recorded at multiple time points but only reported for end of the trial)

Overall bias and Directness

Risk of bias judgement

Some concerns

(Ashworth scale recorded at multpile time points but only reported for end of the trial)

Overall Directness

Directly applicable

1

2 Zajicek 2005

Bibliographic Reference Zajicek, J. P.; Sanders, H. P.; Wright, D. E.; Vickery, P. J.; Ingram, W. M.; Reilly, S. M.; Nunn, A. J.; Teare, L. J.; Fox, P. J.; Thompson, A. J.; Cannabinoids in multiple sclerosis (CAMS) study: safety and efficacy data for 12 months follow up; Journal of neurology, neurosurgery, and psychiatry; 2005; vol. 76 (no. 12); 1664-9

3 Study details

Cannabis-based medicinal products: evidence reviews for spasticity DRAFT (August 2019)

Spasticity

1

2

3

| Study type | Associated studies Follow-up study from Zajikec 2003 Randomised controlled trial (RCT) | | |
|----------------------|---|--|--|
| Zajicek 2012 | | | |
| | Zajicek, John Peter; Hobart, Jeremy C.; Slade, Anita; Barnes, David; Mattison, Paul G.; Group, Musec Research; Multiple sclerosis and extract of cannabis: results of the MUSEC trial; Journal of neurology, neurosurgery, and psychiatry; 2012; vol. 83 (no. 11); 1125-32 | | |
| Study details | | | |
| Study type | Randomised controlled trial (RCT) | | |
| Study location | UK | | |
| Study setting | 22 centres | | |
| Study dates | June 2006 - September 2008 | | |
| Duration of follow-u | ¹² weeks | | |
| Sources of funding | Society for Clinical Research, Berlin, Germany, and Weleda AG, Arlesheim, Switzerland | | |
| Inclusion criteria | Age 18 - 64 Diagnosis of MS According to the McDonald criteria Stable symptoms For 6 months prior to study entry Stable treatment For 30 days before study entry | | |

Cannabis-based medicinal products: evidence reviews for spasticity DRAFT (August 2019)

Spasticity

| | Taking immunomodulatory drugs that might affect spasticity | |
|--------------------|--|--|
| | Cognitive impairment | |
| | History of psychotic illness | |
| Exclusion criteria | Pregnancy | |
| | Fixed tendon contractures | |
| | Prior cannabinoid use Within 30 days of study entry | |
| Sample size | 279 | |
| Outcome measures | MS Spasticity Scale-88 score By category, not overall score S Sleep disruption category rating scale; 0 - 10 | |

1

2 Study arms

| Δ9-THC capsules (cannabis extract) (N = 144) | | |
|--|-----------------------------|--|
| Split between study groups | 144 | |
| Loss to follow-up | 34 | |
| % Female | 61.5% | |
| Mean age (SD) | 51.9 (7.7) | |
| Condition specific characteristics | Duration of MS - years (SD) | |

Cannabis-based medicinal products: evidence reviews for spasticity DRAFT (August 2019)

| | | Cannabis extract: 14.5 (9.5) |
|---|-----|---|
| Formulation | | Extract from Cannabis sativa L (extraction medium ethanol 96%) in soft gelatine capsules, standardised on cannabidiol (range 0.8–1.8 mg) and containing 2.5 mg Δ 9- THC:1.25 mg CBD as the main cannabinoid |
| How dose was titrated up | | 2 week titration phase Initial dose increased by 5 mg/day every 3 days for up to 12 days. Maximum dose 25 mg THC/da |
| What the maintenance dose was | | Maximum 25 mg per day. Range of doses: 2.5 mg - 25.0 mg (47% of participants using 25 mg at end of titration period, 25% at end of study period). Optimal dose determined by adverse events. If intolerable, reduced by one capsule until side effects resolved. After resolution, dose was escalated again. If side effects returned, dose was |
| How long the maintenance dose was sustained for | | reduced again 10 weeks |
| | | Follow up at 2, 4, 8 and 12 weeks. |
| Monitoring/reviewing procedure | | Monitoring included review of adverse events, muscle stiffness, pain, spasms, sleep disturbance, spasticity and walking ability |
| Stopping criteria | | No information provided |
| $Discobs\left(N=405\right)$ | | |
| Placebo (N = 135) | | |
| Split between study groups | 135 | |
| Loss to follow-up | 19 | |
| % Female 64.9% | | |

Cannabis-based medicinal products: evidence reviews for spasticity DRAFT (August 2019)

| Mean age (SD) | 52.0 (7.9) |
|-------------------------------------|--|
| Condition specific characteristics | Duration of MS - years (SD) 15.1 (8.4) |
| Formulation | Identical placebo capsules |
| What the maintenance dose was | Range of doses: 2.5 mg - 25.0 mg (87% of participants using 25 mg at end of titration period, 69% at end of study period). |

1 Risk of bias

Domain 1: Bias arising from the randomization process

Risk of bias judgement for this domain

Low

Domain 2: Risk of bias due to deviations from the intended interventions (effect of assignment to intervention)

Risk of bias for this domain

Low

Domain 3. Bias due to missing outcome data

Risk-of-bias judgement for this domain

High

(High percentage of participants did not complete the trial. The percentage was higher for CBD which may be a result of the intervention)

Domain 4. Bias in measurement of the outcome

Risk-of-bias judgement for this domain

Cannabis-based medicinal products: evidence reviews for spasticity DRAFT (August 2019)

Low

Domain 5. Bias in selection of the reported result

Risk-of-bias judgement domain

Low

Overall bias and Directness

Risk of bias judgement

Some concerns

(All outcomes: High percentage of participants did not complete the trial. The percentage was higher for CBD which may be a result of the intervention)

Overall Directness

Directly applicable

1

2 E.2 Cross-over RCTs

3

4 Leocani 2015

| Bibliographic | Leocani, L.; Nuara, A.; Houdayer, E.; Schiavetti, I.; Del Carro, U.; Amadio, S.; Straffi, L.; Rossi, P.; Martinelli, V.; Vila, C.; et al.; Sativex and |
|---------------|--|
| Reference | clinical-neurophysiological measures of spasticity in progressive multiple sclerosis; Journal of neurology; 2015; vol. 262 (no. 11); 2520-2527 |

5 Study details

| Study type | Cross-over randomised controlled trial |
|----------------|--|
| Study location | Italy |

Cannabis-based medicinal products: evidence reviews for spasticity DRAFT (August 2019)

Spasticity

| Study setting | Not reported |
|-----------------------|---|
| Study dates | April 2012 - June 2013 |
| Duration of follow-up | 2 weeks |
| Sources of funding | Laboratorios Almirall S.A |
| Inclusion criteria | Age >18 years Diagnosis of MS Progressive primary or secondary MS for at least 12 months Stable symptoms Relapse-free for at least 3 months prior to screening Expanded Disability Status Scale score 3.0 - 6.5 Spasticity Moderate to severe. Defined by Modified Ashworth score of at least 1+ in 1 limb Stable treatment At least 2 months prior to screening. No modifications in 6 months prior to study |
| Exclusion criteria | Spasticity from other concomitant conditions Use of botulinum toxin In 4 months prior to screening History of psychotic illness Known history of alcohol or substance abuse Known hypersensitivity to cannabinoids History of seizures History of renal or hepatic disorder |

Spasticity

| | Severe cardiovascular disorder |
|------------------------------------|---|
| | Pregnancy or lactating or unwilling to use contraception for study period |
| Sample size | 44 |
| Split between study groups | 34 completed both study arms |
| Loss to follow-up | 10 |
| % Female | 46% |
| Mean age (SD) | 48 (8) |
| Condition specific characteristics | Duration of MS - years (SD) 17.3 (8.4) Mean EDSS score 5.7 (0.9) Score on Modified Ashworth Scale 9.7 (5.4) Spasticity NRS score 7.1 (1.4) |
| Outcome measures | Change in spasticity from baseline (Ashworth) Overall and lower limb. Baseline to 4 weeks Modified Ashworth Scale responder (>20% improvement from baseline) Change in spasticity from baseline (NRS) NRS responder (20% reduction in spasticity score) Incidences of adverse events |

Spasticity

1

2 Study arms

| 34 completed both study arms | |
|---|--|
| Formulation | 2.7 mg THC / 2.5 mg CBD oromucosal spray (Sativex) |
| How dose was titrated up | 2-week titration phase. Increased initial dose by 1 spray/day until symptom relief obtained with minimum adver events |
| What the maintenance dose was | Maximum 12 sprays per day Mean (SD) sprays per day: 7 (3) |
| How long the maintenance dose was sustained for | 2 weeks |
| Monitoring/reviewing procedure | Follow up at baseline and weeks 4, 6 and 10 Monitoring included review of side effects and routine blood and urine analysis including THC level |
| Stopping criteria | Monitored for adverse events but most appeared during titration phase and were resolved after reducing the number of sprays |

34 completed both study arms

Formulation Placebo oromucosal spray

Spasticity

What the maintenance dose Mean (SD) sprays per day: 10 (3) was

1 Risk of bias

Domain 1: Bias arising from the randomisation process

Risk of bias judgement for the randomisation process

Some concerns

(No analysis of period effects and limited information on randomisation and allocation concealement)

Domain 2: Risk of bias due to deviations from intended interventions (effect of assignment to intervention)

Risk of bias judgement for deviations from intended interventions (effect of assignment to intervention)

Some concerns

(No information about blinding of participants and trial personnel)

Domain 3. Bias due to missing outcome data

Risk of bias judgement for missing outcome data

Low

Domain 4. Bias in measurement of the outcome

Risk of bias judgement for measurement of the outcome

Some concerns

(No information on whether outcome assessors were blinded to intervention)

Domain 5. Bias in selection of the reported result

Spasticity

Risk of bias judgement for selection of the reported result

Low

Overall bias and Directness

Risk of bias judgement

Some concerns

(All outcomes: No analysis of period effects and limited information on randomisation, allocation concealment and blinding)

Overall Directness

Directly applicable

1 Pooyania 2010

Bibliographic
ReferencePooyania, Sepideh; Ethans, Karen; Szturm, Tony; Casey, Alan; Perry, Daryl; A randomized, double-blinded, crossover pilot study
assessing the effect of nabilone on spasticity in persons with spinal cord injury; Archives of physical medicine and rehabilitation; 2010; vol.
91 (no. 5); 703-7

2 Study details

| Study type | Cross-over randomised controlled trial | |
|-----------------------|--|--|
| Study location | Canada | |
| Study setting | Outpatient clinic | |
| Study dates | Not reported | |
| Duration of follow-up | 4 weeks per trial (2 week washout period between trials) | |
| Sources of funding | Not reported | |

Spasticity

| Inclusion criteria | Age 18-65 Spinal cord injury Injury occurred within the previous year at level C5 (ASIA grade A–D) or below Stable neurologic level no change in ASIA neurologic level in the last 6 months Spasticity Moderate spasticity with Ashworth score ≥3 Stable treatment Spasticity medication unchanged for at least 30 days before study entry |
|-------------------------------|---|
| Exclusion criteria | Severe cardiovascular disorder History of psychotic illness Cognitive impairment Pregnancy or breastfeeding Known history of alcohol or substance abuse Prior cannabinoid use Smoked cannabis less than 30 days before study entry or unwilling not to smoke during study Fixed tendon contractures Use of botulinum toxin During 4 months before study entry |
| Sample size | 12 |
| Split between study groups | Cross-over study - all participants completed both arms |
| Loss to follow-up | 1 |

Spasticity

| % Female | 0% |
|---------------|-------|
| Mean age (SD) | 42.36 |

1

2 Study arms

Δ 9-THC capsules (N = 12)

12 participants completed both study arms

| Formulation | 0.5 mg Nabilone |
|---|---|
| How dose was titrated up | First 2 weeks: 0.5 mg nabilone once per day Final two weeks: option to increase to 0.5 mg twice per day, depending on adverse events |
| What the maintenance dose was | 0.5 mg nabilone |
| How long the maintenance dose was sustained for | 2 weeks |
| Monitoring/reviewing procedure | No information on timing of follow up Monitoring included review of side effects, vital signs and adverse events |
| Stopping criteria | Monitored for adverse events. Could return to initial dose if necessary at any time |
| Placebo (N = 12) | |

Cannabis-based medicinal products: evidence reviews for spasticity DRAFT (August 2019)

115

Spasticity

| | | 2 participants completed both study arms | |
|---|--|--|--|
| | | Formulation | Placebo capsule |
| 1 | Risk of bias | | |
| | Domain 1: Bias arising | g from the randomi | sation process |
| | Risk of bias judgemen | nt for the randomisa | ation process |
| | Some concerns | | |
| | (Period effects not inc | luded in analysis) | |
| | Domain 2: Risk of bias | s due to deviations | from intended interventions (effect of assignment to intervention) |
| | Risk of bias judgemer | nt for deviations from | m intended interventions (effect of assignment to intervention) |
| | Low | | |
| | Domain 3. Bias due to | missing outcome | data |
| | Risk of bias judgement for missing outcome data Low | | me data |
| | | | |
| | Domain 4. Bias in mea | asurement of the o | utcome |
| | Risk of bias judgement for measurement of the outcome Some concerns | | of the outcome |
| | | | |
| | (No about of blinding of | of outcome assess | ors) |
| | Domain 5. Bias in sele | ection of the reporte | ed result |
| | Risk of bias judgemen | nt for selection of th | e reported result |

Spasticity

| Low |
|---|
| Overall bias and Directness |
| Risk of bias judgement |
| Some concerns |
| (All outcomes: Period effects not included and no information on blinding of outcome assessors) |
| Overall Directness |
| Directly applicable |
| |

1 Wissel 2006

Bibliographic Reference Wissel, Jorg; Haydn, Tanja; Muller, Jorg; Brenneis, Christian; Berger, Thomas; Poewe, Werner; Schelosky, Ludwig D.; Low dose treatment with the synthetic cannabinoid Nabilone significantly reduces spasticity-related pain : a double-blind placebo-controlled cross-over trial; Journal of neurology; 2006; vol. 253 (no. 10); 1337-41

2 Study details

| Study type | Cross-over randomised controlled trial | |
|-----------------------|---|--|
| Study location | Austria, Germany, Switzerland | |
| Study setting | Not reported | |
| Study dates | Not reported | |
| Duration of follow-up | 4 weeks per treatment (1 week washout period) | |
| Sources of funding | Not reported | |
| Inclusion criteria | Chronic upper motor neuron syndrome | |

Spasticity

1

2

| | Spasticity Disabling spasticity-related pain | |
|-------------------------------|--|--|
| | Current therapy failed to provide adequate relief | |
| | Passive stretch of the spastic muscles had to result in increased pain perception in the stimulated muscles | |
| Sample size | 13 | |
| Split between study groups | Cross-over trial (all 13 patients completed both trials) | |
| Loss to follow-up | None reported | |
| % Female | 69.2% | |
| Mean age (SD) | 44.8 (14.3) | |
| | 11-point box test (pain rating) | |
| | Change in spasticity from baseline (Ashworth) | |
| Outcome measures | Barthel Index | |
| | A change from baseline on a numerical rating scale (NRS) of mean intensity of global neuropathic pain, where 0 = "No Pain" and 10 = "Worst Possible Pain". | |
| | | |
| Study arms | | |
| | Δ9-THC capsules (N = 13) | |
| | Cross-over trial: all participants completed both trial arms | |

Spasticity

| | Change in spasticity from baseline (Ashworth) |
|--|--|
| Outcome measures | Barthel Index |
| | 11-point box test (pain rating) |
| Formulation | Nabilone capsules |
| | 1 week titration phase |
| How dose was titrated up | Week 1: 0.5 mg per day |
| | Week 3: 1 mg per day |
| What the maintenance dose was | 1 mg per day |
| How long the maintenance dose was sustained for | 3 weeks |
| Monitoring/reviewing procedure | No information on timing of clinic visits Monitoring included review of spasticity, motor performance, Barthel Index, other medication usage, adverse events |
| Stopping criteria | No information provided |
| Placebo (N = 13) | |
| Cross-over trial: all participants completed both trial arms | |
| Formulation Identical placebo capsules | |

Spasticity

Risk of bias 1 Domain 1: Bias arising from the randomisation process Risk of bias judgement for the randomisation process High (No information provided on randomisation, blinding nor baseline characteristics.) Domain 2: Risk of bias due to deviations from intended interventions (effect of assignment to intervention) Risk of bias judgement for deviations from intended interventions (effect of assignment to intervention) Some concerns Domain 3. Bias due to missing outcome data Risk of bias judgement for missing outcome data Low Domain 4. Bias in measurement of the outcome Risk of bias judgement for measurement of the outcome Some concerns Domain 5. Bias in selection of the reported result Risk of bias judgement for selection of the reported result Low **Overall bias and Directness** Risk of bias judgement High

Spasticity

(No information provided on randomisation, blinding nor baseline characteristics.)

Overall Directness

Directly applicable

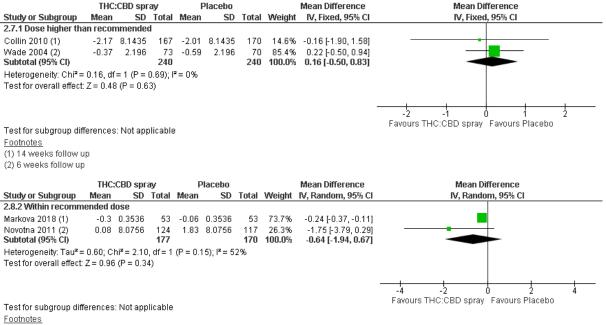
1

Appendix F – Forest plots

Multiple sclerosis

THC: CBD oromucosal spray versus placebo

Spasticity: Modified Ashworth Scale - change from baseline



(1) 12 weeks follow up. LSM; Enriched enrolment study design

(2) 12 weeks follow up; Enriched enrolment study design

Pooled estimates

| | THC | :CBD spra | ay | F | Placebo | | | Mean Difference | Mean Difference |
|-----------------------------------|------------|---------------------------|----------|--------------------|-------------------|--------|--------|----------------------|---------------------------------------|
| Study or Subgroup | Mean | SD | Total | Mean | SD | Total | Weight | IV, Fixed, 95% Cl | IV, Fixed, 95% CI |
| 2.6.1 Dose higher th | an recor | nmended | | | | | | | |
| Collin 2010 (1) | -2.17 | 8.1435 | 167 | -2.01 | 8.1435 | 170 | 0.6% | -0.16 [-1.90, 1.58] | |
| Wade 2004 (2) | -0.37 | 2.196 | 73 | -0.59 | 2.196 | 70 | 3.3% | 0.22 [-0.50, 0.94] | |
| Subtotal (95% CI) | | | 240 | | | 240 | 3.9% | 0.16 [-0.50, 0.83] | |
| Heterogeneity: Chi ² = | : 0.16, df | = 1 (P = 0 |).69); P | ²=0% | | | | | |
| Test for overall effect | : Z = 0.48 | 3 (P = 0.63 | 3) | | | | | | |
| 2.6.2 Within recomn | nended a | lose | | | | | | | |
| Markova 2018 (3) | -0.3 | 0.3536 | 53 | -0.06 | 0.3536 | 53 | 95.7% | -0.24 [-0.37, -0.11] | |
| Novotna 2011 (4) | 0.08 | 8.0756 | 124 | 1.83 | 8.0756 | 117 | 0.4% | -1.75 [-3.79, 0.29] | |
| Subtotal (95% CI) | | | 177 | | | 170 | 96.1% | -0.25 [-0.38, -0.11] | • |
| Heterogeneity: Chi ² = | : 2.10, df | = 1 (P = 0 | 0.15); P | ²= 52% | | | | | |
| Test for overall effect | : Z = 3.60 |) (P = 0.0) | 003) | | | | | | |
| Total (95% CI) | | | 417 | | | 410 | 100.0% | -0.23 [-0.36, -0.10] | • |
| Heterogeneity: Chi ² = | : 3.66, df | = 3 (P = 0 | 0.30); P | ² = 18% | | | | | |
| Test for overall effect | : Z = 3.43 | 3 (P = 0.0) | 006) | | | | | | -4 -2 U 2 4 |
| Test for subgroup dif | ferences | : Chi ² = 1 | .41. df | = 1 (P = | : 0.24), P | = 29.0 | % | | Favours THC:CBD spray Favours Placebo |
| Footnotes | | | | | | | | | |
| (1) 14 weeks follow (| ar | | | | | | | | |
| (2) 6 weeks follow up | | | | | | | | | |
| (2) 10 weeks fellow | | Enviched | onvolu | a a net a tu | du de eier | | | | |

(3) 12 weeks follow up. LSM; Enriched enrolment study design

(4) 12 weeks follow up; Enriched enrolment study design

Spasticity: Numerical rating Scale- change from baseline

| | THC: | CBD spra | av | F | lacebo | | | Mean Difference | Mean Difference |
|--|------------|------------|-----------|-----------|------------|-----------|-----------------|--|--------------------|
| Study or Subgroup | Mean | SD | Total | Mean | SD | Total | Weight | IV, Random, 95% Cl | IV, Random, 95% Cl |
| 2.10.1 Dose higher t | han reco | mmende | d | | | | | | |
| Collin 2007 (1) | -1.18 | 1.596 | 120 | -0.63 | 1.596 | 64 | 38.7% | -0.55 [-1.03, -0.07] | |
| Collin 2010 (2) | -1.05 | 1.7142 | 167 | -0.82 | 1.7142 | 170 | 41.7% | -0.23 [-0.60, 0.14] | |
| Wade 2004 (3) Subtotal (95% Cl) | -3.12 | 1.9731 | 19 306 | -0.84 | 1.9731 | 18 252 | 19.6% 100.0% | -2.28 [-3.55, -1.01] - 0.76 [-1.50, -0.01] | |
| | - 0.21.04 | i≅ – 0.60 | | /P – 0 0 | 00\-18 - 1 | | 100.070 | -0.00[-1.00, -0.01] | |
| Heterogeneity: Tau ² : Test for overall effect | | | | (F = 0.0 | 09), I= - | 0.0 | | | |
| restion overall ellect | . 2 - 2.00 | (== 0.05 | " | | | | | | |
| 2.10.2 Within recom | mended | dose | | | | | | | |
| Langford 2013 (4) | -1.19 | 2.1375 | 167 | -1.09 | 2.1375 | 172 | 31.8% | -0.10 [-0.56, 0.36] | — — — |
| Leocani 2015 (5) | -0.258 | 3.14 | 34 | 0.115 | 3.63 | 34 | 13.0% | -0.37 [-1.99, 1.24] | |
| Markova 2018 (6) | -3.5 | 2.4169 | 53 | -1.6 | 2.4169 | 53 | 23.0% | -1.90 [-2.82, -0.98] | |
| Novotna 2011 (7) | -0.19 | 1.7048 | 124 | 0.64 | 1.7048 | 117 | 32.2% | -0.83 [-1.26, -0.40] | |
| Subtotal (95% CI) | | | 378 | | | 376 | 100.0% | -0.78 [-1.51, -0.06] | \bullet |
| Heterogeneity: Tau² : | = 0.38; Cł | ni² = 13.4 | 5, df = 3 | 3 (P = 0. | 004); I² = | 78% | | | |
| Test for overall effect | : Z = 2.12 | (P = 0.03 | 3) | | | | | | |
| | | | | | | | | | |
| | | | | | | | | | -2 -1 0 1 2 |

Favours THC:CBD spray Favours Placebo

Test for subgroup differences: Chi² = 0.00, df = 1 (P = 0.96), l² = 0% Footnotes

(1) 6 weeks follow up (2) 14 weeks follow up (3) 6 weeks follow up. VAS converted to NRS

(4) 14 weeks follow up

(5) 4 weeks follow up

(6) 12 weeks follow up; Enriched enrolment study design

(7) 12 weeks follow up; Enriched enrolment study design

Pooled estimates

| | THC:CBD spray Placebo | | | | | | Mean Difference | Mean Difference | | |
|-----------------------------------|---|------------------------|-----------|-----------|-------------------------|-------|-----------------|----------------------|---------------------------------------|--|
| Study or Subgroup | Mean | SD | Total | Mean | SD | Total | Weight | IV, Random, 95% Cl | IV, Random, 95% Cl | |
| 2.10.1 Dose higher t | han reco | mmende | d | | | | | | | |
| Collin 2007 (1) | -1.18 | 1.596 | 120 | -0.63 | 1.596 | 64 | 17.8% | -0.55 [-1.03, -0.07] | | |
| Collin 2010 (2) | -1.05 | 1.7142 | 167 | -0.82 | 1.7142 | 170 | 19.5% | -0.23 [-0.60, 0.14] | | |
| Wade 2004 (3) | -3.12 | 1.9731 | 19 | -0.84 | 1.9731 | 18 | 8.2% | -2.28 [-3.55, -1.01] | | |
| Subtotal (95% CI) | | | 306 | | | 252 | 45.5% | -0.76 [-1.50, -0.01] | \bullet | |
| Heterogeneity: Tau ² = | = 0.31; Cł | ni² = 9.50 | df = 2 | (P = 0.0 | 09); I 2 = 7 | 79% | | | | |
| Test for overall effect | Z = 2.00 | (P = 0.05 | 5) | | | | | | | |
| 2.10.2 Within recom | mended | dose | | | | | | | | |
| Langford 2013 (4) | -1.19 | 2.1375 | 167 | -1.09 | 2.1375 | 172 | 18.3% | -0.10 [-0.56, 0.36] | _ _ | |
| Leocani 2015 (5) | -0.258 | 3.14 | 34 | 0.115 | 3.63 | 34 | 5.9% | -0.37 [-1.99, 1.24] | | |
| Markova 2018 (6) | -3.5 | 2.4169 | 53 | -1.6 | 2.4169 | 53 | 11.7% | -1.90 [-2.82, -0.98] | | |
| Novotna 2011 (7) | -0.19 | 1.7048 | 124 | 0.64 | 1.7048 | 117 | 18.6% | -0.83 [-1.26, -0.40] | | |
| Subtotal (95% CI) | | | 378 | | | 376 | 54.5% | -0.78 [-1.51, -0.06] | - | |
| Heterogeneity: Tau ² = | = 0.38; Cł | ni² = 13.4 | 5, df = 3 | 3 (P = 0. | .004); I ^z = | 78% | | | | |
| Test for overall effect | Z = 2.12 | (P = 0.03 | 3) | | | | | | | |
| Total (95% CI) | | | 684 | | | 628 | 100.0% | -0.75 [-1.20, -0.29] | • | |
| Heterogeneity: Tau ² = | = 0.24; Cł | ni ^z = 23.7 | | | | | | | | |
| Test for overall effect | -2 -1 0 1 2 Foreuro THC:CPD oprov. Foreuro Placeba | | | | | | | | | |
| Test for subgroup dif | | | · · | = 1 (P = | 0.96), i ² = | = 0% | | | Favours THC:CBD spray Favours Placebo | |
| Footpotos | | | | | | | | | | |

Footnotes

(1) 6 weeks follow up

(2) 14 weeks follow up(3) 6 weeks follow up. VAS converted to NRS

(4) 14 weeks follow up

(5) 4 weeks follow up

(6) 12 weeks follow up; Enriched enrolment study design
 (7) 12 weeks follow up; Enriched enrolment study design

Spasticity: Numerical rating scale responder (>30% improvement in spasticity)

| | Place | bo | THC:CBD | spray | | Risk Ratio | Risk Ratio |
|-----------------------------------|------------|----------|---------------------|-------|--------|--------------------|---------------------------------------|
| Study or Subgroup | Events | Total | Events | Total | Weight | M-H, Fixed, 95% Cl | M-H, Fixed, 95% Cl |
| 2.14.1 Dose higher th | nan recon | nmend | ed | | | | |
| Collin 2007 (1) | 14 | 64 | 48 | 120 | 39.4% | 0.55 [0.33, 0.91] | _ |
| Collin 2010 (2) | 42 | 170 | 51 | 167 | 60.6% | 0.81 [0.57, 1.15] | |
| Subtotal (95% CI) | | 234 | | 287 | 100.0% | 0.71 [0.53, 0.94] | - |
| Total events | 56 | | 99 | | | | |
| Heterogeneity: Chi ² = | 1.54, df= | 1 (P = | 0.21); P = 3 | 85% | | | |
| Test for overall effect: | Z = 2.38 (| (P = 0.0 |)2) | | | | |
| | | | | | | | |
| | | | | | | | 0.5 0.7 1 1.5 2 |
| | | | | | | | Favours THC:CBD spray Favours Placebo |
| Test for subgroup diff | ferences: | Not ap | plicable | | | | |
| <u>Footnotes</u> | | | | | | | |
| (1) 6 weeks follow up | | | | | | | |

(2) 14 weeks follow up

| | Placel | 00 | THC:CBD : | spray | | Risk Ratio | Risk Ratio |
|-----------------------------------|------------|---------------------|----------------|----------|----------------|---------------------|---------------------|
| Study or Subgroup | Events | Total | Events | Total | Weight | M-H, Random, 95% Cl | M-H, Random, 95% Cl |
| 2.15.2 Within recom | nended d | ose | | | | | |
| Markova 2018 (1) | 17 | 53 | 41 | 53 | 43.6% | 0.41 [0.27, 0.63] | _ |
| Novotna 2011 (2) | 60 | 117 | 92 | 124 | 56.4% | 0.69 [0.56, 0.85] | |
| Subtotal (95% CI) | | 170 | | 177 | 100.0 % | 0.55 [0.33, 0.92] | |
| Total events | 77 | | 133 | | | | |
| Heterogeneity: Tau ² = | 0.11; Chi | ² = 4.73 | 7, df = 1 (P = | = 0.03); | l² = 79% | | |
| Test for overall effect: | Z = 2.30 (| P = 0.0 | 12) | | | | |
| | | | | | | | |
| | | | | | | | |

Favours THC:CBD spray Favours Placebo

Test for subgroup differences: Not applicable <u>Footnotes</u> (1) 12 weeks follow up; Enriched enrolment study design (2) 12 weeks follow up; Enriched enrolment study design

Pooled estimates

| | Placek | 10 | THC:CBD s | ะทรสม | | Risk Ratio | Risk Ratio |
|-----------------------------------|--------------------------|--------------------|----------------|----------|-------------|---------------------|---------------------------------------|
| Study or Subgroup | Events | | Events | • • | Weight | M-H, Random, 95% Cl | M-H, Random, 95% Cl |
| 2.13.1 Dose higher th | | | | | | | |
| Collin 2007 (1) | 14 | 64 | 48 | 120 | 16.8% | 0.55 [0.33, 0.91] | _ |
| Collin 2010 (2) | 42 | 170 | 51 | 167 | 25.6% | 0.81 [0.57, 1.15] | |
| Subtotal (95% CI) | . – | 234 | | 287 | 42.4% | 0.70 [0.48, 1.01] | ◆ |
| Total events | 56 | | 99 | | | | |
| Heterogeneity: Tau ² = | 0.03; Chi ^a | ² =1.5- | 4, df = 1 (P = | = 0.21); | I² = 35% | | |
| Test for overall effect: | Z = 1.89 (I | P = 0.0 | 16) | | | | |
| | | | | | | | |
| 2.13.2 Within recom | mended d | ose | | | | | |
| Markova 2018 (3) | 17 | 53 | 41 | 53 | 21.4% | 0.41 [0.27, 0.63] | - - |
| Novotna 2011 (4) | 60 | 117 | 92 | 124 | | 0.69 [0.56, 0.85] | - |
| Subtotal (95% CI) | | 170 | | 177 | 57.6% | 0.55 [0.33, 0.92] | \bullet |
| Total events | 77 | | 133 | | | | |
| Heterogeneity: Tau ² = | : 0.11; Chi ^a | ² = 4.7 | 7, df = 1 (P = | = 0.03); | l² = 79% | | |
| Test for overall effect: | Z = 2.30 (I | P = 0.0 | 12) | | | | |
| Total (05% CI) | | 404 | | 464 | 100.0% | 0.6210.40.0.041 | |
| Total (95% CI) | | 404 | | 404 | 100.0% | 0.62 [0.48, 0.81] | - |
| Total events | 133 | | 232 | | | | |
| Heterogeneity: Tau² = | | | | = 0.08); | I² = 56% | | 0.05 0.2 1 5 20 |
| Test for overall effect: | | | · · | | | | Favours THC:CBD spray Favours Placebo |
| Test for subgroup diff | ferences: (| Chi r = I | 0.52, df = 1 | (P = 0.4 | 7), I² = 09 | 6 | |
| Footnotes | | | | | | | |

(1) 6 weeks follow up

(2) 14 weeks follow up

(3) 12 weeks follow up; Enriched enrolment study design

(4) 12 weeks follow up; Enriched enrolment study design

Total adverse events

| | THC:CBD 9 | • • | Place | | | Risk Ratio | Risk Ratio | |
|--------------------------------------|--------------------------|-------------------|---------|-------------------|--------------------------|--|---------------------|---|
| Study or Subgroup | Events | Total | Events | Total | Weight | M-H, Random, 95% Cl | M-H, Random, 95% Cl | |
| 2.1.1 Dose higher tha | n recomme | ended | | | | | | |
| Collin 2010 (1) Subtotal (95% Cl) | 156 | 167 167 | 132 | 170 170 | 100.0% 100.0 % | 1.20 [1.10, 1.32] 1.20 [1.10, 1.32] | | |
| Total events | 156 | | 132 | | | | | |
| Heterogeneity: Not ap | • | | | | | | | |
| Test for overall effect: | Z= 4.02 (P | < 0.000 | 1) | | | | | |
| 2.1.2 Within recomm | ended dose | 9 | | | | | | |
| Leocani 2015 (2) | 14 | 34 | 6 | 34 | 36.3% | 2.33 [1.02, 5.35] | | — |
| Novotna 2011 (3) | 66 | 124 | 57 | 117 | 63.7% | 1.09 [0.85, 1.40] | _ | |
| Subtotal (95% CI) | | 158 | | 151 | 100.0% | 1.44 [0.70, 2.98] | | |
| Total events | 80 | | 63 | | | | | |
| Heterogeneity: Tau ² = | 0.20; Chi ² = | = 3.04, d | f=1 (P= | 0.08); | I²=67% | | | |
| Test for overall effect: | • | | | | | | | |
| | | | | | | | | |
| | | | | | | | | |

Favours THC:CBD spray Favours Placebo

Test for subgroup differences: Chi² = 0.23, df = 1 (P = 0.63), l² = 0% <u>Footnotes</u>

(1) 14 weeks follow up

(2) 4 weeks follow up

(3) 12 weeks follow up; Enriched enrolment study design

Pooled estimates

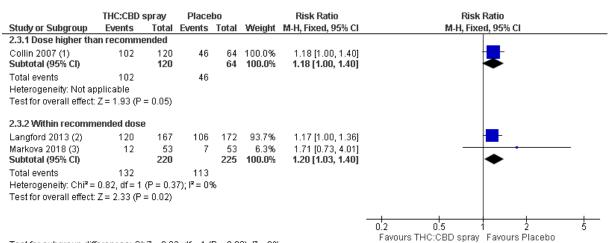
| | THC:CBD s | spray | Place | bo | | Risk Ratio | Risk Ratio |
|---------------------------------------|--------------|-------------------|-------------------------------|-------------------|-------------------------|---|--|
| Study or Subgroup | Events | Total | Events | Total | Weight | M-H, Fixed, 95% Cl | M-H, Fixed, 95% Cl |
| 2.1.1 Dose higher tha | n recomme | ended | | | | | |
| Collin 2010 (1) Subtotal (95% Cl) | 156 | 167 167 | 132 | 170 170 | 66.9% 66.9 % | 1.20 [1.10, 1.32] 1.20 [1.10, 1.32] | |
| Total events | 156 | | 132 | | | | |
| Heterogeneity: Not ap | plicable | | | | | | |
| Test for overall effect: | Z=4.02 (P | < 0.000 | 1) | | | | |
| 2.1.2 Within recomm | ended dose | 9 | | | | | |
| Leocani 2015 (2) | 14 | 34 | 6 | 34 | 3.1% | 2.33 [1.02, 5.35] | · · · · · · · · · · · · · · · · · · · |
| Novotna 2011 (3) Subtotal (95% Cl) | 66 | 124 158 | 57 | 117 151 | 30.0% 33.1 % | 1.09 [0.85, 1.40] 1.21 [0.95, 1.53] | |
| Total events | 80 | | 63 | | | | - |
| Heterogeneity: Chi ² = | 3.04, df = 1 | (P = 0.0 | 8); I² = 67 | 7% | | | |
| Test for overall effect: | Z=1.54 (P | = 0.12) | | | | | |
| Total (95% Cl) | | 325 | | 321 | 100.0% | 1.20 [1.09, 1.33] | ◆ |
| Total events | 236 | | 195 | | | | |
| Heterogeneity: Chi ² = | 3.03, df = 2 | (P = 0.2 | 2); I² = 34 | 4% | | | 0.2 0.5 1 2 5 |
| Test for overall effect: | Z = 3.66 (P | = 0.000 | 3) | | | | U.2 U.5 1 2 5 Favours THC:CBD spray Favours Placebo |
| Test for subgroup diff | erences: Ch | ni² = 0.01 | D, df = 1 (| P = 0.9 | 8), I ² = 09 | 6 | Tavouis The.cod spray Favouis Flatebo |
| Footnotes | | | | | | | |

(1) 14 weeks follow up

(2) 4 weeks follow up

(3) 12 weeks follow up; Enriched enrolment study design

Treatment-related adverse events



Test for subgroup differences: Chi² = 0.02, df = 1 (P = 0.90), $I^2 = 0\%$ Footnotes

(1) 6 weeks follow up

(2) Phase B. 14 weeks follow up

(3) 12 weeks follow up; Enriched enrolment study design

Pooled estimates

| | THC:CBD s | spray | Place | bo | | Risk Ratio | Risk Ratio |
|-----------------------------------|--------------|------------------|--------------------------------|---------|-------------|--------------------|---------------------------------------|
| Study or Subgroup | Events | Total | Events | Total | Weight | M-H, Fixed, 95% Cl | M-H, Fixed, 95% Cl |
| 2.3.1 Dose higher that | an recomme | ended | | | | | |
| Collin 2007 (1) | 102 | 120 | 46 | 64 | 35.0% | 1.18 [1.00, 1.40] | |
| Subtotal (95% CI) | | 120 | | 64 | 35.0% | 1.18 [1.00, 1.40] | ◆ |
| Total events | 102 | | 46 | | | | |
| Heterogeneity: Not ap | plicable | | | | | | |
| Test for overall effect: | Z=1.93 (P | = 0.05) | | | | | |
| 2.3.2 Within recomm | ended dose | 9 | | | | | |
| Langford 2013 (2) | 120 | 167 | 106 | 172 | 60.9% | 1.17 [1.00, 1.36] | - - - |
| Markova 2018 (3) | 12 | 53 | 7 | 53 | 4.1% | 1.71 [0.73, 4.01] | |
| Subtotal (95% CI) | | 220 | | 225 | 65.0% | 1.20 [1.03, 1.40] | ◆ |
| Total events | 132 | | 113 | | | | |
| Heterogeneity: Chi ² = | 0.82, df = 1 | (P = 0.3) | 7); I² = 0 9 | ж | | | |
| Test for overall effect: | Z = 2.33 (P | = 0.02) | | | | | |
| Total (95% CI) | | 340 | | 289 | 100.0% | 1.19 [1.06, 1.34] | ◆ |
| Total events | 234 | | 159 | | | | |
| Heterogeneity: Chi ² = | 0.80, df = 2 | (P = 0.6 | 7); I ² = 09 | Хо | | | |
| Test for overall effect: | Z = 2.99 (P | = 0.003) |) | | | | Favours THC:CBD spray Favours Placebo |
| Test for subgroup diff | ferences: Ch | ni = 0.00 | 2, df = 1 (| P = 0.9 | 0), l² = 09 | 6 | |
| <u>Footnotes</u> | | | | | | | |
| | | | | | | | |

(1) 6 weeks follow up

(2) Phase B. 14 weeks follow up

(3) 12 weeks follow up; Enriched enrolment study design

Total serious adverse events

| | THC:CBD s | pray | Place | bo | | Risk Ratio | Risk Ratio |
|---------------------------------------|---------------|-------------------|-------------|----------|--------------------------|---|---------------------------------------|
| Study or Subgroup | Events | Total | Events | Total | Weight | M-H, Fixed, 95% Cl | M-H, Fixed, 95% Cl |
| 2.4.1 Dose higher that | n recomme | nded | | | | | |
| Collin 2007 (1) Subtotal (95% Cl) | 4 | 120 120 | 3 | 64 64 | 100.0% 100.0 % | 0.71 [0.16, 3.08] 0.71 [0.16, 3.08] | |
| Total events | 4 | | 3 | | | | |
| Heterogeneity: Not app | plicable | | | | | | |
| Test for overall effect: 2 | Z = 0.46 (P = | = 0.65) | | | | | |
| 2.4.2 Within recomme | ended dose | | | | | | |
| Markova 2018 (2) Subtotal (95% Cl) | 1 | 53 53 | 1 | 53 53 | 100.0% 100.0 % | 1.00 (0.06, 15.57) 1.00 (0.06, 15.57) | |
| Total events | 1 | | 1 | | | | |
| Heterogeneity: Not app | plicable | | | | | | |
| Test for overall effect: 2 | Z = 0.00 (P = | = 1.00) | | | | | |
| | | | | | | | _ + _ + _ + _ + _ + |
| | | | | | | | 0.05 0.2 1 5 20 |
| Test for subgroup diffe | erences: Ch | i² = 0.09 | 5, df = 1 (| P = 0.8 | 3), I² = 0% | | Favours THC:CBD spray Favours Placebo |

Test for subgroup differences: $Chi^{2} = 0.05$, df = 1 (P = 0.83), $i^{2} = 0\%$ <u>Footnotes</u> (1) 6 weeks follow up

(2) 12 weeks follow up; Enriched enrolment study design

Pooled estimates

| | THC:CBD 9 | spray | Place | bo | | Risk Ratio | Risk Ratio |
|---------------------------------------|--------------|-------------------|-------------------------------|----------|-------------------------|---|---------------------------------------|
| Study or Subgroup | Events | Total | Events | Total | Weight | M-H, Fixed, 95% Cl | M-H, Fixed, 95% Cl |
| 2.2.1 Dose higher that | an recomme | ended | | | | · · | |
| Collin 2007 (1) Subtotal (95% CI) | 4 | 120 120 | 3 | 64 64 | 79.6% 79.6 % | 0.71 [0.16, 3.08] 0.71 [0.16, 3.08] | |
| Total events | 4 | | 3 | | | | |
| Heterogeneity: Not ap | plicable | | | | | | |
| Test for overall effect: | Z=0.46 (P | = 0.65) | | | | | |
| 2.2.2 Within recomm | ended dose | 9 | | | | | |
| Markova 2018 (2) Subtotal (95% CI) | 1 | 53 53 | 1 | 53 53 | 20.4% 20.4 % | 1.00 (0.06, 15.57) 1.00 (0.06, 15.57) | |
| Total events | 1 | 55 | 1 | 33 | 20.470 | 1.00 [0.00, 15.57] | |
| Heterogeneity: Not ap | nlicahla | | | | | | |
| Test for overall effect: | | = 1.00) | | | | | |
| | | | | | | | |
| Total (95% Cl) | | 173 | | 117 | 100.0% | 0.77 [0.21, 2.80] | |
| Total events | 5 | | 4 | | | | |
| Heterogeneity: Chi ² = | 0.05, df = 1 | (P = 0.8 | 3); I² = 09 | ж | | | |
| Test for overall effect: | Z = 0.40 (P | = 0.69) | | | | | Favours THC:CBD spray Favours Placebo |
| Test for subgroup dif | ferences: Ch | ni = 0.0: | 5, df = 1 (| P = 0.8 | 3), I ^z = 0% | | |
| <u>Footnotes</u> | | | | | | | |
| (1) 6 weeks follow up | | | | | | | |
| (0) (0) (0) | | | | | | | |

(2) 12 weeks follow up; Enriched enrolment study design

Withdrawal due to adverse events

(4) 14 weeks follow up
 (5) 12 weeks follow up; Enriched enrolment study design

| | THC:CBD : | spray | Place | bo | | Risk Ratio | Risk Ratio |
|-----------------------------------|----------------|------------|--------------------------|----------|-------------------------|----------------------|--|
| Study or Subgroup | Events | Total | Events | Total | Weight | M-H, Fixed, 95% Cl | M-H, Fixed, 95% Cl |
| 2.7.1 Dose higher th | an recomm | ended | | | | | |
| Collin 2007 (1) | 6 | 120 | 2 | 64 | 12.2% | 1.60 [0.33, 7.70] | |
| Collin 2010 (2) | 9 | 167 | 5 | 170 | 23.1% | 1.83 [0.63, 5.35] | |
| Wade 2004 (3) | 3 | 80 | 1 | 80 | 4.7% | 3.00 [0.32, 28.23] | |
| Subtotal (95% Cl) | | 367 | | 314 | 40.0% | 1.90 [0.84, 4.31] | ← |
| Total events | 18 | | 8 | | | | |
| Heterogeneity: Chi ² : | = 0.21, df = 2 | (P = 0.9) | 90); I ^z = 01 | % | | | |
| Test for overall effect | t: Z = 1.53 (P | = 0.13) | | | | | |
| 2.7.2 Within recomr | nended dose | е | | | | | |
| Langford 2013 (4) | 15 | 167 | 12 | 172 | 55.2% | 1.29 [0.62, 2.67] | |
| Leocani 2015 | 2 | 36 | 0 | 34 | 2.4% | 4.73 [0.24, 95.09] | |
| Novotna 2011 (5) | 8 | 124 | 0 | 117 | 2.4% | 16.05 [0.94, 274.96] | |
| Subtotal (95% Cl) | | 327 | | 323 | 60.0% | 2.02 [1.05, 3.87] | ◆ |
| Total events | 25 | | 12 | | | | |
| Heterogeneity: Chi ² : | = 3.81, df = 2 | (P = 0.1 | 5); I² = 48 | 8% | | | |
| Test for overall effect | t: Z = 2.11 (P | = 0.03) | | | | | |
| Total (95% Cl) | | 694 | | 637 | 100.0% | 1.97 [1.18, 3.28] | • |
| Total events | 43 | | 20 | | | | |
| Heterogeneity: Chi ² : | = 3.95, df = 5 | (P = 0.5 | 56); I 2 = 01 | % | | | 0.005 0.1 1 10 20 |
| Test for overall effect | t: Z = 2.60 (P | = 0.009 |) | | | | Favours THC:CBD spray Favours Placebo |
| Test for subgroup di | fferences: Cl | hi² = 0.01 | 1, df = 1 (| (P = 0.9 | 1), I ² = 09 | 6 | Tavouis ITIC.CDD spiay Tavouis Flacebo |
| <u>Footnotes</u> | | | | | | | |
| (1) 6 weeks follow u | р | | | | | | |
| (2) 14 weeks follow | up | | | | | | |
| (3) 6 weeks follow u | р | | | | | | |
| | | | | | | | |

Pooled estimates

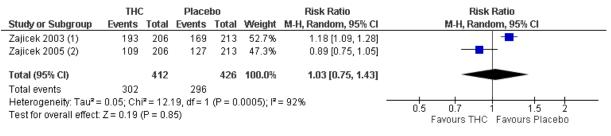
| | THC:CBD | spray | Place | bo | | Risk Ratio | Risk Ratio |
|-----------------------------------|---------------|------------|-------------------------|---------|-------------|--------------------|---------------------------------------|
| Study or Subgroup | Events | Total | Events | Total | Weight | M-H, Fixed, 95% Cl | M-H, Fixed, 95% Cl |
| 2.5.1 Dose higher the | an recomme | ended | | | | | |
| Collin 2007 (1) | 6 | 120 | 2 | 64 | 12.2% | 1.60 [0.33, 7.70] | |
| Collin 2010 (2) | 9 | 167 | 5 | 170 | 23.1% | 1.83 [0.63, 5.35] | |
| Wade 2004 (3) | 3 | 80 | 1 | 80 | 4.7% | 3.00 [0.32, 28.23] | |
| Subtotal (95% CI) | | 367 | | 314 | 40.0% | 1.90 [0.84, 4.31] | |
| Total events | 18 | | 8 | | | | |
| Heterogeneity: Chi ² = | • | • | 0); I ² = 0% | % | | | |
| Test for overall effect | : Z = 1.53 (P | = 0.13) | | | | | |
| 2.5.2 Within recomm | nended dose | 9 | | | | | |
| Langford 2013 (4) | 15 | 167 | 12 | 172 | 55.2% | 1.29 [0.62, 2.67] | - - |
| Leocani 2015 | 2 | 36 | 0 | 34 | 2.4% | 4.73 [0.24, 95.09] | |
| Novotna 2011 (5) | 8 | 124 | 0 | 117 | 2.4% | | |
| Subtotal (95% CI) | | 327 | | 323 | 60.0% | 2.02 [1.05, 3.87] | ◆ |
| Total events | 25 | | 12 | | | | |
| Heterogeneity: Chi ² = | • | • | 5); I ² = 48 | 3% | | | |
| Test for overall effect | : Z = 2.11 (P | = 0.03) | | | | | |
| Total (95% CI) | | 694 | | 637 | 100.0% | 1.97 [1.18, 3.28] | ◆ |
| Total events | 43 | | 20 | | | | |
| Heterogeneity: Chi ² = | 3.95, df = 5 | (P = 0.5 | 6); I 2 = 0% | Хо | | | |
| Test for overall effect | | | | | | | Favours THC:CBD spray Favours Placebo |
| Test for subgroup dif | ferences: Cł | ni² = 0.01 | 1, df = 1 (l | P = 0.9 | 1), I² = 0% | 6 | |
| <u>Footnotes</u> | | | | | | | |
| (1) 6 weeks follow up | | | | | | | |
| (2) 14 weeks follow u | | | | | | | |
| (3) 6 weeks follow up | | | | | | | |
| (4) 14 weeks follow u | | | | | | | |
| (5) 12 weeks follow u | ip; Enriched | enrolme | ent study | desigr | I | | |

THC capsules (synthetic THC)

Spasticity: Ashworth Scale – change from baseline (total score)

| | THC Placebo | | | | Mean Difference | Mean Difference | | | |
|-----------------------------------|-------------|----------|---------|------------------------|-----------------|-----------------|--------|----------------------|--|
| Study or Subgroup | Mean | SD | Total | Mean | SD | Total | Weight | IV, Fixed, 95% Cl | IV, Fixed, 95% Cl |
| Zajicek 2003 (1) | -1.86 | 7.95 | 206 | -0.92 | 6.65 | 213 | 60.3% | -0.94 [-2.35, 0.47] | |
| Zajicek 2005 (2) | -1.82 | 8.12 | 154 | 0.23 | 7.87 | 176 | 39.7% | -2.05 [-3.78, -0.32] | |
| Total (95% CI) | | | 360 | | | 389 | 100.0% | -1.38 [-2.47, -0.29] | |
| Heterogeneity: Chi ² = | 0.95, df | = 1 (P | = 0.33) |); I ^z = 09 | 6 | | | | |
| Test for overall effect: | Z = 2.48 |) (P = (|).01) | | | | | | -4 -2 U 2 4 Favours THC Favours Placebo |
| <u>Footnotes</u> | | | | | | | | | |
| (1) 8 weeks follow up | | | | | | | | | |
| (2) 52 weeks follow-u | р | | | | | | | | |

Total adverse events



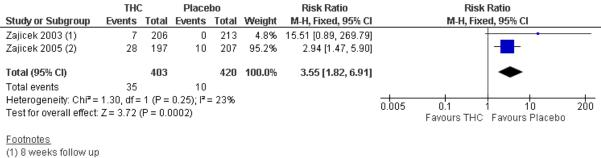
<u>Footnotes</u>

(1) 8 weeks follow up(2) 52 weeks follow up

Total serious adverse events

| | THC Placebo | | | | | Risk Ratio | Risk Ratio |
|-----------------------------------|------------------------------------|----------|-------------------------|--------|--------------------|--------------------|--|
| Study or Subgroup | Subgroup Events Total Events Total | | Total | Weight | M-H, Fixed, 95% Cl | M-H, Fixed, 95% Cl | |
| Ball 2015 (1) | 114 | 329 | 46 | 164 | 73.1% | 1.24 [0.93, 1.65] | |
| Zajicek 2005 (2) | 24 | 206 | 23 | 213 | 26.9% | 1.08 [0.63, 1.85] | |
| Total (95% Cl) | | 535 | | 377 | 100.0% | 1.19 [0.93, 1.54] | |
| Total events | 138 | | 69 | | | | |
| Heterogeneity: Chi ^z = | 0.19, df= | 1 (P = | 0.66); l ^z = | = 0% | | | |
| Test for overall effect: | Z=1.36 (| (P = 0.1 | 7) | | | | 0.5 0.7 1 1.5 2 Favours THC Favours Placebo |
| <u>Footnotes</u> | | | | | | | |
| (1) 36 months follow (| up | | | | | | |
| (2) 52 weeks follow u | р | | | | | | |

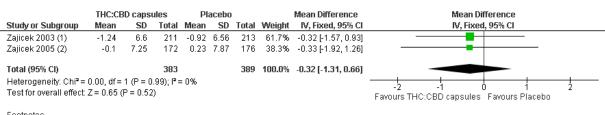
Withdrawals due to adverse events



(2) 52 weeks follow up

THC:CBD cannabis extract capsules

Spasticity: Ashworth Scale – change from baseline (total score)



Footnotes (1) 8 weeks follow up (2) 52 weeks follow up

Effects of spasticity: MSSS-88 – change from baseline (subscales)

| | THC:CB | D capsi | lles | Cannabis-based products | | | | Mean Difference | Mean Difference |
|---|-------------|---------|-------|-------------------------|-----|-------|--------|---------------------|---|
| Study or Subgroup | Mean | SD | Total | Mean | SD | Total | Weight | IV, Random, 95% Cl | IV, Random, 95% Cl |
| Zajicek 2012 (1) | -1.3 | 7.9 | 134 | -5 | 8.5 | 143 | 11.2% | 3.70 [1.77, 5.63] | |
| Zajicek 2012 (2) | -1.6 | 6.2 | 134 | -3 | 6.4 | 143 | 14.3% | 1.40 [-0.08, 2.88] | ⊢ |
| Zajicek 2012 (3) | -2.1 | 9.2 | 134 | -5.2 | 9.9 | 143 | 9.4% | 3.10 [0.85, 5.35] | · · · · · · · · · · · · · · · · · · · |
| Zajicek 2012 (4) | -1.6 | 8.2 | 134 | -1.3 | 8 | 143 | 11.3% | -0.30 [-2.21, 1.61] | |
| Zajicek 2012 (5) | -1.4 | 4.2 | 134 | -3 | 5.7 | 143 | 16.8% | 1.60 [0.43, 2.77] | → |
| Zajicek 2012 (6) | -1.8 | 7.9 | 134 | -3.9 | 7.7 | 143 | 11.8% | 2.10 [0.26, 3.94] | |
| Zajicek 2012 (7) | -1.8 | 9.1 | 134 | -2.1 | 8.9 | 143 | 10.1% | 0.30 [-1.82, 2.42] | |
| Zajicek 2012 (8) | -1 | 5.6 | 134 | -1.2 | 6.2 | 143 | 15.1% | 0.20 [-1.19, 1.59] | |
| Total (95% CI) | | | 1072 | | | 1144 | 100.0% | 1.45 [0.56, 2.34] | • |
| Test for overall effect: <u>Footnotes</u> (1) Muscle stiffness (2) Pain/discomfort | 2 - 3.20 (r | 0.00 | 1) | | | | | | Favours Placebo Favours THC:CBD capsule |

Total adverse events

| THC:CBD capsules Placebo | | | bo | | Risk Ratio | Risk Ratio |
|--------------------------|---|--|---|--|---|--|
| Events | Total | Events | Total | Weight | M-H, Random, 95% Cl | M-H, Random, 95% Cl |
| 196 | 211 | 169 | 213 | 57.0% | 1.17 [1.08, 1.27] | |
| 125 | 211 | 127 | 213 | 43.0% | 0.99 [0.85, 1.16] | |
| | 422 | | 426 | 100.0% | 1.09 [0.91, 1.31] | |
| 321 | | 296 | | | | |
| 01; Chi² = 4.3 | 30, df = 1 | (P = 0.0 | 4); I ² = | 77% | | |
| = 0.95 (P = 0. | 34) | | | | | 0.7 0.85 1 1.2 1.5 Favours THC:CBD capsules Favours Placebo |
| | Events 196 125 321 01; Chi ² = 4.3 | Events Total 196 211 125 211 422 321 | Events Total Events 196 211 169 125 211 127 422 321 296 01; Chi ^a = 4.30, df = 1 (P = 0.0 10 | Events Total Events Total 196 211 169 213 125 211 127 213 422 426 321 296 01; Chi² = 4.30, df = 1 (P = 0.04); I² = 1 1 1 | Events Total Events Total Weight 196 211 169 213 57.0% 125 211 127 213 43.0% 422 426 100.0% 321 296 01; Chi² = 4.30, df = 1 (P = 0.04); P = 77% 27% | Events Total Events Total Weight M-H, Random, 95% CI 196 211 169 213 57.0% 1.17 [1.08, 1.27] 125 211 127 213 43.0% 0.99 [0.85, 1.16] 422 426 100.0% 1.09 [0.91, 1.31] 321 296 01; Chi² = 4.30, df = 1 (P = 0.04); I² = 77% 127 |

<u>Footnotes</u>

(1) 8 weeks follow up

(2) 52 weeks follow up

Total serious adverse events

| | THC:CBD cap | sules | Place | bo | | Risk Ratio | Risk Ratio |
|-----------------------------------|-------------------|------------|--------|-------|--------|--------------------|--|
| Study or Subgroup | Events | Total | Events | Total | Weight | M-H, Fixed, 95% Cl | M-H, Fixed, 95% Cl |
| Zajicek 2005 (1) | 27 | 211 | 23 | 213 | 88.1% | 1.19 [0.70, 2.00] | |
| Zajicek 2012 (2) | 7 | 143 | 3 | 134 | 11.9% | 2.19 [0.58, 8.28] | |
| Total (95% CI) | | 354 | | 347 | 100.0% | 1.30 [0.80, 2.12] | - |
| Total events | 34 | | 26 | | | | |
| Heterogeneity: Chi ² = | 0.71, df = 1 (P = | = 0.40); I | l²=0% | | | | |
| Test for overall effect: | Z = 1.08 (P = 0. | 28) | | | | | 0.1 0.2 0.5 1 2 5 10 Favours THC:CBD capsules Favours Placebo |

<u>Footnotes</u> (1) 52 weeks follow up

(2) 12 weeks follow up

Withdrawals due to adverse events

| | THC:CBD cap | sules | Place | bo | | Risk Ratio | Risk Ratio |
|-----------------------------------|-------------------|------------|--------|-------|--------|---------------------|--|
| Study or Subgroup | Events | Total | Events | Total | Weight | M-H, Fixed, 95% Cl | M-H, Fixed, 95% Cl |
| Zajicek 2003 (1) | 2 | 211 | 0 | 213 | 2.5% | 5.05 [0.24, 104.51] | |
| Zajicek 2005 (2) | 27 | 207 | 10 | 207 | 50.5% | 2.70 [1.34, 5.43] | _∎ _ |
| Zajicek 2012 (3) | 30 | 143 | 9 | 134 | 47.0% | 3.12 [1.54, 6.33] | |
| Total (95% CI) | | 561 | | 554 | 100.0% | 2.96 [1.81, 4.83] | • |
| Total events | 59 | | 19 | | | | |
| Heterogeneity: Chi ² = | 0.21, df = 2 (P = | = 0.90); I | ²=0% | | | | 0.005 0.1 1 10 200 |
| Test for overall effect: | Z = 4.34 (P < 0. | .0001) | | | | | Favours THC:CBD capsules Favours Placebo |
| <u>Footnotes</u> | | | | | | | |

(1) 8 weeks follow up
(2) 52 weeks follow up
(3) 12 weeks follow up

Appendix H - GRADE tables

Multiple sclerosis

THC:CBD spray

| THC:CBD | Spray | | | | | | | | | |
|-----------------------|------------------|------------------|--------------------------------|-------------------------------|--|----------------------|----------------------|--------------|----------------------|----------|
| No. of studies | Study design | Sample size | Effect size (95% Cl) | Absolute risk (control) | Absolute risk (intervent ion) | Risk of bias | Inconsistency | Indirectness | Imprecision | Quality |
| Spastici | ty: Modifie | ed Ashwort | h scale (6 poin | t scale) - Ch | ange from ba | aseline (MD |) <0 favours THC | :CBD spray) | | |
| Dose hig | her than re | ecommende | d | | | | | | | |
| 2 | Parallel RCTs | 480 | MD 0.16 (-0.50, 0.83) | - | - | Very serious₁ | Not serious | Not serious | Serious ₆ | Very low |
| Within re | commende | ed dose | | | | | | | | |
| 2 | Parallel RCTs | 347 | MD -0.64 (-1.94, 0.67) | - | - | Very serious₁ | Serious ₃ | Not serious | Serious ₆ | Very low |
| Spastici | tv: Ashwo | orth scale (| 5 point scale) - | Change fron | n baseline (N | ID <0 favou | ırs THC:CBD spr | av) | | |
| | - | | | j | | | | | | |
| 1 (Collin 2007) | Parallel RCT | ecommende 184 | d MD -0.11 (-0.29, 0.07) | - | - | Serious ₇ | N/A ₅ | Not serious | Serious ₆ | Low |
| Spastici | tv: Numer | ical rating | scale (11 point | scale) - Cha | nge from bas | seline (MD | <0 favours THC: | CBD sprav) | | |
| | | | | | | | | | | |
| Dose hig | ner than re | ecommende | D | | | | | | | |

| No. of studies | Study design | Sample size | Effect size (95% Cl) | Absolute risk (control) | Absolute risk (intervent ion) | Risk of bias | Inconsistency | Indirectness | Imprecision | Quality | | | |
|-------------------------|---|----------------|----------------------------|-------------------------------|--|------------------------------|---------------------------|--------------|-------------|--------------|--|--|--|
| 3 | Parallel RCTs | 558 | MD -0.76 (-1.50, -0.01) | - | - | Serious ₂ | Very serious ₄ | Not serious | Not serious | Very low | | | |
| Within re | Within recommended dose | | | | | | | | | | | | |
| 4 | 3 Parallel RCTs 1 cross- over RCT | 754 | MD -0.78 (-1.51, -0.06) | - | - | Very serious ₁ | Very serious ₄ | Not serious | Not serious | Very low | | | |
| Spasticit | y: Ashwo | orth scale re | esponder: >30% | 6 improveme | ent in spastic | city (RR <1 | favours THC:CB | D spray) | | | | | |
| Within re | commende | ed dose | | | | | | | | | | | |
| 1 (Novotn a 2011) | Parallel RCT | 241 | RR 0.69 (0.56, 0.85) | 50 per 100 | 73 per 100 (60, 90) | Very serious ₈ | N/A ₅ | Not serious | Not serious | Low | | | |
| Spasticit | y: Numer | ical rating | scale responde | r: >30% imp | rovement in | spasticity | (RR <1 favours T | HC:CBD spray |) | | | | |
| Dose hig | her than re | ecommende | ed | | | | | | | | | | |
| 2 | Parallel RCTs | 521 | RR 0.71 (0.53, 0.94) | 24 per 100 | 17 per 100 (13, 22) | Serious ₂ | Not serious | Not serious | Not serious | Moderat e | | | |
| Within re | commende | ed dose | | | | | | | | | | | |

| No. of studies | Study design | Sample size | Effect size (95% CI) | Absolute risk (control) | Absolute risk (intervent ion) | Risk of bias | Inconsistency | Indirectness | Imprecision | Quality |
|-----------------------|--|----------------|-------------------------|-------------------------------|--|----------------------|---------------------------|--------------|----------------------|--------------|
| 2 | Parallel RCTs | 347 | RR 0.55 (0.33, 0.92) | 45 per 100 | 82 per 100 (49, 137) | Very serious₁ | Very serious ₄ | Not serious | Not serious | Very low |
| Total adv | verse eve | nts (RR<1 f | avours THC:CI | BD spray) | | | | | | |
| Dose hig | her than re | ecommende | d | | | | | | | |
| 1 (Collin 2010) | Parallel RCT | 288 | RR 1.20 (1.10, 1.32) | 78 per 100 | 93 per 100 (85, 100) | Serious ₇ | N/A ₅ | Not serious | Not serious | Moderat e |
| Within re | commend | ed dose | | | | | | | | |
| 2 | 1 Parallel RCT 1 cross- over RCT | 143 | RR 1.44 (0.70, 2.98) | 42 per 100 | 60 per 100 (29, 124) | Very serious₁ | Very serious₄ | Not serious | Serious ₆ | Very low |
| Treatme | nt-related | adverse ev | vents (RR<1 fav | ours THC:C | BD spray) | | | | | |
| Dose hig | her than re | ecommende | | | | | | | | |
| 1 (Collin 2007) | Parallel RCT | 184 | RR 1.18 (1.00, 1.40) | 72 per 100 | 85 per 100 (72, 101) | Serious ₇ | N/A ₅ | Not serious | Serious ₆ | Low |

| No. of studies | Study design | Sample size | Effect size (95% Cl) | Absolute risk (control) | Absolute risk (intervent ion) | Risk of bias | Inconsistency | Indirectness | Imprecision | Quality | | |
|-----------------------------|---|----------------|--------------------------|-------------------------------|--|------------------------------|------------------|--------------|----------------------|--------------|--|--|
| Within re | Within recommended dose | | | | | | | | | | | |
| 2 | Parallel RCTs | 445 | RR 1.20 (1.03, 1.40) | 50 per 100 | 60 per 100 (52, 70) | Not serious | Not serious | Not serious | Not serious | High | | |
| Total se | rious adve | erse events | s (RR<1 favours | THC:CBD s | pray) | | | | | | | |
| Dose hig | her than re | ecommende | ed | | | | | | | | | |
| 1 (Collin 2007) | Parallel RCT | 184 | RR 0.71 (0.16, 3.08) | 5 per 100 | 3 per 100 (1, 14) | Serious ₇ | N/A ₅ | Not serious | Serious ₆ | Low | | |
| Within re | commend | ed dose | | | | | | | | | | |
| 1 (Marko va 2018) | Parallel RCT | 106 | RR 1.00 (0.06, 15.57) | 2 per 100 | 2 per 100 (0, 29) | Very serious ₈ | N/A ₅ | Not serious | Serious ₆ | Very low | | |
| Treatme | Treatment-related serious adverse events (RR<1 favours THC:CBD spray) | | | | | | | | | | | |
| Within re | Within recommended dose | | | | | | | | | | | |
| 1 (Langfo rd 2013) | Parallel RCT | 339 | RR 1.54 (0.81, 2.94) | 8 per 100 | 13 per 100 (7, 24) | Not serious | N/A ₅ | Not serious | Serious ₆ | Moderat e | | |

| No. of studies | Study design | Sample size | Effect size (95% Cl) | Absolute risk (control) | Absolute risk (intervent ion) | Risk of bias | Inconsistency | Indirectness | Imprecision | Quality |
|-------------------|---|----------------|-------------------------|-------------------------------|--|----------------------|---------------|--------------|----------------------|---------|
| Withdra | wal due to | adverse e | vents (RR<1 fav | vours THC:C | BD spray) | | | | | |
| Dose hig | her than re | ecommende | d | | | | | | | |
| 3 | Parallel RCTs | 681 | RR 1.90 (0.84, 4.31) | 3 per 100 | 5 per 100 (2, 11) | Serious ₂ | Not serious | Not serious | Serious ₆ | Low |
| Within re | commend | ed dose | | | | | | | | |
| 3 | 2 Parallel RCTs 1 cross- over RCT | 650 | RR 2.02 (1.05, 3.87) | 4 per 100 | 8 per 100 (4, 14) | Not serious | Not serious | Not serious | Not serious | High |

1. > 33.3% of the weight in a meta-analysis came from studies at high risk of bias. Downgraded 2 levels

2. > 33.3% of the weight in a meta-analysis came from studies at moderate or high risk of bias. Downgraded 1 level

3. I² between 33.3% and 66.7%. Downgraded one level

4. $l^2 > 66.7\%$. Downgraded two levels

5. Inconsistency N/A as only 1 study

6. 95% confidence interval crosses line of no effect. Downgraded 1 level

7. Single study at moderate risk of bias. Downgraded 1 level

8. Single study at high risk of bias. Downgraded 2 levels

| • | | | , | | | | | | | |
|---------------------------|------------------|----------------|--------------------------------|-------------------------------|--|----------------------|------------------|----------------------|----------------------|-----------|
| No. of studies | Study design | Sample size | Effect size (95% Cl) | Absolute risk (control) | Absolute risk (intervention) | Risk of bias | Inconsistency | Indirectness | Imprecision | Quality |
| Spasticity: | Ashworth | scale (5 p | oint scale) - | Change from | n baseline: Tota | al score (MI | D <0 favours THC | capsules) | | |
| 2 | Parallel RCTs | 749 | MD -1.38 (-2.47, - 0.29) | - | - | Serious ₆ | Not serious | Not serious | Not serious | Moderate |
| Spasticity: | Ashworth | scale (5 p | oint scale) - | Change from | n baseline: Upp | er body sc | ore (MD <0 favoι | Irs THC capsul | es) | |
| 1 (Zajicek 2003) | Parallel RCT | 419 | MD -0.59 (-1.43, 0.25) | - | - | Serious ₁ | N/A ₃ | Not serious | Serious ₄ | Low |
| Spasticity: | Ashworth | scale (5 p | oint scale) - | Change from | n baseline: Low | er bodv sc | ore (MD <0 favou | urs THC capsul | es) | |
| 1 (Zajicek 2003) | Parallel RCT | 419 | MD -0.35 (-1.26, 0.56) | - | - | Serious ₁ | N/A ₃ | Not serious | Serious ₄ | Low |
| Spasticity: favours TH | | _ | rom baseline | e: Subscales | 1-3 (Muscle sti | iffness/spa | sms, pain & disc | omfort; 52 item | ns, 5 point scal | e) (MD >0 |
| 1 (Ball 2015) | Parallel RCT | 493 | MD 0.34 (-0.98, 1.66) | - | - | Serious₁ | N/A ₃ | Serious ₅ | Serious ₄ | Very low |
| Spasticity: favours TH | | _ | rom baseline | e: Subscales | 4-6 (Activity, w | /alking & b | ody movements; | 50 items, 5 poi | int scale) (MD : | >0 |
| 1 (Ball 2015) | Parallel RCT | 493 | MD 0.03 (-1.20, 1.26) | - | - | Serious ₁ | N/A ₃ | Serious ₅ | Serious ₄ | Very low |

| No. of studies | Study design | Sample size | Effect size (95% Cl) | Absolute risk (control) | Absolute risk (intervention) | Risk of bias | Inconsistency | Indirectness | Imprecision | Quality |
|--|---|--|--|---|---|----------------------|--|----------------------|----------------------|----------|
| Spasticity: capsules) | MSSS-88 | - Change f | from baseline | e: Subscales | 7-8 (Feelings & | & social fu | nctioning; 42 iten | ns, 5 point scal | e) (MD >0 favo | urs THC |
| 1 (Ball 2015) | Parallel RCT | 493 | MD -0.63 (-1.56, 0.30) | - | - | Serious ₁ | N/A ₃ | Serious ₅ | Serious ₄ | Very low |
| Total adve | rse events | s (RR<1 fav | ours THC ca | ipsules) | | | | | | |
| 2 | Parallel RCTs | 838 | RR 1.03 (0.75, 1.43) | 69 per 100 | 72 per 100 (52, 99) | Serious ₆ | Very serious ₂ | Not serious | Serious ₄ | Very low |
| Total serio | us advers | e events (I | RR<1 favours | s THC capsu | les) | | | | | |
| 2 | Parallel RCTs | 912 | RR 1.19 (0.93, 1.54) | 18 per 100 | 22 per 100 (17, 28) | Serious ₆ | Not serious | Serious ₇ | Serious ₄ | Very low |
| Withdrawa | Is due to a | adverse ev | ents (RR<1 f | avours THC | capsules) | | | | | |
| 2 | Parallel RCTs | 823 | RR 3.55 (1.82, 6.91) | 2 per 100 | 8 per 100 (4, 16) | Serious ₆ | Not serious | Not serious | Not serious | Moderate |
| 2. l ² 3. lnd 4. 95 5. Sin 6. > 3 | 66.7%. Do consistency % confident ngle study w 33.3% of the | owngraded tw N/A as only ce interval cr /hich was pa e weight in a | isk of bias. Dow vo levels 1 study osses line of no rtially indirect. meta-analysis | o effect. Down Downgraded 1 came from stu | graded 1 level level dies at moderate | - | of bias. Downgraded ect. Downgraded 1 l | | | |

8.

THC capsules (purified THC from cannabis extract)

| No. of | Study | Sample | Effect size (95% | Absolute risk (control) | Absolute risk (intervention | Risk of | | | | |
|-------------------------------|-----------------|-------------|------------------------------|-------------------------------|-----------------------------------|------------|------------------|--------------|----------------------|---------|
| studies | design | size | CI) | |) | bias | Inconsistency | Indirectness | Imprecision | Quality |
| Spasticity: | Numerica | I rating sc | ale (11 point | scale) - Cha | nge from basel | ine (MD <0 | favours THC cap | osules) | | |
| 1 (van Ameronge n 2018) | Parallel RCT | 24 | MD -0.38 (-1.30, 0.54) | - | - | Serious₁ | N/A ₂ | Not serious | Serious₃ | Low |
| Total adver | se events | ; (RR<1 fav | ours THC ca | psules) | | | | | | |
| 1 (van Ameronge n 2018) | Parallel RCT | 24 | RR 1.43 (0.83, 2.45) | 58 per 100 | 83 per 100 (48, 100) | Serious₁ | N/A ₂ | Not serious | Serious ₃ | Low |
| Withdrawal | s due to a | adverse ev | ents (RR<1 fa | avours THC | capsules) | | | | | |
| 1 (van Ameronge n 2018) | Parallel RCT | 24 | RR 3.00 (0.13, 67.06) | 4 per 100 | 13 per 100 (1, 100) | Serious₁ | N/A ₂ | Not serious | Serious ₃ | Low |

1. Single study at moderate risk of bias. Downgraded 1 level

2. Inconsistency N/A as only 1 study

3. 95% confidence interval crosses line of no effect. Downgraded 1 level

THC:CBD cannabis extract capsules

| | | | ot oupouloo | | | | | | | |
|------------------------|---|----------------|------------------------------|-------------------------------|---------------------------------|----------------------|---------------------|----------------|----------------------|----------|
| No. of studies | Study design | Sample size | Effect size (95% CI) | Absolute risk (control) | Absolute risk (intervention) | Risk of bias | Inconsistency | Indirectness | Imprecision | Quality |
| Spastici | Spasticity: Ashworth scale (5 point scale) - Change from baseline: Total score (MD <0 favours THC:CBD capsules) | | | | | | | | | |
| 2 | Parallel RCTs | 772 | MD -0.32 (-1.31, 0.66) | - | - | Serious ₅ | Not serious | Not serious | Serious ₃ | Low |
| Spastici | ty: Ashwo | orth scale | (5 point scale | e) - Change | from baseline: | Upper body sco | re (MD <0 favour | s THC:CBD ca | psules) | |
| 1 (Zajicek 2003) | Parallel RCT | | MD -0.06 (-0.84, 0.72) | - | - | Serious ₁ | N/A ₂ | Not serious | Serious ₃ | Low |
| Spastici | ty: Ashwo | orth scale | (5 point scale | e) - Change | from baseline: | Lower body sco | re (MD <0 favou | rs THC:CBD ca | psules) | |
| 1 (Zajicek 2003) | Parallel | | MD -0.25 (-1.07, 0.57) | - | - | Serious ₁ | N/A ₂ | Not serious | Serious ₃ | Low |
| Spastici | ty: MSSS | -88 - Chan | ige from base | line: Subsc | ale 1 (Muscle s | tiffness; 19 item | s, 5 point scale)) | (MD >0 favou | s THC:CBD ca | apsules) |
| 1 (Zajicek 2012) | Parallel | 277 | MD 3.70 (1.77, 5.63) | - | - | Serious ₁ | N/A ₂ | Not serious | Not serious | Moderate |
| Spastici | ty: MSSS | -88 - Char | ige from base | line: Subsc | ale 2 (Pain/disc | omfort; 10 items | s, 5 point scale) (| (MD >0 favours | THC:CBD ca | osules) |
| 1 (Zajicek 2012) | Parallel RCT | | MD 1.40 (-0.08, 2.88) | - | - | Serious | N/A ₂ | Not serious | Serious ₃ | Low |

Spasticity: MSSS-88 - Change from baseline: Subscale 3 (Muscle spasms; 23 items, 5 point scale) (MD >0 favours THC:CBD capsules)

| No. of | Study | Sample | Effect size | Absolute risk | Absolute risk (intervention) | Disk of hiss | Inconsistency | Indirectness | Improvision | Quality |
|------------------------|---------------------------|--------------------|-------------------------------------|------------------|---------------------------------|----------------------|-----------------------------------|-----------------------------|----------------------------|---------------------|
| 1 (Zajicek 2012) | design Parallel RCT | size 277 | (95% CI) MD 3.10 (0.85, 5.35) | (control) - | - | Risk of bias | Inconsistency N/A ₂ | Indirectness Not serious | Imprecision Not serious | Quality Moderate |
| , | ty: MSSS | -88 - Char | nge from base | eline: Subsc | ale 4 (Daily acti | vities; 14 items, | 5 point scale) (N | /ID >0 favours ⁻ | THC:CBD caps | sules) |
| 1 (Zajicek 2012) | Parallel RCT | 277 | MD -0.30 (-2.21, 1.61) | - | - | Serious ₁ | N/A ₂ | Not serious | Serious ₃ | Low |
| Spastici | ty: MSSS | -88 - Char | ige from base | eline: Subsc | ale 5 (Ability to | walk; 15 items, | 5 point scale) (N | ID >0 favours T | HC:CBD caps | ules) |
| 1 (Zajicek 2012) | Parallel RCT | 277 | MD 1.60 (0.43, 2.77) | - | - | Serious ₁ | N/A ₂ | Not serious | Not serious | Moderate |
| Spasticit | ty: MSSS | -88 - Char | ige from base | eline: Subsc | ale 6 (Body mo | vement; 21 item | s, 5 point scale) | (MD >0 favours | s THC:CBD ca | psules) |
| 1 (Zajicek 2012) | Parallel RCT | 277 | MD 2.10 (0.26, 3.94) | - | - | Serious ₁ | N/A ₂ | Not serious | Not serious | Moderate |
| Spastici | ty: MSSS | -88 - Char | ige from base | eline: Subsc | ale 7 (Feelings; | 26 items, 5 poir | nt scale) (MD >0 | favours THC:C | BD capsules) | |
| 1 (Zajicek 2012) | Parallel RCT | 277 | MD 0.30 (-1.82, 2.42) | - | - | Serious ₁ | N/A ₂ | Not serious | Serious ₃ | Low |

| No. of studies | Study design | Sample size | Effect size (95% Cl) | Absolute risk (control) | Absolute risk (intervention) | Risk of bias | Inconsistency | Indirectness | Imprecision | Quality |
|------------------------|------------------|----------------|---|-------------------------------|---------------------------------|----------------------|----------------------|-----------------|----------------------|----------|
| Spastici | ty: MSSS | -88 - Char | ige from base | line: Subsc | ale 8 (Social fu | nctioning; 16 ite | ms, 5 point scale | e) (MD >0 favou | urs THC:CBD o | apsules) |
| 1 (Zajicek 2012) | Parallel RCT | 277 | MD 0.20 (-1.19, 1.59) | - | - | Serious₁ | N/A ₂ | Not serious | Serious ₃ | Low |
| Total ad | verse eve | nts (RR<1 | I favours THC | CBD caps | ules) | | | | | |
| 2 | Parallel RCTs | 848 | RR 1.09 (0.91, 1.31) | 69 per 100 | 76 per 100 (63, 91) | Serious ₁ | Serious ₄ | Not serious | Serious ₃ | Very low |
| Treatme | nt-related | adverse | events (RR<1 | favours TH | IC:CBD capsule | s) | | | | |
| 1 (Zajicek 2012) | Parallel RCT | 277 | RR 1.25 (1.12, 1.39) | 75 per 100 | 93 per 100 (84, 104) | Serious ₁ | N/A ₂ | Not serious | Not serious | Moderate |
| Total se | rious advo | erse even | ts (RR<1 favo | ours THC ca | psules) | | | | | |
| 2 | Parallel RCTs | 701 | RR 1.30 (0.80, 2.12) | 7 per 100 | 10 per 100 (6, 16) | Serious ₅ | Not serious | Not serious | Serious ₃ | Low |
| Withdra | vals due t | to adverse | e events (RR< | 1 favours 1 | HC capsules) | | | | | |
| 3 | Parallel RCTs | 1115 | RR 2.96 (1.81, 4.83) | 3 per 100 | 10 per 100 (6, 17) | Serious ₅ | Not serious | Not serious | Not serious | Moderate |
| 2. | Inconsister | ncy N/A as | ate risk of bias. only 1 study /al crosses line | C C | 1 level Downgraded 1 leve | 1 | | | | |

- 4. I² between 33.3% and 66.7%. Downgraded one level
- 5. > 33.3% of the weight in a meta-analysis came from studies at moderate or high risk of bias. Downgraded 1 level

Motor neurone disease

THC:CBD spray

| No. of studies | Study design | Sampl e size | Effect size (95% CI) | Absolute risk (control) | Absolute risk (intervention) | Risk of bias | Inconsistenc y | Indirectness | Imprecision | Quality |
|-------------------|-----------------|-----------------|--------------------------------|-------------------------------|--|---------------------|-------------------|--------------|----------------------|----------|
| Spastici | ty: Modifi | ed Ashwo | orth scale (6 | point scale) |) - Change from | n baseline: Total s | core (MD <0 fav | ours THC:CBD | spray) | |
| 1 (Riva 2019) | Parallel RCT | 59 | MD -0.27 (-0.51, - 0.03) | - | - | Not serious | N/A ₁ | Not serious | Not serious | High |
| Spastici | ity: Numer | rical rating | g scale (11 | point scale) | - Change from | baseline (MD <0 f | avours THC:CBI | D spray) | | |
| 1 (Riva 2019) | Parallel RCT | 59 | MD -0.20 (-1.13, 0.73) | - | - | Not serious | N/A ₁ | Not serious | Serious ₂ | Moderate |
| Total ad | verse eve | nts (RR < | 1 favours T | HC:CBD oro | mucosal spray |) | | | | |
| 1 (Riva 2019) | Parallel RCT | · | RR 2.84 (1.52, 5.33) | | 76 per 100 (41, 100) | , Not serious | N/A ₁ | Not serious | Not serious | High |
| Treatme | ent-related | adverse | events (RR | <1 favours 1 | THC:CBD spray | 7) | | | | |
| 1 (Riva 2019) | Parallel RCT | 59 | RR 5.43 (2.12, 13.90) | | 72 per 100 (28, 100) | Not serious | N/A ₁ | Not serious | Not serious | High |
| 1. | Inconsister | ncy N/A as | only 1 study | | | | | | | |

2. 95% confidence interval crosses line of no effect. Downgraded 1 level

THC capsules (synthetic THC)

| No. of studiesStudy designSample sizesize (95% (control)risk (intervention)Risk of biasInconsistencyIndirectnessImprecisionQuality |
|--|
|--|

Spasticity: Ashworth scale (5 point scale) - Change from baseline: Total score (MD <0 favours nabilone)

| 1 (Wissel 2006) | Cross- over RCT | 26 | MD -0.35 (-1.14, 0.45) | - | - | Very serious₁ | N/A ₂ | Not serious | Serious ₃ | Very low |
|--------------------|-----------------------|----|------------------------------|---|---|------------------|------------------|-------------|----------------------|----------|
|--------------------|-----------------------|----|------------------------------|---|---|------------------|------------------|-------------|----------------------|----------|

- 1. Single study at high risk of bias. Downgraded 2 levels
- 2. Inconsistency N/A as only 1 study
- 3. 95% confidence interval crosses line of no effect. Downgraded 1 level

Spinal cord injury

THC capsules (synthetic THC)

| No. of studies Spasticity | Study design : Ashworth | | Effect size (95% CI) point scale) - C | Absolut e risk (control) hange fron | Absolute risk (intervention) n baseline: Tota | Risk of bias al score (Mi | Inconsisten cy D <0 favours na | Indirectness | Imprecision | Quality |
|---------------------------------|-------------------------------|----|---|--|--|---------------------------------|--------------------------------------|--------------|-------------|----------|
| 1 (Pooyania 2010) | Cross- over RCT | 22 | MD -2.55 (-3.84, -1.26) | - | - | Serious₁ | N/A ₂ | Not serious | Not serious | Moderate |

Spasticity: Ashworth scale (5 point scale) - Change from baseline: Most involved muscle group (MD <0 favours nabilone)

| No. of studies | Study design | Sampl e size | Effect size (95% Cl) | Absolut e risk (control) | Absolute risk (intervention) | Risk of bias | Inconsisten cy | Indirectness | Imprecision | Quality |
|-------------------------|-----------------------|-----------------|----------------------------|--------------------------------|--|-----------------|-------------------|--------------|-------------|----------|
| 1 (Pooyania 2010) | Cross- over RCT | 22 | MD -0.91 (-1.44, -0.38) | - | - | Serious₁ | N/A ₂ | Not serious | Not serious | Moderate |

Spasticity: Visual analogue scale (100 point scale) - Change from baseline (MD <0 favours nabilone)

- 1. Single study at moderate risk of bias. Downgraded 1 level
- 2. Inconsistency N/A as only 1 study

3. 95% confidence interval crosses line of no effect. Downgraded 1 level

Appendix I – Adverse events

Multiple sclerosis

THC:CBD oromucosal spray

| Study | Adverse events reported |
|-------------|--|
| Dose higher | than recommended |
| Collin 2007 | Treatment-related adverse events experienced by more than 4 participants |
| | THC: CBD spray: Dizziness 32%; Fatigue 11%; Urinary tract infection 11%; Dry mouth 9%; Balance impaired 7%; Nausea 7%; Headache 7%; Diarrhoea 6%; Oral pain 5%; Somnolence 5%; Confusion 5%; Depressed mood 5%; Constipation 4%; Disorientation 4%; Dysgeusia 4%; Disturbance in attention 3%; Euphoric mood 3%; Blurred vision 3%; Weakness 3%; Limb pain 3% |
| | Placebo: Dizziness 11%; Fatigue 6%; Urinary tract infection 9%; Dry mouth 6%; Balance impaired 2%; Nausea 6%; Headache 6%; Diarrhoea 3%; Oral pain 10%; Somnolence 2%; Confusion 3%; Constipation 2%; Disorientation 2%; Dysgeusia 2%; Euphoric mood 3%; Weakness 2%; Limb pain 2% |
| Collin 2010 | Total adverse events experienced by ≥10% participants |
| | THC: CBD spray: Nervous system disorders 69% (Dizziness 32%; Somnolence 14%; Spasticity 10%); General disorders 46% (Fatigue 25%; Asthenia 16%); Gastrointestinal disorders 35% (Nausea 32%; Dry mouth 14%); Infections 22% (Urinary tract infection NOS 11%); Psychiatric disorders 17%; Musculoskeletal and connective tissue disorders 14%; Ear and labyrinth disorders 11% (Vertigo 11%) |
| | Placebo: Nervous system disorders 78% (Dizziness 34%; Somnolence 10%; Spasticity 4%); General disorders 28% (Fatigue 19%; Asthenia 6%); Gastrointestinal disorders 20% (Nausea 10%; Dry mouth 4%); Infections 22% (Urinary tract infection NOS 12%); Psychiatric disorders 11%; Musculoskeletal and connective tissue disorders 9%; Ear and labyrinth disorders 4% (Vertigo 4%) |
| | Most commonly reported treatment-related adverse events which showed a higher incidence in the active treatment group than placebo: |
| | THC: CBD spray: Dizziness 32%; Fatigue 23%; Somnolence 14%; Nausea 14%; Asthenia 13%; Vertigo 11% |
| | Placebo: Dizziness 10%; Fatigue 16%; Somnolence 4%; Nausea 5%; Asthenia 6%; Vertigo 4% |

| Study | Adverse events reported |
|------------------|---|
| Wade 2004 | Treatment-related adverse events with >4% incidence |
| | THC: CBD spray: Dizziness 33%; Disturbance in attention 9%; Headache 9%; Fatigue 15%; Somnolence 9%; Disorientation 8%; Feeling drunk 5%; Vertigo 6%; Application site discomfort 26%; Nausea 9%; Diarrhoea 8%; Mouth ulceration 5% |
| | Placebo: Dizziness 13%; Headache 16%; Fatigue 4%; Somnolence 1%; Application site discomfort 23%; Nausea 6%; Diarrhoea 3%; Mouth ulceration 1% |
| Within recor | nmended dose |
| Langford 2013 | Treatment-related adverse events experienced by ≥3% participants (Phase A) |
| | THC: CBD spray: Ear and labyrinth disorder 12% (Vertigo 9%); Eye disorder 4% (Blurred vision 2%); Gastrointestinal disorder 32% (Nausea 8%; Dry mouth 7%; Diarrhoea 4%; Vomiting 3%); General disorders 24% (Fatigue 10%; Feeling abnormal 3%); Infections and infestations (20%); Musculoskeletal and connective tissue disorders 10% (Muscular weakness 1%); Nervous system disorders 44% (Dizziness 20%; Somnolence 10%; Headache 4%; Disturbance in attention 4%; Dysgeusia 4%; Memory impairment 4%; Balance disorder 3%; Psychomotor skills impaired 3%; Neuralgia 1%); Psychiatric disorders 16% (Depression 1%); Respiratory, thoracic and mediastinal disorders 5% (Pharyngolaryngeal pain 1%) |
| | Placebo: Ear and labyrinth disorder 5% (Vertigo 3%); Eye disorder 3% (Blurred vision 1%); Gastrointestinal disorder 23% (Nausea 4%; Dry mouth 6%; Diarrhoea 3%; Vomiting 3%); General disorders 17% (Fatigue 5%; Feeling abnormal 1%; Pain 1%); Infections and infestations (16%); Musculoskeletal and connective tissue disorders 12% (Pain in extremity 1%; Muscular weakness 1%); Nervous system disorders 30% (Dizziness 4%; Somnolence 2%; Headache 3%; Disturbance in attention 1%; Dysgeusia 1%; Memory impairment 1%; Balance disorder 1%; Neuralgia 1%); Psychiatric disorders 7%; Respiratory, thoracic and mediastinal disorders 6% (Pharyngolaryngeal pain 1%) |
| Leocani 2015 | THC: CBD spray: Dizziness 21%; Lower limb weakness 6%; Vertigo 3%; Hypotension 6%; Hypertension 3%; Pharyngodia 3% |
| | Placebo: Dizziness 6%; Lower limb weakness 3%; Vertigo 3%; Somnolence 3%; Fever 3% |
| Markova 2018 | Most frequently reported treatment-related adverse events experienced in Phase A (enriched enrolment) |
| | THC: CBD spray: Vertigo 7%; Somnolence 2%; Dizziness 2%; Diarrhoea 2%; Nausea 2% |

| Study | Adverse events reported |
|---------|--|
| | Total serious adverse events in Phase B (RCT) |
| | THC: CBD spray: haematuria |
| | Placebo: Tubulointerstitial nephristis |
| Novotna | Total adverse events experienced by ≥3% participants |
| 2011 | Phase A (enriched enrolment) THC: CBD spray: Ear and labyrinth disorders 4% (Vertigo 4%); Gastrointestinal disorders 13% (Dry mouth 4%; Nausea 4%; Diarrhoea 1%; Upper abdominal pain 1%); General disorders 14% (Fatigue 6%); Infections and infestations 7% (Urinary tract infection 3%; Naso-pharyngitis 1%); Musculo-skeletal and connective tissue 5% (Muscle spasms 1%; Back pain 0.2%; Pain in extremity 0.2%); Nervous system disorders 26% (Dizziness 14%; Somnolence 5%; Headache 2%; Spasticity 2%; MS relapse 1%); Psychiatric disorders 8% (Euphoric mood 1%) |
| | Phase B (RCT) THC: CBD spray: Ear and labyrinth disorders 6% (Vertigo 6%); Gastrointestinal disorders 15% (Dry mouth 3%; Nausea 4%; Diarrhoea 2%; Upper abdominal pain 3%); General disorders 14% (Fatigue 5%); Infections and infestations 15% (Urinary tract infection 7%; Naso-pharyngitis 3%); Musculo-skeletal and connective tissue 15% (Muscle spasms 6%; Back pain 4%); Nervous system disorders 15% (Dizziness 3%; Somnolence 3%; Headache 2%; Spasticity 2%; MS relapse 3%); Psychiatric disorders 11% (Euphoric mood 3%) |
| | Phase B (RCT) Placebo: Ear and labyrinth disorders 1% (Vertigo 1%); Gastrointestinal disorders 10% (Dry mouth 1%; Nausea 2%; Diarrhoea 5%); General disorders 8% (Fatigue 1%); Infections and infestations 22% (Urinary tract infection 10%; Naso-pharyngitis 3%); Musculo-skeletal and connective tissue 15% (Muscle spasms 7%; Back pain 3%; Pain in extremity 4%); Nervous system disorders 13% (Somnolence 1%; Headache 4%; Spasticity 3%; MS relapse 1%); Psychiatric disorders 6% (Euphoric mood 1%) |

THC capsules (synthetic THC)

| Study | Adverse events reported |
|-----------|---|
| Ball 2015 | Adverse events experienced by ≥10% participants |
| | THC: Falls and injuries 31%; Mobility, balance and co-ordination problems 33%; Infections (excluding urinary tract) 29%; Fatigue and tiredness 25%; Dizziness and light-headedness 32%; Muscle disorders (spasticity, stiffness, spasms or tremor) 24%; Muscle weakness 22%; Dissociative and thinking or perception disorders 30%; Depression 20%; Musculoskeletal pain and aches 15%; Constipation, diarrhoea, faecal incontinence 17%; Joint disorders 14%; Urinary tract infections 13% |

| Study | Adverse events reported |
|---------|---|
| | Placebo: Falls and injuries 31%; Mobility, balance and co-ordination problems 26%; Infections (excluding urinary tract) 29%; Fatigue and tiredness 23%; Dizziness and light-headedness 7%; Muscle disorders (spasticity, stiffness, spasms or tremor) 23%; Muscle weakness 20%; Dissociative and thinking or perception disorders 4%; Depression 16%; Musculoskeletal pain and aches 25%; Constipation, diarrhoea, faecal incontinence 13%; Joint disorders 17%; Urinary tract infections 17% |
| | Serious adverse events |
| | THC: Death 2%; Hospital admission 32%; Life-threatening or important medical event 3% |
| | Placebo: Death 0.6%; Hospital admission 27%; Life-threatening or important medical event 2% |
| Zajicek | Adverse events |
| 2003 | THC: Bladder 24%; Gastrointestinal 30%; Pain 26%; Depression or anxiety 10%; Vision 6%; Infection 15%; Dizzy or lightheadedness 59%; Dry mouth 26%; Weakness or reduced mobility 25%; Sleep 35%; Spasms or stiffness 34%; Tremor or lack of coordination 12%; Numbness of paraesthesia 9%; Miscellaneous 28%; Improvement in symptoms 1% |
| | Placebo: Bladder 23%; Gastrointestinal 20%; Pain 32%; Depression or anxiety 8%; Vision 2%; Infection 17%; Dizzy or lightheadedness 18%; Dry mouth 7%; Weakness or reduced mobility 20%; Sleep 33%; Spasms or stiffness 33%; Tremor or lack of coordination 8%; Numbness of paraesthesia 7%; Miscellaneous 22%; Improvement in symptoms 0.5% |
| | Serious adverse events |
| | THC: MS relapse or possible relapse 0.5%; Urinary tract infection 2%; Pneumonia 1%; Blocked/insertion of suprapubic catheter 0.5%; Other 6% |
| | Placebo: MS relapse or possible relapse 4%; Urinary tract infection 2%; Pneumonia 0.5%; Blocked/insertion of suprapubic catheter 1%; Constipation 2%; Grand mal seizures 0.5%; Other 1% |
| Zajicek | Adverse events |
| 2005 | THC: Bladder 16%; Depression or anxiety 6%; Dizziness or lightheadedness 9%; Dry mouth 2%; Falls 5%; Fatigue or sleep disturbance 8%; Gastrointestinal 12%; Infection 11%; Memory or concentration 2%; Miscellaneous 9%; MS relapse or exacerbation 6%; Numbness or paraesthesia 5%; Other skin problem 1%; Pain 13%; Pressure sores 0.5%; Spasms or stiffness 17%; Tremor or lack of coordination 5%; Vision symptoms 2%; Weakness or reduced mobility 12% |

| Study | Adverse events reported |
|-------|--|
| | Placebo: Bladder 24%; Depression or anxiety 5%; Dizziness or lightheadedness 3%; Dry mouth 1%; Falls 4%; Fatigue or sleep disturbance 11%; Gastrointestinal 9%; Infection 14%; Memory or concentration 1%; Miscellaneous 9%; MS relapse or exacerbation 6%; Numbness or paraesthesia 4%; Other skin problem 7%; Pain 13%; Pressure sores 3%; Spasms or stiffness 19%; Tremor or lack of coordination 2%; Vision symptoms 0.5%; Weakness or reduced mobility 18% |
| | Serious adverse events |
| | THC: Relapse/possible relapse 5%; Urinary tract infection 1%; Other 5% |
| | Placebo: Relapse/possible relapse 2%; Urinary tract infection 2%; Pneumonia/chest infection 1%; Seizure 1%; Limb fracture 0.5%; Other 4% |

THC capsules (purified THC from cannabis extract)

| Study | Adverse events reported |
|--------------------------|---|
| Van Amerongen 2018 | Adverse events reported more than once THC: Nervous system (Dizziness 58%; Headache 50%; Somnolence 25%; Muscular weakness 33%; Spasticity 25%; Paresthesia 17%; Tremor 17%; Tinnitus 17%); Psychiatric/mood (Euphoric mood 33%; Insomnia 8%); General disorders (Fatigue 17%; Feeling abnormal 8%; Feeling hot 17%); Gastrointestinal (Dry mouth 17%; Increased appetite 8%) Placebo: Nervous system (Dizziness 8%; Headache 25%; Somnolence 17%; Muscular weakness 8%; Spasticity 25%); Psychiatric/mood (Euphoric mood 33%; Insomnia 8%); General disorders (Fatigue 25%; Feeling abnormal 17%; Feeling hot 17%); Gastrointestinal (Nausea 8%) |

THC:CBD cannabis extract capsules

| Zajicek 2003Adverse eventsCannabis extract: Bladder 26%; Gastrointestinal 37%; Pain 24%; Depression or anxiety 9%; Vision 8%; Infection 16%; Dizzy or lightheadedness 50%; Dry mouth 20%; Weakness or reduced mobility 23%; Sleep 40%; Spasms or stiffness 33%; Tremor or lack of coordination 10%; Numbness of paraesthesia 7%; Miscellaneous 30%; Improvement in symptoms 1%Placebo: Bladder 23%; Gastrointestinal 20%; Pain 32%; Depression or anxiety 8%; Vision 2%; Infection 17%; Dizzy or lightheadedness 18%; | |
|--|--|

| Study | Adverse events reported |
|---------|--|
| | Dry mouth 7%; Weakness or reduced mobility 20%; Sleep 33%; Spasms or stiffness 33%; Tremor or lack of coordination 8%; Numbness of paraesthesia 7%; Miscellaneous 22%; Improvement in symptoms 0.5% |
| | Serious adverse events |
| | Cannabis extract: MS relapse or possible relapse 0.5%; Urinary tract infection 0.5%; Pneumonia 0.5%; Blocked/insertion of suprapubic catheter 0.5%; Constipation 0.5%; Grand mal seizures 0.5%; Other 3% |
| | Placebo: MS relapse or possible relapse 4%; Urinary tract infection 2%; Pneumonia 0.5%; Blocked/insertion of suprapubic catheter 1%; Constipation 2%; Grand mal seizures 0.5%; Other 1% |
| Zajicek | Adverse events |
| 2005 | Cannabis extract: Bladder 18%; Depression or anxiety 6%; Dizziness or light-headedness 13%; Dry mouth 1%; Falls 7%; Fatigue or sleep disturbance 8%; Gastrointestinal 15%; Infection 15%; Memory or concentration 2%; Miscellaneous 11%; MS relapse or exacerbation 8%; Numbness or paraesthesia 5%; Other skin problem 5%; Pain 23%; Pressure sores 1%; Spasms or stiffness 21%; Tremor or lack of coordination 2%; Vision symptoms 2%; Weakness or reduced mobility 14% |
| | Placebo: Bladder 24%; Depression or anxiety 5%; Dizziness or light- headedness 3%; Dry mouth 1%; Falls 4%; Fatigue or sleep disturbance 11%; Gastrointestinal 9%; Infection 14%; Memory or concentration 1%; Miscellaneous 9%; MS relapse or exacerbation 6%; Numbness or paraesthesia 4%; Other skin problem 7%; Pain 13%; Pressure sores 3%; Spasms or stiffness 19%; Tremor or lack of coordination 2%; Vision symptoms 0.5%; Weakness or reduced mobility 18% |
| | Serious adverse events |
| | Cannabis extract: Relapse/possible relapse 4%; Urinary tract infection 1%; Pneumonia/chest infection 3%; Seizure 0.5%; Insertion of baclofen pump 1%; Limb fracture 0.5%; Other 2% |
| | Placebo: Relapse/possible relapse 2%; Urinary tract infection 2%; Pneumonia/chest infection 1%; Seizure 1%; Limb fracture 0.5%; Other 4% |
| Zajicek | Adverse events experienced by ≥10% participants |
| 2012 | Cannabis extract: Dizziness 46%; Urinary tract infection 15%; Dry mouth 23%; Headache 11%; Asthenia 13%; Fatigue 14% |
| | Placebo: Dizziness 7%; Urinary tract infection 12%; Dry mouth 8%; Headache 12%; Asthenia 8%; Fatigue 6% |

Motor neurone disease

THC:CBD oromucosal spray

| Study | Adverse events reported |
|-----------|--|
| Riva 2019 | Most common adverse events |
| | THC: CBD spray: General disorders (Asthenia 24%; Malaise 3%); Nervous system disorders (Dizziness 7%; Balance disorder 3%; Memory impairment 3%; Somnolence 17%; Syncope 7%; Tremors 3%; Spasticity 3%); Psychiatric disorders (Anxiety 3%; Agitation 3%); Vertigo 17%; Blurred vision 3%; Palpitations 3%; Gastrointestinal disorders (Dry mouth 3%; Nausea 10%; Oral pain 3%); Fall 3% |
| | Placebo: General disorders (Asthenia 3%); Nervous system disorders (Somnolence 3%); Gastrointestinal disorders (Dry mouth 3%; Oral mucosal disorder 3%); Skin and subcutaneous tissue disorders (Erythema 3%; Skin exfoliation 3%; Pruritus 3%) |

THC capsules (synthetic THC)

| Study | Adverse events reported |
|----------------|---|
| Wissel 2006 | Adverse events |
| 2000 | THC: Drowsiness (15%); Slight weakness in lower limbs |
| | Placebo: Drowsiness (8%); Slight dysphagia (8%) |
| | Severe adverse events |
| | THC: MS relapse (8%); Lower limb weakness (8%) |
| | Placebo: No severe adverse events |

Spinal cord injury

Nabilone

| Study | Adverse events reported |
|------------------|--|
| Pooyania 2010 | THC: Drowsiness 27%; Dry mouth and asthenia 18%; Mild vertigo 18%; Mild ataxia, headache and lack of motivation 9% |
| | Adverse events not reported for placebo |

Appendix J – Excluded studies

Clinical studies

| Study | Reason for exclusion |
|--|---|
| Abo Youssef, Nadim, Schneider, Marc P., Mordasini, Livio et al. (2017) Cannabinoids for treating neurogenic lower urinary tract dysfunction in patients with multiple sclerosis: a systematic review and meta-analysis. BJU international 119(4): 515-521 | The relevant symptoms are not included |
| Anonymous (2014) Delta-9-tetrahydrocannabinol + cannabidiol (New Drug). Prescrire International 23(150): 145-148 | Not a relevant study design |
| Anonymous (2014) Delta-9-tetrahydrocannabinol + cannabidiol. A reasonable option for some patients with multiple sclerosis. Prescrire international 23(150): 145-8 | Narrative review |
| Aragona, Massimiliano, Onesti, Emanuela, Tomassini, Valentina et al. (2009) Psychopathological and cognitive effects of therapeutic cannabinoids in multiple sclerosis: a double-blind, placebo controlled, crossover study. Clinical neuropharmacology 32(1): 41-7 | The relevant symptoms are not included |
| Beard, S.; Hunn, A.; Wight, J. (2004) Treatments for spasticity and pain in multiple sclerosis: a systematic review. Health Technology Assessment: 24 | No outcomes of interest |
| Behm, Kate and Morgan, Prue (2018) The effect of symptom-controlling medication on gait outcomes in people with multiple sclerosis: a systematic review. Disability and rehabilitation 40(15): 1733-1744 | Review article. The bibliography was reviewed for possible includes |
| Bravo-Soto, Gonzalo A. and Juri, Carlos (2017) Are cannabinoids effective for Parkinson's disease?. Son efectivos los cannabinoides en la enfermedad de Parkinson? 17(suppl2): e6974 | The relevant symptoms are not included |
| Conte, Antonella, Bettolo, Chiara Marini, Onesti, Emanuela et al. (2009) Cannabinoid- induced effects on the nociceptive system: a neurophysiological study in patients with | Experimental pain model and used electrophysiological outcomes |

| Study | Reason for exclusion |
|--|---|
| secondary progressive multiple sclerosis. European journal of pain (London, England) 13(5): 472-7 | |
| da Rovare, Victoria P., Magalhaes, Gabriel P. A., Jardini, Guilherme D. A. et al. (2017) Cannabinoids for spasticity due to multiple sclerosis or paraplegia: A systematic review and meta-analysis of randomized clinical trials. Complementary therapies in medicine 34: 170-185 | Review article. The bibliography was reviewed for possible includes |
| Devinsky, O., Nabbout, R., Miller, I. et al. (2017) Maintenance of long-term safety and efficacy of cannabidiol (CBD) treatment in dravet syndrome (DS): results of the open- label extension (OLE) trial (GWPCARE 5). Developmental medicine and child neurology. Conference: 44th annual conference of the british paediatric neurology association, BPNA 2018. United kingdom 59(supplement4): 126 | Conference abstract |
| Farzaei, Mohammad Hosein, Shahpiri, Zahra, Bahramsoltani, Roodabeh et al. (2017) Efficacy and Tolerability of Phytomedicines in Multiple Sclerosis Patients: A Review. CNS drugs 31(10): 867-889 | Review article. The bibliography was reviewed for possible includes |
| Flachenecker, Peter (2013) A new multiple sclerosis spasticity treatment option: effect in everyday clinical practice and cost-effectiveness in Germany. Expert review of neurotherapeutics 13(3suppl1): 15-9 | Observational study. No control group |
| Flachenecker, Peter; Henze, Thomas; Zettl, Uwe K. (2014) Nabiximols (THC/CBD oromucosal spray, Sativex) in clinical practiceresults of a multicenter, non-interventional study (MOVE 2) in patients with multiple sclerosis spasticity. European neurology 71(56): 271-9 | Observational study. No control group |
| Fox, P. and Zajicek, J. (2001) A multicentre randomised controlled trial of cannabinoids in multiple sclerosis. JNS 187(suppl1) | This article is no longer available from any source |
| Fox, P., Bain, P. G., Glickman, S. et al. (2004) The effect of cannabis on tremor in patients with multiple sclerosis. Neurology 62(7): 1105-9 | The relevant symptoms are not included |
| Freeman, R. M., Adekanmi, O., Waterfield, M. R. et al. (2006) The effect of cannabis on urge incontinence in patients with multiple sclerosis: a multicentre, randomised placebo- | The relevant symptoms are not included |

| Study | Reason for exclusion |
|---|--|
| controlled trial (CAMS-LUTS). International urogynecology journal and pelvic floor dysfunction 17(6): 636-41 | |
| Fu, Xiying, Wang, Yanqiao, Wang, Can et al. (2018) A mixed treatment comparison on efficacy and safety of treatments for spasticity caused by multiple sclerosis: a systematic review and network meta-analysis. Clinical rehabilitation 32(6): 713-721 | Review article. The bibliography was reviewed for possible includes |
| Gras, Adrien and Broughton, Julie (2016) A cost-effectiveness model for the use of a cannabis-derived oromucosal spray for the treatment of spasticity in multiple sclerosis. Expert review of pharmacoeconomics & outcomes research 16(6): 771-779 | Cost-effectiveness model |
| Green, Anita J. and De-Vries, Kay (2010) Cannabis use in palliative care - an examination of the evidence and the implications for nurses. Journal of clinical nursing 19(1718): 2454-62 | Review article. The bibliography was reviewed for possible includes |
| Grotenhermen, F. (2004) Cannabinoids do not reduce objective measurements in muscle spasticity, but people with multiple sclerosis perceive some benefit. Evidence-Based Healthcare 8(3): 159-161 | Letter to the editor |
| Haupts, M., Jonas, A., Witte, K. et al. (2015) Influence of optimized anti-spastic pre- treatment on the efficacy and tolerability of THC: CBD oromucosal spray in multiple sclerosis spasticity patients. A post-hoc RCT data analyses. Multiple sclerosis (houndmills, basingstoke, england) 23(11suppl1): 708-709 | Post-hoc data that does not provide any additional information on the outcomes of interest |
| Haupts, M., Vila, C., Jonas, A. et al. (2016) Influence of Previous Failed Antispasticity Therapy on the Efficacy and Tolerability of THC: CBD Oromucosal Spray for Multiple Sclerosis Spasticity. European neurology 75(56): 236-243 | Conference abstract |
| Herzog, Samuel, Shanahan, Marian, Grimison, Peter et al. (2018) Systematic Review of the Costs and Benefits of Prescribed Cannabis-Based Medicines for the Management of Chronic Illness: Lessons from Multiple Sclerosis. PharmacoEconomics 36(1): 67-78 | No outcomes of interest |

| Study | Reason for exclusion |
|---|---|
| Hobart, J. C. and Zajicek, J. P. (2012) Cannabis as a symptomatic treatment for MS: clinically meaningful MUSEC to the stiffness and walking problems of people with MS. Multiple sclerosis. 18(4suppl1): 247 | Conference abstract |
| Izquierdo, Guillermo (2017) Multiple sclerosis symptoms and spasticity management: new data. Neurodegenerative disease management 7(6s): 7-11 | Review article. The bibliography was reviewed for possible includes |
| Katona, S., Kaminski, E., Sanders, H. et al. (2005) Cannabinoid influence on cytokine profile in multiple sclerosis. Clinical and experimental immunology 140(3): 580-5 | No outcomes of interest |
| Keating, Gillian M. (2017) Delta-9-Tetrahydrocannabinol/Cannabidiol Oromucosal Spray (Sativex): A Review in Multiple Sclerosis-Related Spasticity. Drugs 77(5): 563-574 | Narrative review |
| Killestein, J., Hoogervorst, E. L. J., Reif, M. et al. (2002) Safety, tolerability, and efficacy of orally administered cannabinoids in MS. Neurology 58(9): 1404-7 | Data not in an extractable format |
| Lakhan, Shaheen E. and Rowland, Marie (2009) Whole plant cannabis extracts in the treatment of spasticity in multiple sclerosis: a systematic review. BMC neurology 9: 59 | Review article. The bibliography was reviewed for possible includes |
| Leocani, L., Nuara, A., Houdayer, E. et al. (2014) Effect of THC-CBD oromucosal spray (Sativex) on measures of spasticity in multiple sclerosis: a doubleblind, placebo- controlled, crossover study. Multiple sclerosis (houndmills, basingstoke, england) 20(1suppl1): 498 | Conference abstract |
| Lus, G., Cantello, R., Danni, M. C. et al. (2017) "Taste", a pilot study: palatability and oral cavity tolerability of Sativex and possible improvement measures in multiple sclerosis patients with resistant spasticity. Multiple sclerosis journal. Conference: 7th joint ECTRIMS-ACTRIMS, MSPARIS2017. France 23(3supplement1): 996-997 | Conference abstract |
| Lus, G., Cantello, R., Danni, M. C. et al. (2018) Palatability and oral cavity tolerability of THC: CBD oromucosal spray and possible improvement measures in multiple sclerosis patients with resistant spasticity: a pilot study. Neurodegenerative disease management 8(2): 105-113 | The relevant symptoms are not included |

| Study | Reason for exclusion |
|---|---|
| Maccarrone, Mauro, Maldonado, Rafael, Casas, Miguel et al. (2017) Cannabinoids therapeutic use: what is our current understanding following the introduction of THC, THC:CBD oromucosal spray and others?. Expert review of clinical pharmacology 10(4): 443-455 | Narrative review |
| Marinelli, L., Balestrino, M., Mori, L. et al. (2017) A randomized controlled cross-over double blind study protocol on THC/CBD oromucosal spray as an add-on therapy for post-stroke spasticity. Clinical neurophysiology. Conference: 62nd national congress of the italian society for clinical neurophysiology. Italy 128(12): e421 | Conference abstract |
| Markova, J. (2017) Sativex as Add-on therapy Vs. further optimized first-line ANTispastics (SAVANT) in resistant multiple sclerosis spasticity double blind randomized clinical trial. Multiple sclerosis journal. Conference: 7th joint ECTRIMS- ACTRIMS, MSPARIS2017. France 23(3supplement1): 990 | Conference abstract |
| Markova, Jolana (2019) Newest evidence for tetrahydrocannabinol:cannabidiol oromucosal spray from randomized clinical trials. Neurodegenerative disease management | Review article. The bibliography was reviewed for possible includes |
| Maurer, M., Henn, V., Dittrich, A. et al. (1990) Delta-9-tetrahydrocannabinol shows antispastic and analgesic effects in a single case double-blind trial. European archives of psychiatry and clinical neuroscience 240(1): 1-4 | Case study with one patient |
| Meuth, Sven G.; Vila, Carlos; Dechant, Kerry L. (2015) Effect of Sativex on spasticity- associated symptoms in patients with multiple sclerosis. Expert review of neurotherapeutics 15(8): 909-18 | Narrative review |
| Meza, Rodrigo, Pena, Javier, Garcia, Karen et al. (2017) Are cannabinoids effective in multiple sclerosis?. 17(suppl1): e6865 | Non-English language article |
| Ng, Louisa, Khan, Fary, Young, Carolyn A. et al. (2017) Symptomatic treatments for amyotrophic lateral sclerosis/motor neuron disease. The Cochrane database of systematic reviews 1: cd011776 | No outcomes of interest |

| Study | Reason for exclusion |
|--|---|
| Nielsen, Suzanne, Germanos, Rada, Weier, Megan et al. (2018) The Use of Cannabis and Cannabinoids in Treating Symptoms of Multiple Sclerosis: a Systematic Review of Reviews. Current neurology and neuroscience reports 18(2): 8 | Review article. The bibliography was reviewed for possible includes |
| Notcutt, W., Langford, R., Davies, P. et al. (2012) A placebo-controlled, parallel-group, randomized withdrawal study of subjects with symptoms of spasticity due to multiple sclerosis who are receiving long-term Sativex (nabiximols). Multiple sclerosis (Houndmills, Basingstoke, England) 18(2): 219-28 | Withdrawal study |
| Otero-Romero, Susana, Sastre-Garriga, Jaume, Comi, Giancarlo et al. (2016) Pharmacological management of spasticity in multiple sclerosis: Systematic review and consensus paper. Multiple sclerosis (Houndmills, Basingstoke, England) 22(11): 1386- 1396 | Review article. The bibliography was reviewed for possible includes |
| Paisley, S., Beard, S., Hunn, A. et al. (2002) Clinical effectiveness of oral treatments for spasticity in multiple sclerosis: a systematic review. Multiple Sclerosis 8(4): 319-329 | No outcomes of interest |
| Paolicelli, D., Direnzo, V., Manni, A. et al. (2015) Long-Term Data of Efficacy, Safety, and Tolerability in a Real-Life Setting of THC/CBD Oromucosal Spray-Treated Multiple Sclerosis Patients. Journal of Clinical Pharmacology | Observational study. No control group |
| Petro, D. J. and Ellenberger, C., Jr. (1981) Treatment of human spasticity with delta 9- tetrahydrocannabinol. Journal of clinical pharmacology 21(s1): 413S-416S | Unclear what scale was used to assess spasticity |
| Rog, David J. (2010) Cannabis-based medicines in multiple sclerosisa review of clinical studies. Immunobiology 215(8): 658-72 | Review article. The bibliography was reviewed for possible includes |
| Sacca, F., Pane, C., Carotenuto, A. et al. (2016) The use of medical-grade Cannabis (Bedrocan) in patients non-responders to nabiximols (sativex). Multiple sclerosis (Houndmills, Basingstoke, England) conference32ndcongressoftheeuropeancommitteefortreatmentandresearchinmultiplescl erosisectrims2016unitedkingdomconferencestart20160914conferenceend2016091722: 686 | Conference abstract |

| Study | Reason for exclusion |
|---|---|
| Serpell, Michael G.; Notcutt, William; Collin, Christine (2013) Sativex long-term use: an open-label trial in patients with spasticity due to multiple sclerosis. Journal of neurology 260(1): 285-95 | Observational study. No control group |
| Shakespeare, D. T.; Boggild, M.; Young, C. (2003) Anti-spasticity agents for multiple sclerosis. The Cochrane database of systematic reviews: cd001332 | Review article. The bibliography was reviewed for possible includes |
| Slof, J. and Gras, A. (2012) Sativex in multiple sclerosis spasticity: A cost-effectiveness model. Expert Review of Pharmacoeconomics and Outcomes Research 12(4): 525-538 | Cost-effectiveness model |
| Syed, Yahiya Y.; McKeage, Kate; Scott, Lesley J. (2014) Delta-9- tetrahydrocannabinol/cannabidiol (Sativex): a review of its use in patients with moderate to severe spasticity due to multiple sclerosis. Drugs 74(5): 563-78 | Review article. The bibliography was reviewed for possible includes |
| Thaera, Greg M., Wellik, Kay E., Carter, Jonathan L. et al. (2009) Do cannabinoids reduce multiple sclerosis-related spasticity?. The neurologist 15(6): 369-71 | Review article. The bibliography was reviewed for possible includes |
| Turner, S.; Kumar, R.; Fairhurst, C. (2017) Safety, efficacy and tolerability of oro- mucosal tetrahydrocannabinol/cannabidiol therapy to reduce spasticity in children and adolescents. results of a multicentre, double blind placebo controlled trial. Developmental medicine and child neurology. Conference: 44th annual conference of the british paediatric neurology association, BPNA 2018. United kingdom 59(supplement4): 12-13 | Conference abstract |
| Ungerleider, J. T., Andyrsiak, T., Fairbanks, L. et al. (1987) Delta-9-THC in the treatment of spasticity associated with multiple sclerosis. Advances in alcohol & substance abuse 7(1): 39-50 | Unclear what scale was used to assess spasticity |
| Van Amerongen, G., Beumer, T., Killestein, J. et al. (2014) Individualized dosing of a novel oral DELTA9-THC formulation improves subjective spasticity and pain in patients with progressive multiple sclerosis. Multiple sclerosis (houndmills, basingstoke, england) 20(1suppl1): 478-479 | Conference abstract |

| Study | Reason for exclusion |
|--|---|
| Vaney, C., Heinzel-Gutenbrunner, M., Jobin, P. et al. (2004) Efficacy, safety and tolerability of an orally administered cannabis extract in the treatment of spasticity in patients with multiple sclerosis: a randomized, double-blind, placebo-controlled, crossover study. Multiple sclerosis (Houndmills, Basingstoke, England) 10(4): 417-24 | Cross-over trial with inadequate washout period (<1 week) |
| Vermersch, Patrick (2011) Sativex() (tetrahydrocannabinol + cannabidiol), an endocannabinoid system modulator: basic features and main clinical data. Expert review of neurotherapeutics 11(4suppl): 15-9 | Narrative review |
| Wade, D. T., Makela, P. M., House, H. et al. (2006) Long-term use of a cannabis-based medicine in the treatment of spasticity and other symptoms in multiple sclerosis. Multiple sclerosis (Houndmills, Basingstoke, England) 12(5): 639-45 | Single-arm follow-up study |
| Wade, Derick T., Collin, Christine, Stott, Colin et al. (2010) Meta-analysis of the efficacy and safety of Sativex (nabiximols), on spasticity in people with multiple sclerosis. Multiple sclerosis (Houndmills, Basingstoke, England) 16(6): 707-14 | Secondary publication of existing studies without additional data |
| Wright, S.; Vachova, M. M.; Novakova, I. (2013) The effect of long-term treatment with a prescription cannabisbased THC: CBD oromucosal spray on cognitive function and mood: a 12 month double blind placebo-controlled study in people with spasticity due to multiple sclerosis. Multiple sclerosis. 19(11suppl1): 572-573 | Conference abstract |
| Zajicek, J.; Ball, S.; Wright, D.; Vickery, J. et al. (2013) Effect of dronabinol on progression in progressive multiple sclerosis (CUPID): a randomised, placebo-controlled trial. The Lancet. 12(9): 857-865 | The relevant symptoms are not included |
| Zettl, Uwe K., Rommer, Paulus, Hipp, Petra et al. (2016) Evidence for the efficacy and effectiveness of THC-CBD oromucosal spray in symptom management of patients with spasticity due to multiple sclerosis. Therapeutic advances in neurological disorders 9(1): 9-30 | Narrative review |

Economic studies

| Study | Reason for exclusion |
|---|--|
| Bellnier, T., Brown, G. W., & Ortega, T. R. (2018). Preliminary evaluation of the efficacy, safety, and costs associated with the treatment of chronic pain with medical cannabis. The mental health clinician, 8(3): 110–115. | Not a cost-utility analysis |
| Flachenecker P. (2013). A new multiple sclerosis spasticity treatment option: effect in everyday clinical practice and cost-effectiveness in Germany. Expert Rev Neurother, 13(3 Suppl 1):15-19. | Non-UK evaluation |
| Herzog, S., Shanahan, M., Grimison, P., Tran, A., Wong, N., Lintzeris, N., Simes, J., Stockler, M., Morton, R. L. (2018). Systematic Review of the Costs and Benefits of Prescribed Cannabis-Based Medicines for the Management of Chronic Illness: Lessons from Multiple Sclerosis. Pharmacoeconomics, 36(1):67-78. | Systematic review |
| Slof, J., Gras, A. (2012). Sativex in multiple sclerosis spasticity: a cost-effectiveness model. Expert Rev Pharmacoecon Outcomes Res, 12(4):439-441. | Non-UK evaluation |
| Lu, L., Pearce, H., Roome, C., Shearer, J., Lang, I. A., Stein, K. (2015). Erratum to: cost effectiveness of Oromucosal cannabis-based medicine (Sativex(®)) for spasticity in multiple sclerosis. Pharmacoeconomics, 33(6):611. | Erratum |
| Slof, J., Ruiz, L., Vila, C. (2015). Cost-effectiveness of Sativex in multiple sclerosis spasticity: new data and application to Italy. Expert Rev Pharmacoecon Outcomes Res, 15(3):379-391. | Editorial |
| Ball, S., Vickery, J., Hobart, J., Wright, D., Green, C., Shearer, J., Nunn, A., Cano, M. G., MacManus, D., Miller, D., Mallik, S., Zajicek, J. (2015). The Cannabinoid Use in Progressive Inflammatory brain Disease (CUPID) trial: a randomised double-blind placebo-controlled parallel-group multicentre trial and economic evaluation of | Evaluation of cannabis to slow MS progression, rather than to treat spasticity |

| Study | Reason for exclusion |
|--|-----------------------------|
| cannabinoids to slow progression in multiple sclerosis. Health technology assessment (Winchester, England), 19(12), vii–187. | |
| Bellnier, T., Brown, G. W., & Ortega, T. R. (2018). Preliminary evaluation of the efficacy, safety, and costs associated with the treatment of chronic pain with medical cannabis. The mental health clinician, 8(3): 110–115. | Not a cost-utility analysis |

1 Appendix K – Research recommendations

2 3

4

What is the clinical and cost effectiveness of cannabis based medicinal products for people with spasticity? In particular, what is the impact of spasticity on improvements in quality of life?

5 Sixteen studies were identified which examined the clinical effectiveness of cannabis-based

- 6 medicinal products. These studies identified the effectiveness of interventions such as
- 7 THC:CBD oromucosal spray for treating spasticity in people with multiple sclerosis. However,
- 8 there was limited evidence for other cannabis-based medicinal products and for conditions
- 9 other than multiple sclerosis. In particular, there was limited evidence on the effects of a10 change in spasticity on quality of life.
- 11 Further research is needed using a robust study design such as a parallel RCT to explore the
- 12 clinical and cost effectiveness of cannabis-based medicinal products as an adjunct to optimal
- 13 therapy in children and adults with spasticity. This should include the development of a
- 14 quality of life questionnaire validated specifically for people with spasticity. Studies should be
- 15 UK based. Research in this area is essential to inform future updates of key
- 16 recommendations in this guidance which in turn can help improve patient outcomes.
- 17

| PICO | Population: Adults and children with spasticity who haven't fully responded to optimal treatment |
|------|--|
| | Specific subgroups: |
| | People with cerebral palsy |
| | |
| | Interventions: |
| | Cannabis based product defined as: |
| | 1. A cannabis-based product for medicinal use that is a preparation or other product, other than one to which paragraph 5 of part 1 of schedule 4 applies, which: |
| | is or contains cannabis, cannabis resin, cannabinol or a cannabinol derivative (not being dronabinol or its stereoisomers) |
| | is produced for medicinal use in humans; and |
| | is a medicinal product, or |
| | a substance or preparation for use as an ingredient of, or in the production of an ingredient of, a medicinal product (MDR 2018 regulations) |
| | 2. Synthetic compounds which are identical in structure to naturally occurring cannabinoids such as delta-9-tetrahydrocannabinol (THC) for example dronabinol |
| | 3. Licensed products Sativex and nabilone |
| | 4. Plant-derived cannabinoids such as pure cannabidiol |
| | Cannabis based product used as an adjunct to optimal therapy |
| | |
| | Comparator: Placebo, Optimal therapy |
| | |

| Current evidence base | Outcomes: 30% or greater improvement in spasticity Change in spasticity measured using any validated scale which measures spasticity Quality of life using any validated scale for spasticity Serious adverse events Adverse events including but not limited to: sleep problems, fatigue, road traffic accidents, psychological distress, dizziness, headache, confusion state, paranoia, psychosis, substance dependence, diarrhoea at the start of treatment Withdrawals due to adverse events Substance abuse due to the use of cannabis-based medicinal product. Misuse/diversion Hepatic or renal failure 16 RCTS (13 parallel RCTS, 3 crossover RCTs) |
|-----------------------|--|
| Study design | Randomised controlled trial |
| Other comments | Study should be adequately powered. |
| | |

1 Appendix L – Health Economics Evidence Tables

| Study, population, country and quality | Data sources | Other comments | Cost | Effect | | Conclusions | Uncertainty |
|--|---|--|---|--|---|--|--|
| Gras et al. (2016) Patients with moderate to severe | Treatment effects Taken from the pivotal trial (Novotna et al. 2011), an enriched design randomised | The analysis took a Welsh NHS and PSS perspective. | THC: CBD sp 102,337 £GBP | ray + SoC 11.00 QALYs | | "Treatment with a cannabis- derived oromucosal spray to be cost- | "PSA using unit cost, resource utilization rates, resource quantities, utility |
| MS spasticity (NRS score ≥ 4, measured using the spasticity 0–10 NRS) who had not responded | controlled trial. (n=572 at the enrichment phase, n=241 double-blind randomised). THC: CBD spray n=124. Placebo n=117. Mean age was 48.9 years (SD 9.63) overall and 48.6 years (SD | 30-year time horizon. Both utilities and costs were discounted at a rate of 3.5% | SoC alone 98,501 £GBP Incremental cost (95% | 10.65 QALYs Incremental effect (95% | | effective at the willingness-to- pay threshold of £30,000 in Wales for the treatment of | values, and discount rate highlighted that under plausible parameter variation, |
| adequately to other anti-spasticity | 9.33) during the double-blind phase. | per year. | CI) THC: CBD sp | CI) ray + SoC vs. S | ICER SoC alone | spasticity in MS, and to be dominant, if | treatment with THC: CBD spray remains a cost- |
| medication. The study was conducted in the UK | Costs and resource use Resource use was based on a published clinical expert survey (Stevenson et al. 2015), including community-based visits outpatient clinic visits A&E | Funded by the manufacturer. | 3,836 £GBP (464 to 6,248) | 0.35 QALYs (0.30 to 0.40) | 10,891 £GBP per QALY gained (1,324 to 18,167) | home carer costs were included." | effective use of NHS resources (100% probability at £30,000 per QALY gained)" |
| Directly applicable | visits, outpatient clinic visits, A&E visits, hospital admissions, home care visits, equipment costs | | | | | | |

| Study, population, | | | | | | |
|---|---|----------------|------|--------|-------------|-------------|
| country and quality | Data sources | Other comments | Cost | Effect | Conclusions | Uncertainty |
| Very serious limitations ^{a, b, c, d, e,} | (such as wheelchairs, walking aids). | | | | | |
| f, g | Costs were taken from the Department of Health (DoH) NHS reference costs 2012-2013 and Unit costs of health and social care (PSSRU 2013). | | | | | |
| | Utility | | | | | |
| | Measured using the EQ-5D, in line with the NICE reference case. EQ-5D data were based on the available data from the pivotal trial (Novotna et al. 2011). | | | | | |

state 4 and 5) were very similar. The model was unlikely to show any substantial benefit from preventing patients moving to the most severe health state.

(b) It is not appropriate to extrapolate short-term RCT data (4+12 weeks, Novotna et al. 2011) to a 30-year model time horizon.

(c) The model did not include adverse events and might favour THC: CBD spray strategy.

(d) It is unclear how the transition probability was derived from the RCT (Novatna et al. 2011), as the RCT might not have many (or any) patients with very low NRS or very high NRS (inclusion criteria specified that patients had ≥4 in NRS at baseline).

(e) Resource use data were based on subjective estimates in a healthcare professional survey. The model also assumed all resource use was attributed to spasticity alone while some of the costs might overlap with the management costs of MS patients.

(f) The model did not explore the uncertainty of the transition probabilities or the discontinuations in the probabilistic sensitivity analysis.

(g) Potential conflict of interest as this study was funded by the manufacturer of THC: CBD spray.

| Study, population, country and | | 0 | Cost (95% | Effect (95% | | | |
|--|---|--|---------------------------------|-----------------------------------|-----------------------------------|---|---|
| quality | Data sources | Other comments | | CI) | 4 | Conclusions | Uncertainty |
| Lu et al. (2012) | Treatment effects Treatment withdraw rates taken from the pivotal trial (Novotna et | The analysis took a UK NHS perspective. | 8,925 £GBP | | treatment | "Based on available evidence and using the NICE | "Using a willingness-to-pay threshold of £30,000 per |
| Patients with spasticity due to | al. 2011), an enriched design randomised controlled trial. | | Standard trea | tment alone | | willingness-to- pay threshold of | QALY, |
| MS and did not respond adequately to oral anti- | (n=572 at the enrichment phase, n=241 double-blind randomised). THC: CBD spray n=124. Placebo | 5-year time horizon. Both utilities and costs were | | 2.2167 QALYs | | £20,000 – 30,000 per QALY, THC: | it is unlikely THC: CBD spray is cost effective |
| spasticity medication. | n=117. Mean age was 48.9 years (SD 9.63) overall and 48.6 years (SD | discounted at a rate of 3.5% per year. | Incremental cost (95% CI) | Incremental effect (95% CI) | ICER | CBD spray as an add-on to oral anti-spasticity | compared with oral medicines alone |
| The study was conducted in the | 9.33) during the double-blind phase. | Fundad by the | THC: CBD sp Standard trea | ray + standard tment alone | treatment vs. | medicines appears unlikely to be cost | for patients at 50 years of age with spasticity due to |
| UK. Directly | Costs and resource use Resource use was based on | Funded by the NIHR through PenCLAHRC. | 7,627 £GBP (-2246 to 394) | 0.1548 QALYs (- 0.0298 to | 49,257 £GBP per QALY gained | effective compared with standard treatment (oral | MS (the probability of THC: CBD spray being cost |
| applicable | expert opinions and only | | | 0.0418) | | medicines alone or combined with | effective is |
| Potentially serious limitations ^{a, b, c} | consisted of clinical visits. Costs were taken from the NHS reference costs 2009. | | | | | treatment with botulinum toxin injections or a baclofen intrathecal | 10.2%)." |

| Study, population, country and quality | Data sources | Other comments | Cost (95% Cl) | Effect (95% Cl) | Conclusions | Uncertainty |
|--|---|----------------|------------------|--------------------|---|-------------|
| | Utility Measured using the EQ-5D, in line with the NICE reference case. EQ-5D data were based on a conference presentation (Montalban et al. 2009 using data the RCT by Novotna et al. 2011). | | | | pump) at the current acquisition costs for the agent." | |

(a) The model examined the transition from treatment response to treatment withdrawal. However, as the response is defined as a relative effect (reduction of ≥20% on the NRS for spass the definition did not match to our protocol for the response (reduction of ≥30% on the NRS for spasticity). Additionally, the model did not explore the absolute changes in NRS scores.
(b) The model did not include adverse events and might favour THC: CBD spray strategy.
(c) Resource use data were based on expert opinions and only consisted of clinical visits. The model underestimated the resource use associated management for spasticity.

1 Appendix M – Cost-utility analysis

2 Background

3 Following the legislation changes and the Home Office announcement in October 2018,

4 doctors on the Specialist Register of the General Medical Council will be able to prescribe 5 cannabis-based medicinal products.

6 NICE has never produced an economic analysis to determine the cost-effectiveness of

7 medicinal cannabis in spasticity, albeit THC: CBD spray (Sativex) has been licensed by the

8 MHRA as a treatment for spasticity in multiple sclerosis (MS) under Schedule 4 of the 2001 9 Regulations

9 Regulations.

10 NICE has previously considered a published cost-effectiveness analysis of THC: CBD spray

in MS spasticity within the guideline of multiple sclerosis in adults (CG186) and the advisory

committee did not recommend its use because they concluded it was not a cost-effective
 treatment.

14 Given the recent legislation changes and more recent data became available, the committee

15 was interested in developing a de novo economic model to examine the cost-effectiveness of

16 medicinal cannabis in patients with spasticity who had not responded adequately to any

17 standard oral anti-spasticity medications.

18 Methods

19 **Population, interventions/comparators and outcomes**

20 The objective of this analysis is to develop a de novo economic model to estimate the cost-

21 effectiveness of the cannabis-derived medicinal products as a treatment option for spasticity.

22 The target population in the model are patients with spasticity who had not responded

23 adequately to any standard spasticity treatment.

The model compared the costs and effectiveness of the standard of care (SoC) plus cannabis to the standard of care alone. The standard of care is defined as any interventions that would usually be used in this patient group, including licensed oral anti-spasticity medications if appropriate (although our group are, by definition, non-responders to these). It is assumed that all patients in the cannabis strategy received a cannabis-derived medicinal product as an add-on treatment to the standard of care. The committee agree that this is

30 consistent with the existing clinical practice.

31 Outcomes were measured in quality-adjusted life years (QALYs). The incremental cost-32 effectiveness ratio (ICER) is expressed as a cost per QALY.

The analysis was conducted from the perspective of NHS and Personal Social Services (PSS) in the UK and considered only the costs and outcomes which were relevant to this

35 guideline. Productivity loss and carer's QALYs were not considered.

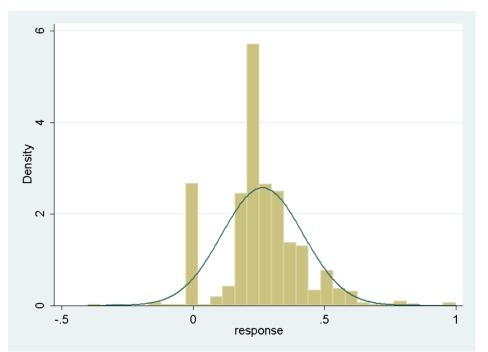
36 Model structure

37 This section is intended to give a structural overview of the model and its underpinning

assumptions. Derivation of parameters is discussed in the Model Parameters section.

A Markov model was constructed in Excel. The model adopted a 4-week cycle length. All transition probabilities were adjusted accordingly using a standard methodology (Miller and Homan, 1994). The time horizon for the base case analysis was 5 years. The committee agreed that there is no evidence to suggest that medicinal cannabis would impact the mortality of patients with spasticity and that most of the available evidence is short term in nature. A short time horizon is therefore appropriate. A longer time horizons of 10, 20 and 30 years were considered in the sensitivity analysis.

8 We considered structuring our model in a similar way to the chronic pain model produced for 9 this guideline, which tied NRS scores to costs and HRQoL but this structure would have 10 required treatment effects to be assigned specific probability distributions. We tested the 11 assumption that spasticity NRS treatment effects were normally distributed in two ways. 12 Firstly we calculated change from baseline in a publicly available dataset that included 13 >1,500 MS patients treated with CBD:THC oromucosal spray (Messina 2017) and examined 14 the histogram on percentage improvement (Figure 1).



15 Figure 1: Histogram of response in patients treated with CBD:THC

16

We also used the baseline and change from baseline NRS data from the RCTs to simulate 60,000 theoretical patients assuming bounded normal distributions, which enabled us to calculate the proportion who improved by >30% and >50% and compare the resulting relative risks with those observed in the RCTs. The results are in Table 2: Comparison of Relative Risks derived from Simulations and RCTsTable 2 and show reasonable agreement at the 30% level but poor agreement at the 50% level.

23

24 Table 2: Comparison of Relative Risks derived from Simulations and RCTs

| | Outcome | Sativex | Placebo | RR | |
|--|---------|---------|---------|----|--|
|--|---------|---------|---------|----|--|

| Estimated using continuous outcomes | | | |
|-------------------------------------|-----|-----|------|
| Proportion achieving ≥30% reduction | 35% | 31% | 1.12 |
| Proportion achieving ≥50% reduction | 17% | 15% | 1.14 |
| Taken directly from Collin 2010 | | | |
| Proportion achieving ≥30% reduction | 31% | 25% | 1.24 |
| Proportion achieving ≥50% reduction | - | - | - |

| Outcome | Sativex | Placebo | RR |
|-------------------------------------|---------|---------|------|
| Estimated using continuous outcomes | | | |
| Proportion achieving ≥30% reduction | 41% | 28% | 1.44 |
| Proportion achieving ≥50% reduction | 23% | 14% | 1.69 |
| Taken directly from Collin 2007 | | | |
| Proportion achieving ≥30% reduction | 40% | 22% | 1.83 |
| Proportion achieving ≥50% reduction | 18% | 9% | 1.86 |

2

3

| Outcome | Sativex | Placebo | RR |
|-------------------------------------|---------|---------|------|
| Estimated using continuous outcomes | | | |
| Proportion achieving ≥30% reduction | 77% | 38% | 2.02 |
| Proportion achieving ≥50% reduction | 55% | 9% | 5.94 |
| Taken directly from Markova 2018 | | | |
| Proportion achieving ≥30% reduction | 77% | 32% | 2.41 |
| Proportion achieving ≥50% reduction | - | - | - |
| | | | |
| Outcome | Sativex | Placebo | RR |
| Estimated using continuous outcomes | | | |
| Proportion achieving ≥30% reduction | 75% | 53% | 1.41 |

| Proportion achieving ≥50% reduction | 39% | 20% | 1.95 |
|-------------------------------------|-----|-----|------|
| Taken directly from Novotna 2011 | | | |
| Proportion achieving ≥30% reduction | 74% | 51% | 1.45 |
| Proportion achieving ≥50% reduction | 45% | 33% | 1.36 |

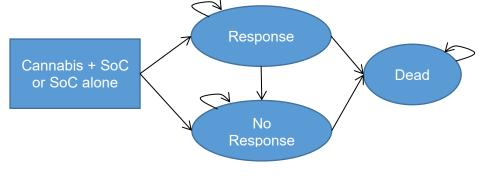
Based on these data we concluded that the continuous data were not appropriate to use and
 we would adopt a categorical model structure.

3 The model structure (see Figure 2) is designed to reflect the clinical evidence from RCTs

4 (Collin *et al.*, 2007, 2010; Novotna *et al.*, 2011; Markova *et al.*, 2019). The model structure is
5 similar to a published cost-effectiveness model funded by the National Institute for Health
6 Research (NIHR) (Lu *et al.*, 2012).

- The model focused on spasticity caused by MS as good clinical evidence was only available in this population.
- 9 Cohorts of patients were followed from the initiation of the treatment. Patients received
 10 either cannabis plus SoC or SoC alone
- Treatment response was defined as a reduction of ≥30% on the numerical rating scale
 (NRS) for spasticity
- In the cannabis strategy, patients who did not achieve a response may discontinue cannabis and receive SoC alone
- No patients who were not >30% responders continued treatment in the base case
 analysis. This is an important limitation as the committee felt that treatment might be
 offered on an ongoing basis to some >20% responders in clinical practice.
- 18 o Responders remained on treatment but were subject to treatment discontinuation, after
 19 which they transitioned to the non-responder state
- In the SoC strategy, the model assumed that a proportion of responders would lose the treatment benefit and become non-responders. This was modelled as discontinuation of the treatment benefit.
- 23 The model assumed that all patients would always receive SoC in the background.
- The half-cycle correction was incorporated to take into account that the transitions
 happened continuously throughout each cycle, not just at the end of at the beginning of
 each cycle (Sonnenberg and Beck, 1993; Naimark, Kabboul and Krahn, 2013).
- Costs and outcomes were discounted at 3.5% in line with the latest NICE reference case
 (NICE, 2013).

1 Figure 2 Model structure



2

3 Model parameters

4 **Baseline characteristics**

5 Baseline characteristics of the model cohort are based on a large observational study

6 (N=1,597) of THC: CBD spray (Sativex) in multiple sclerosis spasticity (Messina *et al.*, 2017).

7 The model assumed the mean age of the cohort at the start of the model was 51, and 47.3%

8 are male. The model also assumed that patients had a spasticity NRS of 7.5 and MS

9 expanding disability status scale (EDSS) of 6.4 at baseline. The mean NRS and EDSS were 10 based on the average of the supplementary patient-level data from (Messina *et al.*, 2017).

based on the average of the supplementary patient-level data from (Messina *et al.*, 2017).

11 In the base case analysis, the model assumed a natural progression of NRS over time that 12 NRS increased 0.227 per year, based on an increase of 1 unit in NRS took 1,609 days

13 reported in an observational study (Arroyo et al. 2011, Gras et al. 2016).

14 Treatment effects

Treatment response was defined as a reduction of ≥30% on the spasticity NRS. The clinical
 review identified four relevant RCTs of THC: CBD spray in patients with MS spasticity. No

17 evidence was available for other types of medicinal cannabis or for other indications.

Two of the 4 included RCTs allowed patients exceeding the maximum licenced daily dose (12 sprays) (Collin *et al.*, 2007, 2010) and the mean THC: CBD spray doses were 9.4 and 8.5 sprays per day respectively. The other two RCTs only allowed patients receiving the within the licenced daily dose of THC: CBD spray (Novotna *et al.*, 2011; Markova *et al.*, 2019) and the mean THC: CBD spray dose were 8.3 and 7.3 sprays per day respectively. The two within-dose RCTs had an enrichment design that all patients received and responded to THC: CBD spray for 4 weeks prior to the placebo-controlled phase.

The treatment effects of THC: CBD spray, derived from the meta-analysis in the clinical review (see <u>Appendix F</u> for details), were presented as odds ratios (ORs) compared to the placebo from the RCTs. The OR results are summarised in Table 3. The committee agreed that the model applied ORs from all four RCTs in the base case as the mean daily dose from all these trials are less than the maximum licenced dose of 12 THC: CBD sprays per day. The OR for THC: CBD spray within dose was tested in a sensitivity analysis.

1 Table 3 Treatment effects in ORs

| | ORs | |
|--|------|--------------|
| | Mean | 95% CI |
| THC: CBD spray all doses | 2.61 | 1.40 - 4.86 |
| THC: CBD spray within the licensed dose | 4.17 | 1.60 – 10.83 |
| THC: CBD spray high dose | 1.61 | 1.09 – 2.38 |

- 2 The OR results should be interpreted as follows:
- An OR of 1 indicates that there was no difference in the odds of an event between the
 active and placebo arms
- An OR <1 indicates that there are lower odds of an event in the treatment arm compared with the placebo (favours placebo)
- An OR >1 indicates that the odds of an event are higher in the treatment arm compared with the placebo (favours treatment)
- 9 We combined the reciprocal of these odds ratios with THC:CBD response data to obtain10 response in the SoC arm of the model.
- 11 We had a number of options with regard to THC:CBD response. In line with methods outlined 12 in NICE DSU Technical Support Document 13 we preferred data from the Messina registry over data from the RCTs in the base case. We also performed random effect (because i2 13 >50%) meta-analyses of response in the Collin 2007 and 2010 RCTs and of all 4 RCTs 14 combined. For this final analysis we had to account for the enrichment design and did this by 15 multiplying the proportion of 30% responders in the cannabis arm of the second phase by the 16 total number of 20% responders in the initial phase. The resulting number was divided by the 17 total N to calculate the proportion of people who would have achieved a 30% response 18 following treatment with THC:CBD. This produced data for Navotna 2011 and Markova 2018 19 20 of 33% and 43% respectively, which were similar to the 31% and 40% observed in the standard-design Collin RCTs. Standard errors for input into the meta-analyses were 21
- 22 calculated using the standard error of a proportion approach.

23 Table 4: Response in Cannabis and SoC arms of the model

| Data Source for Cannabis Response | Cannabis Response | SoC response (OR = 1/2.61) |
|--|----------------------|-------------------------------------|
| Cannabis response from Messina 2017/ Patti 2016 | 28.3% | 13.1% |
| Cannabis response (meta-analysis of 2 non-enriched studies, random effect) | 35.2% | 17.2% |
| Cannabis response (meta-analysis of 4 studies (enriched corrected), random effect) | 36.4% | 18.0% |

24

- 25 The model allowed comparison of other types of medicinal cannabis plus SoC compared to
- 26 SoC alone. However, due to lack of evidence, the model assumed all other medicinal
- 27 cannabis has the same treatment effects as THC: CBD spray. This is highly uncertain as
- there is no good quality evidence on whether other types of medicinal cannabis influence MS spasticity.

1 Treatment discontinuation

2 **Discontinuation following cannabis treatment initiation**

As described in the model structure section, the model assumed that majority of patients who did not respond to THC: CBD spray would discontinue the treatment and switch to receive

5 SoC only and no longer accrued costs associated with THC: CBD spray.

6 Discontinuation in patients achieving a treatment response

7 Following the initial treatment response, the model assumed that the treatment responders 8 might discontinue THC: CBD spray, either due to loss of efficacy or adverse events. Patients 9 who discontinued the treatment would lose the treatment benefit and become a non-10 responder. This was based on the observational study (Messina et al., 2017), which followed up the patients on THC: CBD spray for 2 years. These patients were treated for a period of 1 11 12 month with responders remaining on treatment and non-responders discontinuing. We 13 selected only the responders, subtracted 28 days from the total time on treatment, converted the time on treatment from days to years and performed survival analysis on these patients 14 15 where discontinuations were classed as events. The model contains multiple options for 16 discontinuation. Option 1 was to fit a parametric curve to the data. Based on AIC/BIC 17 statistics we selected a gompertz parametric curve to use within our economic model (Table 18 5).

19

20 **Table 5: Model fit statistics for discontinuation survival curve**

| Parametric Survival Regression | AIC | BIC |
|--------------------------------|-------------|-------------|
| Weibull | 2641 | 2652 |
| Exponential | 3145 | 3150 |
| Gompertz | <u>2412</u> | <u>2422</u> |
| Gamma | 2497 | 2512 |
| Lognormal | 2588 | 2599 |
| Loglogistic | 2625 | 2635 |

21

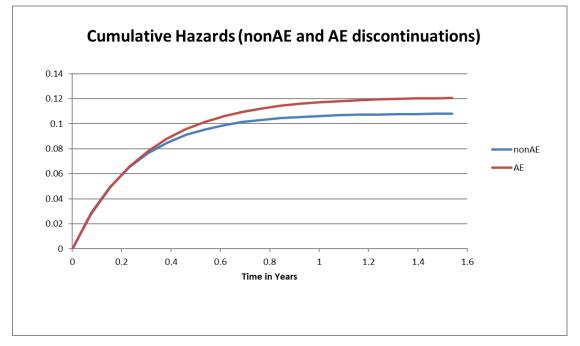
22 The committee agreed that patients in the SoC alone strategy would also experience loss of 23 treatment response over time. Option 1 assumed loss of response would be equal in the SoC 24 arm and the CBMP arm. For Option 2 we fitted a competing risks model to the Messina data, 25 coding adverse events alone as a separate, competing risk to other discontinuations. We followed the methodology in section 6.3 of the CRAN-R documentation on the flexsury 26 27 package^a but used a gompertz model instead of the Weibull example given (because the 28 original gompertz model provided the best fit to the data [Table 5]). The survival curve for the 29 CBMP arm took account of both competing risks whereas the survival curve for the SoC arm 30 included only non-adverse event related discontinuations. Option 3 was to fit an exponential 31 curve and assume various levels of arbitrary discontinuation and hazard ratios to see how 32 these might affect the results.

There were no deaths recorded in the dataset although there were a number of censoring events with no reason recorded and it is possible that some of these were in fact deaths. By

^a https://cran.r-project.org/web/packages/flexsurv/vignettes/flexsurv.pdf

- 1 handling deaths separately from discontinuation it is possible that there is a small amount of
- 2 double counting in the economic model. Given the relatively low average age in the dataset
- 3 and therefore low mortality rate, and the fact that this issue would apply to both model arms,
- 4 we assessed this limitation as minor.
- 5 Clearly there are limitations with all these approaches but in the absence of long-term data
- 6 on changes in response in either the active treatment or standard of care arm the committee
- 7 acknowledged that they were the best available, noted them as limitations and explored them
- 8 in sensitivity analysis. Overall, Option 2 (the competing risks model with differential
- 9 discontinuation) was preferred in the base case.

11 Figure 3: Cumulative Hazard Curves from Competing Risks Model

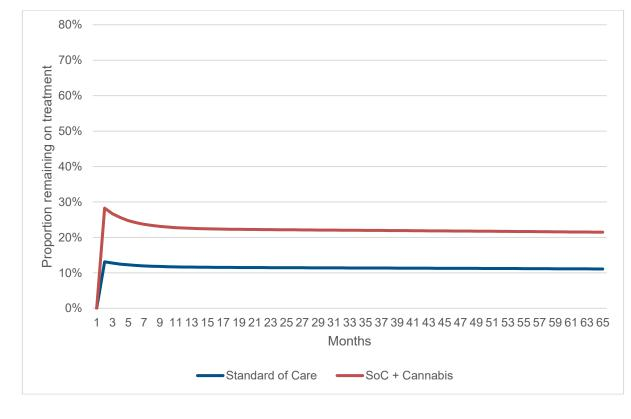


12

Figure 4 shows the estimated proportion of patients remaining as responders during the 5year time horizon. The model assumed progression in NRS of 0.23 points per year (Gras et al 2016) in both groups in the base case so costs rise and QALYs decrease somewhat in both groups over time.

17 Figure 4 Proportion of patients remained as responders over time

18



1

3 Mortality

4 The model assumed that patients with MS have a higher mortality risk compared to the

5 general population. Published standardised mortality ratios (SMRs) (Manouchehrinia et al.,

6 2016) were applied to the UK life table (ONS, 2018) to estimate the mortality risk of patients

7 with MS-related spasticity in the model.

8 The committee agreed that there is no evidence that medicinal cannabis has additional

9 survival benefit compared to the SoC only strategy, so the model assumed the same

10 mortality risk for both cannabis + SoC and SoC alone strategies.

11 Adverse events

12 A systematic review of adverse effects of medical cannabinoids (Wang *et al.*, 2008)

13 estimated the incidence rate of non-serious adverse events (AEs) for cannabinoid and

14 control (placebo) were 10.37 and 6.87 events per person-year, respectively. For serious

15 adverse events in cannabinoid and control were 0.37 and 0.25 events per person-year,

respectively. The event rates per person-year were converted to per cycle event rate in themodel.

- 17 model.
- 18 For simplicity, we assumed non-serious adverse events were split between the important/
- 19 common AEs selected by the committee: dizziness, dry mouth, fatigue, headache, nausea.
- 20 The frequency of non-serious AEs is based on data reported by (Wang et al., 2008) and,
- because a very wide variety of events were reported, rescaled to include only those events
- 22 listed above so the total added up to 100% (see Table 6 for details).

1 Table 6 Frequency of most important non-serious AEs (for determining proportions)

| | Number of events | % |
|-----------|------------------|--------|
| Dizziness | 714 | 56.76% |
| Dry mouth | 239 | 19.00% |
| Fatigue | 109 | 8.66% |
| Headache | 79 | 6.28% |
| Nausea | 117 | 9.30% |
| Total | 1,258 | 100% |

2 The consequent event rates per cycle and per year in the model were summarised in Table 7.

3

| Table 7 Adverseevent rates per cycle | Cannabis + SoC per cycle | SoC per cycle | Cannabis + SoC per year | SoC per year |
|--------------------------------------|-----------------------------|------------------|----------------------------|--------------|
| Dizziness | 0.45 | 0.30 | 5.89 | 3.90 |
| Dry mouth | 0.15 | 0.10 | 1.97 | 1.31 |
| Fatigue | 0.07 | 0.05 | 0.90 | 0.60 |
| Headache | 0.05 | 0.03 | 0.65 | 0.43 |
| Nausea | 0.07 | 0.05 | 0.96 | 0.64 |
| Serious adverse event | 0.03 | 0.02 | 0.37 | 0.25 |

4 Utility

- Due to lack of relevant health utility data in the UK, health state utilities in the model were 5
- based on a published utility regression model of EQ-5D, spasticity NRS and EDSS of 98 6
- 7 patients in Sweden (Svensson, Borg and Nilsson, 2014). The R-squared for the regression
- model was 0.6545. The regression coefficients are summarised in Table 8. 8

9 Table 8 Utility regression model

| | Coefficients |
|----------|--------------|
| Constant | 0.9229 |
| NRS | -0.0505 |
| EDSS 5 | -0.0293 |
| EDSS 5.5 | -0.3417 |
| EDSS 6 | -0.1305 |
| EDSS 6.5 | -0.2521 |
| EDSS 7 | -0.3353 |
| EDSS 7.5 | -0.526 |
| EDSS 8 | -0.8124 |
| EDSS 8.5 | -0.9408 |
| EDSS 9 | -0.7648 |

- 10 We used simulations to produce a range of options for utility values associated with NRS
- 11 scores 1-10.
- 12 We simulated 10,000 hypothetical patients with NRS and EDSS scores based on the
- 13 baseline NRS (mean 7.5; SD 1.45) and mean EDSS (mean 6.4; SD 1.2) data from (Messina
- et al., 2017) along with the correlation coefficient (=0.34) between these two variables, 14

- 1 assuming a multivariate normal distribution For each option the average utility value for each
- 2 NRS score would be the input used in the economic mode. The options we considered
- 3 were:-
- 4 1. Full regression model for each theoretical patient
- 5 2. Full regression model but simulations use a weaker (0.17) correlation coefficient
- 3. Use the results of the full regression model to refit a coefficient for NRS alone 6
- 7 4. Use the reported NRS coefficient only
- 8 5. Use the reported NRS coefficient along with the coefficient for the mean level of EDSS of
- 9 6.5

| | Option 1 | Option 2 | Option 3 | Option 4 | Option 5 |
|--------|----------|----------|----------|----------|----------|
| NRS 1 | 0.872 | 0.872 | 0.972 | 0.872 | 0.620 |
| NRS 2 | 0.782 | 0.719 | 0.862 | 0.822 | 0.570 |
| NRS 3 | 0.709 | 0.648 | 0.752 | 0.771 | 0.519 |
| NRS 4 | 0.591 | 0.506 | 0.642 | 0.721 | 0.469 |
| NRS 5 | 0.517 | 0.436 | 0.532 | 0.670 | 0.418 |
| NRS 6 | 0.423 | 0.374 | 0.422 | 0.620 | 0.368 |
| NRS 7 | 0.315 | 0.293 | 0.312 | 0.569 | 0.317 |
| NRS 8 | 0.210 | 0.223 | 0.202 | 0.519 | 0.267 |
| NRS 9 | 0.110 | 0.131 | 0.092 | 0.468 | 0.216 |
| NRS 10 | -0.025 | 0.056 | -0.018 | 0.418 | 0.166 |

Table 9: Options for utility values at each spasticity NRS level 10

11

12 Based on their experience and there being reported difference in the EDSS outcome from the clinical review committee agreed that medicinal cannabis was unlikely to have an impact

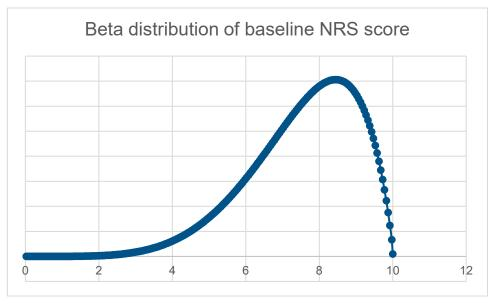
13 14 on EDSS scores but that mean EDSS should be reflected. They therefore agreed that option

15 5 was the most appropriate.

16 Next we needed to convert the utility estimates for NRS to dichotomous utility values for responders and non-responders. For non-responders we assumed they would have the 17 18 baseline level NRS and so used the data from the Messina dataset to calculate an initial 19 beta-distribution (chosen because NRS is bounded by 0 and 10) of NRS to calculate a 20 weighted average. We used the method of moments method to convert mean and SD of

21 NRS into the necessary alpha and beta parameters.

1 Figure 5: Beta distribution of baseline NRS score for calculating costs and utilities



2

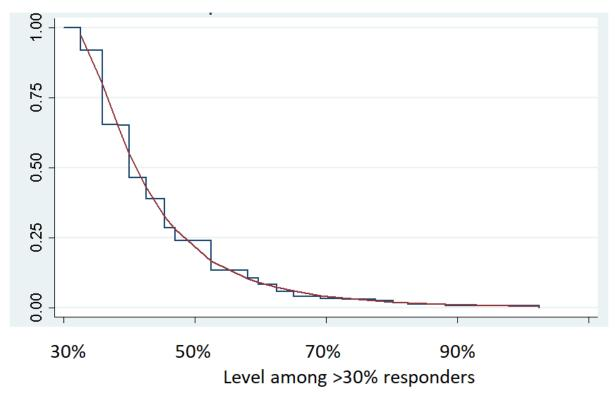
3 For responders the method was somewhat more complex. Each of these patients must have 4 improved by at least 30% but some would have improved a great deal more than that. To 5 calculate the level of improvement at each 5% increment above 30% we used data on the 6 patients who had improved by at least 29% (to account for rounding error) from the Messina 7 dataset and fit a 'survival curve' to greater levels of response (see Figure 6). The 'survival' 8 data that underpinned this were the proportional response data (change in NRS divided by baseline NRS) minus 0.29. Every observation was counted as an 'event' for the purposes of 9 fitting the curve. Based on AIC/BIC statistics we selected a generalised gamma curve for use 10 11 in our economic model (Table 10).

BIC **Parametric Survival Regression** AIC Weibull 1118 1126 Exponential 1139 1143 Gompertz 1144 1136 Gamma 1106 1118 Lognormal 1122 1130 Loglogistic 1122 1129

12 Table 10: Model fit data for >30% responders survival curve

- 14 We included options in the model for this curve to be conditional on 25% and 28% response
- 15 (using the same methodology as above but using data on patients who had improved by at
- 16 least 25% or 28% instead of 29%) as there are some limitations with converting changes in a
- 17 1-10 categorical scale to percentage cut-offs but neither of these produced a significantly
- 18 different survival curve (see Table 11).

Figure 6 % of patients had NRS improvement by at least 30% 1



2

3

4 Table 11: Options for "response among responders" curve

| Response among responders | 30% cutoff | 28% cutoff | 25% cutoff |
|------------------------------|------------|------------|------------|
| 30-34% | 26% | 25% | 29% |
| 35-49% | 27% | 32% | 30% |
| 40-44% | 18% | 17% | 16% |
| 45-49% | 11% | 9% | 9% |
| 50-54% | 7% | 5% | 5% |
| 55-59% | 4% | 3% | 3% |
| 60-64% | 3% | 2% | 2% |
| 65-69% | 2% | 1% | 1% |
| 70-74% | 1% | 1% | 1% |
| 75-79% | 1% | 1% | 1% |
| 80-84% | 0% | 1% | 1% |
| 85-89% | 0% | 0% | 0% |
| 90-94% | 0% | 0% | 0% |
| 95-100% | 0% | 0% | 0% |

- 1 We multiplied this data on the proportion of patients achieving each level of
- 2 30%+improvement, calculated using 5% segments of the cumulative probability distribution
- 3 from the fitted curve, along with the initial beta distribution of pain and the utility value at each
- 4 NRS score to calculate a weighted average utility among the responder cohort.

5 The weighted average utility of response and no response were 0.44 and 0.288, respectively.

- 6 Compared with the average QALY weight in the Swedish general population (50-59 years 7 old) of 0.82 (Burström, Johannesson and Diderichsen, 2001; Svensson, Borg and Nilsson,
- 2014), patients with spasticity had substantially lower utility regardless of treatment
- response. These values were applied as the health states utilities in the model.
- 10 The magnitude of utility difference between responder's and nonresponses in our analysis
- 11 was much greater than observations from published studies. Compared with the response
- 12 and no response utilities in a published UK cost-effectiveness model (Lu *et al.*, 2012), the
- 13 authors assumed 0.57 utility for responders and 0.48 for non-responders.
- 14 EQ-5D data from the RCTs showed a limited difference in guality of life between THC: CBD 15 spray and placebo arms. (Novotna et al., 2011) but reported a significant difference between 16 THC: CBD spray and placebo in spasticity treatment response. However, the study only observed mean EQ-5D difference of 0.02 between THC: CBD spray and placebo. Similar 17 results were reported in another RCT (Collin et al., 2010) that the difference in EQ-5D was 18 19 0.02 between THC: CBD spray and placebo. Neither observation was statistically significant. 20 These studies also reported very small differences between the arms on the 0-100 Visual Analogue Scale despite the large treatment effect on spasticity. Two studies (Langford et al., 21 22 2013; Markova et al., 2019) reported no significant difference in SF-36. Overall, there was limited evidence that reduction in spasticity would lead to meaningful improvements in 23 24 HRQoL, as measured by conventional instruments. The contribution of the severity of the 25 condition, the 'true' relationship between spasticity and HRQoL and the insensitivity of the measures are unknown. It is possible, given the other observed data, that our model 26 27 overestimates the utility gain associated with response to treatment.
- AE utility decrements were taken from the literature(Ara and Brazier, 2011; Hagiwara et al., 2018) as shown in Table 12. The model assumed that all adverse events lasted for a short
- 30 duration (3-7 days).

| | Utility decrement | Duration (days) | | |
|------------|-------------------|-----------------|--|--|
| Dizziness | 0.02 | 3.00 | | |
| Dry mouth | 0.02 | 7.00 | | |
| Fatigue | 0.02 | 7.00 | | |
| Headache | 0.04 | 3.00 | | |
| Nausea | 0.06 | 3.00 | | |
| Serious AE | 0.10 | 3.00 | | |
| | | | | |

31 Table 12 AE disutility and duration of the events

The synthesis of utilities in the model follows a validated multiplicative approach (Ara and Wailoo, 2012):

- 34 Evidence shows that using the baseline utility of perfect health (utility=1) ignores the natural
- 35 decline in mental/physical functions due to age and co-morbidities which also affect QoL.
- 36 This also assumes the detriment on QoL associated with a health condition is constant
- 37 irrespective of age (Ara and Brazier, 2010). To avoid these limitations, the baseline utility that

- 1 was applied in the economic model is based on age-adjusted EQ-5D data for UK general 2 population (Kind, Hardman and Macran, 1999).
- 3 To derive the condition-specific utility values for the model health states and adverse events,
- 4 a multiplier (M_A) is estimated based on the proportional difference between the health
- 5 condition utility (U_A) and the utility of people without the condition (U_{nA}) :
- $6 \qquad M_A = U_A / U_{nA}$
- 7 Utility multipliers were calculated according to the health states (response and no response)8 and adverse events.
- 9 Multiplicative approach, as described by (Ara and Wailoo, 2012), is applied to combine the 10 health state utility multiplier (M_A) and AE utility multiplier (M_B):
- $11 \qquad M_{A.B} = M_A \times M_B$
- 12 The combined multipliers were applied to the UK general population utility to estimate the 13 utility of patients in the model. All utilities were adjusted by the cycle length (4 weeks).
- Following the utility synthesis methods described above, the health state utility multipliers for response and no response were 0.537 and 0.352, respectively.
- 16 The AE disutility was estimated as a utility decrement and was applied using the additive
- 17 approach (Ara and Wailoo, 2012). Each of the AE multipliers was summarised in Table 13:

18 Table 13 AE disutility per event

| | QALY losses |
|------------|-------------|
| Dizziness | 0.00018 |
| Dry mouth | 0.00042 |
| Fatigue | 0.00042 |
| Headache | 0.00035 |
| Nausea | 0.00051 |
| Serious AE | 0.00078 |

- 19 To estimate the treatment specific AE utility decrement, the AE disutility were aggregated
- 20 with the AE probabilities (dizziness for example):
- The utility decrement for dizziness = dizziness disutility * % of patients with dizziness * number of days having dizziness
- The weighted average AE utility decrement per year for cannabis + SoC and SoC alone
 strategies are 0.00329 and 0.00218, respectively.
- As shown above, adverse events have almost no influence on utility. This is primarily because they only last for a few days each.
- 27 **Costs**

28 Treatment costs

- 29 Drug acquisition costs were estimated using pack/vial costs, the number of doses required
- 30 per 4-week cycle. Pack/vial costs, and the associated dose strengths and pack sizes, were

1 sourced from NHS Drug Tariff or other publicly available sources, with the doses per cycle

2 and packs per cycle sourced from the product monographs for each therapy or published

3 literature. The summary of drug acquisition costs was summarised in Table 14. For medicinal

4 cannabis, which is unavailable in the UK, such as Bedrocan products and dronabinol, the

5 costs do not include any other costs (e.g. importation costs).

6 The model focused on THC: CBD spray (Sativex) as most of the evidence was on THC: CBD 7 spray. THC: CBD spray costs £375 per 270 doses. The licensed dose of THC: CBD spray is 8 a maximum of 12 sprays per day. The model applied the THC: CBD spray discount: NHS 9 Pay for Responder scheme that first 3 x 10ml vial (90 doses per vial) for free and pay for 10 responder only. The model assumed a mean THC: CBD spray dose of 6.8 sprays per day 11 based on the observation from (Messina *et al.*, 2017). This was tested in the sensitivity 12 analysis.

13 For dronabinol, the model applied an average acquisition cost of £1.63 per capsule

- 14 (converted from US price) and assumed that patients received 6.3 capsules per day
- 15 observed in an RCT (Zajicek *et al.*, 2003).

16 As patients in both cannabis + SoC and SoC alone strategy received SoC, the model

17 assumed £0 drug treatment cost for the SoC.

1 Table 14 Medicinal cannabis costs

| Drug name | Ingredients | Pack size | Price (country) | Cost per day (£, min to max) | Licensed dosage |
|----------------------------------|--|----------------|-------------------------------|------------------------------------|---|
| Sativex oromucosal spray a | Nabiximols: Cannabidiol (CBD) 2.5 mg & Dronabinol (THC) 2.7 mg per 1 dose | 270 doses | £375 (UK) | 1.39 to 16.67 | Starting from 1 spray a day, increased by 1 spray per day. Maximum 12 sprays per day (adults only) |
| Nabilone b | Nabilone (synthetic THC) 1 mg | 20 capsules | £196 (UK) | 19.60 to 58.80 | 1mg or 2mg twice a day, maximum daily dose of 6 mg (adults only). The first dose should be administered the night before initiation of chemotherapy, and the second dose should be given one to three hours before the first dose of the oncolytic agent is administered. It may be administered throughout each cycle of chemotherapy and, if necessary, for 48 hours after the last dose of each cycle. |
| EPIDIOLE X® c | Cannabidiol (CBD) 100 mg/ mL oral solution | 100 mL | \$1,235 (US) | 10.84 to 43.38 | Starting dose 2.5 mg/kg twice daily for one week then 5 mg/kg twice daily, can be increased up to maximum 10 mg/kg twice daily (patients 2+ years old) |
| Dronabinol d | Dronabinol (THC) 2.5 mg | 60 capsules | \$2.14 per capsule (US) | 26.11 to 39.16 | Anorexia associated with weight loss with AIDS - 2.5 mg twice daily (adults only) Nausea and vomiting associated with chemotherapy - 5 mg/m2 1-3 |
| | Dronabinol (THC) 5 mg | 60 capsules | \$3.97 per capsule (US) | 24.27 to 36.40 | hours prior to chemotherapy then every 2-4 hours after chemotherapy for a total of 4 to 6 doses per day. (adults only) |
| | Dronabinol (THC) 10 mg | 60 capsules | \$7.08 per capsule (US) | 21.64 to 32.45 | |
| Dronabinol (SYNDRO S®) e | Dronabinol (THC) 5mg/ mL oral solution | 30 mL | \$1226.49 (US) | 187.74 to 281.61 | Anorexia associated with weight loss with AIDS - 2.1mg twice daily (adults only) Nausea and vomiting associated with chemotherapy - 4.2 mg/m2 1-3 hours prior to chemotherapy then every 2-4 hours after chemotherapy for a total of 4 to 6 doses per day. (adults only) |

| Drug name | Ingredients | Pack size | Price (country) | Cost per day (£, min to max) | Licensed dosage |
|--|--|-----------|-----------------------------|------------------------------------|--|
| Bedica® THC 2.0% oil f | 14% THC and <1% CBD 0.05 ml = 1 mg THC | 10 mL | €46.78 (Netherla nds) | 0.60 | Epilepsy case study: 1 mg Bedica (THC) three times a day and 150 mg Bedrolite (CBD) twice a day |
| Bediol® CBD 2.0%/THC 1.3% oil f | 6.3% THC and 8% CBD 0.05 ml = 1 mg CBD and 0.65 mg THC | 10 mL | €46.78 (Netherla nds) | - | |
| Bedrolite® CBD 2.0% oil f | <1% THC and 9% CBD 0.05 ml = 1 mg CBD | 10 mL | €20.51 (Netherla nds) | 26.49 | |
| Bedrolite® CBD 10% oil f | <1% THC and 9% CBD 0.05 ml = 5 mg CBD | 10 mL | €77.12 (Netherla nds) | 19.92 | |
| Tilray 2:100 (TIL- TC150) g | CBD: THC = 50:1; 2 mg/mL THC and 100 mg/mL CBD | 40 mL | CAD \$390 (Canada) | 2.56 to 20.47 | From open-label trial by McCoy et al. 2018: 2 mg/kg/day CBD (0.04 mg/kg/day THC) divided twice daily with weekly titration by 2 mg/kg/day every 7 days up to a maximum dose of 16 mg/kg/day CBD (0.32 mg/kg/day THC) |
| Avidekel™ oil h | >1% THC and 16-19% CBD (THC <2 mg/mL, CBD 20-25 mg/mL) | 40 mL | CAD \$120 (Canada) | 3.15 to 78.74 | From observational studies by Hausman-Kedem et al. 2018 (mix of Avidekel and Cheesepie [EP1]): 2–5 mg/kg/day, dosage increments were performed until maximum dose of 50 mg/kg per day of CBD |

Sativex: Price: NHS Drug Tariff http://www.drugtariff.nhsbsa.nhs.uk/#/00710361-DA/DA00710133/Part%20VIIIA%20products%20D accessed on 6 March 2019; Dosing: eMC https://www.medicines.org.uk/emc/product/602#INDICATIONS accessed on 6 March 2019; THC: CBD spray discount: Sativex NHS Pay for Responder scheme(3 x 10ml vial; 90 doses per vial; 270 doses per pack and pay for responder only): http://sativex.co.uk/static/documents/NHS_Pay-for-Responder_scheme_order_form.pdf

Nabilone: Price: NHS Drug Tariff http://www.drugtariff.nhsbsa.nhs.uk/#/00710361-DA/DA00709784/Part%20VIIIA%20products%20N accessed on 6 March 2019; Dosing: eMC https://www.medicines.org.uk/emc/product/6176#INDICATIONS accessed on 6 March 2019

EPIDIOLEX: Price: GW Pharmaceuticals documents FORM 8-K for US Securities and Exchange Commission http://ir.gwpharm.com/static-files/fcc5c52a-910d-4db2-a0da-accaf9e5c35f accessed on 7 March 2019; Dosing: FDA label https://www.accessdata.fda.gov/drugsatfda_docs/label/2018/210365lbl.pdf accessed on 6 March 2019

| Drug name | Ingredients | Pack size | Price (country) | Cost per day (£, min to max) | Licensed dosage | | | |
|---|---|---------------|--------------------|------------------------------------|--|--|--|--|
| average-drug | Dronabinol: Price: US NADAC (National Average Drug Acquisition Cost) effective date 20 February 2019 https://healthdata.gov/dataset/nadac-national- average-drug-acquisition-cost CSV file, accessed on 7 March 2017; Dosing: FDA labels https://www.accessdata.fda.gov/drugsatfda_docs/label/2017/018651s029lbl.pdf accessed on 6 March 2019 | | | | | | | |
| | Price: https://www.drugs.com accessdata.fda.gov/drugsatfo | | | | | | | |
| https://www.c CBD 2% and | Bedrocan products: Price: https://www.cannabiszorg.nl/en/#products accessed on 21 March 2019; Bedica THC 2% (assume it is Bedrocan's Indica) https://www.cannabiszorg.nl/en/product/thc-20-indica/; Bediol CBD 2.0%/THC 1.3% https://www.cannabiszorg.nl/en/product/cbd-20-thc-13-sativa/; Bedrolite CBD 2% and 10% https://www.cannabiszorg.nl/en/product/cbd-from-purified-cbd/; CBD and THC concentration strength: https://www.transvaalapotheek.nl/wp- content/uploads/2017/12/Patient-leaflet-Cannabis-oil-1.pdf; Dosing: Personal communication (Dr David Spraggett on 19 March 2019) | | | | | | | |
| Tilray 2:100: Price: https://www.livingwithpain.ca/unbranded/sneaky2100.html and Tilray Twitter https://twitter.com/tilray/status/997189798715711490 accessed on 8 March 2019; Dosing: McCoy et al. A prospective open-label trial of a CBD/THC cannabis oil in dravet syndrome. Ann Clin Transl Neurol. 2018 Aug 1;5(9):1077-1088. | | | | | | | | |
| 2018.pdf acc | | sing: Hausmar | n-Kedem et | al. Efficacy of CBI | ed.ca/wp-content/uploads/2018/07/MedReleaf-Titration-Guide-July- D-enriched medical cannabis for the treatment of refractory epilepsy in ;40(7):544-551. | | | |

Background management costs

The background resource uses associated with various levels of spasticity were taken from a published UK study (Stevenson, Gras, Bardos, & Broughton, 2015),which reported spasticity management costs by NRS categories: NRS 0-2, 2-4, 4-6, 6-8 and 8-10. The costs associated with each type of resource use were inflated from 2013 price to 2017/18 price using PSSRU 2018 HCHS inflation index (PSSRU 2018). The estimations were based on a survey of health care professionals. Advanced spasticity is highly associated with advanced disease more generally and as such, moving an average patient who is experiencing NRS 8-10 to NRS 6-8 would be unlikely to reduce resource use by the total difference between the two categories. This is because some of the reported resource use might not be spasticity specific, such as wheelchair use. The resource use costs were summarised in Table 15:

Table 15 spasticity management costs by NRS (based on Stevenson et al. 2015)

| | NRS 0-2 | NRS 2-4 | NRS 4-6 | NRS 6-8 | NRS 8-10 |
|--------------------------------------|---------|-----------|-----------|------------|------------|
| Community-based visits (annual) | £42.62 | £59.26 | £120.59 | £457.41 | £903.38 |
| Outpatient clinic visits (annual) | £149.70 | £640.37 | £1,588.45 | £2,155.01 | £2,756.92 |
| A&E visits (annual) | £4.16 | £10.40 | £29.11 | £38.46 | £61.33 |
| Hospital admissions (annual) | £7.28 | £45.74 | £152.82 | £485.48 | £920.01 |
| Home care visits (annual) | £1.04 | £1,692.41 | £6,720.77 | £17,261.92 | £29,521.47 |

The committee estimated that 25% of the resource use costs from Stevenson et al. (2015) could be attributed to spasticity alone and therefore could be influenced by the treatment effect, based on a suggestion from the committee. However, this estimation was highly uncertain, and it was tested in the sensitivity analysis.

Not all the costs of social care come under the NHS/PSS perspective. The model assumed that the home care visits were funded by various bodies, as shown in Table 16, based on data from Parkinson's disease guideline (NG71). The model also assumed that 50% of part self-part NHS/PSS-funded home care visits were paid by the patients. The model did not include the costs of self-funded home care visits.

Table 16 Proportion of funding bodies for home care visits

| | Proportion |
|--------------------------------|------------|
| Self-funded | 0.4340 |
| Part self- part NHS/PSS-funded | 0.1390 |
| PSS funded | 0.3550 |
| NHS continuing care funded | 0.0720 |

The weighted average spasticity management costs for responders and non-responders were derived in the same way as the estimates for utility. The average spasticity management costs of response and no response of the 10,000 simulations were £70.32 and £239.69 per cycle, respectively.

Adverse event costs

For non-serious AEs, we assumed that 50% of patients would visit their GP and accrued a GP visit cost.

For the serious adverse events, the model assumed these events required an A&E visit and a proportion of patients required an ambulance (25%) or an inpatient stay (25%).

The unit costs of the resource use were summarised in Table 17.

Table 17 resource use of AE management

| | Unit cost | Source |
|----------------|-----------|---|
| GP visit | £37.00 | PSSRU (Curtis and Burns, 2018) |
| A&E visit | £225.82 | NHS Reference costs - Weighted average of emergency medicine costs (excluding dental care, no investigation with no significant treatment, and dead on arrival) |
| Ambulance | £251.93 | NHS Reference costs - see and treat and convey |
| Inpatient stay | £1,590.00 | NHS Reference Costs 2016/2017 |

The costs per event applied in the model were summarised in Table 18:

Table 18 Resource use costs per AE

| | Cost |
|-----------------------|---------|
| Dizziness | £18.50 |
| Dry mouth | £18.50 |
| Fatigue | £18.50 |
| Headache | £18.50 |
| Nausea | £18.50 |
| Serious adverse event | £686.31 |

Scenario analysis: 20% response cut-off

We undertook a special scenario analysis where we tried to approximate the use of THC:CBD in clinical practice, where patients are likely to continue with treatment if they achieve at least a 20% response. In order to do this we had to calculate several new parameters; the probability of response on cannabis, the odds ratio of response and the distribution of response among responders. All other parameters within the model remained the same except those that depend on the values taken by the above (such as utility among responders).

The baseline probability of achieving a 20% response was taken from the Messina 2017 data, where 1009 out of 1432 patients with complete response data achieved this level of response.

The odds ratio of treatment response was taken from studies that reported these data and pooled in fixed effects (i2=0%) meta-analysis.

Table 19: OR of response at 20% cut-off

| | THC:CBD Spray | | Placebo | | | OR from RevMan | |
|---|------------------|-----|---------|-----|-----------------|-------------------|----------------|
| Study | R | Ν | R | Ν | Time (weeks) | Mea n | 95% CI |
| Markova 2018 | 43 | 53 | 24 | 53 | 4 | 5.20 | 2.17- 12.47 |
| Haupts 2016 post hoc of Novotna 2011 | 107 | 124 | 77 | 117 | 12 | 3.27 | 1.73-6.19 |
| Fixed Effects Meta-analysis | | | | | | | 2.29-6.42 |

As with the primary analysis, levels of response beyond 20% were dictated by fitting a survival curve to the percentage response data, this time subtracting 0.19 from each value. AIC/BIC statistic again showed a gamma curve provided the best fit to these data. The resulting data are in Table 20.Table 20: Proportion of responders in each response category (>=20%)

| NRS response category among responders (>=20%) | Percentage of responders in category |
|--|--------------------------------------|
| 0.2 - 0.26 | 27% |
| 0.26 - 0.31 | 30% |
| 0.31 - 0.37 | 18% |
| 0.37 - 0.43 | 10% |
| 0.43 - 0.49 | 6% |
| 0.49 - 0.54 | 3% |
| 0.54 - 0.6 | 2% |
| 0.6 - 0.66 | 1% |
| 0.66 - 0.71 | 1% |
| 0.71 - 0.77 | 1% |
| 0.77 - 0.83 | 0% |
| 0.83 - 0.89 | 0% |
| 0.89 - 0.94 | 0% |
| 0.94 - 1 | 0% |

The response proportions are used to dictate the utility and resource use among responders. In this scenario analysis the overall NRS among responders is slightly higher because patients do not need to have improved by as much to continue treatment. The model calculates a utility among >=20% responders as 0.4 (down from 0.44) and a mean resource use per cycle of £104 (up from £69). The utility and resource use among non-responders remains the same as these patients were assumed to drop back to baseline in the model.

In this analysis substantially more patients respond to both Cannabis (70% vs 29%) and the SoC (38% vs 13%). These data are both somewhat lower than those reported in the clinical trials because they are anchored to the real-world response observed in Messina, which was lower than in the RCTs.

In this scenario analysis we removed the assumption that 10% of non-responders continue treatment.

Parametrisation in the probabilistic sensitivity analysis

Table 21 summarised all the parameters included in the probabilistic sensitivity analysis (PSA).

Table 21 parameters in the probabilistic sensitivity analysis

| | mea | | | 1 | | | | |
|--|------------|--------|---------|---------|--|------------------------|------------|------------|
| Parameter | n | SE | Lo/Min | Hi/Max | Source | Dist | Param1 | Param2 |
| Baseline population: starting age | 51.0 0 | 1.17 | 21.00 | 84.00 | Messina 2017 | Gamma | α=1904.473 | β=0.027 |
| Baseline population: sex (% male) | 0.47 | 0.01 | 0.45 | 0.50 | Messina 2017 | Beta | α=756 | β=841 |
| Spasticity NRS at baseline | 7.50 | 0.04 | | | Messina 2017 | Multivariate normal | | |
| EDSS at baseline | 6.40 | 0.03 | | | Calculated from Messina 2017 | Multivariate normal | | |
| Cannabis response from Messina 2017/ Patti 2016 | 0.28 3 | 0.012 | 0.25979 | 0.30643 | Messina 2017; Patti 2016 | Beta | α=404.717 | β=1026.283 |
| Cannabis response (meta-analysis of 2 non- enriched studies, random effect) | 0.35 16 | 0.0441 | 0.26777 | 0.44027 | Meta-analysis | Beta | α=40.864 | β=75.359 |
| THC: CBD spray Response (meta-analysis of 4 studies, random effect) | 0.36 | 0.0281 | 0.31 | 0.42 | Meta-analysis | Beta | α=106.273 | β=185.846 |
| Placebo response (Wade 2010) | 0.26 | 0.03 | 0.21 | 0.31 | Wade 2010 | Beta | α=77 | β=219 |
| Odds ratio vs. placebo - response: THC: CBD spray - Within Dose | 4.17 | 0.49 | 1.60 | 10.83 | Clinical review: meta- analysis random effect | Lognormal | µ=1.428 | σ=0.488 |
| Odds ratio vs. placebo - response: THC: CBD spray - Higher Dose | 1.61 | 0.20 | 1.09 | 2.38 | Clinical review: meta- analysis fixed effect | Lognormal | µ=0.476 | σ=0.199 |

| Parameter | mea n | SE | Lo/Min | Hi/Max | Source | Dist | Param1 | Param2 |
|---|----------------|-------|---------|----------|--|------------------------|----------|---------|
| Odds ratio vs. placebo - response: THC: CBD spray - All Doses | 2.61 | 0.32 | 1.40 | 4.86 | Clinical review: meta- analysis random effect | Lognormal | μ=0.959 | σ=0.317 |
| SMR of MS versus general population | 2.80 | 0.01 | 2.74 | 2.87 | Manouchehrinia 2016 | Lognormal | µ=1.030 | σ=0.012 |
| Competing Risks Model (Messina) | | | | | | | | |
| shape | - 4.60 9 | | | | Calculated from Messina 2017 | Multivariate normal | | |
| rate | - 0.78 6 | | | | Calculated from Messina 2017 | Multivariate normal | | |
| trans | - 0.05 3 | | | | Calculated from Messina 2017 | Multivariate normal | | |
| shape(trans) | 0.61 5 | | | | Calculated from Messina 2017 | Multivariate normal | | |
| HR for discontinuation: placebo vs. cannabis | 0.48 | 0.06 | 0.38 | 0.62 | Assumption | Lognormal | µ=-0.730 | σ=0.061 |
| Non-serious adverse event rate (Cannabis) per year | 10.3 70 | 0.311 | 4.79539 | 18.39036 | Wang 2008 | Beta | α=2.339 | β=0.311 |
| Non-serious adverse event rate (Placebo) per year | 6.87 0 | 0.382 | 2.50438 | 13.74420 | Wang 2008 | Beta | α=1.927 | β=0.382 |
| Serious adverse event rate (Cannabis) per year | 0.37 0 | 0.038 | 0.34365 | 0.39838 | Wang 2008 | Beta | -α=0.994 | β=0.038 |
| Serious adverse event rate (Placebo) per year | 0.25 0 | 0.056 | 0.22406 | 0.27895 | Wang 2008 | Beta | -α=1.386 | β=0.056 |

| D | mea | 05 | | | | D : 4 | D | Dente |
|---|------------|---------|--------|--------|--|--------------|-----------|----------|
| Parameter | n | SE | Lo/Min | Hi/Max | Source | Dist | Param1 | Param2 |
| % of AE which are dizziness | 0.57 | 0.01 | 0.54 | 0.59 | Wang 2008 | Beta | α=714 | β=544 |
| % of AE which are dry mouth | 0.19 | 0.01 | 0.17 | 0.21 | Wang 2008 | Beta | α=239 | β=1019 |
| % of AE which are fatigue | 0.09 | 0.01 | 0.07 | 0.10 | Wang 2008 | Beta | α=109 | β=1149 |
| % of AE which are headache | 0.06 | 0.01 | 0.05 | 0.08 | Wang 2008 | Beta | α=79 | β=1179 |
| % of AE which are nausea | 0.09 | 0.01 | 0.08 | 0.11 | Wang 2008 | Beta | α=117 | β=1141 |
| THC: CBD spray: doses per day | 6.80 | 0.22 | 6.37 | 7.23 | Messina 2017 T1 | Gamma | α=964.473 | β=0.007 |
| Oral dronabinol: doses per day | 6.30 | 0.23 | 5.85 | 6.75 | Zajicek 2003 | Gamma | α=756.000 | β=0.008 |
| % of non-responders continuing cannabis treatment | 0.10 | 0.05102 | 0 | 0.2 | Assumption | Beta | α=3.357 | β=30.216 |
| Resource use: State 1 (NRS 0-2): | | | | | | | | |
| Community-based visits (annual) | 42.6 2 | 8.52 | 25.91 | 59.33 | Stevenson 2015: 2013 price inflated to 2017/18 price using PSSRU 2018 HCHS inflation index | Gamma | α=25.000 | β=1.705 |
| Outpatient clinic visits (annual) | 149. 70 | 29.94 | 91.02 | 208.38 | Stevenson 2015: 2013 price inflated to 2017/18 price using PSSRU 2018 HCHS inflation index | Gamma | α=25.000 | β=5.988 |
| A&E visits (annual) | 4.16 | 0.83 | 2.53 | 5.79 | Stevenson 2015: 2013 price inflated to 2017/18 | Gamma | α=25.000 | β=0.166 |

| Parameter | mea n | SE | Lo/Min | Hi/Max | Source | Dist | Param1 | Param2 |
|--------------------------------------|------------|--------|--------|--------|--|-------|----------|----------|
| | | | | | price using PSSRU 2018 HCHS inflation index | | | |
| Hospital admissions (annual) | 7.28 | 1.46 | 4.42 | 10.13 | Stevenson 2015: 2013 price inflated to 2017/18 price using PSSRU 2018 HCHS inflation index | Gamma | α=25.000 | β=0.291 |
| Home care visits (annual) | 1.04 | 0.21 | 0.63 | 1.45 | Stevenson 2015: 2013 price inflated to 2017/18 price using PSSRU 2018 HCHS inflation index | Gamma | α=25.000 | β=0.042 |
| Resource use: State 2 (NRS 2-4): | | | | | | | | |
| Community-based visits (annual) | 59.2 6 | 11.85 | 36.03 | 82.48 | Stevenson 2015: 2013 price inflated to 2017/18 price using PSSRU 2018 HCHS inflation index | Gamma | α=25.000 | β=2.370 |
| Outpatient clinic visits (annual) | 640. 37 | 128.07 | 389.35 | 891.39 | Stevenson 2015: 2013 price inflated to 2017/18 price using PSSRU 2018 HCHS inflation index | Gamma | α=25.000 | β=25.615 |
| A&E visits (annual) | 10.4 0 | 2.08 | 6.32 | 14.47 | Stevenson 2015: 2013 price inflated to 2017/18 price using PSSRU 2018 HCHS inflation index | Gamma | α=25.000 | β=0.416 |
| Hospital admissions (annual) | 45.7 4 | 9.15 | 27.81 | 63.67 | Stevenson 2015: 2013 price inflated to 2017/18 | Gamma | α=25.000 | β=1.830 |

| Parameter | mea n | SE | Lo/Min | Hi/Max | Source | Dist | Param1 | Param2 |
|--------------------------------------|-------------|---------|---------|---------|--|-------|----------|-----------|
| | | | | | price using PSSRU 2018 HCHS inflation index | | | |
| Home care visits (annual) | 169 2.41 | 338.48 | 1029.00 | 2355.82 | Stevenson 2015: 2013 price inflated to 2017/18 price using PSSRU 2018 HCHS inflation index | Gamma | α=25.000 | β=67.696 |
| Resource use: State 3 (NRS 4-6): | | | | | | | | |
| Community-based visits (annual) | 120. 59 | 24.12 | 73.32 | 167.86 | Stevenson 2015: 2013 price inflated to 2017/18 price using PSSRU 2018 HCHS inflation index | Gamma | α=25.000 | β=4.824 |
| Outpatient clinic visits (annual) | 158 8.45 | 317.69 | 965.79 | 2211.11 | Stevenson 2015: 2013 price inflated to 2017/18 price using PSSRU 2018 HCHS inflation index | Gamma | α=25.000 | β=63.538 |
| A&E visits (annual) | 29.1 1 | 5.82 | 17.70 | 40.52 | Stevenson 2015: 2013 price inflated to 2017/18 price using PSSRU 2018 HCHS inflation index | Gamma | α=25.000 | β=1.164 |
| Hospital admissions (annual) | 152. 82 | 30.56 | 92.91 | 212.72 | Stevenson 2015: 2013 price inflated to 2017/18 price using PSSRU 2018 HCHS inflation index | Gamma | α=25.000 | β=6.113 |
| Home care visits (annual) | 672 0.77 | 1344.15 | 4086.27 | 9355.26 | Stevenson 2015: 2013 price inflated to 2017/18 | Gamma | α=25.000 | β=268.831 |

| Parameter | mea n | SE | Lo/Min | Hi/Max | Source | Dist | Param1 | Param2 |
|--------------------------------------|------------------|---------|----------|----------|--|-------|----------|-----------|
| | | | | | price using PSSRU 2018 HCHS inflation index | | | |
| Resource use: State 4 (NRS 6-8): | | | | | | | | |
| Community-based visits (annual) | 457. 41 | 91.48 | 278.11 | 636.71 | Stevenson 2015: 2013 price inflated to 2017/18 price using PSSRU 2018 HCHS inflation index | Gamma | α=25.000 | β=18.296 |
| Outpatient clinic visits (annual) | 215 5.01 | 431.00 | 1310.26 | 2999.76 | Stevenson 2015: 2013 price inflated to 2017/18 price using PSSRU 2018 HCHS inflation index | Gamma | α=25.000 | β=86.200 |
| A&E visits (annual) | 38.4 6 | 7.69 | 23.39 | 53.54 | Stevenson 2015: 2013 price inflated to 2017/18 price using PSSRU 2018 HCHS inflation index | Gamma | α=25.000 | β=1.539 |
| Hospital admissions (annual) | 485. 48 | 97.10 | 295.17 | 675.78 | Stevenson 2015: 2013 price inflated to 2017/18 price using PSSRU 2018 HCHS inflation index | Gamma | α=25.000 | β=19.419 |
| Home care visits (annual) | 172 61.9 2 | 3452.38 | 10495.37 | 24028.47 | Stevenson 2015: 2013 price inflated to 2017/18 price using PSSRU 2018 HCHS inflation index | Gamma | α=25.000 | β=690.477 |
| Resource use: State 5 (NRS 8-10): | | | | | | | | |

| Parameter | mea n | SE | Lo/Min | Hi/Max | Source | Dist | Param1 | Param2 |
|---|------------------|---------|----------|----------|--|-----------|----------|------------|
| Community-based visits (annual) | 903. 38 | 180.68 | 549.26 | 1257.50 | Stevenson 2015: 2013 price inflated to 2017/18 price using PSSRU 2018 HCHS inflation index | Gamma | α=25.000 | β=36.135 |
| Outpatient clinic visits (annual) | 275 6.92 | 551.38 | 1676.23 | 3837.61 | Stevenson 2015: 2013 price inflated to 2017/18 price using PSSRU 2018 HCHS inflation index | Gamma | α=25.000 | β=110.277 |
| A&E visits (annual) | 61.3 3 | 12.27 | 37.29 | 85.38 | Stevenson 2015: 2013 price inflated to 2017/18 price using PSSRU 2018 HCHS inflation index | Gamma | α=25.000 | β=2.453 |
| Hospital admissions (annual) | 920. 01 | 184.00 | 559.37 | 1280.65 | Stevenson 2015: 2013 price inflated to 2017/18 price using PSSRU 2018 HCHS inflation index | Gamma | α=25.000 | β=36.800 |
| Home care visits (annual) | 295 21.4 7 | 5904.29 | 17949.27 | 41093.67 | Stevenson 2015: 2013 price inflated to 2017/18 price using PSSRU 2018 HCHS inflation index | Gamma | α=25.000 | β=1180.859 |
| Distribution of home care funding categories | | | | | | | | |
| Self-funded | 0.43 | 0.04 | 0.35 | 0.52 | Parkinson's guideline | Dirichlet | α=0.367 | |
| Part self- part NHS/PSS- funded | 0.14 | 0.01 | 0.11 | 0.17 | Parkinson's guideline | | α=0.159 | |
| PSS funded | 0.36 | 0.04 | 0.29 | 0.42 | Parkinson's guideline | | α=0.322 | |

| Parameter | mea | SE | Lo/Min | Hi/Max | Source | Dist | Param1 | Param2 |
|--|------|---------|---------|---------|--|-------|----------|----------|
| | n | | | | Source | DISt | | Paramz |
| NHS continuing care funded | 0.07 | 0.01 | 0.06 | 0.09 | Parkinson's guideline | | α=0.084 | |
| Proportion of costs that are spasticity related | 0.25 | 0.05000 | 0.15883 | 0.35396 | Assumption | Beta | α=18.500 | β=55.500 |
| Dizziness - proportion of patients who visit GP | 0.50 | 0.05 | 0.40 | 0.60 | Assumption | Beta | α=50 | β=50 |
| Dry mouth - proportion of patients who visit GP | 0.50 | 0.05 | 0.40 | 0.60 | Assumption | Beta | α=50 | β=50 |
| Fatigue - proportion of patients who visit GP | 0.50 | 0.05 | 0.40 | 0.60 | Assumption | Beta | α=50 | β=50 |
| Headache - proportion of patients who visit GP | 0.50 | 0.05 | 0.40 | 0.60 | Assumption | Beta | α=50 | β=50 |
| Nausea - proportion of patients who visit GP | 0.50 | 0.05 | 0.40 | 0.60 | Assumption | Beta | α=50 | β=50 |
| Serious adverse event - proportion of patients who require ambulance journey to A&E | 0.25 | 0.03 | 0.20 | 0.30 | Assumption | Beta | α=75 | β=224 |
| Serious adverse event - proportion of patients who require an inpatient stay | 0.25 | 0.03 | 0.20 | 0.30 | Assumption | Beta | α=75 | β=224 |
| Population utility (aged 50-59) from study country (Sweden) | 0.82 | 0.01 | 0.81 | 0.83 | Svensson 2013, Burstrom 2001 | Beta | α=2469 | β=542 |
| QoL decrements: Dizziness | 0.02 | 0.02 | -0.01 | 0.05 | Hagiwara 2018 - assumed to be equivalent to disutility of fatigue | Gamma | α=1.874 | β=0.012 |
| QoL decrements:Dry mouth | 0.02 | 0.02 | -0.01 | 0.05 | Hagiwara 2018 - assumed to be | Gamma | α=1.874 | β=0.012 |

| Parameter | mea | SE | Lo/Min | Hi/Max | Source | Dist | Param1 | Param2 |
|---|------|------|---------|--------|-------------------------------------|-------|-----------|-----------|
| Falameter | n | JE | LO/WITT | Π/ΜαΧ | equivalent to disutility of fatigue | DISt | Faraini | Falalliz |
| QoL decrements: Fatigue | 0.02 | 0.02 | -0.01 | 0.05 | Hagiwara 2018 | Gamma | α=1.874 | β=0.012 |
| QoL decrements: Headache | 0.04 | 0.02 | 0.01 | 0.08 | Ara and Brazier 2011 | Gamma | α=6.377 | β=0.007 |
| QoL decrements: Nausea | 0.06 | 0.02 | 0.03 | 0.10 | Hagiwara 2018 | Gamma | α=9.708 | β=0.006 |
| QoL decrements: Serious adverse event | 0.10 | 0.07 | -0.05 | 0.24 | Hagiwara 2018 - grade 2 vomiting | Gamma | α=1.638 | β=0.058 |
| Adverse event durations (days): Dizziness | 3.00 | 0.60 | 1.82 | 4.18 | Assumption | Gamma | α=25.000 | β=0.120 |
| Adverse event durations (days): Dry mouth | 7.00 | 1.40 | 4.26 | 9.74 | Assumption | Gamma | α=25.000 | β=0.280 |
| Adverse event durations (days): Fatigue | 7.00 | 1.40 | 4.26 | 9.74 | Assumption | Gamma | α=25.000 | β=0.280 |
| Adverse event durations (days): Headache | 3.00 | 0.60 | 1.82 | 4.18 | Assumption | Gamma | α=25.000 | β=0.120 |
| Adverse event durations (days): Nausea | 3.00 | 0.60 | 1.82 | 4.18 | Assumption | Gamma | α=25.000 | β=0.120 |
| Adverse event durations (days): Serious adverse event | 3.00 | 0.60 | 1.82 | 4.18 | Assumption | Gamma | α=25.000 | β=0.120 |
| EQ-5D in men | | | | | | | | |
| age < 25 | 0.94 | 0.01 | 0.92 | 0.96 | Kind et al. 1999 | Beta | α=470.313 | β=30.020 |
| 24 < age < 35 | 0.93 | 0.01 | 0.91 | 0.95 | Kind et al. 1999 | Beta | α=779.507 | β=58.673 |
| 34 < age < 45 | 0.91 | 0.01 | 0.89 | 0.93 | Kind et al. 1999 | Beta | α=659.278 | β=65.203 |
| 44 < age < 55 | 0.84 | 0.02 | 0.80 | 0.87 | Kind et al. 1999 | Beta | α=341.410 | β=65.030 |
| 54 < age < 65 | 0.78 | 0.02 | 0.74 | 0.82 | Kind et al. 1999 | Beta | α=333.840 | β=94.160 |
| 64 < age < 75 | 0.78 | 0.02 | 0.74 | 0.82 | Kind et al. 1999 | Beta | α=388.472 | β=109.569 |

| Parameter | mea n | SE | Lo/Min | Hi/Max | Source | Dist | Param1 | Param2 |
|----------------|----------|------|--------|--------|------------------|------|------------|-----------|
| 74 < age | 0.75 | 0.03 | 0.70 | 0.80 | Kind et al. 1999 | Beta | α=192.968 | β=64.323 |
| EQ-5D in women | | | | | | | | |
| age < 25 | 0.94 | 0.01 | 0.92 | 0.96 | Kind et al. 1999 | Beta | α=647.033 | β=41.300 |
| 24 < age < 35 | 0.93 | 0.01 | 0.92 | 0.94 | Kind et al. 1999 | Beta | α=1137.278 | β=85.602 |
| 34 < age < 45 | 0.91 | 0.01 | 0.89 | 0.93 | Kind et al. 1999 | Beta | α=1009.372 | β=99.828 |
| 44 < age < 55 | 0.85 | 0.01 | 0.82 | 0.88 | Kind et al. 1999 | Beta | α=546.147 | β=96.379 |
| 54 < age < 65 | 0.81 | 0.02 | 0.78 | 0.84 | Kind et al. 1999 | Beta | α=530.282 | β=124.387 |
| 64 < age < 75 | 0.78 | 0.02 | 0.75 | 0.81 | Kind et al. 1999 | Beta | α=556.028 | β=156.828 |
| 74 < age | 0.71 | 0.02 | 0.67 | 0.75 | Kind et al. 1999 | Beta | α=412.389 | β=168.441 |

1 Results

In the base case, THC: CBD spray + SoC was compared to SoC alone strategy. The total
QALYs gained, and total costs, as well as the breakdown of the total costs, are outlined in
Table 22. Over the 5-year time horizon, THC: CBD spray + SoC strategy accrued higher
treatment costs and AE costs but had a cost saving of £1,230from reducing the resource use
of the spasticity management. Compared to SoC alone, THC: CBD spray + SoC accrued
£4,157 more costs and generated 0.081 more QALYs. The ICER was £51,321 per QALY
gained.

9 Table 22 Base case results

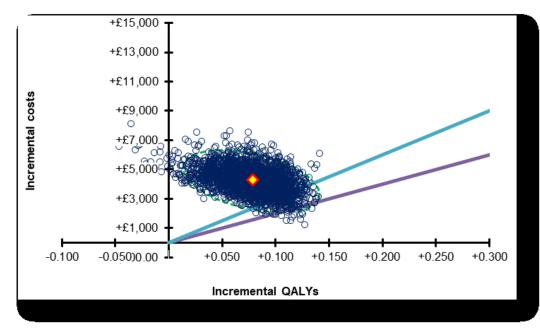
| | SoC | THC: CBD spray + SoC | Incremental |
|-----------------------------------|---------|-------------------------|-------------|
| LYs | 4.506 | 4.506 | 0.000 |
| QALYs | 1.286 | 1.367 | 0.081 |
| Total costs | £15,987 | £20,144 | £4,157 |
| Treatment cost | £0 | £4,724 | £4,724 |
| AE cost | £1,345 | £2,008 | £663 |
| Management cost | £14,642 | £13,412 | -£1,230 |
| ICER | | | £51,321 |
| Net monetary benefit @ £20k/QALY) | £9,735 | £7,198 | |

The PSA results were based on the mean of 5,000 iterations and the graphical presentation all PSA iterations was shown in Figure 7. The mean ICER from PSA was £54,401 per QALY, and THC: CBD spray + SoC generated £4,204 more costs and 0.077 more QALYs, similar to the ICER in the base case. At the £20,000 threshold, there is a 0.9% probability that THC: CBD spray + SoC will be cost-effective, compared to 7.9% probability of being cost-effective at the £30,000 threshold. The cost-effectiveness acceptability curve (CEAC) was shown in

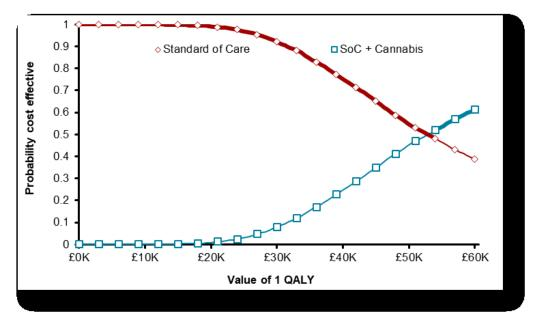
16 Figure 8, which showed that THC + SoC strategy had a very low probability of being cost-

17 effective within the £20,000 threshold.

1 Figure 7 PSA scatterplot



3 Figure 8 Cost-effectiveness acceptability curve



4

2

5

Table 23 showed the scenario analyses using different model assumptions. The model was
sensitive to the assumptions related to treatment effects (odds ratios), the dosing of THC:
CBD spray and the QoL assumptions. ICERs in most of the scenario analyses were still
above the £30,000 threshold, with the exception of the scenarios with different QoL
assumptions.

1 Table 23 scenario analyses

| able 25 Scenario analyses | Increase | Incremental | |
|--|----------------------|----------------------|----------|
| Scenario | Increment al cost | Incremental QALYs | ICER |
| Base case | £4,157 | 0.081 | £51,321 |
| Odds ratio from enriched design RCTs only, within licensed dose (Novotna 2011; Markova 2018) | £3,713 | 0.111 | £33,553 |
| Odds ratio from Collin 2007, 2010 (unrestricted dose) only | £4,805 | 0.038 | £127,460 |
| Discontinuation rates (loss of response) the same in both arms | £4,032 | 0.089 | £45,133 |
| Discontinuation rates (loss of response the same in both arms and set at 10% rate per year) | £4,018 | 0.088 | £45,702 |
| No discontinuation in treatment response in SoC | £4,312 | 0.071 | £61,024 |
| No natural progression in NRS | £4,306 | 0.075 | £57,325 |
| Higher THC: CBD spray dose (7.3 sprays/ day from Markova 2018) | £4,532 | 0.081 | £55,949 |
| Higher THC: CBD spray dose (8.3 sprays/ day from Novotna 2011) | £5,282 | 0.081 | £65,206 |
| Higher THC: CBD spray dose (12 sprays/ day) | £8,056 | 0.081 | £99,455 |
| QoL: assume correlation (0.34) between NRS and EDSS | £4,157 | 0.164 | £25,283 |
| QoL: assume correlation (0.17) between NRS and EDSS | £4,157 | 0.125 | £33,324 |
| QoL: assume 5% decrement by NRS alone | £4,157 | 0.081 | £51,593 |
| QoL: Assume 10% decrement by NRS | £4,157 | 0.179 | £23,280 |
| Utility data from Lu 2012 and no NRS progression (response utility = 0.57, no response utility = 048) | £4,306 | 0.044 | £97,042 |
| 10 years time horizon | £7,341 | 0.149 | £49,315 |
| 20 years time horizon | £11,589 | 0.239 | £48,493 |
| 30 years time horizon | £13,459 | 0.277 | £48,578 |
| Dronabinol costs + SoC vs SoC | £4,983 | 0.081 | £61,516 |
| Nabilone costs + SoC vs SoC | £10,013 | 0.081 | £123,626 |
| Background management costs doubled | £2,927 | 0.081 | £36,138 |
| Background management costs halved | £4,772 | 0.081 | £58,913 |
| Cannabis response = meta-analysis of 2 non-enriched RCTs | £4,692 | 0.095 | £49,443 |
| Cannabis response = meta-analysis of 2 non-enriched RCTs + 2 enriched RCTs (corrected for run-in phase) | £4,791 | 0.097 | £49,369 |
| THC:CBD is not free for patients in first cycle or with sub- threshold response | £4,531 | 0.081 | £55,942 |
| Assume 20% of non-responders continuing receiving cannabis treatment | £5,316 | 0.081 | £65,627 |
| Assume 0% of non-responders continuing receiving cannabis treatment | £2,998 | 0.081 | £37,015 |
| Scenario analysis: 20% responders continue treatment | £7352 | 0.123 | £59,598 |

- 1 Figure 9 and Figure 10 showed results of ten of the most sensitive parameters in a tornado 2 diagram.
- 3

Figure 9 Tornado diagram of one-way sensitivity analysis at the £20,000/QALY 4 5 threshold

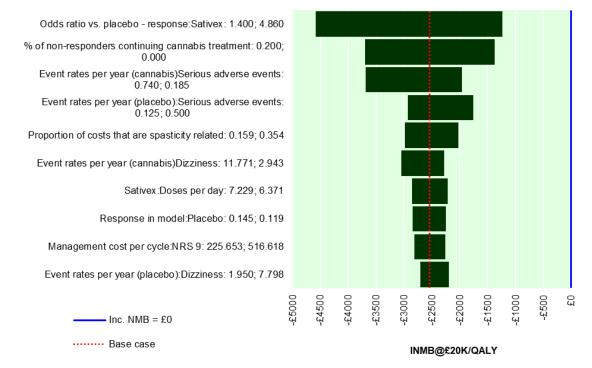
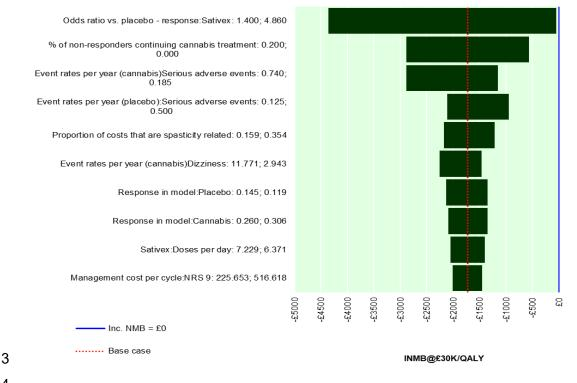


Figure 10 Tornado diagram of one-way sensitivity analysis at the £30,000/QALY threshold



4

5 Two-way sensitivity analyses were conducted some of the most important parameters;

6 probability of response and utility values associated with the two health states. The green

7 areas in Figure 11 show the combinations of values that lead to THC:CBD spray being cost-

8 effective when QALYs are valued at either £20,000 or £30,000 each and the default values

9 are indicated by orange highlights. The values within each cell represent incremental net

10 monetary benefit.

Figure 11: Results of Two-way sensitivity analyses Varying treatment response in cannabis+SoC and standard care alone 1

| Incremental NMB at £20k threshold | | | | | | | | Ca | nnabis | respons | se | | | | | | | |
|-----------------------------------|--------|--------|--------|--------|--------|--------|--------|--------|--------|---------|--------|--------|--------|--------|--------|--------|--------|--------|
| Standard Care response | 0.1 | 0.15 | 0.2 | 0.25 | 0.3 | 0.35 | 0.4 | 0.45 | 0.5 | 0.55 | 0.6 | 0.65 | 0.7 | 0.75 | 0.8 | 0.85 | 0.9 | 0.95 |
| 0.1 | -3636 | -3138 | -2640 | -2141 | -1643 | -1145 | -647 | -148 | 350 | 848 | 1346 | 1845 | 2343 | 2841 | 3339 | 3838 | 4336 | 4834 |
| 0.15 | -4792 | -4294 | -3796 | -3297 | -2799 | -2301 | -1802 | -1304 | -806 | -308 | 191 | 689 | 1187 | 1685 | 2184 | 2682 | 3180 | 3678 |
| 0.2 | -5948 | -5450 | -4951 | -4453 | -3955 | -3457 | -2958 | -2460 | -1962 | -1464 | -965 | -467 | 31 | 529 | 1028 | 1526 | 2024 | 2522 |
| 0.25 | -7104 | -6606 | -6107 | -5609 | -5111 | -4613 | -4114 | -3616 | -3118 | -2620 | -2121 | -1623 | -1125 | -626 | -128 | 370 | 868 | 1367 |
| 0.3 | -8260 | -7761 | -7263 | -6765 | -6267 | -5768 | -5270 | -4772 | -4274 | -3775 | -3277 | -2779 | -2281 | -1782 | -1284 | -786 | -288 | 211 |
| 0.35 | -9416 | -8917 | -8419 | -7921 | -7423 | -6924 | -6426 | -5928 | -5430 | -4931 | -4433 | -3935 | -3437 | -2938 | -2440 | -1942 | -1443 | -945 |
| 0.4 | -10571 | -10073 | -9575 | -9077 | -8578 | -8080 | -7582 | -7084 | -6585 | -6087 | -5589 | -5091 | -4592 | -4094 | -3596 | -3098 | -2599 | -2101 |
| 0.45 | -11727 | -11229 | -10731 | -10233 | -9734 | -9236 | -8738 | -8240 | -7741 | -7243 | -6745 | -6247 | -5748 | -5250 | -4752 | -4254 | -3755 | -3257 |
| 0.5 | -12883 | -12385 | -11887 | -11389 | -10890 | -10392 | -9894 | -9395 | -8897 | -8399 | -7901 | -7402 | -6904 | -6406 | -5908 | -5409 | -4911 | -4413 |
| 0.55 | -14039 | -13541 | -13043 | -12544 | -12046 | -11548 | -11050 | -10551 | -10053 | -9555 | -9057 | -8558 | -8060 | -7562 | -7064 | -6565 | -6067 | -5569 |
| 0.6 | -15195 | -14697 | -14199 | -13700 | -13202 | -12704 | -12206 | -11707 | -11209 | -10711 | -10213 | -9714 | -9216 | -8718 | -8219 | -7721 | -7223 | -6725 |
| 0.65 | | -15853 | -15354 | -14856 | -14358 | -13860 | -13361 | -12863 | -12365 | -11867 | -11368 | -10870 | -10372 | -9874 | -9375 | -8877 | -8379 | -7881 |
| 0.7 | | -17009 | -16510 | -16012 | -15514 | -15016 | -14517 | -14019 | -13521 | -13023 | -12524 | -12026 | -11528 | -11030 | -10531 | -10033 | -9535 | |
| 0.75 | | | -17666 | -17168 | | -16171 | -15673 | -15175 | -14677 | -14178 | -13680 | -13182 | -12684 | -12185 | -11687 | -11189 | -10691 | |
| 0.8 | | -19320 | -18822 | -18324 | -17826 | -17327 | -16829 | -16331 | -15833 | -15334 | -14836 | -14338 | -13840 | -13341 | -12843 | -12345 | -11847 | -11348 |
| 0.85 | | -20476 | -19978 | -19480 | -18982 | -18483 | -17985 | -17487 | -16988 | -16490 | -15992 | -15494 | -14995 | -14497 | -13999 | -13501 | -13002 | -12504 |
| 0.9 | | -21632 | -21134 | -20636 | -20137 | -19639 | -19141 | -18643 | -18144 | -17646 | -17148 | -16650 | -16151 | -15653 | -15155 | -14657 | -14158 | -13660 |
| 0.95 | -23286 | -22788 | -22290 | -21792 | -21293 | -20795 | -20297 | -19799 | -19300 | -18802 | -18304 | -17806 | -17307 | -16809 | -16311 | -15812 | -15314 | -14816 |

1

| Varying treatment response in canna | abis+So | C and s | standard | d care | alone | | | | | | | | | | | | | |
|-------------------------------------|---------|---------|----------|--------|--------|--------|--------|--------|--------|---------|--------|--------|--------|--------|--------|--------|--------|--------|
| Incremental NMB at £30k threshold | | | | | | | | Ca | nnabis | respons | se | | | | | | | |
| Standard Care response | 0.1 | 0.15 | 0.2 | 0.25 | 0.3 | 0.35 | 0.4 | 0.45 | 0.5 | 0.55 | 0.6 | 0.65 | 0.7 | 0.75 | 0.8 | 0.85 | 0.9 | 0.95 |
| 0.1 | -3705 | -2910 | -2115 | -1320 | -524 | 271 | 1066 | 1861 | 2656 | 3452 | 4247 | 5042 | 5837 | 6632 | 7428 | 8223 | 9018 | 9813 |
| 0.15 | -5192 | -4396 | -3601 | -2806 | -2011 | -1216 | -421 | 375 | 1170 | 1965 | 2760 | 3555 | 4351 | 5146 | 5941 | 6736 | 7531 | 8327 |
| 0.2 | -6678 | -5883 | -5088 | -4293 | -3497 | -2702 | -1907 | -1112 | -317 | 479 | 1274 | 2069 | 2864 | 3659 | 4455 | 5250 | 6045 | 6840 |
| 0.25 | -8165 | -7369 | -6574 | -5779 | -4984 | -4189 | -3394 | -2598 | -1803 | -1008 | -213 | 582 | 1378 | 2173 | 2968 | 3763 | 4558 | 5354 |
| 0.3 | -9651 | -8856 | -8061 | -7266 | -6470 | -5675 | -4880 | -4085 | -3290 | -2494 | -1699 | -904 | -109 | 686 | 1482 | 2277 | 3072 | 3867 |
| 0.35 | -11138 | -10342 | -9547 | -8752 | -7957 | -7162 | -6367 | -5571 | -4776 | -3981 | -3186 | -2391 | -1595 | -800 | - 5 | 790 | 1585 | 2381 |
| 0.4 | -12624 | -11829 | -11034 | -10239 | -9443 | -8648 | -7853 | -7058 | -6263 | -5467 | -4672 | -3877 | -3082 | -2287 | -1491 | -696 | 99 | 894 |
| 0.45 | -14111 | -13316 | -12520 | -11725 | -10930 | -10135 | -9340 | -8544 | -7749 | -6954 | -6159 | -5364 | -4568 | -3773 | -2978 | -2183 | -1388 | -592 |
| 0.5 | -15597 | -14802 | -14007 | -13212 | -12416 | -11621 | -10826 | -10031 | -9236 | -8440 | -7645 | -6850 | -6055 | -5260 | -4464 | -3669 | -2874 | -2079 |
| 0.55 | -17084 | -16289 | -15493 | -14698 | -13903 | -13108 | -12313 | -11517 | -10722 | -9927 | -9132 | -8337 | -7541 | -6746 | -5951 | -5156 | -4361 | -3565 |
| 0.6 | -18570 | -17775 | -16980 | -16185 | -15389 | -14594 | -13799 | -13004 | -12209 | -11413 | -10618 | -9823 | -9028 | -8233 | -7437 | -6642 | -5847 | -5052 |
| 0.65 | -20057 | -19262 | -18466 | -17671 | -16876 | -16081 | -15286 | -14490 | -13695 | -12900 | -12105 | -11310 | -10514 | -9719 | -8924 | -8129 | -7334 | -6538 |
| 0.7 | -21543 | -20748 | -19953 | -19158 | -18362 | -17567 | -16772 | -15977 | -15182 | -14386 | -13591 | -12796 | -12001 | -11206 | -10411 | -9615 | -8820 | -8025 |
| 0.75 | -23030 | -22235 | -21439 | -20644 | -19849 | -19054 | -18259 | -17463 | -16668 | -15873 | -15078 | -14283 | -13487 | -12692 | -11897 | -11102 | -10307 | -9511 |
| 0.8 | -24516 | -23721 | -22926 | -22131 | -21335 | -20540 | -19745 | -18950 | -18155 | -17359 | -16564 | -15769 | -14974 | -14179 | -13384 | -12588 | -11793 | -10998 |
| 0.85 | -26003 | -25208 | -24412 | -23617 | -22822 | -22027 | -21232 | -20436 | -19641 | -18846 | -18051 | -17256 | -16460 | -15665 | -14870 | -14075 | -13280 | -12484 |
| 0.9 | -27489 | -26694 | -25899 | -25104 | -24308 | -23513 | -22718 | -21923 | -21128 | -20332 | -19537 | -18742 | -17947 | -17152 | -16357 | -15561 | -14766 | -13971 |
| 0.95 | -28976 | -28181 | -27385 | -26590 | -25795 | -25000 | -24205 | -23409 | -22614 | -21819 | -21024 | -20229 | -19433 | -18638 | -17843 | -17048 | -16253 | -15457 |

1

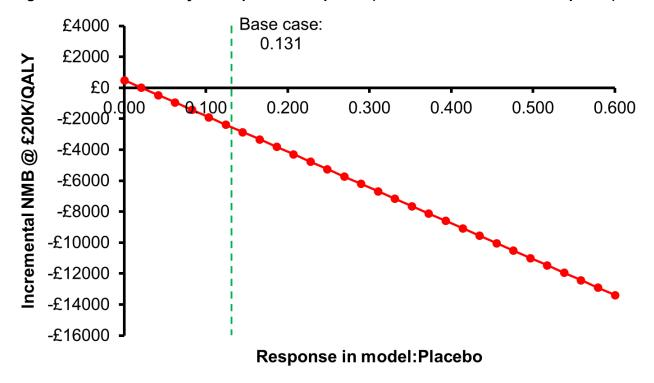
| Varying treatment utility of respon | nder an | d non-r | esponde | er | | | | | | | | | | | | | | |
|-------------------------------------|---------|---------|---------|--------|-------|-------|-------|-------|---------|----------|-------|-------|-------|-------|-------|-------|-------|-------|
| Incremental NMB at £20k threshold | | | | | | | | Re | sponder | : utilit | су | | | | | | | |
| Non-responder utility | 0.1 | 0.15 | 0.2 | 0.25 | 0.3 | 0.35 | 0.4 | 0.45 | 0.5 | 0.55 | 0.6 | 0.65 | 0.7 | 0.75 | 0.8 | 0.85 | 0.9 | 0.95 |
| 0.1 | -4331 | -3824 | -3317 | -2810 | -2303 | -1796 | -1289 | -782 | -275 | 232 | 739 | 1246 | 1754 | 2261 | 2768 | 2971 | 2971 | 2971 |
| 0.15 | -4839 | -4331 | -3824 | -3317 | -2810 | -2303 | -1796 | -1289 | -782 | -275 | 232 | 739 | 1246 | 1754 | 2261 | 2463 | 2463 | 2463 |
| 0.2 | -5346 | -4839 | -4331 | -3824 | -3317 | -2810 | -2303 | -1796 | -1289 | -782 | -275 | 232 | 739 | 1246 | 1754 | 1956 | 1956 | 1956 |
| 0.25 | -5853 | -5346 | -4839 | -4331 | -3824 | -3317 | -2810 | -2303 | -1796 | -1289 | -782 | -275 | 232 | 739 | 1246 | 1449 | 1449 | 1449 |
| 0.3 | -6360 | -5853 | -5346 | -4839 | -4331 | -3824 | -3317 | -2810 | -2303 | -1796 | -1289 | -782 | -275 | 232 | 739 | 942 | 942 | 942 |
| 0.35 | -6867 | -6360 | -5853 | -5346 | -4839 | -4331 | -3824 | -3317 | -2810 | -2303 | -1796 | -1289 | -782 | -275 | 232 | 435 | 435 | 435 |
| 0.4 | -7374 | -6867 | -6360 | -5853 | -5346 | -4839 | -4331 | -3824 | -3317 | -2810 | -2303 | -1796 | -1289 | -782 | -275 | -72 | -72 | -72 |
| 0.45 | -7881 | -7374 | -6867 | -6360 | -5853 | -5346 | -4839 | -4331 | -3824 | -3317 | -2810 | -2303 | -1796 | -1289 | -782 | -579 | -579 | -579 |
| 0.5 | -8388 | -7881 | -7374 | -6867 | -6360 | -5853 | -5346 | -4839 | -4331 | -3824 | -3317 | -2810 | -2303 | -1796 | -1289 | -1086 | -1086 | -1086 |
| 0.55 | -8895 | -8388 | -7881 | -7374 | -6867 | -6360 | -5853 | -5346 | -4839 | -4331 | -3824 | -3317 | -2810 | -2303 | -1796 | -1593 | -1593 | -1593 |
| 0.6 | -9402 | -8895 | -8388 | -7881 | -7374 | -6867 | -6360 | -5853 | -5346 | -4839 | -4331 | -3824 | -3317 | -2810 | -2303 | -2100 | -2100 | -2100 |
| 0.65 | -9909 | -9402 | -8895 | -8388 | -7881 | -7374 | -6867 | -6360 | -5853 | -5346 | -4839 | -4331 | -3824 | -3317 | -2810 | -2607 | -2607 | -2607 |
| 0.7 | -10416 | -9909 | -9402 | -8895 | -8388 | -7881 | -7374 | -6867 | -6360 | -5853 | -5346 | -4839 | -4331 | -3824 | -3317 | -3114 | -3114 | -3114 |
| 0.75 | -10924 | -10416 | -9909 | -9402 | -8895 | -8388 | -7881 | -7374 | -6867 | -6360 | -5853 | -5346 | -4839 | -4331 | -3824 | -3622 | -3622 | -3622 |
| 0.8 | -11431 | -10924 | -10416 | -9909 | -9402 | -8895 | -8388 | -7881 | -7374 | -6867 | -6360 | -5853 | -5346 | -4839 | -4331 | -4129 | -4129 | -4129 |
| 0.85 | -11633 | -11126 | -10619 | -10112 | -9605 | -9098 | -8591 | -8084 | -7577 | -7070 | -6563 | -6056 | -5548 | -5041 | -4534 | -4331 | -4331 | -4331 |
| 0.9 | -11633 | -11126 | -10619 | -10112 | -9605 | -9098 | -8591 | -8084 | -7577 | -7070 | -6563 | -6056 | -5548 | -5041 | -4534 | -4331 | -4331 | -4331 |
| 0.95 | -11633 | -11126 | -10619 | -10112 | -9605 | -9098 | -8591 | -8084 | -7577 | -7070 | -6563 | -6056 | -5548 | -5041 | -4534 | -4331 | -4331 | -4331 |

1

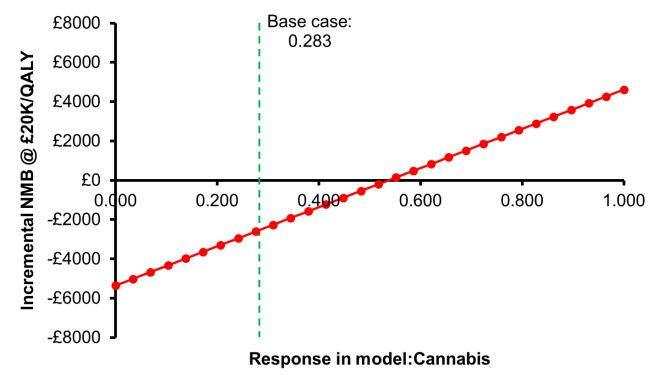
| Varying treatment utility of respon | nder an | d non-r | esponde | er | | | | | | | | | | | | | | |
|-------------------------------------|---------|---------|---------|--------|--------|--------|--------|-------|---------|-------|-------|-------|-------|-------|-------|-------|-------|-------|
| Incremental NMB at £30k threshold | | | | | | | | Re | sponder | utili | ty | | | | | | | |
| Non-responder utility | 0.1 | 0.15 | 0.2 | 0.25 | 0.3 | 0.35 | 0.4 | 0.45 | 0.5 | 0.55 | 0.6 | 0.65 | 0.7 | 0.75 | 0.8 | 0.85 | 0.9 | 0.95 |
| 0.1 | -4344 | -3583 | -2823 | -2062 | -1302 | -541 | 220 | 980 | 1741 | 2502 | 3262 | 4023 | 4783 | 5544 | 6305 | 6609 | 6609 | 6609 |
| 0.15 | -5105 | -4344 | -3583 | -2823 | -2062 | -1302 | -541 | 220 | 980 | 1741 | 2502 | 3262 | 4023 | 4783 | 5544 | 5848 | 5848 | 5848 |
| 0.2 | -5865 | -5105 | -4344 | -3583 | -2823 | -2062 | -1302 | -541 | 220 | 980 | 1741 | 2502 | 3262 | 4023 | 4783 | 5088 | 5088 | 5088 |
| 0.25 | -6626 | -5865 | -5105 | -4344 | -3583 | -2823 | -2062 | -1302 | -541 | 220 | 980 | 1741 | 2502 | 3262 | 4023 | 4327 | 4327 | 4327 |
| 0.3 | -7387 | -6626 | -5865 | -5105 | -4344 | -3583 | -2823 | -2062 | -1302 | -541 | 220 | 980 | 1741 | 2502 | 3262 | 3566 | 3566 | 3566 |
| 0.35 | -8147 | -7387 | -6626 | -5865 | -5105 | -4344 | -3583 | -2823 | -2062 | -1302 | -541 | 220 | 980 | 1741 | 2502 | 2806 | 2806 | 2806 |
| 0.4 | -8908 | -8147 | -7387 | -6626 | -5865 | -5105 | -4344 | -3583 | -2823 | -2062 | -1302 | -541 | 220 | 980 | 1741 | 2045 | 2045 | 2045 |
| 0.45 | -9668 | -8908 | -8147 | -7387 | -6626 | -5865 | -5105 | -4344 | -3583 | -2823 | -2062 | -1302 | -541 | 220 | 980 | 1285 | 1285 | 1285 |
| 0.5 | -10429 | -9668 | -8908 | -8147 | -7387 | -6626 | -5865 | -5105 | -4344 | -3583 | -2823 | -2062 | -1302 | -541 | 220 | 524 | 524 | 524 |
| 0.55 | -11190 | -10429 | -9668 | -8908 | -8147 | -7387 | -6626 | -5865 | -5105 | -4344 | -3583 | -2823 | -2062 | -1302 | -541 | -237 | -237 | -237 |
| 0.6 | -11950 | -11190 | -10429 | -9668 | -8908 | -8147 | -7387 | -6626 | -5865 | -5105 | -4344 | -3583 | -2823 | -2062 | -1302 | -997 | -997 | -997 |
| 0.65 | -12711 | -11950 | -11190 | -10429 | -9668 | -8908 | -8147 | -7387 | -6626 | -5865 | -5105 | -4344 | -3583 | -2823 | -2062 | -1758 | -1758 | -1758 |
| 0.7 | -13472 | -12711 | -11950 | -11190 | -10429 | -9668 | -8908 | -8147 | -7387 | -6626 | -5865 | -5105 | -4344 | -3583 | -2823 | -2519 | -2519 | -2519 |
| 0.75 | -14232 | -13472 | -12711 | -11950 | -11190 | -10429 | -9668 | -8908 | -8147 | -7387 | -6626 | -5865 | -5105 | -4344 | -3583 | -3279 | -3279 | -3279 |
| 0.8 | -14993 | -14232 | -13472 | -12711 | -11950 | -11190 | -10429 | -9668 | -8908 | -8147 | -7387 | -6626 | -5865 | -5105 | -4344 | -4040 | -4040 | -4040 |
| 0.85 | -15297 | -14536 | -13776 | -13015 | -12255 | -11494 | -10733 | -9973 | -9212 | -8451 | -7691 | -6930 | -6170 | -5409 | -4648 | -4344 | -4344 | -4344 |
| 0.9 | -15297 | -14536 | -13776 | -13015 | -12255 | -11494 | -10733 | -9973 | -9212 | -8451 | -7691 | -6930 | -6170 | -5409 | -4648 | -4344 | -4344 | -4344 |
| 0.95 | -15297 | -14536 | -13776 | -13015 | -12255 | -11494 | -10733 | -9973 | -9212 | -8451 | -7691 | -6930 | -6170 | -5409 | -4648 | -4344 | -4344 | -4344 |

1 A number of threshold analyses were conducted on the response, ORs of THC: CBD spray + 2 SoC vs SoC, cost per pack for THC: CBD spray, proportion of management costs that are 3 spasticity related, as shown in Figure 12 to Figure 16. The results showed that for THC: CBD 4 spray + SoC strategy to become cost-effective at £20,000 per QALY threshold, the placebo 5 response would have to decrease from 13.1% to 2.1%, or cannabis response increased from 6 28.3% to be 55%, or odds ratio of cannabis vs placebo increased from 2.61 to 18.0, or THC: 7 CBD spray pack cost decreased from £375 to ~£185 per pack or we would have to assume 8 77% of management costs related to spasticity, instead of 25%.

9 Figure 12 Threshold analysis on placebo response (fixed value for cannabis response)



1 Figure 13 Threshold analysis on cannabis response (fixed value for placebo response)

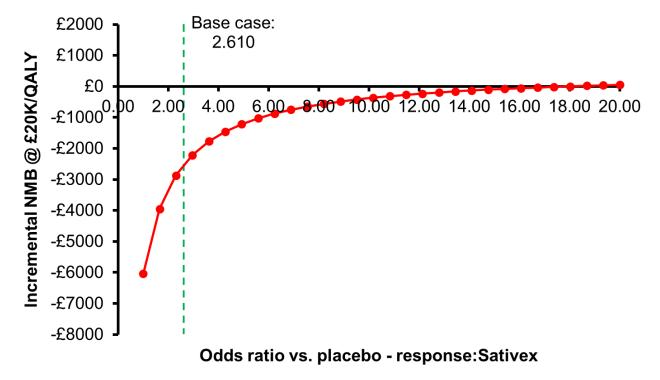


2

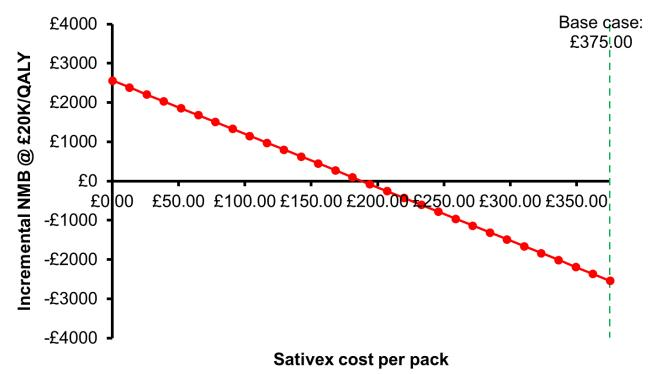
3

4

Figure 14 Threshold analysis on OR vs placebo

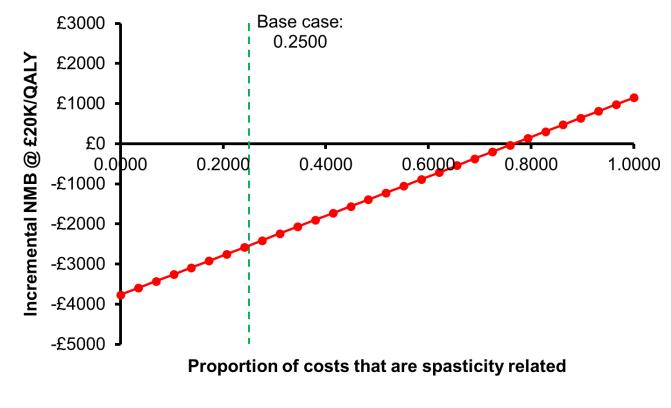


1 Figure 15 Threshold analysis on THC: CBD spray pack cost









Discussion 1

2 The base case analysis showed that compared to SoC alone, THC: CBD spray + SoC was 3 not a cost-effective strategy with an ICER of £51,321 per QALY gained over a 5-year time 4 horizon. The ICER results were similar to another UK cost-effectiveness model by (Lu et al., 5 2012), which reported an ICER of £49,257, which is probably due to the more favourable 6 utility estimates we used in our model. Using the Lu et al utility estimates, the model 7 produces an ICER of £97,000/QALY. This difference may be due to a number of input 8 parameters, particularly the use of all 4 RCTs and a patient registry within our model rather than the results of a single RCT. 9

10 The clinical evidence showed THC: CBD spray + SoC improved the spasticity NRS 11 compared to SoC alone and accrued cost saving in the resource use related to spasticity 12 management. The clinical evidence also showed that THC: CBD spray had little impact on 13 the disability scale (EDSS) (Ball et al. 2015, Kilestein et al. 2012, Markova et al. 2019, van 14 Amerongen et al. 2018, Zajicek et al. 2012) which importantly influences patients' quality of 15 life. This was reflected in the minimal EQ-5D difference observed in the THC: CBD spray trials (Novotna et al., 2011, Collin et al., 2010). Nevertheless, using a published regression 16 analysis, our model estimated utility values of 0.29 and 0.44 for responders and non-17 18 responders. This 50% gain in HRQoL for treatment response may be an overestimate, given 19 the lack of empirical data in support of this finding. In the committee's experience, observable 20 differences in quality of life are common in patients who achieve a spasticity response following treatment with THC: CBD spray, however. 21

22 The model was most sensitive to the cost of treatment, number of sprays per day, the 23 treatment effects and treatment response parameters, which was expected. However, the 24 THC: CBD spray strategy only became cost effective in the scenarios where we assumed 25 medicinal cannabis had a strong impact on patients' disability scale (EDSS), which the 26 committee decided were not credible.

27 It is worth noting that the model was somewhat sensitive to the assumptions related to 28 resource use, although doubling background management cost, effectively assuming that 29 50% of MS management was related specifically to spasticity, still resulted in an ICER of ~£36k/QALY. A published study estimated that worse spasticity NRS was associated with 30 higher resource use for spasticity management in MS (Stevenson et al. 2015). It was unclear 31 32 how much of the reported resource use from Stevenson et al. (2015) attributed to spasticity 33 only as there appeared to be large overlaps between the resource used managing spasticity 34 and that used managing patients' underlying disease. The manufacturer's published model 35 assumed that all reported resource use from Stevenson et al. (2015) were attributed to 36 spasticity (Gras et al. 2016), which may have led to an overestimate of cost-saving from 37 THC: CBD spray and therefore a very low ICER of £10,891 per QALY.

38 The model produces somewhat different total costs and QALYs to the published costeffectiveness analyses. On the cost side, this is principally due to the omission of social care 39 40 costs in Lu and the inclusion of probable non-spasticity social care costs in Gras as well as the much longer time horizon in the case of the latter. Our model produced the lowest overall 41 42 QALYs because its baseline utility values were the lowest but it also included the most 43 optimistic QoL differential for treatment effect. The manufacturer funded Gras study only 44 produced 0.35 incremental QALYs over a 30 year time horizon.

45 In the base case, the model assumed patients in the SoC alone strategy would have a 46 response similar to the placebo response observed in the RCTs. Due to lack of long-term 47

1 CBD spray + SOC and SoC alone) remain constant throughout the 5-year time horizon. As 2 the long-term observational study of THC: CBD spray indicated that the treatment response 3 was sustained over at least 2 years, the model assumed the response in the SoC alone 4 strategy sustained as well. This preserved the regression to the mean and placebo effect 5 components of the changes from baseline observed in the trials, which should be the same 6 in both arms. To discontinue more patients from response in the SoC arm than in the 7 cannabis arm would either imply a differential placebo effect or a strengthening treatment 8 effect and we did not have any evidence of either. This might be a limitation as the 9 committee thought that the placebo response from the RCTs would diminish after 6 months 10 or so, however. We experimented with different shaped discontinuation curves, assuming 11 that there is a 10% year on year discontinuation in both arms, for example, but the model 12 does not produce ICERs within the normally accepted range without wildly differential 13 discontinuation/loss of response rates.

14 The model included the current publicly available discount scheme offered by the only 15 manufacturer of THC: CBD to the NHS, in which that treatment is provided for free during the 16 first cycle but that the NHS pays for responders thereafter. Because the indication for 17 responders is 20% improvement rather than the 30% cutoff used in the clinical trials it is 18 likely that THC: CBD, as it is used in practice, will be offered to patients who have seen 19 between a 20% and 30% improvement. The primary analysis attempts to adjust for this by 20 assuming that 10% of people in the treatment arm would continue treatment even if they 21 didn't achieve a 30% response. Without this adjustment, the model produces an ICER of 22 ~£37,000/QALY, which would be an overestimate of the cost-effectiveness of THC:CBD 23 spray as if people with less than a 30% response would continue treatment as they would 24 gain fewer QALYs and management savings and incur the same treatment costs as their full-25 responder counterparts. It is unclear whether the 10% adjustment produces an under or 26 over-estimate of the true cost-effectiveness of this intervention although any plausible values 27 for this parameter would produce ICERs above the usual £20,000-£30,000 ceiling. We then 28 conducted a specific scenario analysis adjusting multiple parameters to model 20% 29 responders receiving ongoing treatment and the model produced an ICER of 30 ~£60,000/QALY. This was principally because there was an expected lower utility differential 31 between responders and non-responders, fewer resource savings between the two groups 32 and greater response in the SoC arm. Overall, this is an important limitation of the analysis 33 but the explorations we have conducted on the model do not indicate that plausible 34 adjustments lead to ICERs that are qualitatively different from those produced by the primary 35 analysis.

Overall the sensitivity analyses showed that the model results were robust. Uncertain input data on parameters such as on background management costs and, particularly, adverse events were shown not to meaningfully influence the ICER. The model results showed that THC: CBD spray + SoC was unlikely to be cost effective within the threshold of £20,000-£30,000 per QALY and the most important limitations of the model were more likely to bias its conclusions in favour of cannabis rather than against.

The model did not compare different medicinal cannabis products against each other. Due to a lack of clinical evidence, the model could not accurately determine the cost-effectiveness of any other medicinal cannabis except THC: CBD spray. It is worth noting that THC: CBD spray had one of the lowest daily costs compared to most of the other medicinal cannabis products. Hence, if assuming all medicinal cannabis had the same treatment effects, THC: CBD spray would potentially dominate all the other cannabis products for treating patients with spasticity.

1 Reference

Ara, R. & Brazier, J. E., 2010. Populating an economic model with health state utility values:
 moving toward better practice. Value in health: the journal of the International Society for

4 Pharmacoeconomics and Outcomes Research, 8, 13(5), pp. 509-518.

Ara, R. & Brazier, J. E., 2011. Using health state utility values from the general population to
approximate baselines in decision analytic models when condition-specific data are not
available. Value in health: the journal of the International Society for Pharmacoeconomics
and Outcomes Research, 14(4), pp. 539-545.

9 Ara, R. & Wailoo, A., 2012. Using health state utility values in models exploring the cost10 effectiveness of health technologies. Value in health: the journal of the International Society
11 for Pharmacoeconomics and Outcomes Research, 15(6), pp. 971-974.

Arroyo, R., Massana, M. & Vila, C., 2013. Correlation between spasticity and quality of life in
 patients with multiple sclerosis: the CANDLE study. The International journal of
 neuroscience, 12, 123(12), pp. 850-858.

Arroyo, R., Vila, C. & Clissold, S., 2011. Retrospective observational study of the

management of multiple sclerosis patients with resistant spasticity in Spain: the '5E' study.
 Expert review of pharmacoeconomics & outcomes research, 4, 11(2), pp. 205-213.

Arroyo, R., Vila, C. & Dechant, K. L., 2014. Impact of Sativex((R)) on quality of life and
activities of daily living in patients with multiple sclerosis spasticity. Journal of comparative
effectiveness research, 7, 3(4), pp. 435-444.

Burström, K., Johannesson, M. & Diderichsen, F., 2001. Health-related quality of life by disease and socio-economic group in the general population in Sweden. Health Policy.

Burstrom, K., Johannesson, M. & Diderichsen, F., 2001. Health-related quality of life by
disease and socio-economic group in the general population in Sweden. Health policy
(Amsterdam, Netherlands), 1, 55(1), pp. 51-69.

Collin, C., Davies, P., Mutiboko, I. K. & Ratcliffe, S., 2007. Randomized controlled trial of
 cannabis-based medicine in spasticity caused by multiple sclerosis. European Journal of
 Neurology.

29 Collin, C. et al., 2010. A double-blind, randomized, placebo-controlled, parallel-group study of

- Sativex, in subjects with symptoms of spasticity due to multiple sclerosis. NeurologicalResearch.
- 32 Curtis, L. & Burns, A., 2018. Unit Costs of Health and Social Care 2018, s.l.: s.n.

de Hoop, B., Heerdink, E. R. & Hazekamp, A., 2018. Medicinal Cannabis on Prescription in
The Netherlands: Statistics for 2003-2016. Cannabis and cannabinoid research, 3(1), pp. 5455.

Di Marzo, V. & Centonze, D., 2015. Placebo effects in a multiple sclerosis spasticity enriched
clinical trial with the oromucosal cannabinoid spray (THC/CBD): dimension and possible
causes. CNS neuroscience & therapeutics, 3, 21(3), pp. 215-221.

39 Gras, A. & Broughton, J., 2016. A cost-effectiveness model for the use of a cannabis-derived

- 40 oromucosal spray for the treatment of spasticity in multiple sclerosis. Expert review of
 - 41 pharmacoeconomics & outcomes research, 12, 16(6), pp. 771-779.

- 1 Hagiwara, Y. et al., 2018. Impact of Adverse Events on Health Utility and Health-Related
- 2 Quality of Life in Patients Receiving First-Line Chemotherapy for Metastatic Breast Cancer:
- 3 Results from the SELECT BC Study. PharmacoEconomics, 2, 36(2), pp. 215-223.

Haupts, M. et al., 2016. Influence of Previous Failed Antispasticity Therapy on the Efficacy
and Tolerability of THC: CBD Oromucosal Spray for Multiple Sclerosis Spasticity. European
neurology, 75(5-6), pp. 236-243.

- 7 Kind, P., Hardman, G. & Macran, S., 1999. UK population norms for EQ-5D. s.l.:s.n.
- 8 Langford, R. M. et al., 2013. A double-blind, randomized, placebo-controlled, parallel-group
- study of THC/CBD oromucosal spray in combination with the existing treatment regimen, in
 the relief of central neuropathic pain in patients with multiple sclerosis. Journal of neurology,
- 11 4, 260(4), pp. 984-997.
- Lu, L. et al., 2012. Cost effectiveness of oromucosal cannabis-based medicine (Sativex(R))
 for spasticity in multiple sclerosis. PharmacoEconomics, 12, 30(12), pp. 1157-1171.
- Lu, L. et al., 2015. Erratum to: cost effectiveness of Oromucosal cannabis-based medicine (Sativex((R))) for spasticity in multiple sclerosis. s.l.:s.n.
- Lunde, H. M. B. et al., 2017. Survival and cause of death in multiple sclerosis: a 60-year
 longitudinal population study. Journal of neurology, neurosurgery, and psychiatry, 8, 88(8),
 pp. 621-625.
- 19 Manouchehrinia, A., Tanasescu, R., Tench, C. R. & Constantinescu, C. S., 2016. Mortality in 20 multiple sclerosis: meta-analysis of standardised mortality ratios. Journal of neurology,
- 21 neurosurgery, and psychiatry, 3, 87(3), pp. 324-331.
- 22 Markova, J. et al., 2019. Sativex((R)) as add-on therapy vs. further optimized first-line
- ANTispastics (SAVANT) in resistant multiple sclerosis spasticity: a double-blind, placebocontrolled randomised clinical trial. The International journal of neuroscience, 2, 129(2), pp. 119-128.
- Messina, S. et al., 2017. Sativex in resistant multiple sclerosis spasticity: Discontinuation study in a large population of Italian patients (SA.FE. study). PloS one, 12(8), p. e0180651.
- 28 Miller, D. K. & Homan, S. M., 1994. Determining transition probabilities: confusion and
- suggestions. Medical decision making: an international journal of the Society for Medical
 Decision Making, 14(1), pp. 52-58.
- Montalban, X. & Wright, S., 2009. Trial period for new symptomatic treatments: Lessons learnt from a sativex in ms spasticity clinical trial. Multiple Sclerosis, 15(9), p. S272.

Naimark, D. M. J., Kabboul, N. N. & Krahn, M. D., 2013. The half-cycle correction revisited:
 redemption of a kludge. Medical decision making: an international journal of the Society for
 Medical Decision Making, 10, 33(7), pp. 961-970.

- 36 NICE, 2013. Guide to the methods of technology appraisal 2013.
- 37 NICE, 2018. Developing NICE guidelines: the manual.
- Notcutt, W. et al., 2012. A placebo-controlled, parallel-group, randomized withdrawal study of subjects with symptoms of spasticity due to multiple sclerosis who are receiving long-term

- Sativex(R) (nabiximols). Multiple sclerosis (Houndmills, Basingstoke, England), 2, 18(2), pp.
 219-228.
- 3 Novotna, A. et al., 2011. A randomized, double-blind, placebo-controlled, parallel-group,
- 4 enriched- design study of nabiximols* (Sativex((R)), as add-on therapy, in subjects with
- refractory spasticity caused by multiple sclerosis. European journal of neurology, 9, 18(9),
 pp. 1122-1131.
- 7 ONS, 2018. National life tables: UK (2015-2017).
- 8 Sacco, J. J. et al., 2010. The average body surface area of adult cancer patients in the UK: a
 9 multicentre retrospective study. PloS one, 1, 5(1), p. e8933.
- 10 Serpell, M. G., Notcutt, W. & Collin, C., 2013. Sativex long-term use: an open-label trial in
- patients with spasticity due to multiple sclerosis. Journal of neurology, 1, 260(1), pp. 285 295.
- Sonnenberg, F. A. & Beck, J. R., 1993. Markov models in medical decision making: a
 practical guide. Medical decision making: an international journal of the Society for Medical
 Decision Making, 13(4), pp. 322-338.
- Stevenson, V. L., Gras, A., Bardos, J. I. & Broughton, J., 2015. The high cost of spasticity in
 multiple sclerosis to individuals and society. Multiple sclerosis (Houndmills, Basingstoke,
 England), 10, 21(12), pp. 1583-1592.
- 18 England), 10, 21(12), pp. 1583-1592.
- Svensson, J., Borg, S. & Nilsson, P., 2014. Costs and quality of life in multiple sclerosis
 patients with spasticity. Acta neurologica Scandinavica, 1, 129(1), pp. 13-20.
- Wade, D. T., Collin, C., Stott, C. & Duncombe, P., 2010. Meta-analysis of the efficacy and
 safety of Sativex (nabiximols), on spasticity in people with multiple sclerosis. Multiple
 sclerosis (Houndmills, Basingstoke, England), 6, 16(6), pp. 707-714.
- Wade, D. T. et al., 2006. Long-term use of a cannabis-based medicine in the treatment of
 spasticity and other symptoms in multiple sclerosis. Multiple sclerosis (Houndmills,
 Basingstoke, England), 10, 12(5), pp. 639-645.
- Wang, T., Collet, J.-P., Shapiro, S. & Ware, M. A., 2008. Adverse effects of medical
 cannabinoids: a systematic review. CMAJ: Canadian Medical Association journal = journal de
 l'Association medicale canadienne, 6, 178(13), pp. 1669-1678.
- 30 Zajicek, J. et al., 2003. Cannabinoids for treatment of spasticity and other symptoms related
- 31 to multiple sclerosis (CAMS study): Multicentre randomised placebo-controlled trial. Lancet.

1 Appendix N – Included studies

Study

Ball, Susan, Vickery, Jane, Hobart, Jeremy et al. (2015) The Cannabinoid Use in Progressive Inflammatory brain Disease (CUPID) trial: a randomised double-blind placebo-controlled parallelgroup multicentre trial and economic evaluation of cannabinoids to slow progression in multiple sclerosis. Health technology assessment (Winchester, England) 19(12): vii-187

Collin, C., Davies, P., Mutiboko, I. K. et al. (2007) Randomized controlled trial of cannabis-based medicine in spasticity caused by multiple sclerosis. European journal of neurology 14(3): 290-6

Collin, C., Ehler, E., Waberzinek, G. et al. (2010) A double-blind, randomized, placebo-controlled, parallel-group study of Sativex, in subjects with symptoms of spasticity due to multiple sclerosis. Neurological research 32(5): 451-9

Langford, R. M., Mares, J., Novotna, A. et al. (2013) A double-blind, randomized, placebocontrolled, parallel-group study of THC/CBD oromucosal spray in combination with the existing treatment regimen, in the relief of central neuropathic pain in patients with multiple sclerosis. Journal of neurology 260(4): 984-97

Leocani, L., Nuara, A., Houdayer, E. et al. (2015) Sativex and clinical-neurophysiological measures of spasticity in progressive multiple sclerosis. Journal of neurology 262(11): 2520-2527

Markova, Jolana, Essner, Ute, Akmaz, Bulent et al. (2018) Sativex as add-on therapy vs. further optimized first-line ANTispastics (SAVANT) in resistant multiple sclerosis spasticity: a double-blind, placebo-controlled randomised clinical trial. The International journal of neuroscience: 1-10

Novotna, A., Mares, J., Ratcliffe, S. et al. (2011) A randomized, double-blind, placebo-controlled, parallel-group, enriched-design study of nabiximols* (Sativex), as add-on therapy, in subjects with refractory spasticity caused by multiple sclerosis. European journal of neurology 18(9): 1122-31

Pooyania, Sepideh, Ethans, Karen, Szturm, Tony et al. (2010) A randomized, double-blinded, crossover pilot study assessing the effect of nabilone on spasticity in persons with spinal cord injury. Archives of physical medicine and rehabilitation 91(5): 703-7

Riva, Nilo, Mora, Gabriele, Soraru, Gianni et al. (2018) Safety and efficacy of nabiximols on spasticity symptoms in patients with motor neuron disease (CANALS): a multicentre, double-blind, randomised, placebo-controlled, phase 2 trial. The Lancet. Neurology

van Amerongen, Guido, Kanhai, Kawita, Baakman, Anne Catrien et al. (2018) Effects on Spasticity and Neuropathic Pain of an Oral Formulation of DELTA9-tetrahydrocannabinol in Patients WithProgressive Multiple Sclerosis. Clinical therapeutics 40(9): 1467-1482

Wade, Derick T., Makela, Petra, Robson, Philip et al. (2004) Do cannabis-based medicinal extracts have general or specific effects on symptoms in multiple sclerosis? A double-blind, randomized, placebo-controlled study on 160 patients. Multiple sclerosis (Houndmills, Basingstoke, England) 10(4): 434-41

Wissel, Jorg, Haydn, Tanja, Muller, Jorg et al. (2006) Low dose treatment with the synthetic cannabinoid Nabilone significantly reduces spasticity-related pain: a double-blind placebo-controlled cross-over trial. Journal of neurology 253(10): 1337-41

Zajicek, J. P., Sanders, H. P., Wright, D. E. et al. (2005) Cannabinoids in multiple sclerosis (CAMS) study: safety and efficacy data for 12 months follow up. Journal of neurology, neurosurgery, and psychiatry 76(12): 1664-9

Study

Zajicek, John Peter, Hobart, Jeremy C., Slade, Anita et al. (2012) Multiple sclerosis and extract of cannabis: results of the MUSEC trial. Journal of neurology, neurosurgery, and psychiatry 83(11): 1125-32

Zajicek, John, Fox, Patrick, Sanders, Hilary et al. (2003) Cannabinoids for treatment of spasticity and other symptoms related to multiple sclerosis (CAMS study): multicentre randomised placebocontrolled trial. Lancet (London, England) 362(9395): 1517-26