National Institute for Health and Care Excellence

Draft

Cannabis-based medicinal products

[D] Evidence review for epilepsy

NICE guideline <number>

Evidence review underpinning the research recommendations on epilepsy

[August 2019]

Draft for Consultation

These evidence reviews were developed by NICE Guideline Updates Team



Disclaimer

The recommendations in this guideline represent the view of NICE, arrived at after careful consideration of the evidence available. When exercising their judgement, professionals are expected to take this guideline fully into account, alongside the individual needs, preferences and values of their patients or service users. The recommendations in this guideline are not mandatory and the guideline does not override the responsibility of healthcare professionals to make decisions appropriate to the circumstances of the individual patient, in consultation with the patient and/or their carer or guardian.

Local commissioners and/or providers have a responsibility to enable the guideline to be applied when individual health professionals and their patients or service users wish to use it. They should do so in the context of local and national priorities for funding and developing services, and in light of their duties to have due regard to the need to eliminate unlawful discrimination, to advance equality of opportunity and to reduce health inequalities. Nothing in this guideline should be interpreted in a way that would be inconsistent with compliance with those duties.

NICE guidelines cover health and care in England. Decisions on how they apply in other UK countries are made by ministers in the <u>Welsh Government</u>, <u>Scottish Government</u>, and <u>Northern Ireland Executive</u>. All NICE guidance is subject to regular review and may be updated or withdrawn.

Copyright

© NICE 2019. All rights reserved. Subject to

ISBN:

Contents

		of cannabis-based medicinal products for the treatment of severe resistant epilepsy	6
		stion	
	•	1 PICO table	
Evic		view	
		ods and process	
		al evidence	
	Qualit	y assessment of clinical studies included in the evidence review	9
		entions	
		nary of clinical studies included in the evidence review	
		omic evidence	
	Econo	omic model	14
	Summ	nary of evidence	15
Glossar	y		22
Append	ix A	- Review protocols	23
Append	ix B	- Methods	30
1.1	Priorit	y screening	30
1.2	Evide	nce synthesis and meta-analyses	30
1.3	Evide	nce of effectiveness of interventions	30
	Qualit	y assessment	30
	Metho	ds for combining intervention evidence	31
	Minim	al clinically important differences (MIDs)	32
	GRAD	DE for pairwise meta-analyses of interventional evidence	32
	Summ	nary of the evidence	33
Append	ix C	- Literature search strategies	33
Append	ix D	- Clinical evidence study selection	40
	RCTs	and systematic reviews of RCTs search	40
	Obser	vational studies and systematic reviews of observational studies search	41
Append	ix E	- Clinical evidence table	42
E.1	Parallel	RCTs	42
Dra	vet synd	rome	42
	Devin	sky 2017	42
	Devin	sky 2018	45
Len		staut syndrome	
		sky 2018	
		2018	
Append	ix F	- Forest plots and median tables	58

DRAFT FOR CONSULTATION Epilepsy

Dravet syn	drome	58
Lennox-Ga	staut syndrome	60
Appendix G	- GRADE tables	64
Drave	et syndrome	64
Lenn	ox-Gastaut syndrome	67
Appendix H	- Adverse events	71
Dravet syn	drome	71
Lennox-Ga	staut syndrome	71
Appendix I	- Excluded studies	74
Clinic	al studies	74
Econ	omic studies	77
Appendix J	- Research recommendations	78
struct	e addition of THC to CBD have an effect on seizure frequency, brain ture and neurophysiological performance when compared with both CBD and placebo in epileptic disorders in children, young people and adults?	80
Appendix K	- Single-arm observational studies	82
Appendix L	- Included studies	94

Effectiveness of cannabis-based

medicinal products for the treatment of

3 severe treatment-resistant epilepsy

4 Introduction

- 5 Severe treatment-resistant epilepsy, or drug-resistant epilepsy, is defined by the
- 6 International League Against Epilepsy as epilepsy that has not responded to trials of
- 7 2 tolerated and appropriately chosen and used anti-epileptic drug regimens (as
- 8 monotherapies or in combination) to achieve sustained freedom from seizures.
- 9 There are about 600,000 people in the UK with a diagnosis of epilepsy taking
- antiepileptic drug treatment; the prevalence of drug-resistant epilepsy is about 30%
- of all people with epilepsy on treatment (NICE Clinical Knowledge summary on
- 12 epilepsy; The epidemiology of drug-resistant epilepsy: A systematic review and meta-
- 13 analysis).

2

- 14 The NICE guideline on diagnosing and managing epilepsies covers diagnosing,
- treating and managing epilepsy and seizures in children, young people and adults in
- primary and secondary care. It offers best practice advice on managing epilepsy to
- improve health outcomes so that people with epilepsy can fully participate in daily
- 18 life. The NICE guideline is currently being updated as two guidelines: Epilepsies in
- 19 adults: diagnosis and management update and Epilepsies in children: diagnosis and
- 20 <u>management.</u>
- 21 The aim of this review is to examine the effectiveness of cannabis-based medicinal
- 22 products (CBMPs) for people with severe treatment-resistant epilepsy This review
- 23 also aims to identify adverse events, complications and contraindications associated
- with the use of CBMPs. Additionally, this review will examine individual patient
- 25 requirements, treatments durations, reviewing and stopping criteria for the use of
- 26 CBMPs.

27

39

Review question

- 28 What is the clinical and cost effectiveness of cannabis-based medicinal products for
- 29 people with severe treatment-resistant epilepsy?
- What are the adverse effects or complications of cannabis-based medicinal products
- 31 for people with severe treatment-resistant epilepsy?
- What are the contraindications, potential interactions and risks and cautions for use
- 33 of cannabis-based medicinal products for people with severe treatment-resistant
- 34 epilepsy?
- What are the individual patient monitoring requirements, treatment durations,
- 36 reviewing and stopping criteria, including how should treatment be withdrawn or
- 37 stopped, for use of cannabis-based medicinal products for people with severe
- 38 treatment-resistant epilepsy?

Table 1 PICO table

Population

Adults, young people, children and babies with severe treatment-resistant epilepsy.

Interventions	 Specific considerations will be given to: Young people, children and babies Pregnant women and women who are breastfeeding People with existing substance abuse People with hepatic and renal failure Cannabis-based medicinal product
Comparator	 Placebo Any relevant treatment Combination of treatments Usual or standard care
Outcomes	 Proportion of patients achieving seizure freedom (50% or greater seizure reduction) Reduction of seizures from baseline Quality of life scores Adverse events including but not limited to sleep problems, fatigue, road traffic accidents, psychological distress, dizziness, headache, confusion state, paranoia, psychosis, substance dependence, diarrhoea at the start of treatment Serious adverse events Withdrawals due to adverse events Complications due to adverse events Change in cognition Substance abuse due to the use of cannabis-based medicinal product Misuse/diversion Hepatic and renal failure Outcomes requiring a narrative synthesis: Contraindications as listed in exclusion criteria Monitoring requirements, treatment durations, reviewing and stopping criteria, including how treatment should be withdrawn and stopped in the methods of included studies

1 Evidence review

2 Methods and process

- 3 This evidence review was developed using the methods and process described in
- 4 Developing NICE guidelines: the manual (2018). A review protocol was developed to
- 5 encompass the four review questions around effectiveness, adverse events,
- 6 contraindications and monitoring requirements. This review protocol can be found in
- 7 Appendix A. Methods specific to the review questions are described in the review
- 8 protocol in Appendix B.
- 9 Declarations of interest were recorded according to NICE's 2018 conflicts of interest
- 10 policy.
- 11 A broad search strategy was used to identify all studies that examined the
- 12 effectiveness of cannabis-based medicinal products (CBMPs) in the treatment of
- intractable nausea and vomiting, chronic pain, spasticity and severe treatment-
- 14 resistant epilepsy. The review protocol highlighted in Table 1 and Appendix A was
- used to identify studies associated with severe treatment-resistant epilepsy.

- 1 For the adult population, randomised controlled trials (RCTs) and systematic review
- of RCTs were considered. The committee noted that a minimum of 5 RCTs were
- 3 required to provide adequate evidence. If fewer than 5 RCTs were identified,
- 4 prospective observational studies would also be considered for inclusion.
- 5 For children, RCTs and systematic reviews of RCTs were considered. The review
- 6 protocol also specified that in the event of fewer than 5 RCTs being identified,
- 7 observational cohort studies would be considered for inclusion. The committee
- 8 expected that there would be fewer studies for children than adults and so both
- 9 prospective and retrospective observational studies would be considered.
- 10 Additional information on safety concerns and contraindications will be obtained from
- 11 the Summary of Product Characteristics and other relevant sources, such as the U.S
- 12 Food and Drugs Administration.
- 13 Studies were also excluded if they examined the use of:
- Synthetic cannabinoids in schedule 1 of the 2001 regulations,
- Smoked cannabis-based products
- 16 The review protocol also specifies that where possible, subgroup analyses would be
- 17 conducted to explore the effectiveness of cannabis-based medicinal products in
- 18 young people, children and babies, pregnant women and women who are
- 19 breastfeeding, people with existing substance abuse and people with hepatic and
- 20 renal failure. However, no evidence was available to carry out these subgroup
- 21 analyses.

22 Protocol deviations

- The review protocol stated that if fewer than 5 RCTs were identified then prospective
- 24 cohort studies would be included. However, full-text screening of observational
- studies found no prospective cohort studies that met the inclusion criteria. It was
- therefore agreed to deviate from the protocol and include single-arm study designs
- as part of the review. This resulted in the inclusion of 11 single-arm observational
- 28 studies.

29

Clinical evidence

- 30 A total of 19,491 RCTs and systematic reviews were identified from the search. After
- 31 removing duplicates, 9,341 references were screened on their titles and abstracts. 38
- 32 studies were obtained and reviewed against the inclusion criteria as described in the
- review protocol for severe treatment-resistant epilepsy (<u>Appendix A</u>). Overall, 4 parallel RCTs were included (2 for Dravet syndrome and 2 for Lennox-Gastaut
- syndrome see Table 2). The use of cannabidiol (CBD) for Dravet and Lennox-
- 36 Gastaut syndromes were listed as part of the exclusion criteria because this is
- 37 currently being considered by technology appraisals. However, given the limited
- number of RCTs available for the use of cannabis for epilepsy, these studies were
- 39 included in the evidence review to provide the committee with an overview of the
- 40 current available evidence. This also gave the committee an opportunity to discuss
- 41 whether the results of these studies could be applied to other types of epilepsy in the
- 42 absence of any RCT evidence for other epilepsy syndromes. No studies were
- identified for any of the subgroup analyses.
- 44 As fewer than 5 RCTs were identified, observational studies were also incorporated
- into the literature search. From a database of 4,028 observational studies, 34 studies
- were identified as potentially relevant. Following full text review of the 34 studies, 11

- 1 observational studies were included in the review. All 11 studies were single-arm
- 2 observational studies; 8 were prospective analyses, 2 were retrospective and 1 was
- 3 unclear. Whereas the RCT evidence only examined the use of CBD products, the
- 4 observational studies included CBD products and those containing both THC and
- 5 CBD. Data for the single-arm trials are presented in Appendix K.
- 6 See Appendix E for evidence tables and Appendix I for excluded studies. See
- 7 Appendix K for a summary of the included single-arm observational studies, including
- 8 the constituents and doses used in each study.

9 Quality assessment of clinical studies included in the evidence review

- 10 The 2 RCTs identified for Lennox-Gastaut syndrome were assessed as low risk of
- bias. The 2 RCTs identified for Dravet syndrome were downgraded for providing
- 12 limited information on random sequence allocation, allocation concealment or
- whether assessors were aware of the intervention. All 4 studies were downgraded for
- indirectness as they assessed patients with Lennox-Gastaut or Dravet syndrome
- rather than other types of epilepsy that were within the inclusion criteria. See
- 16 Appendix G for full GRADE tables and Appendix F Error! Reference source not f
- ound. for forest plots in situations where data have been meta-analysed.
- 18 The 11 single-arm observational studies identified were very low quality. All of these
- 19 studies were downgraded for indirectness as the inclusion of single-arm studies was
- a deviation from the protocol.

21 Interventions

- 22 Each of the 4 included RCTs examined the use of CBD oil for treating different forms
- of epilepsy: 2 studies looked at Dravet syndrome and 2 looked at Lennox-Gastaut
- 24 syndrome.
- 25 Most of the single-arm studies also used CBD oil as the active treatment although 2
- used capsules containing both delta-9-tetrahydrocannabinol (THC) and CBD. Of the
- 27 11 single-arm observational studies included, 1 examined the use of CBD for the
- treatment of Dravet syndrome, 8 examined cannabis-based medicinal products for
- 29 intractable epilepsy (6 using CBD oil, 2 using THC:CBD oil), 1 examined the use of
- 30 CBD for febrile infection-related epilepsy syndrome and 1 used CBD for drug-
- 31 resistant epilepsy in tuberous sclerosis complex.
- 32 At the time of writing this evidence review, no CBMP had a UK marketing
- authorisation for the management of treatment-resistant epilepsy.

1 Summary of clinical studies included in the evidence review

2 Table 2: summary of included RCT studies

Reference ₁	Population	Intervention/ comparator	Outcomes	Limitations
Dravet syndrom	e			
Devinsky 2017 (USA, Europe) Parallel RCT	Patients with a diagnosis of Dravet syndrome, taking 1 or more antiepileptic drugs. Patients had to have stable treatment for at least 4 weeks before the study and 4 or more convulsive seizures during the 4-week baseline Follow-up: 14 weeks	Cannabidiol oral solution vs placebo (n=120) During a 14-day titration phase the dose was increased to a maximum 20 mg/kg/day. The maintenance dose was sustained for 14 weeks.	% change in convulsive seizure frequency >50% reduction in seizures Quality of life	Partly applicable – cannabidiol for Dravet syndrome was not the focus of this review
Devinsky 2018a (UK, USA) Parallel RCT	Patients aged 4-10 years with a diagnosis of Dravet syndrome, taking 1 or more antiepileptic drugs. Patients had to have stable treatment for at least 4 weeks before the study and less than 4 convulsive seizures during the 4-week baseline Follow-up: 3 weeks	Cannabidiol oral solution 5 mg/kg/day vs 10 mg/kg/day vs placebo (n=34) Length of the titration phase varied depending on the dose (3 days for 5 mg/kg/day and 7 days for 10 mg/kg/day). During the titration phase the initial dose (2.5 mg/kg/day) was increased by 2.5–5.0 mg/kg every other day until the maximum dose was reached. Dose reductions were allowed in the case of adverse events	Adverse events	Partly applicable – cannabidiol for Dravet syndrome was not the focus of this review Dose finding study, not powered for efficacy
Lennox-Gastaut	syndrome			
Devinsky 2018b (UK, USA, France, Spain)	Patients aged 2-55 years taking 1-4 antiepileptic drugs. Patients had to have stable treatment for 4 weeks before	Cannabidiol oral solution 10 mg/kg/day vs 20 mg/kg/day vs placebo	>50% reduction in seizures	Partly applicable – cannabidiol for Lennox-Gastaut syndrome was

Reference ₁	Population	Intervention/ comparator	Outcomes	Limitations
	screening, have had at least 2 types of seizures, including drop seizures, for at least 6 months and had at least 2 drop seizures per week during the 4-week baseline period Follow-up: 24 weeks	(n=255) Initial dose increased by 2.5 – 5.0 mg/kg every other day until maximum dose reached	Adverse events	not the focus of this review
Thiele 2018 (USA, Netherlands, Poland)	Patients aged 2-55 years with a diagnosis of Lennox-Gastaut syndrome which was inadequately managed on at least 2 antiepileptic drugs. Patients were taking 1-4 antiepileptic drugs, had to have stable treatment for 4 weeks before screening and had at least 2 drop seizures per week during the 4-week baseline period Follow-up: 14 weeks	Cannabidiol oral solution 20 mg/kg.day vs placebo (n=171) During the 2-week titration period the initial dose (2.5 mg/kg/day) was increased to the maximum dose of 20 mg/kg/day	% reduction in seizures >50% reduction in seizures	Partly applicable – cannabidiol for Lennox-Gastaut syndrome was not the focus of this review

¹ See Appendix K for a summary of the population, intervention and outcomes for the single-arm observational trials

5

- See <u>Appendix E</u> for evidence tables and <u>Appendix H</u> for further information on adverse events.
- 2 As part of this evidence review, in addition to reviewing efficacy and safety data, studies were reviewed for information about patient monitoring
- 3 and reviewing and stopping criteria when cannabis-based medicinal products were prescribed.
- 4 The interventions, doses, monitoring and stopping criteria are summarised in tables 4 and 5 below:

Table 4: summary of interventions and doses in the included studies

Intervention (number of studies, n) ¹	Indication	Dose and duration	Patient monitoring	Stopping criteria
Cannabidiol oral solution (n= 2)	Dravet syndrome	5, 10 and 20 mg/kg/day One study reported a titration phase of 2 weeks. The length of the titration phase in the other study depended on the dose received (3 days for 5 mg/kg/day, 7 days for 10 mg/kg/day or 11 days for 20 mg/kg/day. During this time the dose was increased by 2.5-5.0 mg/kg every other day. 2 doses per day but no information on timing of doses	One RCT reported the timing of monitoring visits at baseline and 2, 4, 8 and 14 weeks after beginning treatment, followed by 1 visit at the end of the 10-day taper period. Monitoring visits included a review of the number and type of seizures, adverse events and suicidality. Clinical tests were also completed including haematology, biochemistry, urinalysis, monitoring of vital signs and ECGs.	In both RCTs treatment could either be stopped or the dose could be reduced if adverse events were reported. Both studies reported a 10-day taper phase once medication was stopped.
Cannabidiol oral solution (n=2)	Lennox- Gastaut syndrome	10 and 20 mg/kg/day	Both RCTs reported monitoring visits at 2, 4, 8 and 14 weeks. One study also included follow-up	One RCT reported that patients were monitored for adverse events. If

Intervention (number of studies, n) ¹	Indication	Dose and duration	Patient monitoring	Stopping criteria
		One RCT reported a titration phase of 2 weeks. The other RCT reported that the initial dose (2.5 mg/kg/day) was increased by 2.5-5.0 mg/kg/day until the 10 or 20 mg dose was reached 2 doses per day. One study stated that 1 dose was taken in the morning and 1 in the evening	phone calls at 6 and 10 weeks, after the tapering period and 4 weeks after the final dose. Monitoring visits included a review of the number and type of seizures, adverse events and the use of concomitant medication.	adverse events were experienced, then treatment was stopped. A 10-day taper phase was used if medication was stopped.

¹ See Appendix K for a summary of the interventions and doses for the single-arm observational trials

3 See Appendix E for evidence tables.

2

1 Economic evidence

2 Included studies

- 3 A systematic review of the economic literature was conducted. 1,863 studies were
- 4 retrieved by the search. No economic studies were identified which were applicable
- 5 to this review question and no full-text copies of articles were requested.

6 Excluded studies

- 7 No full-text copies of articles were requested for this review and so there is no
- 8 excluded studies list.

9 Economic model

- 10 No economic modelling was undertaken for this review because of a lack of
- 11 economic evidence and because the results from the clinical evidence could not be
- 12 directly applied to all treatment-resistant epilepsies.

1 Summary of evidence

- 2 The summary of evidence in this section reflects the evidence on effectiveness of CBMPs. Evidence statements are stratified by population and
- 3 reflect evidence that was statistically significant. Further information on adverse events is also provided. Evidence statements are only provided
- 4 for outcomes for the RCT studies because the single-arm trials did not have a control group against which to make comparisons. The format of
- 5 the evidence summary table is explained in the methods in Appendix B. Further information on adverse events is provided in Appendix H.

6 Clinical evidence

7 Cannabidiol for Dravet syndrome

No. of studies	Study design	Sample size	Effect size (95% CI)	Quality	Interpretation of effect
Reduction in frequency of total seizures from	n baseline				
20 mg/kg/day					
1 (Devinsky 2017)	Parallel RCT	120	Median percentage point difference (IQR) - 19.20 (-39.25, -1.17)	Low	Favours CBD
Reduction in total seizures from baseline					
20 mg/kg/day					
1 (Devinsky 2017)	Parallel RCT	120	Median percentage point difference (IQR) - 22.8 (-41.1, -5.4)	Low	Favours CBD
Total adverse events					
20 mg/kg/day					
1 (Devinsky 2017)	Parallel RCT	120	RR 1.25 (1.06, 1.48)	Low	Favours placebo

1 Commonly reported adverse events

2

6

- At a dose of 5 mg/kg.day, commonly reported adverse events included pyrexia, somnolence, sedation, abnormal behaviour and ataxiaAt a dose of 10 mg/kg/day, commonly reported adverse events included pyrexia, somnolence, vomiting, decreased appetite, vomiting, nasopharyngitis, convulsion, pneumonia and rash
- At a dose of 20 mg/kg/day, commonly reported adverse events included decreased appetite, somnolence, diarrhoea, fatigue and vomiting

Cannabidiol for Lennox-Gastaut syndrome

No. of studies	Study design	Sample size	Effect size (95% CI)	Quality	Interpretation of effect
Number of people achieving 50% seizure re	eduction				
10 mg/kg/day					
1 (Devinsky 2018)	Parallel RCT	149	RR 2.46 (1.31, 4.61)	Moderate	Favours CBD
20 mg/kg/day					
2 (Devinsky 2018, Thiele 2018)	Parallel RCTs	323	RR 2.18 (1.51, 3.13)	Moderate	Favours CBD
Reduction in total seizures from baseline					
10 mg/kg/day					
1 (Devinsky 2018)	Parallel RCT	149	Median percentage point difference (IQR) -19.5 (-30.4, -7.5)	Moderate	Favours CBD
20 mg/kg/day					

No. of studies	Study design	Sample size	Effect size (95% CI)	Quality	Interpretation of effect
1 (Devinsky 2018)	Parallel RCT	152	Median percentage point difference (IQR) -18.8 (-31.8, -4.4)	Moderate	Favours CBD
1 (Thiele 2018)	Parallel RCT	171	Median percentage point difference (IQR) -21.1 (-33.3, -9.4)	Moderate	Favours CBD
Reduction in drop seizures from baseline					
10 mg/kg/day					
1 (Devinsky 2018)	Parallel RCT	149	Median percentage point difference (IQR) -19.2 (-31.2, -7.7)	Moderate	Favours CBD
20 mg/kg/day					
1 (Devinsky 2018)	Parallel RCT	152	Median percentage point difference (IQR) -21.6 (-34.8, -6.7)	Moderate	Favours CBD
1 (Thiele 2018)	Parallel RCT	171	Median percentage point difference (IQR) -17.21 (-30.32, -4.09)	Moderate	Favours CBD

1 Commonly reported adverse events

4

5

6

- At a dose of 10 mg/kg/day, commonly reported adverse events included somnolence, decreased appetite, upper respiratory tract infection, diarrhoea and status epilepticus
 - At a dose of 20 mg/kg/day, commonly reported adverse events included somnolence, diarrhoea, decreased appetite, pyrexia and upper respiratory tract infection

1 The committee's discussion of the evidence

Interpreting the evidence

2

3 The outcomes that matter most

- 4 The committee decided that outcomes including the proportion of patients achieving
- 5 50% or greater reduction in seizures and percentage reduction in seizures from
- 6 baseline were key outcomes for assessing effectiveness. The number of adverse
- 7 events was also considered important to evaluate the safety of CBMPs. Other
- 8 outcomes considered by the committee included the dose, treatment duration,
- 9 contraindications, monitoring requirements and stopping criteria.

10 The quality of the evidence

- 11 There was only 4 RCTs which evaluated the use of CBMPs in severe treatment-
- resistant epilepsy. RCT evidence for Dravet syndrome ranged from very low to low
- 13 quality and evidence for Lennox-Gastaut syndrome ranged from low to moderate
- 14 quality. Each RCT was rated as partially applicable as they examined the
- 15 effectiveness of Epidiolex for the treatment of Dravet or Lennox Gastaut syndromes,
- which did not meet the inclusion criteria for this review. Although different types of
- 17 epilepsy may have some common mechanisms, the committee agreed that there are
- differences in underlying pathologies that mean the results of these studies could not
- inform recommendations on other epilepsy syndromes.
- 20 Given the low number of RCTs, evidence from 11 observational studies were also
- considered. Each of these studies were single-arm studies, 2 of which were
- 22 retrospective. Whereas the RCT evidence examined only CBD products, the
- observational studies included both CBD and THC: CBD products: 8 examined the
- use of pure CBD and 3 used THC: CBD plant-extract. There was a wide range of
- doses used and most studies included people with a diagnosis of severe treatment-
- resistant epilepsy, rather than a specific epilepsy syndrome. Other studies looked
- 27 specifically at either Dravet syndrome, febrile infection-related epilepsy syndrome or
- tuberous sclerosis complex but these were informed by a single study for each
- condition. Although most studies included both adults and children only 1 of these
- separated the results by age, making it difficult to determine whether this is a factor in
- the effectiveness of CBMPs.
- 32 Each of the observational studies were downgraded for being at high risk of bias as a
- result of the single-arm study design. This design does not provide an estimate of the
- 34 effect of an intervention and by not including a comparison group there was also no
- 35 way to determine how outcomes would have changed either without CBMPs or with a
- different treatment. Some of the studies also had very low participant numbers and
- 37 little information about the methods used. The committee agreed that the very low
- 38 quality of evidence and absence of a control arm for comparisons meant that these
- results could not be used to make any recommendations.
- The committee agreed that the very low quality of evidence and lack of RCTs meant
- it was not currently possible to make any recommendations for the use of CBMPs for
- 42 severe treatment-resistant epilepsy. The only RCT evidence available was for the
- 43 use of Epidiolex for Lennox Gastaut or Dravet syndromes, both of which will form
- part of a technology appraisal update and so were excluded from this review. Instead
- they agreed that it was important that people with severe treatment-resistant epilepsy
- and their patients and carers were made aware of the current limited understanding
- of the effectiveness of these products. Existing research was used to help form
- 48 research recommendations to help improve the quality of evidence in the future.

1 Benefits and harms

- 2 There are a number of anti-epileptic treatments which may reduce the frequency and
- 3 severity of seizures in people with epilepsy. However, not all patients respond to
- 4 these treatments and some may experience adverse events. CBMPs are currently
- 5 unlicensed for the treatment of epilepsy but there are some reports of individual
- 6 patients benefitting from their use as adjuvant therapy for reducing seizure frequency
- 7 when other treatments have failed. However, current research is limited and of low
- 8 quality making it difficult to quantify how effective CBMPs are for this population.
- 9 A potential harm associated with CBMPs is the high number of adverse events.
- 10 However, current RCT research focuses on people with Dravet and Lennox-Gastaut
- syndrome, both of which are populations who often experience adverse events.
- 12 Without further research it is unclear whether a similar number of adverse events
- would be experienced by people with other epilepsy syndromes following the use of
- 14 CBMPs. The observational studies also reported high adverse events, with up to
- 15 98% of people experiencing an adverse event. However, the low-quality single-arm
- design of these studies means it is not possible to determine how many of these
- events were likely to be a result of CBMPs. The committee were concerned about the
- 18 current lack of high-quality evidence including the potential for adverse events,
- 19 particularly because most of the research for severe treatment-resistant epilepsy is in
- 20 children and young people where adverse events could have long-term effects.
- 21 People with severe treatment-resistant epilepsy also tend to have more severe
- 22 illness than those with other conditions that may benefit from CBMPs, and the effects
- of an adverse events may therefore be more severe. Current research has also
- 24 investigated a range of different CBMPs and it is currently unclear how adverse
- events may vary between these different products.
- 26 Given the limited amount of research currently available for the use of CBMPs for
- treatment-resistant epilepsy, the committee decided that making no recommendation
- was preferable to making a recommendation against the use of CBMPs. Not making
- a recommendation against their use means that people who are currently benefitting
- from the use of CBMPs can continue with treatment, and specialists, people with
- 31 epilepsy and their carers will not be prevented from making individualised treatment
- decisions. A recommendation against the use of CBMPs would also prevent any
- future research into their effectiveness. The committee agreed that this would not be
- 34 helpful as further research is necessary to provide a greater understanding of the
- 35 potential benefits and harms of these products. There was also concern that a
- recommendation against the prescribing of CBMPs could lead to an increase in
- patients and carers using unprescribed (over the counter/internet) CBMPs. This
- 38 could potentially be harmful given the unmonitored nature of these products and
- 39 limited understanding about their effects and how they may react with concomitant
- 40 medications.

41 Cost effectiveness and resource use

- 42 Since no recommendations were made for clinical practice, the issue of cost-
- 43 effectiveness was not considered explicitly, and no resource impact is expected.
- Broadly, the committee were aware that CBMPs are expensive but had the potential
- 45 to generate significant gains in quality of life and reduction in resource use in those
- 46 patients who respond very well to treatment. Importation costs currently account for a
- 47 significant proportion of the costs of some CBMPs but these are expected to drop
- 48 over time following the recent regulatory changes.

1 Other factors the committee took into account

- 2 Throughout the committee discussion, a key concern was the lack of high-quality
- 3 evidence for severe treatment-resistant epilepsy. Currently, anyone using CBMPs for
- 4 severe treatment-resistant epilepsy must be granted an individual funding request.
- 5 However, it was noted that some applications are currently being denied because of
- a lack of evidence for the efficacy of CBMPs. This supports the need for further
- 7 research into the effectiveness of CBMPs so that treatment decisions can be made
- 8 based on a stronger and more extensive evidence base.
- 9 A key discussion point for the committee was the constituents that make up CBMPs.
- There are a range of CBMPs, some of which contain either purified CBD alone or
- purified CBD combined with THC. Others contain CBD and THC from whole-plant
- 12 extracts. The committee agreed that although most of the current evidence for severe
- treatment-resistant epilepsy has evaluated the use of pure CBD products, it is also
- important to know whether the addition of THC to CBD has further benefits or a
- different adverse event profile. There were also questions over whether CBD-rich
- plant extract might be effective. Some of the observational studies used CBD-rich
- 17 extract rather than pure CBD but the different effects were not considered by the
- 18 committee given the low quality of these studies.
- The committee also had concerns over the doses and monitoring of CBMPs.
- 20 Although the RCTs and some of the observational studies used pharmaceutical
- grade cannabidiol, others used non-pharmaceutical grade products. These are
- 22 unlikely to have the same standards of production and so there was concern that the
- concentration of CBD and THC in these products could be variable. This may be a
- 24 particular issue for CBMPs that are from whole-plant extracts as the concentration of
- THC and CBD in these plants can vary widely making it more difficult to standardise
- the dose of medication.

27

28

31

- The committee were aware of ongoing research in this area including trials of cannabidiol in tuberous sclerosis complex and infantile spasms and felt that this
- 29 evidence, when published, could be an important consideration in the discussions of
- 30 future committees looking at this topic.

This evidence review supports recommendation 1.4.1 and the research recommendations on CBD for severe treatment-resistant epilepsy and THC in combination with CBD for severe treatment-resistant epilepsy.

Glossary

- 2 Cannabis-based medicinal products
- 3 In this guideline cannabis-based medicinal products include:
- cannabis-based products for medicinal use as set out by the UK Government in
- 5 the 2018 Regulations
- the licensed products delta-9-tetrahydrocannibinol and cannabidiol (Sativex) and
- 7 nabilone
- plant-derived cannabinoids such as pure cannabidiol (CBD)
- synthetic compounds which are identical in structure to naturally occurring
- 10 cannabinoids such as delta-tetrahydrocannabinol (THC), for example, dronabinol.

Appendix A – Review protocols

2 Review protocol for clinical effectiveness, cost effectiveness, contraindications, potential interactions, individual patient monitoring requirements, treatment durations, reviewing and stopping criteria for cannabis based medicinal products

Field (based on PRISMA-P	Content
Review question	What is the clinical and cost effectiveness of cannabis-based medicinal products for people with severe treatment-resistant epilepsy?
	What are the adverse effects or complications of cannabis-based medicinal products for people with severe treatment-resistant epilepsy?
	What are the contraindications, potential interactions and risks and cautions for use of cannabis-based medicinal products for people with severe treatment-resistant epilepsy?
	What are the individual patient monitoring requirements, treatment durations, reviewing and stopping criteria, including how should treatment be withdrawn or stopped, for use of cannabis-based medicinal products for people with severe treatment-resistant epilepsy?
Type of review question	Intervention
Objective of the review	To determine the effectiveness, harms and cost-effectiveness of cannabis-based medicinal products in reducing severe treatment-resistant epilepsy
Eligibility criteria – population/disease/c ondition/issue/domai n	Adults, young people, children and babies with severe treatment-resistant epilepsy. Specific considerations will be given to: Young people, children and babies Pregnant women and women who are breastfeeding People with existing substance misuse People with hepatic and renal failure

Field (based on PRISMA-P	Content
	Severe treatment-resistant epilepsy was defined by the committee as epilepsy that has not responded to adequate doses of 2 appropriate trials of anti-seizure drugs. The committee will use their expert judgement to assess the adequacy of doses in trials of anti-seizure drugs. Studies where epilepsy is being managed by cannabis in one arm will be included. Cannabis cannot be used as a first-line or second-line treatment because the population of interest is severe treatment-resistant epilepsy.
Eligibility criteria – intervention	Cannabis-based products for medicinal use (as per government definition): A cannabis-based product for medicinal use that is a preparation or other product, other than one to which paragraph 5 of part 1 of schedule 4 applies, which: is or contains cannabis, cannabis resin, cannabinol or a cannabinol derivative (not being dronabinol or its stereoisomers) is produced for medicinal use in humans; and is a medicinal product, or a substance or preparation for use as an ingredient of, or in the production of an ingredient of, a medicinal product (MDR 2018 regulations) Synthetic compounds which are identical in structure to naturally occurring cannabinoids such as delta-9-tetrahydrocannabinol (THC) for example dronabinol Licensed products Sativex and nabilone
	Plant-derived cannabinoids such as pure cannabidiol For the purpose of this guideline, all the interventions above will be classed as cannabis-based medicinal products.
Eligibility criteria – comparator	Placebo Any relevant treatment Combination of treatments

Field (based on PRISMA-P	Content
<u> </u>	Usual or standard care.
Outcomes	Proportion of patients achieving seizure freedom (50% or greater reduction) Reduction of seizures from baseline Quality of life scores Serious adverse events Adverse events including but not limited to: sleep problems, fatigue, road traffic accidents, psychological distress, dizziness, headache, confusion state, paranoia, psychosis, substance dependence, diarrhoea at the start of treatment Withdrawals due to adverse events Complications due to adverse events Change in cognition Substance abuse due to the use of cannabis-based medicinal product. Misuse/diversion Hepatic and renal failure Outcomes requiring a narrative synthesis:
	Contraindications as listed in exclusion criteria Monitoring requirements, treatment durations, reviewing and stopping criteria, including how should treatment be withdrawn stopped as discussed in the methods of included studies.
Eligibility criteria – study design	For adults: RCTs Systematic reviews of RCTs The committee noted that a minimum of 5 RCTs were required to provide adequate evidence. If less than five RCTs identified, prospective cohort studies will be used. For children: RCTs Systematic reviews of RCTs If less than five RCTs identified, prospective and retrospective cohort studies will be used.

Field (based on PRISMA-P	Content
	Additional information on safety concerns and contraindications will be obtained from the Summary of Product Characteristics and other relevant sources, such as the U.S Food and Drugs Administration.
Other inclusion/exclusion criteria	Inclusion Cannabis-based products for medicinal use when other treatments haven't helped or have been discounted. Exclusion Synthetic cannabinoids in schedule 1 of the 2001 regulations, Smoked cannabis-based products Studies which do not report the doses or the concentration of cannabinoid constituents. For randomised crossover studies, washout periods of less than 1 week.
sub-group analysis	Subgroups, where possible, will include: Young people, children and babies Pregnant women and women who are breastfeeding People with existing substance abuse Spasticity in relation to multiple sclerosis (MS) People with hepatic and renal failure
Selection process – duplicate screening/selection/a nalysis	10% of the abstracts will be reviewed by two reviewers, with any disagreements will be resolved by discussion or, if necessary, a third independent reviewer. If meaningful disagreements are found between the different reviewers, a further 10% of the abstracts will be reviewed by two reviewers, with this process continuing until agreement is achieved between the two reviewers. From this point, the remaining abstracts will be screened by a single reviewer.
Data management (software)	See Appendix B.
Information sources – databases and dates	Sources to be searched Clinical searches - Medline, Medline in Process, Medline EPub Ahead of Print, Embase, Cochrane CDSR, CENTRAL, DARE (legacy records), HTA, MHRA. Economic searches - Medline, Medline in Process, Medline EPub Ahead of Print, Embase, Econlit, NHS EED (legacy records) and HTA, with economic evaluations and quality of life filters applied.

Field (based on PRISMA-P	Content
	Supplementary search techniques None identified Limits Studies reported in English Study design RCT, SR and Observational filter will be applied (as agreed) Animal studies will be excluded from the search results Conference abstracts will be excluded from the search results No date limit will be set.
Identify if an update	N/A
Author contacts	Guideline updates team
Highlight if amendment to previous protocol	This is a new protocol.
Search strategy – for one database	For details please see Appendix C of relevant chapter.
Data collection process – forms/duplicate	A standardised evidence table format will be used, and published as $\frac{\text{Appendix D}}{\text{D}}$ (clinical evidence tables) or $\frac{\text{H}}{\text{D}}$ (economic evidence tables).
Data items – define all variables to be collected	For details please see evidence tables in <u>Appendix D</u> (clinical evidence tables) or H (economic evidence tables).
Methods for assessing bias at outcome/study level	Study checklists were used to critically appraise individual studies. For details please see Appendix H of Developing NICE guidelines: the manual The following checklists will be used: Risk of bias of intervention studies - systematic reviews and meta-analyses will be assessed using the Risk of Bias in Systematic Reviews (ROBIS) checklist Risk of bias of intervention studies - randomised controlled trials (individual or cluster) will be assessed using the Cochrane risk of bias (RoB) 2.0 tool

Field (based on PRISMA-P	Content
<u>PRISMA-P</u>	Risk of bias of cohort studies will be assessed using Cochrane ROBINS-I The risk of bias across all available evidence was evaluated for each outcome using an adaptation of the 'Grading of Recommendations Assessment, Development and Evaluation (GRADE) toolbox' developed by the international GRADE working group http://www.gradeworkinggroup.org/
Criteria for quantitative synthesis	For details please see section 6 of <u>Developing NICE guidelines: the manual</u>
Methods for quantitative analysis – combining studies and exploring (in)consistency	For details please see the methods and process section of the main file.
Meta-bias assessment – publication bias, selective reporting bias	For details please see section 6 of <u>Developing NICE guidelines: the manual</u> .
Confidence in cumulative evidence	For details please see sections 6 of <u>Developing NICE guidelines: the manual</u>
Rationale/context – what is known	For details please see the introduction to the evidence review in the main file.
Describe contributions of authors and guarantor	A multidisciplinary committee [add link to history page of the guideline] developed the evidence review. The committee was convened by NICE Guideline Updates Team and chaired by Steve Pilling in line with section 3 of Developing NICE guidelines: the manual . Staff from NICE undertook systematic literature searches, appraised the evidence, conducted meta-analysis and cost-effectiveness analysis where appropriate, and drafted the evidence review in collaboration with the committee. For details please see Developing NICE guidelines: the manual .
Sources of funding/support	The NICE Guideline Updates Team is an internal team within NICE.
Name of sponsor	The NICE Guideline Updates Team is an internal team within NICE.

Field (based on PRISMA-P	Content
Roles of sponsor	The NICE Guideline Updates Team is an internal team within NICE.

Appendix B – Methods

1.1 Priority screening

- 3 The reviews undertaken for this guideline all made use of the priority screening functionality
- 4 with the EPPI-reviewer systematic reviewing software. This uses a machine learning
- 5 algorithm (specifically, an SGD classifier) to take information on features (1, 2 and 3 word
- 6 blocks) in the titles and abstract of papers marked as being 'includes' or 'excludes' during the
- 7 title and abstract screening process, and re-orders the remaining records from most likely to
- 8 least likely to be an include, based on that algorithm. This re-ordering of the remaining
- 9 records occurs every time 25 additional records have been screened.
- 10 As an additional check to ensure this approach did not miss relevant studies, the included
- 11 studies list of included systematic reviews were searched to identify any papers not identified
- 12 through the primary search.

112 Evidence synthesis and meta-analyses

- 14 Where possible, meta-analyses were conducted to combine the results of quantitative
- studies for each outcome. For continuous outcomes analysed as mean differences, where
- 16 change from baseline data were reported in the trials and were accompanied by a measure
- of spread (for example standard deviation), these were extracted and used in the meta-
- analysis. Where measures of spread for change from baseline values were not reported, the
- 19 corresponding values at study end were used and were combined with change from baseline
- 20 values to produce summary estimates of effect. These studies were assessed to ensure that
- baseline values were balanced across the treatment groups; if there were significant differences at baseline these studies were not included in any meta-analysis and were
- reported separately. For continuous outcomes analysed as standardised mean differences,
- 24 where only baseline and final time point values were available, change from baseline
- 25 standard deviations were estimated, assuming a correlation coefficient of 0.5.

128 Evidence of effectiveness of interventions

27 Quality assessment

36

- 28 Parallel RCTs were quality assessed using the Cochrane Risk of Bias Tool 2.0.
- 29 Each individual study was classified into one of the following three groups:
- Low risk of bias The true effect size for the study is likely to be close to the estimated
 effect size.
- Some concern around risk of bias There is a possibility the true effect size for the study
 is substantially different to the estimated effect size.
- High risk of bias It is likely the true effect size for the study is substantially different to
 the estimated effect size.
- 37 Single-arm observational studies were quality assessed using the Institute of Health
- Economics (IHE) Quality Appraisal Checklist for Case Series Studies. Each of these studies were classified into one of the following three groups:
- Low risk of bias The true result for the study is likely to be close to the estimated result

- Moderate risk of bias There is a possibility the true result for the study is substantially different to the estimated result.
- High risk of bias It is likely the true result for the study is substantially different to the
 estimated result.
- Each individual study was also classified into one of three groups for directness, based on if there were concerns about the population, intervention, comparator and/or outcomes in the study and how directly these variables could address the specified review question. Studies were rated as follows:
 - Direct No important deviations from the protocol in population, intervention, comparator and/or outcomes.
 - Partially indirect Important deviations from the protocol in one of the population, intervention, comparator and/or outcomes.
 - Indirect Important deviations from the protocol in at least two of the following areas: population, intervention, comparator and/or outcomes.

All RCTs in this review examined the effect of CBMP, specifically cannabidiol, in relation to either Dravet or Lennox-Gastaut syndrome. Cannabidiol for both conditions fell within the exclusion criteria of the protocol, but the studies were included because of the lack of other RCTs for epilepsy. Given that both Dravet and Lennox-Gastaut syndromes make up a small proportion of epilepsy-related conditions and the results could not be directly applied to other forms of epilepsy, it was decided that all RCTs should be rated as partially indirect and downgraded accordingly in the quality assessment.

- All observational studies were single-arm studies, the inclusion of which was a deviation from the protocol. As single-arm studies were not within the included study designs initially stated
- 25 in the protocol it was decided that each of these studies should also be rated as partially
- 26 indirect.

9

10 11

12 13

14 15

27 Methods for combining intervention evidence

- 28 Meta-analyses of interventional data were conducted with reference to the Cochrane
- 29 Handbook for Systematic Reviews of Interventions (Higgins et al. 2011).
- 30 A pooled relative risk was calculated for dichotomous outcomes (using the Mantel-Haenszel
- 31 method) reporting numbers of people having an event. Both relative and absolute risks were
- 32 presented, with absolute risks calculated by applying the relative risk to the pooled risk in the
- 33 comparator arm of the meta-analysis (all pooled trials).
- 34 Fixed- and random-effects models (der Simonian and Laird) were fitted for all syntheses, with
- 35 the presented analysis dependent on the degree of heterogeneity in the assembled
- 36 evidence. Fixed-effects models were the preferred choice to report, but in situations where
- 37 the assumption of a shared mean for fixed-effects model were clearly not met, even after
- 38 appropriate pre-specified subgroup analyses were conducted, random-effects results are
- presented. Fixed-effects models were deemed to be inappropriate if one or both of the
- 40 following conditions was met:
- Significant between study heterogeneity in methodology, population, intervention or
 comparator was identified by the reviewer in advance of data analysis. This decision was
 made and recorded before any data analysis was undertaken.
- The presence of significant statistical heterogeneity in the meta-analysis, defined as I²≥50%.
- 46 Meta-analyses were performed in Cochrane Review Manager V5.3.

18

1 Minimal clinically important differences (MIDs)

- 2 The Core Outcome Measures in Effectiveness Trials (COMET) database was searched to
- 3 identify published minimal clinically important difference thresholds relevant to this guideline.
- 4 In addition, the Guideline Committee were asked to prospectively specify any outcomes
- 5 where they felt a consensus MID could be defined from their experience.
- 6 No MIDs were identified. Therefore, line of no effect was used to assess imprecision.
- 7 When decisions were made in situations where MIDs were not available, the 'Evidence to
- 8 Recommendations' section of that review should make explicit the committee's view of the
- 9 expected clinical importance and relevance of the findings. In particular, this includes
- 10 consideration of whether the whole effect of a treatment (which may be felt across multiple
- independent outcome domains) would be likely to be clinically meaningful, rather than simply
- whether each individual sub outcome might be meaningful in isolation.

13 GRADE for pairwise meta-analyses of interventional evidence

- 14 GRADE was used to assess the quality of evidence for the selected outcomes as specified in
- 15 'Developing NICE guidelines: the manual (2018)'. Data from all study designs was initially
- rated as high quality and the quality of the evidence for each outcome was downgraded or
- 17 not from this initial point, based on the criteria given in Table 1

Table 1: Rationale for downgrading quality of evidence for intervention studies

GRADE criteria	Reasons for downgrading quality
Risk of bias	Not serious: If less than 33.3% of the weight in a meta-analysis came from studies at moderate or high risk of bias, the overall outcome was not downgraded. Serious: If greater than 33.3% of the weight in a meta-analysis came from studies at moderate or high risk of bias, the outcome was downgraded one level. Very serious: If greater than 33.3% of the weight in a meta-analysis came from studies at high risk of bias, the outcome was downgraded two levels. Outcomes meeting the criteria for downgrading above were not downgraded if there was evidence the effect size was not meaningfully different between studies at high and low risk of bias.
Indirectness	Not serious: If less than 33.3% of the weight in a meta-analysis came from partially indirect or indirect studies, the overall outcome was not downgraded. Serious: If greater than 33.3% of the weight in a meta-analysis came from partially indirect or indirect studies, the outcome was downgraded one level. Very serious: If greater than 33.3% of the weight in a meta-analysis came from indirect studies, the outcome was downgraded two levels. Outcomes meeting the criteria for downgrading above were not downgraded if there was evidence the effect size was not meaningfully different between direct and indirect studies.
Inconsistency	Concerns about inconsistency of effects across studies, occurring when there is unexplained variability in the treatment effect demonstrated across studies (heterogeneity), after appropriate pre-specified subgroup analyses have been conducted. This was assessed using the I² statistic. N/A: Inconsistency was marked as not applicable if data on the outcome was only available from one study. Not serious: If the I² was less than 33.3%, the outcome was not downgraded. Serious: If the I² was between 33.3% and 66.7%, the outcome was downgraded one level.

GRADE criteria	Reasons for downgrading quality
	Very serious: If the I^2 was greater than 66.7%, the outcome was downgraded two levels.
	Outcomes meeting the criteria for downgrading above were not downgraded if there was evidence the effect size was not meaningfully different between studies with the smallest and largest effect sizes.
Imprecision	If the line of no effect was defined as an MID for the outcome, it was downgraded once if the 95% confidence interval for the effect size crossed the line of no effect (i.e. the outcome was not statistically significant), and twice if the sample size of the study was sufficiently small that it is not plausible any realistic effect size could have been detected. Outcomes meeting the criteria for downgrading above were not downgraded if
	the confidence interval was sufficiently narrow that the upper and lower bounds would correspond to clinically equivalent scenarios.

- The quality of evidence for each outcome was upgraded if any of the following three conditions were met:
- Data from non-randomised studies showing an effect size sufficiently large that it cannot be explained by confounding alone.
- Data showing a dose-response gradient.
- Data where all plausible residual confounding is likely to increase our confidence in the
 effect estimate.

8 Summary of the evidence

- 9 The evidence is presented in the form of a table because the committee agreed in advance
- that effect sizes would be an important consideration. Summary of evidence is stratified by
- 11 population and reflects evidence that was statistically significant.
- Where the data are only consistent, at a 95% confidence level, with an effect in one direction
- 13 (i.e. one that is 'statistically significant'), and the magnitude of that effect is most likely to
- meet or exceed the MID (i.e. the point estimate is not in the zone of equivalence). In such
- 15 cases, we state that the evidence showed that there is an effect. In all other cases, we state
- 16 that the evidence could not differentiate between the comparators.

17 Appendix C – Literature search strategies

- 18 A single systematic search was conducted for all of the questions within this evidence review
- between 19th December 2018 and 21st January 2019. The following databases were
- 20 searched MEDLINE, MEDLINE in Process, MEDLINE e pub Ahead of print, Embase, (all via
- 21 the Ovid platform), Cochrane Database of Systematic Reviews CENTRAL (all via the Wiley
- 22 platform), and the HTA and DARE databases (both via the CRD platform). NICE inhouse
- 23 RCT, systematic review, and observational filters were attached where appropriate.
- 24 The MEDLINE strategy is presented below. This was translated for other databases
- 25 1 Medical Marijuana/
- 26 2 cannabinoids/ or cannabidiol/ or cannabinol/ or cannabis/
- 27 3 ((cannabi* or hemp or marijuana or marihuana) adj4 (medicine* or medicinal or medical
- or oil or oils or product* or extract* or therap* or CBD or vap* or spray* or inhal* or
- 29 compound* or resin* or derivative*)).tw.
- 30 4 (epidiolex* or cannabidiol* or

- 1 cannabinoid*).tw.
- 2 5 (sativex or nabiximols or tetrabinex or nabidiolex).tw.
- 3 6 (nabilone or cesamet).tw.
- 4 7 (tilray* or bedrocan* or bedrobinol* or bedica* or bediol* or bedrolite*).tw.
- 5 8 Dronabinol/
- 6 9 (dronabinol* or marinol* or syndros*).tw.
- 7 10 (9-ene-tetrahydrocannabinol* or 9enetetrahydrocannabinol*).tw.
- 8 11 (THC or tetrahydrocannabinol*).tw.
- 9 12 ("delta(1)-thc*" or "delta(1)-tetrahydrocannabinol*" or "delta(9)-thc*" or "delta(9)-
- 10 tetrahydrocannabinol*").tw.
- 11 13 (9-delta-tetra-hydrocannabinol* or "9-delta-THC*" or "9 delta tetra hydrocannabinol*" or
- 12 "9 delta THC*").tw.
- 13 14 (1-delta-tetra-hydrocannabinol* or "1-delta-THC*" or "1 delta tetra hydrocannabinol" or
- 14 "1 delta thc*").tw.
- 15 15 THCa.tw.
- 16 16 CBDa.tw.
- 17 17 cannabinol*.tw.
- 18 18 cannabigerol*.tw.
- 19 19 cannabichromene*.tw.
- 20 20 (tetrahydrocannabivarin* or THCV).tw.
- 21 21 (cannabidivarin* or CBDV).tw.
- 22 22 or/1-21
- 23 23 animals/ not humans/
- 24 24 22 not 23
- 25 25 limit 24 to english language
- 26 26 Randomized Controlled Trial.pt.
- 27 27 Controlled Clinical Trial.pt.
- 28 28 Clinical Trial.pt.
- 29 29 exp Clinical Trials as Topic/
- 30 30 Placebos/
- 31 31 Random Allocation/
- 32 32 Double-Blind Method/
- 33 Single-Blind Method/

1	34	Cross-Over Studies/
2	35	((random\$ or control\$ or clinical\$) adj3 (trial\$ or stud\$)).tw.
3	36	(random\$ adj3 allocat\$).tw.
4	37	placebo\$.tw.
5	38	((singl\$ or doubl\$ or trebl\$ or tripl\$) adj (blind\$ or mask\$)).tw.
6	39	(crossover\$ or (cross adj over\$)).tw.
7	40	or/20-33
8	41	Meta-Analysis.pt.
9	42	Network Meta-Analysis/
10	43	Meta-Analysis as Topic/
11	44	Review.pt.
12	45	exp Review Literature as Topic/
13	46	(metaanaly\$ or metanaly\$ or (meta adj3 analy\$)).tw.
14	47	(review\$ or overview\$).ti.
15	48	(systematic\$ adj5 (review\$ or overview\$)).tw.
16	49	((quantitative\$ or qualitative\$) adj5 (review\$ or overview\$)).tw
17	50	((studies or trial\$) adj2 (review\$ or overview\$)).tw.
18	51	(integrat\$ adj3 (research or review\$ or literature)).tw.
19	52	(pool\$ adj2 (analy\$ or data)).tw.
20	53	(handsearch\$ or (hand adj3 search\$)).tw.
21	54	(manual\$ adj3 search\$).tw.
22	55	or/35-48
23	56	34 or 49
24	57	19 and 50
25	58	Observational Studies as Topic/
26	59	Observational Study/
27	60	Epidemiologic Studies/
28	61	exp Case-Control Studies/
29	62	exp Cohort Studies/
30	63	Cross-Sectional Studies/
31	64	Controlled Before-After Studies/
32	65	Historically Controlled Study/

1 66 Interrupted Time Series Analysis/ 2 67 Comparative Study.pt. 3 68 case control\$.tw. 4 69 case series.tw. 5 70 (cohort adj (study or studies)).tw. 6 71 cohort analy\$.tw. 7 72 (follow up adj (study or studies)).tw. 8 73 (observational adj (study or studies)).tw. 9 74 longitudinal.tw. 10 75 prospective.tw. 11 76 retrospective.tw. 12 77 cross sectional.tw. 13 78 or/26-45 14 79 25 and 46 15 57 or 79 80 16 Searches to identify economic evidence were run on 20th December 2018 in MEDLINE, 17 18 MEDLINE in Process, MEDLINE e pub Ahead of print, Econlit and Embase (all va the Ovid platform), NHS EED and the Health Technology Assessment Database (via the CRD 19 platform). NICE inhouse economic evaluation and Quality of Life filters were attached to lines 20 1 to 25 of the core strategy (lines 1 to 25 of the MEDLINE version shown above) in the 21 22 MEDLINE and Embase databases. The MEDLINE version of the filters is displayed below. 23 **Economic evaluations** 24 Economics/ 25 exp "Costs and Cost Analysis"/ 26 Economics, Dental/ 27 exp Economics, Hospital/ 28 exp Economics, Medical/ 29 Economics, Nursing/ 30 Economics, Pharmaceutical/ 31 Budgets/ 32 exp Models, Economic/ 33 Markov Chains/ 34 Monte Carlo Method/

Epilepsy

1	Decision Trees/
2	econom\$.tw.
3	cba.tw.
4	cea.tw.
5	cua.tw.
6	markov\$.tw.
7	(monte adj carlo).tw.
8	(decision adj3 (tree\$ or analys\$)).tw.
9	(cost or costs or costing\$ or costly or costed).tw.
10	(price\$ or pricing\$).tw.
11	budget\$.tw.
12	expenditure\$.tw.
13	(value adj3 (money or monetary)).tw.
14	(pharmacoeconomic\$ or (pharmaco adj economic\$)).tw.
15	or/1-25
16	
17	Quality of Life
18	4
19	1. "Quality of Life"/
20	2. quality of life.tw.
21	3. "Value of Life"/
22	4. Quality-Adjusted Life Years/
23	5. quality adjusted life.tw.
24	6. (qaly\$ or qald\$ or qale\$ or qtime\$).tw.
25	7. disability adjusted life.tw.
26	8. daly\$.tw.
27	9. Health Status Indicators/
28	10. (sf36 or sf 36 or short form 36 or shortform 36 or sf thirtysix or sf thirty six
29	or shortform thirtysix or shortform thirty six or short form thirtysix or short form
30	thirty six).tw.
31	11. (sf6 or sf 6 or short form 6 or shortform 6 or sf six or sfsix or shortform six
32	or short form six).tw.
33	12. (sf12 or sf 12 or short form 12 or shortform 12 or sf twelve or sftwelve or
34	shortform twelve or short form twelve).tw.
35	13. (sf16 or sf 16 or short form 16 or shortform 16 or sf sixteen or sfsixteen or
36 37	shortform sixteen or short form sixteen).tw.
38	 (sf20 or sf 20 or short form 20 or shortform 20 or sf twenty or shortform twenty or short form twenty).tw.
39	15. (eurogol or euro gol or eq5d or eq 5d).tw.
40	16. (gol or hgl or hgol).tw.
1 0 41	17. (hye or hyes).tw.
42	18. health\$ vear\$ equivalent\$.tw.

Epilepsy

37

Cannabichromene

1 2 3 4 5 6 7 8 9 10 11 12 13	2 20. (hui or hui1 or hui2 or hui3).tw. 3 21. disutili\$.tw. 4 22. rosser.tw. 5 23. quality of wellbeing.tw. 6 24. quality of well-being.tw. 7 25. qwb.tw. 8 26. willingness to pay.tw. 9 27. standard gamble\$.tw. 10 28. time trade off.tw. 11 29. time tradeoff.tw. 12 30. tto.tw. 13 31. or/1-30	
14 15		to look for anfaty undated
16	•	to look for safety updates,
17	17 Sativex	
18	18 Dronabinol	
19	19 Epidiolex	
20	20 Nabiximols	
21	21 Abalone	
22	22 Tetrabinex	
23	23 Nabidiolex	
24	24 Cesamet	
25	25 Tilray	
26	26 Bedrocan	
27	27 Bedrobinol	
28	28 Bedica	
29	29 Bediol	
30	30 Bedrolite	
31	31 Marinol	
32	32 Syndros	
33	33 THC	
34	34 Tetrahydrocannabinol	
35		
36	36 Cannibigerol	

DRAFT FOR CONSULTATION

Epilepsy

1	Tetrahydrocannabivarin
2	Cannabidivarin
3 4	
5	
6	
7	
8	
9	
10	
11	

Appendix D – Clinical evidence study selection

2 RCTs and systematic reviews of RCTs search

Observational studies and systematic reviews of observational studies search

Search retrieved 3,994 excluded based articles 4,028 articles on title/abstract 23 excluded based on 34 full-text articles full-text article examined 11 included studies

Appendix E – Clinical evidence table

E.1 Parallel RCTs

Dravet syndrome

Devinsky 2017

Devinsky, 2017

Bibliographic Reference

Devinsky, Orrin; Cross, J. Helen; Laux, Linda; Marsh, Eric; Miller, Ian; Nabbout, Rima; Scheffer, Ingrid E.; Thiele, Elizabeth A.; Wright, Stephen; Cannabidiol in Dravet Syndrome Study, Group; Trial of Cannabidiol for Drug-Resistant Seizures in the Dravet Syndrome; The New England journal of medicine; 2017; vol. 376 (no. 21); 2011-2020

Study details

,	
Study type	Randomised controlled trial (RCT)
Study location	USA & Europe
Study setting	23 centres
Study dates	Not reported
Duration of follow-up	14 weeks
Sources of funding	GW Pharmaceuticals
Inclusion criteria	Diagnosis of Dravet syndrome Taking 1 or more antiepileptic drugs 4 or more convulsive seizures during baseline period 28 day baseline period Stable treatment including a ketogenic diet and vagus nerve stimulation, stable for 4 weeks before screening
Exclusion criteria	Not stated
Sample size	120
Outcome measures	% change in monthly seizures % change in convulsive seizure frequency

Global Impression of Change Caregiver GIC

% reduction in seizures 25%, 50%, 75%, 100%

Change in seizure duration

Sleep disruption

Quality of life
Quality of Life in Childhood Epilepsy questionnaire

Hospital admissions admissions due to epilepsy

Use of rescue medication

Study arms

oluuy ariiis			
	Cannabidiol	(N = 61)	
	Loss to follo	w-up	0
	% Female		43%
	Mean age (S	SD)	9.7 (4.7)
	Formulation		Cannabidiol oral solution
	How dose was titrated up		14 day dose titration phase to target 20 mg/kg/day
	What the maintenance dose was		20 mg/kg/day
	How long the maintenance was sustained	e dose	14 weeks
	Monitoring/reviewing procedure		Clinical assessments at baseline and after 2, 4, 8 and 14 weeks
	Stopping criteria		10 day tapering period
	Placebo (N =	= 59)	
	Loss to follow-up	1	

% Female	54%
Mean age (SD)	9.8±4.8
Formulation	Identical placebo oral solution

Risk of bias

Domain 1: Bias arising from the randomization process

Risk of bias judgement for this domain

Some concerns (No information for random sequence allocation or allocation concealment)

Domain 2: Risk of bias due to deviations from the intended interventions (effect of assignment to intervention)

Risk of bias for this domain

Low

Domain 3. Bias due to missing outcome data

Risk-of-bias judgement for this domain

Low

Domain 4. Bias in measurement of the outcome

Risk-of-bias judgement for this domain

Low

Domain 5. Bias in selection of the reported result

Risk-of-bias judgement domain

Low

Overall bias and Directness

Risk of bias judgement

Some concerns

(No information for random sequence allocation or allocation concealment)

Overall Directness

Partially applicable

(Patients with Dravet syndrome)

Devinsky 2018

Devinsky, 2018

Bibliographic Reference

Devinsky, Orrin; Patel, Anup D.; Thiele, Elizabeth A.; Wong, Matthew H.; Appleton, Richard; Harden, Cynthia L.; Greenwood, Sam; Morrison, Gilmour; Sommerville, Kenneth; Group, Gwpcare Part A Study; Randomized, dose-ranging safety trial of cannabidiol in Dravet syndrome; Neurology; 2018; vol. 90 (no. 14); e1204-e1211

Study details

Study details	
Study type	Randomised controlled trial (RCT)
Study location	USA & UK
Study setting	11 sites
Study dates	October 2014 - March 2015
Duration of follow-up	3 weeks
Sources of funding	GW Research Ltd
Inclusion criteria	Age 4-10 years Diagnosis of Dravet syndrome Taking 1 or more antiepileptic drugs Less than 4 convulsive seizures during 4 week baseline Stable treatment Including ketogenic diet and vagus nerve stimulation, stable for 4 weeks
Exclusion criteria	Not stated
Sample size	34
Outcome measures	Incidences of adverse events Seizure frequency

Study arms

•	
	Cannabidiol 5 mg (N = 10)

Split between study groups	10
% Female	50%
Mean age (SD)	7.2 (1.9)
Formulation	Cannabidiol oral solution with 25 or 100 mg cannabidiol per ml
	Initial dose 2.5 mg/kg/day
How dose was titrated up	Increased by 2.5 - 5.0 mg/kg every other day until 5 mg/kg/day reached (3 day titration phase). Dose reductions allowed in the case of adverse events
What the maintenance dose was	5 mg/kg/day
How long the maintenance dose was sustained for	3 weeks
	No information on timing of clinic visits
Monitoring/reviewing procedure	Monitoring included review of haematology, biochemistry and urinalysis, physical examinations, monitoring of vital signs and ECGs and assessments for adverse events, seizure frequency and suicidality
	Stopping criteria not reported.
Stopping criteria	10 day taper period
O	A1 - 0)
Cannabidiol 10 mg (CBD (10 mg): 8
Split between study	CBD (20 mg): 20
groups	Placebo: 7
% Female	63%
Mean age (SD)	7.4 (2.1)
Formulation	Cannabidiol oral solution with 25 or 100 mg cannabidiol per ml
How dose was titrated up	Initial dose 2.5 mg/kg/day

	Increased by 2.5 - 5.0 mg/kg every other day until 10 mg/kg/day reached (7 day titration phase). Dose reductions allowed in the case of adverse events
What the maintenance dose was	10 mg/kg/day
How long the maintenance dose was sustained for	3 weeks
	No information on timing of clinic visits
Monitoring/reviewing procedure	Monitoring included review of haematology, biochemistry and urinalysis, physical examinations, monitoring of vital signs and ECGs and assessments for adverse events, seizure frequency and suicidality
	Stopping criteria not reported.
Stopping criteria	10 day taper period
Cannabidiol 20 mg (
Split between study groups	CBD (20 mg): 20 Placebo: 7
9	
% Female	67%
M (OD)	CBD (20 mg): 8.7 (1.8)
Mean age (SD)	Placebo: 7.0 (0.9)
Formulation	Cannabidiol oral solution with 25 or 100 mg cannabidiol per ml
	Initial dose 2.5 mg/kg/day
How dose was titrated up	Increased by 2.5 - 5.0 mg/kg every other day until 20 mg/kg/day reached (11 day titration phase). Dose reductions allowed in the case of adverse events
What the maintenance dose was	20 mg/kg/day
How long the maintenance dose was sustained for	3 weeks
Monitoring/reviewing procedure	No information on timing of clinic visits

		Monitoring included review of haematology, biochemistry and urinalysis, physical examinations, monitoring of vital signs and ECGs and assessments for adverse events, seizure frequency and suicidality
		Stopping criteria not reported.
Stopping criteria		10 day taper period
Placebo (N =	= 7)	
Split between	CBD (20	0 mg): 20
study groups	Placebo	: 7
% Female	Placebo: 29%	
Mean age (SD)	Placebo: 7.0 (0.9)	
Formulation	Identica	l placebo oral solution

Risk of bias

Domain 1: Bias arising from the randomization process

Risk of bias judgement for this domain

Some concerns

(No information for allocation concealment and some differences in baseline characteristics (e.g. gender and ethnicity %, but this may be because of low number of participants))

Domain 2: Risk of bias due to deviations from the intended interventions (effect of assignment to intervention)

Risk of bias for this domain

Low

Domain 3. Bias due to missing outcome data

Risk-of-bias judgement for this domain

Low

(Adverse events)

Domain 4. Bias in measurement of the outcome

Risk-of-bias judgement for this domain

Some concerns

(No information on whether outcome assessors were aware of the intervention)

Domain 5. Bias in selection of the reported result

Risk-of-bias judgement domain

Low

Overall bias and Directness

Risk of bias judgement

Some concerns

(No information for allocation concealment, some differences in baseline characteristics (e.g. gender and ethnicity %, but this may be because of low number of participants), and no information on whether outcome assessors were aware of the intervention)

Overall Directness

Partially applicable

(Patients with Dravet syndrome)

Lennox-Gastaut syndrome

Devinsky 2018

Devinsky, 2018

Bibliographic	
Reference	

Devinsky, Orrin; Patel, Anup D.; Cross, J. Helen; Villanueva, Vicente; Wirrell, Elaine C.; Privitera, Michael; Greenwood, Sam M.; Roberts, Claire; Checketts, Daniel; VanLandingham, Kevan E.; Zuberi, Sameer M.; Group, Gwpcare Study; Effect of Cannabidiol on Drop Seizures in the Lennox-Gastaut Syndrome; The New England journal of medicine; 2018; vol. 378 (no. 20); 1888-1897

Study details

Study type	Randomised controlled trial (RCT)
Study location	USA, Spain, UK, France
Study setting	30 centres
Study dates	June 2015 - December 2015
Duration of follow-up	24 weeks

Sources of funding	GW Pharmaceuticals
Inclusion criteria	Diagnosis of Lennox-Gastaut syndrome with an electroencephalogram that showed a pattern of slow (<3.0 Hz) spike-and-wave complexes Age 2-55 years At least 2 types of generalised seizures, including drop seizures, for at least 6 months Taking 1-4 antiepileptic drugs At least 2 drop seizures during baseline period At least 2 each week . Baseline = 4 weeks Stable treatment
	For 4 weeks before screening, including ketogenic diet and vagus nerve stimulation
Exclusion	Unstable medical conditions during 4 weeks before screening Known history of alcohol or substance abuse Prior cannabinoid use
criteria	Recreational or medicinal in 3 months before screening
	Taking felbamate for less than 1 year before screening
	taken corticotrophins in the previous 6 months
Sample size	255
Sample size	% change in monthly seizures Monthly drop seizures Seizure responders (>50% reduction from baseline) Drop seizures % change total seizure frequency Global Impression of Change
Sample size	% change in monthly seizures Monthly drop seizures Seizure responders (>50% reduction from baseline) Drop seizures % change total seizure frequency Global Impression of Change Responders (% reduction in drop seizures)
Sample size Outcome	% change in monthly seizures Monthly drop seizures Seizure responders (>50% reduction from baseline) Drop seizures % change total seizure frequency Global Impression of Change
	% change in monthly seizures Monthly drop seizures Seizure responders (>50% reduction from baseline) Drop seizures % change total seizure frequency Global Impression of Change Responders (% reduction in drop seizures) % of patients with at least 25%, 50%, 75% and 100% reduction in drop seizure frequency % patients with worsening or improvements in drop seizure frequency
Outcome	% change in monthly seizures Monthly drop seizures Seizure responders (>50% reduction from baseline) Drop seizures % change total seizure frequency Global Impression of Change Responders (% reduction in drop seizures) % of patients with at least 25%, 50%, 75% and 100% reduction in drop seizure frequency % patients with worsening or improvements in drop seizure frequency % reduction from baseline in the frequencies of nondrop seizures
Outcome	% change in monthly seizures Monthly drop seizures Seizure responders (>50% reduction from baseline) Drop seizures % change total seizure frequency Global Impression of Change Responders (% reduction in drop seizures) % of patients with at least 25%, 50%, 75% and 100% reduction in drop seizure frequency % patients with worsening or improvements in drop seizure frequency % reduction from baseline in the frequencies of nondrop seizures Patient or Caregiver Global Impression of Change in Seizure Duration
Outcome	% change in monthly seizures Monthly drop seizures Seizure responders (>50% reduction from baseline) Drop seizures % change total seizure frequency Global Impression of Change Responders (% reduction in drop seizures) % of patients with at least 25%, 50%, 75% and 100% reduction in drop seizure frequency % patients with worsening or improvements in drop seizure frequency % reduction from baseline in the frequencies of nondrop seizures Patient or Caregiver Global Impression of Change in Seizure Duration Change from baseline in sleep disruption
Outcome	% change in monthly seizures Monthly drop seizures Seizure responders (>50% reduction from baseline) Drop seizures % change total seizure frequency Global Impression of Change Responders (% reduction in drop seizures) % of patients with at least 25%, 50%, 75% and 100% reduction in drop seizure frequency % patients with worsening or improvements in drop seizure frequency % reduction from baseline in the frequencies of nondrop seizures Patient or Caregiver Global Impression of Change in Seizure Duration Change from baseline in sleep disruption Change from baseline in the score on the Epworth Sleepiness Scale
Outcome	% change in monthly seizures Monthly drop seizures Seizure responders (>50% reduction from baseline) Drop seizures % change total seizure frequency Global Impression of Change Responders (% reduction in drop seizures) % of patients with at least 25%, 50%, 75% and 100% reduction in drop seizure frequency % patients with worsening or improvements in drop seizure frequency % reduction from baseline in the frequencies of nondrop seizures Patient or Caregiver Global Impression of Change in Seizure Duration Change from baseline in sleep disruption

Incidences of adverse events

Study arms

Cannabidiol 10 mg (N = 73)			
Split between study groups	10 mg: 73		
Loss to follow-up	10 mg: 4		
% Female	10 mg: 45%		
Mean age (SD)	10 mg: 15.4 (9.5)		
Outcome measures	Global Impression of Change % reduction from baseline in the frequencies of nondrop seizures		
Formulation	Cannabidiol oral solution with 100 mg/ml		
How dose was titrated up	4 week baseline period Initial dose 2.5 mg/kg/day. Increased by 2.5 - 5.0 mg/kg every other day until 10 mg/kg/day reached		
What the maintenance dose was	10 mg/kg/day		
How long the maintenance dose was sustained for	12 weeks		
Monitoring/reviewing procedure	Clinic visits at 2, 4, 8 and 14 weeks Phone calls to assess use of concomitant medication and adverse events at 6 and 10 weeks, after tapering period and 4 weeks after final dose Patients or caregivers trained to record number and type of seizures per day using interactive voice-response system. Used diaries to record use of CBD or placebo, use of concomitant medications and adverse events		
Stopping criteria	Stopping criteria not reported 10 day tapering period		

Formulation Cannabidiol oral solution with 100 mg cannabidiol per ml 4 week baseline period How dose was titrated up Initial dose 2.5 mg/kg/day. Increased by 2.5 - 5.0 mg/kg/day What the maintenance dose was How long the maintenance dose was sustained for 12 weeks Clinic visits at 2, 4, 8 and 14 weeks Phone calls to assess use of concomitant medication and adverse events at 6 and 10 weeks, after tapering period and weeks after final dose Monitoring/reviewing procedure		
Loss to follow-up 20 mg: 18 Wean age (SD) Patient or Caregiver Global Impression of Change in Seizur Duration Formulation Cannabidiol oral solution with 100 mg cannabidiol per ml 4 week baseline period How dose was titrated up Initial dose 2.5 mg/kg/day. Increased by 2.5 - 5.0 mg/kg/day What the maintenance dose was sustained for Clinic visits at 2, 4, 8 and 14 weeks Phone calls to assess use of concomitant medication and adverse events at 6 and 10 weeks, after tapering period and weeks after final dose Patients or caregivers trained to record number and type of seizures per day using interactive voice-response system. Used diaries to record use of CBD or placebo, use of concomitant medications and adverse events Stopping criteria	Cannabidiol 20 mg (N = 76)
% Female 20 mg: 41% Mean age (SD) Patient or Caregiver Global Impression of Change in Seizur Duration Cannabidiol oral solution with 100 mg cannabidiol per ml 4 week baseline period How dose was titrated up Initial dose 2.5 mg/kg/day. Increased by 2.5 - 5.0 mg/kg/day until reached 20 mg/kg/day What the maintenance dose was How long the maintenance dose was sustained for Clinic visits at 2, 4, 8 and 14 weeks Phone calls to assess use of concomitant medication and adverse events at 6 and 10 weeks, after tapering period and weeks after final dose Patients or caregivers trained to record number and type of seizures per day using interactive voice-response system. Used diaries to record use of CBD or placebo, use of concomitant medications and adverse events Stopping criteria		20 mg: 76
Mean age (SD) 20 mg: 16.0 (10.8) Patient or Caregiver Global Impression of Change in Seizur Duration Formulation Cannabidiol oral solution with 100 mg cannabidiol per ml 4 week baseline period How dose was titrated up Initial dose 2.5 mg/kg/day. Increased by 2.5 - 5.0 mg/kg/day What the maintenance dose was How long the maintenance dose was sustained for Clinic visits at 2, 4, 8 and 14 weeks Phone calls to assess use of concomitant medication and adverse events at 6 and 10 weeks, after tapering period and weeks after final dose Monitoring/reviewing procedure Patients or caregivers trained to record number and type of seizures per day using interactive voice-response system. Used diaries to record use of CBD or placebo, use of concomitant medications and adverse events Stopping criteria	Loss to follow-up	20 mg: 18
Outcome measures Patient or Caregiver Global Impression of Change in Seizur Duration Cannabidiol oral solution with 100 mg cannabidiol per ml 4 week baseline period Initial dose 2.5 mg/kg/day. Increased by 2.5 - 5.0 mg/kg/day until reached 20 mg/kg/day What the maintenance dose was How long the maintenance dose was sustained for Clinic visits at 2, 4, 8 and 14 weeks Phone calls to assess use of concomitant medication and adverse events at 6 and 10 weeks, after tapering period and weeks after final dose Patients or caregivers trained to record number and type of seizures per day using interactive voice-response system. Used diaries to record use of CBD or placebo, use of concomitant medications and adverse events Stopping criteria	% Female	20 mg: 41%
Formulation Cannabidiol oral solution with 100 mg cannabidiol per ml 4 week baseline period How dose was titrated up Initial dose 2.5 mg/kg/day. Increased by 2.5 - 5.0 mg/kg/day until reached 20 mg/kg/day What the maintenance dose was How long the maintenance dose was sustained for Clinic visits at 2, 4, 8 and 14 weeks Phone calls to assess use of concomitant medication and adverse events at 6 and 10 weeks, after tapering period and weeks after final dose Patients or caregivers trained to record number and type of seizures per day using interactive voice-response system. Used diaries to record use of CBD or placebo, use of concomitant medications and adverse events Stopping criteria	Mean age (SD)	20 mg: 16.0 (10.8)
How dose was titrated up Initial dose 2.5 mg/kg/day. Increased by 2.5 - 5.0 mg/kg/day until reached 20 mg/kg/day What the maintenance dose was How long the maintenance dose was sustained for Clinic visits at 2, 4, 8 and 14 weeks Phone calls to assess use of concomitant medication and adverse events at 6 and 10 weeks, after tapering period and weeks after final dose Patients or caregivers trained to record number and type of seizures per day using interactive voice-response system. Used diaries to record use of CBD or placebo, use of concomitant medications and adverse events Stopping criteria	Outcome measures	Patient or Caregiver Global Impression of Change in Seizure Duration
How dose was titrated up Initial dose 2.5 mg/kg/day. Increased by 2.5 - 5.0 mg/kg/day What the maintenance dose was How long the maintenance dose was sustained for Clinic visits at 2, 4, 8 and 14 weeks Phone calls to assess use of concomitant medication and adverse events at 6 and 10 weeks, after tapering period and weeks after final dose Patients or caregivers trained to record number and type of seizures per day using interactive voice-response system. Used diaries to record use of CBD or placebo, use of concomitant medications and adverse events Stopping criteria	Formulation	Cannabidiol oral solution with 100 mg cannabidiol per ml
Initial dose 2.5 mg/kg/day. Increased by 2.5 - 5.0 mg/kg/day until reached 20 mg/kg/day What the maintenance dose was How long the maintenance dose was sustained for Clinic visits at 2, 4, 8 and 14 weeks Phone calls to assess use of concomitant medication and adverse events at 6 and 10 weeks, after tapering period and weeks after final dose Patients or caregivers trained to record number and type of seizures per day using interactive voice-response system. Used diaries to record use of CBD or placebo, use of concomitant medications and adverse events Stopping criteria		4 week baseline period
maintenance dose was How long the maintenance dose was sustained for Clinic visits at 2, 4, 8 and 14 weeks Phone calls to assess use of concomitant medication and adverse events at 6 and 10 weeks, after tapering period and weeks after final dose Patients or caregivers trained to record number and type of seizures per day using interactive voice-response system. Used diaries to record use of CBD or placebo, use of concomitant medications and adverse events Stopping criteria Stopping criteria		Initial dose 2.5 mg/kg/day. Increased by 2.5 - 5.0 mg/kg/day until reached 20 mg/kg/day
maintenance dose was sustained for Clinic visits at 2, 4, 8 and 14 weeks Phone calls to assess use of concomitant medication and adverse events at 6 and 10 weeks, after tapering period and weeks after final dose Monitoring/reviewing procedure Patients or caregivers trained to record number and type of seizures per day using interactive voice-response system. Used diaries to record use of CBD or placebo, use of concomitant medications and adverse events Stopping criteria Stopping criteria	maintenance dose	20 mg/kg/day
Phone calls to assess use of concomitant medication and adverse events at 6 and 10 weeks, after tapering period and weeks after final dose Monitoring/reviewing procedure Patients or caregivers trained to record number and type of seizures per day using interactive voice-response system. Used diaries to record use of CBD or placebo, use of concomitant medications and adverse events Stopping criteria	maintenance dose	12 weeks
Stopping criteria		Phone calls to assess use of concomitant medication and adverse events at 6 and 10 weeks, after tapering period and 4 weeks after final dose Patients or caregivers trained to record number and type of seizures per day using interactive voice-response system. Used diaries to record use of CBD or placebo, use of
	Stopping criteria	
Placebo (N = 76) Split between study Placebo: 76	Split between Placebo	o: 76

Loss to follow-up	Placebo: 4
% Female	Placebo: 42%
Mean age (SD)	Placebo: 15.3 (9.3)
Outcome measures	% change total seizure frequency
Formulation	Identical placebo oral solution

Risk of bias

Domain 1: Bias arising from the randomization process

Risk of bias judgement for this domain

Low

Domain 2: Risk of bias due to deviations from the intended interventions (effect of assignment to intervention)

Risk of bias for this domain

Low

Domain 3. Bias due to missing outcome data

Risk-of-bias judgement for this domain

Low

Domain 4. Bias in measurement of the outcome

Risk-of-bias judgement for this domain

Low

Domain 5. Bias in selection of the reported result

Risk-of-bias judgement domain

Low

Overall bias and Directness

Risk of bias judgement

Low

Overall Directness

Partially applicable

(Patients with Lennox-Gastuat syndrome)

Thiele 2018

-	riel	•	n a	
	1141			-

Bibliographic Reference

Thiele, Elizabeth A.; Marsh, Eric D.; French, Jacqueline A.; Mazurkiewicz-Beldzinska, Maria; Benbadis, Selim R.; Joshi, Charuta; Lyons, Paul D.; Taylor, Adam; Roberts, Claire; Sommerville, Kenneth; Group, Gwpcare Study; Cannabidiol in patients with seizures associated with Lennox-Gastaut syndrome (GWPCARE4): a randomised, double-blind, placebo-controlled phase 3 trial; Lancet (London, England); 2018; vol. 391 (no. 10125); 1085-1096

Study details

Study type	Randomised controlled trial (RCT)
Study location	USA, Netherlands, Poland
Study setting	Clinical sites
Study dates	April 2015 - October 2015
Duration of follow-up	14 weeks
Sources of funding	GW Pharmaceuticals
Inclusion criteria	Age 2 - 55 years Diagnosis of Lennox-Gastaut syndrome including documented history of slow [<3·0 Hz] spike-and-wave electroencephalograms, and evidence of more than one type of generalised seizure, including drop seizures, for at least 6 months Current therapy failed to provide adequate relief inadequately managed on at least two antiepileptic drugs, inclusive of previous and current treatments), were taking one to four antiepileptic drugs, and had at least two drop seizures per week during the 4-week baseline period Stable treatment including ketogenic diet and vagus nerve stimulation for 4 weeks before screening
Exclusion criteria	Clinically significant unstable illness other than epilepsy in 4 weeks before screening

	Known history of alcohol or substance abuse
	Prior cannabinoid use
	taken corticotrophins in the previous 6 months
	Taking felbamate for less than 1 year before screening
	Positive urine tetrahydrocannabinol screen
	Pregnant or lactating or planning pregnancy during or within 3 months of the end of the trial
Sample size	171
Outcome measures	% change in monthly seizures drop seizures (attack or spell (atonic, tonic, or tonic-clonic) involving the entire body, trunk, or head that led or could have led to a fall, injury, slumping in a chair, or hitting the patient's head on a surface) Seizure responders (>50% reduction from baseline) >50% reduction in monthly drop seizures % change total seizure frequency All seizure subtypes reported Global Impression of Change Patient and caregiver for seizure duration, and change in sleep disruption and daytime sleepiness, quality of life, and adaptive behaviours Responders (% reduction in drop seizures) 25%, 50%, 75%, 100% % reduction in seizures non-drop, convulsive (tonic-clonic, tonic, clonic, or atonic seizures), non-convulsive (myoclonic, countable focal, other focal, or absence seizures), and individual seizure types Hospital admissions for epilepsy

Study arms

Cannabidiol (N = 86)	
Loss to follow-up	14
% Female	48%
Mean age (SD)	15.5 (8.7)
Formulation	Cannabidiol oral solution 20 mg/kg/day in two doses
How dose was	2 week titration period
titrated up	Initial dose 2.5 mg/kg/day

What the maintenance dose was	20 mg/kg/day in two doses
How long the maintenance dose was sustained for	12 weeks followed by tapering period of up to 10 days
Monitoring/reviewing procedure	Assessed in clinic on days 15, 29, 57 and 99
Stopping criteria	Adverse events

Placebo (N = 85)

Split between study groups	Cannabidiol: 86
Loss to follow-up	1
% Female	49%
Mean age (SD)	15.3 (9.8)
Formulation	Identical oral placebo solution

Risk of bias

Domain 1: Bias arising from the randomization process

Risk of bias judgement for this domain

Low

Domain 2: Risk of bias due to deviations from the intended interventions (effect of assignment to intervention)

Risk of bias for this domain

Low

Domain 3. Bias due to missing outcome data

Risk-of-bias judgement for this domain

Low

Domain 4. Bias in measurement of the outcome

Risk-of-bias judgement for this domain

Low

Domain 5. Bias in selection of the reported result

Risk-of-bias judgement domain

Some concerns

(Insufficient data collected for some outcomes (Cannabis Withdrawal Scale, number of hospital admissions, and cognitive function))

Overall bias and Directness

Risk of bias judgement

Low

Overall Directness

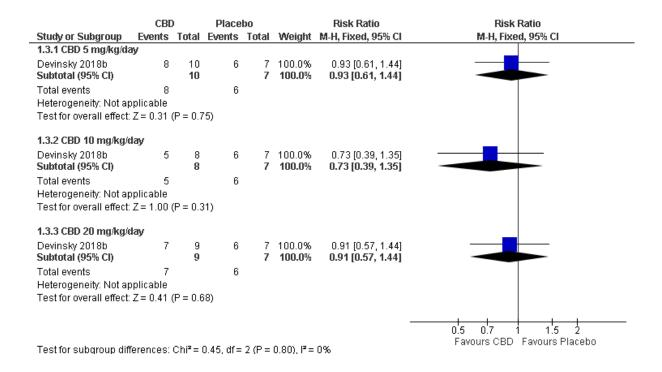
Partially applicable

(Patients with Lennox-Gastaut syndrome)

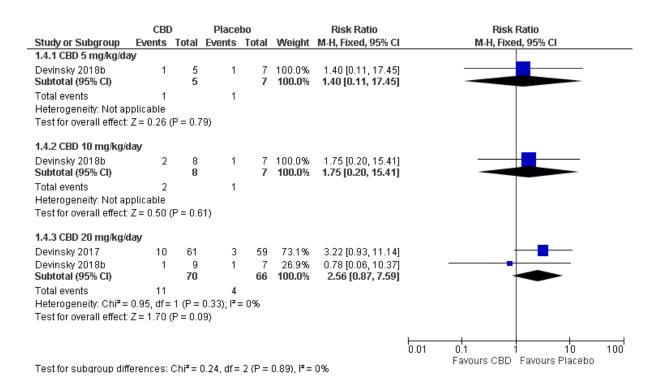
Appendix F – Forest plots and median tables

Dravet syndrome

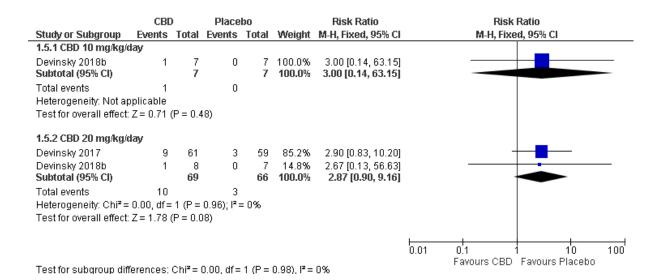
Treatment-emergent adverse events



Serious adverse events



Withdrawals due to adverse events



Median change in seizure frequency from baseline: Total seizures (20 mg/kg/day)

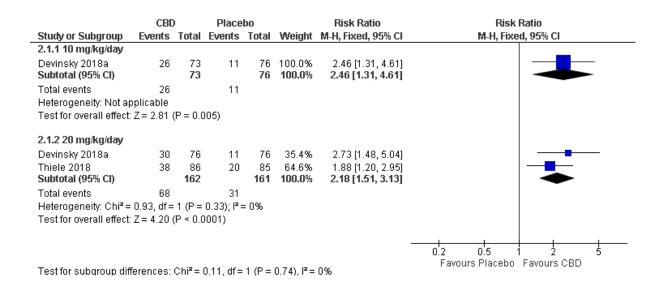
Study	CBD (median, IQR)	Placebo (median, IQR)	Median difference (percentage points, 95% CI)
20 mg/kg/day			
Devinsky 2017	-28.6%	-9.0%	-19.2 (-39.25, -1.17)

Median change in seizure frequency from baseline: Convulsive seizures (20 mg/kg/day)

Study	CBD (median, IQR)	Placebo (median, IQR)	Median difference (percentage points, 95% CI)
20 mg/kg/day			
Devinsky 2017	-38.9% (-69.5, -4.8)	-13.3% (-52.5, 20.2)	-22.8 (-41.1, -5.4)

Lennox-Gastaut syndrome

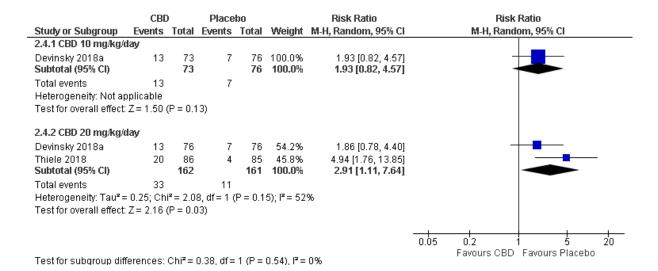
Number of people achieving 50% seizure reduction



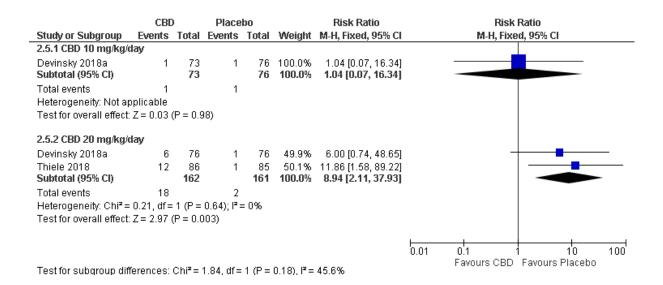
All-cause adverse events

	CBD)	Place	bo		Risk Ratio	Risk Ratio
Study or Subgroup	Events	Total	Events	Total	Weight	M-H, Fixed, 95% CI	M-H, Fixed, 95% CI
2.2.1 CBD 10 mg/kg	day						
Devinsky 2018a	56	67	55	76	100.0%	1.15 [0.97, 1.38]	
Subtotal (95% CI)		67		76	100.0%	1.15 [0.97, 1.38]	
Total events	56		55				
Heterogeneity: Not a	pplicable						
Test for overall effec	t: Z= 1.62 ((P = 0.1)	1)				
2.2.2 CBD 20 mg/kg	day						
Devinsky 2018a	77	82	55	76	49.0%	1.30 [1.12, 1.51]	
Thiele 2018	74	86	59	85	51.0%	1.24 [1.05, 1.46]	
Subtotal (95% CI)		168		161	100.0%	1.27 [1.13, 1.42]	•
Total events	151		114				
Heterogeneity: Chi ² :	= 0.16, df=	1 (P =	0.69); l ² =	: 0%			
Test for overall effect	t: Z = 4.18 ((P < 0.0	1001)				
							0.7 0.85 1 1.2 1.5
							Favours CBD Favours Placebo
Test for subaroup di	fferences:	Chi²=1	n 78 df=	1 (P =	0.38), $I^2 =$	0%	I AVOUIS COD FAVOUIS FIACENO

Serious adverse events



Withdrawals due to adverse events



Median change in seizure frequency from baseline: Total seizures

Study	CBD (median, IQR)	Placebo (median, IQR)	Median difference (percentage points, 95% CI)
10 mg/kg/day			
Devinsky 2018	-36.4%	-18.4%	-19.5 (-30.4, -7.5)
20 mg/kg/day			
Devinsky 2018	-38.4%	-18.4%	-18.8 (-31.8, -4.4)
Thiele 2018	-41.2% (-62.9, -13.0)	-13.7% (-45.0, 7.3)	-21.1 (-33.3, -9.4)

Median change in seizure frequency from baseline: Drop seizures

Study	CBD (median, IQR)	Placebo (median, IQR)	Median difference (percentage points, 95% CI)
10 mg/kg/day			
Devinsky 2018	-37.2%	-17.2%	-19.2 (-31.2, -7.7)
20 mg/kg/day			
Devinsky 2018	-41.9%	-17.2%	-21.6 (-34.8, -6.7)
Thiele 2018	-43.9% (-69.6, -1.9)	-21.8% (-45.7, 1.7)	-17.21 (-30.32, -4.09)

Appendix G – GRADE tables

Dravet syndrome

No. of studies	Study design	Sample size	Effect size (95% CI)	Absolute risk (control)	Absolute risk (interventi on)	Risk of bias	Inconsiste ncy	Indirect ness	Imprecisi on	Quality
Number o	f people a	chieving 50	% seizure reductio	n (RR>1 favou	ırs CBD)					
1 (Devinsk y 2017)	Parallel RCT	120	RR 1.57 (0.94, 2.62)	27 per 100	43 per 100 (25, 71)	Serious ¹	N/A²	Serious ³	Serious ⁴	Very low
Median ch	nange in se	eizure frequ	ency from baseline	e: Total seizure	es (Median diff	erence <0 favo	ours CBD)			
1 (Devinsk y 2017)	Parallel RCT	120	Median percentage point difference (IQR) -19.20 (-39.25, -1.17)	-	-	Serious ¹	N/A ²	Serious ³	Not serious	Low
Median ch	nange in se	eizure frequ	ency from baseline	e: Convulsive s	eizures (Media	an difference <	<0 favours CBI	D)		
1 (Devinsk y 2017)	Parallel RCT	120	Median percentage point difference (IQR) -22.8 (-41.1, -5.4)	-	-	Serious ¹	N/A ²	Serious ³	Not serious	Low
Total adve	erse event	s (RR<1 fav	ours CBD)							
1 (Devinsk y 2017)	Parallel RCT	120	RR 1.25 (1.06, 1.48)	75 per 100	93 per 100 (79, 100)	Serious ¹	N/A ²	Serious ³	Not serious	Low

No. of studies	Study design	Sample size	Effect size (95% CI)	Absolute risk (control)	Absolute risk (interventi on)	Risk of bias	Inconsiste ncy	Indirect ness	Imprecisi on	Quality
Treatment	t-emergen	t adverse e	vents: CBD 5 mg/k	g/day (RR<1 fa	avours CBD)					
1 (Devinsk y 2018)	Parallel RCT	17	RR 0.93 (0.61, 1.44)	86 per 100	80 per 100 (52, 100)	Serious ¹	N/A ²	Serious ³	Serious ⁴	Very low
Treatment	t-emergen	t adverse e	vents: CBD 10 mg/	kg/day (RR<1	favours CBD)					
1 (Devinsk y 2018)	Parallel RCT	15	RR 0.73 (0.39, 1.35)	86 per 100	63 per 100 (33, 100)	Serious ¹	N/A ²	Serious ³	Serious ⁴	Very low
Treatment	t-emergen	t adverse e	vents: CBD 20 mg/	kg/day (RR<1	favours CBD)					
1 (Devinsk y 2018)	Parallel RCT	16	RR 0.91 (0.57, 1.44)	86 per 100	78 per 100 (49, 100)	Serious ¹	N/A ²	Serious ³	Serious ⁴	Very low
Serious ac	dverse eve	ents: CBD 5	mg/kg/day (RR<1	favours CBD)						
1 (Devinsk y 2018)	Parallel RCT	12	RR 1.40 (0.11, 17.45)	14 per 100	20 per 100 (2, 100)	Serious ¹	N/A ²	Serious ³	Serious ⁴	Very low
Serious a	dverse eve	ents: CBD 1	0 mg/kg/day (RR<	1 favours CBD)					
1 (Devinsk y 2018)	Parallel RCT	15	RR 1.75 (0.20, 15.41)	14 per 100	25 per 100 (3, 100)	Serious ¹	N/A ²	Serious ³	Serious ⁴	Very low

No. of studies	Study design	Sample size	Effect size (95% CI)	Absolute risk (control)	Absolute risk (interventi on)	Risk of bias	Inconsiste ncy	Indirect ness	Imprecisi on	Quality
Serious ac	dverse eve	ents: CBD 2	0 mg/kg/day (RR<	1 favours CBD))					
2	Parallel RCTs	136	RR 2.56 (0.87, 7.59)	6 per 100	16 per 100 (5, 46)	Serious ⁶	Not serious	Serious ⁵	Serious ⁴	Very low
Withdrawa	als due to	adverse eve	ents: CBD 10 mg/k	g/day (RR<1 fa	avours CBD)					
1 (Devinsk y 2018)	Parallel RCT	14	RR 3.00 (0.14, 63.15)	7 per 100	21 per 100 (1, 100)	Serious ¹	N/A ²	Serious ³	Serious ⁴	Very low
Withdrawa	als due to	adverse eve	ents: CBD 20 mg/k	g/day (RR<1 fa	avours CBD)					
2	Parallel RCTs	135	RR 2.87 (0.90, 9.16)	5 per 100	13 per 100 (4, 42)	Serious ⁶	Not serious	Serious ⁵	Serious ⁴	Very low

- 1. Single study at moderate or high risk of bias. Downgraded 1 level
- 2. Inconsistency N/A as only 1 study
- 3. Single study rated as partially direct. Downgraded 1 level
- 4. 95% confidence interval crosses line of no effect. Downgraded 1 level
- 5. > 33.3% of the weight in a meta-analysis came from partially direct studies. Downgraded 1 level
- 6. > 33.3% of the weight in a meta-analysis came from studies at moderate or high risk of bias. Downgraded 1 level

Lennox-Gastaut syndrome

No. of studies	Study design	Sampl e size	Effect size (95% CI)	Absolute risk (control)	Absolute risk (intervent ion)	Risk of bias	Inconsist ency	Indirectn ess	Imprecisi on	Quality
Number of	people ach	nieving 50	% seizure reductio	n: 10 mg/kg/da	ay (RR>1 favo	ours CBD)				
1 (Devinsk y 2018)	Parallel RCT	149	RR 2.46 (1.31, 4.61)	14 per 100	36 per 100 (19, 67)	Not serious	N/A ¹	Serious ²	Not serious	Moderat e
Number of	people ach	nieving 50	% seizure reductio	n: 20 mg/kg/da	ay (RR>1 favo	ours CBD)				
2	Parallel RCTs	323	RR 2.18 (1.51, 3.13)	14 per 100	32 per 100 (22, 45)	Not serious	Not serious	Serious ³	Not serious	Moderat e
Median cha	ange in sei	zure frequ	ency from baseline	e: Total seizure	s 10 mg/kg/d	day (Median per	centage poin	t difference <	0 favours Cl	3D)
1 (Devinsk y 2018)	Parallel RCT	149	Median percentage point difference (IQR) -19.5 (-30.4, -7.5)	-	-	Not serious	N/A ¹	Serious ²	Not serious	Moderat e
Median cha	ange in sei	zure frequ	ency from baseline	e: Total seizure	es 20 mg/kg/d	lay (Median per	centage poin	t difference <	0 favours Cl	3D)
1 (Devinsk y 2018)	Parallel RCT	152	Median percentage point difference (IQR) -18.8 (-31.8, -4.4)	-	-	Not serious	N/A ¹	Serious ²	Not serious	Moderat e

No. of studies	Study design	Sampl e size	Effect size (95% CI)	Absolute risk (control)	Absolute risk (intervent ion)	Risk of bias	Inconsist ency	Indirectn ess	Imprecisi on	Quality
Median ch	ange in sei	zure frequ	ency from baseline	e: Total seizur	es 20 mg/kg/d	day (Median per	centage poin	t difference <	<0 favours Cl	3D)
1 (Thiele 2018)	Parallel RCT	171	Median percentage point difference (IQR) -21.1 (-33.3, -9.4)	-	-	Not serious	N/A ¹	Serious ²	Not serious	Moderat e
Median ch	ange in sei	zure frequ	ency from baseline	e: Drop seizure	es 10 mg/kg/d	day (Median per	centage poin	t difference <	<0 favours Cl	3D)
1 (Devinsk y 2018)	Parallel RCT	149	Median percentage point difference (IQR) -19.2 (-31.2, -7.7)	-	-	Not serious	N/A ¹	Serious ³	Not serious	Moderat e
Median ch	ange in sei	zure frequ	ency from baseline	e: Drop seizure	es 20 mg/kg/d	day (Median diff	erence <0 fav	vours CBD)		
1 (Devinsk y 2018)	Parallel RCT	152	Median percentage point difference (IQR) -21.6 (-34.8, -6.7)	-	-	Not serious	N/A ¹	Serious ²	Not serious	Moderat e
Median ch	ange in sei	zure frequ	ency from baseline	e: Drop seizure	es 20 mg/kg/d	day (Median diff	erence <0 fav	vours CBD)		
1 (Thiele 2018)	Parallel RCT	171	Median percentage point difference (IQR) -17.21	-	-	Not serious	N/A ¹	Serious ²	Not serious	Moderat e

No. of studies	Study design	Sampl e size	Effect size (95% CI) (-30.32, -4.09)	Absolute risk (control)	Absolute risk (intervent ion)	Risk of bias	Inconsist ency	Indirectn ess	Imprecisi on	Quality
All-cause a	adverse eve	ents: 10 m	g/kg/day (RR<1 fa	vours CBD)						
1 (Devinsk y 2018)	Parallel RCT	143	RR 1.15 (0.97, 1.38)	72 per 100	83 per 100 (70, 100)	Not serious	N/A ¹	Serious ²	Serious ⁴	Low
All-cause a	adverse eve	ents: 20 m	g/kg/day (RR<1 fa	vours CBD)						
2	Parallel RCTs	329	RR 1.27 (1.13, 1.42)	71 per 100	90 per 100 (80, 100)	Not serious	Not serious	Serious ³	Not serious	Moderat e
Treatment	-related adv	verse ever	nts: 20 mg/kg/day (RR<1 favours	CBD)					
1 (Thiele 2018)	Parallel RCT	171	RR 1.81 (1.29, 2.54)	34 per 100	62 per 100 (44, 87)	Not serious	N/A ¹	Serious ²	Not serious	Moderat e
Serious ac	lverse even	its: 10 mg/	/kg/day (RR<1 favo	ours CBD)						
1 (Devinsk y 2018)	Parallel RCT	149	RR 1.93 (0.82, 4.57)	9 per 100	18 per 100 (8, 42)	Not serious	N/A ¹	Serious ²	Serious ⁴	Low

No. of studies	Study design	Sampl e size	Effect size (95% CI)	Absolute risk (control)	Absolute risk (intervent ion)	Risk of bias	Inconsist ency	Indirectn ess	Imprecisi on	Quality
Serious ac	lverse ever	its: 20 mg	/kg/day (RR<1 favo	ours CBD)						
2	Parallel RCTs	323	RR 2.91 (1.11, 7.64)	7 per 100	20 per 100 (8, 52)	Not serious	Serious ⁵	Serious ³	Not serious	Low
Withdrawa	lls due to a	dverse eve	ents: 10 mg/kg/day	(RR<1 favour	s CBD)					
1 (Devinsk y 2018)	Parallel RCT	149	RR 1.04 (0.07, 16.34)	1 per 100	1 per 100 (0, 22)	Not serious	N/A ¹	Serious ¹	Serious ⁴	Low
Withdrawa	lls due to a	dverse eve	ents: 20 mg/kg/day	(RR<1 favour	s CBD)					
2	Parallel RCTs	323	RR 8.94 (2.11, 37.93)	1 per 100	11 per 100 (3, 47)	Not serious	Not serious	Serious ³	Not serious	Moderat e

- 1. Inconsistency N/A as only 1 study
- 2. Single study rated as partially direct. Downgraded 1 level
- 3. > 33.3% of the weight in a meta-analysis came from partially direct studies. Downgraded 1 level
- 4. 95% confidence interval crosses line of no effect. Downgraded 1 level
- 5. I² between 33.3% and 66.7%. Downgraded one level

Appendix H - Adverse events

2 Dravet syndrome

Study	Adverse events reported
Devinsky	Adverse events experience by ≥10% of participants (CBD 20 mg/kg/day)
2017	CBD (n=61): Gastrointestinal (Diarrhoea 31%; Vomiting 15%); General (Fatigue 20%; Pyrexia 15%); Upper respiratory tract infection 11%; Decreased appetite 28%; Nervous system (Convulsion 11%; Lethargy 13%; Somnolence* 36%)
	Placebo (n=59): Gastrointestinal (Diarrhoea 10%; Vomiting 5%); General (Fatigue 3%; Pyrexia 8%); Upper respiratory tract infection 8%; Decreased appetite 5%; Nervous system (Convulsion 5%; Lethargy 5%; Somnolence* 10%)
	*Of the patients with somnolence, 82% in CBD group and 83% in placebo group were taking clobazam concomitantly
	Serious adverse events
	CBD: Status epilepticus (5%), Elevated aminotransferase levels (20%)**
	Placebo: Status epilepticus (5%), Elevated aminotransferase levels (2%)**
	** All patients with elevated aminotransferase levels were taking a form of valproate
Devinsky	Adverse events experienced by ≥1 participant
2018	CBD 5 mg/kg/day (n=10): Pyrexia 30%; Somnolence 20%; Sedation 20%; Vomiting 10%; Ataxia 20%; Gastroenteritis viral 10%; Abnormal behaviour 30%; Gastroenteritis 10%; Pharyngitis streptococcal 10%; Psychomotor hyperactivity 10%
	CBD 10 mg/kg/day (n=8): Pyrexia 38%; Somnolence 38%; Decreased appetite 13%; Vomiting 13%; Nasopharyngitis 13%; Convulsion 13%; Pneumonia 13%; Rash 13%
	CBD 20 mg/kg/day (n=9): Decreased appetite 44%; Sedation 22%; Vomiting 11%; Nasopharyngitis 11%; Ataxia 11%; Gastroenteritis viral 11%; Fatigue 11%; Upper abdominal pain 22%; Pneumonia 11%; Rash 11%; Viral infection 11%
	Placebo (n=7): Somnolence 14%; Nasopharyngitis 14%; Gastroenteritis viral 14%; Fatigue 29%; Convulsion 2%; Gastroenteritis 29%; Viral infection 14%; Pharyngitis streptococcal 14%; Psychomotor hyperactivity 14%

3

4 Lennox-Gastaut syndrome

Study	Adverse events reported
Devinsky 2018	Adverse events experienced by ≥10% participants
	CBD 10 mg/kg/day (n=73): Somnolence* 21% (mild 13%; moderate 6%; severe 1%): Decreased appetite 16% (mild 12%; moderate 4%): Diarrhoea 10% (mild 9%;

Study	Adverse events reported
Study	moderate 1%); Upper respiratory tract infection 16% (mild 15%; moderate 1%); Pyrexia 9% (mild 7%; moderate 1%); Vomiting 6% (mild 3%; moderate 3%); Mild nasopharyngitis 4%; Status epilepticus 10% (mild 1%; moderate 6%; severe 3%)
	CBD 20 mg/kg/day (n=76): Somnolence* 30% (mild 22%; moderate 7%; severe 1%); Decreased appetite 26% (mild 18%; moderate 6%; severe 1%); Diarrhoea 15% (mild 12%; moderate 2%); Upper respiratory tract infection 13% (mild 10%; moderate 4%); Pyrexia 10% (mild 10%); Vomiting 10% (mild 10%); Mild nasopharyngitis 11%; Status epilepticus 5% (mild 1%; moderate 4%)
	Placebo (n=76): Somnolence* 5% (mild 4%; moderate 1%); Decreased appetite 8% (mild 7%; moderate 1%); Diarrhoea 8% (mild 8%); Upper respiratory tract infection 14% (mild 14%); Pyrexia 16% (mild 14%); Vomiting 12% (mild 12%); Mild nasopharyngitis 7%; Status epilepticus 4% (mild 3%; moderate 1%)
	*Of the patients with somnolence, 79% in 10 mg/kg/day group, 60% in 20 mg/kg/day group and 25% in placebo group were taking clobazam concomitantly
	Serious treatment-related adverse events (reported for both CBD groups combined):
	Elevated aspartate aminotransferase concentration (1%); Elevated alanine aminotransferase concentration (1%), Elevated γ -glutamyltransferase concentration (1%), Somnolence (1%), Increased seizures during weaning (1%), Nonconvulsive status epilepticus (1%); Lethargy (1%); Constipation (1%), Worsening chronic cholecystitis (1%)
Thiele 2018	Treatment-related adverse events experienced by ≥10% participants (20 mg/kg/day)
	CBD (n=86): Diarrhoea 13% (mild 10%; moderate 2%); Somnolence 14% (mild 6%; moderate 8%); Pyrexia 1% (moderate 1%); Decreased appetite 9% (mild 6%; moderate 2%; severe 1%); Vomiting 7% (mild 3%; moderate 2%; severe 1%)
	Placebo (n=85): Diarrhoea 4% (mild 4%); Somnolence 8% (mild 5%; moderate 4%); Pyrexia 1% (mild 1%); Decreased appetite 1% (moderate 1%); Vomiting 5% (mild 4%; moderate 1%)
	All-cause adverse events experienced by ≥10% participants
	CBD (n=86): Diarrhoea 19% (mild 14%; moderate 3%; severe 1%); Somnolence* 15% (mild 6%; moderate 9%); Pyrexia 13% (mild 8%; moderate 5%); Decreased appetite 13% (mild 8%; moderate 3%; severe 1%); Vomiting 10% (mild 3%; moderate 6%; severe 1%)
	Placebo (n=85): Diarrhoea 8% (mild 7%; moderate 1%); Somnolence* 9% (mild 6%; moderate 4%); Pyrexia 8% (mild 6%; moderate 2%); Decreased appetite 2% (mild 1%; moderate 1%); Vomiting 16% (mild 11%; moderate 6%)
	* Of the patients with somnolence, 69% in the CBD group and 88% in the placebo group were taking clobazam concomitantly
	Serious treatment-related adverse events experienced by >3% patients (only reported for CBD):

Study	Adverse events reported
	Increased alanine aminotransferase concentration (5%); Increased aspartate aminotransferase concentration (5%); Increased γ -glutamyltransferase concentration (3%); Pneumonia (6%); Acute respiratory failure (3%)

Appendix I – Excluded studies

Clinical studies

Study	Reason for exclusion
Cunha, J. M., Carlini, E. A., Pereira, A. E. et al. (1980) Chronic administration of cannabidiol to healthy volunteers and epileptic patients. Pharmacology 21(3): 175-85	Results not presented in an extractable format
Mechoulam, R. and Carlini, E. A. (1978) Toward drugs derived from cannabis. Die Naturwissenschaften 65(4): 174-9	Non-English language article
(2018) Cannabidiol (CBD) treatment effect and adverse events (AES) by time in patients with lennox-gastaut syndrome (LGS): pooled results from 2 trials. Neurology conference70thannualmeetingoftheamericanacademyofneurologyaan2018unitedstates90(15sup plement1)	Conference abstract
Ali, Shayma; Scheffer, Ingrid E.; Sadleir, Lynette G. Efficacy of cannabinoids in paediatric epilepsy. Developmental medicine and child neurology 61(1): 13-18	Narrative review
Cross, J. H., Devinsky, O., Laux, L. et al. (2017) Cannabidiol (CBD) reduces convulsive seizure frequency in dravet syndrome: results of a multi-centre, randomised, double-blind, placebo-controlled trial (GWPCARE1). Epilepsia. Conference: 32nd international epilepsy congress. Spain 58(supplement5): 12	Conference abstract
Devinsky, O., Cross, J. H., Laux, L. et al. (2017) Cannabidiol (CBD) reduces convulsive seizure frequency in Dravet syndrome: results of a multi-center, randomized, double-blind, placebo-controlled trial (GWPCARE1). Neurotherapeutics. Conference: 19th annual meeting of the american society for experimental neurotherapeutics, ASENT 2017. United states 14(3): 824	Conference abstract
Elliott, J., DeJean, D., Clifford, T. et al. (2018) Cannabis-based products for pediatric epilepsy: A systematic review. Epilepsia	Review article. The bibliography was reviewed for possible includes
Gloss, David and Vickrey, Barbara (2014) Cannabinoids for epilepsy. The Cochrane database of systematic reviews: cd009270	Review article. The bibliography was reviewed for possible includes

Study	Reason for exclusion
Gloss, David and Vickrey, Barbara (2012) Cannabinoids for epilepsy. The Cochrane database of systematic reviews: cd009270	Review article. The bibliography was reviewed for possible includes
Halford, J., Marsh, E., Mazurkiewicz-Beldzinska, M. et al. (2018) Long-term Safety and Efficacy of Cannabidiol (CBD) in Patients with Lennox-Gastaut Syndrome (LGS): results from Open-label Extension Trial (GWPCARE5). Neurology. Conference: 70th annual meeting of the american academy of neurology, AAN 2018. United states 90(15supplement1nopagination)	Conference abstract
Joshi, C., Thiele, E., Marsh, E. et al. (2017) Treatment with Cannabidiol (CBD) Significantly Reduces Drop and Total Seizure Frequency in Lennox-Gastaut Syndrome (LGS): results of a Multicenter, Randomized, Double-blind, Placebo Controlled Trial (GWPCARE4). Annals of neurology 82(s21): 293abstractno42	Conference abstract
Koo, Chung Mo and Kang, Hoon-Chul (2017) Could Cannabidiol be a Treatment Option for Intractable Childhood and Adolescent Epilepsy?. Journal of epilepsy research 7(1): 16-20	Review article. The bibliography was reviewed for possible includes
Lattanzi, Simona, Brigo, Francesco, Cagnetti, Claudia et al. (2018) Efficacy and Safety of Adjunctive Cannabidiol in Patients with Lennox-Gastaut Syndrome: A Systematic Review and Meta-Analysis. CNS drugs 32(10): 905-916	No outcomes of interest
Lattanzi, Simona, Brigo, Francesco, Trinka, Eugen et al. (2018) Efficacy and Safety of Cannabidiol in Epilepsy: A Systematic Review and Meta-Analysis. Drugs 78(17): 1791-1804	Review article. The bibliography was reviewed for possible includes
Lippiello, Pellegrino, Balestrini, Simona, Leo, Antonio et al. (2016) From Cannabis to Cannabidiol to Treat Epilepsy, Where Are We?. Current pharmaceutical design 22(42): 6426-6433	Review article. The bibliography was reviewed for possible includes
Mazurkiewicz-Beldzinska, M., Thiele, E. A., Benbadis, S. et al. (2017) Treatment with cannabidiol (CBD) significantly reduces drop seizure frequency in lennox-gastaut syndrome (LGS): results of a multi-centre, randomised, double-blind, placebocontrolled trial (GWPCARE4). Epilepsia. Conference: 32nd international epilepsy congress. Spain 58(supplement5): 55	Conference abstract
Messenheimer, J. A., O'Brien, T., Berkovic, S. et al. (2018) Transdermal cannabidiol (CBD) gel for the treatment of focal epilepsy in adults. Neurology. Conference: 70th annual meeting of the american academy of neurology, AAN 2018. United states 90(24): e2188	Conference poster
Miller, I., Devinsky, O., Nabbout, R. et al. (2018) Maintenance of long-term safety and efficacy of cannabidiol (CBD) treatment in dravet syndrome (DS): results of the open-label extension (OLE)	Conference abstract

Study	Reason for exclusion
trial (GWPCARE5). Neurology. Conference: 70th annual meeting of the american academy of neurology, AAN 2018. United states 90(15supplement1nopagination)	
Moore, Y. and Robinson, R. (2018) Cannabidiol reduced frequency of convulsive seizures in drug resistant Dravet syndrome. Archives of Disease in Childhood: Education and Practice Edition 103(5): 278-279	Letter (non-peer-reviewed information)
Neale, Michelle (2017) Efficacy and safety of cannabis for treating children with refractory epilepsy. Nursing children and young people 29(7): 32-37	Review article. The bibliography was reviewed for possible includes
Nickels, K. (2017) Cannabidiol in patients with intractable epilepsy due to TSC: A possible medication but not a miracle. Epilepsy Currents 17(2): 91-92	Letter (non-peer-reviewed information)
Pamplona, Fabricio A.; da Silva, Lorenzo Rolim; Coan, Ana Carolina (2018) Potential Clinical Benefits of CBD-Rich Cannabis Extracts Over Purified CBD in Treatment-Resistant Epilepsy: Observational Data Meta-analysis. Frontiers in neurology 9: 759	Review article. The bibliography was reviewed for possible includes
Patel, A., Devinsky, O., Cross, J. H. et al. (2017) Cannabidiol (CBD) significantly reduces drop seizure frequency in Lennox-Gastaut syndrome (LGS): results of a dose-ranging, multi-center, randomized, double-blind, placebo-controlled trial (GWPCARE3). Neurology. Conference: 69th american academy of neurology annual meeting, AAN 2017. United states 89(8): e100	Conference poster
Reithmeier, Darren, Tang-Wai, Richard, Seifert, Blair et al. (2018) The protocol for the Cannabidiol in children with refractory epileptic encephalopathy (CARE-E) study: a phase 1 dosage escalation study. BMC Pediatrics 18(1): 221	Observational study. No control group
Ridler, C. (2017) Epilepsy: Cannabidiol reduces seizure frequency in Dravet syndrome. Nature Reviews Neurology 13(7): 383	Letter (non-peer-reviewed information)
Schoedel, K., Etges, T., Levy-Cooperman, N. et al. (2018) A randomized, double-blind, placebo-controlled, crossover study to evaluate the abuse potential of purified cannabidiol (CBD) in subjects with a history of recreational polydrug use. Neurology. Conference: 70th annual meeting of the American academy of neurology, AAN 2018. United states 90(15supplement1nopagination)	Conference abstract
Stockings, Emily, Zagic, Dino, Campbell, Gabrielle et al. (2018) Evidence for cannabis and cannabinoids for epilepsy: a systematic review of controlled and observational evidence. Journal of neurology, neurosurgery, and psychiatry 89(7): 741-753	Review article. The bibliography was reviewed for possible includes

Study	Reason for exclusion
Thiele, E. A., Mazurkiewicz-Beldzinska, M., Benbadis, S. et al. (2017) Treatment with cannabidiol (CBD) significantly reduces drop seizure frequency in Lennox Gastaut Syndrome (LGS): results of a multi - Center, randomized, double-blind, Placebo-controlled trial (GWPCARE4). Neurotherapeutics. Conference: 19th annual meeting of the american society for experimental neurotherapeutics, ASENT 2017. United states 14(3): 824-825	Conference abstract
Wong, Shane Shucheng and Wilens, Timothy E. (2017) Medical Cannabinoids in Children and Adolescents: A Systematic Review. Pediatrics 140(5)	Review article. The bibliography was reviewed for possible includes
Wright, S., Devinsky, O., Thiele, E. A. et al. (2017) Cannabidiol (CBD) in Dravet syndrome: a randomised, dose-ranging pharmacokinetics and safety trial (GWPCARE1). Epilepsia. Conference: 32nd international epilepsy congress. Spain 58(supplement5): 56	Conference abstract
Yap, Megan, Easterbrook, Laura, Connors, Jan et al. (2015) Use of cannabis in severe childhood epilepsy and child protection considerations. Journal of paediatrics and child health 51(5): 491-496	Review article. The bibliography was reviewed for possible includes
Zuberi, S., Devinsky, O., Patel, A. et al. (2017) Cannabidiol (CBD) significantly reduces drop and total seizure frequency in Lennox-Gastaut syndrome (LGS): results of a dose-ranging, multicentre, randomised, double-blind, placebo-controlled trial (GWPCARE3). Epilepsia. Conference: 32nd international epilepsy congress. Spain 58(supplement5): S13-S14	Conference abstract

Economic studies

Appendix J – Research recommendations

- 2 What is the clinical and cost effectiveness of CBD in epileptic disorders in children, young
- 3 people and adults?4 RCTs were identified for the use of CBD for severe treatment-resistant
- 4 epilepsy. These studies showed some effectiveness in relation to Lennox-Gastaut and
- 5 Dravet syndromes but there is currently no RCT evidence for the effectiveness and safety of
- 6 CBD for other epilepsy syndromes.
- 7 Further research is needed using a robust study design such as a parallel RCT to explore the
- 8 clinical and cost effectiveness of CBD treatment for people with severe treatment-resistant
- 9 epilepsy. Studies should be UK based and consider the effects on both adults and children.
- 10 Research in this area is essential to determine whether recommendations for the use of
- cannabis-based medicinal products can be made in the future to help improve patient
- 12 outcomes.

13

PICO

Population: Adults and children with genetic (idiopathic) generalised epilepsies, genetic epilepsies, structural epilepsies, metabolic epilepsies and developmental and epileptic encephalopathies

Specific subgroups:

- 1. Pregnant women and women who are breastfeeding
- 2. People with existing substance abuse
- 3. People with hepatic and renal failure

Interventions:

Cannabis based product, containing CBD only, defined as:

- 1. A cannabis-based product for medicinal use that is a preparation or other product, other than one to which paragraph 5 of part 1 of schedule 4 applies, which:
 - 1. is or contains cannabis, cannabis resin, cannabinol or a cannabinol derivative (not being dronabinol or its stereoisomers)
 - 2. is produced for medicinal use in humans; and
 - 3. is a medicinal product, or
 - 4. a substance or preparation for use as an ingredient of, or in the production of an ingredient of, a medicinal product (MDR 2018 regulations)
- 4. Plant-derived cannabinoids such as pure cannabidiol

Comparator: Placebo

Outcomes:

- 1. Proportion of patients achieving seizure freedom (50% or greater reduction)
- 2. Reduction of seizures from baseline
- 3. Quality of life scores
- 4. Serious adverse events
- 5. Adverse events including but not limited to: sleep problems, fatigue, road traffic accidents, psychological distress, dizziness,

	headache, confusion state, paranoia, psychosis, substance dependence, diarrhoea at the start of treatment 6. Withdrawals due to adverse events 7. Complications due to adverse events 8. Change in cognition 9. Substance abuse due to the use of cannabis-based medicinal product. 10. Misuse/diversion 11. Hepatic and renal failure	
Current evidence base	4 RCTS and 11 observational studies	
Study design	Randomised controlled trial	
Other comments	Study should be adequately powered and include an adequate follow-up period.	

- 2. Does the addition of THC to CBD have an effect on
- 2 seizure frequency, brain structure and neurophysiological
- 3 performance when compared with both CBD alone and
- 4 placebo in epileptic disorders in children, young people
- 5 and adults?
- 4 RCTs were identified for the use of CBD for severe treatment-resistant epilepsy. These
- 7 studies evaluated the use of CBD but none included the addition of THC. There is currently
- 8 no RCT evidence for the effectiveness and safety of using THC added to CBD for people
- 9 with severe treatment-resistant epilepsy.
- 10 Further research is needed using a robust study design such as a parallel RCT to establish
- 11 whether THC added to CBD can have benefits for the treatment of people with severe
- 12 treatment-resistant epilepsy compared to the use of CBD alone. Studies should be UK based
- and consider the effects on both adults and children. Research in this area is essential to
- 14 determine whether recommendations for the use of cannabis-based medicinal products can
- 15 be made in the future to help improve patient outcomes.

PICO

Population: Adults and children with genetic (idiopathic) generalised epilepsies, genetic epilepsies, structural epilepsies, metabolic epilepsies and developmental and epileptic encephalopathies Specific subgroups:

- 1. Pregnant women and women who are breastfeeding
- 2. People with existing substance abuse
- 3. People with hepatic and renal failure

Interventions:

Cannabis based product, including both THC and CBD, defined as:

- 1. A cannabis-based product for medicinal use that is a preparation or other product, other than one to which paragraph 5 of part 1 of schedule 4 applies, which:
 - is or contains cannabis, cannabis resin, cannabinol or a cannabinol derivative (not being dronabinol or its stereoisomers)
 - 2. is produced for medicinal use in humans; and
 - 3. is a medicinal product, or
 - a substance or preparation for use as an ingredient of, or in the production of an ingredient of, a medicinal product (MDR 2018 regulations)
- 2. Plant-derived cannabinoids such as pure cannabidiol

Comparator:

- 1. Placebo
- 2. CBD

Outcomes:

	 Proportion of patients achieving seizure freedom (50% or greater reduction) 	
	2. Reduction of seizures from baseline	
	3. Quality of life scores	
	4. Serious adverse events	
	 Adverse events including but not limited to: sleep problems, fatigue, road traffic accidents, psychological distress, dizziness, headache, confusion state, paranoia, psychosis, substance dependence, diarrhoea at the start of treatment 	
	6. Withdrawals due to adverse events	
	7. Complications due to adverse events	
	8. Change in cognition	
	Substance abuse due to the use of cannabis-based medicinal product.	
	10. Misuse/diversion	
	11. Hepatic and renal failure	
Current evidence base	4 RCTS and 11 observational studies	
Study design	Randomised controlled trial	
Other comments	Study should be adequately powered and include an adequate follow-up period	

1 Appendix K – Single-arm observational studies

2 Constituents and doses for single-arm observational studies

3 Cannabis-based medicinal products for Dravet syndrome

	Intervention	Maintenance dose
McCoy 2018	Oil-based cannabidiol extract (CBD:THC ratio 50:1)	Maximum 16 mg/kg/day CBD

5 Cannabis-based medicinal products for intractable epilepsy

	Intervention	Maintenance dose
Devinsky 2016	99% pure oil-based cannabidiol extract (Epidiolex)	Maximum 25 mg/kg/day
Rosenberg 2017	99% pure oil-based cannabidiol extract (Epidiolex)	Maximum 50 mg/kg/day
Sands 2019	99% pure oil-based cannabidiol extract (Epidiolex)	Target 25 mg/kg/day
Szaflarski 2018	99% pure oil-based cannabidiol extract (Epidiolex)	Maximum 50 mg/kg/day
Tzadok 2016	CBD-enriched cannabis oil (CBD:THC ratio 20:1)	Range 1-20 mg/kg/day
Neubauer 2018	98% pure oil-based cannabidiol	Maximum 16 mg/kg/day

Hausman-Kedem 2018	CBD-enriched cannabis oil (CBD:THC ratio 20:1) (Cheesepie and Avidekel)	Maximum 50 mg/kg/day
Chen 2018	99% pure oil-based cannabidiol extract (Epidiolex)	Target 25 mg/kg/day

2 Cannabis-based medicinal products for febrile infection-related epilepsy syndrome

	Intervention	Maintenance dose
Gofshteyn 2017	99% pure oil-based cannabidiol extract (Epidiolex)	Maximum 25 mg/kg/day

3

4 Cannabis-based medicinal products for drug-resistant epilepsy in tuberous sclerosis complex

	Intervention	Maintenance dose
Hess 2016	99% pure oil-based cannabidiol extract (Epidiolex)	Maximum 25 mg/kg/day (for some who tolerated CBD, maximum was increased to 50 mg/kg/day)

6

7 Cannabis-based medicinal products for Dravet syndrome

8 Number of people achieving 50% seizure reduction (all seizure types)

5 months follow	n v-up	% responders	Quality	Indirectness
McCoy 2018	20	63%	Very low	Partially indirect

All-cause adverse events

	n	% with adverse	Quality	Indirectness	
		events			
5 months follow-up					
McCoy 2018	20	95%	Very low	Partially indirect	

2

3 Withdrawals due to adverse events

	n	% withdrawals	Quality	Indirectness	
5 months follow-up					
McCoy 2018	20	0%	Very low	Partially indirect	

4

5

Improvements in quality of life from baseline (QOLCE score)

	n	Change in quality of life – mean (SD)	Quality	Indirectness
5 months follow	w-up			
McCoy 2018	20	6.4	Very low	Partially indirect

6

7 Cannabis-based medicinal products for intractable epilepsy

8 Number of people achieving 50% seizure reduction (all seizure types)

	n	% responders	Quality	Indirectness
3 months follow-up)			
Devinsky 2016	162	37%	Very low	Partially indirect
Rosenberg 2017	48	42%	Very low	Partially indirect
Sands 2019	26	38%	Very low	Partially indirect

0 6 1:0040	0	01.11.1	., .	
Szaflarski 2018	Children: 70	Children: 61%	Very low	Partially indirect
	Adults: 62	Adults: 49%		
6 months follow-up) 			
Sands 2019	26	57%	Very low	Partially indirect
9-12 months follo	pw-up		1	1
Sands 2019 (9 months)	26	42%	Very low	Partially indirect
Tzadok 2016	74	51%	Very low	Partially
(3-12 months: median 10 months)				indirect
Szaflarski 2018	Children: 70	Children: 63%	Very low	Partially
(11 months)	Adults: 62	Adults: 65%		indirect
Sands 2019 (12 months)	26	38%	Very low	Partially indirect
12-18 months follow	w-up			
Neubauer 2018	66	49%	Very low	Partially
(6-29 months: median 14 months)				indirect
Sands 2019 (18 months)	26	42%	Very low	Partially indirect
Hausman- Kedem 2018	57	46%	Very low	Partially indirect
(3-33 months: median 18 months)				
24 months follow	<u>/</u> -up			
Sands 2019	26	35%	Very low	Partially indirect
36 months follow-u	ір			

3

Sands 2019 26 27% Very low Partially indirect

2 Number of people achieving 50% seizure reduction (by seizure type)

	n	% responders	Quality	Indirectness	
3 months follow-up					
Motor seizures					
Devinsky 2016	162	39%	Very low	Partially indirect	
Atonic seizures					
Devinsky 2016	32	56%	Very low	Partially indirect	
Tonic seizures					
Devinsky 2016	65	40%	Very low	Partially indirect	
Tonic-clonic seizures					
Devinsky 2016	89	34%	Very low	Partially indirect	

4 All-cause adverse events

	n	% with adverse events	Quality	Indirectness
3 months follow-up				
Chen 2018	40	98%	Very low	Partially indirect
Devinsky 2016	162	79%	Very low	Partially indirect
Hausman-Kedem 2018	57	46%	Very low	Partially indirect
Sands 2019	26	81%	Very low	Partially indirect

10 months follow-up				
Tzadok 2016 (3-12 months: median 10 months)	74	46%	Very low	Partially indirect
14 months follow-	up			
Neubauer 2018 (6-29 months: median 14 months)	66	8%	Very low	Partially indirect

2 All-cause serious adverse events

	n	% with serious adverse events	% with serious treatment-related adverse events	Quality	Indirectness		
3 months follow	3 months follow-up						
Chen 2018	40	38%	15%	Very low	Partially indirect		
Devinsky 2016	162	30%	12%	Very low	Partially indirect		

3

4 Withdrawals due to adverse events

	n	% withdrawals due to adverse events	Quality	Indirectness
3 months follow-up				
Chen 2018	40	10%	Very low	Partially indirect
Devinsky 2016	162	3%	Very low	Partially indirect
Hausman-Kedem 2018	57	18%	Very low	Partially indirect

Sands 2019	26	8%	Very low	Partially indirect
Szaflarski 2018	Children: 70 Adults: 62	Children: 3% Adults 3%	Very low	Partially indirect
10 months follow-	-up			
Tzadok 2016 (3-12 months: median 10 months)	74	7%	Very low	Partially indirect

2 Improvements in quality of life from baseline (QOLCE score)

	n	Change in quality of life – mean (SD)	Quality	Indirectness
3 months follow-up)			
Rosenberg 2017	48	8.1 (9.9)	Very low	Partially indirect

3

4 Improvements in cognition from baseline

improvomente in c	nprovements in cognition from baseine						
	n	% people with improvements in quality of life from baseline	Quality	Indirectness			
14 months follo	14 months follow-up						
Neubauer 2018 (6-29 months: median 14 months)	66	5%	Very low	Partially indirect			

1 Cannabis-based medicinal products for febrile infection-related epilepsy syndrome

2 Reduction in seizures from baseline (all seizure types)

	n	% reduction in seizures	Quality	Indirectness
1 month follow-up				
Gofshteyn 2017	6	90.9% (±18.9)	Very low	Partially indirect
11 months follow-up				
Gofshteyn 2017	6	65.3% (±29.3)	Very low	Partially indirect

3

4 Reduction in seizures from baseline (by seizure type)

	n	% reduction in seizures	Quality	Indirectness			
Non convulsive: 1 m	Non convulsive: 1 month follow-up						
Gofshteyn 2017	6	99.6% (±0.5)	Very low	Partially indirect			
Convulsive: 1 month	ı follow-	·up					
Gofshteyn 2017	6	75.0% (±35.4)	Very low	Partially indirect			
Focal motor: 1 mont	h follow	-up					
Gofshteyn 2017	6	99.6% (±0.5)	Very low	Partially indirect			
Focal motor: 11 mor	nths follo	ow-up					
Gofshteyn 2017	6	62.3% (±44.7)	Very low	Partially indirect			
Focal with impaired consciousness, dyscognitive: 1 month follow-up							
Gofshteyn 2017	6	99.6% (±0.5)	Very low	Partially indirect			
Focal with impaired consciousness, dyscognitive: 11 months follow-up							

Gofshteyn 2017	6	62.4% (±44.9)	Very low	Partially
				indirect

- 1 Cannabis-based medicinal products for drug-resistant epilepsy in tuberous sclerosis
- 2 complex

3 Number of people achieving 50% seizure reduction (all seizure types)

3 months follow-	n	% responders	Quality	Indirectness
Hess 2016	18	50%	Very low	Partially indirect

5 Number of people achieving 50% seizure reduction (by seizure type)

	n	% responders	Quality	Indirectness		
3 months follo	3 months follow-up					
Atonic seizure	s					
Hess 2016	4	75%	Very low	Partially indirect		
Tonic seizures	;					
Hess 2016	7	46%	Very low	Partially indirect		
Tonic-clonic s	eizures					
Hess 2016	6	67%	Very low	Partially indirect		
Epileptic spas	ms					
Hess 2016	4	75%	Very low	Partially indirect		
Complex partial seizures						
Hess 2016	13	54%	Very low	Partially indirect		

1 Treatment-related adverse events

	n	% with treatment-related adverse events	Quality	Indirectness
3 months follow	v-up			
Hess 2016	18	67%	Very low	Partially indirect

2

3 Withdrawals due to adverse events

	n % withdrawals due to adverse events		Quality	Indirectness
3 months fo	ollow-u	p		
Hess 2016	18	11%	Very low	Partially indirect

4

5 Improvements in cognition from baseline

	n	% people with improvements in quality of life from baseline	Quality	Indirectness
3 months fo	ollow-u	p		
Hess 2016	14	86%	Very low	Partially indirect

6 Narrative outcomes – dose, patient monitoring and stopping criteria

7 Cannabis-based medicinal products for Dravet syndrome

8 Dose

- 9 One study used a maximum CBD dose of 16 mg/kg/day, with patients ending on a final dose
- ranging between 7 and 16 mg/kg/day. There was an 8 week titration phase beginning with a
- dose of 2 mg/kg/day taken twice daily. This was increased by 2 mg/kg/day every week until
- the maximum dose was reached. No information was provided on when the 2 doses were
- 13 taken during the day.

14 Patient monitoring

- 15 Adverse events were monitored, and the dose was no longer increased if there was evidence
- of excessive somnolence, anorexia, diarrhoea and weight loss. No information was provided
- on the timing of monitoring visits.

1 Stopping criteria

2 No information was provided for stopping criteria.

3

4

Cannabis-based medicinal products for intractable epilepsy

5 Dose

- 6 Seven studies used a variety of doses, ranging from 16 50 mg/kg/day. Although 2 studies
- 7 reported a maximum dose of 50 mg/kg/day, 1 study reported that no patients exceeded 30
- 8 mg/kg/day. The other study, which included both children and adults, reported an average
- 9 dose of 17.5 mg/kg/day at 12 weeks for children and 20.2 mg/kg/day for adults. No studies
- 10 reported the length of titration phases but most reported that the initial dose was increased
- 11 each week until either the maximum dose or tolerance was reached. No studies provided
- information on the timing of doses. One study reported that if at least 50% seizure reduction
- had been achieved by after 6 months then they attempted to reduce the doses of other
- 14 AEDs.

15 **Patient monitoring**

- 16 Four studies reported the timing of clinic follow-up visits which ranged from every 2 weeks to
- 17 2 within the first 6 months of beginning treatment. Some had different follow-up times for
- different outcomes, with 1 reporting that adverse events were assessed every 2 weeks whilst
- 19 reviews of seizure diaries, use of rescue medication and laboratory tests took place every 4
- weeks. Most studies reviewed seizure frequency and adverse events. Other common
- 21 assessments included blood count and liver function tests. One study reported that doses
- 22 could be decreased between clinic visits over the phone if there was evidence of worsening
- 23 seizures or side-effects. However, increases in dose could only be made in person at a clinic
- 24 visit.

Stopping criteria

- 26 Four studies reported stopping criteria, 3 of which were related to adverse events. Adverse
- events that resulted in stopping treatment included allergy, somnolence, worsening seizures,
- 28 gastrointestinal intolerance, severe weight loss and hyperammonaemia. One study stopped
- 29 treatment if they thought that patients or carers were inadequately reporting seizures.

30

25

31 Cannabis-based medicinal products for febrile infection-related epilepsy syndrome

32 Dose

- One study used a maximum dose of 25 mg/kg/day, with patients taking a range of doses
- from 15 25 mg/kg/day. The study states that the initial dose was slowly titrated to the
- 35 maximum dose, but no information was provided on the length of the titration phase or how
- 36 the dose was titrated.

37 Patient monitoring

- 1 Monitoring included a review of seizure frequency and adverse events. Prolonged video EEG
- 2 and clinical assessments were also used to measure a person's response to treatment. No
- 3 information was provided on the timing of clinic visits.

4 Stopping criteria

- 5 Limited information was provided for stopping criteria although up-titration of the dose was
- 6 stopped for 1 patient who had a significant reduction in seizures, reporting less than one per
- 7 week.

8

- 9 Cannabis-based medicinal products for drug-resistant epilepsy in tuberous sclerosis
- 10 complex
- 11 Dose
- One study used an initial maximum dose of 25 mg/kg/day although people who continued to
- have seizures and tolerated CBD were permitted to continue increasing the dose to a
- maximum of 50 mg/kg/day. During the titration phase the initial dose was increased by 5
- mg/kg once a week but no information was provided on the length of the titration phase.
- 16 During the first 3 months of treatment other concomitant AEDs, with the exception of
- 17 clobazam, were kept stable. After this the doses of CBD and other AEDs could be changed
- 18 monthly to optimise seizure control.

19 **Patient monitoring**

- 20 Monitoring included a review of frequency and type of seizures as reported by patients or
- 21 carers, adverse events, concomitant AEDs, changes in cognition and behaviour and
- 22 epilepsy-related hospital admissions. Medication was reviewed if people experienced an
- 23 increase in seizure frequency. For most patients who experienced an increase in seizure
- 24 frequency this was only during the first 6 months. Doses of CBD and AEDs were reduced at
- 25 9 months which resulted in a reduction in seizure frequency. If patients who were taking
- 26 clobazam experienced either adverse events or elevated plasma levels of clobazam and N-
- 27 desmethylclobazam then the dose of clobazam was reduced. No information was provided
- 28 on the timing of clinic visits.

29 Stopping criteria

30 No information was provided for stopping criteria.

1 Appendix L - Included studies

2 Parallel RCTs

Study

Devinsky O, Marsh E, Friedman D et al. (2016) Cannabidiol in patients with treatment-resistant epilepsy: an open-label interventional trial. The Lancet. Neurology 15(3): 270-278

Devinsky, Orrin, Cross, J. Helen, Laux, Linda et al. (2017) Trial of Cannabidiol for Drug-Resistant Seizures in the Dravet Syndrome. The New England journal of medicine 376(21): 2011-2020

Devinsky, Orrin, Patel, Anup D., Cross, J. Helen et al. (2018) Effect of Cannabidiol on Drop Seizures in the Lennox-Gastaut Syndrome. The New England journal of medicine 378(20): 1888-1897

Thiele, Elizabeth A., Marsh, Eric D., French, Jacqueline A. et al. (2018) Cannabidiol in patients with seizures associated with Lennox-Gastaut syndrome (GWPCARE4): a randomised, double-blind, placebo-controlled phase 3 trial. Lancet (London, England) 391(10125): 1085-1096

3

4 Single-arm observational studies

Study

Chen, Kerrie-Anne, Farrar, Michelle, Cardamone, Michael et al. (2018) Cannabidiol for treating drug-resistant epilepsy in children: the New South Wales experience. The Medical journal of Australia 209(5): 217-221

Devinsky O, Marsh E, Friedman D et al. (2016) Cannabidiol in patients with treatment-resistant epilepsy: an open-label interventional trial. The Lancet. Neurology 15(3): 270-278

Gofshteyn, Jacqueline S., Wilfong, Angus, Devinsky, Orrin et al. (2017) Cannabidiol as a Potential Treatment for Febrile Infection-Related Epilepsy Syndrome (FIRES) in the Acute and Chronic Phases. Journal of child neurology 32(1): 35-40

Hausman-Kedem, Moran; Menascu, Shay; Kramer, Uri (2018) Efficacy of CBD-enriched medical cannabis for treatment of refractory epilepsy in children and adolescents - An observational, longitudinal study. Brain & development 40(7): 544-551

Hess, Evan J., Moody, Kirsten A., Geffrey, Alexandra L. et al. (2016) Cannabidiol as a new treatment for drug-resistant epilepsy in tuberous sclerosis complex. Epilepsia 57(10): 1617-1624

McCoy, Blathnaid, Wang, Laura, Zak, Maria et al. (2018) A prospective open-label trial of a CBD/THC cannabis oil in dravet syndrome. Annals of clinical and translational neurology 5(9): 1077-1088

Neubauer, D.; Perkovic Benedik, M.; Osredkar, D. (2018) Cannabidiol for treatment of refractory childhood epilepsies: Experience from a single tertiary epilepsy center in Slovenia. Epilepsy and Behavior 81: 79-85

Rosenberg, Evan C., Louik, Jay, Conway, Erin et al. (2017) Quality of Life in Childhood Epilepsy in pediatric patients enrolled in a prospective, open-label clinical study with cannabidiol. Epilepsia 58(8): e96-e100

Study

Sands, Tristan T., Rahdari, Shahryar, Oldham, Michael S. et al. (2018) Long-Term Safety, Tolerability, and Efficacy of Cannabidiol in Children with Refractory Epilepsy: Results from an Expanded Access Program in the US. CNS drugs

Szaflarski, J. P., Bebin, E. M., Cutter, G. et al. (2018) Cannabidiol improves frequency and severity of seizures and reduces adverse events in an open-label add-on prospective study. Epilepsy and Behavior 87: 131-136

Tzadok, Michal, Uliel-Siboni, Shimrit, Linder, Ilan et al. (2016) CBD-enriched medical cannabis for intractable pediatric epilepsy: The current Israeli experience. Seizure 35: 41-4