National Institute for Health and Care Excellence

Guideline version (Draft)

Indoor air quality at home

[3.3] Evidence review for ventilation design and use

NICE guideline <number> Evidence review June 2019

Draft for Consultation

These evidence reviews were developed by Public Health Internal Guideline Development team



Disclaimer

The recommendations in this guideline represent the view of NICE, arrived at after careful consideration of the evidence available. When exercising their judgement, professionals are expected to take this guideline fully into account, alongside the individual needs, preferences and values of their patients or service users. The recommendations in this guideline are not mandatory and the guideline does not override the responsibility of healthcare professionals to make decisions appropriate to the circumstances of the individual patient, in consultation with the patient and/or their carer or guardian.

Local commissioners and/or providers have a responsibility to enable the guideline to be applied when individual health professionals and their patients or service users wish to use it. They should do so in the context of local and national priorities for funding and developing services, and in light of their duties to have due regard to the need to eliminate unlawful discrimination, to advance equality of opportunity and to reduce health inequalities. Nothing in this guideline should be interpreted in a way that would be inconsistent with compliance with those duties.

NICE guidelines cover health and care in England. Decisions on how they apply in other UK countries are made by ministers in the <u>Welsh Government</u>, <u>Scottish Government</u>, and <u>Northern Ireland Executive</u>. All NICE guidance is subject to regular review and may be updated or withdrawn.

Copyright

© NICE 2019. All rights reserved. Subject to Notice of rights.

ISBN:

Contents

	use of ventilation to prevent or reduce the health impacts of poor air quality at home	6
Review of	question	6
Int	roduction	6
PI	CO table	6
Me	ethods and process	7
Pu	iblic health evidence	7
Su	Immary of public health studies included in the evidence review	9
Ec	onomic evidence	12
Ec	onomic model	12
Ev	ridence statements	12
Re	ecommendations	13
Ra	ationale and impact	13
Th	e committee's discussion of the evidence	13
Appendices	5	16
Appendix A	: Review protocols	16
Re	eview protocol for design and use of ventilation	16
Appendix B	: Literature search strategies	20
Appendix C	: Public health evidence study selection	21
Appendix D	: Public health evidence tables	22
D.1 Modellin	ng studies	22
D.2 Random	nised control trials	27
Appendix E	: Forest plots	35
E.1 Asthma	, respiratory health, and atopic disease (rhinitis)*	35
E.2 Health r	elated quality of life (asthma related)	36
Appendix F:	GRADE profiles	37
Appendix G	: Health economic evidence study selection	39
Appendix H	: Health economic evidence tables	40
Appendix I:	Health economic evidence profiles	41
Appendix J:	Health economic analysis	42
Appendix K	: Excluded studies	43
K.1 Public h	nealth studies	43
K.2 Econom	nic studies	43
Appendix L:	Research recommendations	44
	Air exchange rate and the quality of indoor a	
Appendix M	Expert testimony	44

Design and use of ventilation to prevent or reduce the health impacts of poor indoor air quality at home

4 Review question

- 5 How can ventilation in homes be designed or used to prevent or reduce the health
- 6 impacts of poor indoor air quality whilst maintaining adequate energy and thermal
- 7 performance?

8 Introduction

- 9 People spend up to 90% of their lives indoors and 60% of that time at home.
- 10 Exposure to indoor air pollutants including nitrogen dioxide (NO2), carbon monoxide
- 11 (CO), particulate matter (PM), biological agents and volatile organic compounds
- 12 (VOCs) is widespread. These pollutants are associated with respiratory and other
- 13 diseases and premature death.
- 14 There are competing needs for increased ventilation, adequate heating, sufficient
- 15 indoor environmental quality and the drive for energy efficiency. This review aims to
- 16 provide evidence on how these competing needs can be addressed.

17 PICO table

18 **Table 1: Population, intervention, comparator, outcomes table**

Field	Content
Population	People in all dwellings
Interventions	 Strategies including any (or combinations) of the following Mechanical ventilation Passive ventilation Heating draught proofing
Comparator(s)/control	Another strategy or do nothing
Outcomes	 Respiratory health effects Changes in pulmonary function measured as a reduction in e.g. FEV1, PEF Respiratory symptoms for example cough, wheeze, phlegm, sore throat, nasal congestion, runny nose, sneezing Respiratory infection for example Pneumonia, alveolitis, bronchitis COPD Asthma Allergic diseases for example Allergic asthma Allergic rhinoconjuctivitis Allergic rhinitis Allergic rhinitis

Field	Content
	 Low birthweight, perinatal mortality (still births and deaths in the first week of life)
	Cardiovascular health effects. For example
	 Ischaemic heart disease, stroke
	Quality adjusted life years (QALYs)

1 Methods and process

- 2 This evidence review was developed using the methods and process described in
- 3 Developing NICE guidelines: the manual. Methods specific to this review question
- 4 are described in the review protocol in Appendix A:
- 5 Respiratory conditions were reported differently within and across studies. Due to the 6 myriad of respiratory conditions reported, the committee agreed that:
- Where 2 or more respiratory conditions are reported, to use the most sensitive outcome. For example, using Forced expiratory volume 1 second (FEV1) over peak expiratory flow (PEF) or

Where 2 or more respiratory conditions are reported, to use the one reported as
 the primary outcome for which the trial was powered. For example, reporting
 wheeze powered for study over cough.

Declarations of interest were recorded according to NICE's 2018 conflicts of interestpolicy.

15 **Public health evidence**

- 16 8,122 references were identified from literature searches outlined in Appendix B. An
- 17 additional 5 references were identified from other sources. 12 papers were ordered
- and retrieved in full-text. 2 modelling studies, covered in 4 articles, and 2 RCTs
- 19 covered in 3 articles, met the inclusion criteria outlined in the review protocol.

20 Included studies

We included 2 modelling studies (Asikainen 2016, Hamilton 2015) and 2 randomised controlled trials (RCTs) (Lajoie 2015, Woodfine 2011) in this review. We identified the modelling studies (Asikainen 2016, Hamilton 2015) and 1 RCT (Woodfine 2011) from the search strategy screening. We identified the other RCT (Lajoie 2015) from research question (RQ) 3.1.

The 2 modelling studies estimate the health impact of home ventilation. One model has a European-wide perspective providing country specific results. The other model is specific to the English housing stock. Both models focus on retrofits rather than new builds. Each model compares three real world scenarios, though the modelling approaches differ in structure, input variables, and model assumptions. For example, one model considered heat loss while the other considered indoor-outdoor air mass balance exchange (the transfer and transformation of pollutant in the environment).

The 2 RCTs contribute information of the effectiveness of ventilation strategies on improving health outcomes. The studies include children with asthma, a population at risk of health impact from poor indoor air quality. One study was conducted in Canada while the other was conducted in the UK. The authors reported on different health outcomes including asthma, respiratory health, atopic disease, and quality of life. 1 See Appendix D: for more details of the included studies.

2 Excluded studies

- We excluded 5 studies from this review (See Appendix K: for full list of studies excluded with the reasons for exclusion) 3
- 4

5

1 Summary of public health studies included in the evidence review

Using a health impact analysis with a 50-year horizon span, Hamilton et al. 2015 2

3 assessed the potential public health impacts of retrofitting current English housing

4 stock to provide improvements in energy efficiency (through loft insulation, cavity wall

5 insulation, solid wall insulation, double glazing installation, condensation boiler

6 installation, gas central heating installation and draught proofing) with three different

policies applied to alterations in ventilation. The three ventilation policies considered 7

- 8 were 1) wide scale regulated improvements with installation/refurbishment of
- 9 extractor fans and trickle vents ('regulated') 2) improvements with

installation/refurbishment of extractor fans and trickle vents changes but only in 10

11 homes where installers felt there was a problem with damp or mould and ('installer 12 discretion') 3) repair only of existing ventilation ('no added ventilation').

13 The authors used a validated multi-zone airflow and pollutant transport simulation

14 tool (CONTAMv2.4c). They modelled 5 indoor air pollutants: PM2.5 from internal

15 sources, PM2.5 from external sources, radon, second-hand tobacco smoke (STS),

16 and mould (as a precursor for mould). The model predicted the concentration of the

17 pollutants every 15 minutes over 1 year.

18 The authors modelled mortality and morbidity for excess winter cardiovascular events 19 (for temperature), CVA and MI (for second hand smoke), cardiopulmonary events

20 and lung cancer (for PM2.5) and lung cancer (for radon). Additionally, they modelled 21 morbidity for mental health (for temperature) and asthma admissions, primary care 22 consultations and symptoms (for mould).

23 The exposure-response relationships were from published literature.

They used Life Table methods for modelling mortality, WHO Global Burden of 24 25 Disease data to assess morbidity for the same diseases (by application of age-26 specific and cause specific ratios of years of healthy life lost to the overall years of 27 life lost to the disease) and estimated morbidity impacts from published estimates of 28 disease prevalence.

29 Additionally, the authors applied a number of assumptions regarding life tables, 30 mortality and morbidity impact. These included that mortality rates vary only with age 31 and sex; baseline prevalence is not dependent on age- or sex; baseline population 32 disease prevalence is assumed to represent an individual's probability of having the 33 disease; and a fixed ratio exists between mortality and morbidity impacts at the 34 population level (indirect estimates).

35 The results showed that regulated ventilation retrofits in addition to energy efficiency 36 in all homes could gain 2.241 QALYs per 10.000 people over 50 years compared to 37 no action. Implementation of only 'installer discretion' ventilation changes in addition 38 to energy efficiency could lead to a loss of 539 QALYs over a 50 year period (--) and, 39 in the case of 'no added ventilation' to a loss of 739 QALYs (-).

40 Asikainen et al. 2016 developed a health impact model to estimate the long-term 41 health impact of poor indoor air quality. The authors compared three ventilation 42 scenarios and their impact on health over a 1-year period. The scenarios are: 43 ventilation at health-based optimum level ventilation rate (3.2 litres per second per 44 person); ventilation with ventilation rate of 5 litres per second per person and filtration 45 of intake air; ventilation with Europe-wide minimum ventilation rate (4 litres per 46 second per person) and source control of pollutants. When modelling source control, 47 the authors defined hypothetical but technically feasible maximum reductions in 48 pollutant levels. They also provided explanation on how such reductions could be

- achieved. For example, use of new low VOC-emitting products and a wider use of
 comprehensive labelling systems could achieve a 50% VOCs.
- 3 The authors used an outdoor-indoor mass-balance model. The model included 7
- 4 indoor air pollutants: particulate matter (PM2.5), radon, second hand smoke
- 5 exposure, home dampness, outdoor bioaerosols, volatile organic compounds
- 6 (VOCs), and carbon monoxide (CO).
- 7 The model incorporates 7 health outcomes (asthma, lung cancer, cardiovascular
- 8 disease, COPD, acute CO poisoning, respiratory infection, and ischaemic heart
- 9 disease) which the authors linked to specific pollutants based on published literature.
- 10 The authors modelled the health outcomes using risk functions based on published
- epidemiological evidence. They calculated relative risk-based population attributable
- 12 fraction and used WHO estimates as input for the background disease burden.
- The results showed that Europe-wide minimum ventilation rate (4 litres per second per person) as well as source control of pollutants is the dominant scenario. It could save 1,651 DALYs per 1 million people over 1 year (baseline 3,456 DALYs versus intervention 1,805 DALYs) compared to ventilation at health-based optimum level ventilation rate (3.2 litres per second per person); or ventilation with ventilation rate of 5 litres per second per person as well as filtration of intake air (869 DALYs saved and 1,445 DALYs saved respectively.
- The publication by Asikainen *et al.* 2016 is part of the HealthVent guideline project that developed health-based ventilation guidelines.
- 22

Table 2: Summary of included studies

Study	Population	Intervention	Comparator	Outcome used	Risk of bias or limitation
Modelling studies					
Asikainen 2016 (Europe)	European household population	Dilution with health- based optimum level ventilation	Filtration of intake air OR Source control and minimum ventilation	Disability adjusted life years (DALYs)	Serious limitations ^{1, 2}
Hamilton 2015 (UK)	English household population	Fabric and ventilation retrofits	Fabric retrofits and ventilation retrofits but only for homes at risk of poor ventilation OR Fabric retrofits no ventilation	Quality adjusted life years (QALYs)	Serious limitations ^{1, 3}
Randomised controlle	d trials				
Woodfine 2011 (UK)	Children with asthma	Ventilation system installation	Delayed intervention	Quality of life	Low
Lajoie 2015 (Canada)	Children with asthma	Heat Recovery Ventilator (HRV) or Energy Recovery Ventilator (ERV)	Placebo heat recovery ventilation	Respiratory health Rhinitis	Low
analytic modelling in hea	alth technology assessme	ons; Philips Z, Ginnelly L, nt. Health Technol Assess	Sculpher M, <i>et al.</i> 2004 Rev 5. 2004 8(36):iii-iv, ix-xi, 1-15 quality assessment, used d	58.	

11

³Lack of assessing methodological uncertainty, lack of data quality assessment, unclear how QALYs were derived

2 See Appendix D: for full evidence tables.

3

1

1 Economic evidence

- 2 For the review of published cost effectiveness evidence see Evidence reviews for
- 3 indoor air quality at home:

4 Economic model

- 5 For the results of the economic analysis see Indoor Air Quality at Home Economic
- 6 Model Report and Community Health Worker Appendix.
- 7

8 Evidence statements

- One directly applicable European health-impact modelling study with potentially serious limitations showed that source control with minimum ventilation was most effective in reducing the health impact of poor indoor air quality compared to ventilation only or filtration of intake air (reduction of 1,651 versus 1,445 and 869 DALYs per million population, respectively).
- One directly applicable UK health-impact modelling study with potentially serious limitations showed that the combination of fabric and ventilation retrofits were most effective in improving the health impact of poor indoor air quality compared to fabric retrofits with selected ventilation retrofits or fabric retrofits alone (2,241 95% CI 2,085 to 2,397 QALYs gained per 10,000 persons per 50 years versus 539 95% CI -678 to -399 and -728 95% CI -864 to -592 respectively).
- 20 • High quality evidence from 1 RCT with a follow up of 12 months on children with 21 asthma showed significant improvement in asthma-related quality of life with the 22 use of roof-space installed ventilation system to prevent/reduce exposure to poor 23 indoor air compared to the control group (n=180; MD 7.19 95% CI 2.91 to 11.47). 24 Subgroup analysis for households in need of only ventilation retrofit also showed a 25 significant improvement (n=139; MD 6.8 95% CI 2.14 to 11.46; high quality 26 evidence). Subgroup analysis for households in need of both ventilation retrofit 27 and central heating retrofit showed no improvement (n=38; MD 9.3 95% CI -1.57 28 to 20.17; high quality evidence).
- High quality evidence from 1 RCT with a follow up of 2 years on children with asthma showed no difference in asthma symptoms with the use of Heat Recovery Ventilator (HRV) or Energy Recovery Ventilator (ERV) to prevent/reduce poor indoor air exposure compared to the control group (n=75; MD 0.2 95% CI -2.16 to 2.56).
- Moderate quality evidence from 1 RCT with a follow up of 2 years on children with asthma showed no difference in respiratory health with the use of Heat Recovery Ventilator (HRV) or Energy Recovery Ventilator (ERV) to prevent/reduce poor indoor air exposure compared to the control group (n=41; MD -14.4 95% CI 109.26 to 80.46).
- Moderate quality evidence from 1 RCT with a follow up of 2 years on children with asthma showed no difference in atopic disease with the use of Heat Recovery Ventilator (HRV) or Energy Recovery Ventilator (ERV) to prevent/reduce poor indoor air exposure compared to the control group (n=82; MD -5.8 95% CI -32.83 to 21.23).

1 **Recommendations**

2 Research recommendations

- 3 What is the minimum air exchange rate to maintain good indoor air quality in
- 4 residential properties? See PICO in appendix L.1.1
- 5

6 Rationale and impact

7 Link to be added

8 The committee's discussion of the evidence

9 Interpreting the evidence

10 The outcomes that matter most

- 11 The committee agreed that the presented outcomes, quality adjusted life years
- 12 (QALYs) and disability adjusted life years (DALYs) are of equal importance as they
- 13 reflect similar concepts. QALYs are a measure of the state of health of a person and
- 14 DALYs are a measure of overall disease burden. Both encompass a multitude of
- 15 health outcomes.

16 The quality of the evidence

- 17 The committee noted the lack of evidence on people with low income, older people,
- 18 people with disabilities and pregnant women. There was also limited evidence on
- 19 children and young people while the majority of studies included people with asthma.
- 20 The committee acknowledged the certainty of the evidence from modelling studies.
- But they also noted that any modelling study is built around available evidence (data)
- and relies on a number of assumptions to fill any gaps in the evidence. The authors
- 23 of the modelling studies used non-RCT data to develop their models. This is different
- from the evidence base for interventions, which relies on data arising from RCTs.
- 25 The committee agreed that the authors of the modelling studies made appropriate
- assumptions which are well explained and justified. Therefore, the committee was
- 27 happy to consider the model results during decision making.
- The committee acknowledged that as per protocol the evidence for review question
 3.3 focused on modelling studies. However, they agreed to include evidence from 2
 RCTs within the evidence review. These RCTs investigated the effectiveness of
- 30 RUTS WILLIN THE EVIDENCE REVIEW. THESE RUTS INVESTIGATED THE ETTECTIVENESS OF
- ventilation on health outcomes compared to control (do nothing). They were identified
 in review question 3.1. One RCT from the UK provided evidence on self-reported
- disease-specific quality of life using a validated instrument. The committee agreed
- that the results of this RCT directly validated the results of the modelling studies.
- The committee also noted that the second RCT contributed little to the discussion. This RCT was based in Canada and did not focus on quality of life.

37 Benefits and harms

- 38 The committee discussed the clarity of the results from the modelling studies. They
- agreed that ventilation can contribute to improving poor indoor quality. The
- 40 committee were aware of the balance between source control and ventilation and the
- 41 delicate equilibrium between the two. The committee were mindful that any

- 1 interventions aimed to improve indoor air quality could have positive and negative
- 2 consequences. They impact on indoor air quality but also heating and energy
- 3 efficiency and might increase the entry of outdoor air pollutants to the indoor
- 4 environment.

5 The committee discussed the clarity of the results from the modelling studies. They 6 agreed that source control is an important first step in reducing indoor air pollutant 7 levels. Ventilation can improve indoor air quality even further particularly when 8 energy efficient retrofits and builds get more prevalent. The committee agreed that 9 there needs to be a holistic approach to balance between the drive for energy 10 efficiency to reduce energy use and carbon footprint, and ventilation to improve 11 indoor air quality. They appreciated, that both can have positive and negative 12 unintended consequences. Improving energy efficiency through airtightness reduces 13 the energy use but also the natural airflow and therefore might lead to increased 14 moisture indoors leading to damp and mould. This could be offset by additional 15 ventilation. Ventilation might prevent moisture build up and decrease the level of 16 indoor air pollutants. But it also increases the demand for heating and the entry of 17 outdoor air pollutants.

18 Cost effectiveness and resource use

19 The committee noted the paucity of health economic literature on ventilation systems. It also noted that the studies which had been identified were only partially applicable 20 21 and of low quality. Even so, the committee were mindful that these studies suggest 22 that ventilation systems and carbon filters used alongside ventilation systems could 23 be cost effective and in certain circumstances cost saving. Similarly, the economic 24 model suggested that interventions to reduce exposure to indoor air pollution could 25 be cost saving. However, the committee are aware that some interventions may have 26 little or no cost (e.g. opening a window) whereas others could be costly (e.g. 27 installing a ventilation system). It was particularly noteworthy therefore that the main 28 driver of the cost savings was the excess risk profile of dwellings which is a 29 combination of physical (building) risk and personal baseline risk. For example, a 30 dwelling with a low risk function and an intervention that is effective in reducing the 31 prevalence of asthma (by 5%) is unlikely to be cost-saving unless the cost of 32 implementation per dwelling is £50 or lower whereas, for an extreme risk dwelling the 33 cost-saving threshold rises to £150 at a 5% effectiveness. A key limitation of the 34 model is that there were no data on the explicit link between indoor air quality and 35 health outcomes in general, and specifically for any of the interventions of interest to 36 the committee. Some identified benefits could not be quantified for example, the 37 benefits that an intervention may bring to someone with comorbidities, suggesting 38 that the overall benefits are likely to have been underestimated. The committee 39 concluded that interventions could offer good value for money in certain scenarios.

40 Other factors the committee took into account

Committee noted that affordability may be a barrier to effective and efficient heating and ventilation. Heating systems should be designed in ways that exposure to particulate matter is minimised. For example, heating systems that include open solid fuels should be avoided or converted to other safe heating sources. Builders should be aware of funding/grants that may be available to help to achieve such conversion.

46 While there was no evidence on the best way to balance ventilation, insulation and 47 heating, the committee agreed, based on their experience, that this was best practice

- 47 heating, the committee agreed, based on their experience, that this was best practic 48 to maintain good indoor air quality at home. The committee heard expert testimony
- 49 from the author of the key included study (Hamilton 2015). The expert explained in

- 1 detail the sources of data behind the modelling study and the assumptions made and
- 2 provided more detail that was available in the published paper. The committee
- 3 agreed that these were acceptable and noted that the take home message was that
- 4 renovating properties for energy or thermal efficiency had substantial benefit to
- 5 health as long as ventilation if not reduced. The committee also noted that if
- regulations on ventilation are not complied with the this would have a negative impacton health,
- 8 The committee highlighted that those on low incomes may not be able to afford to
- 9 heat their homes adequately. This may result in making homes airtight which will in
- 10 turn affect ventilation. To this end, the committee agreed that local authority
- strategies, architects and designers should ensure a holistic approach to heating andventilation.
- 13 The committee noted that there was no set standard as regard adequate ventilation
- 14 level in homes and so drafted a research recommendation to examine this issue. the
- 15 committee were aware of standards for schools (outlined in Building Bulletin BB 101:
- Ventilation, thermal comfort and indoor air quality 2018). They agreed that local
- 17 authorities could extrapolate from the minimum ventilation rates outlined in this
- 18 document for use in dwellings.
- 19 20

1 Appendices

2 Appendix A: Review protocols

3 Review protocol for design and use of ventilation

Field	Content
Review question	How can the ventilation in homes be designed or used to prevent or reduce the health impacts of poor indoor air quality whilst maintaining adequate energy and thermal performance (for example, balancing the cost of heating against opening the windows for ventilation)?
Type of review question	Decision analysis or prediction (health impact) model
Objective of the review	To identify strategies by which homes can be designed and used to reduce or prevent poor indoor air quality by the provision of adequate ventilation without compromising energy efficiency or causing other unintended consequences such as thermal discomfort, excessive cost or external nuisances
Eligibility criteria – population/disease/condition/issue/ domain	People in all dwellings
Eligibility criteria – intervention(s)	 Strategies including any (or combinations) of the following Mechanical ventilation Passive ventilation Heating Draught proofing
Eligibility criteria – comparator(s)/control	Another strategyDo nothing
Outcomes and prioritisation	Respiratory health effects
	 Changes in pulmonary function measured as a reduction in e.g. FEV1, PEF
	 Respiratory symptoms for example cough, wheeze, phlegm, sore throat, nasal congestion, runny nose, sneezing
	Respiratory infection for example Pneumonia, alveolitis, bronchitis
	COPDAsthma
	 Astima Allergic diseases for example
	 Allergic asthma
	Allergic alveolitis
	Allergic rhinoconjuctivitis
	Allergic rhinitis
	Allergic dermatitis
	Pregnancy related health effects for example
	 Low birthweight, perinatal mortality (still births and deaths in the first week of life)

Field	Content
	 Cardiovascular health effects. For example Ischaemic heart disease, stroke QALYs
Eligibility criteria – study design	 Decision-analytic models: Studies on cost-consequence analyses Value-based models Studies on cost-effectiveness Studies on cost-benefit Decision trees Health impact models Prediction models
Other inclusion exclusion criteria	 Inclusion: English language only Published peer-reviewed studies only Studies conducted in developed economies similar to the UK Studies conducted from 1970 onwards Exclusion: Conference abstract, letter, opinion piece, review articles
Proposed sensitivity/sub-group analysis, or meta-regression	 Where evidence allows, pre-specified sub-group analysis will be conducted to include those at increased risk of poor indoor air quality: Subgroup People on low income Older people People with disabilities Pregnant women Children and young people People with conditions associated with or exacerbated by indoor air pollution, such as stroke, heart disease, allergic disease and asthma
Selection process – duplicate screening/selection/analysis	All abstracts will be duplicate screened as a reliability check. Any disagreement will be resolved by discussion, or if necessary, a third independent reviewer. Data extraction and critical appraisal will be checked by a second reviewer. Any disagreements will be resolved by the two reviewers, and escalated to a third reviewer if agreement cannot be reached. The inclusion list will be double checked with PHAC to ensure no studies are excluded inappropriately
Information sources – databases	A systematic search of relevant databases will be carried out to identify relevant studies and evidence. Appropriate limits will be applied. Database functionality will be used, where available, to exclude:

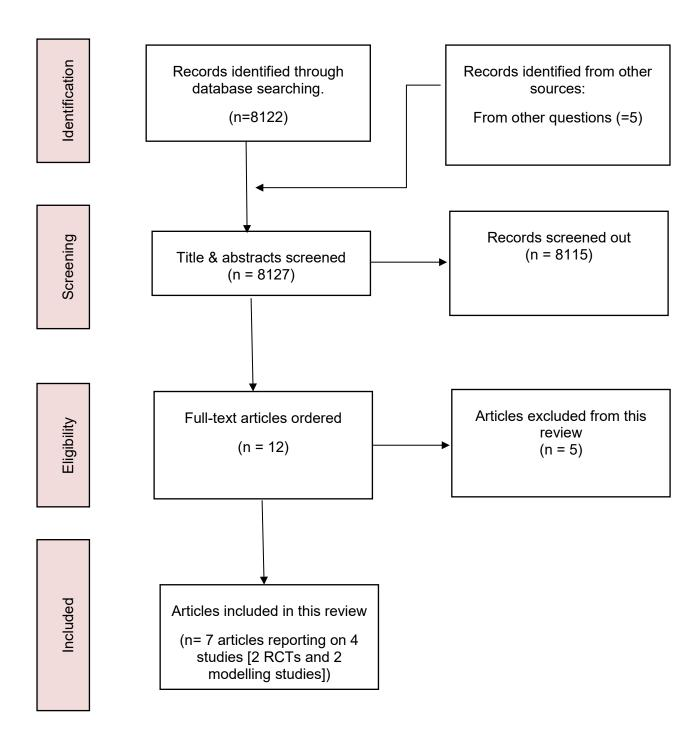
Field	Content
Field	Content
	Non-English language papers
	Animal studies
	• Editorials, letters, news items and commentaries
	Conference abstracts and posters
	Theses and dissertations
	Duplicates
	Websites will be browsed or searched to focus on relevant evidence. The bibliographies of relevant reports and findings may also be used to capture evidence.
	The following databases will be searched:
	 MEDLINE and MEDLINE in Process (OVID)
	Embase (OVID)Health Management Information Consortium
	Health Management Information Consortium (HMIC) (OVID)
	Social Policy and Practice (OVID)
	CENTRAL (Wiley)
	Cochrane Database of Systematic Reviews
	(Wiley)
	DARE (Wiley)
	Greenfile (EBSCO)
	 NHS EED (legacy database) (Wiley)
	EconLit (OVID)
	OpenGrey
	Web of Science
	The following websites will be searched:
	Google and Google scholar (with appropriate limits and looking specifically for reports or evaluations of interventions related to indoor air quality)
Data management (software)	Where feasible data management will be undertaken using EPPI-reviewer software.
	Data will be summarised using an appropriate qualitative synthesis approach, for example, narrative synthesis.
	We don't anticipate pairwise meta-analyses for this review question.
Methods for assessing bias at outcome/study level	Standard study checklists were used to critically appraise individual studies. For details please see section 6.2 of Developing NICE guidelines: the manual
	Where appropriate qualitative data will be summarised using an appropriate qualitative synthesis approach, for example, narrative synthesis.
	The risk of bias across all available evidence will be evaluated for each outcome using an adaptation of the 'GRADE toolbox' developed by the international

Field	Content
	GRADE working group http://www.gradeworkinggroup.org/
Criteria for evidence synthesis	Data from studies meeting our inclusion criteria above are extracted for inclusion in evidence tables. For details please see section 6.4 of Developing NICE guidelines: the manual
Methods of analysis – combining studies and exploring (in)consistency	We do not expect to meta-analyse (combine) studies or explore inconsistency for this review question. Study results will be reported narratively.

Appendix B: Literature search strategies

Please see search strategies here

Appendix C: **Public health evidence study** selection



[Indoor air quality at home]: evidence reviews for [design and use of ventilation] DRAFT [June 2019]

Appendix D: Public health evidence tables

D.1 Modelling studies

Asikainen 2016

Study, population, country and quality	Data sources	Other comments	Health	outcom	nes		Conclusions	Uncertainty
Asikainen 2016 European household	kainen 2016 Building characteristics: • Not specified • Estimate of	Not specified outdoor-indoor mass-balance including indoor and outdoor model DALYs			The authors concluded that (i) there is a substantial	The authors conducted sensitivity analysis to estimate the		
population	ventilation rate used	Model horizon: 1 year	Base -line	1	2	3	burden of disease associated	effectiveness of source control. They analysed 2
Europe Direct applicable ¹ Serious limitations ²	 Health impact: Estimated using risk model National burden of disease data estimated by WHO Published data for pollutant specific diseases (outlined in Table 3 of publication) Ventilation rate: Estimated using regression model and Bayesian subjectivity probability approaches; 	 Model created in: not provided The model includes 3 scenarios: 1. Dilution with health-based optimum level ventilation (3.2 litres per second per person). 2. Ventilation (5 litres per second per person) and filtration of intake air. 3. Source control and minimum ventilation (4 litres per second per person). Pollutants included: particulate matter (PM2.5) 	3,456	2,587	2,011	1,805	with exposures taking place indoors and that (ii) these risks can substantially be reduced by range of control actions affecting indoor pollution sources, infiltration of outdoor pollutants, and	 Integrating sed 2 scenarios lower source control capabilities (reduction of 80 % for radon, CO and SHS; and 25 % for, PM2.5, VOC and dampness higher were source control capabilities (reduction of 100 % of radon, CO and SHS,

[Indoor air quality at home]: evidence reviews for [design and use of ventilation] DRAFT [June 2019]

Study, population, country and quality	Data sources	Other comments	Health outcomes	Conclusions	Uncertainty
	 authors accounted for climatological and economical differences of European countries Estimated using information from existing measurements, national legislation and building codes 	 outdoor bioaerosols volatile organic compounds (VOCs) carbon monoxide (CO) radon home dampness second hand smoke exposure. Health conditions included: asthma lung cancer cardiovascular disease COPD acute toxication caused by carbon monoxide respiratory infection ischaemic heart disease 		ventilation levels.	and 75 % of PM2.5, VOC and dampness)

¹European study also using UK data and presenting UK results

²Lack of assessing methodological and structural uncertainties, lack of data quality assessment, used data distributions not explained

Main publication

Asikainen A, Carrer P, Kephalopoulos S, et al (2016) Reducing burden of disease from residential indoor air exposures in Europe (HEALTHVENT project). Environmental health : a global access science source 15 Suppl 1, 35

Additional publications:

Carrer P, de Oliveira Fernandes E, Santos H, Hänninen O, Kephalopoulos S, Wargocki P. (2018) On the Development of Health-Based Ventilation Guidelines: Principles and Framework. Int J Environ Res Public Health. 15(7).

Study, population, country and					
quality	Data sources	Other comments	Health outcomes	Conclusions	Uncertainty
	ainen A. (2014) Efficient reduct stitute for health and welfare	ion of indoor exposures – Health benef	its from optimizing ventilation, filtr	ation and indoor s	source controls.

Hamilton 2015

Study, population, country and quality	Data sources	Other comments	Health o	outcomes		Conclusions	Uncertainty
Hamilton 2015 English household population UK Direct applicable ¹ Serious limitations ²	 Building characteristics: 2010 English Housing Survey (EHS) Dwelling energy performance was calculated as a notional heat loss value Health impact: Life table methods based on the Institute of occupational medicine (IOM) LIFET model applied to EHS data Life tables were set up using 2010 age-specific population and (disease-specific and all-cause) mortality 	 Model type: Health impact modelling study Model horizon: 50 years. Model created in: CONTAMv2.4c, a validated multi-zone airflow and pollutant transport simulation tool Health Impact of Domestic Energy Efficiency Model (HIDEEM) an exposure-determinant and health impact comprising of 2 components: A building physics model based on Previous validated building physics and airflow models Health impact model 	-	gained/lost persons per 2 -539 (95% CI -678 to -399)	•	The authors concluded that energy efficiency retrofits can improve health by reducing exposure to cold and air pollutant if implemented alongside ventilation	Uncertainty: Authors used Monte Carlo simulation to assess parametric uncertainty in the health impact estimates associated with the determinant of the exposure change (meaning the change in heat loss and air tightness due to each intervention), the exposure- response relationships and the utility weights

Study, population, country and quality	Data sources	Other comments	Health outcomes	Conclusions	Uncertainty
	 data for England and Wales from the Office for National Statistics (ONS), with separate life tables set up for males and females Impacts on morbidity for these same outcomes were estimated from the mortality estimates by applying age-specific and cause-specific ratios of years of healthy life lost due to disability (YLD) to the overall years of life lost (YLL) derived from WHO Global Burden of Disease data Utility values: source unclear 	The model includes 3 retrofit scenarios: 1. Fabric and ventilation retrofits (extractor vents and trickle vents) installed 2. Fabric retrofits and ventilation retrofits (extractor vents and trickle vents) but only for homes at risk of poor ventilation 3. Fabric retrofits no ventilation retrofits Pollutants included: • particulate matter (PM2.5) • radon • mould • second hand smoke exposure • temperature. Health conditions included: • asthma (children) • lung cancer • cardiovascular (winter) • heart attack • stroke • cardiopulmonary			for each health outcome Uncertainty analysis for scenario 2 for changes in the proportion of the population in the group assumed to be at high risk for cardiovascular events (100% equivalent to whole population equally at risk) 100% -538.6 (95% CI -677.9 to -399.3); 10% -575.2 (95% CI -706.5 to -443.9); 1% -595.5 (95% CI -724.2 to -466.7); 0.1% -602.2 (95% CI -729.6 to -474.8)

[Indoor air quality at home]: evidence reviews for [design and use of ventilation] DRAFT [June 2019]

Study, population, country and quality	Data sources	Other comments	Health outcomes	Conclusions	Uncertainty
		common mental disorder			

¹UK study

²Lack of assessing methodological uncertainty, lack of data quality assessment, unclear how QALYs were derived

Main publication

Hamilton I, Milner J, Chalabi Z, et al (2015) Health effects of home energy efficiency interventions in England: a modelling study. BMJ open 5(4), e007298

26

D.2 Randomised control trials

Woodfine 2011								
Bibliographic reference	Woodfine L, Neal RD, Bruce N et.al. 2011. Enhancing ventilation in homes of children with asthma: pragmatic randomised controlled trial. The British journal of general practice: the journal of the Royal College of General Practitioners 61(592):e724-32.							
Registration	Not reported							
Study type	Cluster randomised control	olled study						
Study dates	June 2005 to winter of 20	07						
Objective	Pragmatic trial design to o than to test scientific hypo			n ventilation systems, rather conditions				
Country/ Setting	United Kingdom							
Number of participants	192 children							
Participant characteristics	Demographic characteristics	Intervention grou (n=96)	up	Control group (n=96)				
		n (%)		n (%)				
	Age (years) Mean (SD)	9.59 (2.95)		9.57 (2.95)				
	Sex (Female)	42 (44)		43 (45)				
	Ethnicity	Not reported		Not reported				
	Socio-economic status (Age parent left full-time education, years)							
	16 and under	49 (51)		54 (56)				
	17 to 19	34 (35)		21 (22)				
	20 and over, or still in full-time education	13 (14)		21 (22)				
	Building characteristics							
	Council	25 (26)		23 (24)				
	Owner occupier	63 (66)		68 (71)				
	Housing association or private landlord	8 (8)		5 (5)				
	Existing health conditio	n						
	Family history of asthma	53.71 (94)		54.02 (94)				
Exposure	Mould							
Inclusion criteria	Children were eligible to take part if							
Unterna	 They were aged between 5 and 14 years, Resident in Wrexham (in any type of housing), and registered with a participating general practice Had received three or more prescriptions for corticosteroid inhalers 							
Exclusion criteria	Not reported							
Intervention	TIDieR Checklist criteria	Paper/Locatio n	Details					

[| [、

			1. Enhancing ventilation in homes of nised controlled trial. The British		
Bibliographic reference		ice: the journal o	of the Royal College of General		
	Brief Name	Pe724	Enhancing ventilation in homes of children with asthma		
	Rationale/theory/Goal	Pe724	Pragmatic trial design to decide whether to invest in ventilation systems		
	Materials used	Pe725	Home ventilation system		
	Procedures used	Pe725	Local authority installed in the roof space of each house a Vent-Axia® HR200XL ventilation system. This comprises two insulated flexible pipes: one delivers fresh air from outside the house through a cleaning filter to first-floor bedrooms; the other removes stale air from the house, and warms the fresh air. If necessary, contractors also improved or replaced central heating systems to bring them to the standard defined by the housing officer		
	Provider	-	Not applicable		
	Method of delivery	-	Not applicable		
	Location	Pe725	Intervention delivered at home		
	Duration	Pe727	12 months		
	Intensity	-	Not applicable		
	Tailoring/adaptation	-	Not applicable		
	Modifications	-	Not applicable		
	Planned treatment fidelity	-	Not applicable		
	Actual treatment fidelity	-	Not applicable		
	Other details	-	None		
Comparison	TIDieR Checklist criteria	Paper/Locatio n	Details		
	Brief Name	Pe724	Enhancing ventilation in homes of children with asthma		
	Rationale/theory/Goal	Pe724	Pragmatic trial design to decide whether to invest in ventilation systems		
	Materials used	Pe726	Delayed intervention		
	Procedures used	-	Not applicable		
	Provider	-	Not applicable		
	Method of delivery	-	Not applicable		
	Location	Pe725	Intervention delivered at home		
	Duration	Pe727	12 months		
	Intensity	-	Not applicable		

Bibliographic reference	Woodfine L, Neal RD, Bruce N et.al. 2011. Enhancing ventilation in homes of children with asthma: pragmatic randomised controlled trial. The British journal of general practice: the journal of the Royal College of General Practitioners 61(592):e724-32.						
	Tailoring/adaptation	– Not applica			ble		
	Modifications	-	Not app	licab	le		
	Planned treatment fidelity	-	Not app	licab	le		
	Actual treatment fidelity	-	Not app	licab	le		
	Other details	-	None				
Follow up	12 months						
Study Methods	Method of randomisation	Dynamic randon	nisation				
	Method of allocation concealment	Not reported					
	Statistical method(s) used to analyse data		bly for any	y diff	sed to adjust reported erences between groups seline.		
	Unit of allocation	Individual					
	Unit of analysis	Individual					
	Attrition	completing the study: the 177 Pa		the Part	easons for not completing e study: articipants did not respond questionnaire		
Outcomes	Effect of heating intervention on parent reported health outcomes in children						
measures and effect size.	Health outcome	Mean difference (95% CI) adjusted for baseline at 4 months			Mean difference (95% CI) adjusted for baseline at 12 months		
	Paediatric scale Quality of life (PedsQL) intervention (n=88) versus control (n=89) group						
	Overall asthma scale	6.3 (2.1 to 10.4)			7.1 (2.8 to 11.4)		
	Physical scale	7.2 (2.6 to 11.8))	4	4.5 (-0.2 to 9.1)		
	Overall psychosocial scale	3.0 (-1.3 to 7.2)		2	2.2 (-1.9 to 6.4)		
	Paediatric scale Quality of homes in need of ventilat						
	Overall asthma scale	Not reported		(6.8 (2.1 to 11.5)		
	Physical scale	Not reported			3.7 (-1.8 to 9.1)		
	Overall psychosocial scale	Not reported		2	2.7 (-1.8 to 7.2)		
	Paediatric scale Quality of life (PedsQL) across intervention and control group for homes in need of ventilation and central heating (n=19 intervention group, n=19 control group)						
	Overall asthma scale	Not reported		(9.3 (-1.9 to 20.6)		
	Physical scale	Not reported			10.3 (-1.7 to 22.4)		
	Overall psychosocial scale	Not reported		(0.6 (-10.1 to 11.3)		

Bibliographic reference	Woodfine L, Neal RD, Bruce N et.al. 2011. Enhancing ventilation in homes of children with asthma: pragmatic randomised controlled trial. The British journal of general practice: the journal of the Royal College of General Practitioners 61(592):e724-32.					
Risk of bias	Outcome	Judgement	Comments			
(ROB)	Random sequence generation	Low	Dynamic randomisation conducted			
	Allocation concealment	Unclear	Not reported			
	Blinding of participants and personnel	Unclear	Not possible to blind the participants to their allocation			
	Blinding of outcome assessment	Low	Researchers who undertook analysis were blind to children's allocation			
	Incomplete outcome data	Low	8 % total loss to follow up. Loss unlikely to affect estimate			
	Selective reporting	Low	Pre-specified outcomes reported in analysis			
	Other sources of bias	None	None			
Overall ROB	Low					
Source of funding	Housing modifications were provided and administered by Wrexham County Borough Council (WCBC). Resources to run the study were provided by the National Public Health Service for Wales (NPHSW). Authors received small research grants from the Chief Medical Officer for Wales Research Grant Scheme (CMOWRGS), the North Wales Research Committee (NWRC), Npower, and Wrexham Local Health Alliance.					
Comments	Edwards R T, Neal R D, Linck P et.al 2011. "Enhancing ventilation in homes of children with asthma: cost-effectiveness study alongside randomised controlled trial". The British journal of general practice: the journal of the Royal College of General Practitioners 61(592):e733-41.					
aiaia 2015						

Lajoie 2015

Bibliographic reference	Lajoie P, Aubin D, Gingras V et.al 2015. The IVAIRE projecta randomized controlled study of the impact of ventilation on indoor air quality and the respiratory symptoms of asthmatic children in single family homes. Indoor air 25(6):582-97.					
Registration	Not reported					
Study type	Randomised controlled s	tudy				
Study dates	From October 2008 to Ju	ne 2011				
Objective	To evaluate the effect of Heat recovery ventilators (HRVs) on the respiratory health of young Inuit children in Qikiqtaaluk Region					
Country/ Setting	Canada					
Number of participants	83 children with asthma	83 children with asthma				
Participant characteristics	Demographic characteristicsIntervention group (n=43)Control group (n=40)					
		n (%)				
	Age (years) Mean (SE)	5.5 (2.0)	6.5 (2.9)			
	Sex (male)	28 (65)	27 (68)			

Bibliographic reference	Lajoie P, Aubin D, Gingras V et.al 2015. The IVAIRE projecta randomized controlled study of the impact of ventilation on indoor air quality and the respiratory symptoms of asthmatic children in single family homes. Indoor air 25(6):582-97.						
	Ethnicity	Not reported	Not reported				
	Socio-economic status	(education)					
	Parent's level of educational (college or university)	18 (44)	22 (56)				
	Building characteristics	5					
	Age (years) mean (SE)	21.2 (3.1)	24.6 (2.8)				
	Attached garage	16 (37.2)	2 (5.0)				
	Woodstove	16 (37.2)	20 (50.0)				
	Heating system (electric)	36 (83.7)	27 (67.5)				
	Airtightness (<3 ACH50)	17 (39.5)	10 (25.0)				
	Existing health condition	on					
	Days with asthma- related symptoms per 14 days, mean (SE)	5.7 (0.5)	5.6 (0.6)				
Exposure	Chemical parameters: CO NO2, and formaldehyde	D2, VOCs, semi-vo	latile organic compounds (SVOCs),				
Inclusion criteria	 Children aged 3 to 12 years Asthma diagnosed by a physician at the Mother Child Centre Family living in the Greater Quebec Area up to 45 min by car from downtown Quebec City Single family home: bungalow, cottage, twin, duplex, triplex, quadruplex. Family has lived in the home for the previous 12 months at least. Following measured ventilation rates: 2 PFT or SF6 results smaller than 0.30 ACH 1 PFT or SF6 result smaller than 0.25 ACH. 						
Exclusion criteria	 Very unstable asthma or family context not suitable for full participation based on a physician's advice Significant other lung comorbidity (e.g., cystic fibrosis) Child expected to be away from the home more than 21 days during November through March Child lives in another home on a regular basis (more than 8 nights per month) Significant environmental contamination of the building (water damage, mould, unsanitary conditions, etc.) requiring immediate remediation Parents do not own the house Major work planned in the dwelling during the study period that may modify isolation and ventilation Commercial services offered to the public in the home (hair styling, kindergarten, others) Move planned within the next 3 years 						

Bibliographic controlled study of the impact of ventilation on indoor air quality and the respiratory symptoms of astimatic children in single family homes. Indoor air 25(6):582-97. Intervention TDieR Checklist criteria Paper/Location Details Brief Name P582 Impact of ventilation on indoor air quality and the respiratory symptoms of astimatic children Rationale/theory/Goal P583 To evaluate the effectiveness of improved ventilation in single family homes of children with astima on indoor air quality and their respiratory health Materials used P582 Heat Recovery Ventilator (HRV) or Energy				he IVAIRE projecta randomized			
reference air 25(6):532-97. Intervention TiDieR Checklist criteria Paper/Location Details Brief Name P582 Impact of ventilation on indoor air quality and the respiratory symptoms of astimatic children Rationale/theory/Goal P583 To evaluate the effectiveness of improved ventilation in single family homes of children with asthma on indoor air quality and their respiratory health Materials used P582 Heat Recovery Ventilator (HRV) or Energy Recovery Ventilator (HRV) or Energy Recovery Ventilator (HRV) or Energy Recovery Ventilator (HRV), Procedures used P582 Installation of either a Heat Recovery Ventilator (HRV) or Energy Recovery Ventilator (HRV), Provider - Not applicable Location P583 Intervention delivered at home Duration P592 2 years Intensity - Not applicable Modifications - Not applicable Planned treatment fidelity - Not applicable Other details - Not applicable Brief Name P582 Impact of ventilation on indoor air quality and their respiratory health Rationale/theory/Goal P583 To evaluate t	Bibliographic						
criteria Criteria Impact of ventilation on indoor air quality and the respiratory symptoms of asthmatic children Rationale/theory/Goal P582 Impact of ventilation in single family homes of children with asthma on indoor air quality and their respiratory health Materials used P582 Heat Recovery Ventilator (HRV) or Energy Recovery Ventilator (ERV). Provider - Not applicable Location P583 Intervention delivered at home Duration P592 2 years Intensity - Not applicable Tailoring/adaptation - Not applicable Modifications - Not applicable Other details - Not applicable Toter details - Not applicable Trailoring/adaptation - Not applicable Other details - Not applicable Recover details -							
Image: Provider interval	Intervention		Paper/Location	Details			
Improved ventilation in single family homes of children with asthma on indoor air quality and their respiratory health Materials used P582 Heat Recovery Ventilator (HRV) or Energy Recovery Ventilator (ERV) Procedures used P582 Installation of either a Heat Recovery Ventilator (ERV). Provider - Not reported Method of delivery - Not reported Location P582 1 retreation of either a Heat Recovery Ventilator (ERV). Provider - Not reported Method of delivery - Not applicable Location P583 Intervention delivered at home Duration P592 2 years Intensity - Not applicable Tailoring/adaptation - Not applicable Actual treatment fidelity - Not applicable Actual treatment fidelity - Not applicable Other details - Not applicable Tible R Checklist Paper/Location Details Brief Name P583 Impact of ventilation on indoor air quality and their respinatory symptoms of asthmatic children		Brief Name	P582	quality and the respiratory			
Procedures usedP582Energy Recovery Ventilator (ERV)Procedures usedP582Installation of either a Heat Recovery Ventilator (HRV) or Energy Recovery Ventilator (ERV).Provider-Not reportedMethod of delivery-Not applicableLocationP583Intervention delivered at homeDurationP5922 yearsIntensity-Not applicableTailoring/adaptation-Not applicableModifications-Not applicablePlanned treatment fidelity-Not applicableActual treatment fidelity-Not applicableOther details-Not applicableDiffer Checklist criteriaPaper/LocationDetailsBrief NameP582Impact of ventilation on indoor air quality and the respiratory symptoms of asthmatic childrenRationale/theory/GoalP583To evaluate the effectiveness of improved ventilation in single family homes of children with asthma on indoor air quality and their respiratory healthMaterials used-Not reportedProcedures used-Not reportedProvider-Not reportedMethod of delivery-Not applicableInderials used-Not reportedProvider-Not reportedProvider-Not reportedProvider-Not reportedProvider-Not applicableDurationP583Intervention delivered at homeDurationP583 </td <td></td> <td>Rationale/theory/Goal</td> <td>P583</td> <td>improved ventilation in single family homes of children with asthma on indoor air quality and their</td>		Rationale/theory/Goal	P583	improved ventilation in single family homes of children with asthma on indoor air quality and their			
Provider-Not reportedProvider-Not reportedMethod of delivery-Not applicableLocationP583Intervention delivered at homeDurationP5922 yearsIntensity-Not applicableTailoring/adaptation-Not applicablePlanned treatment fidelity-Not applicableOther details-Not applicableTiDieR Checklist criteriaPaper/LocationDetailsBrief NameP582Impact of ventilation on indoor air quality and the respiratory symptoms of asthmatic childrenRationale/theory/GoalP583To evaluate the effectiveness of nindoor air quality and their respiratory healthMaterials used-Not reportedProcedures used-Not reportedProcedures used-Not reportedProcedures used-Not reportedProvider-Not reportedDurationP583Intervention delivered at homeDurationP583Intervention delivered at home		Materials used	P582				
Method of delivery-Not applicableLocationP583Intervention delivered at homeDurationP5922 yearsIntensity-Not applicableTailoring/adaptation-Not applicableModifications-Not applicablePlanned treatment fidelity-Not applicableActual treatment fidelity-Not applicableOther details-NoneComparisonTIDieR Checklist criteriaPaper/LocationDetailsBrief NameP582Impact of ventilation on indoor air quality and the respiratory symptoms of asthmatic childrenRationale/theory/GoalP583To evaluate the effectiveness of improved ventilation in single family homes of children with asthma on indoor air quality and their respiratory healthMaterials used-Not reportedProcedures used-Not reportedProvider-Not reportedMethod of delivery-Not applicableLocationP583Intervention delivered at homeDurationP583Intervention delivered at homeDurationP583Intervention delivered at homeDurationP583Intervention delivered at home		Procedures used	P582	Recovery Ventilator (HRV) or			
LocationP583Intervention delivered at homeDurationP5922 yearsIntensity-Not applicableTailoring/adaptation-Not applicableModifications-Not applicablePlanned treatment fidelity-Not applicableActual treatment fidelity-Not applicableOther details-Not applicableTIDIER Checklist criteriaPaper/Location planeDetailsBrief NameP582Impact of ventilation on indoor air quality and the respiratory symptoms of asthmatic childrenRationale/theory/GoalP583To evaluate the effectiveness of improved ventilation in single family homes of children with asthma on indoor air quality and their respiratory healthMaterials used-Not reportedProvider-Not reportedProvider-Not reportedMethod of delivery-Not applicableLocationP583Intervention delivered at homeDurationP583Intervention delivered at homeDurationP5922 years		Provider	-	Not reported			
DurationP5922 yearsIntensity-Not applicableTailoring/adaptation-Not applicableModifications-Not applicablePlanned treatment fidelity-Not applicableActual treatment fidelity-Not applicableOther details-Not applicableOther details-Not applicableTIDieR Checklist criteriaPaper/LocationDetailsBrief NameP582Impact of ventilation on indoor air quality and the respiratory symptoms of asthmatic childrenRationale/theory/GoalP583To evaluate the effectiveness of improved ventilation in single family homes of children with asthma on indoor air quality and their respiratory healthMaterials used-Not reportedProcedures used-Not reportedProvider-Not applicableLocationP583Intervention delivered at homeDurationP5922 years		Method of delivery	-	Not applicable			
Intensity-Not applicableTailoring/adaptation-Not applicableModifications-Not applicablePlanned treatment fidelity-Not applicableActual treatment fidelity-Not applicableOther details-NoneComparisonTIDieR Checklist criteriaPaper/Location paper/LocationDetailsBrief NameP582Impact of ventilation on indoor air quality and the respiratory symptoms of asthmatic childrenRationale/theory/GoalP583To evaluate the effectiveness of improved ventilation in single family homes of children with asthma on indoor air quality and their respiratory healthMaterials used-Not reportedProcedures used-Not reportedProvider-Not reportedMethod of delivery-Not applicableLocationP583Intervention delivered at home DurationDurationP5922 years		Location	P583	Intervention delivered at home			
Tailoring/adaptation-Not applicableModifications-Not applicablePlanned treatment fidelity-Not applicableActual treatment fidelity-Not applicableOther details-NoneComparisonTIDieR Checklist criteriaPaper/Location paper/LocationDetailsBrief NameP582Impact of ventilation on indoor air quality and the respiratory symptoms of asthmatic childrenRationale/theory/GoalP583To evaluate the effectiveness of improved ventilation in single family homes of children with asthma on indoor air quality and their respiratory healthMaterials used-Not reportedProcedures used-Not reportedProvider-Not reportedMethod of delivery-Not applicableLocationP583Intervention delivered at homeDurationP5922 years		Duration	P592	2 years			
Modifications-Not applicablePlanned treatment fidelity-Not applicableActual treatment fidelity-Not applicableOther details-NoneComparisonTIDieR Checklist criteriaPaper/Location paper/LocationDetailsBrief NameP582Impact of ventilation on indoor air quality and the respiratory symptoms of asthmatic childrenRationale/theory/GoalP583To evaluate the effectiveness of improved ventilation in single family homes of children with asthma on indoor air quality and their respiratory healthMaterials used-Not reportedProcedures used-Not reportedProvider-Not reportedMethod of delivery-Not applicableLocationP583Intervention delivered at homeDurationP5922 years		Intensity	-	Not applicable			
Planned treatment fidelity-Not applicableActual treatment fidelity-Not applicableOther details-NoneComparisonTIDieR Checklist criteriaPaper/LocationDetailsBrief NameP582Impact of ventilation on indoor air quality and the respiratory symptoms of asthmatic childrenRationale/theory/GoalP583To evaluate the effectiveness of improved ventilation in single family homes of children with asthma on indoor air quality and their respiratory healthMaterials used-Not reportedProcedures used-Not reportedProvider-Not applicableLocationP583Intervention delivered at homeDurationP5922 years		Tailoring/adaptation	-	Not applicable			
fidelityImage: constraint of the section		Modifications	-	Not applicable			
Other details-NoneComparisonTIDieR Checklist criteriaPaper/LocationDetailsBrief NameP582Impact of ventilation on indoor air quality and the respiratory symptoms of asthmatic childrenRationale/theory/GoalP583To evaluate the effectiveness of improved ventilation in single family homes of children with asthma on indoor air quality and their respiratory healthMaterials used-Not reportedProcedures used-Not reportedProvider-Not reportedMethod of delivery-Not applicableLocationP583Intervention delivered at homeDurationP5922 years			-	Not applicable			
ComparisonTIDieR Checklist criteriaPaper/LocationDetailsBrief NameP582Impact of ventilation on indoor air quality and the respiratory symptoms of asthmatic childrenRationale/theory/GoalP583To evaluate the effectiveness of improved ventilation in single family homes of children with asthma on indoor air quality and their respiratory healthMaterials used-Not reportedProcedures used-Not reportedProvider-Not reportedMethod of delivery-Not applicableLocationP583Intervention delivered at homeDurationP5922 years		Actual treatment fidelity	-	Not applicable			
criteriarineBrief NameP582Impact of ventilation on indoor air quality and the respiratory symptoms of asthmatic childrenRationale/theory/GoalP583To evaluate the effectiveness of improved ventilation in single family homes of children with asthma on indoor air quality and their respiratory healthMaterials used-Not reportedProcedures used-Not reportedProvider-Not reportedMethod of delivery-Not applicableLocationP583Intervention delivered at homeDurationP5922 years		Other details	-	None			
Rationale/theory/GoalP583To evaluate the effectiveness of improved ventilation in single family homes of children with asthma on indoor air quality and their respiratory healthMaterials used–Not reportedProcedures used–Not reportedProvider–Not reportedMethod of delivery–Not applicableLocationP583Intervention delivered at homeDurationP5922 years	Comparison		Paper/Location	Details			
Materials used-Not reportedProcedures used-Not reportedProvider-Not reportedMethod of delivery-Not applicableLocationP583Intervention delivered at homeDurationP5922 years		Brief Name	P582	quality and the respiratory			
Procedures used–Not reportedProvider–Not reportedMethod of delivery–Not applicableLocationP583Intervention delivered at homeDurationP5922 years		Rationale/theory/Goal	P583	improved ventilation in single family homes of children with asthma on indoor air quality and their			
Provider-Not reportedMethod of delivery-Not applicableLocationP583Intervention delivered at homeDurationP5922 years		Materials used	_	Not reported			
Method of delivery–Not applicableLocationP583Intervention delivered at homeDurationP5922 years		Procedures used	-	Not reported			
LocationP583Intervention delivered at homeDurationP5922 years		Provider	-	Not reported			
Duration P592 2 years		Method of delivery	-	Not applicable			
		Location	P583	Intervention delivered at home			
Intensity – Not applicable		Duration	P592	2 years			
		Intensity	_	Not applicable			

Bibliographic reference	Lajoie P, Aubin D, Gingras V et.al 2015. The IVAIRE projecta randomize controlled study of the impact of ventilation on indoor air quality and the respiratory symptoms of asthmatic children in single family homes. Inde air 25(6):582-97.				
	Tailoring/adaptation	_	Not applicable		
	Modifications	_	Not applicable		
	Planned treatment fidelity	-	Not applicable		
	Actual treatment fide	elity –	Not applicable		
	Other details	-	None		
Follow up	2 years				
Study Methods	Method of randomisation	Not reported			
	Method of allocation concealment	used for allocation	rated list of random numbers was n. Participants allocated using a ation code for each participant.		
	Statistical method(s) used to analyse data	used to evaluate t change from Yeau health variables ir	Mixed linear models with repeated measures were used to evaluate the impact of the intervention on the change from Year 1 to Year 2 in environmental and health variables in the intervention group compared with the control group after adjustment for confounding variables		
	Unit of allocation	Individual			
	Unit of analysis	Individual			
	Attrition	Number of participants completing the study: 82	Reasons for not completing the study: 1 abandoned study		
Health outcomes measures and effect size.	 CI) adjusted for age, Primary outcome Secondary outcome episode of wheez questionnaire; me the Asthma Quiz, as the mean peak 	gender, parents' level of – mean number of days mes – proportion of child ting during the previous ean number of months v mean number of days < expiratory flow rate (lit	symptoms and PEFR. Means (95% of education and eczema. s with symptoms per 14 days dren with occurrence of at least one 12 months measured by ISAAC vith asthma control measured with with use of relief medication as well ers/minute) measured twice daily		
	using the Truzone	•			
	Health outcome	Intervention group	Control group		
	Asthma (number of days with symptoms per 14 days) mean (SE) baseline	5.7 (0.5) n=43	5.6 (0.6) n=40		
	Asthma (number of days with symptoms per 14 days) mean (SE) 2 years	4.4 (0.8) n=37	4.1 (0.9) n=32		

Bibliographic reference	Lajoie P, Aubin D, Gingras V et.al 2015. The IVAIRE projecta randomized controlled study of the impact of ventilation on indoor air quality and the respiratory symptoms of asthmatic children in single family homes. Indoo air 25(6):582-97.					
	Rhinitis (children with symptoms) % (SE)	78.8	9 (9.5) n=43	84.6 (10.0) n=39		
	Peak expiratory flow rate (PEFR) (L/min) mean (SE)	232.	1 (32.9) n=20	246.5 (35.5) n=21		
Risk of bias	Outcome		Judgement	Comments		
(ROB)	Random sequence generation		Unclear	Not reported		
	Allocation concealment		Low	Computer-generated list of random numbers was used for allocation		
	Blinding of participa and personnel	nts	High	Unblinded randomised controlled trial		
	Blinding of outcome assessment		Low	Environmental and clinical data were captured blind by two research assistants		
	Incomplete outcome data		Low	1.2% total loss to follow up. Loss unlikely to affect estimate		
	Selective reporting		Low	Pre-specified outcomes reported		
	Other sources of bia	as	None	None		
Overall ROB	Low					
Source of funding	Financial support for this study was provided by the National Research Council of Canada through the Government of Canada's Clean Air Agenda, the Ministere de la sante et des services sociaux du Quebec, the Canada Mortgage and Housing Corporation and Health Canada.					
Comments	None					

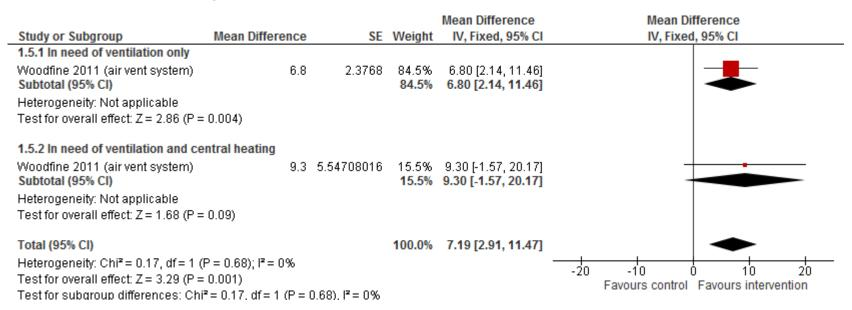
Appendix E: Forest plots

E.1 Asthma, respiratory health, and atopic disease (rhinitis)*

	Ex	perimental			Control		Mean Difference	Mean Difference
Study or Subgroup	Mean	SD	Total	Mean	SD	Total	IV, Fixed, 95% CI	IV, Fixed, 95% CI
1.2.1 Asthma (mean symptom days pe	er 14 day	1)						
Lajoie 2015 (heat recovery ventilator)	-1.3	4.86621	37	-1.5	5.091169	32	0.20 [-2.16, 2.56]	t
1.2.2 Respiratory health (PEFR)								
Lajoie 2015 (heat recovery ventilator)	-232.1	147.1333	20	-246.5	162.6814	21	14.40 [-80.46, 109.26]	
1.2.3 Rhinitis								
Lajoie 2015 (heat recovery ventilator)	78.8	62.3	43	84.6	62.45	39	-5.80 [-32.83, 21.23]	
								-100 -50 0 50 100 Favours intervention Favours control

*Lower values favour intervention; we sign inverted values for respiratory health to plot on the same graph

E.2 Health related quality of life (asthma related)



36

Appendix F: **GRADE profiles**

Quality assessment						No of people		Effect			
No of studies	Design	Risk of bias	Inconsistency	Indirectness	Imprecision	Other considerations	Ventilation versus control	Control	Relative (95% Cl)	Absolute	Quality
HRQoL - overall asthma scale group specific (follow-up 12 months; Better indicated by higher values)											
Woodfine 2011	randomised trials	no serious risk of bias ¹	no serious inconsistency²	no serious indirectness ³	no serious imprecision⁴	none	88	92	-	MD 7.19 higher (2.91 to 11.47 higher)	HIGH
HRQoL - ov	HRQoL - overall asthma scale group specific - In need of ventilation only (follow-up 12 months; Better indicated by higher values)										
Woodfine 2011	randomised trials	no serious risk of bias ¹	no serious inconsistency ²	no serious indirectness ³	no serious imprecision ⁴	none	69	70	-	MD 6.8 higher (2.14 to 11.46 higher)	HIGH
HRQoL - overall asthma scale group specific - In need of ventilation and central heating (follow-up 12 months; Better indicated by higher values)											
Woodfine 2011	randomised trials	no serious risk of bias ¹	no serious inconsistency²	no serious indirectness ³	serious⁵	none	19	19	-	MD 9.3 higher (1.57 lower to 20.17 higher)	MODERATE
Asthma (mean symptom days per 14 days) (follow-up 2 years; Better indicated by lower values)											
Lajoie 2015	randomised trials	no serious risk of bias ¹	no serious inconsistency ²	no serious indirectness ³	no serious imprecision ⁴	none	43	32	-	MD 0.2 higher (2.16 lower to 2.56 higher)	HIGH
Respiratory health (PEFR) (follow-up 2 years; Better indicated by higher values)											
Lajoie 2015	randomised trials	no serious risk of bias	no serious inconsistency ²	no serious indirectness ³	serious ⁶	none	20	21	-	MD 14.4 lower (109.26 lower to 80.46 higher)	MODERATE
Rhinitis (% children) (follow-up 2 years; Better indicated by lower values)											
Lajoie 2015	randomised trials	no serious risk of bias ¹	no serious inconsistency ²	no serious indirectness ³	serious ⁷	none	43	39	-	MD 5.8 lower (32.83 lower to 21.23 higher)	MODERATE

[Indoor air quality at home]: evidence reviews for [design and use of ventilation] DRAFT [June 2019]

¹ Not downgraded - study judged low risk of bias

² Not applicable - single study

³ Not downgraded - study met eligibility criteria as per protocol
 ⁴ Not downgraded - confidence interval is precise does not cross lines of appreciable benefit or harm (0.5 SD of control either side; default minimal important difference for mean difference)

⁵ Downgraded once - the higher confidence interval crosses the line of appreciable benefit of 2.8 (0.5 SD of control; default minimal important difference for mean difference)

⁶ Downgraded once - the lower confidence interval crosses the line of appreciable benefit of 81.3 (0.5 SD of control; default minimal important difference for mean difference) ⁷ Downgraded once - the lower confidence interval crosses the line of appreciable benefit of 31.2 (0.5 SD of control; default minimal important difference for mean difference)

Appendix G: Health economic evidence study selection

Appendix H: Health economic evidence tables

Appendix I: Health economic evidence profiles

Appendix J: Health economic analysis

Appendix K: Excluded studies

K.1 Public health studies

	Bibliography	Reason for exclusion
1	Francisco PW, Jacobs DE, Targos L, Dixon SL, Breysse J, Rose W, and Cali S (2017) Ventilation, indoor air quality, and health in homes undergoing weatherization. Indoor air 27(2), 463-477	Study does not contain any of the outcomes of interest
2	Marsik Tom, and Johnson Ron (2008) Use of Simulink to evaluate the air-quality and energy performance of HRV-equipped residences in Fairbanks, Alaska. Energy & Buildings 40(8), 1605-1613	Study setting – study conducted in Alaska, objective to evaluate intervention in very cold climate
3	Perino M, and Heiselberg P (2009) Short-term airing by natural ventilation - modeling and control strategies. Indoor air 19(5), 357-80	Study does not contain any of the outcomes of interest
4	Sharpe Richard A, Thornton Christopher R, Nikolaou Vasilis, and Osborne Nicholas J (2015) Fuel poverty increases risk of mould contamination, regardless of adult risk perception & ventilation in social housing properties. Environment international 79, 115-29	Study does not contain any of the outcomes of interest - Reported outcomes visible mould and mould odour
5	Underhill L J, Fabian M P, Vermeer K, Sandel M, Adamkiewicz G, Leibler J H, and Levy J I (2018) Modeling the resiliency of energy-efficient retrofits in low-income multifamily housing. Indoor air 28(3), 459- 468	Study does not contain any of the outcomes of interest - Reported outcomes PM2.5, and NO2

K.2 Economic studies

Appendix L: Research recommendations

L.1.1 Air exchange rate and the quality of indoor air at home

Population	Homes			
Intervention	Different air exchange rates			
Comparison	No intervention			
Outcomes	Levels of indoor air pollutants such as particulate matter, nitrogen dioxide, VOCs and PAHs			
Study design	Before and after study			
Time frame	At least 6 months			

Rationale: evidence reviews showed the importance of ventilation as a means to reduce exposure to indoor air pollutants and associated health problems. However, the focus on draught proofing homes and making them energy efficient has reduced ventilation. Evidence about the benefits and harms of different air exchange rates would improve understanding of minimum thresholds that would inform designers and builders.

Appendix M: Expert testimony

Health effects of home energy efficiency interventions in England

James Milner, LSHTM



NICE PHAC on 'Indoor air quality at home' Tuesday 20 November 2018

44

Context



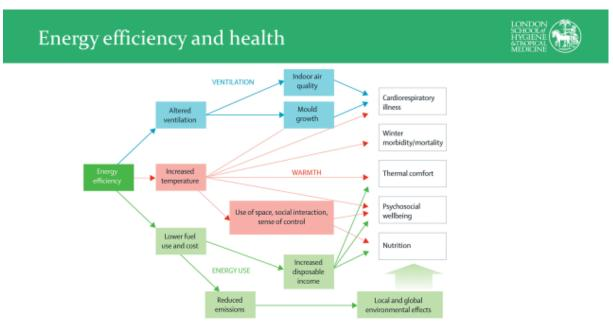
Housing is responsible for roughly a quarter of UK CO2 emissions

UK committed to improving energy efficiency of nearly all dwellings by 2030

There is evidence that this may improve population health (\downarrow ambient air pollution, \uparrow winter temperature)

However, there is also potential for adverse effects († indoor-generated pollutants)

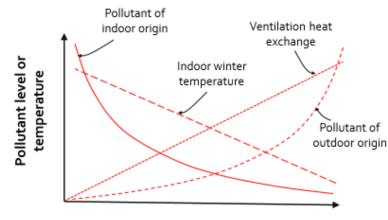
There is currently little guidance for installers on provision of adequate ventilation



Energy, energy efficiency, and the built environment. Wilkinson et al 2007

Housing energy and health 'trade-offs'





Ventilation rate

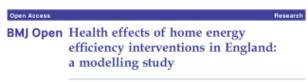
Background to the work



Collaboration between LSHTM and UCL (lead author: Ian Hamilton)

Based on the 'Health Impact of Domestic Energy Efficiency Model' (HIDEEM)

Aim: To assess potential public health impacts of changes to indoor air quality and temperature due to energy efficiency retrofits in English dwellings to meet 2030 carbon reduction targets.



lan Hamilton,¹ James Milner,² Zeid Chalabi,² Payel Das,³ Benjamin Jones,⁴ Clive Shrubsole,³ Mike Davies,³ Paul Wilkinson²

The HIDEEM model



- Model originally developed for DECC (now BEIS)
- Now linked to the National Household Model
- Used for economic modelling to support NICE guidance on 'Excess winter deaths and illness and the health risks associated with cold homes'
- Based on the English Housing Survey (EHS)
- Assesses the impacts of user-specified home energy efficiency interventions
- Two main components: (1) building physics model, (2) health impact model
- Also includes costs (intervention, energy savings, health care)

rgy Efficie Merci Pollutan Source • • Policy prioritie 00 V00 NO. 1 Scale of intervention Radon PM2.5 ETS Building aracterist GHG contributions ţ idoor Ai Ventilation Quality usi Stroke Ŀ. Stoc Mortality impacts Fabric Cardio-pulmonary Eve in Heat Svate Cardio-Type & humi Morbidity impacts Respirato Cost & ability to p Fuels Mould growth Montal Health Disease Population Socio-econor status **Births and deaths**

The HIDEEM model

The HIDEEM model

Building physics model:

- Indoor exposures based on CONTAM modelling
 - Particulate air pollution (PM2.5)
 - Secondhand tobacco smoke (STS)
 - o Radon
 - Mould
- Cold (standardized internal temperature, SIT) based on empirical relationship with E-value
- Energy
 - Fabric- and ventilation-related heat losses
 - Demand for space heating

The HIDEEM model

Health impact model:

- · Mortality impacts based on life tables (but applied to each individual)
- · Morbidity based on simpler methods:
 - YLD using Global Burden of Disease data
 - changes in disease prevalence
- Exposure-response functions from literature
- · Time lags included where appropriate
- Outputs are changes in quality-adjusted life years (QALYs)





Methods



- · Home energy efficiency measures installed where needed:
 - Loft insulation (5.3 million)
 - Cavity wall insulation (6.6 million)
 - Solid wall insulation (5.7 million)
 - Double glazing (2.4 million)
 - Condensing boilers (10.7 million)
 - Gas central heating (0.3 million)
 - Draught proofing (3.9 million)
- Broadly consistent with UK's 2030 targets
- · Interventions installed instantaneously
- 50 year follow-up period

Scenarios

Three scenarios:

- Regulation: fabric (insulation etc) and ventilation (trickle vents, extract fans) retrofits installed assuming building regulations are met
- Installer discretion: as scenario (1) but with additional ventilation only for homes at risk of poor ventilation
- 3. No added ventilation: as scenario (1) but with no additional ventilation to illustrate the potential risk of weak regulations and non-compliance

Results

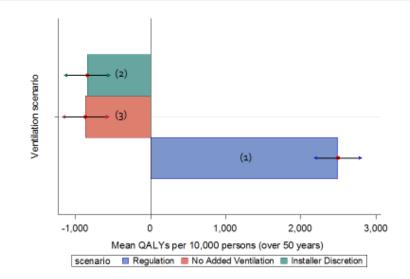


Exposure	Baseline	Regulation (1)	Installer discretion (2)	No added ventilation (3)
SIT (°C)	17.8	18.1	18.1	18.1
STS*	0.5	0.5	0.7	0.7
Indoor PM2.5 (µg m-3)	9.4	4.6	10.6	11.0
Outdoor PM2.5 (µg m³)	6.2	6.8	5-9	5.8
Radon (Bq m ⁻³)	22.9	22.4	34.2	35.0
Mould (% with MSI>1)	14.9	12.3	18.5	18.8

*STS: 1 = average for smoking household

Results





Results



The **Regulation** scenario (1) had positive net effects on mortality and morbidity of <u>2,241 QALYs</u> per 10,000 persons over 50 years due to improved temperatures and reduced exposure to indoor pollutants, but increased exposure to outdoor–generated PM2.5.

The **Installer discretion** scenario (2) resulted in <u>-539 QALYs</u> per 10,000 persons due to an increase in indoor exposures despite targeting

The **No added ventilation** scenario (3) resulted in <u>-728 QALYs</u> per 10,000 persons due to an overall increase in indoor pollutant exposures

Summary of main findings



Substantial benefits to health <u>as long as</u> ventilation is not reduced (i.e. Building Regulations are met)

There is potential for large adverse impacts on indoor air quality and health without additional ventilation

Targeting only homes at risk of poor ventilation is not enough to mitigate these impacts

Key modelling uncertainties



- · Toxicity of particles from indoor sources
 - Epidemiological evidence mostly based on ambient PM_{2.5} exposure
 - o Toxicity assumptions critical to balance of risks and benefits
- Cold-related deaths
 - Epidemiological evidence mostly based on short-term (time series) studies
 - o Vulnerable people likely to have shorter life expectancy than average
 - Therefore, life table-based estimates of cold impacts likely to be overestimated

Conclusions



If properly implemented, increasing home energy efficiency is likely to be net beneficial for health

But there are potential adverse health impacts if compensatory purpose-provided ventilation is not provided

Maximising health benefits requires careful understanding of the balance of changes in pollutant exposures

Results highlight the importance of ventilation to mitigate the risk of poor indoor air quality



The study attempted to combine validated models and the best available evidence

But important limitations, eg...

Limitations

- Epidemiological evidence of varying certainty
- No changes in future mortality rates
- No future reductions of ambient PM2.5

Results should be viewed as indicative



Thank you james.milner@lshtm.ac.uk

Hamilton I, Milner J, Chalabi Z, et al. Health effects of home energy efficiency interventions in England: a modelling study. BMJ Open 2015;5:e007298. doi:10.1136/bmjopen-2014-007298