National Institute for Health and Care Excellence

Final

Perioperative care in adults

[L] Evidence review for management systems to promote safety in operating theatres

NICE guideline NG180

Evidence reviews underpinning recommendations 1.4.8 and 1.4.9 in the NICE guideline

August 2020

Final

This evidence review was developed by the National Guideline Centre



Perioperative care: FINAL

Disclaimer

The recommendations in this guideline represent the view of NICE, arrived at after careful consideration of the evidence available. When exercising their judgement, professionals are expected to take this guideline fully into account, alongside the individual needs, preferences and values of their patients or service users. The recommendations in this guideline are not mandatory and the guideline does not override the responsibility of healthcare professionals to make decisions appropriate to the circumstances of the individual patient, in consultation with the patient and, where appropriate, their carer or guardian.

Local commissioners and providers have a responsibility to enable the guideline to be applied when individual health professionals and their patients or service users wish to use it. They should do so in the context of local and national priorities for funding and developing services, and in light of their duties to have due regard to the need to eliminate unlawful discrimination, to advance equality of opportunity and to reduce health inequalities. Nothing in this guideline should be interpreted in a way that would be inconsistent with compliance with those duties.

NICE guidelines cover health and care in England. Decisions on how they apply in other UK countries are made by ministers in the <u>Welsh Government</u>, <u>Scottish Government</u>, and <u>Northern Ireland Executive</u>. All NICE guidance is subject to regular review and may be updated or withdrawn.

Copyright

© NICE 2020. All rights reserved. Subject to Notice of rights.

ISBN: 978-1-4731-3827-8

Contents

1	Intra	operati	ive management systems	6
	1.1		w question: What is the clinical and cost effectiveness of management ns to promote safety in operating theatres?	6
	1.2	Introdu	uction	6
	1.3	PICO	table	6
	1.4	Clinica	al evidence	7
		1.4.1	Included studies	7
		1.4.2	Excluded studies	7
		1.4.3	Summary of clinical studies included in the evidence review	8
		1.4.4	Quality assessment of clinical studies included in the evidence review	12
	1.5	Econo	mic evidence	16
		1.5.1	Included studies	16
		1.5.2	Excluded studies	16
	1.6	Evider	nce statements	17
		1.6.1	Clinical evidence statements	17
		1.6.2	Health economic evidence statements	18
	1.7	The co	ommittee's discussion of the evidence	19
		1.7.1	Interpreting the evidence	19
		1.7.2	Cost effectiveness and resource use	20
		1.7.3	Other factors the committee took into account	20
Аp	pendi	ces		32
	Appe	endix A:	Review protocols	32
	Appe	endix B:	Literature search strategies	40
		B.1 CI	linical search literature search strategy	40
		B.2 H	ealth Economics literature search strategy	45
	Appe	endix C:	Clinical evidence selection	50
	Appe	endix D:	Clinical evidence tables	51
	Appe	endix E:	Forest plots	61
	Appe	endix F:	GRADE tables	63
	Appe	endix G	Health economic evidence selection	65
	Appe	endix H:	Health economic evidence tables	66
	Appe	endix I:	Excluded studies	67
		I.1 Ex	xcluded clinical studies	67
		12 F	xcluded health economic studies	70

Perioperative care: FINAL Intraoperative management systems

1 Intraoperative management systems

1.1 Review question: What is the clinical and cost effectiveness of management systems to promote safety in operating theatres?

1.2 Introduction

Safety management systems aim to mitigate risk for patients undergoing invasive procedures. They do this by highlighting safe practice. They are particularly beneficial in pressured environments to ensure all integral aspects of care are considered. The World Health Organisation (WHO) safety checklist is the commonly used operative safety management system in the United Kingdom. It was introduced to encourage and support team working and communication, flatten hierarchy and empower staff to speak up with concerns.

The WHO safety checklist is mandated across the country and is a three staged check. The three stages carried out with multiple members of the operating team are in the anaesthetic room, before the start of surgery and immediately postoperatively. Part of the checklist also includes a team brief and team debrief. There may be local deviations governed by local policy, these fluctuations are dependent on previous lessons learnt or types of surgery such as day case.

The effectiveness of the checklist may be affected by attitudes and behaviours around its appropriate utilisation. These attitudes are important in ensuring compliance and determining whether the use of safety management systems actually reduce errors would confirm its validation.

1.3 PICO table

For full details see the review protocol in appendix A.

Table 1: PICO characteristics of review question

Population	Adults 18 years and over having surgery.
Intervention	Management systems: World Health Organisation (WHO) surgical safety checklist national safety standards for invasive procedures pre-surgery briefings post-surgical debrief combinations of these interventions
Comparison	no management system (usual care)each other
Outcomes	Critical outcomes: • health-related quality of life • mortality • patient, family and carer experience of care • adverse events and complications • Clavien-Dindo, postoperative morbidity score (POMS) • never events • serious incidents • compliance

	Important outcomes: Important outcomes: Inspiral stay Inspiral readmission Inspiral readmission ICU length of stay (planned and unplanned)
Study design	Randomised controlled trials (RCTs), systematic reviews of RCTs. Observational studies if no RCT evidence is identified.

1.4 Clinical evidence

1.4.1 Included studies

Five studies on four randomised controlled trials were included in the review;^{23, 26, 44, 46, 81} these are summarised in Table 2 below. Evidence from these studies is summarised in the clinical evidence summary below (Table 3).

See also the study selection flow chart in appendix C, study evidence tables in appendix D, forest plots in appendix E and GRADE tables in appendix F.

1.4.2 Excluded studies

See the excluded studies list in appendix I.

Summary of clinical studies included in the evidence review

Study	Intervention and comparison	Population	Outcomes	Comments
Calland 2011 ²³	Pre-surgery briefing/ national safety standards for invasive procedures: Preoperative steps included a briefing with instructions of all team members, review of patient's history, laboratory, and radiographic studies, and discussion of any unusual case circumstances such as need for an intraoperative cholangiogram. Surgeons in the intervention group were provided instructions on the use of checklist and reminded of the need to review the review before each case. In addition a checklist copy was posted on the anaesthesia monitor in the operating room discussing cases and participants were instructed to use call-and-repeat method to ensure critical steps from the checklist were neither omitted nor performed suboptimally. N=33 Usual care: Attending surgeons and operating teams in the control	All adult non-emergent LC (laparoscopic cholecystectomy) cases at the academic tertiary care centre institution were screened for study eligibility from April 2001 to July 2002. Age: not reported Country: USA	 Post-operative length of stay (1 day) Post-operative length of stay (2 days) Post-operative length of stay (2 -7 days) Hospital readmission 	RCT

Study	Intervention and comparison	Population	Outcomes	Comments
Study Chaudhary 2015 ²⁶	Intervention and comparison group performed the LC procedure in their normal fashion without any normalized checklist or pre-briefing N=32 WHO Surgical safety checklist: Modified WHO checklist ti includes the	All patients undergoing a surgical procedure between February 2012 and April	 Mortality Complications (total)	RCT Compliance was reported as a
	preoperative (sign in), intra- operative (time out) and postoperative (sign out) periods. 1. Sign in phase—whether the imaging studies had been discussed with a radiologist. 2. Time out phase—whether prophylactic measures against deep venous thrombosis had been administered when indicated. The checklist was used on three separate occasions: before anaesthesia (sign in), before the skin incision (time out) and before the patient was shifted out of the operating room (sign out). The surgical resident (and not the nurse as in the WHO study) was responsible for the completion of the checklist. N=350 Usual care: not specified	2013 were included in a prospective, randomized and controlled trial. Age: Intervention group: 50; control group 48 Country: India	 Clavien-Dindo 3 – 4 Compliance Length of hospital stay 	proportion within the intervention group.

Study	Intervention and comparison	Population	Outcomes	Comments
	N=350			
Haugen 2015 ⁴⁴ (Haugen 2019 ⁴⁶)	who surgical safety checklist: The WHO SSC was first adapted to fit into the Norwegian surgical care pathway. In the Norwegian checklist version, items to prevent hypothermia are listed both under the Sign in and under Time out parts. The Checklist consisted of 20 items and as per WHO guidelines was performed at 3 critical steps of the surgical procedure: the "sign in" before induction of anaesthesia, the "time out" before start of surgery, and the "sign out" before the head surgeon left the operating room. N=2304 Usual Care: not specified N=1398	Patients of all age groups and elective or emergency surgery were included. Mean age (SD): 54.2 years (23.2) Norway	 Mortality Complications Length of hospital stay Compliance 	Haugen 2019 secondary analysis from parent study (Haugen 2015). Two studies have been merged for analysis. Cluster RCT Compliance was reported as a proportion within the intervention group.
Naidoo 2017 ⁸¹	WHO surgical safety checklist: The intervention on the use of the Modified Surgical Safety Checklist (MSSCL)	Study sites were 18 hospitals offering maternal surgical services in the public health sector.	Mortality	All outcomes were reported as change in incidence rate (RR) per 1000 procedures, intervention group vs control from baseline to

Study Intervention and compari	son Population	Outcomes	Comments
consisted of training by the principal investigator of doc and nurses working in maternity operating theatre during May 2013. The MSS used was the SSCL adapted the provincial health department of the Western Cape Province of SA and further modified by the investigator (deleted an iter scalp vein electrodes). The MSSCL consists of three sections, the sign-in phase, time-out phase and the sign phase. Before induction of anaesthesia (sign in) - Durit this phase the identity of the woman, the procedure and consent is confirmed. The anaesthetist and paediatric midwife confirm that the anaesthetic and neonatal safety checks are complete with no problems. Before the skin incision (time out) - The occurs after induction of the anaesthetic. During this phase all members would have introduced themselves. The patient identity and procedure are again confirmed. Before patient leaves the operating room (sign out) - This occur after induction of the anaesthetic. During this phase all members would have	Public sector hospitals were stratified into district hospitals (DHs) or regional hospitals (RHs), with the CL DHs being further classified as large or small based on the number of CDs performed per month. Further geographical stratification occurred based on the three demarcated health areas in the province the Age: not reported Country: South Africa e s and e s are e the gree the gree the gree the the the the the the the	 Complications (surgical) Complications (Intraoperative) ICU admission 	post intervention. Cluster RCT

Study	Intervention and comparison	Population	Outcomes	Comments
	introduced themselves. The patient identity and procedure are again confirmed. The surgeon reviews whether additional procedures are planned and whether there are concerns about the placental site. N=9 Usual care: not specified N=9			

See appendix D for full evidence tables.

1.4.4 Quality assessment of clinical studies included in the evidence review

Table 3: Clinical evidence summary: World Health Organisation compared to usual care

Table of Chillean Straches can		oaim organication o	omparou to a		summary. World meanin organisation compared to usual care			
	No of			Anticipated absolute effects				
Outcomes	Participants Quality of the Relative (studies) evidence effect (GRADE) (95% CI)	Risk with Control	Risk difference with WHO versus usual care (95% CI)					
Mortality	4511	⊕⊕⊝⊝ RR 0.61 M		Moderate				
	(2 studies) LOW1,2 30 days due to risk of bias, imprecision	due to risk of bias,	(0.41 to 0.88)	58 per 1000	23 fewer per 1000 (from 7 fewer to 34 fewer)			
Complications	4402	$\oplus\Theta\Theta\Theta$	RR 0.65	Moderate				
	(2 studies) 30 days	VERY LOW1,3 due to risk of bias, inconsistency	(0.61 to 0.69)	660 per 1000	231 fewer per 1000 (from 205 fewer to 257 fewer)			
Complications (Clavien-Dindo	700	$\oplus \oplus \ominus \ominus$	RR 0.7	Moderate				

	No of			Anticipated abs	solute effects
Outcomes	Participants (studies) Follow up	Quality of the evidence (GRADE)		Risk with Control	Risk difference with WHO versus usual care (95% CI)
Grade III-IV)	(1 study) 30 days	LOW1,2 due to risk of bias, imprecision	(0.54 to 0.89)	331 per 1000	99 fewer per 1000 (from 36 fewer to 152 fewer)
Length of hospital stay	3811 (1 study)	⊕⊕⊕ HIGH		The mean length of hospital stay in the control groups was 7 days.	The mean length of hospital stay in the intervention groups was 0.8 lower (1.49 to 0.11 lower)

⁽a) Downgraded by 1 increment if the majority of the evidence was at high risk of bias, and downgraded by 2 increments if the majority of the evidence was at very high risk of bias.

Table 4: Clinical evidence summary: Surgical safety standards compared to usual care

	No of			Anticipate	ed absolute effects
Outcomes	Participants (studies) Follow up	Quality of the evidence (GRADE)	Relative effect (95% CI)	Risk with Control	Risk difference with Surgical safety standards versus usual care (95% CI)
Postoperative length of stay (number	47	$\oplus \ominus \ominus \ominus$	RR 1.02	Moderate	
of patients with same day discharge)	(1 study)	VERY LOW1,2 due to risk of bias, imprecision	(0.59 to 1.29)	696 per 1000	14 more per 1000 (from 285 fewer to 202 more)
Postoperative length of stay (number	47	$\oplus\Theta\Theta\Theta$	RR 0.68	Moderate	
of patients with next day discharge)	(1 study)	VERY LOW1,2 due to risk of bias, imprecision	(0.21 to 1.64)	304 per 1000	97 fewer per 1000 (from 240 fewer to 195 more)
Postoperative length of stay (number	47	⊕⊖⊖ Peto OR		Moderate	
of patients with 2-7 days discharge)	(1 study)	VERY LOW1,2	7.4	0 per	Not-estimable

⁽b) Downgraded by 1 increment if the confidence interval crossed one MID or by 2 increments if the confidence interval crossed both MIDs.

⁽c) Downgraded by 1 or 2 increments because: The point estimate varies widely across studies, unexplained by subgroup analysis. The confidence intervals across studies show minimal or no overlap, unexplained by subgroup analysis Heterogeneity, I2=50%, p=0.04, unexplained by subgroup analysis.

	No of	Quality of the evidence (GRADE)	Relative effect (95% CI)	Anticipated absolute effects		
Outcomes	Participants (studies) Follow up			Risk with Control	Risk difference with Surgical safety standards versus usual care (95% CI)	
		due to risk of bias, imprecision	(0.45 to 122.11)	1000		
Readmission	47	$\oplus \ominus \ominus \ominus$	Peto OR	Moderate		
	(1 study) VERY LOW1,2 7.09 30 days due to risk of bias, (0.14 to imprecision 357.5)		(0.14 to	0 per 1000	Not-estimable	

⁽a) Downgraded by 1 increment if the majority of the evidence was at high risk of bias, and downgraded by 2 increments if the majority of the evidence was at very high risk of bias.

See appendix F for full GRADE tables.

Table 5: Evidence not suitable for GRADE analysis: WHO checklist compared to usual care

Outcome	Study (no. of participants)	Risk of bias	Usual care results	Intervention results	P value	
Length of hospital stay (days)	Chaudhary 2015 (700)	High	9 (median)	9 (median)	0.54	
Mortality	Naidoo 2017 (47 medical centres)	High				
Complications (surgical)		High	Change in incidence rate per 10 group vs control from baseline to IRR: 0.592 95% CI (0.323 - 1.085)	0.090		

⁽b) Downgraded by 1 increment if the confidence interval crossed one MID or by 2 increments if the confidence interval crossed both MIDs

Outcome	Study (no. of participants)	Risk of bias	Usual care results	Intervention results	P value
Complications (intraoperative)		High	Change in incidence rate per 1000 procedures, intervention group vs control from baseline to post intervention IRR: 1.154 95% CI (0.8 - 1.664)		0.443
ICU admission (referral to higher level of care)		High	Change in incidence rate per 10 group vs control from baseline to IRR: 1.409 95% CI (1.066 - 1.862)	0.016	
Compliance	Chaudhary 2015 (700)	High	Fully completed checklist 85% (n=298) Partially completed checklist (at least one of the items filled) 10% (n=34) Not completed checklist (none of the 24 items filled) 5% (n=18)		n/a
	Haugen 2019 ⁴⁶ (3702)	High	Surgical Safety Checklist compliance: none of the three (sign in, time out, sing out) parts used: 256 1 part used:109 2 parts used: 196 3 parts used: 1743 any parts used: 2048		n/a

1.5 Economic evidence

1.5.1 Included studies

No health economic studies were included.

1.5.2 Excluded studies

No relevant health economic studies were excluded due to assessment of limited applicability or methodological limitations.

See also the health economic study selection flow chart in Appendix G:.

1.6 Evidence statements

1.6.1 Clinical evidence statements

No evidence was found for was found for health-related quality of life, patient/family/ carer experience of care, never events, serious incidents and ICU length of stay.

WHO checklist compared to usual care

Mortality

Two studies found a clinically important benefit of WHO on mortality compared to usual care (2 studies, n=4511, low quality of evidence).

Adverse events

Two studies found a clinically important benefit of on complications WHO compared to usual care (2 studies, n=4402, very low quality of evidence).

A single study demonstrated a clinically important benefit of WHO on complications (Clavien-Dindo grade 3-4) compared to usual care (1 study, n=700, low quality of evidence).

Length of hospital stay

One study showed no clinically important difference of WHO for length of hospital stay compared to usual care (1 study, n=3811, high quality of evidence)

Outcomes not suitable for GRADE analysis:

One study showed no statistically significant difference between WHO checklist and usual care for mortality (reported as change in incidence rate per 1000 procedures) (1 study, n=47 medical centres, high risk of bias).

One study showed no statistically significant difference between WHO checklist and usual care for surgical complications (reported as change in incidence rate per 1000 procedures) (1 study, n=47 medical centres, high risk of bias).

One study showed no statistically significant difference between WHO checklist and usual care for intraoperative complications (reported as change in incidence rate per 1000 procedures) (1 study, n=47 medical centres, high risk of bias).

One study showed a statistically significant difference between WHO checklist and usual care for ICU admissions (reported as change in incidence rate per 1000 procedures) (1 study, n=47 medical centres, high risk of bias).

One study showed no statistically significant difference between WHO checklist and usual care for length of hospital stay (1 study, n=700, high risk of bias).

Two studies reported compliance, but these results could not be compared to usual care (n=4402, high risk of bias)

Surgical safety standards compared to usual care.

Length of hospital stay

One study showed no clinically important difference between surgical safety standards and usual care on postoperative length of stay (number of patients with the same day discharge), (1 study, n=47, very low quality of evidence)

Perioperative care: FINAL Review protocols

A single study showed a clinically important benefit of surgical safety standards on postoperative length of stay (number of patients with next day discharge) compared to usual care (1 study, n=47, very low quality of evidence)

One study reported no clinically important difference between surgical safety standard and usual care for postoperative length of stay (number of patients with next day discharge) (1 study, n=47, very low quality of evidence)

One study reported a clinically important benefit with surgical safety standard for postoperative length of stay (number of patients with discharge at days 2 to 7) compared to usual care (1 study, n=47, very low quality of evidence)

Readmissions

One study reported a clinically important harm for readmission comparing surgical safety standard to usual care (1 study, n=47, very low quality of evidence)

1.6.2 Health economic evidence statements

• No relevant economic evaluations were identified.

1.7 The committee's discussion of the evidence

Please see recommendations 1.4.8 – 1.4.9 in the guideline.

1.7.1 Interpreting the evidence

1.7.1.1 The outcomes that matter most

The committee considered that the purpose of this review was to assess the efficacy of safety management systems, which aim to mitigate risk for patients undergoing invasive procedures. As such, the critical outcomes for decision making to be health-related quality of life, mortality, patient, family and carer experience of care, adverse events and complications, never events, serious incidents and compliance. Length of hospital stay, unplanned intensive care unit admission, length of stay in intensive care unit and hospital readmission were also thought to be important outcomes.

A Never Event is a term used to describe certain serious patient safety incidents which can occur in hospital. What sets Never Events apart from other types of serious incidents is that they are regarded as being wholly preventable when appropriate safety protocols are followed by healthcare professionals.

No evidence was identified for critical outcomes such as health-related quality of life, patient family and carer experience of care, never events, serious incidents, compliance. No evidence was identified for important outcomes such as unplanned ICU admission, and ICU length of stay.

While there was evidence for critical outcomes such as mortality and complications, the committee suggested that Never Events should also be considered when reviewing surgical safety checklists. The committee stressed that there is still some work to be done to identify the reasons that Never Events still occur and how they occurred in the presence of the checklist.

1.7.1.2 The quality of the evidence

The quality of evidence that was suitable for GRADE ranged from very low to high. The majority of outcomes were graded as very low quality. This was mostly due to risk of bias, inconsistency and impression. Only length of hospital stay had high quality of evidence, however, there was no clinically important difference for this outcome. As such, the committee felt that they could not make any strong recommendations based on the evidence presented alone.

Outcomes which were not suitable for GRADE analysis were all high risk of bias.

1.7.1.3 Benefits and harms

The committee discussed the evidence on effectiveness of management systems to promote safety in operating theatres.

The committee discussed the evidence from two studies showing reduced mortality, and total number of complications while using WHO SSC compared to usual care. This benefit was considered by the committee to be clinically important.

The committee also discussed the evidence from one study showing reduced complications (Clavien-Dindo grade 3-4) while using WHO SSC compared to usual care. This benefit was considered by the committee to be clinically important.

Evidence reviewed by the committee showed no clinically important difference in length of stay between WHO checklist compared to usual care.

The committee also discussed the evidence from one study showing no clinically important difference in postoperative length of stay between surgical safety standards compared to usual care.

Evidence reviewed by the committee from one study showed an increased risk of readmission with surgical safety checklist, although the committee noted the very low quality of the outcome due to risk of bias and significant imprecision resulting from a small sample size and low event rate.

The committee noted that on the balance of the evidence presented and consensus agreement, the WHO surgical safety checklists has a real capacity to reduce mortality and complication rate. The committee considered that this benefit was more significant than the potential increased rate of readmissions reported by one study, and supported a recommendation for the WHO checklists. Although not directly reported by the studies included in the review, the committee agreed that surgical safety checklists may have the capacity to reduce the occurrence of Never Events. The committee considered that this may reduce the risk of serious patient harm or death. The committee were unaware of any harms associated with the checklists.

1.7.2 Cost effectiveness and resource use

No economic evaluations were identified for this question.

There are no costs involved in the checklists themselves, although they would require some staff time to implement for every patient.

The clinical review identified a reduction in mortality due to the WHO surgical safety checklist, which would lead to additional QALYs compared to not using the checklist. Additionally, there was a reduction in complications. The committee felt that this reduction would lead to downstream savings. In particular, there was a reduction in complications that were classified as grade III-IV on the Clavien-Dindo scale. These complications would result in a very high cost, for example grade III requires a surgical, endoscopic or radiological intervention, and grade IV includes life threatening complications that would typically require intensive care. Therefore, implementing the WHO surgical safety checklist which does not require a substantial resource use can result in significant savings. This checklist is also commonly used in practice already as it is mandatory.

The committee felt that Never Events were not captured by the review but were an essential driver of the implementation of a surgical safety checklist. It was discussed that complications may be covering these events but that a recommendation to address them was essential. Although the WHO surgical safety checklist is mandatory there are still cases of Never Events occurring in England. If hospitals adapt the checklist in order to address Never Events and NHS National Patient Safety alerts then it may require some staff training on how to use the adapted checklist, but this is unlikely to lead to a significant increase in NHS costs. Surgical Never Events can include events such as wrong site surgery or retention of a foreign object post procedure. These events can have a large cost associated with them and can potentially cause serious harm or death. Therefore a recommendation that could lead to the reduction of these events will have a positive clinical impact as well as a reduction in costs.

The committee acknowledged that the recommendations would not lead to a substantial resource impact as the WHO surgical safety checklist is already mandatory in current practice.

1.7.3 Other factors the committee took into account

Committee discussed whether the term Never Events is internationally recognised as a concept and how recognised Never Events may vary. The committee suggested that from

Perioperative care: FINAL Review protocols

the available evidence, mortality and complications were the closest alternative and may inform the occurrence of Never Events.

The committee noted that safety checklists are in use across surgical teams and all members should be aware of the process. The committee noted that the recommendation was applicable to people undergoing dental surgery.

The committee was aware of literature reviewing staff attitudes towards surgical safety checklists but these did not meet this reviews inclusion criteria.

The committee agreed that a recommendation to modify the WHO checklist would enable local practices to add appropriate concepts to the WHO checklist to reduce Never Events and surgical near-misses. The committee were also aware of the National Safety Standards for Invasive Procedures (NatSSIPs). The NatSSIPs do not replace the WHO Safer Surgery Checklist. Rather, they build on it and extend it to more patients undergoing care in our hospitals.

The committee was in agreement that there is a need for full engagement/attention when completing checklists and that this may require an organisational/departmental cultural change similar to that experienced in the aviation industry

References

- 1. Abdel-Galil K. The WHO surgical safety checklist: are we measuring up? British Journal of Oral and Maxillofacial Surgery. 2010; 48(5):397-8
- 2. Ahmed K, Ashrafian H, Harling L, Patel VM, Rao C, Darzi A et al. Safety of training and assessment in operating theatres--a systematic review and meta-analysis. Perfusion. 2013; 28(1):76-87
- 3. Al Khalifa K, Al Ansari A, Violato C, Donnon T. Multisource feedback to assess surgical practice: a systematic review. Journal of Surgical Education. 2013; 70(4):475-486
- 4. Alnaib M, Al Samaraee A, Bhattacharya V. The WHO surgical safety checklist. Journal of Perioperative Practice. 2012; 22(9):289-92
- 5. Amelia Fernandez Sierra M, Del Mar Rodriguez Del Aguila M, Navarro Espigares JL, Francisca Enriquez Maroto M. Effect of patient safety strategies on the incidence of adverse events. Journal of Evaluation in Clinical Practice. 2014; 20(2):184-190
- 6. Ameryoun A, Pakpour AH, Nikoobakht M, Saffari M, Yaseri M, O'Garo KN et al. Effectiveness of an in-service education program to improve patient safety directed at surgical residents: a randomized controlled trial. Journal of Surgical Education. 2019; 23:23
- 7. Anderson C, Weber R, Patel D, Lowrance W, Mellis A, Cookson M et al. A 10-item checklist improves reporting of critical procedural elements during transurethral resection of bladder tumor. Journal of Urology. 2016; 196(4):1014-1020
- 8. Anderson M, Fitzgerald M, Martin K, Santamaria M, Arendse S, O'Reilly G et al. A procedural check list for pleural decompression and intercostal catheter insertion for adult major trauma. Injury. 2015; 46(1):42-4
- 9. Askarian M, Kouchak F, Palenik CJ. Effect of surgical safety checklists on postoperative morbidity and mortality rates, Shiraz, Faghihy Hospital, a 1-year study. Quality Management in Health Care. 2011; 20(4):293-7
- 10. Avansino JR, Javid P, Katz C, Drugas G, Goldin A. Implementation of a standardized procedural checklist in a children's hospital. American Journal of Surgery. 2011; 201(5):660-5
- 11. Babayan RK. Re: The effect of the WHO surgical safety checklist on complication rate and communication. Journal of Urology. 2013; 190(3):936
- 12. Bashford T, Reshamwalla S, McAuley J, Allen NH, McNatt Z, Gebremedhen YD. Implementation of the WHO surgical safety checklist in an Ethiopian referral hospital. Patient Safety in Surgery. 2014; 8:16
- 13. Bergs J, Hellings J, Cleemput I, Simons P, Zurel O, Vertriest S et al. Surgical safety checklists: an update. Acta Chirurgica Belgica. 2014; 114(4):219-24
- 14. Bergs J, Hellings J, Cleemput I, Vandijck D, Flemish Safe Surgery C. The World Health Organisation's surgical safety checklist in Belgian operating theatres: a content-driven evaluation. Acta Chirurgica Belgica. 2015; 115(2):147-54
- 15. Bilimoria KY, Chung JW, Hedges LV, Dahlke AR, Love R, Cohen ME et al. National cluster-randomized trial of duty-hour flexibility in surgical training. New England Journal of Medicine. 2016; 374(8):713-27

- 16. Binazir MB, Alizadeh M, Nikasa P, Azhough R, Movassaghi R. The effect of a modified world health organization surgical safety checklist on postoperative complications in a tertiary hospital in Iran, 2012. European Journal of General Medicine. 2016; 13(1):21-27
- 17. Bliss LA, Ross-Richardson CB, Sanzari LJ, Shapiro DS, Lukianoff AE, Bernstein BA et al. Thirty-day outcomes support implementation of a surgical safety checklist. Journal of the American College of Surgeons. 2012; 215(6):766-76
- 18. Bohmer AB, Wappler F, Tinschmann T, Kindermann P, Rixen D, Bellendir M et al. The implementation of a perioperative checklist increases patients' perioperative safety and staff satisfaction. Acta Anaesthesiologica Scandinavica. 2012; 56(3):332-8
- 19. Borgmann H, Helbig S, Reiter MA, Husch T, Schilling D, Tsaur I et al. Utilization of surgical safety checklists by urological surgeons in Germany: a nationwide prospective survey. Patient Safety in Surgery. 2015; 9:37
- 20. Bradley JP. The WHO surgical safety checklist. Medical Journal of Australia. 2010; 193(8):486; author reply 486-7
- 21. Braham DL, Richardson AL, Malik IS. Application of the WHO surgical safety checklist outside the operating theatre: medicine can learn from surgery. Clinical Medicine. 2014; 14(5):468-74
- 22. Cadman V. Use of the WHO surgical safety checklist in low and middle income countries: a review of the literature. Journal of Perioperative Practice. 2018; 28(12): 334-338
- 23. Calland JF, Turrentine FE, Guerlain S, Bovbjerg V, Poole GR, Lebeau K et al. The surgical safety checklist: lessons learned during implementation. American Surgeon. 2011; 77(9):1131-7
- 24. Catchpole KR, Dale TJ, Hirst DG, Smith JP, Giddings TA. A multicenter trial of aviation-style training for surgical teams. Journal of patient safety. 2010; 6(3):180-186
- 25. Challacombe B, Dasgupta P, Amoroso P, Kirby R. Wrong-side/site surgery. Trends in Urology and Men's Health. 2011; 2(5):32e34
- 26. Chaudhary N, Varma V, Kapoor S, Mehta N, Kumaran V, Nundy S. Implementation of a surgical safety checklist and postoperative outcomes: a prospective randomized controlled study. Journal of Gastrointestinal Surgery. 2015; 19(5):935-942
- 27. Cherkashin MA, Berezina NA, Kuplevatsky VI, Serov AV, Mefodovsky AA. [Surgical safety cheklist at the management of the hybrid operating room]. Angiology & Vascular Surgery. 2016; 22(2):54-9
- 28. Connor S. Checklists are not only for the operating room. ANZ Journal of Surgery. 2013; 83(10):704-5
- Cornwall HL, Ng BWJ, Pierce KW, Tully PA, McCulloch P. A checklist exercise: Compliance with the WHO surgical safety checklist as assessed by direct observation in the orthopaedic department of a UK tertiary referral centre. International Journal of Surgery. 2018; 55(Suppl 1):580
- 30. Crawshaw BP, Steele SR, Lee EC, Delaney CP, Mustain WC, Russ AJ et al. Failing to prepare is preparing to fail: A single-blinded, randomized controlled trial to determine the impact of a preoperative instructional video on the ability of residents to perform laparoscopic right colectomy. Diseases of the Colon and Rectum. 2016; 59(1):28-34

- 31. de Vries EN, Prins HA, Crolla RM, den Outer AJ, van Andel G, van Helden SH et al. Effect of a comprehensive surgical safety system on patient outcomes. New England Journal of Medicine. 2010; 363(20):1928-37
- 32. Dedy NJ, Fecso AB, Szasz P, Bonrath EM, Grantcharov TP. Implementation of an effective strategy for teaching nontechnical skills in the operating room: A single-blinded nonrandomized trial. Annals of Surgery. 2016; 263(5):937-41
- 33. Duclos A, Peix JL, Piriou V, Occelli P, Denis A, Bourdy S et al. Cluster randomized trial to evaluate the impact of team training on surgical outcomes. British Journal of Surgery. 2016; 103(13):1804-1814
- 34. Ellis R, Izzuddin Mohamad Nor A, Pimentil I, Bitew Z, Moore J. Improving surgical and anaesthesia practice: Review of the use of the WHO safe surgery checklist in Felege Hiwot Referral Hospital, Ethiopia. BMJ Quality Improvement Reports. 2017; 6:u207104
- 35. Freitas MR, Antunes AG, Lopes BN, Fernandes Fda C, Monte Lde C, Gama ZA. [Assessment of adherence to the WHO surgical safety checklist in urological and gynecological surgeries at two teaching hospitals in Natal, Rio Grande do Norte State, Brazil]. Cadernos de Saúde Publica. 2014; 30(1):137-48
- 36. Fudickar A, Horle K, Wiltfang J, Bein B. The effect of the WHO surgical safety checklist on complication rate and communication. Deutsches Arzteblatt International. 2012; 109(42):695-701
- 37. Garland NY, Kheng S, De Leon M, Eap H, Forrester JA, Hay J et al. Using the WHO surgical safety checklist to direct perioperative quality improvement at a surgical hospital in cambodia: The importance of objective confirmation of process completion. World Journal of Surgery. 2017; 41(12):3012-3024
- 38. Gillespie BM, Chaboyer W, Thalib L, John M, Fairweather N, Slater K. Effect of using a safety checklist on patient complications after surgery: a systematic review and meta-analysis. Anesthesiology. 2014; 120(6):1380-9
- 39. Gitelis ME, Kaczynski A, Shear T, Deshur M, Beig M, Sefa M et al. Increasing compliance with the World Health Organization surgical safety checklist-A regional health system's experience. American Journal of Surgery. 2017; 214(1):7-13
- 40. GlobalSurg C. Pooled analysis of WHO Surgical Safety Checklist use and mortality after emergency laparotomy. British Journal of Surgery. 2019; 106(2):e103-e112
- 41. Hales BM, Pronovost PJ. The checklist--a tool for error management and performance improvement. Journal of Critical Care. 2006; 21(3):231-5
- 42. Hannam JA, Glass L, Kwon J, Windsor J, Stapelberg F, Callaghan K et al. A prospective, observational study of the effects of implementation strategy on compliance with a surgical safety checklist. BMJ Quality & Safety. 2013; 22(11):940-7
- 43. Hardy JB, Gouin A, Damm C, Compere V, Veber B, Dureuil B. The use of a checklist improves anaesthesiologists' technical and non-technical performance for simulated malignant hyperthermia management. Anaesthesia Critical Care and Pain Medicine. 2018; 37(1):17-23
- 44. Haugen AS, Softeland E, Almeland SK, Sevdalis N, Vonen B, Eide GE et al. Effect of the World Health Organization checklist on patient outcomes: A stepped wedge cluster randomized controlled trial. Annals of Surgery. 2015; 261(5):821-828
- 45. Haugen AS, Softeland E, Eide GE, Sevdalis N, Vincent CA, Nortvedt MW et al. Impact of the World Health Organization's surgical safety checklist on safety culture in

- the operating theatre: a controlled intervention study. British Journal of Anaesthesia. 2013; 110(5):807-15
- 46. Haugen AS, Waehle HV, Almeland SK, Harthug S, Sevdalis N, Eide GE et al. Causal analysis of World Health Organization's surgical safety checklist implementation quality and impact on care processes and patient outcomes: secondary analysis from a large stepped wedge cluster randomized controlled trial in Norway. Annals of Surgery. 2019; 269(2):283-290
- 47. Haynes AB, Weiser TG, Berry WR, Lipsitz SR, Breizat AH, Dellinger EP et al. Changes in safety attitude and relationship to decreased postoperative morbidity and mortality following implementation of a checklist-based surgical safety intervention. BMJ Quality & Safety. 2011; 20(1):102-7
- 48. Haynes AB, Weiser TG, Berry WR, Lipsitz SR, Breizat AH, Dellinger EP et al. A surgical safety checklist to reduce morbidity and mortality in a global population. New England Journal of Medicine. 2009; 360(5):491-9
- 49. Helmio P, Blomgren K, Takala A, Pauniaho SL, Takala RS, Ikonen TS. Towards better patient safety: WHO surgical safety checklist in otorhinolaryngology. Clinical Otolaryngology. 2011; 36(3):242-7
- 50. Helmio P, Takala A, Aaltonen LM, Blomgren K. WHO surgical safety checklist in otorhinolaryngology-head and neck surgery: specialty-related aspects of check items. Acta Oto-Laryngologica. 2012; 132(12):1334-41
- 51. Helmio P, Takala A, Aaltonen LM, Pauniaho SL, Ikonen TS, Blomgren K. First year with WHO surgical safety checklist in 7148 otorhinolaryngological operations: use and user attitudes. Clinical Otolaryngology. 2012; 37(4):305-8
- 52. Hepner DL, Rubio J, Vasco-Ramirez M, Rincon-Valenzuela DA, Ruiz-Villa JO, Amaya-Restrepo JC et al. Checklists of the Colombian Society of Anesthesiology and Resuscitation (S.C.A.R.E.) for operating room crisis management: Translation and evidence-based actualization. Revista Colombiana de Anestesiologia. 2017; 45(3):182-199
- 53. Humphries A, Peden C, Jordan L, Crowe J, Peden C. Using the safer clinical systems approach and model for improvement methodology to decrease venous thromboembolism in elective surgical patients. BMJ Quality Improvement Reports. 2016; 5:u210590
- 54. Hyder JA, Roy N, Wakeam E, Hernandez R, Kim SP, Bader AM et al. Performance measurement in surgery through the National Quality Forum. Journal of the American College of Surgeons. 2014; 219(5):1037-46
- 55. Igaga EN, Sendagire C, Kizito S, Obua D, Kwizera A. World Health Organization surgical safety checklist: compliance and associated surgical outcomes in Uganda's referral hospitals. Anesthesia and Analgesia. 2018; 127(6):1427-1433
- 56. Kasatpibal N, Senaratana W, Chitreecheur J, Chotirosniramit N, Pakvipas P, Junthasopeepun P. Implementation of the World Health Organization surgical safety checklist at a university hospital in Thailand. Surgical Infections. 2012; 13(1):50-6
- 57. Kawano T, Taniwaki M, Ogata K, Sakamoto M, Yokoyama M. Improvement of teamwork and safety climate following implementation of the WHO surgical safety checklist at a university hospital in Japan. Journal of Anesthesia. 2014; 28(3):467-70
- 58. Kearns RJ, Uppal V, Bonner J, Robertson J, Daniel M, McGrady EM. The introduction of a surgical safety checklist in a tertiary referral obstetric centre. BMJ Quality & Safety. 2011; 20(9):818-22

- 59. Keyes GR, Singer R, Iverson RE, McGuire M, Yates J, Gold A et al. Analysis of outpatient surgery center safety using an internet-based quality improvement and peer review program. Plastic and Reconstructive Surgery. 2004; 113(6):1760-1770
- 60. Kilduff CLS, Leith TO, Drake TM, Fitzgerald JEF. Surgical safety checklist training: a national study of undergraduate medical and nursing student teaching, understanding and influencing factors. Postgraduate Medical Journal. 2018; 94(1109):143-150
- 61. Kim RY, Kwakye G, Kwok AC, Baltaga R, Ciobanu G, Merry AF et al. Sustainability and long-term effectiveness of the WHO surgical safety checklist combined with pulse oximetry in a resource-limited setting: two-year update from Moldova. JAMA Surgery. 2015; 150(5):473-9
- 62. Kongnyuy EJ, Uthman OA. Use of criterion-based clinical audit to improve the quality of obstetric care: A systematic review. Acta Obstetricia et Gynecologica Scandinavica. 2009; 88(8):873-81
- 63. Lacassie HJ, Ferdinand C, Guzman S, Camus L, Echevarria GC. World Health Organization (WHO) surgical safety checklist implementation and its impact on perioperative morbidity and mortality in an academic medical center in Chile. Medicine. 2016; 95(23):e3844
- 64. Lal N, Lewington E, Nepogodiev D, Bhangu A, Pathak R. A prospective audit cycle with an intervention of active feedback improves completion rates of the World Health Organisation surgical safety checklist. Chirurgia. 2012; 25(3):179-183
- 65. Levy SM, Senter CE, Hawkins RB, Zhao JY, Doody K, Kao LS et al. Implementing a surgical checklist: more than checking a box. Surgery. 2012; 152(3):331-6
- 66. Lilaonitkul M, Kwikiriza A, Ttendo S, Kiwanuka J, Munyarungero E, Walker IA et al. Implementation of the WHO surgical safety checklist and surgical swab and instrument counts at a regional referral hospital in Uganda a quality improvement project. Anaesthesia. 2015; 70(12):1345-55
- 67. Lingard L, Espin S, Rubin B, Whyte S, Colmenares M, Baker GR et al. Getting teams to talk: development and pilot implementation of a checklist to promote interprofessional communication in the OR. Quality in Safety and Health Care. 2005; 14(5):340-6
- 68. Lingard L, Regehr G, Orser B, Reznick R, Baker GR, Doran D et al. Evaluation of a preoperative checklist and team briefing among surgeons, nurses, and anesthesiologists to reduce failures in communication. Archives of Surgery. 2008; 143(1):12-7; discussion 18
- 69. Liu Y, Mo L, Tang Y, Wang Q, Huang X. The application of an evidence-based clinical nursing path for improving the preoperative and postoperative quality of care of pediatric retroperitoneal neuroblastoma patients: A randomized controlled trial at a tertiary medical institution. Cancer Nursing. 2017; 40(4):314-322
- 70. Lo Q. One step closer to safer surgery--The National Safety Standards for Invasive Procedures (NatSIPPs). Journal of Perioperative Practice. 2016; 26(6):Suppl 8
- 71. Lyndon A. Communication and teamwork in patient care: how much can we learn from aviation? Journal of Obstetric, Gynecologic & Neonatal Nursing. 2006; 35(4):538-46
- 72. Lyons VE, Popejoy LL. Meta-analysis of surgical safety checklist effects on teamwork, communication, morbidity, mortality, and safety. Western Journal of Nursing Research. 2014; 36(2):245-261

- 73. Makary MA, Sexton JB, Freischlag JA, Holzmueller CG, Millman EA, Rowen L et al. Operating room teamwork among physicians and nurses: teamwork in the eye of the beholder. Journal of the American College of Surgeons. 2006; 202(5):746-52
- 74. Mason MC, Griggs RK, Withecombe R, Xing EY, Sandberg C, Molyneux MK. Improvement in staff compliance with a safety standard checklist in endoscopy in a tertiary centre. BMJ Open Quality. 2018; 7(3):e000294
- 75. McCarthy M. WHO surgical safety checklist cuts post-surgical deaths by 22%, US study finds. BMJ. 2017; 357:j1935
- 76. McKendy KM, Watanabe Y, Lee L, Bilgic E, Enani G, Feldman LS et al. Perioperative feedback in surgical training: A systematic review. American Journal of Surgery. 2017; 214(1):117-126
- 77. Menendez Fraga MD, Cueva Alvarez MA, Franco Castellanos MR, Fernandez Moral V, Castro Del Rio MP, Arias Perez JI et al. [Compliance with the surgical safety checklist and surgical events detected by the Global Trigger Tool]. Revista de Calidad Asistencial. 2016; 31(Suppl 1):20-3
- 78. Merry AF, Barraclough BH. The WHO surgical safety checklist. Medical Journal of Australia. 2010; 192(11):631-2
- 79. Montgomery K, Khan I, Thomson K, Wynne D. Improving the practice of the World Health Organisation's surgical pause checklist at a tertiary paediatric surgical unit. Scottish Medical Journal. 2016; 61(2):88-91
- 80. Morgan L, New S, Robertson E, Collins G, Rivero-Arias O, Catchpole K et al. Effectiveness of facilitated introduction of a standard operating procedure into routine processes in the operating theatre: a controlled interrupted time series. BMJ Quality & Safety. 2015; 24(2):120-7
- 81. Naidoo M, Moodley J, Gathiram P, Sartorius B. The impact of a modified World Health Organization surgical safety checklist on maternal outcomes in a South African setting: A stratified cluster-randomised controlled trial. South African Medical Journal. 2017; 107(3):248-257
- 82. National Institute for Health and Care Excellence. Developing NICE guidelines: the manual, updated 2018. London. National Institute for Health and Care Excellence, 2014. Available from: https://www.nice.org.uk/process/pmg20/chapter/introduction-and-overview
- 83. Neily J, Mills PD, Young-Xu Y, Carney BT, West P, Berger DH et al. Association between implementation of a medical team training program and surgical mortality. JAMA. 2010; 304(15):1693-700
- 84. Nilsson L, Lindberget O, Gupta A, Vegfors M. Implementing a pre-operative checklist to increase patient safety: A 1-year follow-up of personnel attitudes. Acta Anaesthesiologica Scandinavica. 2010; 54(2):176-182
- 85. Nishiwaki K, Ichikawa T. [WHO surgical safety checklist and guideline for safe surgery 2009]. Japanese Journal of Anesthesiology. 2014; 63(3):246-54
- 86. Norgaard A, Johnsen R, Marhaug G. [How frequently is the WHO surgical safety checklist used?]. Tidsskrift for den Norske Laegeforening. 2016; 136(9):815-20
- 87. Ong AP, Devcich DA, Hannam J, Lee T, Merry AF, Mitchell SJ. A 'paperless' wall-mounted surgical safety checklist with migrated leadership can improve compliance and team engagement. BMJ Quality & Safety. 2016; 25(12):971-976

- 88. Osen H, Chang D, Choo S, Perry H, Hesse A, Abantanga F et al. Validation of the World Health Organization tool for situational analysis to assess emergency and essential surgical care at district hospitals in Ghana. World Journal of Surgery. 2011; 35(3):500-504
- 89. Panesar SS, Carson-Stevens A, Fitzgerald JE, Emerton M. The WHO surgical safety checklist junior doctors as agents for change. International Journal of Surgery. 2010; 8(6):414-6
- 90. Panesar SS, Noble DJ, Mirza SB, Patel B, Mann B, Emerton M et al. Can the surgical checklist reduce the risk of wrong site surgery in orthopaedics?--Can the checklist help? Supporting evidence from analysis of a national patient incident reporting system. Journal of Orthopaedic Surgery and Research. 2011; 6:18
- 91. Papaconstantinou HT, Jo C, Reznik SI, Smythe WR, Wehbe-Janek H. Implementation of a surgical safety checklist: impact on surgical team perspectives. Ochsner Journal. 2013; 13(3):299-309
- 92. Patel J, Ahmed K, Guru KA, Khan F, Marsh H, Shamim Khan M et al. An overview of the use and implementation of checklists in surgical specialities a systematic review. International Journal of Surgery. 2014; 12(12):1317-23
- 93. Patterson P. WHO surgical safety checklist linked to fewer deaths, complications. OR Manager. 2009; 25(3):1, 7-8
- 94. Pattni N, Arzola C, Malavade A, Varmani S, Krimus L, Friedman Z. Challenging authority and speaking up in the operating room environment: a narrative synthesis. British Journal of Anaesthesia. 2019; 122(2):233-244
- 95. Paull DE, Mazzia LM, Wood SD, Theis MS, Robinson LD, Carney B et al. Briefing guide study: preoperative briefing and postoperative debriefing checklists in the Veterans Health Administration medical team training program. American Journal of Surgery. 2010; 200(5):620-3
- 96. Perry W, Civil I, Mitchell S, Shuker C, Merry AF. Reducing perioperative harm in New Zealand: the WHO surgical safety checklist, briefings and debriefings, and venous thrombembolism prophylaxis. New Zealand Medical Journal. 2015; 128(1424):54-67
- 97. Pickering SP, Robertson ER, Griffin D, Hadi M, Morgan LJ, Catchpole KC et al. Compliance and use of the World Health Organization checklist in U.K. operating theatres. British Journal of Surgery. 2013; 100(12):1664-70
- 98. Pucher PH, Aggarwal R, Qurashi M, Singh P, Darzi A. Randomized clinical trial of the impact of surgical ward-care checklists on postoperative care in a simulated environment. British Journal of Surgery. 2014; 101(13):1666-73
- 99. Pucher PH, Johnston MJ, Aggarwal R, Arora S, Darzi A. Effectiveness of interventions to improve patient handover in surgery: A systematic review. Surgery. 2015; 158(1):85-95
- 100. Rakoff D, Akella K, Guruvegowda C, Chhajwani S, Seshadri S, Sola S. Improved compliance and comprehension of a surgical safety checklist with customized versus standard training: a randomized trial. Journal of patient safety. 2018; 14(3):138-142
- Ramsay G, Haynes AB, Lipsitz SR, Solsky I, Leitch J, Gawande AA et al. Reducing surgical mortality in Scotland by use of the WHO Surgical Safety Checklist. British Journal of Surgery. 2019; 106(8):1005-1011

- 102. Rydenfalt C, Johansson G, Odenrick P, Akerman K, Larsson PA. Compliance with the WHO surgical safety checklist: deviations and possible improvements. International Journal for Quality in Health Care. 2013; 25(2):182-7
- 103. Sabnis RB, Mishra S, Sharma R, Desai MR. Preoperative planning and designing of a fluorocompatible endourology operating room. Journal of Endourology. 2009; 23(10):1579-1585
- 104. Sacks GD, Shannon EM, Dawes AJ, Rollo JC, Nguyen DK, Russell MM et al. Teamwork, communication and safety climate: a systematic review of interventions to improve surgical culture. BMJ Quality & Safety. 2015; 24(7):458-67
- 105. Salzwedel C, Mai V, Punke MA, Kluge S, Reuter DA. The effect of a checklist on the quality of patient handover from the operating room to the intensive care unit: A randomized controlled trial. Journal of Critical Care. 2016; 32:170-4
- 106. Santana HT, de Freitas MR, Ferraz EM, Evangelista MS. WHO Safety Surgical Checklist implementation evaluation in public hospitals in the Brazilian Federal District. Journal of Infection and Public Health. 2016; 9(5):586-99
- 107. Schwendimann R, Blatter C, Luthy M, Mohr G, Girard T, Batzer S et al. Adherence to the WHO surgical safety checklist: an observational study in a Swiss academic center. Patient Safety in Surgery. 2019; 13:14
- 108. Senior K. WHO surgical safety checklist has value worldwide. Lancet Infectious Diseases. 2009; 9(4):211
- Sewell M, Adebibe M, Jayakumar P, Jowett C, Kong K, Vemulapalli K et al. Use of the WHO surgical safety checklist in trauma and orthopaedic patients. International Orthopaedics. 2011; 35(6):897-901
- 110. Shams A, Ahmed M, Scalzitti NJ, Stringer M, Howard NS, Maturo S. How does teamSTEPPS affect operating room efficiency? Otolaryngology Head & Neck Surgery. 2016; 154(2):355-358
- 111. Shankar R. Implementation of the WHO surgical safety checklist at a teaching hospital in India and evaluation of the effects on perioperative complications. International Journal of Health Planning and Management. 2018; 33(4):836-846
- 112. Sharma V, Alderton S, McNamara H, Steeds R, Bradlow W, Chenzbraun A et al. A safety checklist for transoesophageal echocardiography from the British Society of Echocardiography and the Association of Cardiothoracic Anaesthetists. Echo Research & Practice. 2015; 2(4):G25-7
- 113. Sheena Y, Fishman JM, Nortcliff C, Mawby T, Jefferis AF, Bleach NR. Achieving flying colours in surgical safety: audit of World Health Organization 'surgical safety checklist' compliance. Journal of Laryngology and Otology. 2012; 126(10):1049-55
- 114. Singh SS, Mehra N, Hopkins L. No. 286-surgical safety checklist in obstetrics and gynaecology. Journal of Obstetrics and Gynaecology Canada. 2018; 40(3):e237-e242
- 115. Singh SS, Mehra N, Hopkins L, Society of O, Gynecologists of C. Surgical safety checklist in obstetrics and gynaecology. Journal of Obstetrics & Gynaecology Canada. 2013; 35(1):82-85
- 116. Sokhanvar M, Kakemam E, Goodarzi N. Implementation of the surgical safety checklist in hospitals of Iran; operating room personnel's attitude, awareness and acceptance. International Journal of Health Care Quality Assurance. 2018; 31(6):609-618

- 117. Solsky I, Berry W, Edmondson L, Lagoo J, Baugh J, Blair A et al. WHO surgical safety checklist modification: Do changes emphasize communication and teamwork? Journal of Surgical Research. 2018; Epublication
- 118. Sparks EA, Wehbe-Janek H, Johnson RL, Smythe WR, Papaconstantinou HT. Surgical safety checklist compliance: a job done poorly! Journal of the American College of Surgeons. 2013; 217(5):867-873
- 119. Tang R, Ranmuthugala G, Cunningham F. Surgical safety checklists: A review. ANZ Journal of Surgery. 2014; 84(3):148-154
- 120. Thomasson BG, Fuller D, Mansour J, Marburger R, Pukenas E. Efficacy of surgical safety checklist: assessing orthopaedic surgical implant readiness. Healthcare. 2016; 4(4):307-311
- 121. Tierney E, Corbally MT. World Health Organization (WHO) surgical safety checklist. Bahrain Medical Bulletin. 2013; 35(4):173
- 122. Truran P, Critchley RJ, Gilliam A. Does using the WHO surgical checklist improve compliance to venous thromboembolism prophylaxis guidelines? Surgeon. 2011; 9(6):309-11
- 123. van Klei WA, Hoff RG, van Aarnhem EE, Simmermacher RK, Regli LP, Kappen TH et al. Effects of the introduction of the WHO "surgical safety checklist" on in-hospital mortality: a cohort study. Annals of Surgery. 2012; 255(1):44-9
- 124. Vandijck D, Bergs J, Flemish Safe Surgery C. The WHO surgical safety checklist: An innovative or an irrelevant tool? Acta Chirurgica Belgica. 2014; 114(4):225-7
- 125. Vandijck D, Bergs J, Flemish Safe Surgery C. The WHO surgical safety checklist: an innovative or an irrelevant tool? Acta Anaesthesiologica Belgica. 2014; 65(2):51-3
- 126. Vats A, Vincent CA, Nagpal K, Davies RW, Darzi A, Moorthy K. Practical challenges of introducing WHO surgical checklist: UK pilot experience. BMJ. 2010; 340:b5433
- 127. Verdaasdonk EG, Stassen LP, Widhiasmara PP, Dankelman J. Requirements for the design and implementation of checklists for surgical processes. Surgical Endoscopy. 2009; 23(4):715-26
- 128. Vogts N, Hannam JA, Merry AF, Mitchell SJ. Compliance and quality in administration of a surgical safety checklist in a tertiary New Zealand hospital. New Zealand Medical Journal. 2011; 124(1342):48-58
- 129. Walker IA, Reshamwalla S, Wilson IH. Surgical safety checklists: do they improve outcomes? British Journal of Anaesthesia. 2012; 109(1):47-54
- Wangoo L, Ray RA, Ho YH. Attitudes and compliance to the WHO surgical safety checklist; a review. European Surgery - Acta Chirurgica Austriaca. 2016; 48(Supplement 2):155-162
- 131. Weiser TG, Haynes AB, Dziekan G, Berry WR, Lipsitz SR, Gawande AA et al. Effect of a 19-item surgical safety checklist during urgent operations in a global patient population. Annals of Surgery. 2010; 251(5):976-80
- 132. Weldon SM, Korkiakangas T, Bezemer J, Kneebone R. Communication in the operating theatre. British Journal of Surgery. 2013; 100(13):1677-88
- 133. Weller JM, Jowsey T, Skilton C, Gargiulo DA, Medvedev ON, Civil I et al. Improving the quality of administration of the Surgical Safety Checklist: a mixed methods study in New Zealand hospitals. BMJ Open. 2018; 8(12):e022882

- 134. Westman M, Marttila H, Rahi M, Rintala E, Loyttyniemi E, Ikonen T. Analysis of hospital infection register indicates that the implementation of WHO surgical safety checklist has an impact on early postoperative neurosurgical infections. Journal of Clinical Neuroscience. 2018; 53:188-192
- 135. Wetmore D, Goldberg A, Gandhi N, Spivack J, McCormick P, DeMaria S, Jr. An embedded checklist in the anesthesia information management system improves preanaesthetic induction setup: A randomised controlled trial in a simulation setting. BMJ Quality & Safety. 2016; 25(10):739-46
- 136. Whitaker D. Implementing the WHO surgical safety checklist. Romanian Journal of Anaesthesia & Intensive Care. 2015; 22(2):81-82
- 137. Wilson I, Walker I. The WHO surgical safety checklist: the evidence. Journal of Perioperative Practice. 2009; 19(10):362-364
- 138. Wolf FA, Way LW, Stewart L. The efficacy of medical team training: Improved team performance and decreased operating room delays: A detailed analysis of 4863 cases. Annals of Surgery. 2010; 252(3):477-483
- 139. Wright S, Ucer TC, Crofts G. The adaption and implementation of the WHO Surgical Safety Checklist for dental procedures. British Dental Journal. 2018; 225:727-729
- 140. Young-Xu Y, Neily J, Mills PD, Carney BT, West P, Berger DH et al. Association between implementation of a medical team training program and surgical morbidity. Archives of Surgery. 2011; 146(12):1368-73
- 141. Yuan CT, Walsh D, Tomarken JL, Alpern R, Shakpeh J, Bradley EH. Incorporating the World Health Organization surgical safety checklist into practice at two hospitals in Liberia. Joint Commission Journal on Quality and Patient Safety. 2012; 38(6):254-60

Appendices

Appendix A: Review protocols

Table 6: Review protocol: safety management systems

ID	Field	Content			
0.	PROSPERO registration number	Not registered on PROSPERO			
1.	Review title	What is the clinical and cost effectiveness of management systems to promote safety in operating theatres?			
2.	Review question	What is the clinical and cost effectiveness of management systems to promote safety in operating theatres?			
3.	Objective	To determine the clinical and cost effectiveness of management systems to promote safety in operating theatres.			
4.	Searches	Cochrane Central Register of Controlled Trials (CENTRAL)			
		Cochrane Database of Systematic Reviews (CDSR)			
		• Embase			
		MEDLINE			
		The searches may be re-run 6 weeks before the final committee meeting and further studies retrieved for inclusion if relevant.			
		The full search strategies will be published in the final review.			
5.	Condition or domain being studied	Perioperative care			
6.	Population	Inclusion: Older people 60 years and over having surgery. Exclusion:			
		children and young people aged 17 years and younger			
		surgery for burns, traumatic brain injury or neurosurgery			
7.	Intervention/Exposure/Test	 Management systems: World Health Organisation (WHO) surgical safety checklist National safety standards for invasive procedures Pre-surgery briefings 			

		Post-surgical debriefCombinations of these interventions	
8.	Comparator/Reference standard/Confounding factors	no management system (usual care)each other	
9.	Types of study to be included	Randomised controlled trials (RCTs), systematic reviews of RCTs.	
		Observational studies if no RCT evidence is identified.	
10.	Other exclusion criteria	 Exclusions: non-English language studies cross-over randomised controlled trials studies published before 2000 	
11.	Context	n/a	
12.	Primary outcomes (critical outcomes)	 health-related quality of life mortality patient, family and carer experience of care adverse events and complications (Clavien-Dindo, postoperative morbidity score (POMS)) never events serious incidents compliance The committee did not agree to on any established minimal clinically important differences, therefore the default MIDs will be used and any difference in mortality will be considered clinically important. 	
13.	Secondary outcomes (important outcomes)	length of hospital stay hospital readmission unplanned ICU admission ICU length of stay (planned and unplanned) The committee did not agree to on any established minimal clinically important differences, therefore the default MIDs will be used and any difference in mortality will be considered clinically important.	
14.	Data extraction (selection and coding)	EndNote will be used for reference management, sifting, citations and bibliographies. All references identified by the searches and from other sources will be screened for inclusion. 10% of the abstracts will be reviewed by two reviewers, with any disagreements resolved by discussion or, if necessary, a third independent reviewer. The full text of potentially eligible studies will be retrieved and will be assessed in line with the criteria outlined above.	
		Data extractions performed using EviBase, a platform designed and maintained by the	

		National Guideline Centre (NGC)
15.	Risk of bias (quality) assessment	Risk of bias will be assessed using the appropriate checklist as described in Developing NICE guidelines: the manual.
		Systematic reviews: Risk of Bias in Systematic Reviews (ROBIS)
		Randomised Controlled Trial: Cochrane RoB (2.0)
		Non randomised study, including cohort studies: Cochrane ROBINS-I
		Case control study: CASP case control checklist
		Controlled before-and-after study or Interrupted time series: Effective Practice and Organisation of Care (EPOC) RoB Tool
		Cross sectional study: JBI checklist for cross sectional study
		Case series: Institute of Health Economics (IHE) checklist for case series
		10% of all evidence reviews are quality assured by a senior research fellow. This includes checking:
		papers were included /excluded appropriately
		a sample of the data extractions
		correct methods are used to synthesise data
		a sample of the risk of bias assessments
		Disagreements between the review authors over the risk of bias in particular studies will be resolved by discussion, with involvement of a third review author where necessary.
16.	Strategy for data synthesis	Pairwise meta-analyses will be performed using Cochrane Review Manager (RevMan5).
		GRADEpro will be used to assess the quality of evidence for each outcome, taking into account individual study quality and the meta-analysis results. The 4 main quality elements (risk of bias, indirectness, inconsistency and imprecision) will be appraised for each outcome. Publication bias is tested for when there are more than 5 studies for an outcome.
		The risk of bias across all available evidence was evaluated for each outcome using an adaptation of the 'Grading of Recommendations Assessment, Development and Evaluation (GRADE) toolbox' developed by the international GRADE working group http://www.gradeworkinggroup.org/
		Where meta-analysis is not possible, data will be presented and quality assessed individually per outcome.

		 CERQual will be used to synthesise data from qualitative studies. 				
		WinBUGS will be used for network meta- analysis, if possible given the data identified				
		List any other software planned to be used.			d to be used.	
		Heterogeneity between the studies in effect measures will be assessed using the I² statistic and visually inspected. An I² value greater than 50% will be considered indicative of substantial heterogeneity. Sensitivity analyses will be conducted based on pre-specified subgroups using stratified meta-analysis to explore the heterogeneity in effect estimates. If this does not explain the heterogeneity, the results will be presented pooled using random-effects.				
17.	Analysis of sub-groups	Subgroups	:			
		• older adu				
			to consen difficulties)	t (including)	dementia,	
18.	Type and method of review	\boxtimes	Intervent	ion		
			Diagnost	ic		
		□ Prognost □ Qualitativ □ Epidemio		ic		
				/e		
				ologic		
			Service Delivery			
			Other (please specify)			
19.	Language	English				
20.	Country	England				
21.	Anticipated or actual start date	To be adde	ed			
22.	Anticipated completion date	To be adde	ed	,		
23.	Stage of review at time of this submission	Review sta	ge	Started	Completed	
	300111331011	Preliminary searches	/			
			the study rocess			
			eening esults gibility			
		Data extra	ction			
			s			

		Data analysis	_	_		
		Data analysis				
24.	Named contact	5a. Named contact National Guideline Centre				
		5b Named contact e-mail				
		perioperativecare@r	ice.org.uk			
		5e Organisational aff	iliation of th	e review		
		National Institute for Health and Care Excellence (NICE) and the National Guideline Centre				
25.	Review team members	From the National G	uideline Cer	ntre:		
		Ms Kate Ashmore				
		Ms Kate Kelley				
		Ms Sharon Swain				
		Mr Ben Mayer				
		Ms Maria Smyth				
		Mr Vimal Bedia				
		Mr Audrius Stonkus				
		Ms Madelaine Zucke	r			
		Ms Margaret Consta	nti			
		Ms Annabelle Davis				
		Ms Lina Gulhane				
26.	Funding sources/sponsor	This systematic review is being completed by the National Guideline Centre which receives funding from NICE.				
27.	Conflicts of interest	All guideline committe who has direct input (including the eviden witnesses) must decide of interest in line with for declaring and deal interest. Any relevan interests, will also be start of each guideling Before each meeting interest will be considered committee Chair and development team. A person from all or part documented. Any chair declaration of interest minutes of the meeting interests will be publication.	into NICE g ce review to lare any pot a NICE's coo- aling with co- t interests, of declared po- e committee any potenti- dered by the as senior mo- any decision at of a meet anges to a rests will be re- ing. Declarate	uidelines eam and expert ential conflicts de of practice inflicts of or changes to ublicly at the e meeting. tial conflicts of e guideline ember of the ins to exclude a ing will be member's corded in the tions of		
28.	Collaborators	Development of this	systematic ı	review will be		

		use the reversely evidence-by section 3 cmanual.	by an advisory committee who will view to inform the development of based recommendations in line with of Developing NICE guidelines: the lembers of the guideline committee ble on the NICE website.
29.	Other registration details	n/a	
30.	Reference/URL for published protocol	n/a	
31.	Dissemination plans	NICE may use a range of different methods to raise awareness of the guideline. These include standard approaches such as:	
		 notifying publication 	registered stakeholders of on
			ng the guideline through NICE's er and alerts
		issuing a press release or briefing as appropriate, posting news articles on the NICE website, using social media channels, and publicising the guideline within NICE.	
32.	Keywords	Perioperative care	
33.	Details of existing review of same topic by same authors	n/a	
34.	Current review status		Ongoing
			Completed but not published
			Completed and published
			Completed, published and being updated
			Discontinued
35	Additional information	n/a	
36.	Details of final publication	www.nice.org.uk	

Table 7: Health economic review protocol

	aith economic review protocol
Review question	All questions – health economic evidence
Objectives	To identify health economic studies relevant to any of the review questions.
Search criteria	 Populations, interventions and comparators must be as specified in the clinical review protocol above.
	 Studies must be of a relevant health economic study design (cost–utility analysis, cost-effectiveness analysis, cost–benefit analysis, cost–consequences analysis, comparative cost analysis).
	 Studies must not be a letter, editorial or commentary, or a review of health economic evaluations. (Recent reviews will be ordered although not reviewed. The bibliographies will be checked for relevant studies, which will then be ordered.)
	 Unpublished reports will not be considered unless submitted as part of a call for evidence.
	Studies must be in English.
Search strategy	A health economic study search will be undertaken using population-specific terms and a health economic study filter – see appendix B below.
Review strategy	Studies not meeting any of the search criteria above will be excluded. Studies published before 2003, abstract-only studies and studies from non-OECD countries or the USA will also be excluded.
	Each remaining study will be assessed for applicability and methodological limitations using the NICE economic evaluation checklist which can be found in appendix H of Developing NICE guidelines: the manual (2014). ⁸²
	Inclusion and exclusion criteria
	 If a study is rated as both 'Directly applicable' and with 'Minor limitations' then it will be included in the guideline. A health economic evidence table will be completed and it will be included in the health economic evidence profile.
	 If a study is rated as either 'Not applicable' or with 'Very serious limitations' then it will usually be excluded from the guideline. If it is excluded then a health economic evidence table will not be completed and it will not be included in the health economic evidence profile.
	• If a study is rated as 'Partially applicable', with 'Potentially serious limitations' or both then there is discretion over whether it should be included.
	Where there is discretion
	The health economist will make a decision based on the relative applicability and quality of the available evidence for that question, in discussion with the guideline committee if required. The ultimate aim is to include health economic studies that are helpful for decision-making in the context of the guideline and the current NHS setting. If several studies are considered of sufficiently high applicability and methodological quality that they could all be included, then the health economist, in discussion with the committee if required, may decide to include only the most applicable studies and to selectively exclude the remaining studies. All studies excluded on the basis of applicability or methodological limitations will be listed with explanation in the excluded health economic studies appendix below.
	The health economist will be guided by the following hierarchies. Setting:
	UK NHS (most applicable).
	 OECD countries with predominantly public health insurance systems (for example, France, Germany, Sweden). OECD countries with predominantly private health insurance systems (for example).
	 OECD countries with predominantly private health insurance systems (for example, Switzerland).

 Studies set in non-OECD countries or in the USA will be excluded before being assessed for applicability and methodological limitations.

Health economic study type:

- Cost-utility analysis (most applicable).
- Other type of full economic evaluation (cost–benefit analysis, cost-effectiveness analysis, cost–consequences analysis).
- Comparative cost analysis.
- Non-comparative cost analyses including cost-of-illness studies will be excluded before being assessed for applicability and methodological limitations.

Year of analysis:

- The more recent the study, the more applicable it will be.
- Studies published in 2003 or later but that depend on unit costs and resource data entirely or predominantly from before 2003 will be rated as 'Not applicable'.
- Studies published before 2003 will be excluded before being assessed for applicability and methodological limitations.

Quality and relevance of effectiveness data used in the health economic analysis:

The more closely the clinical effectiveness data used in the health economic
analysis match with the outcomes of the studies included in the clinical review the
more useful the analysis will be for decision-making in the guideline. For example,
economic evaluations based on observational studies will be excluded, when the
clinical review is only looking for RCTs,

Appendix B: Literature search strategies

The literature searches for this review are detailed below and complied with the methodology outlined in Developing NICE guidelines: the manual 2014, updated 2018.82

For more detailed information, please see the Methodology Review.

B.1 Clinical search literature search strategy

Searches were constructed using a PICO framework where population (P) terms were combined with Intervention (I) and in some cases Comparison (C) terms. Outcomes (O) are rarely used in search strategies for interventions as these concepts may not be well described in title, abstract or indexes and therefore difficult to retrieve. Search filters were applied to the search where appropriate.

Table 8: Database date parameters and filters used

Database	Dates searched	Search filter used
Medline (OVID)	1946 – 30 May 2019	Exclusions Randomised controlled trials Systematic review studies Observational studies
Embase (OVID)	1974 – 30 May 2019	Exclusions Randomised controlled trials Systematic review studies Observational studies
The Cochrane Library (Wiley)	Cochrane Reviews to 2019 Issue 5 of 12 CENTRAL to 2019 Issue 5 of 12 DARE, and NHSEED to 2015 Issue 2 of 4 HTA to 2016 Issue 4 of 4	None

Medline (Ovid) search terms

1.	Operating Rooms/
2.	(operat* adj2 (theatre* or theater* or room* or suite* or facility or facilities or environment* or space*)).ti,ab.
3.	exp Specialties, Surgical/
4.	or/1-3
5.	letter/
6.	editorial/
7.	news/
8.	exp historical article/
9.	Anecdotes as Topic/
10.	comment/
11.	case report/
12.	(letter or comment*).ti.
13.	or/5-12
14.	randomized controlled trial/ or random*.ti,ab.
15.	13 not 14

16.	animals/ not humans/	
17.	exp Animals, Laboratory/	
18.	exp Animals, Laboratory/ exp Animal Experimentation/	
19.	exp Models, Animal/	
20.	exp Rodentia/	
21.	(rat or rats or mouse or mice).ti.	
22.	or/15-21	
23.	4 not 22	
24.	limit 23 to English language	
25.	exp Safety management/	
26.	Checklist/	
27.	Equipment safety/	
28.	Patient safety/	
29.	Patient Harm/	
30.	Containment of Biohazards/	
31.	((surg* or manage*) adj3 (check* or safe* or procedure* or standard* or protocol* or brief* or debrief* or system* or equipment*)).ti,ab.	
32.	(equipment* adj3 (check* or safe* or procedure* or standard* or protocol*)).ti,ab.	
33.	(patient* adj2 (harm* or check* or safe* or procedure* or standard* or protocol* or verif* or verificat*)).ti,ab.	
34.	(quality adj2 (assurance or care or caring or check* or safe* or procedure* or standard* or protocol*)).ti,ab.	
35.	or/25-34	
36.	24 and 35	
37.	randomized controlled trial.pt.	
38.	controlled clinical trial.pt.	
39.	randomi#ed.ab.	
40.	placebo.ab.	
41.	randomly.ab.	
42.	clinical trials as topic.sh.	
43.	trial.ti.	
44.	or/37-43	
45.	Meta-Analysis/	
46.	Meta-Analysis as Topic/	
47.	(meta analy* or metanaly* or metaanaly* or meta regression).ti,ab.	
48.	((systematic* or evidence*) adj2 (review* or overview*)).ti,ab.	
49.	(reference list* or bibliograph* or hand search* or manual search* or relevant journals).ab.	
50.	(search strategy or search criteria or systematic search or study selection or data extraction).ab.	
51.	(search* adj4 literature).ab.	
52.	(medline or pubmed or cochrane or embase or psychlit or psyclit or psychinfo or psycinfo or cinahl or science citation index or bids or cancerlit).ab.	
53.	cochrane.jw.	
54.	((multiple treatment* or indirect or mixed) adj2 comparison*).ti,ab.	
55.	or/45-54	
	Epidemiologic studies/	

57.	Observational study/	
58.	exp Cohort studies/	
59.	(cohort adj (study or studies or analys* or data)).ti,ab.	
60.	((follow up or observational or uncontrolled or non randomi#ed or epidemiologic*) adj (study or studies or data)).ti,ab.	
61.	((longitudinal or retrospective or prospective or cross sectional) and (study or studies or review or analys* or cohort* or data)).ti,ab.	
62.	Controlled Before-After Studies/	
63.	Historically Controlled Study/	
64.	Interrupted Time Series Analysis/	
65.	(before adj2 after adj2 (study or studies or data)).ti,ab.	
66.	or/56-65	
67.	exp case control study/	
68.	case control*.ti,ab.	
69.	or/67-68	
70.	66 or 69	
71.	Cross-sectional studies/	
72.	(cross sectional and (study or studies or review or analys* or cohort* or data)).ti,ab.	
73.	or/71-72	
74.	66 or 73	
75.	66 or 69 or 73	
76.	36 and (44 or 55 or 75)	
77.	WHO Surgical Safety Checklist.ti,ab.	
78.	National Safety Standards for Invasive Procedures.ti,ab.	
79.	76 or 77 or 78	

Embase (Ovid) search terms

1.	operating room/	
2.	(operat* adj2 (theatre* or theater* or room* or suite* or facility or facilities or environment* or space*)).ti,ab.	
3.	*surgery/ or cancer surgery/ or general surgery/ or orthopedic surgery/ or plastic surgery/ or thorax surgery/ or urologic surgery/	
4.	or/1-3	
5.	letter.pt. or letter/	
6.	note.pt.	
7.	editorial.pt.	
8.	case report/ or case study/	
9.	(letter or comment*).ti.	
10.	or/5-9	
11.	randomized controlled trial/ or random*.ti,ab.	
12.	10 not 11	
13.	animal/ not human/	
14.	nonhuman/	
15.	exp Animal Experiment/	
16.	exp Experimental Animal/	
17.	animal model/	
18.	exp Rodent/	

19.	(rat or rats or mouse or mice).ti.	
20.	or/12-19	
21.	4 not 20	
22.		
23.	limit 21 to English language	
	safety/ or material safety data sheet/	
24.	checklist/	
25.	device safety/	
26.	patient safety/	
27.	patient harm/	
28.	hazardous waste/	
29.	((surg* or manage*) adj3 (check* or safe* or procedure* or standard* or protocol* or brief* or debrief* or system* or equipment*)).ti,ab.	
30.	(equipment* adj3 (check* or safe* or procedure* or standard* or protocol*)).ti,ab.	
31.	(patient* adj2 (harm* or check* or safe* or procedure* or standard* or protocol* or verif* or verificat*)).ti,ab.	
32.	(quality adj2 (assurance or care or caring or check* or safe* or procedure* or standard* or protocol*)).ti,ab.	
33.	or/23-32	
34.	22 and 33	
35.	random*.ti,ab.	
36.	factorial*.ti,ab.	
37.	(crossover* or cross over*).ti,ab.	
38.	((doubl* or singl*) adj blind*).ti,ab.	
39.	(assign* or allocat* or volunteer* or placebo*).ti,ab.	
40.	crossover procedure/	
41.	single blind procedure/	
42.	randomized controlled trial/	
43.	double blind procedure/	
44.	or/35-43	
45.	systematic review/	
46.	Meta-Analysis/	
47.	(meta analy* or metanaly* or metaanaly* or meta regression).ti,ab.	
48.	((systematic* or evidence*) adj2 (review* or overview*)).ti,ab.	
49.	(reference list* or bibliograph* or hand search* or manual search* or relevant journals).ab.	
50.	(search strategy or search criteria or systematic search or study selection or data extraction).ab.	
51.	(search* adj4 literature).ab.	
52.	(medline or pubmed or cochrane or embase or psychlit or psyclit or psychinfo or psycinfo or cinahl or science citation index or bids or cancerlit).ab.	
53.	cochrane.jw.	
54.	((multiple treatment* or indirect or mixed) adj2 comparison*).ti,ab.	
55.	or/45-54	
56.	Epidemiologic studies/	
57.	Observational study/	
58.	exp Cohort studies/	
59.	(cohort adj (study or studies or analys* or data)).ti,ab.	

60.	((follow up or observational or uncontrolled or non randomi#ed or epidemiologic*) adj (study or studies or data)).ti,ab.
61.	((longitudinal or retrospective or prospective or cross sectional) and (study or studies or review or analys* or cohort* or data)).ti,ab.
62.	Controlled Before-After Studies/
63.	Historically Controlled Study/
64.	Interrupted Time Series Analysis/
65.	(before adj2 after adj2 (study or studies or data)).ti,ab.
66.	or/56-65
67.	exp case control study/
68.	case control*.ti,ab.
69.	or/67-68
70.	66 or 69
71.	Cross-sectional studies/
72.	(cross sectional and (study or studies or review or analys* or cohort* or data)).ti,ab.
73.	or/71-72
74.	66 or 73
75.	66 or 69 or 73
76.	34 and (44 or 55)
77.	WHO Surgical Safety Checklist.ti,ab.
78.	National Safety Standards for Invasive Procedures.ti,ab.
79.	76 or 77 or 78

Cochrane Library (Wiley) search terms

#1.	MeSH descriptor: [Operating Rooms] this term only	
#2.	(operat* near/2 (theatre* or theater* or room* or suite* or facility or facilities or environment* or space*)):ti,ab	
#3.	MeSH descriptor: [Specialties, Surgical] explode all trees	
#4.	(OR #1-#3)	
#5.	MeSH descriptor: [Safety Management] explode all trees	
#6.	MeSH descriptor: [Checklist] this term only	
#7.	MeSH descriptor: [Equipment Safety] this term only	
#8.	MeSH descriptor: [Patient Safety] this term only	
#9.	MeSH descriptor: [Patient Harm] this term only	
#10.	MeSH descriptor: [Containment of Biohazards] this term only	
#11.	((surg* or manage*) near/3 (check* or safe* or procedure* or standard* or protocol* or brief* or debrief* or system* or equipment*)):ti,ab	
#12.	(equipment* near/3 (check* or safe* or procedure* or standard* or protocol*)):ti,ab	
#13.	(patient* near/2 (harm* or check* or safe* or procedure* or standard* or protocol* or verif* or verificat*)):ti,ab	
#14.	(quality near/2 (assurance or care or caring or check* or safe* or procedure* or standard* or protocol*)):ti,ab	
#15.	(OR #5-#14)	
#16.	WHO Surgical Safety Checklist:ti,ab	
#17.	National Safety Standards for Invasive Procedures:ti,ab	
#18.	#4 AND #15	
#19.	#16 OR #17 OR #18	

B.2 Health Economics literature search strategy

Health economic evidence was identified by conducting a broad search relating to the perioperative care population in NHS Economic Evaluation Database (NHS EED – this ceased to be updated after March 2015) and the Health Technology Assessment database (HTA) with no date restrictions. NHS EED and HTA databases are hosted by the Centre for Research and Dissemination (CRD). Additional health economics searches were run on Medline and Embase.

Table 9: Database date parameters and filters used

Database	Dates searched	Search filter used
Medline	2014 – 30 May 2019	Exclusions Health economics studies
Embase	2014 – 30 May 2019	Exclusions Health economics studies
Centre for Research and Dissemination (CRD)	HTA - Inception - 02 May 2019 NHSEED - Inception to 02 May 2019	None

Medline (Ovid) search terms

1.	exp Preoperative Care/ or exp Perioperative Care/ or exp Perioperative Period/ or exp Perioperative Nursing/	
2.	((pre-operative* or preoperative* or preop* or pre-op* or pre-surg* or presurg*) adj3 (care* or caring or treat* or nurs* or monitor* or recover* or medicine)).ti,ab.	
3.	((perioperative* or peri-operative* or intraoperative* or intra-operative* or intra-surg* or intra-surg* or peroperat* or per-operat*) adj3 (care* or caring or treat* or nurs* or monitor* or recover* or medicine)).ti,ab.	
4.	((postoperative* or postop* or post-op* or post-surg* or postsurg*) adj3 (care* or caring or treat* or nurs* or monitor* or recover* or medicine)).ti,ab.	
5.	((care* or caring or treat* or nurs* or recover* or monitor*) adj3 (before or prior or advance or during or after) adj3 (surg* or operat* or anaesthes* or anesthes*)).ti,ab.	
6.	1 or 2 or 3 or 4 or 5	
7.	(intraoperative* or intra-operative* or intrasurg* or intra-surg* or peroperat* or peroperat* or peri-operat*).ti,ab.	
8.	((during or duration) adj3 (surg* or operat* or anaesthes* or anesthes*)).ti,ab.	
9.	7 or 8	
10.	postoperative care/ or exp Postoperative Period/ or exp Perioperative nursing/	
11.	(postop* or post-op* or post-surg* or postsurg* or perioperat* or peri-operat*).ti,ab.	
12.	(after adj3 (surg* or operat* or anaesthes* or anesthes*)).ti,ab.	
13.	(post adj3 (operat* or anaesthes* or anesthes*)).ti,ab.	
14.	10 or 11 or 12 or 13	
15.	exp Preoperative Care/ or Preoperative Period/	
16.	(pre-operat* or preoperat* or pre-surg* or presurg*).ti,ab.	
17.	((before or prior or advance or pre or prepar*) adj3 (surg* or operat* or anaesthes* or anesthes*)).ti,ab.	
18.	15 or 16 or 17	
19.	6 or 9 or 14 or 18	
20.	letter/	
21.	editorial/	

22.	news/		
23.	exp historical article/		
24.	Anecdotes as Topic/		
25.	comment/		
26.	case report/		
27.	(letter or comment*).ti.		
28.	or/20-27		
29.	randomized controlled trial/ or random*.ti,ab.		
30.	28 not 29		
31.	animals/ not humans/		
32.	exp Animals, Laboratory/		
33.	exp Animal Experimentation/		
34.	exp Models, Animal/		
35.	exp Rodentia/		
36.	(rat or rats or mouse or mice).ti.		
37.	or/30-36		
38.	19 not 37		
39.	limit 38 to English language		
40.	(exp child/ or exp pediatrics/ or exp infant/) not (exp adolescent/ or exp adult/ or exp middle age/ or exp aged/)		
41.	39 not 40		
42.	economics/		
43.	value of life/		
44.	exp "costs and cost analysis"/		
45.	exp Economics, Hospital/		
46.	exp Economics, medical/		
47.	Economics, nursing/		
48.	economics, pharmaceutical/		
49.	exp "Fees and Charges"/		
50.	exp budgets/		
51.	budget*.ti,ab.		
52.	cost*.ti.		
53.	(economic* or pharmaco?economic*).ti.		
54.	(price* or pricing*).ti,ab.		
55.	(cost* adj2 (effectiv* or utilit* or benefit* or minimi* or unit* or estimat* or variable*)).ab.		
56.	(financ* or fee or fees).ti,ab.		
57.	(value adj2 (money or monetary)).ti,ab.		
58.	or/42-57		
59.	41 and 58		

Embase (Ovid) search terms

1.	*preoperative period/ or *intraoperative period/ or *postoperative period/ or *perioperative nursing/ or *surgical patient/
2.	((pre-operative* or preoperative* or preop* or pre-op* or pre-surg* or presurg*) adj3 (care* or caring or treat* or nurs* or monitor* or recover* or medicine)).ti,ab.
3.	((perioperative* or peri-operative* or intraoperative* or intra-operative* or intrasurg* or intra-surg* or peroperat* or per-operat*) adj3 (care* or caring or treat* or nurs* or

	manitar* or recover* or modicine\\ ti ch	
4.	monitor* or recover* or medicine)).ti,ab. ((care* or caring or treat* or nurs* or recover* or monitor*) adj3 (before or prior or	
	advance or during or after) adj3 (surg* or operat* or anaesthes* or anesthes*)).ti,ab.	
5.	1 or 2 or 3 or 4	
6.	peroperative care/ or exp peroperative care/ or exp perioperative nursing/	
7.	(intraoperative* or intra-operative* or intrasurg* or intra-surg* or peroperat* or peroperat* or perioperat*).ti,ab.	
8.	((during or duration) adj3 (surg* or operat* or anaesthes* or anesthes*)).ti,ab.	
9.	6 or 7 or 8	
10.	postoperative care/ or exp postoperative period/ or perioperative nursing/	
11.	(postop* or post-op* or post-surg* or postsurg* or perioperat* or peri-operat*).ti,ab.	
12.	(after adj3 (surg* or operat* or anaesthes* or anesthes*)).ti,ab.	
13.	(post adj3 (operat* or anaesthes* or anesthes*)).ti,ab.	
14.	10 or 11 or 12 or 13	
15.	exp preoperative care/ or preoperative period/	
16.	(pre-operat* or preoperat* or pre-surg* or presurg*).ti,ab.	
17.	((before or prior or advance or pre or prepar*) adj3 (surg* or operat* or anaesthes* or anesthes*)).ti,ab.	
18.	15 or 16 or 17	
19.	5 or 9 or 14 or 18	
20.	letter.pt. or letter/	
21.	note.pt.	
22.	editorial.pt.	
23.	case report/ or case study/	
24.	(letter or comment*).ti.	
25.	or/20-24	
26.	randomized controlled trial/ or random*.ti,ab.	
27.	25 not 26	
28.	animal/ not human/	
29.	nonhuman/	
30.	exp Animal Experiment/	
31.	exp Experimental Animal/	
32.	animal model/	
33.	exp Rodent/	
34.	(rat or rats or mouse or mice).ti.	
35.	or/27-34	
36.	19 not 35	
37.	limit 36 to English language	
38.	(exp child/ or exp pediatrics/) not (exp adult/ or exp adolescent/)	
39.	37 not 38	
40.	health economics/	
41.	exp economic evaluation/	

42.	exp health care cost/
43.	exp fee/
44.	budget/
45.	funding/
46.	budget*.ti,ab.
47.	cost*.ti.
48.	(economic* or pharmaco?economic*).ti.
49.	(price* or pricing*).ti,ab.
50.	(cost* adj2 (effectiv* or utilit* or benefit* or minimi* or unit* or estimat* or variable*)).ab.
51.	(financ* or fee or fees).ti,ab.
52.	(value adj2 (money or monetary)).ti,ab.
53.	or/40-52
54.	39 and 53

NHS EED and HTA (CRD) search terms

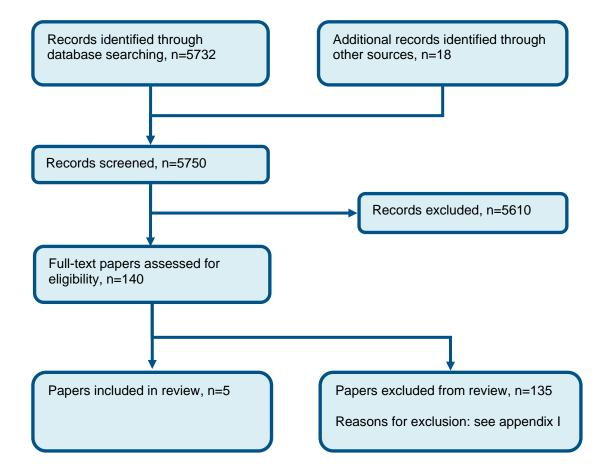
#1.	MeSH DESCRIPTOR Preoperative Care EXPLODE ALL TREES	
#2.	MeSH DESCRIPTOR Perioperative Care EXPLODE ALL TREES	
#3.	MeSH DESCRIPTOR Perioperative Period EXPLODE ALL TREES	
#4.	MeSH DESCRIPTOR Perioperative Nursing EXPLODE ALL TREES	
#5.	(((perioperative* or peri-operative* or intraoperative* or intra-operative* or intra-surg* or intra-surg* or peroperat* or per-operat*) adj3 (care* or caring or treat* or nurs* or monitor* or recover* or medicine)))	
#6.	(((care* or caring or treat* or nurs* or recover* or monitor*) adj3 (before or prior or advance or during or after) adj3 (surg* or operat* or anaesthes* or anesthes*)))	
#7.	(((pre-operative* or preoperative* or preop* or pre-op* or pre-surg* or presurg*) adj3 (care* or caring or treat* or nurs* or monitor* or recover* or medicine)))	
#8.	(((postoperative* or postop* or post-op* or post-surg* or postsurg*) adj3 (care* or caring or treat* or nurs* or monitor* or recover* or medicine)))	
#9.	#1 OR #2 OR #3 OR #4 OR #5 OR #6 OR #7 OR #8	
#10.	(* IN HTA)	
#11.	(* IN NHSEED)	
#12.	#9 AND #10	
#13.	#9 AND #11	
#14.	MeSH DESCRIPTOR Intraoperative Care EXPLODE ALL TREES	
#15.	#1 OR #2 OR #3 OR #4 OR #14	
#16.	((intraoperative* or intra-operative* or intrasurg* or intra-surg* or peroperat* or peroperat* or perioperat*))	
#17.	(((during or duration) adj3 (surg* or operat* or anaesthes* or anesthes*)))	
#18.	((postop* or post-op* or post-surg* or postsurg* or perioperat* or peri-operat*))	
#19.	((after adj3 (surg* or operat* or anaesthes* or anesthes*)))	
#20.	((post adj3 (operat* or anaesthes* or anesthes*)))	
#21.	((pre-operat* or preoperat* or pre-surg* or presurg*))	
#22.	(((before or prior or advance or pre or prepar*) adj3 (surg* or operat* or anaesthes* or anesthes*)))	
#23.	#15 OR #16 OR #17 OR #18 OR #19 OR #20 OR #21 OR #22	
#24.	#10 AND #23	

Perioperative care: FINAL Literature search strategies

#25.	#11 AND #23
#26.	#12 OR #13 OR #24 OR #25

Appendix C: Clinical evidence selection

Figure 1: Flow chart of clinical study selection for the review of postoperative recovery in specialist areas.



© NICE 2020. All rights reserved. Subject to Notice of rights.

Appendix D: Clinical evidence tables

Study	Haugen 2015 ⁴⁴ (Haugen 2019 ⁴⁶)	
Study type	RCT (Patient randomised; Parallel)	
,		
Number of studies (number of participants)	1 (n=3702)	
Countries and setting	Conducted in Norway; Setting: This study was conducted in 2 Norwegian hospitals, a community hospital and a tertiary teaching hospital, and included 5 surgical specialties (orthopedic, cardiothoracic, neurosurgery, urology, and general surgery)	
Line of therapy	Not applicable	
Duration of study		
Method of assessment of guideline condition	Unclear method of assessment/diagnosis: unclear	
Stratum	Overall: n/a	
Subgroup analysis within study	Not applicable: n/a	
Inclusion criteria	Data from all age groups and elective or emergency surgery are included.	
Exclusion criteria	Surgical procedures which the SSC was not adapted for were excluded (ie, donor surgery)	
Recruitment/selection of patients	Not specified	
Age, gender and ethnicity	Age - Mean (SD): intervention group 53.9 (23.4) control 53.5 (23.3). Gender (M:F): males intervention group 1247 (54.1%); males control group 759 (54.3%). Ethnicity: Norwegian	
Further population details	1. Age: Not applicable 2. Capacity to consent (including dementia, learning difficulties): Not applicable	
Indirectness of population	No indirectness: n/a	
Interventions	(n=2304) Intervention 1: Management system - World Health Organisation (WHO) surgical safety checklist. The SSC consists of 3 parts, the Sign in before anesthesia induction, the Time out before incision, and the Sign out at the end of the surgical procedure—before transfer to postoperative care unit. The SSC adapted for use in Norwegian operating rooms is presented online via http://links.lww.com/SLA/B343. In the Norwegian checklist version, items to prevent hypothermia are listed both under the Sign in and under Time out parts Duration 3 month baseline period and 3 months after clusters received an intervention. Concurrent medication/care: n/a. Indirectness: No indirectness; Indirectness comment: n/a	

Study	Haugen 2015 ⁴⁴ (Haugen 2019 ⁴⁶)
	(n=1398) Intervention 2: Usual care - No management system. not specified. Duration 3 month baseline period and 3 months after clusters received an intervention. Concurrent medication/care: n/a. Indirectness: No indirectness
Funding	Academic or government funding (This study received departmental support. ASH and HVW received postdoctoral and PhD grants from the Western Norwegian Regional Health Authority with grant numbers, respectively: HV1172 and HV1174. NS' research is funded by the NIHR via the "Collaboration for Leadership in Applied Health Research and Care South London" at King's College Hospital NHS Foundation Trust, London, UK)

RESULTS (NUMBERS ANALYSED) AND RISK OF BIAS FOR COMPARISON: WORLD HEALTH ORGANISATION (WHO) SURGICAL SAFETY CHECKLIST Versus NO MANAGEMENT SYSTEM

Protocol outcome 1: Mortality

- Actual outcome: Total deaths; Group 1: 20/2033, Group 2: 28/1778; Comments: Results from parent study 44

Risk of bias: All domain - Low, Selection - Low, Blinding - Low, Incomplete outcome data - Low, Outcome reporting - Low, Measurement - Low, Crossover - Low; Indirectness of outcome: No indirectness, Comments: no indirectness;

Protocol outcome 2: Perioperative complications

- Actual outcome: Complications at Surgery till 3 months; Group 1: 443/2304, Group 2: 488/1398

Risk of bias: All domain - Low, Selection - Low, Blinding - Low, Incomplete outcome data - Low, Outcome reporting - Low, Measurement - Low, Crossover - Low; Indirectness of outcome: No indirectness, Comments: no indirectness;

Protocol outcome 3: Compliance

- Actual outcome: Compliance at Intervention +3 months after the intervention; Proportion; , Comments: SCC compliance none of the parts used: 256

1 part used: 109 2 parts used: 196 3 parts used: 1743 any parts used: 2048

Risk of bias: All domain - Low, Blinding - Low, Incomplete outcome data - Low, Outcome reporting - Low, Measurement - Low, Crossover - Low; Indirectness of outcome: No indirectness, Comments: no indirectness;

Protocol outcome 4: Length of hospital stay

- Actual outcome: Length of hospital stay at n/a; Group 1: mean 7 days (SD 10.78); n=2033, Group 2: mean 7.8 days (SD 10.78); n=1778; Comments: Data from Parent study⁴⁴. SE calculated from p value (0.022).

Study	Haugen 2015 ⁴⁴ (Haugen 2019 ⁴⁶)	
Risk of bias: All domain - Low, Blinding - Low, Incomplete outcome data - Low, Outcome reporting - Low, Measurement - Low, Crossover - Low; Indirectness of outcome: No indirectness, Comments: no indirectness;		
Protocol outcomes not reported by the study	Quality of life; Patient, family, and carer experience of care; Never events; Serious incidents; Hospital readmission; Unplanned ICU admission; Length of stay in intensive care unit	

Study	Chaudhary 2015 ²⁶
Study type	RCT (Patient randomised; Parallel)
Number of studies (number of participants)	1 (n=700)
Countries and setting	Conducted in India; Setting: Department of Surgical Gastroenterology and Liver Transplantation, Sir Ganga RamHospital, New Delhi, India,
Line of therapy	Not applicable
Duration of study	Intervention + follow up:
Method of assessment of guideline condition	Adequate method of assessment/diagnosis: all patients undergoing surgical procedure were included
Stratum	Overall: n/a
Subgroup analysis within study	Not applicable: n/a
Inclusion criteria	All patients undergoing a surgical procedure in the unit between February 2012 and April 2013 were included in a prospective, randomized and controlled trial.
Exclusion criteria	Patients who were below 16 years of age, recipients and donors of living related liver transplantation procedures and those from other departments where the investigators provided intra-operative assistance were excluded
Recruitment/selection of patients	Seven hundred consecutive patients were included in the study
Age, gender and ethnicity	Age - Median (range): intervention group 50 control group 48. Gender (M:F): intervention group male 211 (60.2%); control group male 190 (54.2% . Ethnicity: Indian
Further population details	1. Age: Not applicable 2. Capacity to consent (including dementia, learning difficulties): Not applicable
Extra comments	
Indirectness of population	No indirectness: n/a
Interventions	(n=350) Intervention 1: Management system - World Health Organisation (WHO) surgical safety checklist. modified WHO checklist It includes the preoperative (sign in), intra-operative (time out) and postoperative

	Ū	5	
	000	5	
	<u>(1</u>	3	
	α C	2	
		2	
,	מכנ)	
	C)	
	Z	7	
		;	
	Œ)	
	\subseteq)	
	=	-	
	\subseteq	2	
		;	

© NICE 2020. All right

Study	Chaudhary 2015 ²⁶
	(sign out) periods. 1. Sign in phase—whether the imaging studies had been discussed with a radiologist. 2. Time out phase—whether prophylactic measures against deep venous thrombosis had been administered when indicated. The checklist was used on three separate occasions: before anaesthesia (sign in), before the skin incision (time out) and before the patient was shifted out of the operating room (sign out). The surgical resident (and not the nurse as in the WHO study) was responsible for the completion of the checklist Duration 1 year. Concurrent medication/care: n/a. Indirectness: No indirectness (n=350) Intervention 2: Usual care - No management system. Not specified. Duration 1 year. Concurrent medication/care: n/a. Indirectness: No indirectness comment: n/a
Funding	Funding not stated

RESULTS (NUMBERS ANALYSED) AND RISK OF BIAS FOR COMPARISON: WORLD HEALTH ORGANISATION (WHO) SURGICAL SAFETY CHECKLIST versus NO MANAGEMENT SYSTEM

Protocol outcome 1: Mortality

- Actual outcome: mortality at Death occurring within 30 days of the operation; Group 1: 20/350, Group 2: 35/350; Comments: intervention group 5.7 % control group 10%

p = 0.04

Risk of bias: All domain - High, Selection - Low, Blinding - High, Incomplete outcome data - Low, Outcome reporting - Low, Measurement - Low, Crossover - Low; Indirectness of outcome: No indirectness, Comments: no indirectness; Baseline details: Seven hundred consecutive patients were included in the study. There was no crossover of participants from one group to the other (parallel group study design).; Group 1 Number missing: 0; Group 2 Number missing: 0

Protocol outcome 2: Perioperative complications

- Actual outcome: Adverse events and complications at Surgery till the discharge or death; Group 1: 280/350, Group 2: 340/350; Comments: number of people experiencing complications

intervention group 162 (48 %); control group 182 (52%)

Risk of bias: All domain - High, Selection - Low, Blinding - High, Incomplete outcome data - Low, Outcome reporting - Low, Measurement - Low, Crossover - Low; Indirectness of outcome: No indirectness, Comments: no indirectness; Baseline details: Seven hundred consecutive patients were included in the study. There was no crossover of participants from one group to the other (parallel group study design).; Group 1 Number missing: 0; Group 2 Number missing: 0

- Actual outcome: Clavien-Dindo 3/4 at Surgery till the discharge or death; Group 1: 81/350, Group 2: 116/350
Risk of bias: All domain - High, Selection - Low, Blinding - High, Incomplete outcome data - Low, Outcome reporting - Low, Measurement - Low,

Study

Chaudhary 2015²⁶

Crossover - Low; Indirectness of outcome: No indirectness, Comments: no indirectness; Baseline details: Seven hundred consecutive patients were included in the study. There was no crossover of participants from one group to the other (parallel group study design).;

- Actual outcome: Charlson morbidity score at Surgery till the discharge or death; Intervention arm 1.43 control arm 1.42; Risk of bias: All domain - High, Selection - Low, Blinding - High, Incomplete outcome data - Low, Outcome reporting - Low, Measurement - Low, Crossover - Low; Indirectness of outcome: No indirectness, Comments: no indirectness; Baseline details: Seven hundred consecutive patients were included in the study. There was no crossover of participants from one group to the other (parallel group study design).;

Protocol outcome 3: Compliance

- Actual outcome: Compliance at Surgery till the discharge or death; Proportion; , Comments: Checklist compliance in the intervention group Fully completed 85% (n=298)

Partially completed (at least one of the items filled) 10 % (n=34)

Not completed (none of the 24 items filled) 5% (n=18);

Risk of bias: All domain - High, Selection - Low, Blinding - High, Incomplete outcome data - Low, Outcome reporting - Low, Measurement - Low, Crossover - Low; Indirectness of outcome: No indirectness, Comments: no indirectness; Baseline details: Seven hundred consecutive patients were included in the study. There was no crossover of participants from one group to the other (parallel group study design).;

Protocol outcome 4: Length of hospital stay

- Actual outcome: length of hospital stay at admission to discharge or death; p: 0.54, Comments: median intervention group 9; control group 9):

Risk of bias: All domain - High, Selection - Low, Blinding - High, Incomplete outcome data - Low, Outcome reporting - Low, Measurement - Low, Crossover - Low; Indirectness of outcome: No indirectness, Comments: no indirectness; Baseline details: Seven hundred consecutive patients were included in the study. There was no crossover of participants from one group to the other (parallel group study design).;

Protocol outcomes not reported by the	Quality of life; Patient, family, and carer experience of care; Never events; Serious incidents; Hospital
study	readmission; Unplanned ICU admission; Length of stay in intensive care unit

Study	Naidoo 2017 ⁸¹
Study type	RCT (Patient randomised; Parallel)
Number of studies (number of participants)	1 (n=47 medical centres)
Countries and setting	Conducted in South Africa; Setting: Study sites were 18 hospitals offering maternal surgical services in the public health sector. Patients requiring maternal surgical intervention at the study sites were included
Line of therapy	Unclear
Duration of study	Intervention + follow up: March to November 2013

© NICE 2020. All rights reserved. Subject to Notice of rights.

Study	Naidoo 2017 ⁸¹
Method of assessment of guideline condition	Unclear method of assessment/diagnosis: n/a
Stratum	Overall: n/a
Subgroup analysis within study	Not applicable: n/a
Inclusion criteria	Study sites were 18 hospitals offering maternal surgical services in the public health sector. Public sector hospitals were stratified into district hospitals (DHs) or regional hospitals (RHs), with the DHs being further classified as large or small based on the number of CDs performed per month. Further geographical stratification occurred based on the three demarcated health areas in the province
Exclusion criteria	Central and tertiary hospitals were excluded, as they are not found in all the three areas.
Recruitment/selection of patients	As this was a cluster-randomised control trial, the sample size was worked out by first estimating the average number of CDs done in hospitals that met the eligibility criteria. This was calculated as 85 CDs per month per site.
Age, gender and ethnicity	Age - Other: not reported. Gender (M:F): Not reported. Ethnicity: Not reported
Further population details	1. Age: Not applicable 2. Capacity to consent (including dementia, learning difficulties): Not applicable
Indirectness of population	No indirectness: n/a
Interventions	(n=9) Intervention 1: Management system - World Health Organisation (WHO) surgical safety checklist . The intervention on the use of the MSSCL consisted of training by the principal investigator (MN) of doctors and nurses working in maternity operating theatres during May 2013. The MSSCL used was the SSCL adapted by the provincial health department of the Western Cape Province of SA and further modified by us (we deleted an item on scalp vein electrodes). The MSSCL consists of three sections, the sign-in phase, the time-out phase and the sign-out phase. Before induction of anaesthesia (sign in) - During this phase the identity of the woman, the procedure and consent is confirmed. The anaesthetist and paediatrician/midwife confirm that the anaesthetic and neonatal safety checks are complete with no problems. Before the skin incision (time out) - This occurs after induction of the anaesthetic. During this phase all members would have introduced themselves. The patient identity and procedure are again confirmed. Before the patient leaves the operating room (sign out) - This occurs after induction of the anaesthetic. During this phase all members would have introduced themselves. The patient identity and procedure are again confirmed. The surgeon reviews whether additional procedures are planned and whether there are concerns about the placental site Duration Period of 9 months – 3 months before intervention (baseline) and 6 months after intervention Concurrent medication/care: n/a. Indirectness: No indirectness; Indirectness comment: n/a Comments: No. randomized is clusters rather than patients

Study	Naidoo 2017 ⁸¹
	(n=9) Intervention 2: Usual care - No management system. not specified. Duration Period of 9 months - 3 months before intervention (baseline) and 6 months after intervention Concurrent medication/care: n/a. Indirectness: No indirectness; Indirectness comment: n/a Comments: No. randomized is clusters rather than patients
Funding	Academic or government funding (The UKZN Medical Education Partnership Initiative (MEPI), Enhancing Training, Research and Education (ENTRÉE) programme (grant no. 5R24TW008863).)

RESULTS (NUMBERS ANALYSED) AND RISK OF BIAS FOR COMPARISON: WORLD HEALTH ORGANISATION (WHO) SURGICAL SAFETY CHECKLIST versus NO MANAGEMENT SYSTEM

Protocol outcome 1: Mortality

- Actual outcome: Mortality (total change in incidence rate per 1000 procedures) at period of 9 months – 3 months before intervention (baseline) and 6 months after intervention.; RR; (95% CI: (0.221 - 1.938)) change in incidence rate per 1000 procedures, intervention group vs control from baseline to post intervention, Comments: total deaths 0.655, p=0.444);

Risk of bias: All domain - High, Selection - High, Blinding - High, Incomplete outcome data - Low, Outcome reporting - Low, Measurement - Low, Crossover - Low; Indirectness of outcome: No indirectness, Comments: n/a; Baseline details: n/a;

Protocol outcome 2: Perioperative complications

- Actual outcome: Surgical complications (total change in incidence rate per 1000 procedures) at period of 9 months – 3 months before intervention (baseline) and 6 months after intervention.; RR; (95% CI: (0.323 - 1.085)) change in incidence rate per 1000 procedures, intervention group vs control from baseline to post intervention, Comments: Surgical complications - 0.592, p=0.090);

Risk of bias: All domain - High, Selection - High, Blinding - High, Incomplete outcome data - Low, Outcome reporting - Low, Measurement - Low, Crossover - Low; Indirectness of outcome: No indirectness, Comments: n/a; Baseline details: n/a;

- Actual outcome: Intraoperative complications (total change in incidence rate per 1000 procedures) at period of 9 months – 3 months before intervention (baseline) and 6 months after intervention.; RR; (95% CI: (0.8 - 1.664)) change in incidence rate per 1000 procedures, intervention group vs control from baseline to post intervention, Comments: Intraoperative complications 1.154, p=0.443);

Risk of bias: All domain - High, Selection - High, Blinding - High, Incomplete outcome data - Low, Outcome reporting - Low, Measurement - Low, Crossover - Low; Indirectness of outcome: No indirectness, Comments: n/a; Baseline details: n/a;

Protocol outcome 3: Unplanned ICU admission

- Actual outcome: ICU admission ('higher level of care' total change in incidence rate per 1000 procedures) at period of 9 months – 3 months before intervention (baseline) and 6 months after intervention.; RR; (95% CI: (1.066 - 1.862)) change in incidence rate per 1000 procedures, intervention group vs control from baseline to post intervention, Comments: Referal to higher level of care 1.409, p=0.016);

Risk of bias: All domain - High, Selection - High, Blinding - High, Incomplete outcome data - Low, Outcome reporting - Low, Measurement - Low, Crossover

- Low; Indirectness of outcome: No indirectness, Comments: n/a; Baseline details: n/a;

Protocol outcomes not reported by the study

Quality of life; Patient, family, and carer experience of care; Never events; Serious incidents; Compliance; Length of hospital stay; Hospital readmission; Length of stay in intensive care unit

Study	Calland 2011 ²³
Study type	RCT (Patient randomised; Parallel)
Number of studies (number of participants)	1 (n=65)
Countries and setting	Conducted in USA; Setting: Academic tertiary care centre
Line of therapy	Not applicable
Duration of study	Intervention + follow up: 30 days follow up
Method of assessment of guideline condition	Adequate method of assessment/diagnosis: all nonemergent LC cases were included
Stratum	Overall: n/a
Subgroup analysis within study	Not applicable: n/a
Inclusion criteria	All adult nonemergent LC (laparoscopic cholecystectomy) cases at the academic tertiary care centre institution were screened for study eligibility from April 2001 to July 2002.
Exclusion criteria	Emergent procedures and those involving children, hospitalized patients, prison inmates and the investigators patients were excluded
Recruitment/selection of patients	All laparoscopic cholecystectomy cases were included
Age, gender and ethnicity	Age - Other: not reported. Gender (M:F): not specified. Ethnicity: not stated
Further population details	1. Age: Not applicable 2. Capacity to consent (including dementia, learning difficulties): Not applicable
Indirectness of population	No indirectness: n/a
Interventions	(n=33) Intervention 1: Management system - National safety standards for invasive procedures. the intervention group made use of an intraoperative procedural checklist that reviewed critical steps of the LC procedure. Preoperative steps included a briefing with instructions of all team members, review of patient's history, laboratory, and radiographic studies, and discussion of any unusual case circumstances such as need for an intraoperative cholangiogram. Surgeons in the intervention group were provided instructions on the use of checklist and reminded of the need to review the review before each case. In addition a checklist copy was posted on the anesthesia monitor in the operating room discussing cases and participants were instructed to use call-and-repeat method to ensure critical steps from the checklist were neither omitted nor

Study	Calland 2011 ²³
	performed suboptimally Duration pre surgery +30 day follow up. Concurrent medication/care: n/a. Indirectness: No indirectness
	(n=32) Intervention 2: Usual care - No management system. Attending surgeons and operating teams in the control group performed the LC procedure in their normal fashion without any normalized checklist or prebriefing,. Duration pre surgery +30 day follow up. Concurrent medication/care: n/a. Indirectness: No indirectness
Funding	Academic or government funding (funded by The National Patient Safety foundation, 268 Summer st., 6th floor, Boston, MA 02210.)

RESULTS (NUMBERS ANALYSED) AND RISK OF BIAS FOR COMPARISON: NATIONAL SAFETY STANDARDS FOR INVASIVE PROCEDURES versus NO MANAGEMENT SYSTEM

Protocol outcome 1: Length of hospital stay

- Actual outcome: Post-operative length of stay (1 day) at Surgery till discharge; Group 1: 17/24, Group 2: 16/23; Comments: Intervention group (70.8%) control group (69.6%)

Risk of bias: All domain - High, Selection - High, Blinding - High, Incomplete outcome data - Low, Outcome reporting - Low, Measurement - Low, Crossover - Low; Indirectness of outcome: No indirectness; Baseline details; not reported; Group 1 Number missing; 8, Reason; No Av equipment, cancelled, clinician request, conversion to open; Group 2 Number missing: 9, Reason: No Av equipment, cancelled, clinician request, conversion to open - Actual outcome: Post-operative length of stay (2 days) at Surgery till discharge; Group 1: 5/24, Group 2: 2/23; Comments: Intervention group (20.8%) control group (30.4%)

Risk of bias: All domain - High, Selection - High, Blinding - High, Incomplete outcome data - High, Outcome reporting - Low, Measurement - Low, Crossover - Low; Indirectness of outcome: No indirectness; Baseline details: not reported; Group 1 Number missing: 8, Reason: No Av equipment, cancelled, clinician request, conversion to open; Group 2 Number missing: 9, Reason: No Av equipment, cancelled, clinician request, conversion to open

Protocol outcome 2: Hospital readmission

- Actual outcome: Postoperative length of stay (2 - 7 days) at Surgery till discharge; Group 1: 2/24, Group 2: 0/23; Comments: Intervention group (8.3%) control group (0%)

Risk of bias: All domain - High, Selection - High, Blinding - High, Incomplete outcome data - High, Outcome reporting - Low, Measurement - Low, Crossover - Low; Indirectness of outcome: No indirectness; Baseline details; not reported; Group 1 Number missing; 8, Reason; No Av equipment, cancelled, clinician request, conversion to open; Group 2 Number missing: 9, Reason: No Av equipment, cancelled, clinician request, conversion to open - Actual outcome: Hospital readmission at pre surgery +30 day follow up; Group 1: 1/24, Group 2: 0/23; Comments: Intervention group (4.2%) control group (0%)

Risk of bias: All domain - High, Selection - High, Blinding - High, Incomplete outcome data - High, Outcome reporting - Low, Measurement - Low, Crossover - Low: Indirectness of outcome: No indirectness: Baseline details: not reported: Group 1 Number missing: 8: Group 2 Number missing: 9

60

	\Box	
	ÌΤ	
	2020.	
	N	
	Ö	
	\sim	
	_	
	\geqq	
	=	
	=	
(\equiv	
	ght	
	그	
	S	
	<u>എ</u>	
	Œ	
	S O	
	Œ	
	Ž	
	≤	
	P	
	<u>Õ</u>	
	((
	S	
	\subseteq	
	ubject	
	ubjec	
•	ubject to	
•	ubject to 1	
	ubject to Notice of	
	ubject to 1	

Study	Calland 2011 ²³
Protocol outcomes not reported by the	Quality of life; Mortality; Patient, family, and carer experience of care; Perioperative complications; Never
study	events; Serious incidents; Compliance; Unplanned ICU admission; Length of stay in intensive care unit

Appendix E: Forest plots

E.1 World Health Organization Checklist compared to usual care

Figure 2: Mortality

	WHO)	Usual care			Risk Ratio	Risk Ratio
Study or Subgroup	Events	Total	Events	Total	Weight	M-H, Fixed, 95% CI	M-H, Fixed, 95% CI
Chaudhary 2015	20	350	35	350	54.0%	0.57 [0.34, 0.97]	
Haugen 2015	20	2033	28	1778	46.0%	0.62 [0.35, 1.10]	
Total (95% CI)		2383		2128	100.0%	0.60 [0.40, 0.88]	•
Total events	40		63				
Heterogeneity: Chi ² =	0.05, df =	1 (P = 0	0.82); I ² =		0.2 0.5 1 2 5		
Test for overall effect:	Z = 2.62 (P = 0.0	09)				Favours WHO Favours usual care

Figure 3: Complications

	WHO	WHO Usual care				Risk Ratio	Risk Ratio					
Study or Subgroup	Events	Total	Events	Total	Weight	M-H, Fixed, 95% CI		M-H,	Fixed	I, 95% CI		
Chaudhary 2015	280	350	340	350	35.9%	0.82 [0.78, 0.87]		-	F			
Haugen 2019	443	2304	488	1398	64.1%	0.55 [0.49, 0.61]		H				
Total (95% CI)		2654		1748	100.0%	0.65 [0.61, 0.69]		•				
Total events	723		828									
Heterogeneity: Chi ² =	79.81, df =	= 1 (P <	0.00001)); I ² = 99	9%	-						
Test for overall effect:	0.5	0.7 Favours W	1 'HO I	1.5 Favours usu	2 al care							

Figure 4: Complications (Clavien-Dindo Grade III-IV)

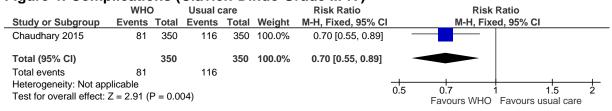
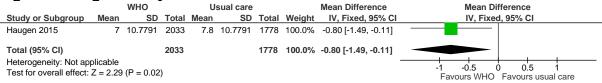


Figure 5: Length of stay



E.2 Surgical safety standards compared to usual care

Figure 6: Postoperative length of stay (same day discharge)

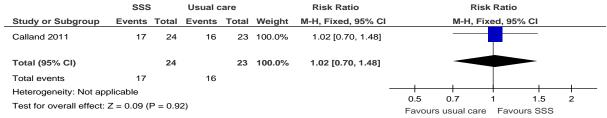


Figure 7: Postoperative length of stay (next day discharge)

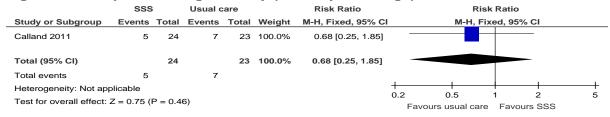


Figure 8: Postoperative length of stay (day 2-7 discharge)

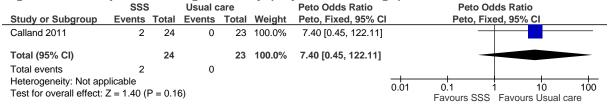
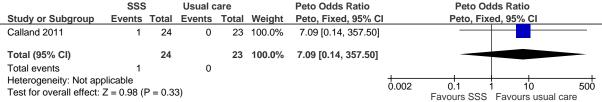


Figure 9: Readmission



© NICE 2020. All rights reserved. Subject to Notice of rights.

Appendix F: GRADE tables

Table 10: Clinical evidence profile: World Health Organization compared to usual care

Quality assessment								ents		Effect	Quality	Importance	
No of studies	Design	Risk of bias	Inconsistency	Indirectness	Imprecision	Other considerations	WHO versus usual care	Control	Relative (95% CI)	Ahsoluta			
Mortality	Mortality (follow-up 30 days)												
2	randomised trials		no serious inconsistency	no serious indirectness	serious ²	none	40/2383 (1.7%)	5.8%	RR 0.61 (0.41 to 0.88)	23 fewer per 1000 (from 7 fewer to 34 fewer)	⊕⊕OO LOW	CRITICAL	
Complica	tions (follow-	up 30 days)											
2	randomised trials	serious ¹	very serious ³	no serious indirectness	no serious imprecision	none	723/2654 (27.2%)	66%	RR 0.65 (0.61 to 0.69)	231 fewer per 1000 (from 205 fewer to 257 fewer)	⊕OOO VERY LOW	CRITICAL	
Complica	tions (Clavie	n-Dindo Grad	le III-IV) (follow-up	30 days)	l								
1	randomised trials		no serious inconsistency	no serious indirectness	serious ²	none	81/350 (23.1%)	33.1%	RR 0.7 (0.54 to 0.89)	99 fewer per 1000 (from 36 fewer to 152 fewer)	⊕⊕OO LOW	CRITICAL	
Length of	hospital stay	y (Better indi	cated by lower va	lues)	1			!					
1	randomised trials		no serious inconsistency	no serious indirectness	no serious imprecision	none	2033	1778	-	MD 0.8 lower (1.49 to 0.11 lower)	⊕⊕⊕⊕ HIGH	IMPORTANT	
1	dedler 4 term	· · · · · · · · · · · · · · · · · · ·	- Caracter and the annual of a		'alaa (b'aa aa aa da				- (d) d	and the second of the second o	<u> </u>	l	

¹ Downgraded by 1 increment if the majority of the evidence was at high risk of bias, and downgraded by 2 increments if the majority of the evidence was at very high risk of bias

² Downgraded by 1 increment if the confidence interval crossed one MID or by 2 increments if the confidence interval crossed both MIDs

³ Downgraded by 1 or 2 increments because: The point estimate varies widely across studies, unexplained by subgroup analysis. The confidence intervals across studies show minimal or no overlap, unexplained by subgroup analysis Heterogeneity, I2=50%, p=0.04, unexplained by subgroup analysis.

© NICE 2020. All rights reserved. Subject to Notice of rights.

Table 11: Clinical evidence profile: Surgical safety standards compared to usual care

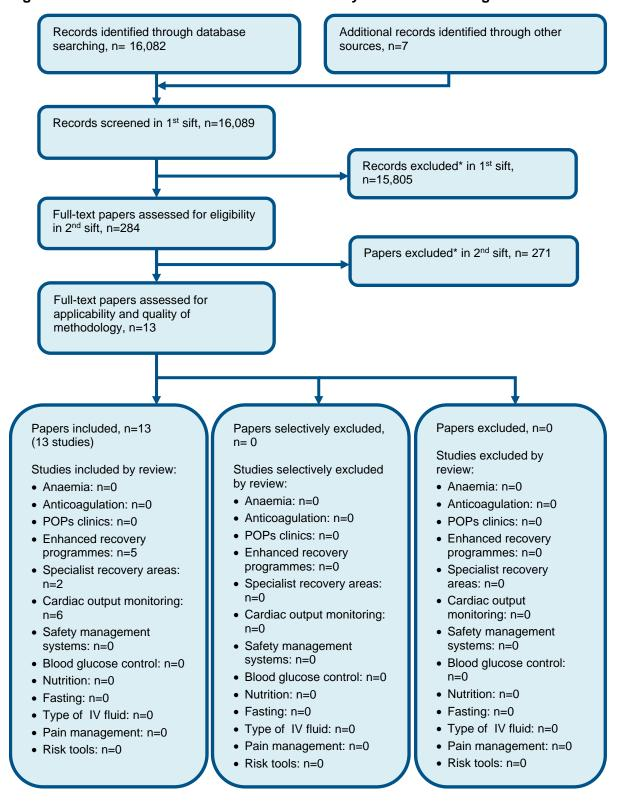
Quality assessment					No of patients Surgical safety		Effect		Quality	Importance		
No of _ Risk of Other												
studies	Design	bias	Inconsistency	Indirectness	Imprecision	considerations	standards versus usual care	Control	(95% CI)	Absolute		
Postoper	ative length o	of stay (sa	ame day)									
1	randomised trials	serious ¹	no serious inconsistency	no serious indirectness	very serious ²	none	17/24 (70.8%)	69.6%	RR 1.02 (0.59 to 1.29)	14 more per 1000 (from 285 fewer to 202 more)	⊕OOO VERY LOW	IMPORTAN [*]
Postoper	ative length of	of stay (ne	ext day)	•	!	l		1			·	
1	randomised trials	serious ¹	no serious inconsistency	no serious indirectness	very serious ²	none	5/24 (20.8%)	30.4%	RR 0.68 (0.21 to 1.64)	97 fewer per 1000 (from 240 fewer to 195 more)	⊕000 VERY LOW	IMPORTAN'
Postoper	ative length o	of stay (2-	7 days)	!	!	l					<u> </u>	
l	randomised trials	serious ¹	no serious inconsistency	no serious indirectness	very serious ²	none	2/24 (8.3%)	0%	PETO OR 7.4 (0.45 to 122.11)	-	⊕OOO VERY LOW	IMPORTAN'
Readmis	sion (follow-u	p 30 days	5)						•		!	
I	randomised trials	serious ¹	no serious inconsistency	no serious indirectness	very serious ²	none	1/24 (4.2%)	0%	PETO OR 7.09 (0.14 to 357.5)	-	⊕000 VERY LOW	IMPORTAN [*]

Downgraded by 1 increment if the majority of the evidence was at high risk of bias, and downgraded by 2 increments if the majority of the evidence was at very high risk of bias

² Downgraded by 1 increment if the confidence interval crossed one MID or by 2 increments if the confidence interval crossed both MIDs

Appendix G: Health economic evidence selection

Figure 10: Flow chart of health economic study selection for the guideline



^{*} Non-relevant population, intervention, comparison, design or setting; non-English language

Appendix H: Health economic evidence tables

None.

Appendix I: Excluded studies

I.1 Excluded clinical studies

Table 12: Studies excluded from the clinical review

Reference	Reason for exclusion
Abdel-Galil 2010 ¹	Incorrect study design
Ahmed 2013 ²	Systematic review: study designs inappropriate
Al Khalifa 2013 ³	Systematic review: study designs inappropriate
Alnaib 2012 ⁴	Incorrect study design
Amelia Fernandez Sierra 2014 ⁵	Incorrect study design
Ameryoun 2019 ⁶	Incorrect intervention
Anderson 2015 ⁸	Incorrect study design
Anderson 2016 ⁷	Incorrect interventions
Askarian 20119	Incorrect study design
Avansino 2011 ¹⁰	Incorrect study design
Babayan 2013 ¹¹	Incorrect study design
Bashford 2014 ¹²	Incorrect study design
Bergs 2014 ¹³	Incorrect study design. Literature review
Bergs 2015 ¹⁴	Incorrect study design
Bilimoria 2016 ¹⁵	Surgical training
Binazir 2016 ¹⁶	No relevant outcome
Bliss 2012 ¹⁷	Incorrect study design
Bohmer 2012 ¹⁸	Incorrect study design. no relevant outcome
Borgmann 2015 ¹⁹	Incorrect study design
Bradley 2010 ²⁰	Incorrect study design
Braham 2014 ²¹	Inappropriate comparison. Incorrect study design
Cadman 2018 ²²	Incorrect study design
Catchpole 2010 ²⁴	Incorrect study design
Challacombe 2011 ²⁵	Incorrect study design
Cherkashin 2016 ²⁷	Non-English language studies
Connor 2013 ²⁸	Incorrect study design
Cornwall 2018 ²⁹	Incorrect study design
Crawshaw 2016 ³⁰	Clinical training
De Vries 2010 ³¹	Incorrect study design. Before and After
Dedy 2016 ³²	Incorrect study design
Duclos 2016 ³³	Incorrect study design. Before and after study
Ellis 2017 ³⁴	Incorrect study design
Freitas 2014 ³⁵	Non-English language studies
Fudickar 2012 ³⁶	Literature review; references screened
Garland 2017 ³⁷	Incorrect study design
Gillespie 2014 ³⁸	Systematic review; references screened
Gitelis 2017 ³⁹	Incorrect study design
GlobalSurg 2019 ⁴⁰	Incorrect study design

Hales 2006 ⁴¹	Incorrect study design
Hannam 2013 ⁴²	Incorrect study design
Hardy 2018 ⁴³	
·	No relevant outcomes/Anaesthesiologist performance
Haugen 2013 ⁴⁵	Incorrect study design. Before and after study
Haynes 2009 ⁴⁸	Incorrect study design
Haynes 2011 ⁴⁷	No relevant outcome
Helmio 2011 ⁴⁹	Incorrect study design. Non-comparative study design
Helmio 2012 ⁵¹	No relevant outcome
Helmio 2012 ⁵⁰	No relevant outcome
Hepner 2017 ⁵²	Non-English language studies
Humphries 2016 ⁵³	Incorrect interventions
Hyder 2014 ⁵⁴	Incorrect study design. Incorrect interventions
Igaga 2018 ⁵⁵	Incorrect study design. Non-comparative study
Kasatpibal 2012 ⁵⁶	Incorrect study design. Non-comparative study
Kawano 2014 ⁵⁷	No relevant outcome
Kearns 2011 ⁵⁸	Incorrect study design. Before and after study
Keyes 2004 ⁵⁹	Incorrect interventions
Kilduff 2018 ⁶⁰	Incorrect study design. Non-comparative study
Kim 2015 ⁶¹	Inappropriate comparison
Kongnyuy 2009 ⁶²	Systematic review is not relevant to review question or unclear PICO
Lacassie 2016 ⁶³	Incorrect study design. Before and after study
Lal 2012 ⁶⁴	Incorrect interventions
Levy 2012 ⁶⁵	Not review population
Lilaonitkul 2015 ⁶⁶	Before and after study. Incorrect study design
Lingard 2005 ⁶⁷	Incorrect study design
Lingard 2008 ⁶⁸	Incorrect study design
Liu 2017 ⁶⁹	Incorrect interventions
Lo 2016 ⁷⁰	Incorrect study design. Paper not available
Lyndon 2006 ⁷¹	Literature review; references screened
Lyons 2014 ⁷²	Systematic review; references screened
Makary 2006 ⁷³	Incorrect study design. no relevant outcome
Mason 2018 ⁷⁴	Incorrect study design
Mccarthy 2017 ⁷⁵	Incorrect study design
Mckendy 2017 ⁷⁶	Systematic review is not relevant to review question or unclear PICO
Menendez Fraga 2016 ⁷⁷	Non-English language studies
Merry 2010 ⁷⁸	Incorrect study design. Editorial
Montgomery 2016 ⁷⁹	Incorrect interventions
Morgan 2015 ⁸⁰	No relevant outcome
Neily 2010 ⁸³	Incorrect study design
Nilsson 2010 ⁸⁴	Incorrect study design. Non-comparative study design; no relevant outcomes
Nishiwaki 2014 ⁸⁵	non-English language studies
Norgaard 2016 ⁸⁶	non-English language studies
Ong 2016 ⁸⁷	Incorrect study design. Before and after study
Osen 2011 ⁸⁸	No relevant outcome
00011 20 1 1	110 Tolovalit outcomo

- 00	
Panesar 2010 ⁸⁹	Incorrect study design
Panesar 2011 ⁹⁰	Incorrect study design
Papaconstantinou 2013 ⁹¹	No relevant outcome
Patel 2014 ⁹²	Systematic review; references checked
Pattni 2019 ⁹⁴	Incorrect study design
Patterson 2009 ⁹³	No relevant outcome
Paull 2010 ⁹⁵	Incorrect study design
Perry 2015 ⁹⁶	Incorrect study design
Pickering 2013 ⁹⁷	Incorrect study design
Pucher 2014 ⁹⁸	Incorrect study design. Simulated environment
Pucher 2015 ⁹⁹	Systematic review is not relevant to review question or unclear PICO
Rakoff 2018 ¹⁰⁰	Incorrect study design. Not relevant to review question
Ramsay 2019 ¹⁰¹	Incorrect study design
Rydenfalt 2013 ¹⁰²	Incorrect study design. Non comparative cohort study
Sabnis 2009 ¹⁰³	Incorrect study design. Not relevant to review question
Sacks 2015 ¹⁰⁴	Systematic review: quality assessment is inadequate. Systematic review is not relevant to review question or unclear PICO
Salzwedel 2016 ¹⁰⁵	RCT not relevant to review question
Santana 2016 ¹⁰⁶	Incorrect study design
Schwendimann 2019 ¹⁰⁷	Incorrect study design
Senior 2009 ¹⁰⁸	Incorrect study design
Sewell 2011 ¹⁰⁹	Incorrect study design. Before and after study
Shams 2016 ¹¹⁰	Incorrect study design. No outcomes relevant to review question
Shankar 2018 ¹¹¹	Incorrect study design. Before and after study
Sharma 2015 ¹¹²	Incorrect study design
Sheena 2012 ¹¹³	Incorrect study design
Singh 2013 ¹¹⁵	Incorrect study design
Singh 2018 ¹¹⁴	Incorrect study design
Sokhanvar 2018 ¹¹⁶	Incorrect study design
Solsky 2018 ¹¹⁷	No relevant outcome
Sparks 2013 ¹¹⁸	Incorrect study design. Not relevant to review question
Tang 2014 ¹¹⁹	Systematic review: study designs inappropriate
Thomasson 2016 ¹²⁰	Incorrect study design
Tierney 2013 ¹²¹	Incorrect study design
Truran 2011 ¹²²	No relevant outcome
Van Klei 2012 ¹²³	Incorrect study design
Vandijck 2014 ¹²⁴	Duplicate
Vandijck 2014 ¹²⁵	Incorrect study design. Editorial
Vats 2010 ¹²⁶	Incorrect study design
Verdaasdonk 2009 ¹²⁷	Incorrect study design
Vogts 2011 ¹²⁸	Incorrect study design
Walker 2012 ¹²⁹	Incorrect study design
Wangoo 2016 ¹³⁰	Incorrect study design
Weiser 2010 ¹³¹	Incorrect study design. Before and after study
Weldon 2013 ¹³²	Systematic review is not relevant to review question or unclear PICO

Weller 2018 ¹³³	Incorrect intervention
Westman 2018 ¹³⁴	Incorrect study design. Before and after study
Wetmore 2016 ¹³⁵	Simulated environment. No relevant outcomes for review question
Whitaker 2015 ¹³⁶	Incorrect study design
Wilson 2009 ¹³⁷	Incorrect study design
Wolf 2010 ¹³⁸	Incorrect study design
Wright 2018 ¹³⁹	Incorrect study design
Young-Xu 2011 ¹⁴⁰	Incorrect study design
Yuan 2012 ¹⁴¹	Incorrect study design. Before and after study

I.2 Excluded health economic studies

Published health economic studies that met the inclusion criteria (relevant population, comparators, economic study design, published 2003 or later and not from non-OECD country or USA) but that were excluded following appraisal of applicability and methodological quality are listed below. See the health economic protocol for more details.

Table 13: Studies excluded from the health economic review

Reference	Reason for exclusion
None.	